





**BIG 12 CONFERENCE** 



No. 11 CINCINNATI (20-13, 7-11 Big 12) vs. No. 3 BAYLOR (22-9, 11-7 Big 12)

March 14, 2024 • 8:30 p.m. CT • Watch: ESPN2 and ESPN App • Listen: Baylor Sports Media Network via ESPN Central Texas Kansas City, Mo. • T-Mobile Center (17,763) • Social Media: @BaylorMBB | #SicEm | #CultureofJOY

# MEDIA INFORMATION

TV: ESPN2 and the ESPN App

Talent: Jon Sciambi (pxp), Fran Fraschilla (analyst) Kris Budden (Reporter)

BU Radio: Baylor Sports Media Network via ESPN Central Texas 1660 AM & 92.3 FM

Talent: John Morris (pxp), Pat Nunley (analyst) Satellite Radio: Sirius 199 and on the SXM App Social Media: @BaylorMBB | #SicEm | #CultureofJOY

All-Time Series Baylor leads 2-0 **Drew Era** Baylor leads 1-0 Waco Baylor leads 1-0 Baylor leads 1-0 Cincinnati **Never Met** Neutral

**Last Meeting** BAY won 62-59 — Jan. 13, 2024

### 2023.24 SCHEDIII F & RESIII TS

ZUZJ·Z4 JUNEDULE & NEJULIJ							
DATE	BU OPP	OPPONENT	TV 1	TIME/SCORE			
N7	20/17 rv/rv	vs. Auburn <sup>1</sup>	ESPN	W, 88-82			
N9	20/17 —	JOHN BROWN	ESPN+	W, 96-70			
N12	20/17 —	GARDNER-WEBB	ESPN+	W, 77-62			
N14	15/13 —	KANSAS CITY	ESPN+	W, 99-61			
N22	13/12 —	vs. Oregon State <sup>2</sup>	ESPN2	W, 88-72			
N24	13/12 nr/rv	vs. Florida <sup>2</sup>	ESPN	W, 95-91			
N28	9/9 —	NICHOLLS	ESPN+	W,108-70			
D2	9/9 —	NORTHWESTERN STATE	ESPN+	W, 91-40			
D5	6/6 —	SETON HALL <sup>3</sup>	ESPN2	W, 78-60			
D16	6/6 —	vs. Michigan State <sup>4</sup>	FOX	L, 64-88			
D20	10/10 21/19	vs. Duke <sup>5</sup>	ESPN	L, 70-78			
D22	10/10 —	MISSISSIPPI VALLEY	ESPN+	W, 107-48			
J2	18/18 —	CORNELL	ESPN+	W, 98-79			
J6	18/18 —	<ul> <li>at Oklahoma State</li> </ul>	ESPN+	W, 75-70 <sup>0™</sup>			
J9	14/14 18/17	• BYU	ESPN+	W, 81-72			
J13	14/14 rv/rv	<ul> <li>CINCINNATI</li> </ul>	ESPN				
J16	9/9 —	<ul> <li>at Kansas State</li> </ul>	ESPN+				
J20	9/9 rv/rv	<ul><li>at Texas</li></ul>	ESPN	L, 73-75			
J27	15/14 rv/rv	• TCU	ESPN2	L,102-105 <sup>307</sup>			
J31	18/18 —	• at UCF	ESPN+	W, 77-69			
F3	18/18 12/11	• IOWA STATE	ESPN2	W, 70-68			
F6	13/13 23/23	<ul> <li>TEXAS TECH</li> </ul>	ESPN	W, 79-73			
F10	13/13 4/4	<ul><li>at Kansas</li></ul>	ESPN	L, 61-64			
F13	12/13 25/21	<ul> <li>OKLAHOMA</li> </ul>	ESPN2	W, 79-62			
F17	12/13 —	<ul> <li>at West Virginia</li> </ul>	ESPN2	W, 94-81			
F20	11/11 25/21	at BYU	ESPN	L, 71-78			
F24	11/11 2/2	<ul> <li>HOUSTON</li> </ul>	CBS	L, 76-82			
F26	15/14 rv/rv	• at TCU	ESPN	W, 62-54			
M2	15/14 7/9	• KANSAS	ABC	W, 82-74			
M4	11/11 rv/nr	<ul> <li>TEXAS</li> </ul>	ESPN	W, 93-85			
M9	11/11 rv/rv	<ul> <li>at Texas Tech</li> </ul>	ESPN2	L, 68-78			
M14	14/13 —	vs. Cincinnati <sup>6</sup>	ESPN/2	8:30p			

# **SCHEDULE KEY**

- 1 Sioux Falls, S.D. (Sanford Pentagon)
- NIT Season Tip-off (Brooklyn, N.Y.)
- 3 Big East-Big 12 Battle; Waco, Texas (Ferrell Center)
- Continental Tire Motor City Invitational; Detroit, Mich. (Little Caesars Arena)

В

Ra

He

- 5 The Garden Classic, New York, NY (Madison Square Garden)
- 6 Big 12 Championship; Kansas City, Kansas City, Mo

Rankings: AP/Coaches at time of game; All times Central

### **BAYLOR ATHLETICS COMMUNICATIONS** MATT ROBERTS Associate Director

254-227-2280 • WM Roberts@baylor.edu

# STORY LINES

- No. 3 Seed Baylor opens the Big 12 Championship with a guarterfinal matchup against No. 11 seed Cincinnati in an 8:30 p.m. tilt on ESPN2.
- The Bears are 13-19 at the Big 12 Championship under **Scott Drew** with three appearances in the Championship finals (0-3).
- BU is opening in the guarterfinal round for the ninth-straight year, with a 15-27 mark all time (7-8 under **Drew**) in this round.
- A win over Cincinnati would give BU a berth in the championship semifinals for the first time since 2021 and the seventh time in the Drew era.
- The Bears are fifth in the nation in 3-point FG% (39.8), rank fifth in nation in offensive efficiency (123.7) and second in the Big 12 in points per game (81.5).
- Baylor is the only Big 12 team to win 11+ conference games in each of the last five seasons.
- BU is 1 of 4 programs ranked No. 1 nationally in four of the last eight seasons (Gonzaga, Duke and Kansas).
- BU is 126-33 over the last five seasons, the nation's best winning percentage among Power-6 teams in that span (.792%).
- The Bears are the only team in the nation with six active players averaging double-digit points.
- Baylor has now been ranked in the top-10 for a fifth-straight year, one of just five programs (Duke, Kentucky, Kansas and Gonzaga) to accomplish that feat.
- One of three teams to be a 3-seed or higher in each of the last three NCAA Tournaments. (Kansas & Gonzaga)
- One of just four teams to win a game in four-straight NCAA Tournaments (Gonzaga, Kansas, Houston).
- Last time out, Baylor erased a 16-point second-half deficit against Texas Tech, before surrendering a 10-point loss against the Red Raiders in the regular-season finale.
- Baylor had five players garner All-Big 12 honors this past week (tied for second-most in the league), headlined by Big 12 Freshman of the Year Ja'Kobe Walter.
- Walter gave BU The preseason and postseason Freshman of the Year for the second-straight season (Keyonte George), joining Oklahoma State as the only Big 12 school to accomplish that in back-to-back seasons.
- RayJ Dennis continued his strong season for the Bears with a All-Big 12 Second Team selection by the coaches and media, while also being a unanimous All-Newcomer team selection.
- Dennis is etching his name in the Baylor history books climbing to fifth on Baylor's single-season assist chart. His 208 assists are 14 shy of the fourth-best season in program history (Lester Medford 222, 2015-16.)
- Thirteen of Baylor's 14 starting point guards under Drew have earned All-Big recognition (17 of last 18 seasons).
- Dennis' 6.6 assists per game would rank as the fifth-best single-season average in program history.
- Jalen Bridges was voted to the All-Big 12 Third Team, his second All-Big 12 selection after he made the 2020-21 Big 12 All-Freshman Team while at West Virginia.
- Yves Missi was voted to the Big 12 All-Freshman and All-Defensive Teams, in addition to being an All-Big 12 Honorable mention, alongside with Langston Love.

TEAI	M INFORMATION	BAYLOR 2023-24 STATS							
<b>BAYLOR</b> (22-9,	11.7 Rin 12)	#	P	NAME	YR	PPG	RPG	APG	MPG
anking	14 – AP, 13 – Coaches	4	G	Ja'Kobe Walter	Fr.	14.7	4.5	1.5	31.9
ead Coach	Scott Drew (Butler, 1993)	10	G	RayJ Dennis+	Sr.	13.5	3.8	6.7	33.8
Career Record	462-253 (22nd season)	11	F	Jalen Bridges	Sr.	11.6	5.4	1.5	31.2
BU Record	442-242 (21st season)	13	G	Langston Love	So.	11.0	2.9	1.2	24.9
vs. Cincinnati	1-1	21	C	Yves Missi	Fr.	10.9	5.6	1.5*	22.9
INCININATI (2	20-13, 7-11 Big 12)	2	G	Jayden Nunn%	Jr.	10.8	2.5	2.0	28.4
anking	NR — AP, NR — Coaches	15	F	Josh Ojianwuna	So.	5.0	3.3	0.1*	15.3
ead Coach	Wes Miller (North Carolina, 2007)	33	F	Caleb Lohner	Jr.	2.1	1.9	0.3	8.4
UC Record	61-41 (3rd season)	1	G	Miro Little	Fr.	1.9	1.3	0.7	7.5
Career Record	246-176 (13th season)	23	FJ	. Tchamwa Tchatchoua	Gr.	1.3	1.3	0.2*	5.7
vs. Baylor	0-1	20	F	Austin Sacks	Jr.	1.0	0.2	0.1	1.5
SID	David Cohen — cohend3@ucmail.uc.edu	* -	bloc	ks per game, +- Transfer	from	Toledo,	%- Trar	isfer fro	m VCU

# **PRONUNCIATIONS**

Omar ADEGBOLA AH-deg-bowl-uh
RAYJ Dennis RAY-jay
John JAKUS JAYK-us
MIRO Little MEER-oh
YVES MISSI EVE MEE-see
YANIS NDJONGA YAW-ness JOHN-go

Caleb **LOHNER** LOH-ner

Josh OJIANWUNA Oh-JON-wuh-nuh
Jonathan TCHAMWA TCHATCHOUA

CHOM-wuh CHAA-chew-wuh

JA'KOBE Walter Juh-COBY

### **BAYLOR IN THE RANKINGS** WEEK W/L AΡ COACHES Preseason 0-0 20th (431) 17th (258) Nov. 13 3-0 15th (578) 13th (344) Nov. 20 4-0 13th (774) 12th (435) Nov. 27 6-0 9th (1030) 9th (537) 8-0 6th (630) Dec. 4 6th (1234) 9-0 6th (642) Dec. 11 6th (1239) Dec. 18 9-1 10th (896) 10th (431) Dec. 25/26 10-2 17th (532) 19th (251) Jan. 1/2 10-2 18th (589) 18th (265) Jan. 8 12-2 14th (787) 14th (378) 14-2 9th (1055) 9th (523) Jan. 15 15th (645) Jan. 22 14-4 14th (362) 18th (404) Jan. 29 14-5 18th (188) Feb. 5 16-5 13th (730) 13th (394) Feb. 12 17-6 12th (811) 13th (402) Feb. 19 19-6 11th (959) 11th (508) Feb. 25 19-8 15th (689) 14th (353) March 4 21-8 11th (901) 11th (452) 22-9 March 11 14th (786) 13th (387)

# **ACTIVE STREAKS**

# **CONSECUTIVE STARTS**

Yves Missi

19

Jalen Bridges (65 at BU)
RayJ Dennis (31 at BU)
Jayden Nunn (31 at BU)
Ja'Kobe Walter

# **CONSECUTIVE GAMES PLAYED**

160 RayJ Dennis (31 at BU)
127 Caleb Lohner (65 at BU)
126 Jalen Bridges (65 at BU)
86 Jayden Nunn (31 at BU)
33 Josh Ojianwuna
31 Ja'Kobe Walter
20 Miro Little

# **CONSECUTIVE GAMES WITH 3-POINTER**

15 Jalen Bridges5 Ja'Kobe Walter

# **CONSECUTIVE GAMES WITH 10+ POINTS**

9 Ja'Kobe Walter3 RayJ Dennis

### **QUICK HITS**

- With back-to-back Big 12 titles in 2020-21 & 2021-22, BU became one of just three Big 12 teams to win back-to-back conference titles
- Selected 16th overall by the Utah Jazz in June's NBA Draft, Keyonte George gave BU three-straight top-16 picks
  for the first time in program history (Jeremy Sochan 9th overall to San Antonio in 2022 Davion Mitchell 9th
  overall to Sacramento in 2021).
- The Bears have had 11 picks in the last 11 drafts, which is the most in the state of Texas and second-most in the Big 12 since 2012
- Baylor is the only school with three-straight top-16 draft picks and one of two schools to have three-straight top-20 picks in the NBA Draft (Duke).
- The Bears have now been ranked in the top-10 for a fifth-straight year, one of just five programs (Duke, Gonzaga, Kentucky and Kansas) to accomplish that feat.
- Baylor is on a school-record streak of 11-consecutive postseason appearances, the nations fifth-longest active streak
- The Bears have gone to nine NCAA Tournaments and two National Invitation Tournaments since 2012.
- BU is 68-7 in home games over the last five seasons.
- Baylor played its final games at the famed Ferrell Center this season, before opening up brand new Foster Pavilion in January.
- The Ferrell Center was home to Baylor basketball from 1988-2023
- Baylor finished with a 402-169 record with over 3.2 million men's basketball fans coming through the turnstyles in the building's 35-year history.
- Baylor has reached the 25-win milestone in three of the last four seasons and in 7 of the last 14 years. Prior to that, BU reached 25 wins just once in the program's first 103 years (25-5 in 1945-46).
- Baylor is 32-15 against ranked teams over the last four seasons, including a 16-6 mark away from home.
- Baylor's 65-25 Big 12 record over the last five seasons is the second best record of any Power-5 team in that span.
- Head coach Scott Drew is in his 21st season at Baylor with a school-record 442 career victories.
- Drew is tied for the eighth longest-tenured head coach in Division I men's college basketball.
- Baylor is playing its 684th game of the 21-year Drew era more than half (379) have been as a ranked team.
- Over the last five seasons, Baylor is 97-11 when leading at the half and 120-18 when taking a 2nd-half lead.
- Baylor spent a school-record 54-straight weeks ranked in the top-10 of the AP Poll, from Dec. 16, 2019-Dec 5, 2022.
- BU set a school-record streak of 65-straight weeks ranked in the AP Top 25 (previous record was 25). The streak lasted from Nov. 5, 2019 to Jan 9, 2023 (1,161 Days).
- Baylor has been ranked in all 25 spots in the AP Top 25 at some point in the last 7 years.
- Baylor has been No. 1 ranked in 4 of the last 7 seasons (Gonzaga, Duke and Kansas are only others).
- Baylor and Kansas are the only Power-6 schools to win 18+ games every year since 2008.
- BU has built double-digit leads in 114 of 150 games over the last four seasons (108-6).
- Baylor has won 90% of its games when leading at the half since 2011-12 (246-28).
- Entering 2023-24, Baylor is 296-117 over the last 12 seasons, averaging 24.5 wins per season since 2011-12.
- Baylor's 317 wins since 2011-12 are second-most in the Big 12 behind only Kansas (354).
- Baylor is 408-172 since 2007-08, the first year Drew's staff had a full allotment of scholarships.
- Thirteen of Baylor's 14 starting point guards under Drew have earned All-Big recognition (17 of last 18 seasons).
- Baylor is 126-32 over the last five seasons, the nation's best winning percentage among Power-6 teams in that span (.795%).

20	2023-24 BAYLOR BASKETBALL ROSTER								
NO.	NAME	POS.	HT.	WT.	CL.	EXP.	HOMETOWN/HIGH SCHOOL (PREVIOUS COLLEGE)		
1	Miro Little	G	6-4	185	Fr.	HS	Tampere, Finland/Sunrise Christian		
2	Jayden Nunn	G	6-4	190	Jr.	TR	Flint, Mich./ Dream City Christian School (VCU)		
4	Ja'Kobe Walter	G	6-5	195	Fr.	HS	McKinney, Texas/ Link Academy		
10	RayJ Dennis	G	6-2	185	RSr.	TR	Plainfield, III./ Oswego East (Toledo)		
11	Jalen Bridges	F	6-9	225	Sr.	1L	Fairmont, W.Va./Fairmont Senior HS (West Virginia)		
13	Langston Love	G	6-5	210	RSo.^	1L	Universal City, Texas/Montverde Academy		
15	Josh Ojianwuna	F	6-10	230	So.	1L	Asaba, Nigeria/NBA Global Academy		
20	Austin Sacks	F	6-7	200	Sr.	SQ	Encino, Calif./Oakwood HS (Santa Clara)		
21	Yves Missi	C	7-0	235	Fr.	HS	Yaounde, Cameroon/Prolific Prep		
23	Jonathan Tchamwa Tchatchoua	F	6-8	250	RSr. <sup>%</sup>	3L	Douala, Cameroon/NBA Global Academy - Australia (UNLV)		
25	Omar Adegbola	G	6-4	205	Fr.	HS	Houston, Texas/Montverde Academy		
33	Caleb Lohner	F	6-8	235	Sr.	TR	Flower Mound, Texas/Watsatch Academy (BYU)		
41	Yanis Ndjonga	F	6-7	210	Jr.	TR	Yaounde, Cameroon/College François-Xavier Vogt (New Mexico Military Institute)		
0/		1111				1 00	1.12		

% - sat out 2019-20 season as redshirt ^- sat out 2021-22 as redshirt

# **COACHING STAFF**

Head Coach: Scott Drew (Butler, 1993), 21st season at Baylor (22nd season as Division I head coach)

**Associate Head Coach**: Alvin Brooks III (Idaho State, 2002), eighth season at Baylor

Associate Head Coach: John Jakus (Trinity International, 1999), seventh season at Baylor

Assistant Coach: Jared Nuness (Valparaiso, 2001), 14th season at Baylor

Special Assistant to the Head Coach: Bill Peterson (Eckerd, 1979), seventh season at Baylor

Director of Basketball Operations: Luke Simons (Purdue, 2000), second season at Baylor

**Director of Video Operations**: Ty Beard (Baylor, 2009), seventh season at Baylor

Director of Player Development: Tweety Carter (Baylor, 2010) second season at Baylor Director of Recruiting Operations: Jason Smith (Baylor, 2011), third season at Baylor

# ONE OF THE GREATEST REBUILDS IN NCAA HISTORY

- Scott Drew became Baylor's head coach in 2003, starting of one of the greatest rebuilds in NCAA history.
- Drew is one of 10 active men's Division I coaches with at least 400 wins at their current school.
- Drew is one of 2 active coaches to have won an NCAA Title and an NIT Title. He is the only active coach to have won both at the same school (John Calipari NCAA: Kentucky, NIT: Memphis).
- Drew was named 2020 NBC Sports National Coach of the Year and 2017 Basketball Times National COY.
- Drew is now in his 21st season at Baylor and is the school's all-time wins leader (442).
- Baylor has a .704 winning percentage (408-172) since Drew's first year with no scholarship restrictions in 2007-08 and a .718 winning percentage (317-125) over the last 12 seasons since 2011-12.
- Drew (52) is the second-youngest active collegiate head coach to win a National Championship.
- In Drew's first 20 seasons at Baylor, 54 players have gone on to professional careers.
- Was announced as a member of the Texas Sports Hall of Fame Class of 2023.
- He is the 23rd BU player or coach to be inducted into the Texas Sports Hall of Fame

# NATION'S-BEST 32-15 VS. RANKED TEAMS OVER LAST FIVE SEASONS

- Baylor is a nation's-best 32-15 against AP Top-25 ranked teams since 2019-2020.
- BU is 15-4 at home vs. ranked teams in the last five seasons wins vs. #12 Arizona (Dec. 2019), #18 Butler (Dec. 2019), #14 West Virginia (Feb. 2020), #9 Kansas (Jan. 2021), #17 Oklahoma State (March 2021), #18 Texas Tech (March 2021), #6 Villanova (Dec. 2021), #20 Texas (Feb. 2022), #5 Kansas (Feb. 2022), #9 Kansas (Feb. 2023), #8 Texas (Feb. 2023), #18 BYU (Jan. 2024), #12 Iowa State (Feb.2024), #23 Texas Tech, #25 Oklahoma, and No. 7 Kansas (March 2024), and Iosses by 3 points to #3 Kansas (Feb. 2020) and #19 Texas Tech (Jan. 2022).
- The record includes 16-9 away from home, with neutral wins vs. #17 Villanova (Nov. 2019), vs. #5 Illinois (Nov. 2020), vs. #18 Villanova (March 2021), vs. #10 Arkansas (March 2021), vs. #6 Houston (April 2021), #1 Gonzaga (April 2021), #8 UCLA and #14 Gonzaga, with road wins at #22 Texas Tech (Jan. 2020), at #4 Kansas (Jan. 2020), at #15 Texas Tech (Jan. 2021), at #6 Texas (Feb. 2021), at #6 West Virginia (March 2021), at #8 Iowa State (January 2022), at #21 Texas (Feb. 2022) and at #17 TCU (Feb. 2023).

# WHAT WAS OLD IS NEW AGAIN

- Thursday is just the third all-time meeting between Cincinnati and Baylor, and just the second since 1946.
- Baylor has won both meetings between these two teams, the first coming during the Truman administration 55-45 in the Queen City, and the second coming just 61 days ago at Foster Pavilion in Waco.
- Of the four new additions to the Big 12, BU and Cincy have the longest history dating back 28,208 days, to Dec. 1946.

# **FEELING FINE AT FOSTER**

- Baylor and the City of Waco have partnered on a \$700 million riverfront development project, headlined by the \$212 million Foster Pavilion, the home of Baylor's national champion basketball programs.
- Foster Pavilion (capacity 7,500) is located along the Brazos River on the opposite side of I-35 from McLane Stadium.
- BU MBB beat Cornell 98-79 in the first game at Foster Pavilion, while the BU women's team beat TCU 71-50 the following night in their first game in the new building.
- Development Centers for both basketball programs are included in the 245k square foot Foster Pavilion project and is expected to be completed in the summer of 2024.

# **FAREWELL TO FERRELL**

- BU played in the Ferrell Center from 1988-2023, and holds a 401-169 record all-time in the building.
- In the final game at Ferrell BU set a program record shooting .762% and hitting 19 three-pointers, the most by a BU team in Ferrell Center History
- LaceDarius Dunn holds the individual scoring record at the Ferrell Center when he scored 43 against Morgan State on 1/4/2011
- The team record is 118 points by BU against Savannah State on 12/17/2017. The Bears got within one point of that in a 117-52 win over MVSU in the season opener last season (11/7/22).
- Three of the top six crowds in Ferrell Center history have come in the last four seasons (10,628 vs. KU 2/26/22, 10.627 vs. Arkansas 1/28/23 and 10.627 vs. Kansas 2/22/20)



SCOTT DREW HEAD COACH 21ST SEASON AT BAYLOR

# THE DREW FILE

# **PERSONAL**

Birthdate: Oct. 23, 1970 Birthplace: Kansas City, Mo.

Family: Wife, Kelly; daughter Mackenzie, sons Peyton and Brody

### EDUCATION

College: Butler, 1993; Valparaiso, 1994 (Master's)

# **COACHING EXPERIENCE**

1993-01 Valparaiso (assistant coach)
2001-02 Valparaiso (associate head coach)
2002-03 Valparaiso (head coach)
2003-pres. Baylor (head coach)

# THE DREW WORKSHEET

YEAR	SCHOOL	OVERALL	CONF.
2002-03	Valparaiso	20-11	12-2
2003-04	Baylor	8-21	3-13
2004-05	Baylor	9-19	1-15
2005-06‡	Baylor	4-13	4-12
2006-07	Baylor	15-16	4-12
2007-08	Baylor <sup>1</sup>	21-11	9-7
2008-09	Baylor <sup>2</sup>	24-15	5-11
2009-10	Baylor <sup>1</sup>	28-8	11-5
2010-11	Baylor	18-13	7-9
2011-12	Baylor <sup>1</sup>	30-8	12-6
2012-13*	Baylor <sup>2</sup>	23-14	9-9
2013-14	Baylor <sup>1</sup>	26-12	9-9
2014-15	Baylor <sup>1</sup>	24-10	11-7
2015-16	Baylor <sup>1</sup>	22-12	10-8
2016-17	Baylor <sup>1</sup>	27-8	12-6
2017-18	Baylor <sup>2</sup>	19-15	8-10
2018-19	Baylor <sup>1</sup>	20-14	10-8
2019-20	Baylor <sup>3</sup>	26-4	15-3
2020-21	Baylor <sup>1</sup>	28-2	13-1
2021-22	Baylor <sup>1</sup>	27-7	14-4
2022-23	Baylor <sup>1</sup>	23-11	11-7
2023-24	Baylor <sup>1</sup>	22-9	11-7
TOTAL	22nd season	462-253	199-171
BAYLOR	21st season	442-242	187-169

- ‡ Baylor played no non-conference schedule due to NCAA sanctions.
- \* Two of Baylor's wins were credited to interim head coach Jerome Tang.

  1 NCAA Tournament Appearances | 2 NIT Appearances | 3 COVID-19 pandemic

# DREW VS. 2023-24 OPPONENTS

DILLAN AO. 5052-54 OLI OMENIO	1
OPPONENT	CAREER
Auburn	3-0
BYU	4-1
Cincinnati	1-1
Cornell	1-0
Duke	0-2
Florida	2-1
Gardner-Webb	2-0
Houston	1-1
Iowa State	21-16
John Brown	2-0
Kansas	9-29
Kansas City	2-1
Kansas State	18-19
Michigan State	2-1
Mississippi Valley	3-0
Nicholls	4-0
Northwestern State	5-0
Oklahoma	20-23
Oklahoma State	26-18
Oregon State	1-0
Seton Hall	
Texas	22-23
TCU	18-6
Texas Tech	25-16
UCF	1-0
West Virginia	17-8
CAREER W-L TOTAL	462-253

MISCELLANEOUS STATISTICS	
ırrent StreakLost 1	1
ırrent Home StreakWon 1	1
ırrent Neutral StreakLost 2	2
ırrent Road StreakLost 1	1
st Win March 4 vs. Texas (93-85	j)
Last Home Win March 4 vs. Texas (93-85)	j)
Last Neutral WinNov. 25 vs. Florida (95-91)	)
Last Road WinFeb. 26 vs. TCU (62-54)	-)
st Loss March 9, 2024 @ Texas Tech (68-78)	3)
Last Home Loss Feb. 24 vs. No. 2 Houston (76-82 07)	1
Last Neutral LossDec. 20 vs. Duke (78-70)	J)
Last Road Loss March 9, 2024 @ Texas Tech (68-78)	3)

# **2023-24 RECORD BY STARTING LINEUP**

Dennis (g), Nunn (g), Walter (g), Bridges (f), Missi (c) ..........17-9 Dennis (g), Nunn (g), Walter (g), Bridges (f), Tchamwa Tchatchoua (f)....2-0 Dennis (g), Nunn (g), Walter (g), Bridges (f), Ojianwuna (c) ..1-0

Dennis (g), Numi (g), Waiter (g), Dridg	Jes (1), U	jiaiiwui	ia (c/ 1-0
<b>RECORD WHEN</b>			
	202	3-24	DREW
	ALL	B12	ERA
Leading or tied at halftime	18-2	8-2	358-58
Trailing at halftime	4-7	3-5	85-184
Shoot 50 percent or higher	12-0	4-0	200-12
Shoot lower than 50 percent	10-9	7-7	243-231
Shoot higher pct than opponent	17-1	7-1	372-30
Shoot lower percentage than opp	5-8	4-6	72-212
Opp. shoot lower than 50 percent	18-6	7-5	409-130
Opp. shoot 50 percent or higher	4-3	4-2	35-112
Score fewer than 60 points	0-0	0-0	18-54
Score 60-plus points	22-9	11-7	426-189
Score 70-plus points	20-5	9-4	367-84
Score 80-plus points	13-1	4-1	192-16
Score 90-plus points	9-1	2-1	81-5
Score 100-plus points	2-1	0-1	29-1
Opp. score fewer than 50 points	2-0	_	46-1
Opp. score fewer than 60 points	4-0	2-0	158-9
Opp. score fewer than 70 points	9-2	4-2	312-59
Opp. score fewer than 80 points	17-6	8-6	415-159
Opp. score 80-plus points	4-3	2-3	25-83
Opp. score 90-plus points	1-1	0-1	4-23
More rebounds than opponent	16-4	7-4	328-94
Equal/fewer rebounds than opp.	6-5	4-3	116-148
Fewer turnovers than opp. Equal/more turnovers than opp.	11-2 11-7	6-2 5-5	243-80 201-162
Games decided by 5 or fewer pts	4-4	3-4	87-72
OT games	1-3	1-3	22-10
Games as a ranked team	22-9	11-7	278-96
Games vs. AP ranked opponents	5-4	5-3	73-114
Games following a win	17-5	8-4	313-137
Games following a loss	5-4	3-3	130-105
More points in paint than opp.	12-4	6-4	301-96
Equal/fewer pts in paint than opp.	10-4	5-3	143-146
	14-1		
More points off TO than opp. Equal/fewer pts off TO than opp.	14-1 8-7	5-1 6-6	284-81 160-161
	0-7	0-0	100-101
More bench points than opp.	11-2	3-1	264-118
Equal/fewer bench points than opp.	11-7	8-6	180-124
More 2nd-chance points than opp.	17-4	8-3	273-129
Equal/fewer 2nd-ch. pts than opp.	5-5	3-4	171-113
Playing in November	7-0	_	98-18
Playing in December	3-2	_	98-22
Playing in January	5-3	4-3	102-72
Playing in February	6-2	6-2	87-77
Playing in March	2-1	2-1	57-52
Playing in April	_	_	4-1

### MILESTONE WATCH

- With 15 points against Auburn, RayJ Dennis eclipsed the 1,500 point mark for his career (1,904), and dished out his 500th-career assist against Kansas City and his 600th assist against TCU (686).
- Dennis ranks in the top-10 among active players in career games played (160), and his 686 career assists are eighth-most among active players.
- With 208 assists this season, Dennis enters this matchup with the fifth-most assists in a season in program
  history, and is just 14 assists away from catching Lester Medford for fourth-most (222).
- Dennis is on pace to finish among the top-5 in assists per game in a single-season (6.6).
- Jalen Bridges has appeared in every game in a Baylor uniform, and eclipsed the 1,000-point mark for his career with 12 points against UCF (1/31/24)
- Jonathan Tchamwa Tchatchoua played in his 100th career game against Kansas City after making his careerfirst start at BU in the season-opener against Auburn.
- Tchatchoua is 21 points away from 500 in his Baylor career (479).

# **NOTABLE STREAKS**

- BU is 95-1 in its last 95 games when shooting a higher percentage than its opponent (last loss Feb. 20, 2024 at BYU).
- Baylor has won 58-straight games when shooting 50% or higher (last loss March 18, 2018 vs. Mississippi State).
- BU has appeared in 28-straight AP Polls, the 8th-longest active streak in the nation, and the third-longest in the Big 12 and the second-longest in program history.

# WALKED THE WALK, NOW TALKING THE TALK

- Former BU Player Pat Nunley (1978-81) is entering his 43rd season as a radio analyst for Baylor men's basketball.
- Nunley was named to the Baylor Hall of Fame class of 2023, enshrined on Nov. 3, 2023.
- Playing alongside Southwest Conference Hall of Famer Terry Teagle and first-round pick Vinnie Johnson, Nunley averaged a career-best 12.3 points per game as a junior in 1979-80.
- Nunley started for four years with the Bears, and was named the Bill Henderson SWC Sportsman of the year in 1981.
- His fellow 2023 inductees include J.D. Walton (Football), Ken Quesenberry (football), Max Muncy (baseball), Denes Lukacs (tennis), Stan Curry (track and field), Sandy Forsythe Massey (track and field) and Tiffany Townsend (track and field).

### A COMEBACK COMES UP JUST SHORT IN LUBBOCK

- The Bears erased a 16-point second-half lead by the Red Raiders to lead by one with 7:25 to play, before Tech went on a 14-2 run, to go back in front by 10 and close out the game.
- Sixteen points was the largest deficit the Bears have erased this season to come back and take the lead. The
  previous best was 14 on Monday against Texas.
- **Ja'Kobe Walter** had a team-high 15 points, the ninth time he has led the team in scoring this season and BU is 6-3 when Walter leads the team in scoring this season.

### ONE TO REMEMBER ME BY

- Baylor erased a 14-point Texas lead for a second-straight season at home, thanks to a 21-2 second-half run to claim the final regular-season meeting between the Bears and the Longhorns.
- The Bears held the Horns without a field goal for a 9:41 stretch in the second half, turning an 11-point deficit into a seven-point lead.
- BU's 42 free-throw attempts were the most since taking 43 vs. Mississippi Valley State in 2022-23.
- Baylor's 34 made free throws are its most since making 38 against Nebraska in the 2014 NCAA Tournament (3/21/14).
- Jalen Bridges tallied a career-high 32 points of 6-of-7 shooting from beyond the arc.

# **SPLITTING HAIRS**

- Baylor beat Kansas for a fifth-straight season with an 82-74 win over the Jayhawks at Foster Pavilion.
- RayJ Dennis notched his third double-double of the season with a team-high 19 points and 10 assists.
- Dennis combined with Jayden Nunn (18 points) to go 9-for-9 from the floor in the second half.
- With the win, BU secured a series split with the Jayhawks for a fifth-straight season and a sixth time in the last seven years.

# **BIG BEARS IN COWTOWN**

- BU's 54 points allowed against the Frogs were it's fewest allowed by the Bears in conference play this season, and the fewest allowed to a conference opponent since giving up just 49 against Kansas State on Jan. 25, 2022.
- A win put the Bears over the 20-win mark for the sixth-straight season and the 15th time in the last 17 seasons.
- 25 points were Baylor's second-fewest in a first half this season (17 vs. Michigan State).
- Yves Missi and Ja'Kobe Walter tied for the game-high with 16 points in the win.
- RayJ Dennis scored nine points to go along with nine rebounds and nine assists.

# **ANOTHER THRILLER AT FOSTER**

- The Bears dropped a third overtime game of the season with an 82-76 setback against No. 2 Houston.
- Baylor trailed 29-12 with 7:57 left in the first quarter, marking its largest deficit since trailing by 30 vs. Michigan State in Detroit.
- . The 17-point deficit was Baylor's largest overcome since they trailed by 20 in the second half to North Carolina in the 2022 NCAA Tournament, before forcing overtime in Fort Worth.
- Jalen Bridges had 17 points and a career-high 13 rebounds in 42 minutes, recording his second double-double at Baylor and the fourth of his career.

# A TOUGH TUESDAY NIGHT IN PROVO

- The Bears were beat on the offensive boards 16-7 and outscored 20-4 in second-chance points in a 78-71 loss to BYU.
- BU had it's streak of 92-straight wins when shooting higher than the opponent come to an end.
- Jalen Bridges extended his career-long streak having hit a three-pointer in 10-straight games.
- RayJ Dennis accounted for all of Baylor's eight assists, his 23rd time to lead the team in assists this season.

# A WIN ON THE COUNTRY ROADS

- . Baylor scored 94 points in the win, it's most points in a regulation Big 12 game since scoring 107 against Kansas State on Jan. 27, 2021.
- BU won a seconds-straight Big 12 game by 10+ points, marking the first time the Bears have had back-to-back double-digit conference wins since Feb. 8, 2023 (Texas Tech +27 & Oklahoma +10).
- The Bears had six players in double figures for the first time since Jan. 25, 2023, against No. 8 Texas, and all five starters in double-figures for the second-straight game.

# A RARE COMFORTABLE WIN IN THE BIG 12

- Baylor captured its first double-digit win in conference play with a 79-62 win over No. 25 Oklahoma.
- A game after tying a season high in turnovers (21) against Kansas, the Bears committed a season-low five turnovers in a 17-point win over No. 25 Oklahoma.
- The 17-point margin was Baylor's largest win against a ranked opponent since beating No. 20 Texas 80-63 on 2/12/22.
- Jayden Nunn Recorded his best game at Baylor with 27 points on 8 of 12 shooting and a team-high three steals against OU (2/13/24).

# **JUST SHORT AGAINST THE JAYHAWKS**

- . Down by as many as 13 in the first half to Kansas, BU chipped away and got within one of the Jayhawks in the second-half before the No. 4 Jayhawks prevailed with the 64-61 win.
- The Bears had two three-point attempts to tie the game in the final seven seconds, but came away empty.
- In the game Baylor's three-true freshmen Yves Missi, Ja'Kobe Walter and Miro Little combined for 41 of BU's 61 points.

# **HELLO AGAIN OLD FRIEND**

- Baylor used a 13-0 second half run to top No. 23 Texas Tech and former BU assistant coach Grant McCasland.
- The win over McCasland gave Drew his first win over a former assistant coach (1-3).
- Baylor's RayJ Dennis had a game-high 21 points and dished out five assists, his 16th game this season with 5 + assists.
- BU's Yves Missi added 17 points and seven rebounds, while notching a career-high seven made free throws.

# A WILD ONE AT FOSTER

- Baylor survived a 20-0 run by Iowa State and erased a 7-point deficit in the second half to snap a three-game losing streak against Iowa State.
- Jayden Nunn became the first Baylor player since Jo Lual-Acuil in 2018 to make a game-winning shot in the final 10 seconds, when his lay-up dropped with 2.0 seconds to play in the game.
- RayJ Dennis poured in a team-high 18 points, his 16th double-figure scoring game of the season and the sixth time he led the team in scoring this year.
- The senior played in his 150th consecutive game tonight, and ranks in the top-15 among active players in the country in career games played.
- In the wake of two technical fouls, **Scott Drew** was ejected for the first time in his 22 year career.

# **CAUGHT A SNAPPER IN FLORIDA**

- Baylor snapped its three-game losing skind with a 77-69 win over Central Florida in Orlando
- The win snapped a streak of three-straight losses by four points or less, the first time that had happened to the Bears since 1975.
- Despite trailing for for 30:58 and getting down by as many as 10-points, the Bears snapped a three-game losing streak with a 77-69 win at UCF.
- Baylor's 10-point deficit against UCF is the largest deficit overcome in a win this season, and its largest since erasing a 14-point first-half deficit in a win over Texas last season (2/25/24).
- Langston Love established a new career with 24 points to go along with a team-high 7 rebounds

# 2023-24 HONORS

All-Big 12 Third Team Preseason All-Big 12 (Honorable Mention) Julius Erving Preseason Top-20 NIT Season Tip-Off All-Tournament Team

# **RAYJ DENNIS**

All-Big 12 Second Team (coaches and media) Big 12 All-Newcomer Team Preseason All-Big 12 (Honorable Mention) NIT Season Tip-Off Tournament MVP Big 12 co-Newcomer of the Week (11/27)

NABC Guardians of the Game Award for Leadership

### **LANGSTON LOVE**

All-Big 12 Honorable Mention

### YVES MISSI

Big 12 Newcomer of the Week (2/12) Big 12 All-Freshman Team Big 12 All-Defensive Team All-Big 12 Honorable Mention

# **JAYDEN NUNN**

Big 12 Player of the Week (2/19) Big 12 Newcomer of the Week (2/19)

# JA'KOBE WALTER

Big 12 Freshman of the Year All-Big 12 Third Team Big 12 All-Freshman Team Preseason Big 12 Freshman of the Year Jerry West Award Preseason Top-20 Big 12 Player of the Week (11/13) NABC Player of the Week (11/14) Wooden Award Preseason Top-50 NIT Season Tip-Off All-Tournament Team Wooden Award Midseason Top-25 Jerry West Award Top-10

### ADJ. POINTS PER POSSESSION GAME BAYLOR OPPONENT

vs. Auburn	1.14	1.06
John Brown	1.33	0.97
Gardner-Webb	1.04	0.84
Kansas City	1.50	0.92
vs. Oregon State	1.22	1.00
vs. Florida	1.28	1.23
Nicholls	1.48	0.96
Northwestern State	1.34	0.59
Seton Hall	1.26	0.97
vs. Michigan State	0.90	1.24
vs. Duke	1.06	1.18
Mississippi Valley State	1.60	0.72
Cornell	1.34	1.08
at Oklahoma State	1.07	1.00
BYU	1.19	1.09
Cincinnati	0.98	0.94
at Kansas State	0.88	0.93
at Texas	1.27	1.24
TCU	1.13	1.17
at UCF	1.22	1.10
lowa State	1.08	1.05
Texas Tech	1.09	1.18
at Kansas	0.91	0.96
Oklahoma	1.36	1.07
at West Virginia	1.34	1.16
at BYU	1.15	1.26
Houston	1.06	1.14
at TCU	0.95	0.83
Kansas	1.28	1.16
Texas	1.33	1.21
at Texas Tech	1.00	1.15

5

<b>LARGES</b>	<b>LEADS</b>	& [	)EFI(	CITS	
	W/L	HAL	FTIME	LARGEST	LARGES1
	SCORE	MA	RGIN	LEAD	DEFICIT
vs. Auburn	W, 88-82	-9	34-43	+6	-9
JOHN BROWN	<b>W</b> , 96-70	+13	47-34	+31	-3
GARDNER-WEBB	W, 77-62	+6	40-34	+16	-3
KANSAS CITY	W, 99-61	+18	51-34	+39	-1
vs. Oregon State	W, 88-72	+18	44-26	+19	_
vs. Florida	W, 95-91	0	41-41	+11	-7
NICHOLLS	W, 33-31 W, 108-70	+ 25		+41	-/
NORTHWESTERN S	,	+26		+51	_
SETON HALL	W, 78-60	+10		+18	-2
vs. Michigan St.	,	-28		- 10	-30
vs. Michigan St.	L, 00-04	-20	17-40	_	-30
vs. Duke	L, 70-78	-2	32-34	+6	-13
MISS. VALLEY	W, 107-48	+30	50-20	+59	_
CORNELL	W, 98-79	+16	58-42	+19	-1
at Ok. State	W, 75-70° <sup>™</sup>	+4	31-27	+6	-4
BYU	W, 81-72	-6	33-39	+11	-9
CINCINNATI	W, 62-59	0	27-27	+9	-7
at Kansas State	L. 68-64 <sup>0T</sup>	+5		+8	-4
at Texas	L. 73-75	-1		+6	-8
TCU	L, 102-105 <sup>307</sup>	+5		+10	-5
at UCF	W. 77-69	-6		+9	-10
	,	Ü	02 00		
IOWA STATE	W, 70-68	+12		+15	-7
TEXAS TECH	W, 79-73	+ 1	36-35	+15	-6
at Kansas	L, 64-61	-6		+2	-13
OKLAHOMA	W, 79-62	+13		+21	-3
at West Virginia	W, 94-81	+8	42-34	+22	-3
at BYU	L, 71-78	-5	37-42	+9	-9
HOUSTON	L, 76-82 <sup>07</sup>	-16		+2	-17
at TCU	W. 62-54	+2		+18	-4
KANSAS	W. 82-74	+1		+13	-5
TEXAS	W. 93-85	-8		+12	-14
	, 20 00	Ü			
at Texas Tech	L, 68-78	-13	27-40	+2	-16

GAME TR	ENDS					
	W/L	TIME	TIME	TIME		
	SCORE	LEADING	TRAILING	TIFD		
vs. Auburn	W, 88-82	11:08	25:20	3:32		
JOHN BROWN	W, 96-70	37:09	2:40	0:11		
<b>GARDNER-WEBB</b>	W, 77-62	32:31	5:34	1:55		
KANSAS CITY	W, 99-61	39:31	0:09	0:20		
vs. Oregon State	W, 88-72	39:21	0:00	0:39		
vs. Florida	W. 95-91	30:39	6:31	2:50		
NICHOLLS	W, 108-70	39:39	0:00	0:21		
NWST	W, 91-40	39:27	0:00	0:33		
SETON HALL	W. 78-60	38:10	0:54	0:56		
vs. Michigan St.	L, 64-88	0:00	39:18	0:42		
	. 70.70	0.45	07.04	0.54		
vs. Duke	L, 70-78	8:45	27:21	3:54		
MISS. VALLEY Cornell	W, 107-48 W, 98-79	39:14 38:26	0:00 0:46	0:46 0:12		
at Oklahoma Stat		23:37	11:02	0:12 5:21		
BYU	W. 81-72	18:28	18:56	2:36		
DIU	W, 01-/2	10.20	10.30	2.30		
CINCINNATI	W, 62-59	17:16	17:34	5:10		
at Kansas State	L, 68-64	36:29	4:09	4:23		
at Texas	L, 73-75	14:22	19:09	6:29		
TCU	L,102-105	31:49	14:49	9:38		
at UCF	W, 77-69	6:42	30:58	3:20		
IOWA STATE	W. 70-68	29:52	8:18	1:50		
TEXAS TECH	W, 79-73	24:44	9:32	5:44		
at Kansas	L. 61-64	0:17	38:36	1:07		
OKLAHOMA	W. 79-62	35:50	2:07	2:03		
at West Virginia	W. 94-81	34:05	3:41	2:14		
ŭ	•					
at BYU	L, 71-78	14:31	22:59	2:30		
HOUSTON	L, 76-82	0:24	41:44	3:52		
at TCU	W, 62-54	33:20	4:00	2:40		
KANSAS	W, 82-74	26:52	7:04	6:04		
TEXAS	W, 93-85	6:50	32:04	1:06		
at Texas Tech	L, 68-78	0:38	37:18	1:04		
TOTAL		760:06 (59.9%)	431:33 (34.0%)	82:02 (6.5%)		

# A TRIPLE-OVERTIME THRILLER

- BU played its first game of at least three overtimes since 2008 (a 50T game at Texas A&M).
- It marked Baylor's first triple OT game since Jan. 23, 2008 at Texas A&M and was just the fourth time in program history a game has gone at least three overtimes, with the Bears going 2-2 in those games.
- Saturday's game marked the third-straight game in the series to be decided by four points or less.
- Yves Missi had a career-best 25 points on 10-of-14 shooting with nine rebounds in a career-high 42 minutes.
- It marked the most points out of the center position since Jo Lual-Acuil had 31 points vs. Savannah State in 2017.

# **DOWNED BY TEXAS AT THE HORN**

- Texas' Tyrese Hunter hit a shot at the buzzer to beat the Bears 75-73, handing BU consecutive losses in Austin for the first time since 2014 and 15.
- Ja'Kobe Walter had game highs in points (22) and rebounds (7), while recording his sixth 20-point game of the season.
- After Texas started the game 9-for-11 from three in the first half, Baylor held Texas to 0-for-8 from deep in the second half.
- Baylor shot .800 from the free throw line, tied for it's second-best free throw percentage of the season.

### FIRST BIG 12 LOSS OF THE SEASON AT KANSAS STATE

- Kansas State closed the game on a 9-0 run in overtime to hand BU its first Big 12 loss of the season and its thirdstraight against the WIIdcats.
- The Bears shot season-lows from the field (.329) and the free throw line (.563).
- BU pulled down a season-high 32 offensive rebounds.
- 47 total rebounds were BU's most since grabbing a season-high 51 against Northwestern State (12/2/23).

### BEARS PULL OUT A TIGHT ONE AGAINST CINCY

- Despite their season-low scoring output, the Bears held off a late comeback attempt by Cincinnati 62-59 to remain unbeaten in the league.
- The Bears and Bearcats were tied 27-27 at the half, improving to 12-0 on the season when tied or leading at the half.
- Baylor improved to 3-0 in conference play for the fourth time in the last five years.
- Langston Love led the way with 11 first-half points, while Ja'Kobe Walter scored all 14 of his points in the second half.

### BIG 12 BATTLE BETWEEN BYU AND BAYLOR GOES TO THE BEARS

- BU overcame a nine-point second-half deficit to win its fourth conference home-opener in the last five years.
- Baylor shot 43.1 percent in the game but was 14-of-27 in the second half for a 51.9 percent.
- Jalen Bridges had a game-high and season-best 25 points on 7-of-14 shooting, with five rebounds and two
  assists in 36 minutes.
- Ja'Kobe Walter had 16 points with two rebounds in 30 minutes. He has scored in double figures in 11 of his 15 collegiate games.

### **SURVIVED IN STILLWATER**

- BU outlasted a fiesty Oklahoma State squad 75-70 in overtime for its ninth-straight win at Gallagher-Iba Arena.
- Despite only hitting two three-pointers, the nation's leading 3-point shooting team out-rebounded the Pokes on the
  offensive glass 16-5, giving them a 12-6 advantage in second-chance points.
- The win was Baylor's first overtime victory since it won 66-64 in Stillwater on Feb 21, 2022.
- Yves Missi recorded his fourth double-double of the season, the most by a BU player since Freddie Gillespie had 10 in 2019-20.

# **HOME SWEET HOME**

- BU opened Foster Pavilion with a 58-point first half, the most points in a half for BU since scoring 61 in the first half against Mississippi Valley in the season opener last year.
- Ja'Kobe Walter had a game-high 23 points, his second-straight 20-point outing of the season (5th overall). BU
  improved to 5-0 when he scores 20+.
- Yves Missi scored a career-high 16 points on a perfect 8-of-8 shooting night, becoming he first BU player since
   Flo Thamba in 2021 to shoot 1.000 taking at least eight shots.

### SHOOTING THE LIGHTS OUT

- Baylor started the game on a 20-0 run its longest run since a 24-0 spurt against MVSU in the season opener last year.
- BU set a new program record for field-goal percentage in a game (.672).
- The Bears 59-point win tied for the fifth-largest in program history and was its largest since a 64-point win against Mississippi Valley last season.
- 19 three-pointers are the second-most in program history and the most BU has ever made in a game at the Ferrell Center. The program record is 20 three-pointers set 2/14/1995 at TCU.
- Ja'Kobe Walter had a team-high 26 points with a career-high 5 assists.

# **DOWNED BY THE BLUE DEVILS**

- Baylor dropped to 9-2 on the season and 3-3 in Madison Square Garden
- Baylor's 12-0 run in the first half was its second longest of the year and its longest since a 13-0 run against John Brown on Nov. 11.
- · With 11 points and 10 rebounds, Yves Missi recorded his third double-double of the season, the most in a singleseason by a Baylor player since James Akinjo had 3 in 2021-22.
- With his team-high 17 points, Dennis scored in double figures for the 58th time in his last 60 games. Dennis pulled down a season-high 7 rebounds.

### STUMBLE VS. SPARTY

- BU allowed Michigan State to shoot .633, Baylor's highest opponent FG % allowed since Oklahoma shot .661 from the field on Feb. 26, 2005.
- Baylor failed to take the lead at any point in the game for the first time since Dec. 2, 2018 at Kansas State, snapping a 164 game streak.
- The Bears scored just 17 points in the first half, its fewest since it scored 15 against Wichita State on 12/1/2018.
- RayJ Dennis scored in double figures for the eighth time at Baylor and the 57th time in the last 60 games.

# **400 WINS AT FERRELL**

- With a 78-60 win over Seton Hall in the Big East-Big 12 Battle BU recorded its 400th- all-time win at the famed Ferrell Center.
- BU Improved to a league-best 14-4 in Conference Challenges, and 3-1 in the Big East-Big 12 Battle.
- Baylor is second in the nation and improved to 26-3 when faced with a rest disadvantage.
- RayJ Dennis had a team-high 17 points, with seven assists and five rebounds in 36 minutes.

# **LOCKED DOWN THE DEMONS**

- BU limited Northwestern State to just 14 first-half points, the second-fewest allowed in a half by BU in the Big 12 era (1996-97).
- 40 points were Baylor's fewest allowed since holding No. 6 Villanova to 36 on 12/12/21.
- . BU's 51-point win tied for the 12th widest margin of victory in program history and the largest since beating Mississippi Valley by 64 in the season opener last season.
- BU improved to 45-1 under Drew when holding teams under 50 points.
- Yves Missi recorded his second career double-double with 13 points and 10 rebounds, Baylor's third double-double this season.

# **CRUSHED THE COLONELS**

- BU's 108 points were its most since scoring 117 in the season opener against MVSU last year in the season opener.
- . Baylor allowed zero second-chance points for the first time since Jan. 4, 2022 when they held Oklahoma scoreless
- BU's 25 assists were its most since it had 26 against Texas Tech last season (2/4/23).
- Baylor finished the month of November with an undefeated record for the third time in the last four seasons.
- The Bears won seven games in November for the third time in school history (2021 & 2016).

# GIVING THANKS FOR ANOTHER REGULAR-SEASON TOURNEY TITLE

- With a win over Florida, BU won it's fifth regular-season tournament title in it's last six opportunities.
- . BU improved to 20-11 against SEC opponents during the Drew era, including 15-7 since 2012-13, and six of the
- RayJ Dennis took home tournament MVP Honors highlighted by his 24 points and 8 assists against the Gators.
- Jalen Bridges hit five threes and averaged 18.5 points in two games to join Dennis and Ja'Kobe Walter on the all-tournament team.
- Walter averaged 17.5 points per game, including 11 against the Gators in the championship game.

# **BEARS BEAT THE BEAVERS AT BARCLAYS**

- BU improved to 5-0 to start a season for the fourth time in the last six years.
- Ja'Kobe Walter has the most points by a freshman through five games in the Scott Drew Era (96).
- Yves Missi recorded his career-first double-double, BU's first since Flo Thamba had 12 points and 12 rebounds against Texas last season (2/25/23).
- Missi's 14 rebounds are the most by a Baylor player since Mark Vital had 15 vs. Oklahoma State on March 12, 2021.

# **CRUISING PAST THE 'ROOS**

- Jayden Nunn scored 14-straight first-half points en route to a season-high 25 to lead the Bears past Kansas City
- Ja'Kobe Walter poured in 23 for his second 20-point game of the season.
- It marked the first game with two 20-point scorers for BU since Adam Flagler and Keyonte George did it at Kansas 2/18/23
- RayJ Dennis scored 11 points and dished out 8 assists to reach 500 career assists.
- Baylor improved to 4-0 for the fourth time in the last six seasons.

FAMIE 3-24 23 18 15 1 1 14 22 19 3 3-24 0 0 1 1 5 0 1 1 1 3-24 3	CAREER  100 (23 at BU) 52 (37 at BU) 40 (15 at BU) 20 (19 at BU) 19 (3 at BU) 24 22 19 5  CAREER  11 (1 at BU) 11 (9 at BU) 5 4 (0 at BU) 2 1  CAREER 5 (3 at BU)
23 18 15 1 1 1 14 22 19 3 3 3-24 0 0 0 1 1 5 0 0	100 (23 at BU) 52 (37 at BU) 40 (15 at BU) 20 (19 at BU) 19 (3 at BU) 24 22 19 5  CAREER 11 (1 at BU) 11 (9 at BU) 5 4 (0 at BU) 2 1  CAREER
18 15 1 1 14 22 19 3 3 3-24 0 0 1 1 5 0 1 1	52 (37 at BU) 40 (15 at BU) 20 (19 at BU) 19 (3 at BU) 24 22 19 5  CAREER 11 (1 at BU) 11 (9 at BU) 5 4 (0 at BU) 2 1  CAREER
15 1 1 14 22 19 3 3-24 0 0 1 1 1	40 (15 at BU) 20 (19 at BU) 19 (3 at BU) 24 22 19 5  CAREER 11 (1 at BU) 11 (9 at BU) 6 (2 at BU) 5 4 (0 at BU) 2 1  CAREER
1 1 1 14 22 19 3 3 3-24 0 0 0 1 1 5 0 0 1	20 (19 at BU) 19 (3 at BU) 24 22 19 5  CAREER 11 (1 at BU) 11 (9 at BU) 6 (2 at BU) 5 4 (0 at BU) 2 1  CAREER
1 14 22 19 3 3 3-24 0 0 0 1 1 5 0 0 1	19 (3 at BU) 24 22 19 5  CAREER  11 (1 at BU) 11 (9 at BU) 6 (2 at BU) 5 4 (0 at BU) 2 1  CAREER
14 222 19 3 3 3-24 0 0 1 5 0 1 1	24 22 19 5 CAREER 11 (1 at BU) 11 (9 at BU) 6 (2 at BU) 5 4 (0 at BU) 2 1
22 19 3 3 3-24 0 0 1 5 0 1 1	22 19 5 CAREER 11 (1 at BU) 11 (9 at BU) 6 (2 at BU) 5 4 (0 at BU) 2 1
19 3 3-24 0 0 0 1 5 0 1 1 1	19 5 CAREER 11 (1 at BU) 11 (9 at BU) 6 (2 at BU) 5 4 (0 at BU) 2 1
3 3-24 0 0 0 1 5 0 1 1 1	5 CAREER  11 (1 at BU) 11 (9 at BU) 6 (2 at BU) 5 4 (0 at BU) 2 1 CAREER
3-24 0 0 1 5 0 1 1 1	CAREER  11 (1 at BU) 11 (9 at BU) 6 (2 at BU) 5 4 (0 at BU) 2 1  CAREER
0 0 1 5 0 1 1	11 (1 at BU) 11 (9 at BU) 6 (2 at BU) 5 4 (0 at BU) 2 1
0 0 1 5 0 1 1	11 (1 at BU) 11 (9 at BU) 6 (2 at BU) 5 4 (0 at BU) 2 1
1 5 0 1 1	11 (9 at BU) 6 (2 at BU) 5 4 (0 at BU) 2 1
1 5 0 1 1	6 (2 at BU) 5 4 (0 at BU) 2 1
5 0 1 1	5 4 (0 at BU) 2 1
0 1 1 3- <b>24</b>	4 (0 at BU) 2 1 CAREER
1 1 3- <b>24</b>	2 1 CAREER
1 1 3- <b>24</b>	1 CAREER
3-24	CAREER
	_
3	5 (3 at BU)
3-24	CAREER
3	8 (3 at BU)
0	5 (4 at BU)
4	4
1	4 (2 at BU)
0	2 (0 at BU)
0	1
1	1
3-24	CAREER
4	25 (4 at BU)
3	7 (5 at BU)
8	8
	7 (3 at BU)
3	
-	
3	4
-	
	4 3 8

# PARTICIPATION **CAREER STARTS**

# RayJ Dennis (31 at BU)

- 117 Jalen Bridges (65 at BU) 95 Jayden Nunn (31 at BU)
- 45 Caleb Lohner (O at BU)
- 31 Ja'Kobe Walter
- 28 Yves Missi
- 13 Jonathan Tchamwa Tchatchoua (2 at BU)
- 2 Langston Love
- 1 Josh Ojianwuna

# **CAREER GAMES PLAYED (NCAA)**

- RayJ Dennis (31 at BU)
- 127 Caleb Lohner (65 at BU)
- 126 Jalen Bridges (65 at BU)
- 113 Jonathan Tchamwa Tchatchoua (83 at BU)
- 97 Jayden Nunn (31 at BU)
- 60 Josh Ojianwuna
- 54 Langston Love
- Ja'Kobe Walter 31
- 30 Miro Little
- 30 Yves Missi
- 17 **Austin Sacks**

# SPECIALTY STATISTICS

[PP - Paint; POT - Turnovers; 2nd - Second chance; BP - Bench]

	[BAYLOR-OPPONENT]								
OPPONENT	PP	POT	2ND	BP					
vs. Auburn	32-34	18-16	17-12	25-39					
John Brown	66-28	25-16	18-16	52-15					
Gardner-Webb	48-34	13-11	14-4	29-19					
Kansas City	30-36	14-19	7-11	26-20					
vs. Oregon State	52-38	25-7	9-2	21-24					
vs. Florida	26-38	13-21	14-16	26-14					
Nicholls	42-28	15-2	11-0	62-27					
Northwestern State	36-18	32-6	17-3	29-13					
Seton Hall	28-34	17-14	16-7	19-9					
vs. Michigan State	28-42	22-29	6-15	19-35					
vs. Duke	32-36	12-13	15-7	13-4					
Mississippi Valley	40-20	28-6	13-4	49-18					
Cornell	40-40	12-14	15-6	23-42					
at Oklahoma State	50-36	10-11	12-6	23-6					
BYU	22-34	18-4	6-5	19-26					
Cincinnati	26-32	11-11	9-14	25-9					
at Kansas State	38-28	14-11	18-9	22-14					
at Texas	20-28	7-8	7-12	10-12					
TCU	50-42	11-16	12-13	22-43					
at UCF	30-16	14-6	15-11	32-18					
Iowa State	12-20	13-26	16-12	9-16					
Texas Tech	36-20	16-11	6-2	12-18					
at Kansas	22-30	5-17	15-4	3-3					
Oklahoma	28-20	22-6	13-3	5-22					
at West Virginia	30-36	20-12	22-14	30-36					
at BYU	38-30	14-15	4-20	15-26					
Houston	24-32	7-21	14-9	2-12					
at TCU	22-20	9-22	11-8	1-8					
Kansas	36-46	12-17	11-9	8-10					
Texas	26-22	7-22	7-9	15-24					
at Texas Tech	34-32	9-14	8-13	15-18					
BAYLOR TOTAL	1,044	465	387	646					
Baylor Average	33.7	15.0	12.5	20.8					
OPP TOTAL	910	424	276	600					
Opp Average	29.4	13.7	8.9	19.4					

RUN TRACKER	DAVLOD	ODDONES
GAME	BAYLOR	OPPONEN
vs. Auburn	11-0 13-0	7-0 6-0
John Brown Gardner-Webb	13-U 8-0	6-U 7-0
Kansas City	0-U 11-0	7-0 5-0
vs. Oregon State	8-0	6-0
vs. oregon otate	0-0	0-0
vs. Florida	10-0	7-0
Nicholls	9-0	5-0
Northwestern State	11-0	5-0
Seton Hall	10-0	7-0
vs. Michigan State	9-0	13-0
vs. Duke	12-0	9-0
Mississippi Valley	20-0	5-0 5-0
Cornell	13-0	15-0
Oklahoma State	6-0	7-0
BYU	10-0	6-0
Cincinnati	13-0	7-0
at Kansas State	9-0	9-0
at Texas	6-0	8-0
TCU	7-0	7-0
at UCF	7-0	11-0
Iowa State	12-0	20-0
Texas Tech	13-0	7-0
at Kansas	8-0	9-0
Oklahoma	9-0	5-0
at West Virginia	8-0	6-0
. DVII		0.0
at BYU	8-0 12-0	8-0 10-0
Houston at TCU	12-U 10-0	8-0
Kansas	10-0 8-N	8-U 6-D
Texas	0-U 11-0	6-0
10409	11-0	0-0
at Texas Tech	9-0	16-0

### FINDING OTHER WAYS TO WIN

- Despite snapping a streak of 1,032 straight games with at least one 3-pointer, the Bears found a way to win a 77-62 contest against Gardner-Webb.
- Baylor also snapped a streak of 181-straight games of making 2-plus three-pointers.
- Ja'Kobe Walter had a team-high 14-points to lead the Bears for a second time in three games.
- Yves Missi established a career high in points (11), blocks (5) and rebounds (8).

# **CAUGHT THE TIGERS BY THE TAIL**

- Trailing by 9 at the half and 6 with 6-minutes to play, BU used a 13-2 run over the next five minutes to take control of
  the game and open the season with a win against a power conference opponent for the first time since Colorado in 2013.
- BU improved to 19-2 in season openers under **Scott Drew** (five-straight wins).
- Five-star freshman Ja'Kobe Walter burst out of the gates with 28-points, the most by a freshman in a debut in program history.
- Walter is one of four freshman in Big 12 history to score at least 28 points in his debut, and the only one to do it
  against a power conference opponent.
- Walter went a perfect 10-for-10 from the free throw line making him the ninth different player in program history to shoot 1.000 percent from the line [min. 10 attempts]

# **ELEVEN CONSECUTIVE POSTSEASON BERTHS**

- Baylor is on a school-record streak of 11-consecutive postseason berths and has appeared in 14 of the last 15
  postseasons. BU made seven postseason appearances in the program's 97 seasons prior to the Scott Drew era.
- Baylor is 1 of 8 teams to appear in every postseason since 2012, joining Gonzaga, Iona, Kansas, Michigan State, Oregon, Saint Mary's and Virginia.
- BU earned NCAA bids in 2012, 2014, 2015, 2016, 2017, 2019, 2021, 2022, and 2023 and NIT bids in 2013 and 2018.
- Baylor has appeared in 13 of 14 postseasons since 2008. Prior to that, Baylor's only postseason berths were in 1946 (NCAA), 1948 (NCAA), 1950 (NCAA), 1987 (NIT), 1988 (NCAA), 1990 (NIT) and 2001 (NIT).

# THREE-STRAIGHT TOP-THREE SEEDS

- Last season, Baylor earned its third-straight top-three seed for a third-straight NCAA Tournament joining Kansas, and Gonzaga as the only four teams to accomplish that.
- 2023 marked the fourth time BU has earned a No. 3 seed after also doing it in 2010, 2012, 2015 and 2017.
- Baylor has earned a top-3 seed in 7 of the last 13 NCAA Tournaments.
- BU is 17-6 in NCAAT games as the higher seed, but 2021 was the first time as a higher seed after the Sweet 16.
- BU is 3-5 in NCAAT games as the lower/same seed, though four of those five losses were to top-2 seeds.

# A TOP-25 STAPLE

- BU has now been ranked in 93 of the last 94 AP Polls.
- Ranked in the AP Top-25 for 28-straight weeks, Baylor has the eighth-longest active streak in the country and the third-longest in the Big 12 Conference. (Houston 83, Kansas 62).
- Ranked as high as No. 6 this year, The Bears have now been ranked in the top-10 for a fifth-straight year, one of
  just five programs (Duke, Gonzaga, Kansas and Kentucky) to accomplish that feat.
- BU spent a school-record 54 weeks in the AP Top-10 from Dec. 16, 2019-Dec. 5, 2022.
- Baylor set a school-record streak of 65-straight weeks ranked in the AP Top 25 (previous record was 25). The streak lasted from Nov. 5, 2019 to Jan 9, 2023 (1,161 Days).

### THE BIG 12'S MOST WINS IN CONFERENCE CHALLENGES

- Baylor is 14-4 in conference challenges 8-2 in Big 12/SEC Challenge, 3-1 in Big 12/Pac-12, 3-1 in Big 12/Big East.
- Baylor's 14-4 record in conference challenges (Big 12-Big East, Big 12/SEC, Big 12/Pac-12) is best in the Big 12, followed by Kansas at 12-7, OSU at 11-8, Iowa State at 10-8, Texas Tech at 10-9, OU at 10-9, Texas at 8-9, TCU at 7-7, K-State at 7-11 and WVU at 5-10.

# SUCCESS IN TOURNAMENTS

- Baylor is 42-13 in regular-season tournaments during the Drew era, including titles in 4 of the last 5 tournaments.
- BU is 29-5 in its eight regular-season tournaments since 2013-14, going 3-1, 3-1, 3-1, 4-0, 4-0, 3-1, 3-0, 3-0, 1-1 and 2-0.
- BU advanced to championship games in the 2007 Paradise Jam (won), 2008 76 Classic (lost), 2011 Las Vegas
  Classic (won), 2013 Maui Invitational (lost), 2014 Las Vegas Invitational (lost), 2016 Battle 4 Atlantis (won), 2017
  Hall of Fame Classic (won), 2019 Myrtle Beach Invitational (won) and 2021 Battle 4 Atlantis (won).
- Baylor has won seven regular-season tournament titles under Drew 2023 NIT Season Tip-Off, 2021 Battle 4
   Atlantis, 2019 Myrtle Beach Invitational, 2017 Hall of Fame Classic, 2016 Battle 4 Atlantis, 2011 Las Vegas
   Classic and 2007 Paradise Jam.

### RANKED IN EVERY AP TOP 25 SPOT IN LAST SEVEN YEARS

- Baylor has been ranked in every AP Top 25 spot at some point in the last seven years (since March 2, 2015).
- The Bears were ranked in every AP Top 10 spot at some point over the last three seasons (since Dec. 6, 2021).

24
)24
119
123
)24
019
123
)23
017
17
019
017

# **SCOTT DREW COACHING TREE**

- Four current Division I head coaches took their first DI head coaching jobs after stints on Scott Drew's BU staff.
- Jerome Tang is in his second year as head coach at Kansas State. He was a member of Drew's original Baylor staff in 2003-04 and spent 19 years with Drew.
- Grant McCasland is in his first season as head coach at Texas Tech. He spent five years as a Baylor assistant before taking over as Arkansas State head coach for one season in 2016-17.
- Matthew Driscoll is in his 15th season as head coach at North Florida after six seasons as a Baylor assistant.
- Paul Mills is in his first season as head coach at Wichita State. He was a member of Drew's original Baylor staff in 2003-04 and spent 14 years with Drew, the final eight as an assistant coach.
- All four former assistants have led their teams to NCAA Tournaments Driscoll led UNF to the 2015 NCAA
  Tournament, while McCasland took UNT to the 2021 Second Round and Mills took ORU to the 2021 Sweet 16.
- Additionally, McCasland led North Texas to the NIT Championship in 2023, prior to leaving for Texas Tech.
- Drew is 1-4 all time when facing a former assistant as a head coach.

# **PROTECTING HALFTIME LEADS**

- Baylor is 129-15 when leading at halftime since the start of 2017-18.
- Baylor has won 90% of its games (246-28) when leading at the half in the last 10 + seasons ... 18-2 in 2023-24, 19-5 in 2022-23 20-3 in 2021-22, 24-0 in 2020-21, 21-2 in 2019-20, 15-3 in 2018-19, 15-0 in 2017-18, 18-3 in 2016-17, 18-2 in 2015-16, 21-7 in 2014-15, 18-2 in 2013-14, 17-1 in 2012-13 and 26-1 in 2011-12.
- BU has won 43% of games in which it's been tied or trailing at the half since 2011-12, going 69-94 in those.

# SECOND-MOST WINS AMONG BIG 12 TEAMS IN LAST 13 YEARS

- Baylor's 317-126 record since 2011-12 trails only Kansas (354-95) among Big 12 teams.
- Houston (312-121) is third, Cincinnati (301-132) is fourth, BYU (298-140) is fifth, Iowa State (261-169) is sixth,
  Texas (260-175) is seventh, West Virginia (253-183) is eighth, Kansas State (250-181) is ninth, Oklahoma (249172) is 10th, Texas Tech (242-183) is 11th, Oklahoma St. (229-195) is 12th, TCU (227-202) is 13th and UCF
  (227-177) is 14th.
- Baylor has averaged 24.6 wins per season over the last 11 seasons since 2011-12.

# **NON-CONFERENCE HIGHLIGHTS**

- Baylor is 14-3 against the Big East during the Drew era.
- The Bears are 20-11 against the SEC during the Drew era, including 15-7 since 2012-13.
- Baylor is 5-0 against Big Ten teams since 2016 with two wins over Michigan State and Wisconsin, along with a win over Illinois.
- The Bears are 11-1 against their last 12 Pac 12 opponents, with wins in each of their last 6 meetings against teams from out west.
- Drew is 6-6 against the ACC since BU's first year without scholarship restrictions in 2007-08.

# POINT GUARDS THRIVE IN DREW'S SYSTEM

- Twelve of Baylor's 13 starting point guards during the **Scott Drew** era have earned All-Big 12 recognition.
- Baylor's starting point guard has earned All-Big 12 recognition in 17 of 18 seasons since 2004-05.
- Adam Flagler (2023), James Akinjo (2022), Jared Butler (2019, 2020, 2021), Davion Mitchell (2020, 2021),
   Makai Mason (2019), Manu Lecomte (2017, 2018), Lester Medford (2016), Kenny Chery (2014, 2015), Pierre Jackson (2012, 2013), Tweety Carter (2010), Curtis Jerrells (2007, 2008, 2009) and Aaron Bruce (2005, 2006, 2007) have earned All-Big 12 recognition.

# DUNKS

# **BAYLOR 99 OPPONENT 74**

- 19 Yves Missi
- 2 Josh Ojianwuna
- 13 Jalen Bridges
- 7 Caleb Lohner
- 5 Ja'Kobe Walter
- RayJ Dennis
- 2 Langston Love
- 2 Miro Little
- 1 Dantwan Grimes

A	SSISTS									
SEASON LEADERS										
	PLAYER	SEASON	GP	AVG	AST					
1.	Nelson Haggerty	1994-95	28	10.14	284					
2.	Pierre Jackson	2012-13	36	7.08	255					
3.	Pierre Jackson	2011-12	38	5.87	223					
4.	Lester Medford	2015-16	34	6.53	222					
5.	RayJ Dennis	2023-24	31	6.71	208					
6.	Curtis Jerrells	2008-09	39	4.92	192					
7.	Nelson Haggerty	1992-93	26	7.27	189					
8.	Tweety Carter	2009-10	32	5.88	188					
9.	James Akinjo	2021-22	32	5.78	185					
10.	Micheal Williams	1987-88	34	5.35	182					
11.	Kenny Chery	2013-14	37	4.70	174					
12.	DeMarcus Minor	1999-00	29	5.83	169					

# **ASSISTS PER GAME**

0.0.0 0	/\!!!E			
SON LEADERS	MINIMUM 100	ASSISTS		
PLAYER	SEASON	GP	AST	AVG
<b>Nelson Haggerty</b>	1994-95	28	284	10.14
Nelson Haggerty	1993-94	22	161	7.32
Nelson Haggerty	1992-93	26	189	7.27
Pierre Jackson	2012-13	36	255	7.08
RayJ Dennis	2023-24	31	208	6.71
Lester Medford	2015-16	34	222	6.53
Vinnie Johnson	1978-79	25	159	6.11
Vinnie Johnson	1977-78	25	149	5.96
Tweety Carter	2009-10	32	188	5.88
Pierre Jackson	2011-12	38	223	5.86
<b>DeMarcus Minor</b>	1999-00	29	169	5.83
	PLAYER Nelson Haggerty Nelson Haggerty Nelson Haggerty Pierre Jackson RayJ Dennis Lester Medford Vinnie Johnson Tweety Carter Pierre Jackson	PLAYER         SEASON           Nelson Haggerty         1994-95           Nelson Haggerty         1993-94           Nelson Haggerty         1992-93           Pierre Jackson         2012-13           RayJ Dennis         2023-24           Lester Medford         2015-16           Vinnie Johnson         1978-79           Vinnie Johnson         1977-78           Tweety Carter         2009-10           Pierre Jackson         2011-12	PLAYER         SEASON         GP           Nelson Haggerty         1994-95         28           Nelson Haggerty         1993-94         22           Nelson Haggerty         1992-93         26           Pierre Jackson         2012-13         36           RayJ Dennis         2023-24         31           Lester Medford         2015-16         34           Vinnie Johnson         1978-79         25           Vinnie Johnson         1977-78         25           Tweety Carter         2009-10         32           Pierre Jackson         2011-12         38	PLAYER         SEASON         GP         AST           Nelson Haggerty         1994-95         28         284           Nelson Haggerty         1993-94         22         161           Nelson Haggerty         1992-93         26         189           Pierre Jackson         2012-13         36         255           RayJ Dennis         2023-24         31         208           Lester Medford         2015-16         34         222           Vinnie Johnson         1978-79         25         159           Vinnie Johnson         1977-78         25         149           Tweety Carter         2009-10         32         188           Pierre Jackson         2011-12         38         223

KENPOM RANKINGS (2023-24 SEASON)									
CATEGORY	NATIONAL	<b>BIG 12</b>							
Team Rankings — + 22.60	14th	3rd							
Adj. Offensive Eff. — 123.8	5th	1st							
Adj. Defensive Eff. — 101.2	71st	12th							

# **54 PRO PLAYERS IN DREW ERA**

- In Scott Drew's 20 years at Baylor, 54 of his players have gone on to professional careers.
- Eight Bears are currently on NBA rosters Kendall Brown (Pacers), Jared Butler (Wizards), Keyonte George (Jazz), Davion Mitchell (Kings), Royce O'Neale (Nets), Taurean Prince (Lakers), Jeremy Sochan (Spurs) and Ishmail Wainright (Trail Blazers).
- In addition to the eight current NBA players, eight more of Drew's former players have played in the NBA (most recent team) — Quincy Acy (Raptors), Freddie Gillespie (Raptors), Pierre Jackson (Mavs), Cory Jefferson (Suns), Perry Jones III (Thunder), Quincy Miller (Kings), Johnathan Motley (Clippers) and Ekpe Udoh (Jazz).
- With his selection to the rookie team in the Rising Stars Challenge in 2023, **Jeremy Sochan** became the first player in program history to be a participant in the NBA's All-Star Weekend.

# HISTORY OF DEVELOPMENT WITH REDSHIRTS

- Baylor has a track record of success when redshirting players. Adam Flagler, Davion Mitchell, MaCio Teague,
   Freddie Gillespie, Mark Vital, Ekpe Udoh, Johnathan Motley, Cory Jefferson, Brady Heslip, Jo Lual-Acuil
   Jr., Manu Lecomte have all gone on to professional careers after redshirting.
- Jonathan Tchamwa Tchatchoua redshirted in 2019-20 while sitting out to satisfy NCAA transfer rules, Langston Love redshirted during the 2021-22 season and freshman Omar Adegbola has elected to use a redshirt year in 2023-24.

# **BAYLOR BASKETBALL ON THE RADIO**

- Baylor basketball is aired live via the Baylor Sports Media Network from Playfly on ESPN Central Texas and Flagship station 1660AM/92.3 FM ESPN Radio (KRZI) in Waco and worldwide on Sirius/XM Radio.
- Games are broadcast by the "Voice of the Bears" John Morris, who was named NSMA 2019 Texas co-Sportscaster of the Year on Jan. 13, 2020, and Baylor Hall of Famer Pat Nunley.
- Morris is in his 40th year doing BU broadcasts (29th full-time), and Nunley is in his 43rd season as analyst.
- At 29 years together, Morris and Nunley rank in the top-5 of the longest radio duo's in men's college basketball
- All of Baylor's games can be heard live on the Internet at https://www.centexsportsfan.com.

# OFFENSIVE REBOUNDING A BAYLOR STAPLE

- BU is third in the conference (26th in the nation) in offensive rebound % (34.8%) according to KenPom.
- Baylor has ranked top-13 nationally in offensive rebounding percentage in nine of the last 10 seasons since 2013 14, including six times ranked in the nation's top-5. The Bears only cracked the top-20 once in Drew's first 10 years.
- Baylor finished ranked No. 13 nationally in 2021-22, No. 5 nationally in 2020-21, No. 8 in 2019-20, No. 2 in 2018-19, No. 9 in 2017-18, No. 3 in 2016-17, No. 4 in 2015-16, No. 1 in 2014-15 and No. 3 in 2013-14. Prior to that top-10 streak, BU's best rank was No. 16 in 2011-12.

# **BREAKTHROUGH IN BIG 12**

- BU is 171-111 in Big 12 play in 14 seasons since 2010 after going 59-149 in the league's first 13 seasons.
- BU is 188-131 in Big 12 play in 16 seasons since 2008 after going 45-131 in the league's first 11 seasons.
- Baylor is 64-52 in Big 12 road games since 2012, second-best in the league behind only Kansas (70-46).
- BU has won 8+ Big 12 games in 13-straight seasons after winning 8+ just 3 times in the league's first 15 years.
- BU has double-digit Big 12 wins in six-straight seasons, 8 of the last 9 years and 10 of the last 14 seasons. BU
  didn't reach double-digit Big 12 wins in any of its first 13 years in the league before reaching 10+ for the first
  time in 2010.

# DREW IS THIRD BIG 12 COACH TO REACH 150 CONFERENCE WINS

- Scott Drew joined Rick Barnes and Bill Self as the only coaches to reach 150 Big 12 wins on March 4, 2021 vs. OSU.
- Drew needed 136 games over 2,940 days for his first 50 Big 12 wins (50-86), 88 games over 1,821 days for his next 50 Big 12 wins (50-38) and only 77 games over 1,493 days for his next 50 Big 12 wins (50-27).

# **IMPRESSIVE NON-CONFERENCE NUMBERS AT HOME**

- Baylor is 88-4 in its last 91 non-conference home games dating back to Dec. 12, 2012.
- Baylor is 152-16 in non-conference home games in the **Drew era**, including 123-8 since 2007-08.
- Baylor is 67-8 in home games against unranked opponents (including Big 12 play) since 2016.

# **GRADUATING 91 PERCENT OF SENIORS**

- Since Scott Drew took over the Baylor Basketball program in 2003, 40 of 44 scholarship players who have
  played their final years of collegiate eligibility under Drew have graduated from Baylor.
- Players recruited by Drew to graduate at Baylor: Tim Bush, Patrick Fields, Aaron Bruce, Mamadou Diene, Delbert Simpson, Curtis Jerrells, Henry Dugat, Kevin Rogers, Tweety Carter, Josh Lomers, Ekpe Udoh, Fred Ellis, Quincy Acy, Anthony Jones, J'mison Morgan, A.J. Walton, Cory Jefferson, Brady Heslip, Gary Franklin, Kenny Chery, Royce O'Neale, Lester Medford, Rico Gathers, Taurean Prince, Al Freeman, Johnathan Motley, Ishmail Wainright, Manu Lecomte, Jo Lual-Acuil Jr., Nuni Omot, Jake Lindsey, King McClure, Freddie Gillespie, Devonte Bandoo, MaCio Teague, Jared Butler, Mark Vital, Flo Thamba, Matthew Mayer and Adam Flagler.

# **BIG 12 CHAMPIONSHIP RECORDS**

# BAYLOR INDIVIDUAL

### **GAME**

Minutes: 43, twice - Curtis Jerrells vs. Colorado, 3/13/08;

DeMarcus Minor vs. Colorado, 3/8/01

Points: 31, three times — Curtis Jerrells vs. Missouri, 3/8/07;

Perry Jones III vs. Kansas State, 3/8/12; Pierre Jackson vs. Oklahoma State, 3/14/13

Field Goals Made: 12, twice — Curtis Jerrells vs. Missouri, 3/8/07;

Kish Lewis vs. Oklahoma State, 3/4/99

Field Goals Attempted: 24 - DeMarcus Minor vs. Iowa State, 3/9/01

Field Goal Percentage (min. 9 attempts):

90.9 - Jalen Bridges vs. Iowa State, 3/9/23 [10-of-11]

3-Point Field Goals Made: 7, Jalen Bridges vs. Iowa State, 3/9/23

 $\textbf{3-Point Field Goals Attempted: } 11, twice-Brady \ Heslip \ vs. \ Texas, \ 3/14/14;$ 

Pierre Jackson vs. Oklahoma State, 3/14/13

3-Point Percentage (min. 6 attempts): 87.5, Jalen Bridges vs. Iowa State, 3/9/23 [7-of-8]

Free Throws Made: 13, twice — DeMarcus Minor vs. Colorado, 3/8/01;

Pierre Jackson vs. Oklahoma State, 3/14/13

Free Throws Attempted: 15 - DeMarcus Minor vs. Colorado, 3/8/01

Free Throw Percentage (min. 10 attempts):

92.9 - Pierre Jackson vs. Oklahoma State, 3/14/13 [13-of14]

Rebounds: 20 - Kevin Rogers vs. Nebraska, 3/11/09

Offensive Rebounds: 8 — Cory Jefferson vs. TCU, 3/12/14;

Mark Vital vs. Oklahoma State, 3/12/21

Defensive Rebounds: 18 — Kevin Rogers vs. Nebraska, 3/11/09

Assists: 11 — Jake Lindsey vs. Kansas State, 3/9/17 Blocked Shots: 8 — John Flippen vs. Nebraska, 3/9/00 Steals: 6 — Wendell Greenleaf vs. Colorado, 3/8/01

Turnovers: 7, three times — Roscoe Biggers vs. Iowa State, 3/10/05; Nuni Omot vs. WVU, 3/8/18; Jared Butler vs. Kansas State, 3/11/21

### CAREER

Games Played: 9, four times - Tweety Carter, 2007-10; Anthony Jones, 2009-12;

Rico Gathers, 2013-16; Taurean Prince, 2013-16 Games Started: 9 — Tweety Carter, 2007-10 Minutes: 295 — Tweety Carter, 2007-10 Minutes Per Game (min. 2 games):

38.0 — DeMarcus Minor, 2000-01 [190 minutes in five games]

Points: 148 — Curtis Jerrells, 2006-09

Field Goals Made: 52 — Curtis Jerrells, 2006-09 Field Goals Attempted: 116 — LaceDarius Dunn, 2008-11

Field Goal Percentage (min. 5 made/game): 60.0-R.T.~Guinn,~2002-03~[12-of-20]

3-Point Field Goals Made: 24 — Brady Heslip, 2012-14
 3-Point Field Goals Attempted: 58 — LaceDarius Dunn, 2008-11
 3-Point Percentage (min. 2 made/game): 54.5, twice —

Logan Kosmalski, 2000-01 [6-of-11]; Kenny Taylor, 2003 [6-of-11]

Free Throws Made: 31, twice — DeMarcus Minor, 2000-01; LaceDarius Dunn, 2008-11

Free Throws Attempted: 38 — DeMarcus Minor, 2000-01

 $\textbf{Free Throw Percentage (min. 2.5 made/game)}: 84.0 - Pierre Jackson, 2012 \cdot 13 \ [21 \cdot of \cdot 25]$ 

 $\label{eq:Rebounds: 66, twice - Kevin Rogers, 2006-09; Rico Gathers, 2013-16} \\ \textbf{Rebounds Per Game}: 11.3 - Kish Lewis, 1998-99 [34 rebounds in three games] \\$ 

Assists: 28, twice — Curtis Jerrells, 2006-09; Kenny Chery, 2014-15

Assists Per Game (min. 2 games): 6.0 — Pierre Jackson, 2012-13 [24 assists in four games]

**Blocked Shots**: 18 — Isaiah Austin, 2013-14 **Steals**: 15 — LaceDarius Dunn, 2008-11

Steals Per Game (min. 2 games): 2.7 — Kish Lewis (1998-99) [eight steals in three games]

Turnovers: 22 — Curtis Jerrells, 2006-09 Personal Fouls: 27 — Rico Gathers, 2013-16 Foul Outs: 3 — Mamadou Diene, 2006-09

# **BAYLOR TEAM**

# GAME

Points: 97 - vs. Missouri, 3/8/07

Field Goals Made: 34 - vs. Missouri, 3/8/07

Field Goals Attempted: 75 — vs. Oklahoma State, 3/12/21 Field Goal Percentage: 63.0 — vs. Missouri, 3/8/07 [34-of-54] 3-Point Field Goals Made: 14 — vs. lowa State, 3/9/23 3-Point Field Goals Attempted: 31 — vs. Oklahoma State, 3/6/97

3-Point Percentage (min. 10 attempts): 60.0 — vs. Missouri, 3/8/07 [9-of-15]

Free Throws Made: 26 - vs. West Virginia, 3/12/15 Free Throws Attempted: 35 - vs. Oklahoma, 3/13/14

Free Throw Percentage (min. 15 attempts): 87.5 — vs. Missouri, 3/8/07 [14-of-16]

Rebounds: 46, twice — vs. Texas, 3/8/98; vs. Texas 3/10/16 Offensive Rebounds: 26 — vs. Nebraska, 3/9/98

**Defensive Rebounds**: 33 — vs. Iowa State, 3/10/01 **Assists**: 20 — vs. Colorado, 3/8/01

Blocked Shots: 10, twice - vs. Texas, 3/14/14; vs. lowa State, 3/10/00

Steals: 13 vs. Kansas, 3/13/15

Turnovers: 22 - vs. West Virginia, 3/8/18

**Personal Fouls:** 26, three times - vs. Colorado, 3/8/01; vs. TAMU, 3/8/98; vs. WVU, 3/18/18

# **BIG 12 CHAMPIONSHIP INDIVIDUAL HIGHS**

Rico Gathers vs. West Virginia, 2015

Perry Jones III vs. Kansas State, 2012 Ekpe Udoh vs. Texas, 2010 LaceDarius Dunn vs. Texas, 2009 Curtis Jerrells vs. Colorado, 2008

Cory Jefferson vs. Texas, 2014

A.J. Walton vs. Kansas, 2012

7

<b>BAYLO</b>	IR	REBOUND	)S	OPPON	FNT
		1. 20	Kevin Rogers vs. Nebraska, 2009		
POINTS		- 2. 15	Mark Vital vs. Oklahoma State, 2021	POINTS	
1. 31	Pierre Jackson vs. Oklahoma State, 2013	15	Quincy Acy vs. Oklahoma, 2011	1. 38	Marcus Fizer, Iowa State, 2000
31	Perry Jones III vs. Kansas State, 2012	4. 14	Terry Black vs. Colorado, 2001	2. 32	Richard Roby, Colorado, 2008
31	Curtis Jerrells vs. Missouri, 2007	14	Kish Lewis vs. Oklahoma State, 1999	3. 29	Kevin Durant, Texas, 2007
4. 30	DeMarcus Minor vs. Colorado, 2001	6. 13	Taurean Prince vs. Texas, 2016	4. 26	Jacob Pullen, Kansas State, 2010
5. 29	Kish Lewis vs. Oklahoma State, 1999	13	Rico Gathers vs. Kansas, 2015	5. 25	Cade Cunningham, Oklahoma State, 2021
6. 28	Jalen Bridges vs. Iowa State, 2023	13	Cory Jefferson vs. Texas, 2014	25	Marcus Hall, Colorado, 2008
7. 27	Manu Lecomte vs. West Virginia, 2018	9. 12	Royce O'Neale vs. TCU, 2014		
27	DeMarcus Minor vs. Iowa State, 2000	12	Rico Gathers vs. Oklahoma State, 2013	REBOUND	)S
27	Brian Skinner vs. Texas A&M, 1998	12	Mamadou Diene vs. Texas, 2007	1. 20	Mosley, Colorado, 2001
10. 25	Ekpe Udoh vs. Texas, 2010	12. 11	Jo Lual-Acuil Jr. vs. Kansas State, 2017	2. 16	Stevie Johnson, Iowa State, 2000
25	Henry Dugat vs. Missouri, 2007	11	Cory Jefferson vs. Oklahoma, 2014	3. 14	Jordan Henriquez, Kansas State, 2012
25	DeMarcus Minor vs. Iowa State, 2001	11	Perry Jones III vs. Missouri, 2012	14	Dominique Sutton, Kansas State, 2010
13. 24	MaCio Teague vs. Kansas State, 2021	11	Perry Jones III vs. Kansas State, 2012	14	Cole Aldrich, Kansas, 2009
24	Taurean Prince vs. Texas, 2016	11	Ekpe Udoh vs. Kansas State, 2010	6. 13	Kevin Durant, Texas, 2007
24	Brady Heslip vs. Texas, 2014	11	Kevin Rogers vs. Colorado, 2008		
24	LaceDarius Dunn vs. Kansas, 2009	11	Brian Skinner vs. Nebraska, 1998	ASSISTS	
17. 23	Davion Mitchell vs. Kansas State, 2021	19. 10	Mark Vital vs. Kansas State, 2021	1. 14	Doug Gottlieb, OSU, 1999
23	Lawrence Roberts vs. Kansas State, 2002	19. 10	Royce O'Neale vs. Texas, 2014	2. 11	Carl Blair, Oklahoma, 2011
19. 22	Kenny Taylor vs. Texas Tech, 2003	10	Royce O'Neale vs. Oklahoma, 2014	3. 11	Jevon Carter, West Virginia, 2018
20. 22	Tevis Stukes vs. Nebraska, 2000	10	Cory Jefferson vs. TCU, 2014	4. 10	Marcus Hall, Colorado, 2008
21. 21	Quincy Acy vs. Oklahoma, 2011	10	Cory Jefferson vs. Oklahoma State, 2013	5. 9	Isaiah Taylor, Texas, 2016
21	Brian Skinner vs. Oklahoma State, 1997	10	Quincy Acy vs. Missouri, 2012	6. 8	Devonte' Graham, Kansas, 2016
23. 20	Kenny Chery vs. Kansas, 2015	10	R.T. Guinn vs. Texas Tech, 2003	0. 8 8	Kyan Anderson, TCU, 2014
20	Cory Jefferson vs. TCU, 2014	10	Lawrence Roberts vs. Kansas State, 2002	8	Phil Pressey, Missouri, 2012
20	Tweety Carter vs. Texas, 2010	10	Lawrence Hoberts vs. Kansas State, 2002	8	Will Chavis, Texas Tech, 2003
20	Kevin Rogers vs. Texas, 2009	ACCICTO		8	Fredie Williams, Texas, 2001
20	Curtis Jerrells vs. Colorado, 2008	ASSISTS		- 8	
20	Curtis Jerrells vs. Colorado, 2006	1. 11	Jake Lindsey vs. Kansas State, 2017	0	Jamaal Tinsley, Iowa State, 2000
		2. 8	Pierre Jackson vs. Kansas State, 2012	DI OOVED	OUOTO
FIELD GO	ALS MADE	3. 7	Kenny Chery vs. West Virginia, 2015	BLOCKED	
1. 12	Curtis Jerrells vs. Missouri, 2007	- 7	Kenny Chery vs. Oklahoma, 2014	1. 6	Kalib Boone, Oklahoma State, 2021
12	Kish Lewis vs. Oklahoma State, 1999	7	Pierre Jackson vs. Kansas, 2012	2. 5	Jeff Withey, Kansas, 2012
3. 11	DeMarcus Minor vs. Iowa State, 2000	7	LaceDarius Dunn vs. Texas, 2010	5	Marcus King-Stockton, Colorado, 2008
11	Brian Skinner vs. Texas A&M, 1998	7	Wendell Greenleaf vs. Kansas State, 2002	4. 4	Jordan Henriquez, Kansas State, 2012
11	Perry Jones III vs. Kansas State, 2012	7	DeMarcus Minor vs. Iowa State, 2001	5. 3	11 times
6. 10	Jalen Bridges vs. Iowa State, 2023	9. 6	Mark Vital vs. Kansas State, 2021		last by Demarion Watson, Iowa State, 2023
10	MaCio Teague vs. Kansas State, 2021	6	Pierre Jackson vs. Missouri, 2012		
10	DeMarcus Minor vs. Iowa State, 2001	6	Curtis Jerrells vs. Colorado, 2008	STEALS	
	20	6	Aaron Bruce vs. Iowa State, 2005	1. 6	Jevon Carter, West Virginia, 2018
3 DUINT	FIELD GOALS MADE	6	DeMarcus Minor vs. Texas, 2001	2. 5	Tamin Lipsey, Iowa State, 2023
	Jalen Bridges vs. Iowa State, 2023	. 6	Tevis Stukes vs. Iowa State, 2000	5	Will Blalock, Iowa State, 2005
1. 7	<u> </u>			5	Stephane Pelle, Colorado, 2001
2. 6	Brady Heslip vs. Texas, 2014	BLOCKED	SHOTS	_ 5	Jamaal Tinsley, Iowa State, 2000
6	LaceDarius Dunn vs. Kansas, 2009	1. 8	John Flippen vs. Nebraska, 2000	5. 4	DaJuan Gordon, Kansas State, 2021
6 E 4	Kenny Taylor vs. Texas Tech, 2003	2. 7	Isaiah Austin vs. Texas, 2014	4	Devonte' Graham, Kansas, 2016
5. 4	Davion Mitchell vs. Kansas State, 2021	3. 5	Isaiah Austin vs. Oklahoma, 2014	4	Jevon Carter, West Virginia, 2015
4	Makai Mason vs. Iowa State, 2018	5	Isaiah Austin vs. TCU, 2014	4	Dominique Sutton, Kansas State, 2010
4	Kenny Chery vs. Kansas, 2015	5	Mamadou Diene vs. Kansas, 2009	4	Kevin Durant, Texas, 2007
4	Brady Heslip vs. Iowa State, 2014	5	Brian Skinner vs. Texas A&M, 1998	4	Marcus Hal, Colorado, 2006
4	Brady Heslip vs. Missouri, 2012	7. 4	Jo Lual-Acuil Jr. vs. West Virginia, 2018	4	Doug Gottlieb, Oklahoma State, 1999
4	Brady Heslip vs. Kansas, 2012	4	Josh Lomers vs. Texas, 2010	•	3, 2, 2, 2, 2, 2, 2, 2, 2, 2, 2, 2, 2, 2,
4	LaceDarius Dunn vs. Kansas State, 2010	4	Mamadou Diene vs. Colorado, 2006		
4	Wendell Greenleaf vs. Nebraska, 2000	4	Greg Davis vs. Kansas State, 2002		
4	Tevis Stukes vs. Nebraska, 2000	4	Ben Echols vs. Iowa State, 2000		
		4	Brian Skinner vs. Oklahoma State, 1997		
FREE THE	ROWS MADE				
1. 13	Pierre Jackson vs. Oklahoma State, 2013	STEALS			
13	DeMarcus Minor vs. Colorado, 2001		Dala Pannar va Oklahama	_	
3. 10	Manu Lecomte vs. West Virginia, 2018	1. 6	Dale Bonner vs. Oklahoma		
4. 9	Royce O'Neale vs. West Virginia, 2015	6 2 E	Wendell Greenleaf vs. Colorado, 2001		
9	Quincy Acy vs. Oklahoma, 2011	3. 5	Kenny Chery vs. Iowa State, 2014		
6. 8	Taurean Prince vs. Texas, 2016	4. 4	A.J. Walton vs. Kansas State, 2012		
7 7	Rico Gathers vs. West Virginia 2015	4	Henry Dugat vs. Colorado, 2008		

12 **BAYLORBEARS.COM** 

13 times –

7. 3

Terry Black vs. Iowa State, 2000

last by Davion Mitchell vs. K-State, 2021

# **BIG 12 CHAMPIONSHIP TEAM HIGHS**

BAYLOR				FREE THROWS MADE					OPPONENT					FREE THROWS ATTEMPTED				
POIN				1.	26	vs. West Virginia	2015	POIN		-14 1		1.	37	Colorado	2001			
1.	97	vs. Missouri	2007	2.	24	vs. Texas	2014	<u> </u>	91	Colorado	2008	2.	33	Oklahoma State	2013			
2.	86				24	vs. Kansas	2012	2.	90				33	Oklahoma	2011			
۷.		vs. Texas	2014	4.	23	vs. Oklahoma	2014			Missouri	2012		33	Texas A&M	1998			
	86	vs. Texas	2010		23	vs. Oklahoma State	2013	3.	84	Oklahoma	2011	5.	31	Missouri	2012			
_	86	vs. Colorado	2001					_	84	Colorado	2001							
5.	82	vs. Kansas State	2012	FREE	THR	OWS ATTEMPTE	n	5.	83	Oklahoma State	2021	FT D	ERCEI	NTAGE (MIN. 10	ATT \			
				1.	35	vs. Oklahoma	2014		83	Iowa State	2019	1.	100.0		2009			
FIELD	O GOA	LS MADE			34				83	Missouri	2007		87.9					
1.	34	vs. Missouri	2007	2.		vs. West Virginia	2015		83	Oklahoma State	1999	2.		Oklahoma	2011			
2.	33	vs. Kansas State	2012	3.	32	vs. Missouri	2007					3.	86.7	Oklahoma State	1999			
3.	31	vs. TCU	2014	_	32	vs. Colorado	2001	FIELI	D GOA	LS MADE		4.	83.3	Iowa State	2000			
4.	30	vs. Texas	2010	5.	31	vs. Colorado	2008	1.	34	Colorado	2008	5.	80.8	Oklahoma State	2021			
5.	29	vs. Oklahoma State	2021					2.	32	Missouri	2007	6.	80.6	Missouri	2012			
6.	27	vs. Kansas State	2010	FT P	ERCE	NTAGE (MIN. 10 A	ATT.)	3.	31	Texas	2014							
0.	27	vs. Kansas	2009	1.	92.9	vs. Kansas State	2021	4.	30	lowa State	2014	REBO	DUND	S				
	27	vs. Colorado	2008	2.	92.3	vs. Iowa State	2023	4.	30	lowa State	2019	1.	50	Colorado	2001			
				3.	87.5	vs. Colorado	2006					2.	44	Iowa State	2023			
	27	vs. Colorado	2001	4.	87.0	vs. Texas	2016		30	Oklahoma State	1997		44	Kansas	2016			
				5.	86.4	vs. Texas	2009						44	Colorado	2008			
FIELD	O GOA	LS ATTEMPTED		6.	85.7	vs. Kansas	2012	FIEL	D GOA	LS ATTEMPTED			44	Texas	2007			
1.	75	vs. Oklahoma State	2021					1.	78	Texas	2014		44 44					
2.	67	vs. Nebraska	1998	7.	82.4	vs. Kansas State	2002	2.	68	Missouri	2007		44	Oklahoma State	1999			
3.	65	vs. Colorado	2008			_		3.	67	Oklahoma State	1999							
4.	63	vs. Missouri	2012	REBO	DUND	S		4.	66	Oklahoma	2014	ASS						
т.	63	vs. Colorado	2001	1.	46	vs. Texas	2016	٦.	66	Texas	2010	1.	22	Colorado	2008			
6.	60	vs. Oklahoma State	2013		46	vs. Texas A&M	1998		66	Colorado	2001	2.	20	Oklahoma State	1999			
0.	60		2013	3.	45	vs. Texas	2014		00	GUIUI duu	2001	3.	19	West Virginia	2015			
		vs. Kansas		-	45	vs. Nebraska	2000					4.	18	West Virginia	2018			
	60	vs. Missouri	2009		45	vs. Nebraska	1998	FIEL	D GOA	L PERCENTAGE		٦.	18	Texas	2014			
					40	vs. iveni aska	1990	1.	57.5	Oklahoma	2011							
FIELD	O GOA	L PERCENTAGE						2.	56.9	Iowa State	2005		18	Oklahoma	2014			
1.	63.0	vs. Missouri	2007	ASS	<u>ISTS</u>			3.	54.0	Colorado	2008		18	Colorado	2001			
2.	56.9	vs. Kansas State	2012	1.	20	vs. Colorado	2001	4.	53.8	Missouri	2012							
3.	54.4	vs. TCU	2014	2.	18	vs. Kansas State	2017	5.	52.3	Kansas State	2017	TURI	NOVE	RS				
3. 4.	54.0	vs. Kansas State	2014	3.	17	vs. Texas Tech	2003	J.	32.3	Kalisas State	2017	1.	25	Colorado	2001			
				4.	16	vs. Kansas	2012					2.	19	Nebraska	1998			
5.	53.6	vs. Texas	2010		16	vs. Kansas State	2012	<u>3-P0</u>	INT F	IELD GOALS MA		3.	18	Kansas	2016			
					16	vs. Iowa State	2000	1.	13	Iowa State	2019	J.	18	Kansas	2015			
3-P0	INT F	IELD GOALS MAD	E		10	vs. IUWa State	2000	2.	12	Oklahoma	2014		18					
1.	14	vs. Iowa State	2023						12	Oklahoma State	1999		18	Texas A&M	1998			
2.	13	vs. Texas Tech	2003	TURI	NOVE	RS		4.	9	West Virginia	2015							
3.	12	vs. Texas	2014	1.	22	vs. West Virginia	2018		9	Missouri	2012	BLO	CKED	SHOTS				
0.	12	vs. Nebraska	2000	2.	21	vs. Kansas State	2021		9	Oklahoma	2011	1.	9	Texas	2007			
_					21	vs. Nebraska	2009					2.	8	Oklahoma State	2021			
5.	10	vs. Colorado	2001		21	vs. Colorado	2001		9	Iowa State	2000		8	Colorado	2008			
	10	vs. Oklahoma State	1997	5.	19	vs. Texas A&M	1998		9	Kansas State	2002	4.	7	Kansas	2012			
				_								4.	_					
3-P0I	NT FI	ELD GOALS ATTEN	/IPTED	6.	18	vs. Kansas State	2010	3-P0	INT FI	ELD GOALS ATTE	MPTED		7	Texas	2009			
1.	31	vs. Oklahoma State	1997		18	vs. Iowa State	2005	1.	35	Oklahoma	2014		7	Colorado	2001			
2.	29	vs. Iowa State	2023					2.	28	Oklahoma State	1999							
۷.	29	vs. Texas Tech	2003	BLO	CKED	SHOTS		3.	25	Iowa State	2019	STE	ALS					
Л			2003		10	vs. Texas	2014	J.	25	Kansas	2019		12	West Virginia	2018			
4.	28	vs. Oklahoma State			10	vs. Iowa State	2000	Е					12	Kansas	2016			
^	28	vs. Colorado	2008	3.	9	vs. Nebraska	2000	5.	24	West Virginia	2015		12	TCU	2014			
6.	27	vs. Kansas State	2002		7	vs. West Virginia	2018		24	Nebraska	2009		12	Colorado	2014			
	27	vs. Nebraska	2000	4.		•												
					7	vs. Kansas	2009	3FG	PERC	ENTAGE (MIN. 1)	O ATT.)	•	12	Oklahoma State	1999			
3FG F	PERC	ENTAGE (MIN. 10	ATT.)		7	vs. Colorado	2006	1.	53.3	Iowa State	2014	6.	11	Kansas State	2021			
1.	60.0	vs. Missouri	2007					2.	51.7	Iowa State	2019		11	Nebraska	2009			
2.	50.0	vs. Texas	2014	STE	ALS			3.	50.0	Oklahoma	2013		11	Iowa State	2005			
۷.				1.		vs. Kansas	2015						11	Texas A&M	1998			
4	50.0	vs. Oklahoma	2014	2.	12	vs. Colorado	2001	4.	47.1	Missouri	2009		11	Oklahoma State	1998			
4.	48.3	vs. Iowa State	2023	3.		vs. Colorado	2008	5.	46.2	Texas	2010							
4.	47.4	vs. Kansas	2012	J.		vs. Iowa State	2000					DED	SUNV	L FOULS				
5.	46.2	vs. Texas	2010		11			FREE	THR	OWS MADE					2015			
					11	vs. Nebraska	1998	1.	29	Oklahoma	2011	1.	27	West Virginia	2015			
								2.	25	Oklahoma State	2013	2.	26	Iowa State	2001			
				PERS	SONA	L FOULS		۷.	25	Missouri	2013	3.	25	West Virginia	2018			
				1.		vs. West Virginia	2018	4					25	Colorado	2008			
					26	vs. Colorado	2001	4.	22	West Virginia	2018		25	Colorado	2001			
					26				22	Texas	2007							
						vs. Texas A&M	1998		22	Colorado	2001							
				4.		vs. Missouri	2012											
					25	vs. Oklahoma	2011											
					25	vs. Kansas State	2010											
					25	vs. Colorado	2008											

@BAYLORMBB 13



# 11 — JALEN BRIDGES

F • 6-9 • 225 • SR. • 1L FAIRMONT, W. VA. (FAIRMONT SENIOR HS / WEST VIRGINIA)

# SEASON HIGHS

Points: 32 vs. Texas (3/4/24) FG: 8 vs. Texas (3/4/24)

FGA: 14 at Oklahoma State (11/6/24), vs. BYU (1/9/24)

3FG: 6 vs. Texas (3/4/24) 3FGA: 9 at Texas (1/20/24) FT: 10 vs. Texas (3/4/24) FTA: 13 vs. Texas (3/4/24)

Rebounds: 13 vs. Houston (2/24/24)

Assists: 5 vs. Florida (11/24/23), vs. Cornell (1/2/24), at UCF (1/31/24) Turnovers: 3 at Kansas (2/10/24)

Blocks: 3 vs. Seton Hall (12/5/23) Steals: 4 at TCU (2/26/24) Minutes Played: 44 vs. TCU (1/27/24)

# **CAREER HIGHS**

Points: - 32 vs. Texas (3/4/24) FG: - 10 vs. Iowa State (3/9/23) FGA: -14, three times 3FG: - 7 vs. lowa State (3/9/23)

3FGA: - 9 vs. Texas (1/20/24)

FT: - 10 vs. Oklahoma State (1/11/22); vs. Texas (3/4/24) FTA: - 13 vs. Texas (3/4/24)

Rebounds: - 13 vs. Houston (2/24/24)

Assists: - 5 vs. Florida (11/24/23), vs. Cornell (1/2/24), at UCF (1/31/24)

Turnovers: - 3, vs. Syracuse (3/21/21) **Blocks:** - 5 vs. Pittsburgh (11/12/21)

Steals: - 3, seven times

Minutes Played: - 48 vs. Oklahoma (2/13/21)

MISCELLANEOUS		
	23-24	BU RECORD
Double-Figure Points:	18	29-7
20+ Points:	3	4-1
5+ Assists:	3	3-0
Led team in Points:	5	7-2
Led team in Rebounds:	9	14-8
Led team in Assists:	_	2-0
Led team in Blocks:	8	22-5
Led team in Bench Points:	_	_


# BRIDGES NOTEBOOK

- Transfer from West Virginia, has started 117-straight games dating back to his time at West Virginia
- All-Big 12 Third Team Selection by the league's coaches
- Notched a new career high of 32 points on 6-of-7 shooting from three-point range to go along with nine rebounds in a win vs. UT. Bridges' .857 3-point percentage tied for the fifth best in sporgram history (3/4/24).
- Recorded his fourth career double-double and his second at Baylor with 17 points and a career-high 13 rebounds against No. 2 Houston (2/24/24).
- Scored a game-high 15 points and pulled down a team-high 8 rebounds against BYU (2/20/24).
- Eclipsed the 1,000-career points with 12 points in a road win at UCF (1/31/24).
- Found a rythm with 25 points on 7-of-14 shooting against BYU, while also leading the Bears in rebounds (5) and blocks (1) (1/9/24)
- Buried a team-high 16 points on 4-of-8 shooting from beyond the arc against Northwestern State (12/2/23)
- Named to the NIT Season Tip-Off All Tournament team on the heels of a 23-point, 5 assist and 3 rebound performance against Florida (11/24/23)
- Poured in a then-season high 14 points against Oregon State (11/22/23)
- Had a team-high eight rebounds to go along with 13 points in season-opening win over Auburn (11/7/23)
- BU's lone returning starter from last year's team, and only returning player who averaged more than 20-minutes per game.
- Named to the Julius Erving Preseason Top-20
- Preseason All-Big 12 Honorable Mention
- One of two players to start all 34 games for the Bears in 2022-23 (Flo Thamba)
- Led the team in rebounds (192) and blocks (35) in 2022-23
- Set a career high with 28 points on 10-of-11 shooting setting a Big 12 Tournament Record for 3-pt FG % (7-8, .875)
- Notched a team-high 18 points and pulled down 8 rebounds to lead BU past No. 8 Texas (2/25/23)
- Notched a double-double (10 points & 11 rebs) in return to WVU (1/11/23)
- · Was the only player to start all 33 games for the Mountaineers in 2021-22
- Named to the 2020-21 All-Big 12 Freshman Team after averaging 5.9 points and 3.6 rebounds
- Improved his free throw percentage from .714 in 2020-21 to .823 in 2021-22
- Scored 19 points and grabbed two steals in his first-career start at Oklahoma (1/2/21)
- Set career-highs with 22 points and 12 rebounds in his first career double-double vs. TCU (3/4/21)
- Led Fairmont Senior High School to four-straight state championship games, winning two
- Captain of the Class AA Boys All-State Basketball First Team by the West Virginia Sports Writers Association

. Won the Bill Evans Award in 2019, given annually to the state player of the year in West Virginia

2023-24 GAME-BY-GAME													
OPPONENT	DATE	GS	MIN	FG	3FG	FT	OR-DR-TR	PF	Α	T	В	S	PTS
vs. Auburn	11/7	*	31	4/10	2/6	3/5	1-7-8	1	2	0	1	2	13
JOHN BROWN	11/9	*	22	2/4	0/2	0/0	2-0-2	1	2	2	1	2	4
GARDNER-WEBB	11/12	*	23	1/4	0/0	0/0	3-2-5	2	0	0	1	1	2
KANSAS CITY	11/14	*	18	3/6	2/3	4/4	2-24	2	1	0	2	0	12
vs. Oregon State	11/22	*	25	6/11	2/4	0/0	0-2-2	1	1	0	0	0	14
vs. Florida	11/24	*	33	6/9	5/7	6/6	1-2-3	2	5	1	1	0	23
NICHOLLS	11/28	*	19	4/7	0/2	0/0	1-3-4	1	0	0	0	0	8
NORTHWESTERN STATE	12/2	*	23	6/12	4/8	0/0	3-5-8	0	0	1	2	0	16
SETON HALL	12/5	*	32	3/9	2/6	0/0	2-1-3	1	0	2	3	1	8
vs. Michigan State	12/16	*	25	2/5	1/3	0/0	1-2-3	2	0	1	0	1	5
vs. Duke	12/20	*	31	4/6	2/3	0/0	1-4-5	2	1	0	0	0	10
MISSISSIPPI VALLEY	12/22	*	22	1/4	1/4	0/0	0-1-1	2	2	1	1	3	3
CORNELL	1/2	*	28	3/7	2/6	0/0	1-4-5	3	5	0	1	0	8
at Oklahoma State	1/6	*	37	4/14	0/5	2-2	5-2-7	2	1	2	0	1	10
BYU	1/9	*	36	7/14	3/6	8/9	1-4-5	2	2	0	1	1	25
CINCINNATI	1/13	*	34	1/6	0/5	2/2	3-5-8	1	2	1	1	1	4
at Kansas State	1/16	*	38	5/13	1/6	0/0	3-2-5	1	2	0	0	1	11
at Texas	1/20	*	31	5/9	5/9	2/2	2-3-5	0	0	1	0	0	17
TCU	1/27	*	44	4/10	1/4	0/2	4-1-5	2	4	1	0	0	9
at UCF	1/31	*	31	4/9	2/5	2/2	1-5-6	1	5	1	0	0	12
IOWA STATE	2/3	*	35	4/7	4/5	2/2	0-4-4	2	2	1	0	3	14
TEXAS TECH	2/6	*	26	3/5	1/2	0/0	2-2-4	0	2	1	0	0	7
at Kansas	2/10	*	35	3/9	3/7	0/0	1-3-4	0	0	3	0	1	9
OKLAHOMA	2/13	*	35	5/7	2/4	2/2	1-4-5	2	2	2	0	2	14
at West Virginia	2/17	*	36	3/9	1/5	3/4	2-5-7	4	0	1	2	2	10
at BYU	2/20	*	33	6/12	3/8	0/0	3-5-8	0	0	1	1	1	15
HOUSTON	2/24	*	43	4/9	3/7	6/6	3-10-13	2	1	2	0	1	17
at TCU	2/26	*	39	5/10	4/6	1/3	1-7-8	1	0	2	0	4	15
KANSAS	3/2	*	38	3/10	1/4	2/2	1-4-5	0	1	0	0	3	9
TEXAS	3/4	*	39	8/11	6/7	10/13	1-8-9	2	1	0	1	2	32
at Texas Tech	3/9	*	31	2/6	1/4	0/0	1-5-6	3	1	2	1	0	5

BRIDGE	RIDGES, Jalen																				
				Field G	oals	3-Poir	nt	F-Thro	ws		Rebo	unds							Scoring		
SEASON	TEAM	GP-GS	MIN/AVG	FG-FGA	FG%	3FG-3FGA	3FG%	FT-FTA	FT%	OFF	DEF	тот	AVG	PF-FO	Α	то	BLK	STL	PTS	AVG	
2020-21	WVU	28-19	508/18.1	59-119	.496	27-66	.409	20-28	.714	49	52	101	3.6	46-0	9	14	12	14	165	5.9	
2021-22	WVU	33-33	885/26.8	95-222	.428	37-114	.325	51-62	.823	66	91	157	4.8	65-1	26	24	22	32	278	8.4	
2022-23	Baylor	34-34	927/27.3	125-247	.506	36-111	.324	63-81	.778	81	111	192	5.6	77-1	35	36	35	30	349	10.3	
2023-24	Baylor	31-31	967/31.2	121-264	.458	64-153	.418	55-66	.833	53	114	167	5.4	45-0	45	29	20	33	361	11.6	
TOTAL FO	R Baylor	65-65	1894/29.1	246-511	.481	100-264	.379	118-147	.803	134	225	359	5.5	122-1	80	65	55	63	710	10.9	
ТОТ	AL	126-117	3287/26.1	400-852	.469	164-444	.369	189-237	.797	249	368	617	4.9	233-2	115	103	89	109	1153	9.2	



10 - RAYJ DENNIS

G • 6-2 • 185 • RSR. • TR PLAINFIELD, ILL. (OSWEGO EAST HS / TOLEDO)

# **SEASON HIGHS**

Points: 24 vs. Florida (11/24/23), vs. TCU (1/27/24)

FG: 10 vs. Florida (11/24/23)

FGA: 20 at Oklahoma State (1/6/24)

**3FG:** 4, vs. Seton Hall (12/5/23), vs. ISU (2/3/24)

3FGA: 6 at Kansas State (1/16/24), vs. vs. ISU (2/3/24)

FT: 9 vs. Texas Tech (2/6/24) FTA: 12 vs. Texas Tech (2/6/24)

Rebounds: 9 at Kansas State (1/16/24), at TCU (2/26/24)

Assists: 10; three times

Turnovers: 8 vs. Houston (2/24/24) Blocks: 2 vs. Auburn (11/7/23) Steals: 6 vs. John Brown (11/9/23) Minutes Played: 50 vs. TCU (1/27/24)

# CAREER HIGHS

**Points:** — 32 at Ball State (3/3/23)

FG: - 10; Five Times

**FGA:** — 20 at Oklahoma State (1/6/24)

 $\mathbf{3FG:}-4$  vs. Utah State (1/18/20), vs. Seton Hall (12/5/23), vs. ISU (2/3/24)

 $\mathbf{3FGA}: -10 \ vs. \ Kansas \ City \ (11/21/22)$ 

FT: - 15 vs. Canisius (12/10/22) FTA: - 20 vs. Canisius (12/10/22)

**Rebounds:** — 10; Four Times

Assists: - 12 vs. Oakland (11/16/22)

Turnovers: - 8 vs. Houston (2/24/24)

AMORELL A MERUIC

Blocks: - 2 vs. Ohio (1/17/23), vs. Auburn (11/7/23)

 $\begin{aligned} &\textbf{Steals:} - 6 \text{ vs. John Brown (11/9/23)} \\ &\textbf{Minutes Played:} - 50 \text{ vs. TCU (1/27/24)} \end{aligned}$ 

23-24	BU RECORD
23	18-5
4	2-2
24	17-7
8	6-2
1	1-0
28	19-9
_	_
9	6-3
_	_
	23 4 24 8 1 28

# **DENNIS NOTEBOOK**

- Redshirt senior transfer from Toledo
- Named to the All-Big 12 Second Team by the coaches and the media, in addition to making the Big 12 All-Newcomer Team.
- Scored a team high 19 points, while dishing out 10 assists en route to his eighth career double-double against No. 7 KU (3/2/24).
- Fifth-most single-season assists in BU history (208), also ranks 9th in the nation in career assists (686), and 10th in career games (160).
- Dennis stuffed the stat sheet with 18 points, 8 assists and three rebounds in 39 minutes in a road win at WVU (2/17/24).
- Poured in a game-high 21 points in addition to team highs in assists (5) and steals (4), and hit a season high nine free throws in win over Tech (2/6/24).
- ▼ routed in a garnering (2) points in adultion to tearming in assists (3) and steads (4), and fit a season ingritime free throws in win over fecti (2)0/2
- Had a team-high 18 points and a team-high 7 rebounds in a win over lowa State (2/3/24).
- Tied a season-highs with 24 points and 10 assists in a career-high 50 minutes, for his seventh-career double-double (1/27/24).
- Had a team-high 18 points including the final six of regulation and four more in OT to help BU get a road win at OSU (1/6/24).
- Netted 18 points and a game-high six assists to lead BU past Cornell in the first game at Foster Pavilion (1/2/24).
- Had a team-high 17 points and a season-high seven rebounds against Duke (12/20/23).
- Led the team in points (17) and assists (7) against Seton Hall in the Big East-Big 12 Battle (12/5/23).
- Stuffed the stat sheet with 14 points, 6 assists and 4 rebounds against Northwetsern State (12/2/23).
- Notched his first double-double (sixth of his career) at Baylor with 14 points and 10 assists against Nicholls (11/28/23)
- Recorded season-highs with 24 points and eight assists en route to NIT Season Tip-Off Honors
- Scored in double figures in 72 of the last 80 games (23 at Baylor)
- Scored a BU-career high 16 poinst against and set a new career high with 6 steals against John Brown (11/9/23)
- Scored nine of his 15 points in the second half, including a big three-pointer to tie the game at 77, part of an 11-0 run vs. Auburn (11/7/23)
- Unanimous MAC Player of the year in 2022-23 (Avg. 19.5 points (2nd in the MAC), 5.8 Asst. & 1.5 steals per game)
- His 683 points in 2022-23 tied for the second-most in Toledo history
- Lute Olson Player of the Year and Lou Henson Mid-Major Player of the Year finalist in 2022-23
- MAC All-Tournament Team honoree in 2022-23
- Helped the Rockets tie a school record with 27 wins en route to a third-straight outright MAC Championship
- Has appeared in every possible game in four seasons with Boise State (2019-21) and Toledo (2021-23) (129-straight games)
- Ranked third in the MAC with a 1.83 assist-turnover ratio in 2021-22
- Led Boise State in steals (34) and assists per game (2.9) in 2020-21
- Started 15 of 34 games as a true freshman at Boise State in 2019-20
- Three-star recruit out of high school, McDonald's All-America nominee
   His dad, Ray, played college baseball at TCU, and RayJ is an avid golfer

	no dad, may, played conege baseban at 100, and mayo is an avia	guirei
E	023-24 CAME-RV-GAME	

2023-24 GAME-		AME											
OPPONENT	DATE	GS	MIN	FG	3FG	FT	OR-DR-TR	PF	Α	Т	В	S	PTS
vs. Auburn	11/7	*	29	6/10	1/1	2/2	0-4-4	4	2	7	2	2	15
JOHN BROWN	11/9	*	25	8/12	0/2	0/0	0-3-3	1	8	4	0	6	16
GARDNER-WEBB	11/12	*	29	4/12	0/2	1/2	1-4-5	2	4	4	0	0	9
KANSAS CITY	11/14	*	24	5/7	1/3	0/0	0-3-3	2	8	2	0	0	11
vs. Oregon State	11/22	*	28	4/9	0/2	0/0	0-3-3	3	6	1	1	1	8
vs. Florida	11/24	*	38	10/17	2/3	2/3	1-3-4	1	8	5	0	3	24
NICHOLLS	11/28	*	24	5/8	2/3	2/2	0-5-5	3	10	2	0	0	14
NORTHWESTERN STATE	12/2	*	24	5/10	2/3	2/2	1-3-4	3	6	3	0	0	14
SETON HALL	12/5	*	36	5/11	3/6	4/4	1-4-5	1	7	4	0	1	17
vs. Michigan State	12/16	*	34	5/9	1/3	0/1	1-0-1	3	7	6	0	1	11
vs. Duke	12/20	*	32	7/15	1/3	2/6	0-7-7	3	4	5	0	0	17
MISSISSIPPI VALLEY	12/22	*	19	3/5	1/3	0/0	1-2-3	1	7	1	0	1	7
CORNELL	1/2	*	30	6/7	2/3	4/4	0-2-2	1	6	2	0	0	18
at Oklahoma State	1/6	*	38	8/20	1/3	1/1	0-5-5	5	4	2	0	2	18
BYU	1/9	*	30	4/11	0/2	2/3	0-2-2	2	4	2	0	2	10
CINCINNATI	1/13	*	38	5/7	1/2	0/0	0-3-3	1	9	2	0	2	11
at Kansas State	1/16	*	42	2/15	1/6	2/4	2-7-9	2	8	2	0	0	7
at Texas	1/20	*	35	1/2	0/0	0/0	0-1-1	3	8	2	0	0	2
TCU	1/27	*	50	9/17	1/4	5/7	1-3-4	3	10	5	0	1	24
at UCF	1/31	*	36	3/9	1/4	4/7	0-1-1	3	8	3	0	3	11
IOWA STATE	2/3	*	34	6/10	4/6	2/3	0-7-7	4	1	6	0	1	18
TEXAS TECH	2/6	*	21	5/9	2/5	9/12	0-4-4	3	5	3	0	4	21
at Kansas	2/10	*	34	1/5	1/2	0/2	0-7-7	4	8	6	0	1	3
OKLAHOMA	2/13	*	36	5/10	1/3	0/0	1-1-2	2	8	1	0	2	11
at West Virginia	2/17	*	39	4/8	2/3	8/9	1-2-3	2	8	1	0	1	18
at BYU	2/20	*	39	2/8	0/4	2/2	1-1-2	1	8	2	0	2	6
HOUSTON	2/24	*	43	9/16	1/4	2/4	0-2-2	3	5	8	0	3	21
at TCU	2/26	*	37	4/10	1/4	0/0	1-8-9	2	9	5	0	1	9
KANSAS	3/2	*	40	7/8	1/1	4/5	0-3-3	0	10	3	0	2	19
TEXAS	3/4	*	40	6/11	0/2	4/5	0-3-3	5	8	4	0	0	16
at Texas Tech	3/9	*	38	5/13	0/2	2/2	0-3-3	4	5	4	0	2	12

DENNIS	, Rayj																			
				Field Go	als	3-Poi	nt	F-Thro	ws		Rebo	unds							Scor	ring
SEASON	TEAM	GP-GS	MIN/AVG	FG-FGA	FG%	3FG-3FGA	3FG%	FT-FTA	FT%	OFF	DEF	TOT	AVG	PF-FO	Α	то	BLK	STL	PTS	AVG
2019-20	Boise	32-15	559/17.5	42-117	.359	20-77	.260	28-35	.800	4	52	56	1.8	36-0	57	30	2	13	132	4.1
2020-21	Boise	28-25	762/27.2	92-208	.442	23-79	.291	33-48	.688	6	77	83	3.0	58-1	80	40	5	34	240	8.6
2021-22	UT	34-34	1145/33.7	173-344	.503	27-84	.321	58-81	.716	36	156	192	5.6	68-0	139	76	2	29	431	12.7
2022-23	UT	35-35	1184/33.8	265-547	.484	53-145	.366	100-130	.769	28	124	152	4.3	68-0	202	68	6	52	683	19.5
2023-24	Baylor	31-31	1049/33.8	159-322	.494	34-94	.362	66-92	.717	13	106	119	3.8	77-2	208	107	1	44	418	13.5
TOTAL FO	R Baylor	31-31	1049/33.8	159-322	.494	34-94	.362	66-92	.717	13	106	119	3.8	77-2	208	107	1	44	418	13.5
тот	AL	160-140	4699/29.4	731-1538	.475	157-479	.328	285-386	.738	87	515	602	3.8	307-3	686	321	16	172	1904	11.9



1 - MIRO LITTLE G • 6-4 • 185 • FR. • HS **TAMPERE, FINLAND** (SUNRISE CHRISTIAN ACADEMY)

# SEASON/CAREER HIGHS

Points: 9 vs. MVSU (12/22/23) FG: 3 vs. MVSU (12/22/23) FGA: 5 vs. MVSU (12/22/23) 3FG: 3 vs. MVSU (12/22/23) 3FGA: 5 MVSU (12/22/23) FT: 4 vs. Nicholls (11/28/23) FTA: 5 vs. Nicholls (11/28/23) Rebounds: 6 at Kansas (2/10/24)

Assists: 3 vs. MVSU (12/22/23) vs. Cornell (1/2/24)

Turnovers: 2 three times

Blocks: -

Steals: 1, three times

Minutes Played: 19 at Kansas (2/10/24)

MISCELLANEOUS		
	23-24	BU RECORD
Double-Figure Points:	_	_
Double-Figure Assists:	_	_
Double-Doubles:	_	_
20+ Points:	_	_
5+ Assists:	_	_
Led team in Points:	_	_
Led team in Rebounds:	_	_
Led team in Assists:	_	_
Led team in Blocks:	_	_
Led team in Bench Points:	3	1-2

# LITTLE NOTEBOOK

- Freshman from Tampere, Finland
- Scored a career-high nine points, includiong the final points in the history of the Ferrell Center (12/22/23).
- Played five games with the Finnish National team at the 2023 FIBA World Cup
- The youngest player to ever compete for the Finnish National Team
- Averaged 5.0 points and 4.6 assists in 17.5 minutes per game
- . Tallied 9 assists in the classification round against Venezuela, and 10 points in the classification round against Cape Verde
- Participated in the 2022 FIBA U18 European Championships, averaging 15.6 points, 4.0 assists and 9.4 rebounds
- Played with the senior team in the 2022 FIBA EuroBasket Championships, helping them to a quarterfinal berth against Spain
- Participated in the 2022 Adidas Next Generation Tournament in Patras, Greece, where he averaged 23 points, 8.3 rebounds and 4.3 assists in four games
- In 2021 at the U18 Nordic Championship, Little averaged 17.8 points, 7.3 rebounds and 4.8 assists.
- A four-star point guard, was one of the most highly regarded internmational prospects in his class
- The third player to sign with Baylor via Sunrise Christian in the last five years, joining Jordan Turner (2019) and 2021 Big 12 Preseason Freshman of the Year Kendall Brown (2021).

2023-24 GAME-	BY-G/	ML											
OPPONENT	DATE	GS	MIN	FG	3FG	FT	OR-DR-TR	PF	Α	T	В	S	PTS
vs. Auburn	11/7		2	1/1	0/0	0/0	0-1-1	2	0	2	0	0	2
JOHN BROWN	11/9		15	2/3	0/1	1/2	1-0-1	2	1	1	0	0	5
GARDNER-WEBB	11/12		4	0/1	0/1	0/0	0-1-1	0	0	0	0	0	0
KANSAS CITY	11/14		9	2/3	1/2	3/4	1-2-3	1	0	2	0	0	8
vs. Oregon State	11/22		11	1/2	0/1	0/0	0-0-0	1	1	0	0	0	2
vs. Florida	11/24		2	0/0	0/0	0/0	0-1-1	0	0	0	0	0	0
NICHOLLS	11/28		17	1/3	1/1	4/5	0-4-4	1	2	0	0	0	7
NORTHWESTERN STATE	12/2		15	1/2	0/1	0/0	1-2-3	2	1	2	0	0	2
SETON HALL	12/5		2	0/0	0/0	0/0	0-0-0	0	1	0	0	0	0
vs. Michigan State	12/16		9	1/1	1/1	2/2	0-0-0	0	0	0	0	1	5
vs. Duke	12/20						DNP						
MISSISSIPPI VALLEY	12/22		18	3/5	3/4	0/0	0-1-1	3	3	1	0	0	9
CORNELL	1/2		15	2/3	2/3	0/0	0-2-2	2	3	1	0	0	6
at Oklahoma State	1/6		7	0/0	0/0	0/0	0-3-3	0	0	0	0	0	0
BYU	1/9		3	0/0	0/0	0/0	0-0-0	0	0	0	0	0	0
CINCINNATI	1/13		2	0/0	0/0	0/0	0-0-0	0	0	0	0	0	0
at Kansas State	1/16		4	0/1	0/0	0/0	1-0-1	1	0	1	0	1	0
at Texas	1/20		2	0/0	0/0	0/0	0-0-0	1	0	1	0	0	0
TCU	1/27		3	0/2	0/2	0/0	0-1-1	1	0	0	0	0	0
at UCF	1/31		4	0/0	0/0	0/0	0-0-0	0	0	0	0	0	0
IOWA STATE	2/3		3	0/0	0/0	0/0	0-0-0	0	0	0	0	0	0
TEXAS TECH	2/6		2	0/1	0/1	0/0	0-2-2	0	0	0	0	0	0
at Kansas	2/10		19	1/2	0/1	1/2	2-4-6	3	0	0	0	1	3
OKLAHOMA	2/13		7	0/1	0/0	0/0	0-1-1	1	1	1	0	0	0
at West Virginia	2/17		14	0/1	0/1	0/0	0-3-3	2	2	1	0	2	0
at BYU	2/20		10	2/3	0/0	2/3	0-1-1	2	0	0	0	0	6
HOUSTON	2/24		6	0/1	0/1	0/0	0-0-0	1	1	0	0	0	0
at TCU	2/26		9	0/0	0/0	0/0	0-2-2	1	0	0	0	0	0
KANSAS	3/2		4	0/0	0/0	0/0	0-0-0	1	0	0	0	0	0
TEXAS	3/4		8	1/3	1/1	0/0	1-1-2	1	2	1	0	0	3
at Texas Tech	3/9		2	0/1	0/1	0/0	0-1-1	0	1	0	0	0	0

LITTLE,	Miro																			
				Field G	ioals	3-Poir	nt	F-Thr	ows	l	Rebo	unds	5						Sco	ring
SEASON	TEAM	GP-GS	MIN/AVG	FG-FGA	FG%	3FG-3FGA	3FG%	FT-FTA	FT%	OFF	DEF	тот	AVG	PF-FO	Α	TO	BLK	STL	PTS	AVG
2023-24	Baylor	30-0	225/7.5	18-41	.439	9-24	.375	13-18	.722	7	33	40	1.3	29-0	20	14	0	5	58	1.9
тот	AL	30-0	225/7.5	18-41	.439	9-24	.375	13-18	.722	7	33	40	1.3	29-0	20	14	0	5	58	1.9



# 33 — CALEB LOHNER

F • 6-8 • 235 • SR. • 1L **FLOWER MOUND, TEXAS** (WASATCH ACADEMY / BYU)

# SEASON HIGHS

Points: 12 vs. Nicholls (11/28/23) FG: 5 vs. Nicholls (11/28/23) FGA: 6 vs. Nicholls (11/28/23) 3FG: 2 vs. Nicholls (11/28/23) 3FGA: 2 vs. Nicholls (11/28/23)

FT: 2 vs. Northwestern St. (12/2/23), vs. Michigan State (12/16/23)

FTA: 3 vs. Northwestern St. (12/2/23)

Rebounds: 7 vs. Northwestern St. (12/2/23), vs. MVSU (12/23/23) Assists: 2 vs. Oregon State (11/22/23), vs. Nicholls (11/28/23)

Turnovers: 1, 10 times

Blocks: 1 vs. John Brown (11/9/23), vs. Kansas City (11/14/23)

Steals: 2 vs. Oklahoma (2/13/24)

Minutes Played: 21 vs. Nicholls (11/28/23)

# CAREER HIGHS

Points: - 20 vs. Long Beach State (3/16/22)FG: - 9 vs. Long Beach State (3/16/22)

FGA: - 12 vs. San Diego State (11/12/21)

3FG: - 5, at Pacific (2/18/21)

3FGA: - 6 at Pacific (2/18/21)

FT: - 4 at Pepperdine (1/27/21), at LMU (2/20/21), at Missouri St. (12/4/21) FTA: - 7, at LMU (2/20/21)

Rebounds: - 14 vs. South Florida (12/22/21)

Assists: - 6 vs. Portland (1/21/22)

Turnovers: - 5 vs. Utah (12/12/20)

Blocks: - 2 vs. UNI (3/19/22)

Steals: - 4 vs. Westminster (UT) ( 11/25/20)

Minutes Played: - 35 at Pepperdine (2/12/22) vs. UCLA (3/20/21); vs.

Pepperdine (3/8/21)

MISCELLANEOUS		
	23-24	BU RECORD
Double-Figure Points:	1	2-1
2+ Blocks:	_	_
Led team in Points:	_	_
Led team in Rebounds:	1	2-0
Led team in Blocks:	_	1-0
Led team in Bench Points:	-	3-2

# LOHNER NOTEBOOK

- 6-foot-8 athletic transfer forward from BYU; played in 62 games with 44 starts over two seasons in Provo.
- Scored six points against TCU matching his Big 12 career high (1/27/24)
- One of three Bears to appear in all 34 games last season
- Notched a season-high 12 points including a pair of highlight-reel dunks against Nicholls (11/28/23)
- Scored a season-high 13 points to help lead Baylor past UCSB in the opening round of the NCAA Tournament (3/17/23)
- Notched his first double-digit scoring effort at BU with 11 points against No. 16 Virginia (11/18/22)
- Set a Baylor career high with 10 rebounds against Northern Colorado (11/14/22)
- Led the Bears with 6.6 rebounds per game in five games at Canada Basketball's GLOBL JAM in July of 2022
- Helped BYU to a 44-18 record during his two years
- Averaged 7.0 points and 6.7 rebounds in two seasons with the Cougars
- Played in 35 games with 31 starts in 2021-22, finishing second on the team with 6.4 rebounds and 7.0 points per game
- Recorded nine double-figure scoring efforts in 2021-22
- Had nine points and season highs in rebounds (11) and assists (5) in a 77-58 NIT quarterfinal loss to Washington State
- · Scored a career-high 20 against Long Beach State in the opening round of the NIT
- Led the team in rebounding 13 times in 2021-22, including six of his seven double-digit rebounding performances
- Pulled down a career-high 14 rebounds against South Florida (12/22/21)
- Played in 27 games with 13 starts as a freshman in 2020-21
- Averaged 7.0 points, 7.1 rebounds and 1.2 blocks per game in 2020-21
- Shot a career-best 33 percent from three-point-range in 23.8 minutes per game
- Scored six points and grabbed a team-leading 10 rebounds in the NCAA First Round against UCLA (3/20/21)
- Played at Wasatch Academy in Utah from 2018-20
- Helped lead the Tigers to a 27-2 record, averaging 14.5 points, 5.8 rebounds, 1.7 assists and 1.3 steals as a senior
- Helped Wasatch to a 26-3 record with a bid to the GEICO High School Nationals
- Played his freshman and sophomore seasons for Flower Mound High School in Flower Mound, Texas

2023-24 GAME-	BY-G/	AME											
OPPONENT	DATE	GS	MIN	FG	3FG	FT	OR-DR-TR	PF	Α	T	В	S	PTS
vs. Auburn	11/7		12	0/0	0/0	0/0	1-1-2	0	1	0	0	0	0
JOHN BROWN	11/9		12	2/3	0/0	0/0	3-2-5	0	1	0	1	0	4
GARDNER-WEBB	11/12		14	1/2	0/0	2/2	2-2-4	0	0	0	0	1	4
KANSAS CITY	11/14		16	1/3	0/0	1/2	3-3-6	2	0	1	1	0	3
vs. Oregon State	11/22		15	1/1	0/0	0/0	1-1-2	1	2	0	0	0	2
vs. Florida	11/24		7	0/3	0/1	0/0	0-0-0	0	0	0	0	1	0
NICHOLLS	11/28		21	5/6	2/2	0/0	0-4-4	1	2	1	0	0	12
NORTHWESTERN STATE	12/2		17	2/2	0/0	2/3	2-5-7	0	0	1	0	0	6
SETON HALL	12/5		8	2/2	0/0	0/0	1-0-1	2	0	0	0	0	4
vs. Michigan State	12/16		11	0/2	0/1	2/2	0-2-2	1	0	0	0	0	2
vs. Duke	12/20		9	1/2	0/1	0/0	0-0-0	1	0	0	0	0	2
MISSISSIPPI VALLEY	12/22		18	4/4	0/0	0-0	0-7-7	1	1	0	0	0	8
CORNELL	1/2		7	0/2	0/0	0/0	0-1-1	2	0	1	0	0	0
at Oklahoma State	1/6		3	0/0	0/0	0/0	0-0-0	0	0	0	0	0	0
BYU	1/9		3	0/1	0/1	0/0	0-0-0	0	0	0	0	0	0
CINCINNATI	1/13		4	0/0	0/0	0/0	0-2-2	1	1	1	0	0	0
at Kansas State	1/16		4	0/0	0/0	0/0	1-0-1	0	0	0	0	0	0
at Texas	1/20		3	0/1	0/0	0/0	0-0-0	0	0	1	0	0	0
TCU	1/27		10	2/2	0/0	2/2	1-2-3	0	0	0	0	0	6
at UCF	1/31		8	0/2	0/1	0/0	0-1-1	0	0	0	0	1	0
IOWA STATE	2/3		6	0/0	0/0	0/2	1-0-1	1	0	0	0	0	2
TEXAS TECH	2/6		4	1/2	0/1	0/0	2-0-2	0	0	0	0	0	2
at Kansas	2/10		7	0/0	0/0	0/0	1-3-4	1	0	0	0	0	0
OKLAHOMA	2/13		13	0/1	0/0	0/0	0-3-3	2	1	0	0	2	0
at West Virginia	2/17		8	0/0	0/0	0/0	0-1-1	2	0	0	1	0	0
at BYU	2/20		8	1/2	0/1	0/0	0-0-0	3	0	1	0	0	2
HOUSTON	2/24		3	0/0	0/0	0/0	0-0-0	1	0	1	0	0	0
at TCU	2/26		2	0/0	0/0	0/0	0-1-1	2	0	1	0	0	0
KANSAS	3/2		2	1/1	0/0	0/0	0-0-0	1	0	1	0	0	2
TEXAS	3/4		6	1/1	0/0	0/0	0-0-0	1	0	1	0	0	2
at Texas Tech	3/9		3	0/1	0/0	2/2	0-0-0	0	0	0	0	0	2

				Field G	oals	3-Poi	nt	F-Thro	ws		Rebo	unds							Sco	ring
SEASON	TEAM	GP-GS	MIN/AVG	FG-FGA	FG%	3FG-3FGA	3FG%	FT-FTA	FT%	OFF	DEF	TOT	AVG	PF-FO	Α	то	BLK	STL	PTS	AVC
2020-21	BYU	27-13	643/23.8	67-143	.469	19-57	.333	36-54	.667	49	144	193	7.1	69-4	32	43	2	19	189	7.0
2021-22	BYU	35-31	811/23.2	100-237	.422	13-61	.213	31-56	.554	64	159	223	6.4	98-2	39	59	7	15	244	7.0
2022-23	Baylor	34-0	416/12.2	41-75	.547	4-16	.250	23-36	.639	38	81	119	3.5	64-1	10	30	1	19	109	3.2
2023-24	Baylor	31-0	260/8.4	25-46	.543	2-9	.222	13-16	.813	19	41	60	1.9	26-0	9	11	3	5	65	2.:
TOTAL FO	R Baylor	65-0	676/10.4	66-121	.545	6-25	.240	36-52	.692	57	122	179	2.8	90-1	19	41	4	24	174	2.7
тот	AL	127-44	2131/16.8	233-501	.465	38-143	.266	103-162	.636	170	425	595	4.7	257-7	90	143	13	58	607	4.8



# 13 — LANGSTON LOVE

G • 6-5 • 210 • RSO. • 1L UNIVERSAL CITY, TEXAS (MONTVERDE ACADEMY)

# SEASON HIGHS

Points: 24 at UCF (1/31/24)

FG: 8 vs. John Brown (11/9/23), vs. Nicholls (11/28/23) FGA: 14 vs. John Brown (11/9/23), at Kansas State (1/16/24) 3FG: 5 vs. Nicholls (11/28/23), at UCF (1/31/24)

**3FGA**: 7 vs. Nicholls (11/28/23), at Kansas State (1/16/24), at UCF (1/31/24)

FT: 7 vs. Gardner-Webb (11/12/23) at UCF (1/31/24)

FTA: 8 vs. Gardner-Webb (11/12/23) Rebounds: 10 vs. TCU (1/27/24) Assists: 4 vs. ISU (2/3/24) Turnovers: 4 vs. Cincinnati (1/14/24) Blocks: 1, four times Steals: 1, six times Minutes Played: 42 vs. TCU (1/27/24)

# CAREER HIGHS

Points: 24 at UCF (1/31/24)

FG: 8 vs. John Brown (11/9/23), vs. Nicholls (11/28/23)

FGA: 15 vs. Tarleton (12/6/22)

**3FG:** 5 vs. Nicholls (11/28/23), at UCF (1/31/24)

**3FGA:** 7 vs. Nicholls (11/28/23), at Kansas State (1/16/24), at UCF (1/31/24)

FT: 7 vs. Gardner-Webb (11/12/23), at UCF (1/31/24)

FTA: 8 vs. Gardner-Webb (11/12/23) Rebounds: 10 vs. TCU (1/27/24)

Assists: 4 vs. Texas Tech (2/4/23), vs. WVU (2/13/23), vs. ISU (2/3/24)

**Turnovers:** 3 vs. Tarleton (12/6/22) vs. Iowa State (12/31/22)

**Blocks:** 1, three times **Steals:** 2, three times

Minutes Played: 42 vs. TCU (1/27/24)

### MISCELLANEOUS 2023-24 RII RECORD **Double-Figure Points:** 14 18-6 20+ Points: 3 4-0 5+ Assists: Led team in Points: 4 3-1 Led team in Rehounds: Led team in Assists: 1-0 Led team in Bench Points: 17 20-5

# LOVE NOTEBOOK


- Redshirt sophomore guard from Universal City, Texas
- Set a new career-high with 24 points to go along with a game-high seven rebounds at UCF (1/31/24)
- Notched his career-first double-double with 11 points and 10 rebouynds, his first double-digit rebounding performance of his career (1/27/24).
- Led the team for a second-straight game with 15 points to go along with a season-high five rebounds at Kansas State (1/16/24).
- Scored 11 first-half points en route to a team-high 14 against Cincinnati (1/13/24).
- Notched his second-straight game game of 15+ points with 15 against BYU in the conference home opener (1/9/24).
- Came up with 17 big points off the bench for the Bears in an overtime win at Oklahoma State (1/6/24)
- Enjoyed a career night with 23 points on 8-of-10 shooting (5-of-7 from three) as the Bears routed Nicholls (11/28/23)
- Finished with 16 points and a plus-minus rating of +18, helping Baylor win the NIT Season Tip-Off against Florida (11/25/23)
- Tallied double-figures in back-to-back games matching a career-high with 20 points against John Brown (11/9/23)
- Tallied 11 points on 4-of-7 shooting (.571) in a home win over No. 8 Texas
- Scored 19 points on .778 shooting, including a pair of threes, helping the Bears beat Oklahoma (2/8/23)
- Led the team in bench points for a sixth time with 11 points to help lift BU to a win over Kansas (1/23/23)
- Went 5-of-6 with 17 points to help the short-handed Bears past Nicholls (12/28/22)
- Had a career night in his first career start, scoring 20 points with 6 rebs., 2 assists and 2 steals to lift the short-handed Bears past Tarleton (12/6)
- Notched his third-career game in double figures, scoring 10 points to help lift the Bears over No. 14 Gonzaga (12/2/22)
- Scored 13 points against MVSU (11/7/22), which are the most in a BU debut since LJ Cryer had 17 against UL on 11/28/2020
- Became the first player with 10+ points and 8+ rebounds in his BU debut since MaCio Teague against Central Arkansas (11/5/19)
- Suffered a torn ACL in a private scrimmage prior to 2021-22 and missed the full season
- Four-star guard ranked No. 28 in 2021 recruiting class (ESPN100)
- Attended Montverde Academy in Florida, signed with Baylor in Nov. 2020 as part of highest-ranked recruiting class in program history (No. 4 by ESPN)
- Helped Montverde Academy to a 24-1 record and MaxPreps National Championship as a senior in 2020-21
- Participated in 2021 USA Basketball Men's U19 World Cup Team Training Camp
- Played in 2019 USA Basketball Men's Junior National Team minicamps

2023-24 GAME-BY-GAME

- · Played first two high school seasons at Cibolo Steele High School before transferring to Montverde
- Averaged 23.1 points and 7.8 rebounds to help Steele to Class 6A state semifinals as a sophomore in 2018-19

OPPONENT	DATE	GS	MIN	FG	3FG	FT	OR-DR-TR	PF	Α	T	В	S	PTS
vs. Auburn	11/7	-	20	3/9	2/4	2/3	1-1-2	1	1	0	0	1	10
JOHN BROWN	11/9		20	8/14	2/4	2/2	2-1-3	0	1	2	0	1	20
GARDNER-WEBB	11/12		28	2/9	0/1	7/8	0-2-2	3	0	1	1	0	11
KANSAS CITY	11/14		25	2/6	0/2	2/2	0-3-3	3	1	1	0	0	6
vs. Oregon State	11/22		19	3/6	1/1	0/0	0-1-1	3	1	1	0	1	7
vs. Florida	11/24		29	4/7	3/5	5/6	0-1-1	3	2	1	1	0	16
NICHOLLS	11/28		22	8/10	5/7	2/2	0-1-1	1	1	0	0	0	23
NORTHWESTERN STATE	12/2		19	1/5	0/4	2/4	1-2-3	0	2	0	0	0	4
SETON HALL	12/5		28	4/6	1/2	2/2	0-2-2	3	2	2	0	0	11
vs. Michigan State	12/16		18	0/4	0/4	0/0	0-0-0	2	0	2	0	0	0
vs. 21 Duke	12/20		25	3/7	1/1	1/1	1-2-3	3	2	0	0	1	8
MISSISSIPPI VALLEY	12/22		20	6/7	3/3	0/0	0-0-0	2	3	1	0	1	15
CORNELL	1/2		15	1/5	1/3	3/4	0-2-2	3	0	0	0	0	6
at Oklahoma State	1/6		34	6/11	0/1	5/6	0-2-2	3	0	0	0	1	17
BYU	1/9		30	4/8	3/4	4/4	0-4-4	2	1	1	0	0	15
CINCINNATI	1/13		30	4/10	3/6	3/4	0-2-2	0	0	4	1	0	14
at Kansas State	1/16		32	6/14	3/7	1/2	0-5-5	2	1	2	1	0	15
at Texas	1/20		25	4/10	1/2	1/2	1-0-1	1	3	0	0	0	10
TCU	1/27		42	4/8	0/0	3/4	4-6-10	3	1	2	0	1	11
at UCF	1/31		28	6/11	5/7	7 7	2-5-7	1	1	2	0	0	24
IOWA STATE	2/3		28	1/6	1/3	0/1	2-2-4	1	4	0	0	0	3
TEXAS TECH	2/6		29	2/5	0/0	2/4	1-3-4	1	1	2	0	1	6
at Kansas	2/10						DNP						
OKLAHOMA	2/13						DNP						
at West Virginia	2/17						DNP						
at BYU	2/20		15	1/2	1/2	0/1	0-2-2	1	0	0	0	1	3
HOUSTON	2/24						DNP						
at TCU	2/26						DNP						
KANSAS	3/2						DNP						
TEXAS	3/4						DNP						
at Texas Tech	3/9		22	4/7	0/2	1/2	1-4-5	3	1	1	0	0	9

LOVE, L	angs	ton																		
				Field G	oals	3-Poi	nt	F-Thre	ows		Rebo	unds	;						Sco	ring
SEASON T	TEAM	GP-GS	MIN/AVG	FG-FGA	FG%	3FG-3FGA	3FG%	FT-FTA	FT%	OFF	DEF	TOT	AVG	PF-FO	Α	то	BLK	STL	PTS	AVG
2022-23 E	Baylor	30-2	501/16.7	64-148	.432	24-66	.364	38-55	.691	27	39	66	2.2	46-0	24	21	4	12	190	6.3
2023-24 E	Baylor	24-0	599/24.9	87-187	.465	36-75	.480	54-69	.783	16	53	69	2.9	43-0	29	25	5	9	264	11.0
TOTA	\L	54-2	1099/20.4	151-335	.451	60-141	.426	92-124	.742	43	92	135	2.5	89-0	53	46	9	21	454	8.4



21 — YVES MISSI F • 7-0 • 235 • FR. • HS YAOUNDE, CAMEROON (PROLIFIC PREP)

# SEASON/CAREER HIGHS

Points: 25 vs. TCU (1/27/24) FG: 10 vs. TCU (1/27/24) FGA: 14 vs. TCU (1/27/24) 3FG: — 3FGA: —

FT: 9 at Kansas (2/10/24) FTA: 12 at Kansas (2/10/24)

Rebounds: 14 vs.Oregon State (11/22/23)
Assists: 2 at WVU (2/17/24) & at TCU (2/26/24)
Turnovers: 4. vs. Houston (2/24/24)

**Blocks:** 5 vs. Gardner-Webb (11/12/23), vs. Duke (12/20/23)

Steals: 3 at Oklahoma State (1/6/24) Minutes Played: 42 vs. TCU (1/27/24)

MISCELLANEOUS		
	2023-24	BU RECORI
Double-Figure Points:	19	14-5
Double-Figure Rebounds:	5	3-2
20+ Points:	2	0-2
5+ Assists:	_	_
Led team in Points:	4	1-3
Led team in Rebounds:	11	7-4
Led team in Bench Points:	1	1-0

# MISSI NOTEBOOK

- Athletic 7-foot center from Yaounde, Cameroon by way of Prolific Prep in California.
- Notched his second-straight game in double figures with 17 points against No. 7 KU (3/2/24).
- Was the KenPom game MVP with 16 points, five rebounds and a block against TCU (2/26/24).
- Scored 21 points and pulled down 8 rebounds while setting a season high in free throw makes (9) and attempts (12).
- Threw down a couple of highlight-reel dunks en route to 17 points and a team-high seven rebounds against Texas Tech (2/6/24)
- Enjoyed a career night against TCU, pouring in a team-high 25 points to go along with nine rebounds (1/27/24).
- Recorded his fourth-career double-double with 13 points and 10 rebounds in a road win at Oklahoma State (1/6/23).
- Returned to the line-up with a career-high 16 points on 8-of-8 shooting
- Recorded his third-career double-double with 11 points and 10 rebounds against Duke (12/20/23).
- Scored one-point shy of his career high (13) and pulled down a team-high 8 rebounds, leading BU passed Seton Hall (12/5/23).
- Recorded second-career double-double with 13 points and 10 rebounds against Northwestern State (12/2/23).
- Notched his career-first double-double with 14 points and 14 rebounds against Oregon State. His 14 rebounds were the most by a Baylor player since Mark Vital had 15 vs. Oklahoma State on March 12, 2021. (11/22/23)
- Established career highs in blocks (5), points (11) and rebounds (8) helping BU to a win over Gardner-Webb.
- Tallied 10 points, 2 steals and 2 blocks in his collegiate debut against Auburn (11/7/23)
- Averaged 9.3 points, 8.7 rebounds and 1.3 blocks per game at Prolific Prep
- The No. 2 prospect in the state of California according to ESPN
- · Participated in the 2023 Nike Hoop Summit, where he played with fellow signee Miro Little on the World Select Team
- $\bullet$  Missi and Little played against Ja'Kobe Walter and Team USA, with Team USA getting the 90-84 win
- Helped his team win The Grind Session World Championship, earning a spot in the GEICO High School Nationals tournament
- In December, he also helped Prolific Prep win the 2022 John Wall Holiday Invitational
- His brother, Steve Moundou-Missi, was a three-time All-lvy League selection at Harvard, in addition to being the 2015 lvy League Defensive Player of the Year

2023-24 GAME-	BY-G/	MI											
OPPONENT	DATE	GS	MIN	FG	3FG	FT	OR-DR-TR	PF	Α	T	В	S	PTS
vs. Auburn	11/7		18	3/5	0/0	4/6	0-0-0	4	0	1	2	2	10
JOHN BROWN	11/9		21	4/6	0/0	2/4	4-2-6	1	0	0	3	2	10
GARDNER-WEBB	11/12	*	23	5/8	0/0	1/2	4-4-8	2	0	1	5	1	11
KANSAS CITY	11/14	*	17	1/4	0/0	0/5	3-2-5	2	1	0	1	1	2
vs. Oregon State	11/22	*	25	5/9	0/0	4/8	6-8-14	4	1	1	2	0	14
vs. Florida	11/24	*	12	3/3	0/0	2/2	0-0-0	4	1	2	0	1	8
NICHOLLS	11/28	*	12	2/4	0/0	5/8	3-4-7	0	0	0	2	0	9
NORTHWESTERN STATE	12/2	*	18	4/5	0/0	4/8	2-8-10	0	0	0	4	0	13
SETON HALL	12/5	*	26	6/9	0/0	1/4	5-3-8	2	0	1	1	1	13
vs. Michigan State	12/16	*	19	5/6	0/0	1/4	1-2-3	4	0	2	0	1	11
vs. Duke	12/20	*	26	4/7	0/0	3/3	8-2-10	4	0	2	5	1	11
MISSISSIPPI VALLEY	12/22						DNP (Back)						
CORNELL	1/2	*	21	8/8	0/0	0/0	3-2-5	3	0	2	0	1	16
at Oklahoma State	1/6	*	30	6/9	0/0	1/3	6-4-10	2	1	0	0	3	13
BYU	1/9	*	25	0/2	0/0	0/0	0-1-1	3	0	1	0	0	0
CINCINNATI	1/13	*	12	2/4	0/0	0/2	1-1-2	3	0	0	0	0	4
at Kansas State	1/16	*	24	3/8	0/0	3/7	7-4-11	2	0	1	1	0	9
at Texas	1/20	*	21	3/4	0/0	1/2	1-1-2	4	0	1	1	0	7
TCU	1/27	*	42	10/14	0/0	5/7	4-5-9	1	0	1	1	1	25
at UCF	1/31	*	25	5/8	0/0	1/1	1-0-1	3	0	1	2	0	12
IOWA STATE	2/3	*	20	2/5	0/0	2/2	1-1-2	4	1	1	4	1	6
TEXAS TECH	2/6	*	26	5/7	0/0	7/8	2-5-7	3	1	1	1	1	17
at Kansas	2/10	*	30	6/9	0/0	9/12	1-7-8	3	1	1	2	0	21
OKLAHOMA	2/13	*	27	5/9	0/0	2/3	1-0-1	1	0	0	1	0	12
at West Virginia	2/17	*	21	5/5	0/0	3/6	3-1-4	3	2	1	1	1	13
at BYU	2/20	*	25	5/6	0/0	3/4	1-6-7	2	0	2	1	0	13
HOUSTON	2/24	*	34	1/5	0/0	0/1	1-4-5	3	1	4	2	0	2
at TCU	2/26	*	21	6/9	0/0	4/4	3-2-5	3	2	1	1	0	16
KANSAS	3/2	*	27	7/12	0/0	3/3	3-2-5	0	0	0	1	0	17
TEXAS	3/4	*	25	2 7	0/0	3/4	4-4-8	4	0	2	0	0	7
at Texas Tech	3/9	*	20	3/5	0/0	1/2	1-1-2	3	0	1	2	1	7

MISS	SI, Y	ves																			
	Field Goals 3-Point F-Throws Rebounds Scason TEAM GP-GS MIN/AVG FG-FGA FG% 3FG-3FGA 3FG% FT-FTA FT% OFF DEF TOT AVG PF-FO A TO BLK STL PT															Sco	ring				
SEAS	ON 1	ГЕАМ	GP-GS	MIN/AVG	FG-FGA	FG%	3FG-3FGA	3FG%	FT-FTA	FT%	OFF	DEF	TOT	AVG	PF-FO	Α	то	BLK	STL	PTS	AVG
2023-	-24 E	Baylor	30-28	688/22.9	126-202	.624	0-0	.000	76-125	.608	80	87	167	5.6	76-0	12	31	46	19	328	10.9
Т	ГОТА	L	30-28	688/22.9	126-202	.624	0-0	.000	76-125	.608	80	87	167	5.6	76-0	12	31	46	19	328	10.9



# 2 — JAYDEN NUNN G • 6.4 • 190 • JR. • TR FLINT, MICH (DREAM CITY CHRISTIAN SCHOOL/ VCU)

# SEASON HIGHS

Points: 27 vs. Oklahoma (2/13/24)

FG: 8 vs. Kansas City (11/14/23), vs. Oklahoma (2/13/24)

FGA: 12 vs. Oklahoma (2/13/24) 3FG: 6 vs. Oklahoma (2/13/24) 3FGA: 9 vs. Oklahoma (2/13/24) FT: 6 vs. Iowa State (2/3/24)

FTA: 10 vs. Iowa State (2/3/24) Rebounds: 6 vs. Auburn (11/7/23) Assists: 5 vs. Houston (2/24/24)

Turnovers: 6 vs. Michigan State (12/16/23)

Blocks: 1 five times

Steals: 4 vs. John Brown (11/9/23), vs. MVSU Minutes Played: 43 vs. Houston (2/24/24)

# CAREER HIGHS

**Points:** — 31 at Saint Joes (2/21/23)

**FG:** — 12 at Saint Joes (2/21/23) **FGA:** — 14 vs. UCONN (11/26/21)

3FG: - 7 at Saint Joes (2/21/23)

3FGA: - 10 at Wake Forest (3/19/22)

FT: - 8; twice, vs. Kennesaw St. (11/26/22), vs. Saint Louis (2/28/23)

FTA: - 12 vs. Kennesaw St. (11/26/22) Rebounds: - 8 vs. UCONN (11/26/21)

**Assists:** -5; four times

Turnovers: - 6 vs. Saint Peters (11/9/21), vs. Michigan State (12/16/23)

**Blocks:** — 3 vs. Saint Louis (3/11/23)

Steals: - 4; six times

Minutes Played: - 43 vs. Houston (2/24/24)


MISCELLANEOUS		
	2023-24	BU RECORD
Double-Figure Points:	15	12-3
20+ Points:	3	3-0
5+ Assists:	1	0-1
Led team in Points:	2	2-0
Led team in Rebounds:	_	_
Led team in Assists:	2	1-1
Led team in Steals:	7	5-2
Led team in Bench Points:	_	_

# NUNN NOTEBOOK

- A 6-foot-4 190-pound transfer guard
- Has averaged 13.3 points per game in the 8 games since Langston Love went down with an injury. Averaged 9.8 points per game hefore that.
- Went a perfect 4-for-4 in the second half en route to 18 points against No. 7 Kansas (3/2/24).
- Averaged 23.5 points on 15-of-23 shooting (.652) en roue to becoming the first player in program history to sweep Big 12 Player and Newcomer of the week in the same week (2/19).
- Notched back-to-back 20-point games for the first time in his career, with 20 points in a road win at West Virginia (2/17/24).
- Recorded his best game at Baylor with 27 points on 8 of 12 shooting and a team-high three steals against OU (2/13/24).
- Had a Big 12-best 16 points including the game-winning shot with 2.0 seconds left against ISU, the first BU player to hit a game-winning shot in the final 10 seconds since Jo Lual-Acuil in Feb. of 2018. (2/3/24)
- Had game-high three steals and hit a couple of big three-pointers in route to 11 points in a win over BYU (1/9/24)
- Tallied 15 points, including 4-of-4 from deep in a win over MVSU (12/22/23).
- Notched a season-high 25 points including a 5-plus minute stretch in the first half where he scored 14-straight points against Kansas City (11/14/23).
- Scored a Baylor career high with 15 points and tied a career-high with four Steals against John Brown (11/9/23)
- Brings the experience of 66 games and 64 starts over the last two seasons for the VCU Rams
- With VCU, he averaged 9.0 points and 1.7 assists while shooting 42% from the floor and 38.3% from long distance
- Finished fourth in the conference in three-point field goal percentage (.404), and ninth in steals per game (1.5) in 2022-23
- 2021-22 Atlantic 10 All-Rookie team, averaging 8.6 points, 2.5 rebounds and 1.8 assists in 29.1 minutes per game
- Became just the third true freshman since 2009 to start the season opener for the Rams
- Father, Tim, played basketball at Wisconsin-Green Bay after winning a Michigan State High School Championship alongside future NBA star Glen Rice and future NFL star Andre Rison

2023-24 GAME-	BY-G/	AME											
OPPONENT	DATE	GS	MIN	FG	3FG	FT	OR-DR-TR	PF	Α	T	В	S	PTS
vs. Auburn	11/7	*	29	1/8	0/1	5/6	2-4-6	3	3	0	0	3	7
JOHN BROWN	11/9	*	25	6/10	2/4	1/3	0-2-2	1	3	0	0	4	15
GARDNER-WEBB	11/12	*	21	3/5	0/1	1/2	0-1-1	4	1	4	0	0	11
KANSAS CITY	11/14	*	27	8/9	4/5	5/5	0-1-1	1	4	3	0	0	25
vs. Oregon State	11/22	*	27	2/8	0/2	3/5	0-2-2	1	4	2	0	2	7
vs. Florida	11/24	*	33	1/8	1/4	0/0	0-4-4	1	4	0	1	1	3
NICHOLLS	11/28	*	21	4/8	2/3	3/4	1-1-2	0	3	1	1	0	13
NORTHWESTERN STATE	12/2	*	24	3/4	0/1	3/4	0-2-2	2	1	0	1	0	9
SETON HALL	12/5	*	26	2/6	0/1	2/2	0-3-3	0	3	3	1	1	6
vs. Michigan State	12/16	*	23	3/6	2/3	1/3	0-0-0	4	2	6	0	2	9
vs. Duke	12/20	*	25	0/5	0/2	4/4	0-0-0	1	2	1	1	0	4
MISSISSIPPI VALLEY	12/22	*	21	5/7	4/4	1/2	0-3-3	0	2	1	0	4	15
CORNELL	1/2	*	29	3/8	2/5	2/4	1-4-5	2	4	0	0	0	10
at Oklahoma State	1/6	*	23	2/5	0/1	0/0	0-2-2	4	1	0	0	1	4
BYU	1/9	*	28	4/9	2/4	1/3	1-3-4	0	3	1	0	3	11
CINCINNATI	1/13	*	15	2/4	0/1	0/0	0-1-1	3	0	0	0	0	4
at Kansas State	1/16	*	35	3/10	0/4	1/4	0-2-2	4	1	3	0	0	7
at Texas	1/20	*	30	5/10	2/4	3/3	0-5-5	1	1	0	0	1	15
TCU	1/27	*	33	2/5	1/3	2/5	0-0-0	3	1	2	1	1	7
at UCF	1/31	*	24	1/3	0/1	1/2	1-3-4	2	4	0	1	1	3
IOWA STATE	2/3	*	25	4/5	2/3	6/10	0-3-3	4	2	3	0	2	16
TEXAS TECH	2/6	*	32	5/10	1/4	3/4	1-4-5	3	2	2	0	1	14
at Kansas	2/10	*	35	3/7	2/5	0/0	1-1-2	0	0	2	0	0	8
OKLAHOMA	2/13	*	36	8/12	6/9	5/6	0-3-3	2	0	0	0	3	27
at West Virginia	2/17	*	31	7/11	5/9	1/2	0-1-1	4	4	2	0	1	20
at BYU	2/20	*	25	3/6	1/2	2/2	0-1-1	5	0	1	0	1	9
HOUSTON	2/24	*	43	3/9	1/3	4/4	0-4-4	2	5	0	2	0	11
at TCU	2/26	*	35	1/6	1/3	2/2	0-1-1	5	2	1	1	1	5
KANSAS	3/2	*	39	7/8	3/3	1/3	0-5-5	1	1	4	0	2	18
TEXAS	3/4	*	32	1/5	0/0	6/6	1-4-5	0	0	1	0	1	8
at Texas Tech	3/9	*	31	5/10	1/5	3/4	0-0-0	4	0	0	0	0	14

NUNN,	Jayden																			
				Field G	oals	3-Poir	nt	F-Thro	ws		Rebo	unds							Sco	ring
SEASON	TEAM	GP-GS	MIN/AVG	FG-FGA	FG%	3FG-3FGA	3FG%	FT-FTA	FT%	OFF	DEF	TOT	AVG	PF-FO	Α	то	BLK	STL	PTS	AVG
2021-22	VCU	31-29	898/29.0	88-219	.402	32-89	.360	59-78	.756	12	65	77	2.5	46-0	56	51	9	46	267	8.6
2022-23	VCU	35-35	996/28.4	107-247	.433	40-99	.404	70-100	.700	13	75	88	2.5	75-1	53	41	19	51	324	9.3
2023-24	Baylor	31-31	880/28.4	107-227	.471	45-100	.450	77-109	.706	9	70	79	2.5	67-2	63	44	13	37	336	10.8
TOTAL FO	R Baylor	31-31	880/28.4	107-227	.471	45-100	.450	77-109	.706	9	70	79	2.5	67-2	63	44	13	37	336	10.8
TO	ΓAL	97-95	2774/28.6	302-693	.436	117-288	.406	206-287	.718	34	210	244	2.5	188-3	172	136	41	134	927	9.6



# 15 – JOSH OJIANWUNA

F • 6-10 • 230 • SO. • 1L ASABA, NIGERIA (NBA GLOBAL ACADEMY)

# SEASON HIGHS

Points: 11 vs. Cincinnati (1/13/24)

FG: 5 vs. West Virginia (2/17/24)

FGA: 5 vs. Nicholls (11/28/23), vs. Cincinnati (1/13/24), vs. West Virginia 3FG: -

3FGA: 1 at TCU (2/26/24)

FT: 4 vs. BYU (1/9/24)

FTA: 4 vs.Oregon State (11/22/23), vs. BYU (1/9/24) vs. Cincinnati (1/13/24)

Rebounds: 10 vs. John Brown (11/9/23) Assists: 2 vs. Oklahoma (2/13/24)

Turnovers: 4 at Kansas (2/10/24)

**Blocks:** 1 vs. Northwestern St. (12/2/23), vs. Cornell (1/2/24)

Steals: 3 vs. West Virginia (2/17/24) Minutes Played: 21 vs. MVSU (12/23/23)

# **CAREER HIGHS**

Points: 11 vs. Nicholls (12/28/22), vs. TCU (1/4/23), vs. Cincinnati (1/13/24)

FG: 5 vs. West Virginia (2/17/24)

FGA: 7 vs. Tarleton (12/6/22), vs. Nicholls (12/28/22)

3FGA: 1 at TCU (2/26/24) FT: 4, vs. BYU (1/9/24)

FTA: 6 vs. Norfolk State (11/11/22), at Oklahoma (1/21/23)

Rebounds: 11 vs. Nicholls (12/28/22)

Assists: 2, three times

Turnovers: 4 at Kansas (2/10/24) Blocks: 3 vs. Nicholls (12/28/22) Steals: 3 vs. West Virginia (2/17/24)

Minutes Played: 22 vs. Tarleton (12/6/22), at WVU (1/11/23)

### MISCELLANEOUS **BU RECORD** 23-24 Double-Figure Points: 4 6-0 **Double-Figure Rebounds:** 1-0 Double-Doubles: 1-0 2+ Blocks: 2-0 Led team in Points: Led team in Rehounds: 3 7-0 Led team in Blocks: 2 4-1 Led team in Bench Points: 19-2

# OJIANWUNA NOTEBOOK

- 6-foot-10 sophomore from Asaba, Nigeria, who played at the NBA Global Academy
- Gave the Bears big minutes off the bench with 10 points and seven rebounds on 5-for-5 shooting in a win at WVU (2/14/24).
- Tied a career high with 11 points including three rim-rocking dunks to help lead Bu past Cincinnati (1/13/24).
- Notched a double-figure scoring effort for the third time in his career with 10 against Gardner-Webb (11/12/23)
- Tallied his second-career double-figure rebounding game with 10 boards against John Brown (11/9/23)
- Matched his career high with 11 points off the bench against TCU (1/4/23)
- Recorded his career-first double-double with 11 points and 11 rebounds against Nicholls (12/28/22)
- · Made his debut with the Bears as they represented Team USA in the inaugural GLOBL JAM in Toronto in July of 2021 He arrived just hours before BU's game against Team Canada, but played 14 minutes, scoring 6 points and grabbing 4 rebounds
- Finished second on the team with 5.5 rebounds per game in four contests
- Attended NBA Academy Africa in 2017, before transitioning to NBA Global Academy in 2019
- Participated in the NCAA's Next Generation Sunday event at the 2019 Men's Final Four
- Competed for The NBA Academy Africa at the 2019 NBA Academy Games in Atlanta
- Participated in Basketball Without Borders Africa 2019 in Senegal
- Helped his team to a third-place finish in the 2018 NBA Academy Games for NBA Academy Africa
- Competed alongside top prospects from the league's academies in a series of exhibition games at the NBA G League Winter Showcase in Las Vegas in December of 2018

2023-24 GAME-	BY-G/	AME											
OPPONENT	DATE	GS	MIN	FG	3FG	FT	OR-DR-TR	PF	Α	T	В	S	PTS
vs. Auburn	11/7		16	1/2	0/0	1/2	3-2-5	4	1	2	0	0	3
JOHN BROWN	11/9		12	3/4	0/0	1/3	8-2-10	0	0	2	0	0	7
GARDNER-WEBB	11/12		17	4/4	0/0	2/2	3-5-8	3	0	1	0	1	10
KANSAS CITY	11/14		14	0/0	0/0	0/0	1-1-1	2	0	1	0	2	0
vs. Oregon State	11/22		15	3/3	0/0	1/4	1-2-3	4	0	2	0	1	7
vs. Florida	11/24		19	2/2	0/0	3/4	2-3-5	4	0	0	0	0	7
NICHOLLS	11/28		13	2/5	0/0	0/0	2-2-4	1	0	1	0	0	4
NORTHWESTERN STATE	12/2		14	2/2	0/0	1/2	2-2-4	2	1	0	1	0	5
SETON HALL	12/5		14	2/2	0/0	0/0	1-0-1	2	1	0	0	2	4
vs. Michigan State	12/16		20	3/3	0/0	0/0	1-2-3	3	0	1	0	1	6
vs. Duke	12/20		11	0/0	0/0	0/0	0-0-0	0	0	0	0	0	0
MISSISSIPPI VALLEY	12/22	*	21	3/4	0/0	1/1	0-3-3	3	1	1	0	0	7
CORNELL	1/2		16	3/4	0/0	1/2	0-1-1	2	0	0	1	2	7
at Oklahoma State	1/6		15	3/3	0/0	0/0	2-2-4	2	0	2	0	0	6
BYU	1/9		16	0/1	0/0	4/4	1-2-3	2	0	0	0	1	4
CINCINNATI	1/13		25	4/5	0/0	3/4	2-2-4	0	0	1	0	0	11
at Kansas State	1/16		21	3/4	0/0	1/2	3-1-4	3	0	1	0	1	7
at Texas	1/20		19	0/0	0/0	0/0	1-0-1	3	0	1	1	0	0
TCU	1/27		14	2/3	0/0	1/1	0-1-1	1	0	0	0	0	5
at UCF	1/31		14	4/5	0/0	0/0	2-1-3	1	0	0	0	0	8
IOWA STATE	2/3		16	2/3	0/0	0/1	3-1-4	4	1	3	0	0	4
TEXAS TECH	2/6		13	2/2	0/0	0/0	0-2-2	2	1	1	0	0	4
at Kansas	2/10		8	0/0	0/0	0/0	0-0-0	0	0	4	0	0	0
OKLAHOMA	2/13		14	1/2	0/0	0/1	0-0-0	2	2	1	0	0	2
at West Virginia	2/17		16	5/5	0/0	0/1	3-4-7	3	3	1	0	3	10
at BYU	2/20		15	2/3	0/0	0/0	1-3-4	1	0	1	0	0	4
HOUSTON	2/24		9	0/2	0/0	2/2	3-1-4	0	0	1	0	0	2
at TCU	2/26		19	0/5	0/1	1/2	2-2-4	2	1	0	0	1	1
KANSAS	3/2		14	2/2	0/0	2/2	0-1-1	1	0	1	0	0	6
TEXAS	3/4		15	4/4	0/0	2/2	1-3-4	1	0	1	0	1	10
at Texas Tech	3/9		15	2/3	0/0	0/2	1-3-4	3	0	0	0	1	4

OJIAN	NUNA,	Josh																		
				Field G	oals	3-Poir	nt	F-Thr	ows		Rebo	unds							Sco	ring
SEASON	I TEAM	GP-GS	MIN/AVG	FG-FGA	FG%	3FG-3FGA	3FG%	FT-FTA	FT%	OFF	DEF	TOT	AVG	PF-FO	Α	то	BLK	STL	PTS	AVG
2022-23	Baylor	29-0	381/13.1	46-78	.590	0-0	.000	29-44	.659	46	55	101	3.5	55-0	7	19	11	11	121	4.2
2023-24	Baylor	31-1	476/15.3	64-87	.736	0-1	.000	27-44	.614	48	54	102	3.3	71-0	9	30	3	14	155	5.0
TO.	ΓAL	60-1	857/14.3	110-165	.667	0-1	.000	56-88	.636	94	109	203	3.4	126-0	16	49	14	25	276	4.6



# 23 — JONATHAN TCHAMWA TCHATCHOUA

F • 6-8 • 250 • SR. • 2L DOUALA, CAMEROON (NBA GLOBAL ACADEMY – AUSTRALIA / UNLV)

# **SEASON HIGHS**

Points:10 vs. MVSU (12/22/23) FG: 5 vs. MVSU (12/22/23) FGA: 8 vs. MVSU (12/22/23) 3FG: 1, three times

**3FGA**: 2 vs. Northwetsern St. (12/2/23) **FT**: —

FTA: –

**Rebounds:** 7 vs. Nicholls (11/28/23) **Assists:** 2 vs. Nicholls (11/28/23)

Turnovers: 2 vs. Nicholls (11/28/23), vs. MVSU (12/22/23)

Blocks: 1, three times Steals: 1 vs. Nicholls (11/28/23) Minutes Played: 19 vs. MVSU (12/22/23)

# CAREER HIGHS

Points: — 21 at Kansas State (2/9/22) FG: — 9 at Kansas State (2/9/22) FGA: — 10, three times 3FG: — 2, three times

**3FGA:** – 5 vs. Oklahoma (2/8/23) **FT:** – 9 vs. Colorado State (1/2/19)

FTA: — 9 vs. Colorado State (1/2/19) FTA: — 10 vs. Colorado State (1/2/19) Rebounds: — 13 vs. UAPB (12/4/21)

**Assists:** -2, six times **Turnovers:** -4, four times

Blocks: -4 at Oklahoma State (1/23/21)

Steals: - 2, 12 times

Minutes Played: - 40 vs. BYU (12/15/18)

# **MISCELLANEOUS**

	23-24	BU CAREER	BU RECORD
Double-Figure Points:	_	19	17-2
Double-Figure Rebounds:	_	9	7-2
Double-Doubles:	_	4	3-1
20+ Points:	_	1	1-0
2+ Blocks:	_	5	5-0
Led team in Points:	_	2	2-0
Led team in Rebounds:	1	26	21-5
Led team in Blocks:	_	16	13-3
Led team in Bench Points:	_	21	17-4

# TCHAMWA TCHATCHOUA NOTEBOOK

- Sixth-year senior big man with tremendous athleticism, extremely coachable
- Made his career-first start at Baylor against Auburn (11/7/23)
- Lost 20 pounds this offseason to improve mobility
- Recorded his first double-double in over a year with 11 points and 12 rebounds at Kansas State (2/21/23)
- Scored in double-figures (11) for the first time since Feb. 9, 2022, against WVU (2/13/23).
- Made his return to the court 357 days after a devastating knee injury and scored 8 points on a career-high two threes vs. Tech (2/4/23)
- Suffered season-ending injury in win over Texas (2/12/22)
- Had a 4 1/2 hour surgery on 2/13 to repair multiple ligaments in left knee
- Had a second surgery to repair nerve damage in his knee on July 1st
- Honored as 2022 Big 12 Defensive Player of the Year and named to Big 12 All-Defensive Team
- Coaches refer to him as "Everyday Jon," because they know he's going to be the same energy-giving person every day
- Transferred to Baylor after playing one year at UNLV, sat out 2019-20 season and participated on BU practice squad
- Scored in double-figures off bench in 10 of final 20 games in 2021-22; did so in 7 of previous 65 collegiate games
- Has 19 career double-figure scoring games (18 at BU; Bears are 17-1), 11 career double-figure rebounding games (9 at BU)
- Had 11 points and 6 rebounds in 21 minutes of Final Four win vs. Houston (4/3/21), highest-scoring game since Dec. 29, 2020
- Played 31 games (11 starts) as freshman at UNLV, averaging 3.4 PPG, 3.5 RPG, 0.7 BPG in 13.3 MPG
- Recorded career-first double-double with 13 points and 12 rebounds in 16 minutes vs. Colorado State (1/2/19) while at UNLV
- Played 40 minutes in overtime win in first collegiate start vs. BYU (12/15/18) while at UNLV
- Born in Cameroon, moved to Australia and played at NBA Global Academy for final two high school seasons

2023-24 GAME-	BY-G/	ME											
OPPONENT	DATE	GS	MIN	FG	3FG	FT	OR-DR-TR	PF	Α	T	В	S	PTS
vs. Auburn	11/7	*	7	0/0	0/0	0/0	1-0-1	1	0	0	0	0	0
JOHN BROWN	11/9	*	7	1/2	0/1	0/0	0-3-3	0	1	0	1	0	2
GARDNER-WEBB	11/12						DNP						
KANSAS CITY	11/14		9	0/1	0/0	0/0	0-1-1	0	0	1	0	0	0
vs. Oregon State	11/22						DNP						
vs. Florida	11/24		9	1/1	1/1	0/0	1-3-4	1	0	1	0	0	3
NICHOLLS	11/28		15	2/3	1/1	0/0	2-5-7	2	2	2	0	1	5
NORTHWESTERN STATE	12/2		9	1/2	1/2	0/0	0-1-1	1	0	0	1	0	3
SETON HALL	12/5						DNP						
vs. Michigan State	12/16						DNP						
vs. Duke	12/20		3	0/1	0/0	0/0	0-0-0	1	0	0	0	0	0
MISSISSIPPI VALLEY	12/22		19	5/8	0/1	0/0	1-1-2	0	1	2	1	0	10
CORNELL	1/2		3	0/1	0/1	0/0	0-0-0	0	0	0	0	0	0
at Oklahoma State	1/6						DNP						
BYU	1/9						DNP						
CINCINNATI	1/13		2	0/1	0/0	0/0	0-1-1	0	0	0	0	0	0
at Kansas State	1/16						DNP						
at Texas	1/20						DNP						
TCU	1/27						DNP						
at UCF	1/31		2	0/0	0/0	0/0	0-0-0	0	0	1	0	0	0
IOWA STATE	2/3		5	0/0	0/0	0/0	0-1-1	2	0	1	0	0	0
TEXAS TECH	2/6		2	0/1	0/0	0/0	1-0-1	0	0	0	0	0	0
at Kansas	2/10		3	0/2	0/2	0/0	0-0-0	0	0	0	0	0	0
OKLAHOMA	2/13						DNP						
at West Virginia	2/17		4	0/0	0/0	0/0	0-1-1	1	1	0	0	0	0
at BYU	2/20						DNP						
HOUSTON	2/24		3	0/0	0/0	0/0	0-0-0	0	0	1	0	0	0
at TCU	2/26						DNP						
KANSAS	3/2						DNP						
TEXAS	3/4		1	0/0	0/0	0/0	0-0-0	0	0	0	0	0	0
at Texas Tech	3/9		3	0/0	0/0	0/0	0-0-0	1	0	0	0	0	0

TCHAMV	VA TCH	IATCH	OUA, Jon	athan																
				Field G	oals	3-Poi	nt	F-Thro	ws		Rebo	unds							Sco	ring
SEASON	TEAM	GP-GS	MIN/AVG	FG-FGA	FG%	3FG-3FGA	3FG%	FT-FTA	FT%	OFF	DEF	TOT	AVG	PF-FO	Α	то	BLK	STL	PTS	AVG
2018-19	UNLV	31-11	410/13.2	38-80	.475	0-3	.000	30-44	.682	57	50	107	3.5	68-0	6	25	21	7	106	3.4
2020-21	Baylor	29-0	556/19.2	76-132	.576	0-0	.000	34-44	.773	57	87	144	5.0	63-0	13	27	19	15	186	6.4
2021-22	Baylor	25-0	523/20.9	88-130	.677	6-13	.462	27-35	.771	54	116	170	6.8	57-2	17	29	9	17	209	8.4
2022-23	Baylor	12-0	222/18.5	22-46	.478	6-14	.429	11-13	.846	16	41	57	4.8	23-0	6	12	4	4	61	5.1
2023-24	Baylor	18-2	103/5.7	10-23	.435	3-9	.333	0-0	.000	6	17	23	1.3	10-0	5	9	3	1	23	1.3
TOTAL FO	R Baylor	84-2	1404/16.7	196-331	.592	15-36	.417	72-92	.783	133	261	394	4.7	153-2	41	77	35	37	479	5.7
тот	AL	115-13	1814/15.8	234-411	.569	15-39	.385	102-136	.750	190	311	501	4.4	221-2	47	102	56	44	585	5.1



# 4 — JA'KOBE WALTER

G • 6-5 • 195 • FR. • HS MCKINNEY, TEXAS (LINK ACADEMY)

# SEASON/CAREER HIGHS

Points: 28 vs. Auburn (11/7/23)

FG: 7 vs. Auburn (11/7/23), vs. Oregon State (11/22/23), vs. Houston (2/24/24)

FGA: 19 vs. Cornell (1/2/24)

3FG: 5 vs. MVSU (12/22/23) vs. Houston (2/24/24)

3FGA: 14 vs. WVU (2/17/24)

FT: 10 vs. Auburn (11/7/23), vs. TCU (1/27/24)

FTA: 11 at Texas (1/20/24) Rebounds: 9 vs. Cornell (1/2/24)

Assists: 5 vs. MVSU (12/22/23), vs. TCU (1/27/24)

Turnovers: 5 at Kansas (2/10/24)

**Blocks:** 1 vs. Florida (11/24/23), vs. Seton Hall (12/5/23)

Steals: 4 vs. Oregon State (11/22/23), vs. Northwestern St. (12/2/23)

Minutes Played: 43 vs. Houston (2/24/24)

MISCELLANEOUS		
	2023-24	BU RECORD
Double-Figure Points:	23	16-7
20+ Points:	8	6-2
5+ Assists:	2	1-1
Led team in Points:	9	6-3
Led team in Rebounds:	7	5-2
Led team in Assists:	_	_
Led team in Bench Points:	_	_

# WALTER NOTEBOOK

- Highly-touted freshman from McKninney, Texas, by way of Link Academy in Branson, Mo.
- Tallied a game-high 23 points on 7-of-13 shooting and tied a career high with five threes against Houston (2/24/24).
- Scored a game-high 23 points, his seventh 20-point game of the season to lead BU past West Virginia (2/17/24).
- Scored 17 points and pulled down a game-high 8 rebounds and two steals at No. 4 Kansas (2/10/24).
- Was the KenPom game MVP with a game-highs in points (22) and rebounds (7) at Texas (1/20/24).
- Scored all 14 of his points in the second half on 4-of-8 shooting to lead the Bears past Cincinnati (1/13/24).
- Netted his second-straight 20-point game with 23 points and a career-high 9 rebounds in the first game at Foster Pavilion (1/2/24).
- Shot 4-of-7 from three-point range en route to 15 points and five rebounds against Seton Hall (12/5/23)
- Named to the NIT Season Tip-Off All-Tournament Team after averaging 17.5 points, 5 rebounds and 2 steals in the event (11/24/23) • Stuffed the stat sheet with 24 points, 5 rebounds, 3 assists and 4 steals in win over Oregon State (11/22/23)
- Named Big 12 Player of the Week on Nov. 13, becoming the first BU Freshman to win the award.
- scored a team-leading 14 points and pulled down a career-high 8 rebounds against Gardner-Webb (11/12/23)
- Set a program record for the most points by a freshman in his debut with 28, and became just the 4th freshman in Big 12 with at least 28 points in his debut, and the only one to do it against a power-conference opponent (11/7/23)
- Went 10-for 10 from the free throw line, making him the ninth different player in program history to shoot 1.000 percent from the line [minimum 10 attempts] (11/7/23)
- · Sixth McDonald's All-American in program history
- Poured in 10 points of 4-of-6 shooting in 14 minutes for the West squad in the 2023 McDonald's All-American Game
- Baylor's third-straight Preseason Big 12 Freshman of the Year, following Keyonte George (2022) and Kendall Brown (2021)
- Preseason All-Big 12 Honorable Mention selection
- Jerry West Award (Top Shooting Guard) Preseason Top-20 selection
- ESPN's No. 17 rated player
- Led McKinney to its first-ever state championship game, where he scored a team-high 23 points against Duncanville
- 2021-22 Texas Association of Basketball Coaches All-State Team and the 6A All-State Tournament Team
- · Averaged 23.3 points and 7.6 rebounds en route to 5-6A Offensive Player of the Year honors
- First name is a combination of Michael Jordan and Kobe Bryant

2023-24 GAME-	BY-G/	MI:											
OPPONENT	DATE	GS	MIN	FG	3FG	FT	OR-DR-TR	PF	Α	T	В	S	PTS
vs. Auburn	11/7	*	33	7/13	4/6	10/10	3-3-6	2	0	2	0	0	28
JOHN BROWN	11/9	*	24	3/9	1/6	0/0	0-1-1	0	1	1	0	1	7
GARDNER-WEBB	11/12	*	33	4/11	0/4	6/9	2-6-8	0	0	2	0	2	14
KANSAS CITY	11/14	*	26	6/11	4/6	7 7	3-1-4	0	0	1	0	0	23
vs. Oregon State	11/22	*	30	7/13	4/8	6/6	2-3-5	2	3	0	0	4	24
vs. Florida	11/24	*	17	3/7	2/4	3/4	1-4-5	4	0	2	1	0	11
NICHOLLS	11/28	*	28	1/8	0/3	0/0	1-1-2	1	1	1	0	1	2
NORTHWESTERN STATE	12/2	*	25	4/11	0/5	2/3	0-1-1	0	2	0	0	4	10
SETON HALL	12/5	*	29	4/10	4/7	3/3	1-4-5	2	3	0	1	0	15
vs. Michigan State	12/16	*	33	3/9	0/1	3/3	0-2-2	3	2	0	0	1	9
vs. Duke	12/20	*	31	5/11	3/6	2-2	1-3-4	4	1	4	0	1	15
MISSISSIPPI VALLEY	12/22	*	23	9/14	5/9	3/4	1-3-4	0	5	0	0	2	26
CORNELL	1/2	*	30	9/19	4/9	1/2	4-5-9	1	3	1	0	1	23
at Oklahoma State	1/6	*	38	2/11	1/5	2/2	2-4-6	2	1	0	1	1	7
BYU	1/9	*	30	6/11	2/5	2/4	1-1-2	2	0	0	0	0	16
CINCINNATI	1/13	*	37	4/11	1/6	0/0	0-7-7	1	1	3	0	1	14
at Kansas State	1/16	*	26	3/11	0/5	2/2	3-2-5	4	2	1	1	0	7
at Texas	1/20	*	36	5/12	3/7	9/11	1-6-7	2	1	0	0	2	22
TCU	1/27	*	41	2/12	2/9	9/10	2-5-7	4	5	2	0	1	15
at UCF	1/31	*	32	1/4	1/2	5/6	0-2-2	1	1	1	0	3	8
IOWA STATE	2/3	*	31	2/10	1/6	2/2	3-3-6	1	3	3	0	1	7
TEXAS TECH	2/6	*	33	2/9	1/5	3/4	2-0-2	3	2	1	1	2	8
at Kansas	2/10	*	30	5/12	2/9	5/5	2-6-8	3	3	5	0	2	17
OKLAHOMA	2/13	*	33	3/8	1/4	3/4	1-5-6	2	1	0	0	0	10
at West Virginia	2/17	*	35	6/17	4/14	7/8	0-0-0	2	1	1	0	1	23
at BYU	2/20	*	32	3/9	0/3	7/9	1-2-3	2	0	1	0	1	13
HOUSTON	2/24	*	44	7/13	5/10	4/5	0-4-4	5	0	2	0	0	23
at TCU	2/26	*	39	4/13	3/8	5/6	1-3-4	1	1	3	0	2	16
KANSAS	3/2	*	39	3/13	2/9	3/5	2-6-8	3	2	1	0	0	11
TEXAS	3/4	*	37	2/5	2/3	9/12	0-3-3	3	3	3	0	0	15
at Texas Tech	3/9	*	37	5/13	3/7	2/4	2-2-4	2	2	2	2	2	15

WALTE	R, Ja'l	cobe																		
				Field G	oals	3-Poii	nt	F-Thro	ws		Rebo	unds	3						Sco	ring
SEASON	TEAM	GP-GS	MIN/AVG	FG-FGA	FG%	3FG-3FGA	3FG%	FT-FTA	FT%	OFF	DEF	TOT	AVG	PF-FO	Α	то	BLK	STL	PTS	AVG
2023-24	Baylor	31-31	988/31.9	130-340	.382	65-192	.339	130-158	.823	42	97	139	4.5	63-1	48	41	5	35	455	14.7
тот	AL	31-31	988/31.9	130-340	.382	65-192	.339	130-158	.823	42	97	139	4.5	63-1	48	41	5	35	455	14.7

# 2023-24 SEASON STATISTICS



# 2023-24 Baylor Men's Basketball Combined Team Statistics All games

Page 1/1 **as of Mar 10, 2024** 

 Record
 Overall
 Home
 Away
 Neutral

 ALL GAMES
 22-9
 15-2
 4-5
 3-2

 CONFERENCE
 11-7
 7-2
 4-5
 0-0

 NON-CONFERENCE
 11-2
 8-0
 0-0
 3-2

Score by Periods							
Team	1st	2nd	ОТ	тот			
Baylor	1156	1314	58	2528			
Opponents	1043	1109	66	2218			

Tea	m Box Score																					
N.	Player				Tota	l	3-Poir	nt	F-Thro	w		Reb	ounds									
NO.	Player	GP-GS	MIN	AVG	FG-FGA	FG%	3FG-3FGA	3FG%	FT-FTA	FT%	OFF	DEF	TOT	AVG	PF	DQ	Α	то	BLK	STL	PTS	AVG
4	WALTER, Ja'Kobe	31-31	987:41	31.9	130-340	.382	65-192	.339	130-158	.823	42	97	139	4.5	63	1	48	41	5	35	455	14.7
10	DENNIS, RayJ	31-31	1049:20	33.8	159-322	.494	34-94	.362	66-92	.717	13	106	119	3.8	77	2	208	107	1	44	418	13.5
11	BRIDGES, Jalen	31-31	967:24	31.2	121-264	.458	64-153	.418	55-66	.833	53	114	167	5.4	45	0	45	29	20	33	361	11.6
13	LOVE, Langston	24-0	598:40	24.9	87-187	.465	36-75	.480	54-69	.783	16	53	69	2.9	43	0	29	25	5	9	264	11.0
21	MISSI, Yves	30-28	688:20	22.9	126-202	.624	0-0	.000	76-125	.608	80	87	167	5.6	76	0	12	31	46	19	328	10.9
2	NUNN, Jayden	31-31	879:48	28.4	107-227	.471	45-100	.450	77-109	.706	9	70	79	2.5	67	2	63	44	13	37	336	10.8
15	OJIANWUNA, Josh	31-1	475:43	15.3	64-87	.736	0-1	.000	27-44	.614	48	54	102	3.3	71	0	9	30	3	14	155	5.0
12	GRIMES, Dantwan	12-0	100:32	8.4	18-30	.600	8-12	.667	12-15	.800	3	12	15	1.3	8	0	16	3	0	8	56	4.7
33	LOHNER, Caleb	31-0	260:06	8.4	25-46	.543	2-9	.222	13-16	.813	19	41	60	1.9	26	0	9	11	3	5	65	2.1
1	LITTLE, Miro	30-0	225:25	7.5	18-41	.439	9-24	.375	13-18	.722	7	33	40	1.3	29	0	20	14	0	5	58	1.9
23	TCHAMWA TCHATCHOUA, Jonathan	18-2	103:19	5.7	10-23	.435	3-9	.333	0-0	.000	6	17	23	1.3	10	0	5	9	3	1	23	1.3
20	SACKS, Austin	9-0	13:43	1.5	3-7	.429	3-7	.429	0-0	.000	1	1	2	0.2	2	0	1	4	0	0	9	1.0
Tea	am										52	48	100					23				
Tot	tal	31	6350		868-1776	.489	269-676	.398	523-712	.735	349	733	1082	34.9	517	5	465	371	99	210	2528	81.5
Op	ponents	31	6350		806-1769	.456	212-631	.336	394-543	.726	285	627	912	29.4	599	17	421	375	105	211	2218	71.5

# **Team Statistics**

	BAYLOR	OPP
Scoring	2528	2218
Points per game	81.5	71.5
Scoring margin	+10.0	-
Field goals-att	868-1776	806-1769
Field goal pct	.489	.456
3 point fg-att	269-676	212-631
3-point FG pct	.398	.336
3-pt FG made per game	8.7	6.8
Free throws-att	523-712	394-543
Free throw pct	.735	.726
F-Throws made per game	16.9	12.7
Rebounds	1082	912
Rebounds per game	34.9	29.4
Rebounding margin	+5.5	-
Assists	465	421
Assists per game	15.0	13.6
Turnovers	371	375
Turnovers per game	12.0	12.1
Turnover margin	+0.1	-
Assist/turnover ratio	1.3	1.1
Steals	210	211
Steals per game	6.8	6.8
Blocks	99	105
Blocks per game	3.2	3.4
Winning streak	0	
Home win streak	2	-
Attendance	133015	104492
Home games-Avg/Game	17-7824	9-11610
Neutral site-Avg/Game	-	5-7662

# **Team Results**

Date	Opponent		Score	Att.
11/07/2023	vs Auburn	W	88-82	3028
11/09/2023	John Brown	W	96-70	9414
11/12/2023	Gardner-Webb	w	77-62	8037
11/14/2023	Kansas City	w	99-61	7903
11/22/2023	vs Oregon St.	w	88-72	1873
11/24/2023	vs Florida	W	95-91	1620
11/28/2023	Nicholls	w	108-70	7166
12/02/2023	Northwestern St.	W	91-40	8432
12/05/2023	Seton Hall	w	78-60	8269
12/16/2023	vs Michigan St.	L	64-88	13277
12/20/2023	vs Duke	L	70-78	18512
12/22/2023	Mississippi Val.	W	107-48	8794
01/02/2024	Cornell	w	98-79	7500
01/06/2024	at Oklahoma St.	Wot	75-70	6513
01/09/2024	BYU	w	81-72	7500
01/13/2024	Cincinnati	W	62-59	7500
01/16/2024	at Kansas St.	Lot	64-68	10055
01/20/2024	at Texas	L	73-75	11163
01/27/2024	TCU	Lot3	102-105	7500
01/31/2024	at UCF	W	77-69	8683
02/03/2024	Iowa St.	w	70-68	7500
02/06/2024	Texas Tech	w	79-73	7500
02/10/2024	at Kansas	L	61-64	16300
02/13/2024	Oklahoma	W	79-62	7500
02/17/2024	at West Virginia	w	94-81	12558
02/20/2024	at BYU	L	71-78	17978
02/24/2024	Houston	Lot	76-82	7500
02/26/2024	at TCU	W	62-54	6810
03/02/2024	Kansas	W	82-74	7500
03/04/2024	Texas	W	93-85	7500
03/09/2024	at Texas Tech	L	68-78	14432

# 2023-24 CONFERENCE STATISTICS



# 2023-24 Baylor Men's Basketball Combined Team Statistics In Conference games

Page 1/1 **as of Mar 10, 2024** 

Game Records							
Record	Overall	Home	Away	Neutral			
ALL GAMES	11-7	7-2	4-5	0-0			
CONFERENCE	11-7	7-2	4-5	0-0			
NON-CONFERENCE	0-0	0-0	0-0	0-0			

Score by Periods				
Team	1st	2nd	ОТ	тот
Baylor	610	701	58	1369
Opponents	620	631	66	1317

NI -	DI				Tota	ı	3-Poi	nt	F-Thro	w		Rebo	unds									
NO.	Player	GP-GS	MIN	AVG	FG-FGA	FG%	3FG-3FGA	3FG%	FT-FTA	FT%	OFF	DEF	TOT	AVG	PF	DQ	Α	то	BLK	STL	PTS	AVG
4	WALTER, Ja'Kobe	18-18	624:36	34.7	65-194	.335	34-117	.291	84-105	.800	23	61	84	4.7	44	1	27	27	3	18	248	13.8
10	DENNIS, RayJ	18-18	680:03	37.8	86-189	.455	18-57	.316	47-66	.712	7	63	70	3.9	49	2	125	61	0	29	237	13.2
11	BRIDGES, Jalen	18-18	635:07	35.3	76-170	.447	41-99	.414	42-51	.824	35	79	114	6.3	25	0	26	21	7	23	235	13.1
13	LOVE, Langston	11-0	312:58	28.5	42-92	.457	17-34	.500	26-35	.743	11	35	46	4.2	18	0	13	14	2	4	127	11.5
2	NUNN, Jayden	18-18	549:23	30.5	66-135	.489	28-64	.438	41-60	.683	5	43	48	2.7	47	2	27	23	6	20	201	11.2
21	MISSI, Yves	18-18	450:51	25.0	76-128	.594	0-0	.000	48-71	.676	41	49	90	5.0	47	0	10	19	21	8	200	11.1
15	OJIANWUNA, Josh	18-0	274:26	15.2	36-52	.692	0-1	.000	16-24	.667	25	29	54	3.0	37	0	5	19	1	8	88	4.9
20	SACKS, Austin	2-0	00:50	0.4	1-1	1.000	1-1	1.000	0-0	.000	0	0	0	0.0	0	0	0	0	0	0	3	1.5
33	LOHNER, Caleb	18-0	92:05	5.1	6-14	.429	0-4	.000	6-7	.857	6	13	19	1.1	15	0	2	7	1	3	18	1.0
1	LITTLE, Miro	18-0	107:53	6.0	4-17	.235	1-9	.111	3-5	.600	4	19	23	1.3	15	0	8	5	0	4	12	0.7
23	TCHAMWA TCHATCHOUA, Jonathan	9-0	21:49	2.4	0-4	.000	0-2	.000	0-0	.000	1	3	4	0.4	4	0	1	3	0	0	0	0.0
Tea	im										34	23	57					13				
Tot	al	18	3750		458-996	.460	140-388	.361	313-424	.738	192	417	609	33.8	301	5	244	212	41	117	1369	76.1
QΟ	ponents	18	3750		475-1011	.470	134-383	.350	233-323	.721	156	383	539	29.9	339	12	255	201	58	123	1317	73.2

# Team Statistics

	BAYLOR	OPP
Scoring	1369	1317
Points per game	76.1	73.2
Scoring margin	+2.9	-
Field goals-att	458-996	475-1011
Field goal pct	.460	.470
3 point fg-att	140-388	134-383
3-point FG pct	.361	.350
3-pt FG made per game	7.8	7.4
Free throws-att	313-424	233-323
Free throw pct	.738	.721
F-Throws made per game	17.4	12.9
Rebounds	609	539
Rebounds per game	33.8	29.9
Rebounding margin	+3.9	-
Assists	244	255
Assists per game	13.6	14.2
Turnovers	212	201
Turnovers per game	11.8	11.2
Turnover margin	-0.6	-
Assist/turnover ratio	1.2	1.3
Steals	117	123
Steals per game	6.5	6.8
Blocks	41	58
Blocks per game	2.3	3.2
Winning streak	0	-
Home win streak	2	-
Attendance	67500	104492
Home games-Avg/Game	9-7500	9-11610
Neutral site-Avg/Game	-	0-0

# **Team Results**

Date	Opponent		Score	Att.
01/06/2024	at Oklahoma St.	Wot	75-70	6513
01/09/2024	BYU	w	81-72	7500
01/13/2024	Cincinnati	w	62-59	7500
01/16/2024	at Kansas St.	Lot	64-68	10055
01/20/2024	at Texas	L	73-75	11163
01/27/2024	TCU	Lot3	102-105	7500
01/31/2024	at UCF	w	77-69	8683
02/03/2024	Iowa St.	w	70-68	7500
02/06/2024	Texas Tech	w	79-73	7500
02/10/2024	at Kansas	L	61-64	16300
02/13/2024	Oklahoma	w	79-62	7500
02/17/2024	at West Virginia	w	94-81	12558
02/20/2024	at BYU	L	71-78	17978
02/24/2024	Houston	Lot	76-82	7500
02/26/2024	at TCU	w	62-54	6810
03/02/2024	Kansas	w	82-74	7500
03/04/2024	Texas	w	93-85	7500
03/09/2024	at Texas Tech	L	68-78	14432

# 2023-24 BAYLOR GAME-BY-GAME STATISTICS



# 2023-24 Baylor Men's Basketball Team Game-by-Game All games

Page 1/1 **as of Mar 10, 2024** 

				Total		3-Pointe	ers	Free thr	ows		Reb	ounds								
Opponent	Date	Score		FG-FGA	PCT	3FG-3FGA	PCT	FT-FTA	PCT	OFF	DEF	TOT	AVG	PF	Α	то	BLK	STL	PTS	AVG
vs Auburn	11/07/2023	88-82	W	26-60	.433	9-19	.474	27-34	.794	14	24	38	38.0	22	10	15	4	10	88	88.0
John Brown	11/09/2023	96-70	W	41-73	.562	5-23	.217	9-16	.563	21	22	43	40.5	8	20	13	6	18	96	92.0
Gardner-Webb	11/12/2023	77-62	W	26-58	.448	0-9	.000	25-32	.781	15	32	47	42.7	16	7	14	7	6	77	87.0
Kansas City	11/14/2023	99-61	W	31-54	.574	13-23	.565	24-31	.774	14	23	37	41.3	15	17	13	4	3	99	90.0
vs Oregon St.	11/22/2023	88-72	W	33-63	.524	7-18	.389	15-25	.600	10	24	34	39.8	20	20	7	3	9	88	89.6
vs Florida	11/24/2023	95-91	W	30-58	.517	14-25	.560	21-25	.840	11	22	33	38.7	21	20	14	4	6	95	90.5
Nicholls	11/28/2023	108-70	W	38-67	.567	14-23	.609	18-23	.783	14	32	46	39.7	11	25	9	3	5	108	93.0
Northwestern St.	12/02/2023	91-40	W	32-60	.533	10-28	.357	17-26	.654	14	37	51	41.1	13	14	9	9	4	91	92.8
Seton Hall	12/05/2023	78-60	W	28-55	.509	10-22	.455	12-15	.800	11	20	31	40.0	13	17	12	6	5	78	91.1
vs Michigan St.	12/16/2023	64-88	L	23-48	.479	6-19	.316	12-19	.632	6	14	20	38.0	24	13	21	0	8	64	88.4
vs Duke	12/20/2023	70-78	L	25-58	.431	8-18	.444	12-16	.750	11	19	30	37.3	20	10	13	7	3	70	86.7
Mississippi Val.	12/22/2023	107-48	W	41-61	.672	19-30	.633	6-8	.750	6	22	28	36.5	12	27	9	3	12	107	88.4
Cornell	01/02/2024	98-79	W	36-65	.554	14-31	.452	12-18	.667	10	25	35	36.4	21	21	10	2	4	98	89.2
at Oklahoma St.	01/06/2024	75-70	Wot	31-73	.425	2-15	.133	11-14	.786	16	24	40	36.6	20	8	7	1	9	75	88.1
BYU	01/09/2024	81-72	W	25-58	.431	10-23	.435	21-28	.750	8	20	28	36.1	15	10	5	1	7	81	87.7
Cincinnati	01/13/2024	62-59	W	22-48	.458	5-20	.250	13-18	.722	7	25	32	35.8	14	13	12	2	4	62	86.1
at Kansas St.	01/16/2024	64-68	Lot	25-76	.329	5-28	.179	9-19	.474	23	24	47	36.5	19	14	11	3	4	64	84.8
at Texas	01/20/2024	73-75	L	23-48	.479	11-22	.500	16-20	.800	8	18	26	35.9	15	13	10	2	3	73	84.1
TCU	01/27/2024	102-105	Lot3	35-73	.479	5-22	.227	27-38	.711	17	27	44	36.3	18	21	17	2	5	102	85.1
at UCF	01/31/2024	77-69	W	24-51	.471	9-20	.450	20-25	.800	8	18	26	35.8	12	19	9	3	8	77	84.7
Iowa St.	02/03/2024	70-68	W	21-46	.457	12-23	.522	16-23	.696	13	23	36	35.8	23	14	20	4	8	70	84.0
Texas Tech	02/06/2024	79-73	W	25-51	.490	5-18	.278	24-32	.750	11	22	33	35.7	15	13	11	2	9	79	83.7
at Kansas	02/10/2024	61-64	L	19-46	.413	8-26	.308	15-21	.714	10	32	42	36.0	15	12	21	2	5	61	82.7
Oklahoma	02/13/2024	79-62	W	28-51	.549	11-21	.524	12-16	.750	5	19	24	35.5	14	16	5	1	9	79	82.6
at West Virginia	02/17/2024	94-81	W	30-56	.536	12-32	.375	22-30	.733	9	18	27	35.1	23	19	8	4	11	94	83.0
at BYU	02/20/2024	71-78	L	25-51	.490	5-20	.250	16-21	.762	7	23	30	34.9	17	8	9	2	5	71	82.6
Houston	02/24/2024	76-82	Lot	24-55	.436	10-25	.400	18-22	.818	11	26	37	35.0	17	13	19	4	4	76	82.3
at TCU	02/26/2024	62-54	W	20-53	.377	9-22	.409	13-17	.765	13	28	41	35.2	17	15	15	2	9	62	81.6
Kansas	03/02/2024	82-74	W	30-54	.556	7-17	.412	15-20	.750	10	21	31	35.1	7	14	11	1	7	82	81.6
Texas	03/04/2024	93-85	W	25-47	.532	9-13	.692	34-42	.810	9	27	36	35.1	17	14	13	2	4	93	82.0
at Texas Tech	03/09/2024	68-78	L	26-59	.441	5-21	.238	11-18	.611	7	22	29	34.9	23	8	9	3	6	68	81.5
Total		2528		868-1776	.489	269-676	.398	523-712	.735	349	733	1082	34.9	517	465	371	99	210	2528	81.5
Opponents		2218		806-1769	.456	212-631	.336	394-543	.726	285	627	912	29.4	599	421	375	105	211	2218	71.5

# **Baylor Averages**

Games Played	Points/ game	FG Pct	3FG Pct	FT Pct	Rebounds/ game	Assists/ game	Turnovers/ game	Assist/Turnover ratio	Steals/ game	Blocks/ game
31	81.5	48.9	39.8	73.5	34.9	15.0	12.0	1.3	6.8	3.2

# 2023-24 CATEGORY LEADERS



# 2023-24 Baylor Men's Basketball Category Leaders All games

Page 1/2 as of Mar 10, 2024

Daint	-

##	Player	G	Pts	Pts/0
4	Walter, Ja'Kobe	31	455	14.7
10	Dennis, RayJ	31	418	13.5
11	Bridges, Jalen	31	361	11.6
2	Nunn, Jayden	31	336	10.8
21	Missi, Yves	30	328	10.9
13	Love, Langston	24	264	11.0
15	Ojianwuna, Josh	31	155	5.0
33	Lohner, Caleb	31	65	2.1
1	Little, Miro	30	58	1.9
12	Grimes, Dantwan	12	56	4.7
23	Tchamwa Tchatchoua, Jonathan	18	23	1.3
20	Sacks, Austin	9	9	1.0

Field Goal Percentage

riei	ield doar Fercentage				
##	Player	FG	Att	Pct	
15	Ojianwuna, Josh	64	87	.736	
21	Missi, Yves	126	202	.624	
12	Grimes, Dantwan	18	30	.600	
33	Lohner, Caleb	25	46	.543	
10	Dennis, RayJ	159	322	.494	
2	Nunn, Jayden	107	227	.471	
13	Love, Langston	87	187	.465	
11	Bridges, Jalen	121	264	.458	
1	Little, Miro	18	41	.439	
23	Tchamwa Tchatchoua, Jonathan	10	23	.435	
20	Sacks, Austin	3	7	.429	
4	Walter, Ja'Kobe	130	340	.382	

3-Point FG Percentage

##	Player	3FG	Att	Pct
12	Grimes, Dantwan	8	12	.667
13	Love, Langston	36	75	.480
2	Nunn, Jayden	45	100	.450
20	Sacks, Austin	3	7	.429
11	Bridges, Jalen	64	153	.418
1	Little, Miro	9	24	.375
10	Dennis, RayJ	34	94	.362
4	Walter, Ja'Kobe	65	192	.339
23	Tchamwa Tchatchoua, Jonathan	3	9	.333
33	Lohner, Caleb	2	9	.222

Free Throw Percentage

##	Player	Made	Att	Pct
11	Bridges, Jalen	55	66	.833
4	Walter, Ja'Kobe	130	158	.823
33	Lohner, Caleb	13	16	.813
12	Grimes, Dantwan	12	15	.800
13	Love, Langston	54	69	.783
1	Little, Miro	13	18	.722
10	Dennis, RayJ	66	92	.717
2	Nunn, Jayden	77	109	.706
15	Ojianwuna, Josh	27	44	.614
21	Missi, Yves	76	125	.608

# **Scoring Average**

##	Player	G	Pts	Pts/G
4	Walter, Ja'Kobe	31	455	14.7
10	Dennis, RayJ	31	418	13.5
11	Bridges, Jalen	31	361	11.6
13	Love, Langston	24	264	11.0
21	Missi, Yves	30	328	10.9
2	Nunn, Jayden	31	336	10.8
15	Ojianwuna, Josh	31	155	5.0
12	Grimes, Dantwan	12	56	4.7
33	Lohner, Caleb	31	65	2.1
1	Little, Miro	30	58	1.9
23	Tchamwa Tchatchoua, Jonathan	18	23	1.3
20	Sacks, Austin	9	9	1.0

**Field Goal Attempts** 

i ici	a doar Attempts			
##	Player	G	Att	Att/G
4	Walter, Ja'Kobe	31	340	11.0
10	Dennis, RayJ	31	322	10.4
11	Bridges, Jalen	31	264	8.5
2	Nunn, Jayden	31	227	7.3
21	Missi, Yves	30	202	6.7

# **Field Goals Made**

##	Player	G	Made	Made/G
10	Dennis, RayJ	31	159	5.1
4	Walter, Ja'Kobe	31	130	4.2
21	Missi, Yves	30	126	4.2
11	Bridges, Jalen	31	121	3.9
2	Nunn, Jayden	31	107	3.5

3-Point FG Attempts

<i>-</i>	onit i o Attempts			
##	Player	G	Att	Att/G
4	Walter, Ja'Kobe	31	192	6.2
11	Bridges, Jalen	31	153	4.9
2	Nunn, Jayden	31	100	3.2
10	Dennis, RayJ	31	94	3.0
13	Love, Langston	24	75	3.1

# 3-Point FG Made

##	Player	G	Made	Made/G
4	Walter, Ja'Kobe	31	65	2.1
11	Bridges, Jalen	31	64	2.1
2	Nunn, Jayden	31	45	1.5
13	Love, Langston	24	36	1.5
10	Dennis, RayJ	31	34	1.1

Free Throw Attempts

##	Player	G	Att	Att/G
4	Walter, Ja'Kobe	31	158	5.1
21	Missi, Yves	30	125	4.2
2	Nunn, Jayden	31	109	3.5
10	Dennis, RayJ	31	92	3.0
13	Love, Langston	24	69	2.9

# Free Throws Made

116	t IIIIOWS Mauc			
##	Player	G	Made	Made/G
4	Walter, Ja'Kobe	31	130	4.2
2	Nunn, Jayden	31	77	2.5
21	Missi, Yves	30	76	2.5
10	Dennis, RayJ	31	66	2.1
11	Bridges, Jalen	31	55	1.8

# THE LAST TIME ...

THE LACT TIME A DAVIOR TO	M	_
THE LAST TIME A BAYLOR TEA	NV	T
		Re Re
		Re
		Sc
		So
Shot less than 15 pct from 3FG		Sc
Shot less than 10 pct from 3FG		So
		So
		So
		So So
•		M
•	37.5 (6-16) at Kansas (2/27/21) 60 vs. Huston-Tillotson (1/21/15)	M
		M
		M
		Ha
	23 at Kansas State (1/16/24)	На
Had 40 Defensive Rebounds	43 vs. Savannah State (12/17/17)	Ha
		Ha
		Ha Ha
		На
		На
		Ha
	5 vs. BYU (1/9/24), vs. Oklahoma (2/13/24) 	Ha
	vs. Wisconsin (3/21/21)	На
		На
		На
		Ha
Had 10 Blocked Shots	10 vs. TCU (2/2/19)	Pla
Had no Blocked Shots	vs. Mich. State (12/16/23)	PI
•	Ja'Kobe Walter (23), RayJ Dennis (21) vs. Houston (2/24/24)	M: M:
	I-Acuil Jr. (31), Manu Lecomte (25) vs. Savannah State (12/17/17)	M
_	vs. Long Beach State (3/20/13)	M
•	res	T
	esvs. Gential Alkansas (11/16/17/	So
	vs. Texas A&M (3/5/08)	So
	at Kansas State (3/3/18)	So So
	vs. Louisiana-Lafayette (11/28/20)	So
Had five players score 15+ points	vs. Central Arkansas (11/10/17)	Si
	vs. Savannah State (12/17/17)	SI
	vs. Savannah State (12/17/17)	SI
	RayJ Dennis (24p/10a), Langston Love (11p/10r) vs. TCU (1/27/24)	SI
	. Jeremy Sochan (12), J. Tchamwa Tchatchoua (10) vs. UCA (11/17/21)	SI
		M
		SI
	vs. MVSU (12/22/23)	SI
		Ha Ha
		Ha
Scored fewer than 20 points in 1st half		Ha
Scored fewer than 20 points in 2nd half.	19 vs. Butler (12/20/19)	На
	vs. MVSU (12/22/23)	Ha
	vs. North Carolina, trailed 67-42, forced OT at 80-80 (3/19/22)	Ha
	vs. Louisville, trailed 32-10, won 66-63 (11/25/16) min left to winvs. Texas, trailed 55-36, won 84-83 (2/27/19)	Ha
•	vs. Texas, trailed 32-15, won 77-72 (2/23/21)	Ha
-	winvs. Louisville, trailed 39-24, won 66-63 (11/25/16)	Ha Ha
	winvs. Texas, trailed 40-29, won 84-83 (2/27/19)	На
	win at home vs. Texas, trailed 55-42, won 93-85 (3/4/24)	Ha
	win on the roadat TCU, trailed 56-46, won 72-68 (2/11/23)	На
Won an OT game	75-70 at Oklahoma State (1/6/24)	Ha
Lost an OT game		На
		Ha
-	84-91 to Colorado (3/13/08)	So
	Never	So
-		So
		So
•	116-110 at Texas A&M (1/23/08)	So Fa
THE LAST TIME AN OPPOSING		
	Brandon Clarke (36) vs. Gonzaga (3/23/19)	
acured au Points		
	Jamani wosiey (ZU) vs. Guiuraud [Nalisas Gity] (3/8/UT)	
Had 20 Rebounds	Armando Bacott (16) vs. Morth Carolina (3/10/22)	
Had 20 ReboundsHad 15 Rebounds		
Had 20 ReboundsHad 15 ReboundsHad 10 Assists		
Had 20 Rebounds	Darius Johnson (10) at UCF (1/31/24)	
Had 20 Rebounds Had 15 Rebounds Had 10 Assists Had 8 Turnovers Had 7 Turnovers	Darius Johnson (10) at UCF (1/31/24) Trae Young (8) vs. Oklahoma (2/27/18)	
Had 20 Rebounds Had 15 Rebounds Had 10 Assists Had 8 Turnovers Had 7 Turnovers Had 8 Blocked Shots Had 7 Blocked Shots		

THE LACT TIME A DAVI OF BLAVED	
THE LAST TIME A BAYLOR PLAYER	V (0.140140) V (0.145144)
	Kenny Chery (20/10/12) vs. Kansas State (2/15/14)
	Ekpe Udoh (18/17/10) vs. Morgan State (1/6/10) King McClure (12p/10r) vs. George Mason (11/24/18)
	Jalen Bridges (32) vs. Texas (3/4/24)
	King McClure (20) at Oklahoma State (1/14/19)
	RayJ Dennis (22) vs. Florida (11/24/23) Nuni Omot (30) at Kansas State (3/3/18)
	Lerry Mastori (20) vs. Mississippi State (3/10/10)Langston Love (24) at UCF (1/31/24)
	King McClure (6-7) 1st half at Oklahoma State (1/14/19)
	Langston Love (5-6) vs. Nicholls (11/28/23) MaCio Teague (7-8) vs. Texas Tech (3/7/21)
•	• • • • • • • • • • • • • • • • • • • •
	Jo Lual-Acuil Jr. (20) vs. Savannah State (12/17/17)
	Mark Vital (15) vs. Oklahoma State (3/12/21) Mark Vital (8) vs. Gonzaga (4/5/21)
	Johnathan Motley (14 in 2nd half) vs. Texas (1/17/17)
	Freddie Gillespie (6) vs. TCU (2/1/20)
	: (43), Jalen Bridges (43), Jayden Nunn (43) vs. Houston (2/24/24)
	: (43), Jaien Bruges (43), Jayden Nurin (43) vs. Houston (2/24/24) 
	ames Akinjo (2FG) at Oklahoma State, 66-64 <i>OT</i> (2/21/22)
	s
	Lester Medford (3FG) at Texas Tech, 63-60 (1/16/16)
	Lester Medicia (3rd) at Texas Tech, 63-60 (1/16/16)
•	
THE LAST TIME A BAYLOR OPPONE	NT
Scored 100 Points	105 vs. TCU (1/27/24)
Scored 90 Points	94 at WVU (2/17/24)
	49 at TCU (1/9/21)
•	
	63.3 (31-49) vs. Mich. State (12/16/23)
	22.2 (12-52) vs. Villanova (12/12/21)
Shot 55 pct from 3FG	66.7 (8-12) vs. Mich. State (12/16/23)

THE LAST TIME A BAYLUR UPPUNENT	
Scored 100 Points	
Scored 90 Points	
Scored Fewer than 50 Points at Home	49 at TCU (1/9/21)
Scored Fewer than 50 Points on the Road	48 vs. MVSU (12/22/23)
Scored Fewer than 40 Points	
Shot 65 pct from floor	
Shot 60 pct from floor	63.3 (31-49) vs. Mich. State (12/16/23)
Shot less than 25 pct from floor	22.2 (12-52) vs. Villanova (12/12/21)
Shot 55 pct from 3FG	
Shot less than 15 pct from 3FG	11.1 (2-18) vs. Nicholls (12/28/22)
Made 15 3-point field goals	
Shot 95 pct from FT line (min. 10 FTs)	
Shot less than 40 pct from FT line	
Had 50 Rebounds	62 vs. Wake Forest [Anaheim] (11/30/08)
Had fewer than 20 Rebounds	
Had 20 Offensive Rebounds	
Had 25 Assists	29 vs. Oklahoma (1/23/16)
Had 25 Turnovers	
Had fewer than 5 Turnovers	4 at Kansas (2/18/23)
Had 13 Steals	14 vs. Houston (2/24/24)
Had O Steals	vs. Wisconsin (3/21/21)
Had 12+ Blocked Shots	
Had 10+ Blocked Shots	10 at Kansas (1/11/20)
Had no Blocked Shots	
Had two 20-point scorersHunter Dickinson (2)	0), Kevin McCullar Jr. (20) vs. Kansas (3/2/24)
Had three 20-point scorers Abdel Nader (26), Georges Niang	
Had five double-figure scorers	vs. TCU (1/27/24)
Had four 15+ point scorers	
Had no double-figure scorers	
Had two double-figure rebounders David McCormack (	
Scored 50-plus points in 1st half	
Scored 50-plus points in 2nd half	
Scored 20 points or fewer in 1st half at home	
Scored 20 points or fewer in 1st half on road	
Scored 20 points or fewer in 2nd half	
Failed to make a 3FG	vs. Oklahoma, 0-12 (2/25/12)

 Had 5 Steals
 J'Wan Roberts (6) vs. Houston (2)24/24)

 Had 6 Steals
 J'Wan Roberts (6) vs. Houston (2/24/24)

 28
 BAYLORBEARS.COM

# 2023-24 TEAM SUPERLATIVES



# 2023-24 Baylor Men's Basketball Team High/Low Analysis All games

Page 1/4 as of Mar 10, 2024

Baylor - Ga	me Highs
-------------	----------

Baylor - Game nighs			
POINTS	108		Nicholls (11/28/2023)
	107		Mississippi Val. (12/22/2023)
	102		TCU (01/27/2024)
	99		Kansas City (11/14/2023)
	98		Cornell (01/02/2024)
FIELD GOALS MADE	41		Mississippi Val. (12/22/2023)
	41		John Brown (11/09/2023)
FIELD GOAL ATTEMPTS	76		at Kansas St. (01/16/2024)
	73		TCU (01/27/2024)
	73		at Oklahoma St. (01/06/2024)
	73		John Brown (11/09/2023)
FIELD GOAL PERCENTAGE	.672	(41-61)	Mississippi Val. (12/22/2023)
	.574	(31-54)	2 1 1 1 1
3 PT FG MADE	19		Mississippi Val. (12/22/2023)
	14		Cornell (01/02/2024)
	14		Nicholls (11/28/2023)
	14		vs Florida (N) (11/24/2023)
3 PT FG ATTEMPTS	32		at West Virginia (02/17/2024)
	31		Cornell (01/02/2024)
3 PT FG PERCENTAGE	.692	(9-13)	Texas (03/04/2024)
	.633	(19-30)	Mississippi Val. (12/22/2023)
FREE THROWS MADE	34		Texas (03/04/2024)
	27		TCU (01/27/2024)
	27		vs Auburn (N) (11/07/2023)
FREE THROW ATTEMPTS	42		Texas (03/04/2024)
	38		TCU (01/27/2024)
FREE THROW PERCENTAGE	.840	(21-25)	vs Florida (N) (11/24/2023)
	.818	(18-22)	Houston (02/24/2024)
REBOUNDS	51		Northwestern St. (12/02/2023)
	47		at Kansas St. (01/16/2024)
	47		Gardner-Webb (11/12/2023)
ASSISTS	27		Mississippi Val. (12/22/2023)
	25		Nicholls (11/28/2023)
STEALS	18		John Brown (11/09/2023)
	12		Mississippi Val. (12/22/2023)
BLOCKED SHOTS	9		Northwestern St. (12/02/2023)
	7		vs Duke (N) (12/20/2023)
	7		Gardner-Webb (11/12/2023)
TURNOVERS	21		at Kansas (02/10/2024)
	21		vs Michigan St. (N) (12/16/2023)
FOULS	26		lowa St. (02/03/2024)
	24		vs Michigan St. (N) (12/16/2023)



# 2023-24 TEAM SUPERLATIVES



# 2023-24 Baylor Men's Basketball Team High/Low Analysis All games

Page 3/4 as of Mar 10, 2024

**Baylor - Game Lows** 

Baylor - Game Lows			
POINTS	61		at Kansas (02/10/2024)
	62		at TCU (02/26/2024)
	62		Cincinnati (01/13/2024)
	64		at Kansas St. (01/16/2024)
	64		vs Michigan St. (N) (12/16/2023)
FIELD GOALS MADE	19		at Kansas (02/10/2024)
	20		at TCU (02/26/2024)
FIELD GOAL ATTEMPTS	46		at Kansas (02/10/2024)
	46		lowa St. (02/03/2024)
FIELD GOAL PERCENTAGE	.329	(25-76)	at Kansas St. (01/16/2024)
	.377	(20-53)	at TCU (02/26/2024)
3 PT FG MADE	0		Gardner-Webb (11/12/2023)
	2		at Oklahoma St. (01/06/2024)
3 PT FG ATTEMPTS	9		Gardner-Webb (11/12/2023)
	13		Texas (03/04/2024)
3 PT FG PERCENTAGE	.000	(0-9)	Gardner-Webb (11/12/2023)
	.133	(2-15)	at Oklahoma St. (01/06/2024)
FREE THROWS MADE	6		Mississippi Val. (12/22/2023)
	9		at Kansas St. (01/16/2024)
	9		John Brown (11/09/2023)
FREE THROW ATTEMPTS	8		Mississippi Val. (12/22/2023)
	14		at Oklahoma St. (01/06/2024)
FREE THROW PERCENTAGE	.474	(9-19)	at Kansas St. (01/16/2024)
	.563	(9-16)	John Brown (11/09/2023)
REBOUNDS	20		vs Michigan St. (N) (12/16/2023)
	24		Oklahoma (02/13/2024)
ASSISTS	7		Gardner-Webb (11/12/2023)
	8		at Texas Tech (03/09/2024)
	8		at BYU (02/20/2024)
	8		at Oklahoma St. (01/06/2024)
STEALS	3		at Texas (01/20/2024)
	3		vs Duke (N) (12/20/2023)
	3		Kansas City (11/14/2023)
BLOCKED SHOTS	0		vs Michigan St. (N) (12/16/2023)
	1		Kansas (03/02/2024)
	1		Oklahoma (02/13/2024)
	1		BYU (01/09/2024)
	1		at Oklahoma St. (01/06/2024)
TURNOVERS	5		Oklahoma (02/13/2024)
	5		BYU (01/09/2024)
FOULS	7		Kansas (03/02/2024)
	8		John Brown (11/09/2023)



# **2023-24 OPPONENT SUPERLATIVES**



# 2023-24 Baylor Men's Basketball Team High/Low Analysis All games

Page 2/4 as of Mar 10, 2024

**Opponent - Game Highs** 

Opponent - Game Highs			
POINTS	105		TCU (01/27/2024)
	91		vs Florida (N) (11/24/2023)
	88		vs Michigan St. (N) (12/16/2023)
	85		Texas (03/04/2024)
	82		Houston (02/24/2024)
	82		vs Auburn (N) (11/07/2023)
FIELD GOALS MADE	40		TCU (01/27/2024)
	32		Kansas (03/02/2024)
FIELD GOAL ATTEMPTS	76		TCU (01/27/2024)
	69		vs Florida (N) (11/24/2023)
FIELD GOAL PERCENTAGE	.633	(31-49)	vs Michigan St. (N) (12/16/2023)
	.552	(32-58)	Kansas (03/02/2024)
3 PT FG MADE	14		at BYU (02/20/2024)
	14		at UCF (01/31/2024)
3 PT FG ATTEMPTS	36		at BYU (02/20/2024)
	27		at UCF (01/31/2024)
3 PT FG PERCENTAGE	.667	(8-12)	vs Michigan St. (N) (12/16/2023)
	.519	(14-27)	at UCF (01/31/2024)
FREE THROWS MADE	24		vs Duke (N) (12/20/2023)
	21		vs Florida (N) (11/24/2023)
FREE THROW ATTEMPTS	32		lowa St. (02/03/2024)
	29		vs Duke (N) (12/20/2023)
FREE THROW PERCENTAGE	1.000	(2-2)	John Brown (11/09/2023)
	.933	(14-15)	Nicholls (11/28/2023)
REBOUNDS	40		at Texas Tech (03/09/2024)
	40		at Kansas St. (01/16/2024)
ASSISTS	20		at BYU (02/20/2024)
	18		Kansas (03/02/2024)
	18		vs Michigan St. (N) (12/16/2023)
	18		vs Auburn (N) (11/07/2023)
STEALS	17		at Kansas (02/10/2024)
	15		vs Michigan St. (N) (12/16/2023)
BLOCKED SHOTS	10		vs Auburn (N) (11/07/2023)
	6		at TCU (02/26/2024)
	6		at Oklahoma St. (01/06/2024)
	6		vs Michigan St. (N) (12/16/2023)
	6		vs Florida (N) (11/24/2023)
TURNOVERS	20		Mississippi Val. (12/22/2023)
	20		John Brown (11/09/2023)
FOULS	32		vs Auburn (N) (11/07/2023)
	27		Texas (03/04/2024)

# **2023-24 OPPONENT SUPERLATIVES**



# 2023-24 Baylor Men's Basketball Team High/Low Analysis All games

Page 4/4 **as of Mar 10, 2024** 

**Opponent - Game Lows** 

Opponent - Game Lows			
POINTS	40		Northwestern St. (12/02/2023)
	48		Mississippi Val. (12/22/2023)
	54		at TCU (02/26/2024)
	59		Cincinnati (01/13/2024)
	60		Seton Hall (12/05/2023)
FIELD GOALS MADE	14		Northwestern St. (12/02/2023)
	17		at TCU (02/26/2024)
FIELD GOAL ATTEMPTS	45		Oklahoma (02/13/2024)
	48		Mississippi Val. (12/22/2023)
FIELD GOAL PERCENTAGE	.250	(14-56)	Northwestern St. (12/02/2023)
	.333	(17-51)	at TCU (02/26/2024)
3 PT FG MADE	2		Gardner-Webb (11/12/2023)
	4		Kansas (03/02/2024)
	4		Cincinnati (01/13/2024)
	4		at Oklahoma St. (01/06/2024)
	4		Mississippi Val. (12/22/2023)
	4		vs Duke (N) (12/20/2023)
	4		Seton Hall (12/05/2023)
	4		vs Oregon St. (N) (11/22/2023)
	4		Kansas City (11/14/2023)
3 PT FG ATTEMPTS	12		Mississippi Val. (12/22/2023)
	12		vs Duke (N) (12/20/2023)
	12		vs Michigan St. (N) (12/16/2023)
3 PT FG PERCENTAGE	.118	(2-17)	Gardner-Webb (11/12/2023)
	.174	(4-23)	Kansas City (11/14/2023)
FREE THROWS MADE	1		at UCF (01/31/2024)
	2		John Brown (11/09/2023)
FREE THROW ATTEMPTS	2		John Brown (11/09/2023)
	7		at UCF (01/31/2024)
FREE THROW PERCENTAGE	.143	(1-7)	at UCF (01/31/2024)
	.500	(4-8)	Mississippi Val. (12/22/2023)
REBOUNDS	20		Mississippi Val. (12/22/2023)
	21		Texas (03/04/2024)
ASSISTS	7		Mississippi Val. (12/22/2023)
	7		Nicholls (11/28/2023)
STEALS	2		at Oklahoma St. (01/06/2024)
	2		vs Oregon St. (N) (11/22/2023)
BLOCKED SHOTS	0		Cornell (01/02/2024)
	0		Mississippi Val. (12/22/2023)
	0		vs Duke (N) (12/20/2023)
TURNOVERS	5		Texas (03/04/2024)
	7		at BYU (02/20/2024)
	7		at Texas (01/20/2024)
FOULS	11		Mississippi Val. (12/22/2023)
	13		Oklahoma (02/13/2024)
	13		vs Duke (N) (12/20/2023)



# **2023-24 BAYLOR INDIVIDUAL SUPERLATIVES**



# 2023-24 Baylor Men's Basketball Player Highs Analysis All games

Page 1/4 as of Mar 10, 2024

**Baylor - Individual Game Highs** 

Baylor - Individual Game Highs			
POINTS	32		Jalen Bridges vs Texas (03/04/2024)
	28		Ja'Kobe Walter vs Auburn (N) (11/07/2023)
	27		Jayden Nunn vs Oklahoma (02/13/2024)
	26		Ja'Kobe Walter vs Mississippi Val. (12/22/2023)
	25		Yves Missi vs TCU (01/27/2024)
	25		Jalen Bridges vs BYU (01/09/2024)
	25		Jayden Nunn vs Kansas City (11/14/2023)
FIELD GOALS MADE	10		Yves Missi vs TCU (01/27/2024)
	10		RayJ Dennis vs Florida (N) (11/24/2023)
FIELD GOAL ATTEMPTS	20		Rayl Dennis at Oklahoma St. (01/06/2024)
	19		Ja'Kobe Walter vs Cornell (01/02/2024)
FIELD GOAL PERCENTAGE (min 5 made)	1.000	(8-8)	Yves Missi vs Cornell (01/02/2024)
· · ·	1.000	(5-5)	Josh Ojianwuna at West Virginia (02/17/2024)
	1.000	(5-5)	Yves Missi at West Virginia (02/17/2024)
3 PT FG MADE	6	` '	Jalen Bridges vs Texas (03/04/2024)
	6		Jayden Nunn vs Oklahoma (02/13/2024)
3 PT FG ATTEMPTS	14		Ja'Kobe Walter at West Virginia (02/17/2024)
	10		Ja'Kobe Walter vs Houston (02/24/2024)
3 PT FG PERCENTAGE (min 2 made)	1.000	(4-4)	Jayden Nunn vs Mississippi Val. (12/22/2023)
( <u></u>	1.000	(3-3)	Jayden Nunn vs Kansas (03/02/2024)
	1.000	(3-3)	Langston Love vs Mississippi Val. (12/22/2023)
	1.000	(3-3)	Dantwan Grimes vs Northwestern St. (12/02/2023)
	1.000	(2-2)	Dantwan Grimes vs Mississippi Val. (12/22/2023)
	1.000	(2-2)	Caleb Lohner vs Nicholls (11/28/2023)
FREE THROWS MADE	10	(= =/	Jalen Bridges vs Texas (03/04/2024)
	10		Ja'Kobe Walter vs Auburn (N) (11/07/2023)
FREE THROW ATTEMPTS	13		Jalen Bridges vs Texas (03/04/2024)
The state of the s	12		Ja'Kobe Walter vs Texas (03/04/2024)
	12		Yves Missi at Kansas (02/10/2024)
	12		RayJ Dennis vs Texas Tech (02/06/2024)
FREE THROW PERCENTAGE (min 3 made)	1.000	(10-10)	Ja'Kobe Walter vs Auburn (N) (11/07/2023)
,	1.000	(7-7)	Langston Love at UCF (01/31/2024)
	1.000	(7-7)	Ja'Kobe Walter vs Kansas City (11/14/2023)
	1.000	(6-6)	Jayden Nunn vs Texas (03/04/2024)
	1.000	(6-6)	Jalen Bridges vs Houston (02/24/2024)
	1.000	(6-6)	Jalen Bridges vs Florida (N) (11/24/2023)
	1.000	(6-6)	Ja'Kobe Walter vs Oregon St. (N) (11/22/2023)
	1.000	(5-5)	Ja'Kobe Walter at Kansas (02/10/2024)
	1.000	(5-5)	Jayden Nunn vs Kansas City (11/14/2023)
	1.000	(4-4)	Yves Missi at TCU (02/26/2024)
STEALS	6		RayJ Dennis vs John Brown (11/09/2023)
	4		Jalen Bridges at TCU (02/26/2024)
	4		RayJ Dennis vs Texas Tech (02/06/2024)
	4		Jayden Nunn vs Mississippi Val. (12/22/2023)
	4		Ja'Kobe Walter vs Northwestern St. (12/02/2023)
	4		Ja'Kobe Walter vs Oregon St. (N) (11/22/2023)
	4		Jayden Nunn vs John Brown (11/09/2023)
BLOCKED SHOTS	5		Yves Missi vs Duke (N) (12/20/2023)
DEOCKED SHOTS	1		Yves Missi vs Gardner-Webb (11/12/2023)
TURNOVERS	5		
TURNOVERS	8		RayJ Dennis vs Houston (02/24/2024)
	7		RayJ Dennis vs Auburn (N) (11/07/2023)
FOULS	5		RayJ Dennis vs Texas (03/04/2024)
	5		Jayden Nunn at TCU (02/26/2024)
	5		Ja'Kobe Walter vs Houston (02/24/2024)
	5		Jayden Nunn at BYU (02/20/2024)
	5		RayJ Dennis at Oklahoma St. (01/06/2024)

# 2023-24 BAYLOR OPPONENT INDIVIDUAL SUPERLATIVES



# 2023-24 Baylor Men's Basketball Player Highs Analysis All games

Page 3/4 as of Mar 10, 2024

Opponent - Individual Game Highs			
POINTS	33		Max Abmas vs Texas (03/04/2024)
	30		Jameer Nelson Jr. vs TCU (01/27/2024)
	25		RaeQuan Battle at West Virginia (02/17/2024)
	25		Tyson Walker vs Michigan St. (N) (12/16/2023)
	25		Riley Kugel vs Florida (N) (11/24/2023)
FIELD GOALS MADE	13		Max Abmas vs Texas (03/04/2024)
	11		Jameer Nelson Jr. vs TCU (01/27/2024)
FIELD GOAL ATTEMPTS	21		Max Abmas vs Texas (03/04/2024)
	20		Riley Kugel vs Florida (N) (11/24/2023)
FIELD GOAL PERCENTAGE (min 5 made)	1.000	(7-7)	Brandon Garrison at Oklahoma St. (01/06/2024)
	1.000	(7-7)	Malachi Reeves vs John Brown (11/09/2023)
3 PT FG MADE	5		Keshon Gilbert vs Iowa St. (02/03/2024)
	5		Darius Johnson at UCF (01/31/2024)
	5		Drew Miller vs John Brown (11/09/2023)
3 PT FG ATTEMPTS	10		Max Abmas vs Texas (03/04/2024)
	10		Drew Miller vs John Brown (11/09/2023)
3 PT FG PERCENTAGE (min 2 made)	1.000	(4-4)	Tyson Walker vs Michigan St. (N) (12/16/2023)
	1.000	(3-3)	Reginald Reynolds vs Mississippi Val. (12/22/2023)
	1.000	(2-2)	Elmarko Jackson vs Kansas (03/02/2024)
	1.000	(2-2)	DaJohn Craig vs Oregon St. (N) (11/22/2023)
	1.000	(2-2)	Malachi Reeves vs John Brown (11/09/2023)
FREE THROWS MADE	11		Tylor Perry at Kansas St. (01/16/2024)
	7		Johnny Furphy at Kansas (02/10/2024)
	7		Joe Toussaint vs Texas Tech (02/06/2024)
	7		Jameer Nelson Jr. vs TCU (01/27/2024)
	7		Jeremy Roach vs Duke (N) (12/20/2023)
	7		Zyon Pullin vs Florida (N) (11/24/2023)
	7		Julien Soumaoro vs Gardner-Webb (11/12/2023)
FREE THROW ATTEMPTS	12		Tylor Perry at Kansas St. (01/16/2024)
	11		Jesse Edwards at West Virginia (02/17/2024)
FREE THROW PERCENTAGE (min 3 made)	1.000	(7-7)	Johnny Furphy at Kansas (02/10/2024)
	1.000	(6-6)	LJ Cryer vs Houston (02/24/2024)
	1.000	(6-6)	Emanuel Sharp vs Houston (02/24/2024)
	1.000	(6-6)	Brandon Garrison at Oklahoma St. (01/06/2024)
	1.000	(5-5)	Quinn Slazinski at West Virginia (02/17/2024)
	1.000	(5-5)	Rivaldo Soares vs Oklahoma (02/13/2024)
	1.000	(5-5)	Bryce Thompson at Oklahoma St. (01/06/2024)
	1.000	(4-4)	Chance McMillian at Texas Tech (03/09/2024)
	1.000	(4-4)	Jameer Nelson Jr. at TCU (02/26/2024)
	1.000	(4-4)	Jaxson Robinson at BYU (02/20/2024)
	1.000	(4-4)	Pat Suemnick at West Virginia (02/17/2024)
	1.000	(4-4)	Kadin Shedrick at Texas (01/20/2024)
	1.000	(4-4)	Jared McCain vs Duke (N) (12/20/2023)
	1.000	(4-4)	Caleb Foster vs Duke (N) (12/20/2023)
	1.000	(4-4)	Rob Brown III vs Nicholls (11/28/2023)
	1.000	(3-3)	Max Abmas vs Texas (03/04/2024)
	1.000	(3-3)	Day Day Thomas vs Cincinnati (01/13/2024)
	1.000	(3-3)	Jaxson Robinson vs BYU (01/09/2024)
	1.000	(3-3)	Cooper Noard vs Cornell (01/02/2024)
	1.000	(3-3)	Byron Ireland vs Nicholls (11/28/2023)
REBOUNDS	11		Darrion Williams at Texas Tech (03/09/2024)
	11		Johni Broome vs Auburn (N) (11/07/2023)
ASSISTS	10		Jamal Shead vs Houston (02/24/2024)
	10		Darius Johnson at UCF (01/31/2024)





2023-24 22-9 **BIG 12** 

11-7 AP 14th

COACHES 13th NET 14th

> March 14, 2024 (Kansas City, Mo. / T-Mobile Center GAME 32 Cincinnati vs. 14/13 BAYLOR



# Miro Little (MEER-ohh)

AST FG% 3FG% FT% MIN .439 .375 .722 7.5 1.9 1.3 B12 0.7 1.3 .235 .111 .600 6.2 0.4 .722 CAR 7.5 1.9 1.3 0.7 439 .375

> **LAST GAME at TEXAS TECH** REB AST STL BLK MIN 0 0

# G • 6-4 • 185 • Fr. • Tampere, Finland

- Played five games with the Finnish National team at the 2023 FIBA World Cup
- The youngest player to ever compete for the Finnish National Team
- Participated in the 2022 FIBA U18 European Championships, averaging 15.6 points, 4 N assists and 9.4 rehounds
- Played with the senior team in the 2022 FIBA EuroBasket Championships, helping Played with the sollie. 321
  them to a quarterfinal berth against Spain
   CAREER HIGHS

**PTS REB AST** STL **BLK** 9 6



# Javden Nunn (JAY-den)

10.8 2.5 2.0 .471 .450 .706 28.4 2.7 **B12** 11.2 1.5 .489 .438 30.5 **BUCAR** 10.8 2.5 2.0 471 .450 706 28.4 28.6 CAR\* 9.6 2.5 1.8 .436 .406 .718 Includes VCU (2021-22, 2022-23)

LAST GAME at TEXAS TECH PTS REB AST BLK MIN 14 N 0 0 30:37 G • 6-4 • 190 • Jr. • Flint, Michigan

- Junior transfer guard from VCU
- Averaging 13.8 points in the last 10 games of the regular season
- The first player in program history to sweep Big 12 Player and Newcomer of the Week
- in the same week, after averaging 23.5 points on .652% shooting vs. OU & @ WVU (2/19)
- Played 66 games and 64 starts over the last two seasons for the Rams

CAREER HIGHS (\*-at VCU)

**PTS REB AST** STL 31\* 8\* 5 4 3\*



Ja'Kobe Walter (JUH-Coby)						Big	
J	<u> 1 IV U</u>	ING	vv a	ILLI	(JUH-	Coby) <sup>-</sup>	Third T
	PTS	REB	AST	FG%	3FG%	FT%	MIN
SEA	14.7	4.5	1.5	.382	.339	.823	31.9
D12	120	47	1 5	225	201	onn	247

13.8 .335 .291 .800 CAR 14.7 4.5 1.5 .382 .339 .823 31.9

> LAST GAME at TEXAS TECH **PTS** AST MIN

Big 12 Freshman of The Year Team All-Big 12 (All-Freshman) G ● 6-5 ● 195 ● Fr. ● McKinney, Texas • First freshman in program history to be named Big 12 Player of the Week (11/13)

- Just the fourth freshman in Big 12 history to score 28 or more in his debut.
- . Averaging a team-leading 14.7 points per game, & 14.6 PPG against power-conference tms.
- Sixth McDonald's All-American in program history
- Baylor's third-straight Preseason Big 12 Freshman of the Year

CAREER HIGHS

**PTS REB BLK AST** STL 28 9 5 3



# RayJ Dennis

PTS REB AST FG% 3FG% FT% MIN SEA 13.5 3.8 6.6 .494 .362 .717 33.8 B12 13.2 3.9 6.9 .455 .316 .712 37.8 **BUCAR** 13.5 3.8 6.6 .494 .362 .717 33.8 CAR\* 11.9 3.8 4.3 .475 .328 .738 29.4 - Includes BSU (2019-20, 2020-21) & UT (2021-22, 2022-23)

> **LAST GAME at TEXAS TECH** PTS MIN REB **AST** STL

All-Big 12 2nd Team (All-Newcomer) G • 6-2 • 185 • RSr. • Plainfield, Ohio • 5th-year senior transfer from the University of Toledo, T-10th most games played among active players

- Preseason All-Big 12 Honorable Mention; 2023 NIT Season Tip-Off Most Valuable Player
- Big 12 leader in assists (208) and APG (6.6), t-9th in the country in career assists (686).
- Big 12 leader in minutes per game in conference play (37.8 mpg).
- Unanimous MAC Player of the year in 2022-23 (Avg. 19.5 points, 5.8 Asst. & 1.5 spg.

CAREER HIGHS \*(at Toledo)

**PTS REB** STL **BLK** AST 32\* 10\* 12\* 6 2\*



# Jalen Bridges

PTS RFR RIK 3FG% FT% MIN FG% SEA 11.6 5.4 0.6 .458 .418 .833 31.2 B12 13.1 6.3 0.4 .447 .414 .824 35.3 BUCAR 10.9 5.5 0.8 .481 .379 .803 29.1 CAR\* .469 .369 .797 26.1 Includes WVU (2020-21, 2021-22)

> LAST GAME at TEXAS TECH AST MIN 30:35

F • 6-7 • 225 • Sr. • Fairmont W. Va.

- Senior transfer from West Virginia, with a team-leading 114 consecutive starts Averaging 13.3 points and 6.9 rebounds per game over the last 10 games.
- Named to the Julius Erving Preseason Top-20 (Nation's top small forward)
- . Has started 117-straight games between WVU and Baylor
- Scored his 1,000th career point in a road win @ UCF
- Named to the 2020-21 All-Big 12 Freshman Team @ WVU (5.9 points and 3.6 rebounds)

CAREER HIGHS (\* - AT WVU)

**PTS REB BLK** AST STL 32 13 5 4 5\*



# **Langston Love**

PTS REB AST FG% 3FG% FT% MIN SEA 11.0 .480 .783 24.9 2.9 1.2 .465 **B12** 11.5 4.2 1.2 .457 500 .743 28.5 CAR 20.4

8.4 2.5 1.0 .451 .426 .742

All-Big 12 Honorable Mention

G • 6-5 • 210 • RSo. • Universal City, Texas • Redshirt Sophomore guard, overcame a pectoral injury this summer & eye injury that

cost him time at the end of last season. • Averaging 11.5 points per game in Big 12 Play. (Most in conf. among players with 0 starts)

• Scored in double figures in 14 of the first 23 games this season (had 10 last yr) • 4-star, attended Montverde (Fla.) Academy, where he won 2021 national championship

AST GAME at TEXAS TECH PTS MIN REB AST STL BLK U 22:09 U

CAREER HIGHS PTS **REB AST** 

STL **BLK** 23 10 4 2



# Josh Ojianwuna (Oh-JON-wu-nuh)

REB BLK FG% 3FG% FT% MIN .000 15.3 SEA 5.0 3.3 0.1 .736 .614 B12 4.9 3.0 0.1 .692 .000 .667 15.2 CAR 4.6 .000 3.4 0.2 .667 .636 14.3

- **LAST GAME at TEXAS TECH** PTS REB AST STL BLK MIN U 1 14:36

# F • 6-10 • 230 • So. • Asaba, Nigeria

- Appeared in 29 games and finished third on the team in blocks in 2022-23
- 6-foot-10 Freshman from Asaba, Nigeria, who played at the NBA Global Academy
- Notched 1st career double-double (11 pts., 11 rebs.) against Nicholls last season
- Finished 2nd on the team with 5.5 rebounds per game, in four games at GLOBL Jam • Attended NBA Academy Africa in 2017, before transitioning to NBA Global Academy in 2019

CARFER HIGHS

**PTS REB** STL **BLK** AST 11 11 2 3 3



2023-24 22-9 **BIG 12** 11-7 AP

14th

COACHES

13th

NET

14th March 14, 2024 (Kansas City, Mo. / T-Mobile Center GAME 32 Cincinnati vs. 14/13 BAYLOR

# roadcast Notes



# **Austin Sacks**

	PTS	REB	AST	FG%	3FG%	FT%	MIN
SEA	1.0	0.2	0.1	.429	.429	_	1.5
B12	1.5	0.0	0.0	1.000	1.000	_	0.4
CAR	0.5	0.1	0.1	.273	.273	_	1.6

LAST GAME vs. TEXAS								
PTS	REB	AST	STL	BLK	MIN			
0	0	0	0	0	0:20			

 $F \bullet 6-7 \bullet 200 \bullet Sr. \bullet Los Angeles, Calif.$ 

 Senior former walk-on, transferred to BU after redshirting 2020-21 season at Santa Clara Surprised with a scholarship by ESPN's Jay Bilas during his '94 feet' segment prior to KU

Scored his career-first points against Kansas City (11/14/23)

• Made collegiate debut in season opener vs. UIW (11/12), had 1 steal in 1:22 of action

• Led Oakwood School in North Hollywood to 24-5, including 7-0 in league play as HS senior All-Independent League first-team honors, averaging 14.7 ppg, 11.0 rpg, 4.5 apg as senior CARFFR HIGHS

PTS	REB	AST	STL	BLK
3	1	1	1	0



**Yves Missi** (EVE MEE-see) Big 12 All-Freshman & All-Defensive Tms C • 7-0 • 235 • Fr. • Yaounde, Cameroon

REB BLK FG% 3FG% PTS FT% MIN SEA 10.9 5.6 1.5 .624 .608 22.9 B12 11.1 5.0 1.2 .594 .676 25.0 CAR 10.9 5.6 1.5 .624 .608 22.9

> LAST GAME at. TEXAS TECH **PTS** AST STL BLK MIN REB 0 18:44 0

• Athletic 7-foot center from Yaounde, Cameroon by way of Prolific Prep in California

• Tied for second in the Big 12 in blocks per game (1.5)

• 7'3" wingspan, The No. 2 prospect in the state of California according to ESPN

• Participated in the 2023 Nike Hoop Summit, where he played with Miro Little on the World Select Team

**CAREER HIGHS REB AST** STL **BLK** 14 5



Jonathan Tchamwa Tchatchoua (CHOM-wuth CHAA-chew-uth) F • 6-8 • 250 • 5th • Douala, Cameroon

**PTS** 

25

	PTS	REB	BLK	FG%	3FG%	FT%	MIN	
SEA	1.3	1.3	0.2	.435	.333	_	5.7	
B12	0.0	0.4	0.0	.000	_	_	2.4	
BUCAR	5.7	4.7	0.4	.592	.417	.783	16.7	
CAR*	5.1	4.4	0.5	.569	.385	.750	15.8	
* - Includes UNLV (18-19)								

LAST GAME at TEXAS TECH PTS REB AST STL BLK

• Lost about 20 pounds this offseason to improve mobility • Made his career-first start at Baylor against Auburn (11/7)

• Made his return to the court after 357 days & scored 8 pts vs. Tech (2/4/23), after suffering a season-ending injury to left knee (multiple ligaments) on Feb. 12, 2022 vs. Texas

• Notched his first double-double in over a year with 11 pts & 12 rebs @ KSU (2/21/23)

Had 4 1/2 hour surgery on 2/14/22; had a second surgery to repair nerve damage July 1 CAREER HIGHS

**PTS REB AST BLK** 21 2 2 13 4



Omar Adegbola (Ah-DEG-bowl-uh)

REB BLK FG% 3FG% FT% MIN SFA B12 CAR

> LAST GAME n/a REB BLK MIN PTS AST STL

 $G \bullet 6-4 \bullet 205 \bullet Fr. \bullet Houston, Texas$ 

Freshman walk-on from Houston, has elected to redshirt

• Averaged 24.6 points per game as a senior at Montverde Academy

• Eclipsed the 30-point mark eight times, including a season-high 38 against Palm Beach Prep

• Led Montverde's Center for Basketball Development to the 2021-22 SIAA championship, where he was named the tournament's most valuable player

**CAREER HIGHS PTS BLK REB** AST STL 21 13 2 2 4



# Caleb Lohner (LOH-ner)

	PTS	REB	BLK	FG%	3FG%	FT%	MIN
SEA	2.1	1.9	0.1	.543	.222	.813	8.4
B12	1.0	1.1	0.1	.429	.000	.857	5.1
BUCAR	2.7	2.8	0.1	.545	.240	.692	10.4
CAR*	4.8	4.7	0.1	.465	.266	.636	16.8
* Includes BYU (20-21, 21-22)							

STL BLK MIN PTS REB AST U N U U 2:49

# F • 6-8 • 235 • Sr. • Flower Mound, Texas

• Transfer forward from BYU; played in 62 games with 44 starts for the Cougars

• One of three players to play all 34 games for the Bears in 2022-23

. Has appeared in 127-straight games dating back to his time with BYU • Set BU's NCAAT FG% record last season against UCSB (5-5, 1.000%)

Played at Wasatch Academy in Utah from 2018-20; after freshman and sophomore year at Flower

Mound HS

CAREER HIGHS (\*- at BYU) **PTS AST REB** STL 20\* 14\* 6\* 4\*



# Vanis Ndinna (YAWN. szinkly)

	uiiio	ING	1011	yu	(IAVVIV-I	22 JOH	iiv-yu/
	PTS	REB	BLK	FG%	3FG%	FT%	MIN
SEA	_	_	_	_	_	_	_
B12	_	_	_	_	_	_	_
CAR	_	_	_	_	_	_	_

LAST GAME n/a PTS REB AST STL BLK MIN

# $F \bullet 6-7 \bullet 210 \bullet Fr. \bullet Yaounde, Cameroon$

• Suffered a torn ACL during practice this summer and will miss the 2023-24 season

• Played his freshman season at New Mexico Military Institute, where he averaged 13.5 points, 8.3 rebounds and 1.2 blocks in 26 games for the Broncos.

Cousin of Philadelphia 76ers star Joel Embiid

• In just under 11 minutes per contest, he also made 15 of 36 three-point attempts (.417%)

. Played in the FIBA Africa Champions Clubs Road to B.A.L.

CAREER HIGHS **PTS REB** STL **BLK** AST

Scott Drew **Head Coach** 21st season at BU



Alvin Brooks III Associate **Head Coach** 7th season at BU 8th season at BU



John Jakus Associate **Head Coach** 



Jared Nuness Assistant Coach 14th season at BU



Bill Peterson Special Asst. to the Head Coach

7th season at BU



Luke Simons Director of Basketball Ops 2nd season at BU 7th season at BU



Ty Beard Director of Video Ops



Tweety Carter Director of Player Development 2nd season at BU



Jason Smith Director of Recruiting Ops

3rd season at BU



Charlie Melton Strength Coach



**BLK** 

2\*

Dave Snyder Athletic Trainer 19th season at BU 7th season at BU