TEXAS TECH BASKETBALL NOTES

19 ncaa tournament appearances

NCAA Elite Eight: 2018, 2019 NCAA Sweet 16: 1976, 1996, 2005, 2018, 2019, 2022

1954 • 1956 • 1961 • 1962 • 1973 • 1976 • 1985 • 1986 • 1993 • 1996 • 2002 • 2004 • 2005 • 2007 • 2016 • 2018 • 2019 • 2021 • 2022



NO. 11 BAYLOR (22-8, 11-6) AT TEXAS TECH (21-9, 10-7)

ONLINE: TEXASTECH.COM | SOCIAL MEDIA: @TEXASTECHMBB | TV: ESPN2 | RADIO: DOUBLE T 97.3 FM

Overall: 21-9 • Big 12: 9-7 • Streak: W2 • Home: 14-2 • Road: 4-6 • Neutral Court: 3-1 • Non-Con: 11-2 • Vs. Ranked Opponents: 4-4 • When Ranked: 4-5

SERIES HISTORY: Texas Tech leads 82-64 IN LUBBOCK: Texas Tech leads 47-22

LAST 10: Baylor has won 7 of last 10 **NOTE:** The Red Raiders look to snap a three-game losing streak to Baylor after taking a 79-73 loss in • Isaacs is fifth in Big 12 at 15.9 points per game in conference play, including career-high 32 against BYU • 30 games/7 leading scorers: Isaacs had 19 points at OSU to lead team for 13th time this season • McMillian named Big 12 Newcomer of the Week after career-high 27 points at Oklahoma series in 2022 to end a four-game losing streak at • Isaacs named Big 12 Player of the Week on January 2 after his 28 points against Sam Houston that time to the Bears... The programs met for the • Devan Cambridge suffered season-ending knee injury in the 8th game... Averaged 10.5 ppg., 4.5 rpg. • 1,000-point milestone: Toussaint (1,164), Washington (1,078), Cambridge (983), McMillian (976) • Tech leads Big 12 at FT lines by 3010 Flitted (1000-point milestone). Was 12-for-13 (92.3%) at OSU 38-28 win in Oklahoma City

TOP STORYLINES FOR THE TEXAS TECH RED RAIDERS

- 1st season under coach Grant McCasland Program's 19th head coach 3rd to reach 20 wins in 1st season
- Tech in rankings: AP Top 25 (RV), USA TODAY Coaches Poll (RV), NET (42), Kenpom (33)
- Stats: Isaacs (15.9 ppg), Williams (7.5 rpg), Washington (1.5 bpg), Toussaint (4.4 apg, 1.4 spg.) Williams named AP National Player of Week (2/20) after going 12-12 from field, scoring 30 against KU

- Tech advanced to 2018 Elite 8, 2019 Championship, 2022 Sweet 16... Missed tournament last season



"Our saying 'Toughest Team Wins' means a lot to us. We're going to win because we are competitiv in everything we do. We believe in each other and are going to give our hearts to each other. In the toughest of times, I always believe we are going to win." - Grant McCasland #TTW

2023-24 SCHEDULE - 21-9 Overall Record

NOVEMBER (5-2 RECORD)

- 8 Texas A&M-Commerce W, 73-46 Lubbock
- 12 San Jose State W, 56-42 Lubbock
- 16 Texas A&M-Corpus Christi W. 73-64 Lubbock
- 22 Villanova L, 85-69 Bahamas
- 23 vs. Northern Iowa W, 72-70 Bahamas
- 24 vs. Michigan W, 73-57 Bahamas
- 30 at Butler L, 103-95 (OT) Indianapolis

DECEMBER (5-0 RECORD)

- 6 Omaha W, 87-58 Lubbock
- 12 Oral Roberts W, 82-76 Lubbock
- 16 vs. Vanderbilt W. 76-54 Fort Worth
- 21 Texas-Arlington W, 77-66 Lubbock
- 28 Sam Houston W, 96-60 Lubbock

JANUARY (6-2 RECORD)

- 1 North Alabama W, 85-57 Lubbock
- at No. 20 Texas W. 78-67 Austin
- Oklahoma State W, 90-73 Lubbock
- 13 Kansas State W. 60-59 Lubbock
- 17 at No. 5 Houston L, 77-54 Houston
- 20 No. 20 BYU W, 85-78 Lubbock
- 27 at No. 11 Oklahoma W, 85-84 Norman
- 30 at No. 25 TCU L, 85-78 Fort Worth

FEBRUARY (3-5 RECORD)

- 3 Cincinnati L, 75-72 Lubbock
- at No. 13 Baylor L, 79-73 Waco
- 10 UCF W, 66-59 Lubbock
- 12 No. 6 Kansas W, 79-50 Lubbock
- 17 at No. 10 Iowa State L, 82-74 Ames
- 20 TCU W. 82-81 Lubbock
- 24 at UCF L, 75-61 Orlando
- 27 Texas L, 81-69 Lubbock

MARCH (2-0 RECORD)

- 2 at West Virginia W, 81-70 Morgantown
- at Oklahoma State W, 75-58 Stillwater
- No. 11 Baylor 5 p.m. Lubbock
- 12-16 Big 12 Championship TBD Kansas City 19-20 NCAA First Four • Dayton, Ohio
- 21-24 NCAA First/Second Rounds TBD
- 28-31 NCAA Sweet 16 & Elite 8 TBD

APRIL (NCAA CHAMPIONSHIP)

- 6 Final Four Glendale, Arizona (Statefarm Stadium)
- Championship Glendale, Arizona (Statefarm Stadium)

TWITTER & INSTAGRAM: @TexasTechMBB | FACEBOOK.COM/TexasTechMBB COMMUNICATIONS: Wes Bloomquist (512.966.6971 - wes.bloomquist@ttu.edu)



HC GRANT MCCASLAND | 1ST SEASON AT TECH - 1OTH SEASON AS NCAA HEAD COACH | IRVING, TEXAS | BAYLOR (1999)

21-9 TTU • 232-98 Overall in NCAA • 176-86 in Division I • Led Midland College to 2007 NJCAA National Championship • Led UNT to 2023 NIT Championship O CHANCE MCMILLIAN | G | 6-3 | 185 | SENIOR | VALLEJO, CALIFORNIĂ (PLAYED LAST 3 SEASONS AT GRAND CANYON)

Only 24 points from 1,000 in career after scoring 14 at Oklahoma State and 19 with five 3-pointers at WVU... Scored career-high 27 points at Oklahoma on Jan. 27... Has 15 double-figure scoring games this season, 45 in career... Led Tech with 24 points at Butler on 8-10 shooting on 3s... Earned Big 12 Newcomer of Week on Dec. 4 and Jan. 29... Team-best 168 career 3s... Has played in two NCAA Tournaments... Averaging 10.6 ppg., 27.1 minutes per game 1 LAMAR WASHINGTON | G | 6-4 | 205 | SOPHOMORE | PORTLAND, OREGON (COMPASS PREP)

Scored season-high 8 points against Omaha... Averaging 2.1 points and 1.3 rebounds this season... Career-high 13 points & 5 steals against Kansas State last season... Had career-high 7 rebounds last season against Nicholls and Louisville... 2021 Oregon Gatorade POY... Has 165 points, 92 rebounds, 75 assists in career POP ISAACS | G | 6-2 | 180 | SOPHOMORE | LAS VEGAS, NEVADA (CORONADO HS)

Leads Tech with 15.9 points and 65 3-pointers made after team-high 19 at Oklahoma State... Career-high 32 points against BYU... Has scored in double-figures 23 times with a career-best 13 straight that ended with seven points against UCF... Has led Tech in scoring 13 times... Big 12 Player of the Week (1/2) after 28

points with five 3-pointers against SHSU... Tech's leading returner in scoring at 11.5 points with 62 3-pointers as a freshman... CAREER: 763 points, 127 3s 3 D'MAURIAN WILLIAMS | G | 6-3 | 195 | SENIOR | PHOENIX, ARIZONA (PLAYED TWO SEASONS AT GARDNER-WEBB) Has 816 points, 256 rebounds, 149 assists and 70 steals in 91 career games... Second season at Tech... Played in 27 games last season with one start

5 DARRÍON WILLIAMS | F | 6-6 | 225 | SOPHOMORE | SACRAMENTO, CALIFORNIA (PLAYED AT NÉVADA LÁST SEASON) AP National Player of the Week (2/20) after recording career-high 30 points against Kansas where he was 12-for-12 from the field, 4-for-4 on 3-pointers... Has 8 double-doubles after leading team with 19 points and 11 rebounds at UCF... Scored in double figures in ninth straight after 18 points at OSU... Averaging 11.4 ppg., 7.5 rebounds, 2.4 assists... Earned Mountain West Freshman of the Year after having 7.6 points, 7.3 rebounds, 47 steals, and 90 assists at Nevada

<mark>6 JOÈ TOUSSAINT</mark> | G | 6-0 | 190 | 5TH-YEAR SENIOR | BRONX, NEW YORK (PLAYED AT WYU LAST SEASON AFTER 3 AT IOWA)

Tied for third in NCAA with 162 career games played... Matched season-high with 21 points at WVU where he also led Tech with seven assists and three steals. Has led the team in scoring seven times this season, including 16 at Iowa State... Recorded career-high 12 assists and also 18 points at Butler for 2nd career double-double... Averaged 9.4 points at WVU last season, including career-high 22 points against Texas Tech... Has 500 career assists with team-high 6 at OSU

10 JACK FRANCIS | G | 6-3 | 190 | SOPHOMORE | AUSTIN, TEXAS (ANDERSON HS) Walk-on this season after serving as a practice player last year at Tech... Scored over 1,000 points at Anderson HS where he earned District 17-5A MVP
21 KYERON LINDSAY | F | 6-8 | 215 | SOPHOMORE | DENTON, TEXAS (PLAYED AT GEORGIA LAST SEASON - TRANSFERRED MIDTERM)

Transferred to Tech at midterm last season and practiced with team... Played in 10 games with 8 starts at Georgia... Has played in 9 games, averaging 2.7 ppg <mark>22 Warren Washington</mark> | F | 7-0 | 230 | 5th-year Senior | Escóndido, California (Played at Arizona State Lást Séason)

Did not play at OSU with foot injury... Second in Big 12 with 1.5 blocks, fourth with 7.4 rebounds per game... Secured 2nd double-double of the season with 10 points and 11 rebounds against UCF then scored 11 against Kansas with 6 rebounds... Had a season-high 19 points against BYU... Has 3 games with 12 rebounds this season... CAREER: 1,078 points, 747 rebounds and 149 blocked shots in 133 games... Also played at Oregon State, Nevada, and Arizona State 23 EEMELI YALAHO | F | 6-8 | 240 | FRESHMAN | JYVÄSKYLÄ, FINLAND (WESTERN RESERVE ACADÉMY - OHÍO)

Recorded career-high 8 points at UCF with two 3s; scored 6 at WVU... International player who finished HS at Western Reserve Academy in Hudson, Ohio 24 KERWIN WALTON | G | 6-5 | 210 | SENIOR | HOPKINS, MINNESOTA (NORTH CAROLINA)

Scored 18 points at UCF with four 3-pointers and 6 points with two 3s against Texas... Led Tech with 18 points and matched career-best with 6 3-pointers at Houston... Starter in 22 straight games... Went for a career-high 22 points by going 6-for-7 on 3s against Omaha... Has 683 points, 160 3-pointers in 116 career games after also scoring 14 in win over TCU with three 3s... Is 56-for-118 (47.5%) on 3s this season... Has 26 double-figure scoring performances in career 25 ROBERT JENNINGS | F | 6-7 | 230 | SOPHMORE | DESOTO, TEXAS (ALLIANCE OF CHRISTIAN ATHLETES)

Scored career-high 14 points against Cincy and 13 at lowa State... Averaging 4.0 ppg, 3.0 rpg. this season... CAREER: 188 points, 140 rebounds, 57 games

35 DEVAN CAMBRIDGE | F | 6-6 | 210 | 5TH-YEAR SENIOR | NASHVILLE, TENNESSEE (PLAYED AT ARIZONA STATE LAST SEASON)

Out for the season after suffering season-ending knee injury in game on Dec. 6 against Omaha... Led Tech with 17 points against Michigan where he also had

7 rebounds... Starter in all eight games before his injury, was averaging 10.5 ppg. and 4.5 rpg... CAREER: 983 points, 511 rebounds (135 games)



0	Chance McMillian	G	6-3	185	SENIOR-TRANSFER	Vallejo, California (Grand Canyon)
1	Lamar Washington	G	6-4	205	SOPHOMORE-1L	Portland, Oregon (Arizona Compass)
2	Pop Isaacs	G	6-2	180	SOPHOMORE-1L	Las Vegas, Nevada (Coronado HS)
3	D'Maurian Williams	G	6-3	200	SENIOR-1L	Phoenix, Arizona (Gardner-Webb)
5	Darrion Williams	G	6-6	225	SOPHOMORE-TRANSFER	Sacramento, California (Nevada)
6	Joe Toussaint	G	6-0	190	5th-SENIOR-TRANSFER	Bronx, New York (West Virginia)
10	Jack Francis	G	6-3	190	SOPHOMORE-HS	Austin, Texas (Anderson HS)
21	KyeRon Lindsay	F	6-8	215	SOPHOMORE-TRANSFER	Denton, Texas (Georgia)
22	Warren Washington	F	7-0	230	5th-SENIOR-TRANSFER	Escondido, California (Arizona State)
23	Eemeli Yalaho	F	6-8	240	FRESHMAN-HS	Jyväskylä, Finland (Western Reserve)
24	Kerwin Walton	G	6-5	210	SENIOR-1L	Hopkins, Minnesota (North Carolina)
25	Robert Jennings	F	6-7	230	SOPHOMORE-1L	Desoto, Texas (Alliance of Christian Athletes)
35	Devan Cambridge	F	6-6	215	5th-SENIOR-TRANSFER	Nashville, Tennessee (Arizona State)

COACHING STAFF

HEAD COACH: Grant McCasland

ASSISTANT COACHES: Dave Smart, Matt Braeuer, Achoki Moikobu, Luke Barnwell

STRENGTH & CONDITIONING: Andrew Wright, Christian Hosley DIRECTOR OF ADMINISTRATION AND OPERATIONS: Jardon Powell ASSISTANT COORDINATOR OF OPERATIONS: Cooper Anderson

ATHLETIC TRAINING: Mike Neal

DIRECTOR OF PLAYER DEVELOPMENT: Clay Wilson VIDEO COORDINATOR: Chris Nottingham ACADEMIC ADVISOR: Reagan Foster

STUDENT MANAGERS: Beau Martin, Marlei Burrowes, Tyreke Shanklin, Tyler Benedict, Jake Hirst

PRONUNCIATION GUIDE

- 0 Chance Mick-mill-Ann
- 3 · D-Mar-E-Ann Williams
- 5 · Dare-E-on Williams
- 6. Joe Two-saunt
- 21. Ki-Ron Lindsay
- 23 · Emily Yah-La-ho
- 35 Dev-Ann Came-Bridge



0



CAREER HIGHS
Scoring: 27 (1/27/2024)
Rebounds: 9 (2/27/2024)
Assists: 6 (twice)
Steals: 3 (three times)
3-pointers made: 8 (11/30/2023)

CHANCE MCMILLIAN SENIOR | GUARD | VALLEJO, CALIFORNIA | TRANSFER FROM GRAND CANYON

				Field G	oals	3-Poi	nt	F-Thre	ows		Rebo	unds	,						Sco	ring
SEASON	TEAM	GP-GS	MIN/AVG	FG-FGA	FG%	3FG-3FGA	3FG%	FT-FTA	FT%	OFF	DEF	тот	AVG	PF-FO	Α	то	BLK	STL	PTS	AVG
2020-21	GCU	24-0	307/12.8	39-82	.476	19-47	.404	4-6	.667	4	36	40	1.7	26-0	22	13	1	5	101	4.2
2021-22	GCU	31-3	555/17.9	60-162	.370	30-86	.349	27-31	.871	20	57	77	2.5	50-1	47	33	2	23	177	5.7
2022-23	GCU	36-24	1045/29.0	147-303	.485	60-135	.444	38-54	.704	22	91	113	3.1	81-3	78	60	5	26	392	10.9
2023-24	TTU	29-0	786/27.1	109-234	.466	59-150	.393	29-32	.906	27	87	114	3.9	42-0	32	19	4	18	306	10.6
TOTAL FO	OR TTU	29-0	786/27.1	109-234	.466	59-150	.393	29-32	.906	27	87	114	3.9	42-0	32	19	4	18	306	10.6
TOTA	ΔI	120-27	2694/22 4	355-781	455	168-418	402	98-123	797	73	271	344	29	199-4	179	125	12	72	976	8 1

CAREER HIGHS Scoring: 13 (2/11/2023) Rebounds: 7 (twice) Assists: 5 (three times) Steals: 5 (2/11/2023)

LAMAR WASHINGTON SOPHOMORE | GUARD | PORTLAND, OREGON | 2nd SEASON AT TECH

				Field G	ioals	3-Poi	nt	F-Thr	ows		Rebo	unds	5						Scor	ring
SEASON	TEAM	GP-GS	MIN/AVG	FG-FGA	FG%	3FG-3FGA	3FG%	FT-FTA	FT%	OFF	DEF	тот	AVG	PF-FO	Α	то	BLK	STL	PTS	AVG
2022-23	TTU	32-3	491/15.4	34-80	.425	7-30	.233	33-45	.733	7	49	56	1.8	47-0	57	45	6	29	108	3.4
2023-24	TTU	27-0	228/8.4	19-50	.380	4-16	.250	15-22	.682	11	25	36	1.3	30-0	18	16	1	9	57	2.1
тот	AL	59-3	719/12.2	53-130	.408	11-46	.239	48-67	.716	18	74	92	1.6	77-0	75	61	7	38	165	2.8

2



CAREER HIGHS
Scoring: 32 (1/20/2024)
Rebounds: 7 (11/12/2023)
Assists: 9 (1/30/2024)
Steals: 4 (12/21/2022)
3-pointers made: 6 (1/20/2024)

POP ISAACS SOPHOMORE | GUARD | LAS VEGAS, NEVADA | 2nd SEASON AT TECH

				Field G	oals	3-Poi	nt	F-Thro	ws		Rebo	unds							Sco	ring
SEASON	TEAM	GP-GS	MIN/AVG	FG-FGA	FG%	3FG-3FGA	3FG%	FT-FTA	FT%	OFF	DEF	TOT	AVG	PF-FO	Α	то	BLK	STL	PTS	AVG
2022-23	TTU	25-24	718/28.7	91-247	.368	62-164	.378	43-48	.896	3	48	51	2.0	40-0	67	57	0	27	287	11.5
2023-24	TTU	30-30	984/32.8	148-419	.353	65-219	.297	115-136	.846	9	86	95	3.2	48-0	109	76	3	32	476	15.9
тот	AL	55-54	1702/30.9	239-666	.359	127-383	.332	158-184	.859	12	134	146	2.7	88-0	176	133	3	59	763	13.9

3



CAREER HIGHS
Scoring: 27 (11/24/2021)
Rebounds: 10 (11/10/2021)
Assists: 6 (twice)
Steals: 3 (seven times)
3-pointers made: 6 (11/27/2021)

D'MAURIAN WILLIAMS SENIOR | GUARD | PHOENIX, ARIZONA | 2nd SEASON AT TECH

					Field G	vais	3-7011	11.	F-IIIIC	WS		veno	ullus							300	illig
SE	ASON	TEAM	GP-GS	MIN/AVG	FG-FGA	FG%	3FG-3FGA	3FG%	FT-FTA	FT%	OFF	DEF	TOT	AVG	PF-FO	Α	TO	BLK	STL	PTS	AVG
20	20-21	GW	26-5	624/24.0	93-228	.408	53-139	.381	41-60	.683	6	69	75	2.9	59-0	53	42	2	28	280	10.8
20	21-22	GW	31-29	982/31.7	149-363	.410	79-201	.393	74-92	.804	13	131	144	4.6	60-0	78	55	5	29	451	14.5
20	22-23	TTU	27-1	291/10.8	25-59	.424	14-39	.359	19-24	.792	2	32	34	1.3	31-0	17	18	1	12	83	3.1
20	23-24	TTU	7-0	19/2.8	1-3	.333	0-1	.000	0-0	.000	0	3	3	0.4	4-0	1	1	0	1	2	0.3
TO	TAL FO	OR TTU	34-1	310/9.1	26-62	.419	14-40	.350	19-24	.792	2	35	37	1.1	35-0	18	19	1	13	85	2.5
	TOTA	AL	91-35	1916/21.1	268-653	.410	146-380	.384	134-176	.761	21	235	256	2.8	154-0	149	116	8	70	816	9.0

5



CAREER HIGHS
Scoring: 30 (2/12/2024)
Rebounds: 14 (11/16/2023)
Assists: 7 (2/23/2023)
Steals: 5 (3/5/2024)
Blocks: 2 (three times)
3-pointers made: 4 (two times)

DARRION WILLIAMS SOPH. | FORWARD | SACRAMENTO, CALIFORNIA | TRANSFER FROM NEVADA

				Field G	oals	3-Poi	nt	F-Thro	ws		Rebo	unds							Sco	ring
SEASON	TEAM	GP-GS	MIN/AVG	FG-FGA	FG%	3FG-3FGA	3FG%	FT-FTA	FT%	OFF	DEF	TOT	AVG	PF-FO	Α	то	BLK	STL	PTS	AVG
2022-23	Nevada	33-30	1006/30.5	91-220	.414	35-98	.357	35-44	.795	40	200	240	7.3	85-3	90	30	11	47	252	7.6
2023-24	TTU	30-30	985/32.8	118-241	.490	40-86	.465	67-75	.893	61	165	226	7.5	67-2	73	49	11	37	343	11.4
TOTAL F	OR TTU	30-30	985/32.8	118-241	.490	40-86	.465	67-75	.893	61	165	226	7.5	67-2	73	49	11	37	343	11.4
TOT	ΓAL	63-60	1991/31.6	209-461	.453	75-184	.408	102-119	.857	101	365	466	7.4	152-5	163	79	22	84	595	9.4

6



CAREER HIGHS
Scoring: 22 (1/25/2023)
Rebounds: 8 (11/24/2019)
Assists: 12 (11/30/2023)
Steals: 6 (1/7/2021)
3-pointers made: 3 (twice)

JOE TOUSSAINT 5TH-YEAR SENIOR | GUARD | BRONX, NEW YORK | TRANSFER FROM WEST VIRGINIA

				Field G	oals	3-Poi	nt	F-Thro	ws		Rebo	unds							Scor	ing
SEASON	TEAM	GP-GS	MIN/AVG	FG-FGA	FG%	3FG-3FGA	3FG%	FT-FTA	FT%	OFF	DEF	TOT	AVG	PF-FO	Α	то	BLK	STL	PTS	AVG
2019-20	lowa	31-20	553/17.9	68-180	.378	11-37	.297	54-65	.831	20	42	62	2.0	62-1	90	62	2	36	201	6.5
2020-21	lowa	31-0	349/11.2	42-99	.424	3-11	.273	28-45	.622	10	27	37	1.2	49-0	75	45	1	24	115	3.7
2021-22	lowa	36-21	625/17.4	60-142	.423	9-35	.257	26-31	.839	16	45	61	1.7	55-0	114	49	1	51	155	4.3
2022-23	WVU	34-1	739/21.7	96-257	.374	33-101	.327	96-122	.787	22	74	96	2.8	82-2	89	54	1	29	321	9.4
2023-24	TTU	30-30	1003/33.4	117-281	.416	32-103	.311	106-124	.855	13	65	78	2.6	67-2	132	65	1	42	372	12.4
TOTAL FO	OR TTU	30-30	1003/33.4	117-281	.416	32-103	.311	106-124	.855	13	65	78	2.6	67-2	132	65	1	42	372	12.4
TOTA	ΔL	162-72	3269/20.2	383-959	.399	88-287	.307	310-387	.801	81	253	334	2.1	315-5	500	275	6	182	1164	7.2

10



JACK FRANCIS SOPHOMORE | GUARD | AUSTIN, TEXAS | 2nd SEASON AT TECH

				Field G	oals	3-Poi	nt	F-Th	rows	ı	Rebo	und	s						Scori	ng
SEASON	TEAM	GP-GS	MIN/AVG	FG-FGA	FG%	3FG-3FGA	3FG%	FT-FTA	FT%	OFF	DEF	тот	AVG	PF-FO	Α	тο	BLK	STL	PTS A	VG
2023-24	TTU	4-0	5/1.2	0-0	.000	0-0	.000	2-2	1.000	0	3	3	0.8	0-0	1	0	0	0	2 (0.5
тот	٩L	4-0	5/1.2	0-0	.000	0-0	.000	2-2	1.000	0	3	3	0.8	0-0	1	0	0	0	2 ().5

21



CAREER HIGHS
Scoring: 14 (11/14/2022)
Rebounds: 10 (11/14/2022)
Assists: 2 (11/18/2022)
Steals: 2 (twice)

KYERON LINDSAY SOPHOMORE | FORWARD | DENTON, TEXAS | TRANSFER FROM GEORGIA

					Field G	ioals	3-Poi	nt	F-Thr	ows		Rebo	und	5						Sco	ring
	SEASON	TEAM	GP-GS	MIN/AVG	FG-FGA	FG%	3FG-3FGA	3FG%	FT-FTA	FT%	OFF	DEF	тот	AVG	PF-FO	Α	то	BLK	STL	PTS	AVG
	2022-23	UGa	10-8	202/20.2	26-48	.542	1-2	.500	9-17	.529	22	30	52	5.2	18-1	3	15	3	9	62	6.2
ı	2023-24	TTU	9-0	56/6.2	10-16	.625	0-0	.000	4-8	.500	1	11	12	1.3	9-0	1	4	6	2	24	2.7
	TOTAL FO	R TTU	9-0	56/6.2	10-16	.625	0-0	.000	4-8	.500	1	11	12	1.3	9-0	1	4	6	2	24	2.7
	TOTA	۱L	19-8	258/13.6	36-64	.563	1-2	.500	13-25	.520	23	41	64	3.4	27-1	4	19	9	11	86	4.5

22



CAREER HIGHS
Scoring: 21 (twice)
Rebounds: 14 (11/13/2022)
Assists: 5 (twice
Steals: 3 (2/26/2021)
Blocks: 5 (12/18/2022)

WARREN WASHINGTON 5th-sr | forward | escondido, cal. | transfer from arizona state

ı					Field G	oals	3-Poir	nt	F-Thro	ws		Rebo	unds							Scor	ing
l	SEASON	TEAM	GP-GS	MIN/AVG	FG-FGA	FG%	3FG-3FGA	3FG%	FT-FTA	FT%	OFF	DEF	TOT	AVG	PF-FO	Α	то	BLK	STL	PTS	AVG
l	2018-19	OSU	27-0	209/7.8	15-28	.536	0-1	.000	6-12	.500	15	23	38	1.4	54-0	6	7	8	0	36	1.3
l	2020-21	Nevada	26-26	566/21.8	91-157	.580	0-1	.000	77-118	.653	45	108	153	5.9	78-5	19	38	17	10	259	10.0
•	2021-22	Nevada	22-20	525/23.9	90-148	.608	0-0	.000	52-71	.732	51	94	145	6.6	57-1	19	29	27	8	232	10.5
	2022-23	ASU	34-34	915/26.9	121-215	.563	0-0	.000	72-108	.667	69	164	233	6.9	84-4	53	50	60	17	314	9.2
	2023-24	TTU	24-24	652/27.2	101-163	.620	0-0	.000	35-63	.556	57	121	178	7.4	55-0	43	36	37	19	237	9.9
	TOTAL F	OR TTU	24-24	652/27.2	101-163	.620	0-0	.000	35-63	.556	57	121	178	7.4	55-0	43	36	37	19	237	9.9
	тот	AL	133-104	2867/21.6	418-711	.588	0-2	.000	242-372	.651	237	510	747	5.6	328-10	140	160	149	54	1078	8.1

23



CAREER HIGHS Scoring: 8 (2/24/2024) Rebounds: 6 (2/24/2024) Assists: 1 (twice) Steals: 1 (2/3/2024)

EEMELI YALAHO FRESHMAN | FORWARD | FINLAND | 1st SEASON AT TECH

	Field Goa N TEAM GP-GS MIN/AVG FG-FGA FG				ioals	3-Poi	nt	F-Thr	ows	ı	Rebo	unds	5						Sco	ring
SEASON	TEAM	GP-GS	MIN/AVG	FG-FGA	FG%	3FG-3FGA	3FG%	FT-FTA	FT%	OFF	DEF	тот	AVG	PF-FO	Α	то	BLK	STL	PTS	AVG
2023-24	TTU	14-0	104/7.5	10-20	.500	2-8	.250	2-10	.200	5	10	15	1.1	14-0	3	6	1	1	24	1.7
TOTA	۸L	14-0	104/7.5	10-20	.500	2-8	.250	2-10	.200	5	10	15	1.1	14-0	3	6	1	1	24	1.7

24



CAREER HIGHS
Scoring: 22 (12/6/2023)
Rebounds: 5 (four times)
Assists: 4 (four times)
Steals: 2 (five times)
3-pointers made: 6 (twice)

KERWIN WALTON SR. | GUARD | HOPKINS, MINNESOTA | 2nd SEASON AT TECH

	SEASON	TEAM	GP-GS	MIN/AVG	FG-FGA	FG%	3FG-3FGA	3FG%	FT-FTA	FT%	OFF	DEF	TOT	AVG	PF-FO	Α	то	BLK	STL	PTS	AVG
	2020-21	UNC	29-20	607/20.9	79-178	.444	58-138	.420	21-25	.840	8	42	50	1.7	30-0	53	34	5	15	237	8.2
	2021-22	UNC	31-1	414/13.4	38-102	.373	23-65	.354	7-7	1.000	7	31	38	1.2	33-0	13	18	4	7	106	3.4
ĺ	2022-23	TTU	27-7	346/12.8	34-75	.453	23-56	.411	7-8	.875	6	18	24	0.9	39-1	12	12	5	5	98	3.6
ı	2023-24	TTU	29-22	686/23.6	83-165	.503	56-118	.475	20-27	.741	15	45	60	2.1	38-1	15	9	6	14	242	8.3
	TOTAL FO	R TTU	56-29	1032/18.4	117-240	.488	79-174	.454	27-35	.771	21	63	84	1.5	77-2	27	21	11	19	340	6.1
	TOTA	\L	116-50	2054/17.7	234-520	.450	160-377	.424	55-67	.821	36	136	172	1.5	140-2	93	73	20	41	683	5.9

25



CAREER HIGHSScoring: 14 (2/3/2024)
Rebounds: 8 (12/6/2023)
Assists: 2 (1/1/2024)
Steals: 2 (three times)

ROBERT JENNINGS SOPHOMORE | FORWARD | DESOTO, TEXAS | 2nd SEASON AT TECH

ı					Field G	oals	3-Poir	nt	F-Thr	ows		Rebo	unds	5						Scor	ring
l	SEASON	TEAM	GP-GS	MIN/AVG	FG-FGA	FG%	3FG-3FGA	3FG%	FT-FTA	FT%	OFF	DEF	тот	AVG	PF-FO	A	то	BLK	STL	PTS	AVG
l	2022-23	TTU	30-4	262/8.7	26-61	.426	3-9	.333	26-40	.650	30	28	58	1.9	28-0	4	10	6	8	81	2.7
l	2023-24	TTU	27-6	307/11.4	39-78	.500	0-0	.000	29-42	.690	43	39	82	3.0	47-1	12	21	3	6	107	4.0
ı	TOTA	\L	57-10	569/10.0	65-139	.468	3-9	.333	55-82	.671	73	67	140	2.5	75-1	16	31	9	14	188	3.3

35



CAREER HIGHS
Scoring: 26 (1/22/2020)
Rebounds: 11 (12/18/2022)
Assists: 3 (four times)
Slocks: 5 (1/13/2021)
3-pointers made: 7 (2/8/2020)

DEVAN CAMBRIDGE 5TH-SENIOR | FORWARD | NASHVILLE | TRANSFER FROM ARIZONA STATE

CEACON		CD CC	N4151/43/6	FC FC4	E-00/	256 2564	3560/		E-T0/	055	D = E		****	DE E0	_		D1 1/	CT.	DTC	****
SEASON	TEAM	GP-GS	MIN/AVG	FG-FGA	FG%	3FG-3FGA	3FG%	FT-FTA	FT%	OFF	DEF	TOT	AVG	PF-FO	Α	TO	RLK	STL	PTS	AVG
2019-20	AUB	31-0	408/13.2	49-115	.426	27-79	.342	5-18	.278	20	51	71	2.3	34-0	4	22	11	12	130	4.2
2020-21	AUB	27-19	683/25.3	86-229	.376	41-143	.287	28-48	.583	28	69	97	3.6	46-0	20	37	15	24	241	8.9
2021-22	AUB	33-14	646/19.6	66-164	.402	19-86	.221	24-36	.667	56	62	118	3.6	55-0	21	23	10	18	175	5.3
2022-23	ASU	36-35	962/26.7	130-258	.504	28-84	.333	65-100	.650	79	114	193	5.4	97-5	30	50	28	22	353	9.8
2023-24	TTU	8-8	208/26.0	29-55	.527	1-11	.091	25-36	.694	13	23	36	4.5	19-1	9	9	7	5	84	10.5
TOTAL FO	OR TTU	8-8	208/26.0	29-55	.527	1-11	.091	25-36	.694	13	23	36	4.5	19-1	9	9	7	5	84	10.5
TOT	AL	135-76	2907/21.5	360-821	.438	116-403	.288	147-238	.618	196	319	515	3.8	251-6	84	141	71	81	983	7.3

TEXAS TECH • SEASON STATS

Game Records

Game Records				
Record	Overall	Home	Away	Neutral
ALL GAMES	21-9	14-2	4-6	3-1
CONFERENCE	10-7	6-2	4-5	0-0
NON-CONFERENCE	11-2	8-0	0-1	3-1

Score by Periods

Team	1st	2nd	ОТ	тот
Texas Tech	1048	1216	12	2276
Opponents	981	1070	20	2071

Team Box Score

NI.	Diaman				Total		3-Poir	nt	F-Thr	ow		Reb	ounds									
NO.	Player	GP-GS	MIN	AVG	FG-FGA	FG%	3FG-3FGA	3FG%	FT-FTA	FT%	OFF	DEF	TOT	AVG	PF	DQ	Α	то	BLK	STL	PTS	AVG
2	ISAACS, Pop	30-30	984:07	32.8	148-419	.353	65-219	.297	115-136	.846	9	86	95	3.2	48	0	109	76	3	32	476	15.9
6	TOUSSAINT, Joe	30-30	1002:58	33.4	117-281	.416	32-103	.311	106-124	.855	13	65	78	2.6	67	2	132	65	1	42	372	12.4
5	WILLIAMS, Darrion	30-30	984:57	32.8	118-241	.490	40-86	.465	67-75	.893	61	165	226	7.5	67	2	73	49	11	37	343	11.4
0	MCMILLIAN, Chance	29-0	786:28	27.1	109-234	.466	59-150	.393	29-32	.906	27	87	114	3.9	42	0	32	19	4	18	306	10.6
35	CAMBRIDGE, Devan	8-8	207:54	26.0	29-55	.527	1-11	.091	25-36	.694	13	23	36	4.5	19	1	9	9	7	5	84	10.5
22	WASHINGTON, Warren	24-24	651:41	27.2	101-163	.620	0-0	.000	35-63	.556	57	121	178	7.4	55	0	43	36	37	19	237	9.9
24	WALTON, Kerwin	29-22	685:43	23.6	83-165	.503	56-118	.475	20-27	.741	15	45	60	2.1	38	1	15	9	6	14	242	8.3
25	JENNINGS, Robert	27-6	306:45	11.4	39-78	.500	0-0	.000	29-42	.690	43	39	82	3.0	47	1	12	21	3	6	107	4.0
21	LINDSAY, KyeRon	9-0	56:06	6.2	10-16	.625	0-0	.000	4-8	.500	1	11	12	1.3	9	0	1	4	6	2	24	2.7
1	WASHINGTON, Lamar	27-0	227:34	8.4	19-50	.380	4-16	.250	15-22	.682	11	25	36	1.3	30	0	18	16	1	9	57	2.1
23	YALAHO, Eemeli	14-0	104:29	7.5	10-20	.500	2-8	.250	2-10	.200	5	10	15	1.1	14	0	3	6	1	1	24	1.7
10	FRANCIS, Jack	5-0	06:50	1.4	0-1	.000	0-0	.000	2-2	1.000	2	3	5	1.0	0	0	1	0	0	0	2	0.4
3	WILLIAMS, D'Maurian	7-0	19:27	2.8	1-3	.333	0-1	.000	0-0	.000	0	3	3	0.4	4	0	1	1	0	1	2	0.3
Tea	ım										41	61	102					14				
Tot	al	30	6025		784-1726	.454	259-712	.364	449-577	.778	298	744	1042	34.7	440	7	449	325	80	186	2276	75.9
Op	ponents	30	6025		757-1771	.427	221-679	.325	336-476	.706	334	688	1022	34.1	506	7	354	352	104	177	2071	69.0

	TTU	OPF
Scoring	2276	2071
Points per game	75.9	69.0
Scoring margin	+6.8	-
Field goals-att	784-1726	757-1771
Field goal pct	.454	.427
3 point fg-att	259-712	221-679
3-point FG pct	.364	.325
3-pt FG made per game	8.6	7.4
Free throws-att	449-577	336-476
Free throw pct	.778	.706
F-Throws made per game	15.0	11.2
Rebounds	1042	1022
Rebounds per game	34.7	34.1
Rebounding margin	+0.7	-
Assists	449	354
Assists per game	15.0	11.8
Turnovers	325	352
Turnovers per game	10.8	11.7
Turnover margin	+0.9	-
Assist/turnover ratio	1.4	1.0
Steals	186	177
Steals per game	6.2	5.9
Blocks	80	104
Blocks per game	2.7	3.5
Winning streak	2	-
Home win streak	0	-
Attendance	205311	91727
Home games-Avg/Game	16-12832	10-9173
Neutral site-Avg/Game	-	4-2258

Team Results

Date	Opponent		Score	Att.
11/08/2023	Tex. A&M-Commerce	W	73-46	12930
11/12/2023	San Jose St.	W	56-42	10443
11/16/2023	A&M-Corpus Christi	w	73-64	11336
11/22/2023	vs Villanova	L	69-85	612
11/23/2023	vs UNI	w	72-70	400
11/24/2023	vs Michigan	W	73-57	802
11/30/2023	at Butler	Lot	95-103	7893
12/06/2023	Omaha	W	87-58	10640
12/12/2023	Oral Roberts	l w	82-76	10280
12/16/2023	vs Vanderbilt	W	76-54	7219
12/21/2023	UT Arlington	w	77-66	8940
12/28/2023	Sam Houston	W	96-60	12271
01/01/2024	North Ala.	l w	85-57	10048
01/06/2024	at Texas	W	78-67	10641
01/09/2024	Oklahoma St.	l w	90-73	14362
01/13/2024	Kansas St.	W	60-59	14856
01/17/2024	at Houston	L	54-77	7586
01/20/2024	BYU	W	85-78	15098
01/27/2024	at Oklahoma	l w	85-84	10890
01/30/2024	at TCU	L	78-85	6903
02/03/2024	Cincinnati	L	72-75	15098
02/06/2024	at Baylor	L	73-79	7500
02/10/2024	UCF	W	66-59	13715
02/12/2024	Kansas	W	79-50	15098
02/17/2024	at Iowa St.	L	74-82	14267
02/20/2024	TCU	W	82-81	15098
02/24/2024	at UCF	L	61-75	8711
02/27/2024	Texas	L	69-81	15098
03/02/2024	at West Virginia	W	81-70	11313
03/05/2024	at Oklahoma St.	W	75-58	6023

TEXAS TECH - BIG 12 STATS

Game Records												
Record	Overall	Home	Away	Neutral								
ALL GAMES	10-7	6-2	4-5	0-0								
CONFERENCE	10-7	6-2	4-5	0-0								
NON-CONFERENCE	0-0	0-0	0-0	0-0								

	Score by Periods				
ł	Team	1st	2nd	ОТ	тот
l	Texas Tech	563	699	0	1262
l	Opponents	603	630	0	1233

Team Box Score

Na	Player				Tota	l	3-Poi	nt	F-Thre	w		Rebounds										
NO.	Player	GP-GS	MIN	AVG	FG-FGA	FG%	3FG-3FGA	3FG%	FT-FTA	FT%	OFF	DEF	TOT	AVG	PF	DQ	Α	то	BLK	STL	PTS	AVG
2	ISAACS, Pop	17-17	573:34	33.7	82-234	.350	37-122	.303	69-78	.885	4	53	57	3.4	31	0	65	44	1	18	270	15.9
5	WILLIAMS, Darrion	17-17	592:22	34.8	78-153	.510	22-43	.512	41-45	.911	35	100	135	7.9	41	0	42	25	5	22	219	12.9
0	MCMILLIAN, Chance	16-0	457:55	28.6	66-138	.478	31-85	.365	22-24	.917	19	50	69	4.3	30	0	18	11	1	10	185	11.6
6	TOUSSAINT, Joe	17-17	566:49	33.3	59-156	.378	14-48	.292	54-65	.831	7	29	36	2.1	41	2	79	40	1	30	186	10.9
22	WASHINGTON, Warren	11-11	317:58	28.9	50-78	.641	0-0	.000	19-34	.559	20	49	69	6.3	27	0	19	16	15	9	119	10.8
24	WALTON, Kerwin	17-17	474:09	27.9	53-111	.477	36-81	.444	11-16	.688	8	32	40	2.4	26	1	5	9	2	10	153	9.0
25	JENNINGS, Robert	17-6	223:23	13.1	28-53	.528	0-0	.000	24-37	.649	30	24	54	3.2	36	1	10	15	2	3	80	4.7
23	YALAHO, Eemeli	7-0	70:45	10.1	9-15	.600	2-6	.333	2-7	.286	4	9	13	1.9	11	0	2	4	1	1	22	3.1
21	LINDSAY, KyeRon	6-0	49:04	8.2	8-14	.571	0-0	.000	2-6	.333	1	11	12	2.0	9	0	1	4	5	2	18	3.0
1	WASHINGTON, Lamar	14-0	67:33	4.8	4-13	.308	1-2	.500	1-4	.250	3	4	7	0.5	11	0	2	2	1	3	10	0.7
10	FRANCIS, Jack	2-0	02:56	1.5	0-1	.000	0-0	.000	0-0	.000	2	2	4	2.0	0	0	1	0	0	0	0	0.0
3	WILLIAMS, D'Maurian	2-0	03:33	1.8	0-0	.000	0-0	.000	0-0	.000	0	1	1	0.5	1	0	0	0	0	0	0	0.0
Tea	ım										20	35	55					8				
Tot	:al	17	3400		437-966	.452	143-387	.370	245-316	.775	153	399	552	32.5	264	4	244	178	34	108	1262	74.2
Op	ponents	17	3400		447-1009	.443	125-368	.340	214-294	.728	200	406	606	35.6	290	3	214	189	51	98	1233	72.5

TEXAS TECH - LAST 5 GAMES STATS

Game Records

Record	Overall	Home	Away	Neutral
ALL GAMES	3-2	1-1	2-1	0-0
CONFERENCE	3-2	1-1	2-1	0-0
NON-CONFERENCE	0-0	0-0	0-0	0-0

Score by Periods

Team	1st	2nd	ОТ	тот
Texas Tech	170	198	0	368
Opponents	183	182	0	365

Team Box Score

NI -	Diaman				Total		3-Poi	nt	F-Thr	ow		Reb	ounds	5								
NO.	Player	GP-GS	MIN	AVG	FG-FGA	FG%	3FG-3FGA	3FG%	FT-FTA	FT%	OFF	DEF	TOT	AVG	PF	DQ	Α	то	BLK	STL	PTS	AVG
5	WILLIAMS, Darrion	5-5	182:23	36.5	29-57	.509	9-15	.600	17-18	.944	12	32	44	8.8	13	0	10	8	1	11	84	16.8
2	ISAACS, Pop	5-5	173:39	34.7	23-64	.359	7-32	.219	20-22	.909	1	17	18	3.6	11	0	16	12	0	7	73	14.6
0	MCMILLIAN, Chance	4-0	116:31	29.1	18-40	.450	10-25	.400	6-7	.857	7	17	24	6.0	7	0	6	2	1	0	52	13.0
6	TOUSSAINT, Joe	5-5	178:26	35.7	20-52	.385	3-18	.167	16-20	.800	2	4	6	1.2	10	0	28	12	0	15	59	11.8
24	WALTON, Kerwin	5-5	144:28	28.9	14-38	.368	10-28	.357	7-8	.875	1	8	9	1.8	5	0	2	1	2	3	45	9.0
23	YALAHO, Eemeli	4-0	62:34	15.6	9-14	.643	2-5	.400	1-5	.200	4	9	13	3.3	10	0	2	4	1	0	21	5.3
25	JENNINGS, Robert	5-4	86:47	17.4	8-18	.444	0-0	.000	8-13	.615	14	12	26	5.2	18	1	4	6	1	2	24	4.8
21	LINDSAY, KyeRon	3-0	25:14	8.4	4-9	.444	0-0	.000	0-2	.000	1	6	7	2.3	5	0	1	2	2	2	8	2.7
1	WASHINGTON, Lamar	4-0	15:30	3.9	1-6	.167	0-1	.000	0-0	.000	2	0	2	0.5	4	0	1	1	0	1	2	0.5
10	FRANCIS, Jack	1-0	01:54	1.9	0-1	.000	0-0	.000	0-0	.000	2	0	2	2.0	0	0	0	0	0	0	0	0.0
22	WASHINGTON, Warren	1-1	12:34	12.6	0-1	.000	0-0	.000	0-0	.000	0	2	2	2.0	3	0	1	3	0	0	0	0.0
Tea	m										6	7	13					3				
Tot	al	5	1000		126-300	.420	41-124	.331	75-95	.789	52	114	166	33.2	86	1	71	54	8	41	368	73.6
Op	ponents	5	1000		128-288	.444	31-103	.301	78-104	.750	60	127	187	37.4	87	0	63	63	16	32	365	73.0

Team Statistics

	TTU	OPP
Scoring	368	365
Points per game	73.6	73.0
Scoring margin	+0.6	-
Field goals-att	126-300	128-288
Field goal pct	.420	.444
3 point fg-att	41-124	31-103
3-point FG pct	.331	.301
3-pt FG made per game	8.2	6.2
Free throws-att	75-95	78-104
Free throw pct	.789	.750
F-Throws made per game	15.0	15.6
Rebounds	166	187
Rebounds per game	33.2	37.4
Rebounding margin	-4.2	-
Assists	71	63
Assists per game	14.2	12.6
Turnovers	54	63
Turnovers per game	10.8	12.6
Turnover margin	+1.8	-
Assist/turnover ratio	1.3	1.0

Team Results

	realli Kesuits				
I	Date	Opponent	Score	Att.	
ĺ	02/20/2024	TCU	W	82-81	15098
	02/24/2024	at UCF	L	61-75	8711
	02/27/2024	Texas	L	69-81	15098
	03/02/2024	at West Virginia	W	81-70	11313
	03/05/2024	at Oklahoma St.	W	75-58	6023

BAYLOR • STATS

Game Records

ounic records												
Record	Overall	Home	Away	Neutral								
ALL GAMES	22-8	15-2	4-4	3-2								
CONFERENCE	11-6	7-2	4-4	0-0								
NON-CONFERENCE	11-2	8-0	0-0	3-2								

-	Score by Periods				
I	Team	1st	2nd	ОТ	тот
ı	Baylor	1129	1273	58	2460
١	Opponents	1003	1071	66	2140

Team Box Score

NI-	Diamer				Total		3-Poir	nt	F-Thre	ow		Reb	ounds									
NO.	Player	GP-GS	MIN	AVG	FG-FGA	FG%	3FG-3FGA	3FG%	FT-FTA	FT%	OFF	DEF	TOT	AVG	PF	DQ	Α	то	BLK	STL	PTS	AVG
4	WALTER, Ja'Kobe	30-30	950:42	31.7	125-327	.382	62-185	.335	128-154	.831	40	95	135	4.5	61	1	48	41	5	33	440	14.7
10	DENNIS, RayJ	30-30	1011:38	33.7	154-309	.498	34-92	.370	64-90	.711	13	103	116	3.9	73	2	203	103	1	42	406	13.5
11	BRIDGES, Jalen	30-30	936:49	31.2	119-258	.461	63-149	.423	55-66	.833	52	109	161	5.4	42	0	44	27	19	33	356	11.9
13	LOVE, Langston	23-0	576:31	25.1	83-180	.461	36-73	.493	53-67	.791	15	49	64	2.8	40	0	28	24	5	9	255	11.1
21	MISSI, Yves	29-27	668:36	23.1	123-197	.624	0-0	.000	75-123	.610	79	86	165	5.7	73	0	12	30	44	18	321	11.1
2	NUNN, Jayden	30-30	849:11	28.3	102-217	.470	44-95	.463	74-105	.705	9	70	79	2.6	63	2	63	44	13	37	322	10.7
15	OJIANWUNA, Josh	30-1	461:07	15.4	62-84	.738	0-1	.000	27-42	.643	47	51	98	3.3	68	0	9	30	3	13	151	5.0
12	GRIMES, Dantwan	12-0	100:32	8.4	18-30	.600	8-12	.667	12-15	.800	3	12	15	1.3	8	0	16	3	0	8	56	4.7
33	LOHNER, Caleb	30-0	257:17	8.6	25-45	.556	2-9	.222	11-14	.786	19	41	60	2.0	26	0	9	11	3	5	63	2.1
1	LITTLE, Miro	29-0	223:24	7.7	18-40	.450	9-23	.391	13-18	.722	7	32	39	1.3	29	0	19	14	0	5	58	2.0
23	TCHAMWA TCHATCHOUA, Jonathan	17-2	100:31	5.9	10-23	.435	3-9	.333	0-0	.000	6	17	23	1.4	9	0	5	9	3	1	23	1.4
20	SACKS, Austin	9-0	13:43	1.5	3-7	.429	3-7	.429	0-0	.000	1	1	2	0.2	2	0	1	4	0	0	9	1.0
Tea	am										51	45	96					22				
Tot	tal	30	6150		842-1717	.490	264-655	.403	512-694	.738	342	711	1053	35.1	494	5	457	362	96	204	2460	82.0
Op	ponents	30	6150		779-1714	.454	205-611	.336	377-519	.726	275	597	872	29.1	580	16	406	364	103	206	2140	71.3

Team Statistics

Team Results

	BAYLOR	OPP	Date	Oppon
Scoring	2460	2140	11/07/2023	vs Aub
Points per game	82.0	71.3	11/09/2023	John Bi
Scoring margin	+10.7	-	11/12/2023	Gardne
Field goals-att	842-1717	779-1714	11/14/2023	Kansas
Field goal pct	.490	.454	11/22/2023	vs Ore
3 point fg-att	264-655	205-611	11/24/2023	vs Flor
3-point FG pct	.403	.336	11/28/2023	Nicholl
3-pt FG made per game	8.8	6.8	12/02/2023	Northw
Free throws-att	512-694	377-519	12/05/2023	Seton
Free throw pct	.738	.726	12/16/2023	vs Mich
F-Throws made per game	17.1	12.6	12/20/2023	vs Duk
Rebounds	1053	872	12/22/2023	Mississ
Rebounds per game	35.1	29.1	01/02/2024	Cornel
Rebounding margin	+6.0		01/06/2024	at Okla
Assists	457	406	01/09/2024	BYU
Assists per game	15.2	13.5	01/13/2024	Cincini
Turnovers	362	364	01/16/2024	at Kan
Turnovers per game	12.1	12.1	01/20/2024	at Tex
Turnover margin	+0.1	12.1	01/27/2024	TCU
Assist/turnover ratio	1.3	1.1	01/31/2024	at UCF
Steals	204	206	02/03/2024	Iowa S
	6.8	6.9	02/06/2024	Texas
Steals per game			02/10/2024	at Kan
Blocks	96	103	02/13/2024	Oklaho
Blocks per game	3.2	3.4	02/17/2024	at Wes
Winning streak	3	-	02/20/2024	at BYU
Home win streak	2	-	02/24/2024	Housto
Attendance	133015	90060	02/26/2024	at TCU
Home games-Avg/Game	17-7824	8-11258	03/02/2024	Kansas
Neutral site-Avg/Game		5-7662	03/04/2024	Texas

Date	Opponent		Score	Att.
11/07/2023	vs Auburn	W	88-82	3028
11/09/2023	John Brown	W	96-70	9414
11/12/2023	Gardner-Webb	w	77-62	8037
11/14/2023	Kansas City	W	99-61	7903
11/22/2023	vs Oregon St.	w	88-72	1873
11/24/2023	vs Florida	W	95-91	1620
11/28/2023	Nicholls	w	108-70	7166
12/02/2023	Northwestern St.	W	91-40	8432
12/05/2023	Seton Hall	W	78-60	8269
12/16/2023	vs Michigan St.	L	64-88	13277
12/20/2023	vs Duke	L	70-78	18512
12/22/2023	Mississippi Val.	W	107-48	8794
01/02/2024	Cornell	w	98-79	7500
01/06/2024	at Oklahoma St.	Wot	75-70	6513
01/09/2024	BYU	w	81-72	7500
01/13/2024	Cincinnati	W	62-59	7500
01/16/2024	at Kansas St.	Lot	64-68	10055
01/20/2024	at Texas	L	73-75	11163
01/27/2024	TCU	Lot3	102-105	7500
01/31/2024	at UCF	W	77-69	8683
02/03/2024	Iowa St.	W	70-68	7500
02/06/2024	Texas Tech	W	79-73	7500
02/10/2024	at Kansas	L	61-64	16300
02/13/2024	Oklahoma	W	79-62	7500
02/17/2024	at West Virginia	w	94-81	12558
02/20/2024	at BYU	L	71-78	17978
02/24/2024	Houston	Lot	76-82	7500
02/26/2024	at TCU	W	62-54	6810
03/02/2024	Kansas	w	82-74	7500
03/04/2024	Texas	W	93-85	7500

RESULTS & GAME HIGH PERFORMERS

Game Records												
Record	Overall	Home	Away	Neutral								
ALL GAMES	21-9	14-2	4-6	3-1								
CONFERENCE	10-7	6-2	4-5	0-0								
NON-CONFERENCE	11-2	8-0	0-1	3-1								

Team	

ream Kesur	TS					
Date	Opponent		Score	Att.	High Points	High Rebounds
11/08/2023	Tex. A&M-Commerce	W	73-46	12930	(19) ISAACS, Pop	(12) WASHINGTON, Warren
11/12/2023	San Jose St.	W	56-42	10443	(15) CAMBRIDGE, Devan	(7) ISAACS, Pop
11/16/2023	A&M-Corpus Christi	W	73-64	11336	(17) MCMILLIAN, Chance	(14) WILLIAMS, Darrion
11/22/2023	vs Villanova	L	69-85	612	(16) ISAACS, Pop	(8) WASHINGTON, Warren
11/23/2023	vs UNI	W	72-70	400	(21) TOUSSAINT, Joe	(9) WILLIAMS, Darrion
11/24/2023	vs Michigan	W	73-57	802	(17) TOUSSAINT, Joe	(10) WILLIAMS, Darrion
					(17) CAMBRIDGE, Devan	
11/30/2023	at Butler	Lot	95-103	7893	(24) MCMILLIAN, Chance	(7) MCMILLIAN, Chance
12/06/2023	Omaha	W	87-58	10640	(22) WALTON, Kerwin	(12) WASHINGTON, Warren
12/12/2023	Oral Roberts	W	82-76	10280	(18) WASHINGTON, Warren	(12) WASHINGTON, Warren
12/16/2023	vs Vanderbilt	W	76-54	7219	(19) ISAACS, Pop	(7) TOUSSAINT, Joe
		•				(7) WASHINGTON, Warren
12/21/2023	UT Arlington	W	77-66	8940	(19) TOUSSAINT, Joe	(10) WASHINGTON, Warren
12/28/2023	Sam Houston	W	96-60	12271	(28) ISAACS, Pop	(8) WASHINGTON, Warren
01/01/2024	North Ala.	W	85-57	10048	(21) ISAACS, Pop	(7) JENNINGS, Robert
01/06/2024	at Texas	W	78-67	10641	(21) ISAACS, Pop	(5) TOUSSAINT, Joe
						(5) MCMILLIAN, Chance
01/09/2024	Oklahoma St.	W	90-73	14362	(24) ISAACS, Pop	(10) WILLIAMS, Darrion
01/13/2024	Kansas St.	W	60-59	14856	(12) TOUSSAINT, Joe	(8) WASHINGTON, Warren
01/17/2024	at Houston	L	54-77	7586	(18) WALTON, Kerwin	(9) WASHINGTON, Warren
01/20/2024	BYU	W	85-78	15098	(32) ISAACS, Pop	(9) WASHINGTON, Warren
01/27/2024	at Oklahoma	W	85-84	10890	(27) MCMILLIAN, Chance	(11) WILLIAMS, Darrion
01/30/2024	at TCU	L	78-85	6903	(25) ISAACS, Pop	(6) WASHINGTON, Warren
02/03/2024	Cincinnati	L	72-75	15098	(22) ISAACS, Pop	(7) WILLIAMS, Darrion
02/06/2024	at Baylor	L	73-79	7500	(18) TOUSSAINT, Joe	(5) MCMILLIAN, Chance
02/10/2024	UCF	W	66-59	13715	(13) WILLIAMS, Darrion	(13) WILLIAMS, Darrion
02/12/2024	Kansas	W	79-50	15098	(30) WILLIAMS, Darrion	(11) WILLIAMS, Darrion
02/17/2024	at Iowa St.	L	74-82	14267	(16) TOUSSAINT, Joe	(11) WILLIAMS, Darrion
02/20/2024	TCU	W	82-81	15098	(19) ISAACS, Pop	(7) LINDSAY, KyeRon
						(7) WILLIAMS, Darrion
02/24/2024	at UCF	L	61-75	8711	(19) WILLIAMS, Darrion	(11) WILLIAMS, Darrion
02/27/2024	Texas	L	69-81	15098	(17) ISAACS, Pop	(9) MCMILLIAN, Chance
03/02/2024	at West Virginia	W	81-70	11313	(21) TOUSSAINT, Joe	(9) WILLIAMS, Darrion
03/05/2024	at Oklahoma St.	W	75-58	6023	(19) ISAACS, Pop	(9) WILLIAMS, Darrion

	_		_	_									_
)	Е.	rn	۱D	חי	B۱	/ C1	ΓΛD	RTIN	16	ш	IN	CIII	D
١	ш	·u	m	v	υı	וכו	MI	יוווו	w	ы	ıΝ	LUI	Г

1. Isaacs • Cambridge • Toussaint • W. Washington • Darrion Willia	ms (6-2)
2. Isaacs • Toussaint • W. Washington • Darrion Williams • Walton	(12-4)
3 Isaacc - Touscaint - Darrion Williams - Walton - Jonnings	(3_3)

1/1 2

RECORD BREAKDOWN

At home	14-2
On Road	4-6
At Neutral Sites	3-1
Against Top-10 Opponent	1-2
Top-25 Matchup	4-3
Overtime Games	0-1
Double-Figure Margins	12-3
Games Decided by 10 Pts or Less	8-4
Games Decided by 5 Pts or Less	4-1
Games Decided by one possession	4-0

SCORING

CUKING	
Texas Tech Leads at Halftime	15-1
Texas Tech Trails at Halftime	5-8
Tied at Halftime	1-0
Texas Tech Scores Less Than 60	1-1
Texas Tech Scores 60-69	2-3
Texas Tech Scores 70-79	9-4
Texas Tech Scores 80-89	7-0
Texas Tech Scores 90+	2-1
Opponent Scores Less Than 50	2-0
Opponent Scores Less Than 60	9-0
Opponent Scores 60-69	4-0
Opponent Scores 70 -79	4-4
Opponent Scores 80-89	2-4
Innonent Scores 90+	0-1

HIGH/LOW SEASON PERFORMANCES

TTU High Scoring
TTU Low Scoring
Opponent High Scoring
Opponent Low Scoring
Largest Halftime Lead
Largest Halftime Deficit
Highest Halftime Points
Lowest Halftime Points

56 vs San Jose 103 - Butler 42 - San Jose 24, vs Commerce; 21 at Oklahoma State 24 vs. UT; 16 vs. BYU; 14 at Iowa State

96 vs. Sam Houston; 95 at Butler

48 vs. Sam Houston 22, vs. K-State & San Jose; 23 vs. Texas

McCasland selected to USA Basketball position

LUBBOCK, Texas — Texas Tech head coach Grant McCasland has been selected to join the 2024 USA Basketball Men's Junior National Team coaching staff. USA Basketball announced on Feb. 2 the 2024 USA Men's U18 National Team will be led by Arizona head coach Tommy Lloyd who will be assisted by McCasland and Notre Dame head coach Micah Shrewsberry.

"Being a part of USA Basketball is something you dream about growing up," McCasland said. "To represent our country coaching basketball is humbling and a great honor."

Coaching staff selections for the USA Men's U18 National Team were made by the USA Basketball Junior National Team Committee. All selections were approved by the USA Basketball Board of Directors.

Lloyd, McCasland and Shrewsberry will lead the Americans at the 2024 FIBA U18 Men's AmeriCup. The date and location of the tournament will be announced by FIBA at a later date.

McCasland is in his first season at Texas Tech. Previously, while the head coach at UNT, he led the Mean Green to three Conference USA titles (2020, 2021, 2022), their first NCAA Tournament victory and two postseason tournament championships (2018 CBI, 2023 NIT). He enters his first USA Basketball coaching assignment after serving as a court coach for the 2021 U19 National Team.

Lloyd took the reins at Arizona in 2021 and has led the Wildcats to record-breaking success. His 61 victories during his first two seasons set the NCAA record. In his first season with Arizona in 2022, Lloyd was named National Coach of the Year by NABC, USBWA and Associated Press. Lloyd was previously an assistant at Gonzaga University for 22 seasons. He will be serving his first USA Basketball head coaching assignment as he was a court coach for the 2022 USA Men's U18 National Team. He has previously served USA Basketball as a committee member.

"I can't imagine getting to work with better coaches than Tommy Lloyd and Micah Shrewsberry," McCasland said. "Both are amazing basketball minds and great leaders that genuinely care about people."

Shrewsberry is in his first season at Notre Dame after an accomplished career spanning the NBA and college ranks. Shrewsberry's coaching resume includes being the head coach at Pennsylvania State University (2021-23) and Indiana University South Bend (2005-07); and an assistant coach at Purdue (2019-21, 2011-13), Boston Celtics (2013-19), Butler University (2008-11), DePauw University (2001-03) and Wabash College (1999-00). He will also make his USA Basketball coaching debut but was previously a court coach for the 2023 U19 National Team.

The FIBA U18 Men's AmeriCup takes place every two years with the USA winning 10 gold medals, including six straight.

TEXAS TECH • NOTES

ASSOCIATED PRESS TOP 25 - MARCH 4, 2024							
RANK	TEAM	REC.	POINTS	PREV.			
1	Houston (52)	26-3	1539	1			
2	UConn (6)	26-3	1462	3			
3	Purdue (4)	26-3	1459	2			
4	Tennessee	23-6	1364	4			
5	Arizona	23-6	1252	6			
6	Iowa State	23-6	1212	8			
7	North Carolina	23-6	1201	9			
8	Marquette	22-7	1056	5			
9	Duke	23-6	1051	10			
10	Creighton	22-8	983	12			
11	Baylor	21-8	901	15			
12	Illinois	22-7	834	13			
13	Auburn	22-7	746	11			
14	Kansas	21-8	723	7			
15	Kentucky	21-8	711	16			
16	Alabama	20-9	592	14			
17	South Carolina	24-5	579	18			
18	Washington State	23-7	484	19			
19	Gonzaga	24-6	396	23			
20	BYU	21-8	343	NR			
21	San Diego State	22-7	338	20			
22	Utah State	24-5	285	22			
23	Saint Mary's	24-7	268	17			
24	South Florida	22-5	154	25			
25	Dayton	22-6	50	21			

Others receiving votes: Nevada 42, Florida 39, Boise St. 26, Texas 10, Texas Tech 10, Indiana St 9, Appalachian St 6, New Mexico 5, FAU 4, James Madison 4, Princeton 3, Michigan St. 2, Villanova 2, Colorado St. 2, McNeese St. 2, Richmond 1.



Big 12 Players of the Week

Player:

Nov. 13: Ja'Kobe Walter, BU, G, Fr.

Nov. 20: Hunter Dickinson, KU, C, Sr. Nov. 27: Kevin McCullar Jr., KU, G, Gr.

Dec. 4: Emanuel Miller, TCU, F, Sr.

Dec. 11: Arthur Kaluma, K-State, F, Jr.

Dec. 18: Micah Peavy, TCU, G, Sr.

Dec. 28: RaeQuan Battle, WVU, G, Sr.

Jan. 2: Pop Isaacs, TTU, G, So. & RaeQuan Battle, WVU, G, Sr.

Jan. 8: Hunter Dickinson, KU, C, Sr.

Jan. 15: Emanuel Miller, TCU, F, Sr.

Jan. 22: Jamal Shead, UH, G, Sr.

Jan. 29: Emanuel Miller, TCU, F, Sr.

Feb. 5: Hunter Dickinson, KU, C, Sr.

Feb. 12: Dylan Disu, UT, F, Gr.

Feb. 19: Jayden Nunn, BU, G, Jr.

Feb. 26: Jamal Shead, UH, G, Sr.

Newcomer:

Nov. 13: Hunter Dickinson, KU, C, Sr.

Nov. 20: Hunter Dickinson, KU, C, Sr.

Nov. 27: RayJ Dennis, BU, G, Sr. & Jaylin Sellers, UCF, G, Jr.

Dec. 4: Chance McMillian, TTU, G, Sr.

Dec. 11: Keshon Gilbert, ISU, G. Jr.

Dec. 18: Max Abmas, UT, G, Gr.

Dec. 28: RaeQuan Battle, WVU, G, Sr.

Jan. 2: Keshon Gilbert, ISU, G, Jr. Jan. 8: Hunter Dickinson, KU, C, Sr.

Jan. 15: Max Abmas, UT, G, Gr.

Jan. 22: Arthur Kaluma, K-State, F, Jr.

Jan. 29: Chance McMillian, TTU, G, Sr.

Feb. 5: Max Abmas, UT, G, Gr.

Feb. 12: Yves Missi, BU, C, Fr.

Feb. 19: Jayden Nunn, BU, G, Jr.

Feb. 26: Arthur Kaluma, K-State, F, Jr.

Preseason Freshman of the Year: Ja'Kobe Walter, Baylor

Preseason All-Big 12 Team

2023-24 RIG 12 PRESEASON POLI

RANK	TEAM	POINTS
1.	Kansas (12)	168
2.	Houston (2)	153
3.	Texas	143
4.	Baylor	137
5.	TCÚ	113
6.	Kansas State	106
7.	Iowa State	95
8.	Texas Tech	80
9.	West Virginia	70
10.	Oklahoma State	57
11.	Cincinnati	55
12.	Oklahoma	54
13.	BYU	29
14.	UCF	14
BIG 12 PR	ESEASON AWARDS	
Preseason	Player of the Year: Hunter Dickinson, Kansas	
Preseason	Newcomer of the Year: Hunter Dickinson, Kansas	

GAME INFORMATION

Matchup: No. 11 Baylor (22-8, 11-6) at Texas Tech (21-9, 10-7)

Location: Lubbock, Texas

Venue: United Supermarkets Arena

Tip: 5 p.m., Saturday, March 9, 2024

TV: ESPN2

TV CALL: Rich Hollenberg (play-by-play), Adrian Branch (analyst)

RADIO (Texas Tech Sports Network): 97.3 Double T FM

RADIO CALL: Geoff Haxton (play-by-play), Chris Level (analyst)



257N 2

LUBBOCK, Texas – Texas Tech is on a two-game winning streak and looks to even its season series against No. 11 Baylor when it hosts the regular-season finale at 5 p.m. on Saturday at United Supermarkets Arena.

The Red Raiders (21-9, 10-7 Big 12) are coming off road wins at Oklahoma State and West Virginia while the Bears (22-8, 11-6 Big 12) have won three straight with victories over TCU, Kansas, and Texas. The teams are playing a month after meeting in Waco on February 6 with Baylor taking a 79-73 win at Foster Pavilion. BU has won four in a row in the series and seven of the last 10 with the Red Raiders sweeping the season series during the 2022 conference schedule. Historically, Tech is 82-64 all-time in the series and owns a 47-22 advantage in Lubbock.

"There's a lot of opportunity in this game," Texas Tech coach Grant McCasland said. "They're the best offense in the league right now and are sharing the ball and getting to the free-throw line. They are playing as good as anyone in our league. It'll be an

Pop Isaacs is leading Tech with 15.9 points per game after scoring 19 at Oklahoma State, while Darrion Williams is third in the Big 12 and leads the team with 7.5 rebounds per game following going for 18 points, nine rebounds, and a career-high five steals in the win over the Cowboys. Joe Toussaint led Tech last Saturday with 21 points at West Virginia and comes into the final game of the regular season leading the team with 4.4 assists and 1.4 steals per game. Warren Washington has missed six of the last seven games due to illness and injury but leads the team with 1.5 blocks per game to go along with 9.9 points and 7.4 rebounds. Chance McMillian leads the reserves with 10.5 points per game and is only 24 points from being the third Red Raider on the roster to reach the 1,000-point milestone. Toussaint led Tech with six assists at OSU to reach 500 assists in his career. Tech is 14-2 at home overall this season and 6-2 in Big 12 games in Lubbock. The final home game of the season will be senior day for Toussaint and Warren Washington along with student managers Beau Martin, Jake Hirst, Tye Scogin and Marlei Burrowes. Tech has had three straight sell-out crowd and five for the season. The program is averaging 12,832 fans for the season which ranks 24th nationally and fourth in the Big 12. Though limited, tickets for the Texas Tech-Baylor game do remain available at this link.

The Red Raiders enter the final game of the regular season tied with Kansas for fourth in the Big 12 standings, while Baylor is third. No. 1 Houston tops the standings with a 14-3 record while No. 6 lowa State is second at 11-6. Behind Tech and KU is BYU and TCU at 9-8 with one game to play. The top four seeds will get a bye at the 2024 Phillips 66 Big 12 Championship which is from Tuesday-Saturday at the T-Mobile Center in Kansas City.

"I'm not using any energy on trying to figure out anything past how we win the game on Saturday," McCasland said. "How we get better on a Thursday afternoon. Because that will have a positive impact on the direction of our program."

RED RAIDER REPORT

- Grant McCasland's inaugural roster at Texas Tech has 13 players on it with five returners and eight newcomers... McCasland was named the 19th head coach in program history on March 31, 2023, after leading North Texas for six season, culminating in winning the 2023 NIT Championship... He is currently in his 10th season as an NCAA head coach and has a 232-98 overall record with head coaching experiences at Midwestern State, Arkansas State, and North Texas... He was also an assistant at Baylor from 2011-16 and won the 2007 NJCAA National Championship in his first head coaching role leading Midland College... McCasland matched Bob Knight for the best 20-game start (16-4) for a Tech head coach... McCasland has joined Mark Adams (2021-22) and Knight (2001-02) as the only two coaches in program history with 20-plus wins in their first seasons... Adams won 27 games in his first season and led Tech to the 2022 NCAA Sweet 16 while Knight won 23 games in his first season
- Texas Tech leads the Big 12 and is now 16th nationally with a 77.8 percentage at the free-throw line after going 12-for-13 (92.3%) at Oklahoma State, 6-for-8 at WVU, 20-for-26 (76.9%) against Texas, 13-for-20 (65.0%) at UCF, 24-for-28 (85.7%) against TCU, 18-for-22 (81.8%) at lowa State in recent games... The percentage at OSU was the third time this season Tech has shot over 90% at the free-throw line as a team... The eight free throws at WVU was the first time this season that the Red Raiders have not shot double-digit free throws... The previous low for attempts was in Big 12 games was the home win over UCF and road loss at Houston where they took only 15... Tech has shot over 80 percent at the line in 15-of-30 games this season... Tech has made 10 or more free throws in 27 of 30 games... The 24 makes against TCU matched a season-high the team also had in the opener against Texas A&M-Commerce and the 20 makes against the Longhorns was the fourth time with 20 or more... The program record is 75.6 percent for a season — coming in 2004-05
- Texas Tech is currently 14-2 at home, 3-1 in neutral-court games, and 4-6 in true road games with ranked road wins at No. 11 Oklahoma, No. 20 Texas on January 6 to begin Big 12 play and in the past two games at West Virginia and Oklahoma State... For the program, the 2022-23 team went 18-0 at home to establish the best home record in program history Tech is currently 2-0 in March after it went 3-5 in February, highlighted by a 79-50 win over Kansas but ending with losses at UCF and then the Longhorns... The Red Raiders were 6-2 in January, 5-0 in December, and 5-2 in November
- Tech has made 9 or more 3-pointers in 14 of 30 games this season after going 7-for-21 (33.3%) at OSU and 13-for-31 (41.9%) at West Virginia (7-for-15 in second half) in the past two games... The Red Raiders were 14-for-28 at TCU in the first matchup against the Horned Frogs for their best 3-point shooting in Big 12 play so far... Tech made 10 3-pointers in its win over Kansas but had made 8 or less in four straight games before its 13 in Morgantown... The Red Raiders had a season-high 15 against Sam Houston in non-conference play... The 15 3-pointers against Sam Houston matched the second most in program history and fell just one shy of the program record of 16 3-pointers which has happened three times – most recently against Kansas in 2019... The Red Raiders are now 259-for-712 (36.4%) for the season on 3-pointers which ranks second in the Big 12 behind only Baylor (40.3%)... Tech is also third in the Big 12 by making 8.6 3-pointers per game going into the final game of the regular season
- Tech is third in the Big 12 with only 10.8 turnovers per game after having 14 at OSU but only eight at WVU and nine

TEXAS TECH • NOTES

- against the Longhorns... The fewest turnovers this season was four in the home win over Oklahoma State... Tech has had less than 10 turnovers in 14 games this season, including only six in the win over BYU and then eight against Kansas... The most turnovers came at Iowa State with 16
- Tech has held four Big 12 opponents below 60 points this season with its 75-58 win at Oklahoma State, the 60-59 victory over Kansas State, 66-59 home win over UCF, and the 79-50 victory over Kansas... Tech is 16-0 when holding opponents to 70 points or fewer this season
- Tech is 2-3 record against first-year Big 12 opponents with wins over UCF and BYU along with losses to Houston, Cincinnati, and at UCF
- Historically, the 20-game start with a 16-4 record was the best for the program since starting the 2003-04 season with the same record... The 1995-96 team was 19-1 for the best start and went 30-2 overall... The James Dickey team was 30-1 before falling to Georgetown in the 1996 Sweet 16 in Atlanta
- Comebacks: Texas Tech has now won five games this season and four in Big 12 games when trailing by double digits...

 The biggest comeback came after it trailed by as many as 17 points against BYU and was down 48-32 at halftime before storming back for the win... Tech trailed 20-4 to start at WVU and was down six at halftime before winning in Morgantown for the biggest road comeback (16 points)... Tech had an 11-point halftime deficit against Kansas State in a win and a nine-point hole in the second half at Oklahoma to give them three second-half comebacks in Big 12 play where they were down at least nine points... In non-conference play in the Bahamas, Tech trailed by 15 against Northern lowa before coming back for a win... The 16-point halftime comeback against BYU was the largest for the program since coming back from a 17-point halftime deficit (and as many as 23 points) against lowa State last season... This season, Tech trailed UNI by as much as 15, Kansas State by 12, BYU by 17, 10 against TCU, and 16 at WVU
- Tech is 3-0 in one-point decisions with the 82-81 win over TCU, earning an 85-84 win at Oklahoma, and the 60-59 win over
 K-State on Jan. 13 which was its first one-point win of the season... The Red Raiders are 4-1 in games decided by five points
 or less with the only loss coming in a 75-72 loss to Cincinnati at home
- In Big 12 weekly awards, McMillian was named the Big 12 Newcomer of the Week for the second time this season after his 27 points at Oklahoma... He earned the honor for the first time on December 4 after his 24-point performance at Butler where he made eight 3-pointers... Isaacs was named the Big 12 Player of the Week on January 2 for his 28-point performance against Sam Houston
- Tech has now been led in scoring by seven different players in its 30 games after Isaacs led the team for the 13th time with his 19 points at OSU after Toussaint led the team for the seventh time with his 21 points at West Virginia... Williams had 13 points and led the team for the first time in the home win against UCF before his 30-point performance against Kansas... Williams led Tech for the third time this season with 19 points at UCF last Saturday... McMillian has led Tech in scoring in three games after his career-high 27 points at Oklahoma... He also led Tech with 24 points at Butler and 17 points in the win over Texas A&M-Corpus Christi... Warren Washington was the sixth different leading scorer after he had his game-high 18 points against Oral Roberts in non-conference play following Walton scoring his career-high 22 points against Omaha a game
- From last season to this, the Red Raiders returned Lamar Washington, Pop Isaacs, D'Maurian Williams, Kerwin Walton, and Robert Jennings who are each in their second season in the program... Tech returned only 25.4 percent of its scoring from last season with eight departures from last year's roster... Isaacs is Tech's leading returning scorer after going for 11.5 points per game as a true freshman in 25 games played last season
- The list of newcomers includes five players from the transfer portal in Devan Cambridge (Arizona State), Chance McMillian (Grand Canyon), Joe Toussaint (West Virginia), Darrion Williams (Nevada), and Warren Washington (Arizona State)... All five players signed out of the transfer portal played on teams that advanced to the 2023 NCAA Tournament... The transfer portal additions had a combined 492 games of experience and 3,454 points scored coming into the season
- Cambridge suffered a season-ending knee injury in the win over Omaha on December 6 and will miss the remainder of
 the year... A starter in all eight games before the injury, Cambridge will have the option after the season to file a medical
 hardship through the Big 12... He averaged 10.5 points and 4.5 rebounds for the Red Raiders and is currently at 983 points
 and 515 rebounds in his career
- Tech has had only three different starting lineups this season... The starting lineup for the opening eight games was: Cambridge, Isaacs, Toussaint, Warren Washington, Darrion Williams... Kerwin Walton has started since Cambridge's injury, making his first start this season against Vanderbilt... The starting lineup of Isaacs, Toussaint, Warren Washington, Darrion Williams, and Walton is currently 12-4 together with their only losses coming in Big 12 road games at Houston and TCU before the home defeat to Cincinnati... Robert Jennings started in place of Warren Washington at Baylor due to illness and against lowa State, TCU, Texas, West Virginia, and Oklahoma State with his foot injury... The Red Raiders are 3-3 without Washington in the lineup
- Toussaint scored in double figures in the first eight games of the season before finishing with nine points against ORU for his
 longest double-figure scoring streak of the season... Jarrett Culver began the 2018-19 season with 13 straight doublefigure scoring games for the previous long to start a season
- Showing team balance, Tech matched a season-best with five players in double-figures against Oklahoma State with Isaacs (24), Washington (16), Walton (16), Williams (14), Toussaint (13) - it was the first time all five starters scored in double figures... Tech established a season-high with five players in double-figure scoring for the first time at Butler with McMillian (24), Isaacs (18), Toussaint (18), Cambridge (16), Warren Washington (10)
- A season-high 11 players scored in the opener against Texas A&M-Commerce... Tech had three players score in double figures at Oklahoma State — Isaacs (19), Williams (18), McMillian (14)
- Darrion Williams was McCasland's first signee on April 21, 2023, followed by Chance McMillian (April 25, 2023), Warren Washington (May 15, 2023), Eemeli Yalaho (May 23, 2023), Devan Cambridge (July 6, 2023), Joe Toussaint (July 6, 2023)
- Cambridge and Toussaint were both officially announced on July 6, 2023, to complete the roster... Six players were signed by McCasland and staff in the off-season
- Eight players have made their Texas Tech debut this season, including most recently with Jack Francis and KyeRon Lindsay
 who played for their first time this season against Omaha
- Tech is a team comprised of 5th-year seniors (3), seniors (3), sophomores (6), and freshmen (1)
- Tech has players from Texas (3), California (3), Arizona (1), Minnesota (1), Nevada (1), New York (1), Oregon (1), Tennessee (1), Finland (1)

Double-Figure Scoring	2023-24	NCAA
Warren Washington	12	56
Joe Toussaint	21	47
Devan Cambridge	4	44
Chance McMillian	15	45
D'Maurian Williams	0	40
Pop Isaacs	23	39
Darrion Williams	17	28
Kerwin Walton	10	26
Lamar Washington	0	2
KyeRon Lindsay	0	2
Robert Jennings	2	2
Eemelie Yalaho	0	0
Jack Francis	0	0
Double-Figure Rebounding	2023-24	NCAA
Darrion Williams	9	20
Warren Washington	5	18
Devan Cambridge	0	7
D'Maurian Williams	0	1
KyeRon Lindsay	0	1
Chance McMillian	0	0
Joe Toussaint	0	0
Pop Isaacs	0	0
Kerwin Walton	0	0
Lamar Washington	0	0
Robert Jennings	0	0
Eemelie Yalaho	0	0
Jack Francis	0	0
Double-Doubles		
Warren Washington	2	11
Darrion Williams	8	9
Devan Cambridge	0	5
D'Maurian Williams	0	1
KveRon Lindsav	0	1
Chance McMillian	0	0
Joe Toussaint	1	2
Pop Isaacs	0	0
Kerwin Walton	0	0
Lamar Washington	0	0
Robert Jennings	0	0
Eemelie Yalaho	0	0
Jack Francis	0	0
20+ Scoring		
Pop Isaacs	7	9
Joe Toussaint	3	5
Chance McMillian	2	4
Warren Washington	0	3
Devan Cambridge	0	2
Kerwin Walton	1	1
Darrion Williams	1	1
D'Maurian Williams	0	1
KyeRon Lindsay	0	0
Lamar Washington	0	0
Robert Jennings	0	0
Eemelie Yalaho	0	0
Jack Francis	0	0

DARRION WILLIAMS scored in double-figures for the ninth straight game and the 17th time this season after going for 18 points at Oklahoma State along with adding nine rebounds and a career-high five steals... He has now led the team in rebounding in 13 of 30 games this season... Williams is averaging 11.4 points, 7.5 rebounds, 2.4 assists, and 1.2 steals per game... He ranks third in the Big 12 in rebounding and is second in the conference with eight double-doubles... Against WVU, Williams played all 40 minutes and was 3-for-4 on 3-pointers, finishing with 17 points, nine rebounds, and four assists... In the past five games, Williams is averaging 16.8 points and 8.2 rebounds per game... A sophomore who transferred from Nevada, Williams was named the Associated Press National Player of the Week on February 20 for his historic performance seven games ago against Kansas where he was 12-for-12 from the field, 4-for-4 on 3-pointers and added 11 rebounds in the 79-50 win on February 12... In Orlando, he led Tech with 19 points and 11 rebounds at UCF where he played all 40 minutes for the first time this season... He is third in the Big 12 with 226 total rebounds... From Sacramento, California, Williams also contributed 14 points and seven rebounds in the win over TCU to continue the double-figure scoring streak that started with 17 points at Baylor. . . He recorded his third straight double-double of the season with 12 points and 11 rebounds at lowa State... A starter in all 30 games this season and 60 of the 63 in his career, he played his freshman season at Nevada before becoming McCasland's first signee... He has led the Red Raiders in scoring in three games after not leading the team in scoring production in the first 22 games... His 12-for-12 shooting performance is the best in Texas Tech program history and tied the Big 12 record with Oklahoma State's Marshall Moses who was 12-for-12 in a game at Tulsa in 2010... He was only three makes away from the NCAA record from Clifford Rozier who was 15-for-15 for Louisville in 1983... He opened the game at lowa State with two makes, pushing his streak to 15 straight makes after he also made his last shot attempt in the win against UCF before the 12-for-12 game against KU... For the Tech program, Greg Lowery had the previous best with an 11-for-11 performance against Rice in 1970... Jarrett Culver was 12-for-13 against ACU in 2018 for the most recent 12-make game... Williams is shooting 118-for-241 (49.0%) from the field... His four 3-pointers against KU matched a career-high that he had last season while playing for Nevada in the NCAA Tournament against Arizona State... Williams had his fifth double-double of the season when he led Tech in scoring with 13 points and 13 rebounds in the first matchup against UCF... His 13 points against UCF at home were the first time he's led the Red Raiders in scoring this season . . . He had scored in single digits in five straight games before his 17 points at Baylor where he went 6-for-9 from the field, 2-for-3 on 3-pointers, and 3-of-4 at the free-throw line... At 6-foot-6, he had a career-high 14 rebounds against Texas A&M-Corpus Christi in non-conference play... Going into his 64th career game, Williams has 595 points, 466 rebounds, 163 assists, and 84 steals... He recorded his fourth double-double of the season after going for 14 points, 10 rebounds, and four assists in the win over Oklahoma State after his third double-double with 15 points and 10 rebounds in the win over ORU... Williams had recorded his second double-double of the season and third of his career after going for 13 points and 10 rebounds in the win over Michigan... Against Michigan, he had a season-high three 3-pointers which was just shy of his career-best of four 3-pointers in a game last season against Arizona State in the NCAA Tournament... He recorded the first double-double of the season for Texas Tech and the second in his career by going for a career-high 14 rebounds and adding 10 points in the win over Corpus Christi... Williams began his Tech career with 14 points and seven rebounds in the season-opening win over Commerce... Last season, he earned Mountain West Freshman of the Year while playing at the University of Nevada after earning Nevada Gatorade Player of the Year following his senior year of high school at Bishop Gorman... He transferred to Tech before the summer after averaging 7.6 points and 7.3 rebounds per game as a freshman... He also had 90 assists, 47 steals, and 11 blocks in his first collegiate season... His freshman-year report saw him record 11 games with double-figure rebounds, 11 games with double-figure scoring, and one double-double... Williams started against Texas A&M in Tech's exhibition game and finished with six points and two rebounds in 17 minutes . . . In the scrimmage against UTEP, he had 14 points . . . Last season, Williams was 91-for-220 (41.4%) from the field and 35-of-98 (35.7%) on 3-pointers... The Athletic had Williams as the 14th best available transfer while ESPN put him at No. 43 on its 2023-24 transfer list... His eight double-doubles are the most in a single-season for Tech since Zach Smith also had eight in the 2016-17 season... The single-season record is 20 which was set by Tony Battie in 1996-97

POP ISAACS led Tech with 19 points at Oklahoma State and is currently sixth in the Big 12 with 15.9 points per game... In Waco, Isaacs had 11 points with and five assists... Through 30 games and 32.8 minutes per game, he is also fifth in the conference with 476 total points this season and tops the Big 12 with 419 total shot attempts... Along with his scoring, Isaacs is averaging 3.6 assists per game with 17 games this season of four or more following five assists at OSU and WVU... Isaacs had been limited to single-digit scoring in the previous three games before his 19 against TCU at home following a streak of 13 straight games in double-figures... The 13-game scoring streak started with 19 points against Vanderbilt on December 16, 2023, in Fort Worth and had seven games of 20-plus point performances in it and was capped with 11 points at Baylor – before 7 against UCF and Kansas... At the free-throw line, he's currently 115-for-136 (84.6%) which ranks 8th in the Big 12... At WVU, he did not attempt a free throw which was only the second time this season he did not (previous against UNI)... His career free-throw percentage is at 85.9% with him going 158-for-184 at the line in his two seasons after a 3-for-3 showing against the Cowboys... He also has a 1.43 assist-to-turnover ratio which is 20th in the Big 12 after having five assists and four turnovers at OSU... The 13-game streak of double-figure scoring is his career best after having a streak of seven last season as a freshman . . . For the program, Jarrett Culver had two streaks in his sophomore season — one of 13 games before finishing the year with 24 straight double-figure scoring performances...Isaacs currently has scored in double figures in 23 games this season and in 39 of his 55 career games played... Isaacs went off for 24 points with four 3-pointers in the win over Oklahoma State for his fourth straight game with 20 points or more points before scoring 10 points in the win over K-State to break that 20+ streak... A starter in all 30 games, he has 21 games with three assists or more... He also led Tech with 21 points at Texas in its Big 12 opener where he surpassed the 500-point career milestone after going 7-for-15 from the field, 3-for-5 on 3-pointers, and shooting 4-for-4 at the free-throw line... A sophomore from Las Vegas, Isaacs was named the Big 12 Player of the Week for the first time in his career after going off for his previous career-high 28 points in the win over Sam Houston on December 28 before also leading Tech with 21 points on New Year's Day against North Alabama to conclude non-conference play. . . Against Sam Hou ston, Isaacs made five 3-pointers for the fourth time in his career — including last season at Texas when he scored 23 points as a freshman against the Longhorns... In his second season at Tech, Isaacs also had 18 points and four assists at Butler, including hitting the game-tying layup as time expired in regulation to force overtime... Proving to be a clutch player for the Red Raiders, Isaacs also hit the game-winner against UNI with 0.8 on the clock and finished with 18 points and four 3-pointers for the second straight game in the Bahamas... In the preseason, Isaacs also went off for 30 points after going 6-for-10 on 3-pointers in the exhibition win over Texas A&M where he also led the team with three steals... Last season, he made 62 3-pointers (37.8%), including making five 3-pointers in games against Nicholls, TCU, and Texas... Isaacs scored a previous career-high 24 points in the non-conference game against Nicholls and also had 23 points at Texas after he went off by making 5-of-9 3-pointers against the Longhorns.. Isaacs made 24 starts last year and earned Big 12 All-Freshman Team honors during his first season at Tech where he averaged 11.5 points, 2.7 assists, 1.1 steals and 2.0 rebounds per game... He finished third in scoring among freshmen in the Big 12 and was fourth throughout the conference by averaging 2.5 made 3-pointers per game... Isaacs has led the Red Raiders in scoring 13 times this season and goes into the game against the Bears with 763 points and 127 3-pointers made JOE TOUSSAINT matched a season-high with 21 points at West Virginia and also added a team-high seven assists and three steals... Averaging 12.4 points and team-highs with 4.4 assists and 1.4 assists, Toussaint has started all 30 games for the Red

Raiders and is coming off a game at Oklahoma State where he had six assists, five steals, and eight points... He led Tech with

games against his performance at WVU... A fifth-year senior from the Bronx, he has 1,164 points, 500 assists, and 182 steals

18 points and six assists at Baylor in the first meeting between the two teams... Toussaint has seven or more assists in five

LBK to LA: Texas Tech legend Darvin Ham was named the Los Angeles Lakers head coach on June 3, 2022 after he had helped lead Milwaukee to the 2021 NBA Championship the previous season. Ham, who became an iconic Red Raider nationally by ripping down a rim in the 1996 NCAA

LBK to LA: Texas Tech legend Darvin Ham was named the Los Angeles Lakers head coach on June 3, 2022 after he had helped lead Milwaukee to the 2021 NBA Championship the previous season. Ham, who became an iconic Red Raider nationally by ripping down a rim in the 1996 NCAA Tournament and winning the 1996 NCAA Slam Dunk Contest, played in the NBA from 1996-2005 and was on the Detroit Pistons' 2004 NBA Championship team. Ham was an Atlanta Hawks assistant coach from 2013-18 and had been on the Bucks sideline since the 2018 season where he was the lead assistant. He recently completed his bachelor's degree, earning his Texas Tech degree in 2019 – 23 years after beginning his professional basketball career.



Mac McClung is presented the trophy by Julius Erving after he won the 2024 NBA Dunk. McClung played at Tech during the 2020-21 season.



RED RAIDERS IN THE NBA / G-LEAGUE

Adonis Arms — Memphis Hustle Chris Clarke — Delaware Blue Coats Jarrett Culver — Rio Grande Valley Vipers De'Vion Harmon — Westchester Knicks Mac McClung — Osceola Magic Kevin Obanor — Toronto 905 Jahmi'us Ramsey — Oklahoma City Blue Zhaire Smith — Cleveland Charge Davion Warren — Long Island Bryson Williams — Ontario Clippers in his career and is third among all active NCAA players with 162 games played... Toussaint has led Tech in scoring seven times this season... He is currently 8th in the Big 12 with a 2.03 assist-to-turnover ratio with only one turnover against UCF, TCU, Iowa State and KU... Against TCU on Jan. 30, Toussaint had a Big 12-high nine assists... A clutch player for the Red Raiders, Toussaint made a tough inside shot and added a free throw with 30 seconds remaining for the game-winning points against K-State in a game where he led the Red Raiders in scoring with 12 points... Toussaint reached the 1,000-point milestone against Oklahoma State where he finished with 13 points... Tech's team leader with 33.4 minutes per game, Toussaint is 106-for-124 (85.5%) at the free-throw line which is fifth in the Big 12 after he went 2-for-2 at OSU... He is also 7th in the Big 12 with 132 total assists after his 21st game with three or more this season and 81st in his career. . . Toussaint has scored in double figures in 21 of 30 games this season, including the first eight of the season and then the first three Big 12 games... Toussaint had a career-high 12 assists and scored 18 points for his first double-double of the season in the overtime loss at Butler in the Big 12-Big East Battle... To begin the season, he scored the first four points of Tech's season in the opener against Texas A&M-Commerce and finished with 10 points to go along with three rebounds and an assists in his Tech debut... A 6-foot guard, he is in his fifth and final season of college basketball after playing his first three seasons at lowar and then last year at West Virginia... The New Yorker played against Texas Tech four times as an opponent in his career, including three times last season while at WVU and once while at lowa in 2019... He scored his career-high 22 points against the Red Raiders in Lubbock after making a career-high 12 free throws and has now scored 20 or more four times in his career (two times this season)... He had his first career double-double with 11 assists and 11 points against Alabama State back on Nov. 18, 2021, while playing at lowa... Toussaint played at WVU last season where he averaged 9.4 points and had 89 assists... In the preseason, he started against Texas A&M in the exhibition game, finishing with a team-high seven assists and having six points and three rebounds in 36 minutes of play... Toussaint's 21 games this season in double figures is only behind Isaacs and now has him with 47 double-figure scoring games in his career... His points-assist double-double at Butler was the first for Tech since John Roberson had 12 points and 12 assists against lowa State in 2011

WARREN WASHINGTON missed his sixth game of the season by not playing at Oklahoma State with a foot injury that has had him out three straight games and in five of the last six... Washington returned to the starting lineup in Orlando after he had missed the previous two games against TCU and at lowa State with a foot injury but was limited to 12:34 of playing time and finished with two rebounds and did not score... Before the injury, he went for 11 points, six rebounds, and had one blocked shot in the win over Kansas... He is now averaging 9.9 points, 7.4 rebounds, 1.8 assists, and 1.5 blocks per game... Washington missed his first game of the season at Baylor due to illness but returned with force, going for 11 rebounds, 10 points, and two blocked shots in the home win over UCF. . . Washington has started 24 of 29 games for Tech this season... He currently is third in the Big 12 with 1.5 blocks per conference game and is fourth in rebounding within the conference... A 7-foot senior from California, Washington produced a season-high 19 points and added nine rebounds in the win over BYU... He has led Tech in rebounding 11 times... Washington went for 11 points and eight rebounds in the win over K-State, reaching the 1,000-point career milestone and boosting his season average to 10.0 ppg. for the first time this season... He had scored in double-figures for a season-best four straight games before falling four short in Houston but has now had 12 double-figures scoring performances this season and 56 in his career. . . Washington now has 1,078 points, 747 rebounds, and 149 blocked shots in 133 games played... The tallest Red Raider on the roster, he had made 11 straight shots — dating back to a dunk against Sam Houston midway through the second half before going 5-for-5 from the field in the games against North Alabama and Texas before shooting 7-for-10 against Oklahoma State and going 5-for-8 against K-State... He's currently shooting 101-for-163 (62.0%) from the field for the season and 418-for-711 (58.8%) for his career... McCasland's third signee, he recorded his first double-double of the season and 10th of his career with a season-high 18 points and 12 rebounds in the win over Oral Roberts... His 12 rebounds against ORU were the third time this season he had 12 rebounds in a game, including in the season-opener against Commerce and then against Omaha... Washington recorded a season-high four blocked shots for the first time against Villanova at Battle 4 Atlantis where he also had eight rebounds... In his sixth year of college, he has also played at Oregon State, Nevada, and Arizona State before making Texas Tech his final destination in his collegiate career. . . An Escondido, California native, he has 18 double-figure rebounding games, and a team-best 11 double-doubles through those 133 games in his career. . . He is coming off a season at Arizona State where he averaged 9.2 points and 6.9 rebounds and earned Pac-12 All-Defensive Team honors... Washington started for the Red Raiders in the exhibition win over Texas A&M, finishing with a team-high seven rebounds but not scoring... In a scrimmage against UTEP, Washington led Tech with 16 points after going 7-for-9 from the field... His career resume includes a career-high 21 points in games against Wyoming and Southern Cal and a 14-rebound performance against Texas Southern last season while at ASU... Washington has 149 career blocks with at least one in every game this season except against Commerce, K-State, TCU, Cincinnati, and at UCF — he had a career-high five blocks last season against San Diego and had a season-best four blocks against North Alabama and Villanova

KERWIN WALTON leads the Big 12 by shooting 47.5 percent (56-for-118) on 3-pointers this season and is 14th in the conference with 1.93 3-pointers per game... A starter in 22 straight games, he falls below the 2.5 made 3-pointers per game minimum set by the NCAA which has Dayton's Koby Brea topping the nation at 49.4%... He scored 18 points at UCF after going 4-for-9 on 3-pointers for his eighth game this season with three or more 3-pointers and his sixth game with four or more... A senior who is in his second season at Tech after playing two at North Carolina, Walton is averaging 8.3 points per game this season after he also went for 14 points with three 3-pointers against TCU... He had 12 points against UCF in the first matchup in Lubbock after going 4-for-5 on 3-pointers before making two 3s against Kansas and finishing with eight points in the win... At Houston, he went 6-for-9 on 3-pointers and led Tech with 18 points against the Cougars for his top Big 12 performance this season... A senior from Hopkins,

Minnesota, he has played in 116 career games where he has scored 683 points for his career... Walton made his first start of the season against ORU, finishing with 17 points on 4-for-7 shooting from beyond the arc after he had scored a career-high 22 points as a reserve by going 6-for-7 on 3-pointers in the win over Omaha... Last season, Walton started seven games for the Red Raiders after he had started 21 in his first two years at North Carolina... In the Bahamas, he hit a 3-pointer to cut UNI's lead to 62-59 at Battle 4 Atlantis and finished with those three points and then played a season-high 15:48 against Michigan... A senior with another year of eligibility remaining after this season, he is in his second season at Texas Tech after playing two years at North Carolina... He averaged 3.6 points with 23 3-pointers made in 27 games played last year for the Red Raiders with seven starts... As a freshman at North Carolina, Walton made 58 3-pointers, averaged 8.2 points, started 20 games, and set the UNC freshman percentage record at 42.0 percent... Walton had a previous career-high 19 points against Louisville as a freshman at UNC where he made a career-high five 3-pointers... He was a sophomore on the 2022 North Carolina team that advanced to the NCAA National Championship game. Walton had made at least one 3-pointer in 15 straight games before going 0-for-3 at Oklahoma State... That streak started after he was 0-for-2 against the Longhorns in the first matchup on January 6... He had made two or more in six straight games and 14 total this season before only making one in Morgantown

CHANCE MCMILLIAN has three straight double-figure scoring performances after going off for 14 points at Oklahoma State, 19 points with five 3-pointers at WVU, and scoring 10 against Texas... In Waco, McMillians scored 15 points after making 3-for-6 shots beyond the arc against the Bears... He had missed his first game of the season with a sore hip at UCF but returned to have a career-high nine rebounds and also provided those 10 points against the Longhorns... He is only 24 points away from 1,000 in his career after his 15th double-figure scoring performance of the season and the 45th of his career. . . He is currently averaging 10.6 points per game this season and is 59-for-150 (39.3%) on 3-pointers... In his fourth season of college basketball, but first at Tech, he is now averaging 11.6 points per game in Big 12 play where he is currently 31-for-85 (36.5%) on 3-pointers after going 3-for-6 in Stillwater. . . A Vallejo, California native, he is currently 11th in the Big 12 with his 59 total 3-pointers and is averaging 2.03 3s per game... McMillian was named the Big 12 Newcomer of the Week for the second time this season after he went off for a career-high 27 points at Oklahoma where he was 6-for-8 on 3-pointers and also added eight rebounds to earn the award. . . It was the fourth game in his career with 20-plus points and the third time this season he's led Tech in scoring... Averaging 27.1 minutes per game as the team's sixth man, McMillian scored a previous season-high 24 points with eight 3-pointers in the road game at Butler. . . His six 3-pointers at OU, five at TCU and WVU, and three at Baylor gives him 10 games this season with three or more 3-pointers... McMillian transferred to Tech during the summer after playing three seasons at Grand Canyon and currently has 165 3-pointers made and 178 assists through 119 career games played... McMillian matched a previous career-high with 24 points at Butler where he established a new career-best with eight 3-pointers and also led the team with seven rebounds in 36 minutes as a reserve... In non-conference play, he earned Big 12 Newcomer of the Week for the first time with a performance at Butler where his eight 3-pointers were just one back of the program record set by Alan Voskuil against Kansas back in 2009. . . It was the first time a Tech player has made six or more 3-pointers since Toddrick Gotcher made six in 2015 against UT Martin. He also led the Red Raiders in scoring with 17 points in the win over Texas A&M-Corpus Christi in 25 minutes as a reserve before having nine points with three 3-pointers against Villanova in the first game in the Bahamas... In his first year at Tech, he is a senior with another year of eligibility after this year following playing at Grand Canyon in Phoenix, Arizona where he advanced to the 2021 and 2023 NCAA Tournaments... Against Texas A&M in Tech's exhibition, McMillian scored 17 points with four 3-pointers as a reserve in 23 minutes... McMillian is 168for-418 (40.2%) on 3-pointers in his career including a game last season against SFA in February where he made six 3-pointers for GCU... He scored 24 points for the first time in his career in that game against SFA on Feb. 24, 2023... McMillian joins former Texas Tech players Bryson Williams (2021-22), Jahmi'us Ramsey (2019-20), John Roberson (2007-08), and Rayford Young (1996-97) who have been named Big 12 Newcomer of the Week two times in a season... No Red Raider has been three times... McMillian is coming off a season at Grand Canyon where he averaged 10.9 points per game and had 78 assists... His 168 career 3-pointers are the most on the Tech roster (eight more than Walton) and he is currently at 976 points coming into the final game of the regular season

ROBERT JENNINGS made his sixth start of the season at OSU where he had eight points and six rebounds... He had finished with five points and seven rebounds at WVU after having four points and four rebounds against the Longhorns... A Desoto, Texas native, Jennings scored in double figures for the second time this season with 13 points at Iowa State after going 4-for-7 from the field and 5-for-7 at the free-throw line... Jennings, who was a back in a reserve role at UCF, has played in 27 games this season with six starts. . . A sophomore forward, he went for eight points and four rebounds in the win over Kansas after providing six points and three rebounds in the win over UCF. . . He scored a career-high 14 points on 7-for-10 shooting against Cincinnati along with adding six rebounds... Jennings had two points and four rebounds in his first start of the season at Baylor and is coming off a start against TCU where he had five rebounds and two points... He is now averaging 4.0 points and 3.0 rebounds per game in those 27 games played... At 6-foot-7, Jennings produced a career-high eight rebounds against Oral Roberts where he secured seven offensive rebounds in the game in just under 10 minutes on the court... He started four games last season as a true freshman and had a previous career-high eight points in games against Houston Christian, Oklahoma, and Louisville last season... Jennings played in 30 games with those four starts last season as a true freshman where he averaged 2.7 points and 1.9 rebounds per game... He comes into the game against Baylor with 188 points and 140 rebounds through 57 games played in his Texas Tech career **LAMAR WASHINGTON** scored a season-high eight points against Omaha and has played 26 games this season where he is averaging 2.2 points, 0.7 assists, and 1.4 rebounds per game... At Texas, Washington had four points and contributed two points in the one-point win over

K-State and two against BYU... He had matched a previous season-high with seven points and added three assists against Villanova after he had scored a season-high seven points in just under 30 minutes of play as a reserve against Corpus Christi... A sophomore with 59 games of experience, he has three games this season with three or more assists and 12 in his career... In the season opener, he led Tech with four assists and also added five points and four rebounds in the win over Commerce and then had four points and four rebounds against San Jose State... Washington is in his second season at Tech after averaging 3.4 points and 1.8 rebounds per game as a freshman... He finished with 13 points and two steals in the exhibition win over Texas A&M where he played 24 minutes as a reserve... Washington had a career-high 13 points and five steals last season in a win over Kansas State at home... He played in 32 games and made three starts during the 2022-23 season... A 6-foot-4, 200-pound guard, Washington is a Portland, Oregon native who was named the 2021 Oregon Gatorade Player of the Year before finishing prep school in Arizona... Washington has 165 points, 92 rebounds, 75 assists, and 38 steals through his 59 career games

Tech's roster has one true freshman on it with **EEMELI YALAHO** who recorded a career-high eight points at UCF where he went 3-for-3 from the field with two 3-pointers and is coming off a game at OSU where he had four points and five rebounds in a career-high 22 minutes of playing time... He came into the game against UCF having scored three points total... Yalaho provided a spark at West Virginia where he finished the game with six points after going 3-for-3 from the field and is now averaging 1.5 points per game... Against Texas, he would play six minutes and finish with three points and one rebound... Yalaho, who has now played in 14 games this season, scored two points in six minutes of play in the opener against Commerce to make his collegiate debut and played in his first Big 12 game against Cincinnati and scored his first conference point with a free throw at Baylor... An international player from Jyväskylä, Finland, he completed high school with his senior season at Western Reserve Academy (Hudson, Ohio) where he averaged 15.2 points, 7.6 rebounds and 3.5 assists per game... Yalaho is listed as a 6-foot-8, 240-pound forward and has currently played in 13 games

KYERON LINDSAY recorded a season-high eight points against TCU after going 4-for-9 from the field after he scored six points at lowa State... In Orlando, he played only 31 seconds and did not score and played 1:34 against the Longhorns — again not scoring or recording a rebound... A transfer at midterm in December 2022, Lindsay began his career at the University of Georgia where he started eight games and played in 10 as a true freshman... This season, Lindsay has played in nine games, including seeing playing time against Kansas where he had two points... He was 2-for-2 at the free-throw line against Omaha for his first points as a Red Raider and scored four points against UNA by going 2-for-2 from the field in the final three minutes of the game... A Denton, Texas native, Lindsay averaged 6.2 points and 5.2 rebounds per game at Georgia including recording a double-double with a career-high 14 points and 10 rebounds against Miami (Ohio) on November 14, 2022... Lindsay played in his first Big 12 game at Baylor, scoring two points and having one rebound in 11:38 on the court... He is currently averaging 2.7 points per game and is 10-for-16 from the field

D'MAURIAN WILLIAMS has 816 points and 146 3-pointers made through 91 games played in his career. . . He scored two points in four minutes of play against Commerce in the opener but has not scored in another game this season. . . A senior with another year of eligibility remaining after this season, D'Maurian is in his second season at Tech after playing his first two years at Gardner Webb where he averaged 14.5 points per game as a sophomore after 10.8 as a freshman

JACK FRANCIS is a sophomore walk-on from Austin who was on the practice squad last season and earned his spot on this season's roster... Francis is the team's only walk-on and is an accomplished player who scored over 1,000 points at Anderson High School... Francis scored for the first time in his career by going 2-for-2 on free throws against Sam Houston and had two rebounds and an assist against Kansas... Francis has played in four games this season

DEVAN CAMBRIDGE suffered his season-ending injury with 983 points and 515 rebounds in his career. . . He was averaging a career-high 10.5 points this season after he scored a season-high 17 points in the win over Michigan in a game where he was 6-for-10 from the field before going for 16 points at Butler on 6-for-11 shooting. . . He scored in double figures in five of eight games this season and in 45 games through 135 games in his career. . Cambridge got into double figure scoring for the second time this season with 11 points against Villanova and was shooting 52.7 percent which was second on the team. . . He led Tech in scoring for the first time this season with 15 points in the win over San Jose State before his 17 against Michigan. . . A 6-foot-6 fifth-year senior from Nashville, Tennessee, he averaged 4.5 rebounds, 1.1 assists, and 0.9 blocks per game to go along with his scoring. . . Cambridge began his career with three seasons at Auburn before playing last season at Arizona State. . . He averaged 9.8 points and 5.4 rebounds per game last season for the Sun Devils and helped ASU to the second round of the NCAA Tournament. . For his career, Cambridge has recorded five double-doubles and has scored 20 or more points in two games McCasland's staff includes assistant coaches Dave Smart, Matt Braeuer, Achoki Moikobu, and Luke Barnwell along with Kellen Buffington (general manager), Andrew Wright (strength & conditioning), Clay Wilson (player development), Jardon Powell (director of administration and operations), Cooper Anderson (operations), Chris Nottingham (video coordinator), and Christian Hosley (assistant strength & conditioning). Braeuer, Moikobu, Wright, Wilson, and Hosley worked with McCasland at UNT

RECENT PROGRAM NOTES

The Red Raiders are a proud program that has experienced great success with 19 overall NCAA Tournament appearances and advancement to the 2018 Elite 8, 2019 National Championship Final, and 2022 Sweet 16. This is the 99th season in program history and includes recent appearances in the NCAA Tournament in 2016, 2018, 2019, 2021, and 2022, a 2019 Big 12 regular-season championship, 25 NBA Draft selections, and over 1,500 wins. Recently in the NBA Draft, selections of Zhaire Smith (R1-P16), Jarrett Culver (R1-P6), and Jahmi'us Ramsey (R2-P43) were made. Mac McClung represented the program by winning the 2023 and 2024 NBA Slam Dunk Contest. Tech went 18-0 at home during the 2021-22 season for the best record nationally two years ago

RANKINGS

- Texas Tech remains unranked for the second straight week
- Tech dropped out of the national rankings after being at No. 23 following splitting games with a win over TCU and a loss at UCF
- Tech had spent the previous week unranked after it was at No. 23 nationally (Feb. 5 polls), Texas Tech was ranked for the fourth straight week after entering in the Week 11 poll at No. 25 in the AP Top 25 and USA TODAY Coaches Poll (January 15, 2024)... Tech was at No. 15 (Jan. 29) for its highest ranking of the season
- Tech came into the 2023-24 season unranked AP Preseason Poll and had remained unranked in the Nov. 13, Nov. 20, Nov. 27, Dec. 4, Dec. 11, Dec. 18, Dec. 25, Jan. 1, and Jan. 8 polls
- Tech received votes for the first time this season with 62 in the January 8 poll after the win over the Longhorns in Austin
- Tech is currently 4-4 against AP Top 25 opponents this season with wins over No. 6 Kansas, No. 11 Oklahoma, No. 20 BYU and (No. 20)
 Texas (*ranking at the time of game)... The losses came at No. 5 Houston, No. 13 Baylor, No. 25 TCU, and No. 10 lowa State
- The No. 15 national ranking was the highest since the program was No. 12 in the AP Top 25 at the end of the 2022 season
- The Red Raiders were at No. 25 to begin the 2022-23 season following advancing to the 2022 NCAA Sweet 16... Tech was in the first
 three polls last season and rose as high as No. 21 before falling out and not returning
- Tech was picked 8th in the 2024 Big 12 Preseason Poll
- Kansas was picked first in the 2024 Big 12 Preseason Poll followed by Houston, Texas, Baylor, and TCU to round out the Top-5
- Texas Tech did not have a player selected in the 2024 preseason awards
- Tech's highest AP ranking in program history came at No. 6 in February of 2018 (16th Week Poll)... The 2018-19 team was No. 8 in the final week of the regular season and No. 7 throughout the postseason that led to the 2019 National Championship Final

TEXAS TECH WINS VERSUS TOP 10 ASSOCIATED PRESS OPPONENTS (31 total)

NO. 1				
DATE		OPPONENT	RESULT	LOCATION
12/10/2019		[1] Louisville	W • 70-57	New York
01/11/2022	B12	at [1] Baylor	W • 65-62	Waco
NO. 2		OPPONENT	RESULT	LOCATION

W • 64-63

W • 72-71

Lubbock

Lubbock

NO. 3 Date		OPPONENT	RESULT	LOCATION
03/14/2003		vs. [3] Texas	W • 92-81	Dallas
02/14/2005	B12	[3] Kansas	W • 80-79 • 20T	Lubbock
02/17/2016	B12	[3] Oklahoma	W • 66-63	Lubbock

01/26/1985 SWC [2] SMU

01/13/2018 B12 [2] West Virginia

NO. 4				
DATE		OPPONENT	RESULT	LOCATION
02/09/1957		[4] SMU	W • 68-67	Lubbock
02/13/2017	B12	[4] Baylor	W • 84-78	Lubbock
03/30/2019		vs. [4] Gonzaga	W • 75-69	Anaheim
01/13/2021		at [4] Texas	W • 79-77	Austin

NO. 5 Date		OPPONENT	RESULT	LOCATION
01/02/1982	SWC	[5] Arkansas	W • 79-74	Lubbock
02/20/2007	B12	[5] Kansas	W • 69-64	Lubbock
04/06/2019		vs. [5] Michigan State	W • 61-51	Minneapolis

NU. 6				
DATE		OPPONENT	RESULT	LOCATION
01/19/2002	B12	[6] Oklahoma State	W • 94-70	Lubbock
01/26/2002	B12	[6] Oklahoma	W • 92-79	Lubbock
01/24/2007	B12	[6] Texas A&M	W • 70-68	Lubbock
02/13/2007	B12	at [6] Texas A&M	W • 70-68	College Station
01/08/2022	B12	vs [6] Kansas	W• 75-67	Lubbock
02/13/2023	B12	vs [6] Texas	W• 74-67	Lubbock
02/12/2024	B12	vs [6] Kansas	W• 79-50	Lubbock

NO. 7				
DATE		OPPONENT	RESULT	LOCATION
01/03/2017	B12	[7] West Virginia	W • 64-63	Lubbock
02/16/2022	B12	[7] Baylor	W • 83-73	Lubbock

NU. 8			
DATE	OPPONENT	RESULT	LOCATION
02/28/1978	vs. [8] Michigan	W • 87-75	El Paso
03/28/2019	vs. [8] Michigan	W • 63-44	Anaheim

NU. 9				
DATE		OPPONENT	RESULT	LOCATION
03/04/2009	B12	[9] Kansas	W • 84-65	Lubbock
01/24/2015	B12	[9] Iowa State	W • 78-73	Lubbock
03/24/2022		[9] Duke	1 . 78-73	San Francisco

NO. 10				
DATE		OPPONENT	RESULT	LOCATION
12/13/1951		at [10] North Carolina State	W • 63-62	Raleigh
01/16/2008	B12	[10] Texas A&M	W • 68-53	Lubbock
01/02/2018	B12	at [10] Kansas	W • 85-73	Lawrence

0 • 2-7		H • 0-3	A • 1-1	N • 1-3
DATE		OPPONENT	RESULT	LOCATION
01/29/1997	B12	[1] Kansas	L • 86-77	Lubbock
03/09/2002		vs. [1] Kansas	L • 90-50	Kansas City
03/20/2004		vs. [1] Saint Joseph's	L • 70-65	Buffalo, N.Y.
03/11/2010		vs. [1] Kansas	L • 80-68	Kansas City
01/09/2016	B12	[1] Kansas	L • 69-59	Lubbock
01/26/2016	B12	at [1] Oklahoma	L•91-67	Norman
12/10/2019		VS.	[1]	Louis-
ville V	1 • 70 -5	57	New York	
03/07/2020	B12	[1] Kansas	L • 66-62	Lubbock
01/11/2022	B12	[1] Baylor	W • 65-62	Waco

LEGEND

- 1 Phillips 66 Big 12 Championship Dallas, Texas
- 2 Sun Bowl Classic El Paso, Texas
- 3 Phillips 66 Big 12 Championship Kansas City, Missouri
- 4 NCAA East Region Second Round Buffalo, New York

SWC - Southwest Conference Game

B12 - Big 12 Conference Game Game



CAREER SUPERLATIVES	2023-24	NCAA
Double-Figure Scoring	15	45
Double-Figure Rebounding	0	0
Double-Doubles	0	0
20+ Scoring	2	4
3+ Assists	1	17
2+ Steals	3	13

Led team in scoring (3 times) against: Oklahoma (27),

Butler (24), Corpus Christi (17)

Highlight: Season-high 8-for-10 on 3-pointers against

Butler... 4-for-4 on 3-pointers in 2nd half

Awards: Big 12 Newcomer of the Week (2 times)

				Field Goals		3-Point		F-Throws		Rebounds							Scoring			
SEASON	TEAM	GP-GS	MIN/AVG	FG-FGA	FG%	3FG-3FGA	3FG%	FT-FTA	FT%	OFF	DEF	TOT	AVG	PF-FO	Α	то	BLK	STL	PTS	AVG
2020-21	GCU	24-0	307/12.8	39-82	.476	19-47	.404	4-6	.667	4	36	40	1.7	26-0	22	13	1	5	101	4.2
2021-22	GCU	31-3	555/17.9	60-162	.370	30-86	.349	27-31	.871	20	57	77	2.5	50-1	47	33	2	23	177	5.7
2022-23	GCU	36-24	1045/29.0	147-303	.485	60-135	.444	38-54	.704	22	91	113	3.1	81-3	78	60	5	26	392	10.9
2023-24	TTU	29-0	786/27.1	109-234	.466	59-150	.393	29-32	.906	27	87	114	3.9	42-0	32	19	4	18	306	10.6
TOTAL FO	OR TTU	29-0	786/27.1	109-234	.466	59-150	.393	29-32	.906	27	87	114	3.9	42-0	32	19	4	18	306	10.6
тот	AL	120-27	2694/22.4	355-781	.455	168-418	.402	98-123	.797	73	271	344	2.9	199-4	179	125	12	72	976	8.1

Single Game Highs

Single Game righs		
Statistic	Value	
Points	27	at Oklahoma 01/27/24
Rebounds	9	vs Texas 02/27/24
Assists	6	vs Park (AZ) 02/21/23, vs Southern Utah 03/11/23
Steals	3	4 times
Blocks	2	vs A&M-Corpus Christi 11/16/23
FG Made	10	at Oklahoma 01/27/24
FG Attempts	15	vs Gonzaga 03/17/23, at Butler 11/30/23
3FG Made	8	at Butler 11/30/23
3FG Attempts	11	at West Virginia 03/02/24
FT Made	6	at Chicago St. 02/23/22
FT Attempts	7	at Southern Utah 03/01/23

SEASON STATS

				Tota	ıl	3-Point	ers	Free t	hrows		Rebo	unds	i							
Opponent	Date	GS	MIN	FG-FGA	PCT	3FG-3FGA	PCT	FT-FTA	PCT	OFF	DEF	тот	AVG	PF	Α	то	BLK	STL	PTS	AVG
Tex. A&M-Commerce	11/08/2023		25:14	2-4	.500	0-2	.000	2-2	1.000	0	6	6	6.0	1	2	0	0	0	6	6.0
San Jose St.	11/12/2023		25:51	1-5	.200	0-3	.000	0-0	.000	2	4	6	6.0	1	1	0	0	2	2	4.0
A&M-Corpus Christi	11/16/2023		25:08	7-12	.583	3-8	.375	0-0	.000	0	2	2	4.7	1	0	2	2	1	17	8.3
vs Villanova	11/22/2023		24:48	3-7	.429	3-6	.500	0-1	.000	0	3	3	4.3	0	0	0	1	0	9	8.5
vs UNI	11/23/2023		21:30	1-4	.250	1-3	.333	0-0	.000	1	1	2	3.8	1	2	0	0	1	3	7.4
vs Michigan	11/24/2023		15:56	0-3	.000	0-3	.000	0-0	.000	0	1	1	3.3	1	2	2	0	0	0	6.2
at Butler	11/30/2023		36:04	8-15	.533	8-10	.800	0-0	.000	2	5	7	3.9	2	1	1	0	0	24	8.7
Omaha	12/06/2023		19:20	1-5	.200	1-4	.250	0-0	.000	0	3	3	3.8	0	1	1	0	0	3	8.0
Oral Roberts	12/12/2023		20:33	1-6	.167	1-4	.250	0-0	.000	2	2	4	3.8	1	0	1	0	0	3	7.4
vs Vanderbilt	12/16/2023		31:09	5-9	.556	2-3	.667	2-2	1.000	0	3	3	3.7	2	2	0	0	3	14	8.1
UT Arlington	12/21/2023		29:30	5-11	.455	3-7	.429	0-0	.000	0	3	3	3.6	0	1	1	0	1	13	8.5
Sam Houston	12/28/2023		24:55	3-5	.600	3-5	.600	2-2	1.000	0	2	2	3.5	1	1	0	0	0	11	8.8
North Ala.	01/01/2024		28:36	6-10	.600	3-7	.429	1-1	1.000	1	2	3	3.5	1	1	0	0	0	16	9.3
at Texas	01/06/2024		28:03	3-6	.500	2-4	.500	3-4	.750	1	4	5	3.6	1	1	1	0	0	11	9.4
Oklahoma St.	01/09/2024		24:42	2-2	1.000	1-1	1.000	0-0	.000	0	1	1	3.4	4	0	1	0	1	5	9.1
Kansas St.	01/13/2024		31:53	3-9	.333	1-7	.143	1-1	1.000	1	2	3	3.4	2	1	1	0	2	8	9.1
at Houston	01/17/2024		23:24	1-4	.250	0-2	.000	0-0	.000	1	1	2	3.3	1	1	0	0	1	2	8.6
BYU	01/20/2024		32:24	4-7	.571	1-2	.500	5-5	1.000	3	2	5	3.4	2	2	0	0	1	14	8.9
at Oklahoma	01/27/2024		31:42	10-13	.769	6-8	.750	1-1	1.000	3	5	8	3.6	2	0	1	0	0	27	9.9
at TCU	01/30/2024		29:54	7-13	.538	5-9	.556	0-0	.000	1	0	1	3.5	1	1	0	0	1	19	10.4
Cincinnati	02/03/2024		28:23	3-7	.429	0-3	.000	2-2	1.000	1	2	3	3.5	2	0	0	0	1	8	10.2
at Baylor	02/06/2024		30:04	6-10	.600	3-6	.500	0-0	.000	0	5	5	3.5	2	0	2	0	1	15	10.5
UCF	02/10/2024		27:09	2-9	.222	1-6	.167	2-2	1.000	0	4	4	3.6	3	1	0	0	1	7	10.3
Kansas	02/12/2024		22:22	3-8	.375	1-6	.167	0-0	.000	0	2	2	3.5	2	3	1	0	1	7	10.2
at Iowa St.	02/17/2024		31:25	4-10	.400	0-6	.000	2-2	1.000	1	5	6	3.6	1	2	2	0	0	10	10.2
TCU	02/20/2024		26:54	3-7	.429	1-4	.250	2-2	1.000	1	3	4	3.6	2	1	0	0	0	9	10.1
Texas	02/27/2024		32:59	4-8	.500	1-4	.250	1-2	.500	3	6	9	3.8	2	0	0	0	0	10	10.1
at West Virginia	03/02/2024		31:05	6-14	.429	5-11	.455	2-2	1.000	2	4	6	3.9	1	4	0	0	0	19	10.4
at Oklahoma St.	03/05/2024		25:33	5-11	.455	3-6	.500	1-1	1.000	1	4	5	3.9	2	1	2	1	0	14	10.6
Totals		0	786:28	109-234	.466	59-150	.393	29-32	.906	27	87	114	3.9	42	32	19	4	18	306	10.6

Games Played	Minutes/ game	Points/ game	FG Pct	3FG Pct	FT Pct	Rebounds/ game	Assists/ game	Turnovers/ game	Assist/Turnover ratio	Steals/ game	Blocks/ game
29	27.1	10.6	46.6	39.3	90.6	3.9	1.1	0.7	1.7	0.6	0.1



CAREER SUPERLATIVES	2023-24	NCAA
Double-Figure Scoring	0	2
Double-Figure Rebounding	0	0
Double-Doubles	0	0
20+ Scoring	0	0
3+ Assists	3	12
2+ Steals	0	7

					oals	3-Point		F-Throws		Rebounds									Scoring	
SEASON	I TEAM	GP-GS	MIN/AVG	FG-FGA	FG%	3FG-3FGA	3FG%	FT-FTA	FT%	OFF	DEF	тот	AVG	PF-FO	Α	то	BLK	STL	PTS	AVG
2022-23	TTU	32-3	491/15.4	34-80	.425	7-30	.233	33-45	.733	7	49	56	1.8	47-0	57	45	6	29	108	3.4
2023-24	TTU	27-0	228/8.4	19-50	.380	4-16	.250	15-22	.682	11	25	36	1.3	30-0	18	16	1	9	57	2.1
тот	AL	59-3	719/12.2	53-130	.408	11-46	.239	48-67	.716	18	74	92	1.6	77-0	75	61	7	38	165	2.8

Single Game Highs

Single Gaine riigi		
Statistic	Value	
Points	13	vs Kansas St. 02/11/23
Rebounds	7	vs Nicholls 12/07/22, vs Louisville 11/22/22
Assists	5	vs Nicholls 12/07/22, at Baylor 02/04/23, vs Oklahoma St. 03/04/23
Steals	5	vs Kansas St. 02/11/23
Blocks	2	vs Jackson St. 12/17/22
FG Made	4	vs South Carolina St. 12/27/22, vs Kansas St. 02/11/23
FG Attempts	8	vs A&M-Corpus Christi 11/16/23
3FG Made	2	vs Kansas St. 02/11/23, vs Oklahoma St. 03/04/23, vs Villanova 11/22/23
3FG Attempts	5	vs Villanova 11/22/23
FT Made	12	vs Nicholls 12/07/22
FT Attempts	17	vs Nicholls 12/07/22

SEASON STATS

				Tot	al	3-Point	ers	Free ti	nrows	F	Rebo	unds	5							
Opponent	Date	GS	MIN	FG-FGA	PCT	3FG-3FGA	PCT	FT-FTA	PCT	OFF	DEF	тот	AVG	PF	A	то	BLK	STL	PTS	AVG
Tex. A&M-Commerce	11/08/2023		21:16	1-5	.200	0-4	.000	3-4	.750	0	4	4	4.0	2	4	2	0	0	5	5.0
San Jose St.	11/12/2023		13:02	2-6	.333	0-1	.000	0-0	.000	1	3	4	4.0	1	0	1	0	0	4	4.5
A&M-Corpus Christi	11/16/2023		29:47	3-8	.375	0-1	.000	1-2	.500	0	3	3	3.7	4	2	1	0	1	7	5.3
vs Villanova	11/22/2023		18:54	2-5	.400	2-5	.400	1-2	.500	0	2	2	3.3	2	3	3	0	1	7	5.8
vs UNI	11/23/2023		05:27	0-0	.000	0-0	.000	0-0	.000	0	0	0	2.6	2	0	0	0	1	0	4.6
vs Michigan	11/24/2023		03:23	1-1	1.000	0-0	.000	1-1	1.000	0	0	0	2.2	0	1	1	0	0	3	4.3
at Butler	11/30/2023		04:07	0-1	.000	0-0	.000	0-0	.000	0	0	0	1.9	0	0	0	0	0	0	3.7
Omaha	12/06/2023		11:47	3-5	.600	0-0	.000	2-2	1.000	1	0	1	1.8	1	2	0	0	1	8	4.3
Oral Roberts	12/12/2023		05:18	1-1	1.000	1-1	1.000	2-2	1.000	1	1	2	1.8	0	0	0	0	0	5	4.3
vs Vanderbilt	12/16/2023		14:46	0-2	.000	0-1	.000	2-2	1.000	1	3	4	2.0	1	3	1	0	0	2	4.1
UT Arlington	12/21/2023		06:37	1-1	1.000	0-0	.000	0-0	.000	1	0	1	1.9	1	0	2	0	2	2	3.9
Sam Houston	12/28/2023		11:47	0-1	.000	0-1	.000	0-0	.000	2	1	3	2.0	2	0	0	0	0	0	3.6
North Ala.	01/01/2024		13:51	1-1	1.000	0-0	.000	2-3	.667	1	4	5	2.2	3	1	3	0	0	4	3.6
at Texas	01/06/2024		07:35	1-3	.333	1-1	1.000	1-2	.500	0	1	1	2.1	1	0	0	0	0	4	3.6
Oklahoma St.	01/09/2024		07:09	0-0	.000	0-0	.000	0-0	.000	0	0	0	2.0	2	0	1	0	0	0	3.4
Kansas St.	01/13/2024		07:14	1-1	1.000	0-0	.000	0-0	.000	1	0	1	1.9	0	0	0	0	1	2	3.3
at Houston	01/17/2024		09:58	0-0	.000	0-0	.000	0-0	.000	0	0	0	1.8	1	0	0	0	0	0	3.1
BYU	01/20/2024		06:16	1-1	1.000	0-0	.000	0-0	.000	0	0	0	1.7	0	1	0	0	1	2	3.1
at Oklahoma	01/27/2024		05:49	0-1	.000	0-0	.000	0-0	.000	0	1	1	1.7	1	0	0	0	0	0	2.9
at TCU	01/30/2024		04:36	0-0	.000	0-0	.000	0-2	.000	0	2	2	1.7	2	0	0	1	0	0	2.8
at Baylor	02/06/2024		01:11	0-0	.000	0-0	.000	0-0	.000	0	0	0	1.6	0	0	0	0	0	0	2.6
UCF	02/10/2024		00:59	0-1	.000	0-0	.000	0-0	.000	0	0	0	1.5	0	0	0	0	0	0	2.5
Kansas	02/12/2024		01:16	0-0	.000	0-0	.000	0-0	.000	0	0	0	1.5	0	0	0	0	0	0	2.4
TCU	02/20/2024		02:11	1-2	.500	0-1	.000	0-0	.000	1	0	1	1.5	1	0	0	0	0	2	2.4
at UCF	02/24/2024		07:56	0-2	.000	0-0	.000	0-0	.000	1	0	1	1.4	2	1	1	0	0	0	2.3
Texas	02/27/2024		02:03	0-0	.000	0-0	.000	0-0	.000	0	0	0	1.4	1	0	0	0	1	0	2.2
at Oklahoma St.	03/05/2024		03:20	0-2	.000	0-0	.000	0-0	.000	0	0	0	1.3	0	0	0	0	0	0	2.1
Totals		0	227:34	19-50	.380	4-16	.250	15-22	.682	11	25	36	1.3	30	18	16	1	9	57	2.1

Games Played	Minutes/ game	Points/ game	FG Pct	3FG Pct	FT Pct	Rebounds/ game	Assists/ game	Turnovers/ game	Assist/Turnover ratio	Steals/ game	Blocks/ game
27	8.4	2.1	38.0	25.0	68.2	1.3	0.7	0.6	1.1	0.3	0.0





CAREER SUPERLATIVES	2023-24	NCAA	
Double-Figure Scoring	23	39	
Double-Figure Rebounding	g 0	0	
Double-Doubles	0	0	
20+ Scoring	7	9	
30+ Scoring	1	1	
3+ Assists	21	31	
2+ Steals	7	15	

Led team in scoring (13 times) against: Commerce (19), Villanova (16), Vanderbilt (19), Sam Houston (28*), North Alabama (21), at No. 20 Texas (21), Oklahoma State (24), BYU (32), TCU (25), Cincinnati (22), TCU (19), Texas (17), at Oklahoma State (19)

Highlight: Career-high 32 points against BYU... Also hit game-winning shot with 0.8 to play against UNI; Made game-tying shot to force overtime at Butler **Awards:** Big 12 Player of the Week (Jan. 2)

				Field G	oals	3-Poi	nt	F-Throws Rebounds							Sco	ring				
SEASON	I TEAM	GP-GS	MIN/AVG	FG-FGA	FG%	3FG-3FGA	3FG%	FT-FTA	FT%	OFF	DEF	TOT	AVG	PF-FO	Α	то	BLK	STL	PTS	AVG
2022-23	TTU	25-24	718/28.7	91-247	.368	62-164	.378	43-48	.896	3	48	51	2.0	40-0	67	57	0	27	287	11.5
2023-24	TTU	30-30	984/32.8	148-419	.353	65-219	.297	115-136	.846	9	86	95	3.2	48-0	109	76	3	32	476	15.9
тот	AL	55-54	1702/30.9	239-666	.359	127-383	.332	158-184	.859	12	134	146	2.7	88-0	176	133	3	59	763	13.9

Single Game Highs

Single danie mgns		
Statistic	Value	
Points	32	vs BYU 01/20/24
Rebounds	7	vs San Jose St. 11/12/23
Assists	9	at TCU 01/30/24
Steals	4	vs Houston Christian 12/21/22
Blocks	1	vs Oral Roberts 12/12/23, vs Kansas St. 01/13/24, vs UNI 11/23/23
FG Made	11	vs BYU 01/20/24
FG Attempts	19	4 times
3FG Made	6	vs BYU 01/20/24
3FG Attempts	13	vs Baylor 01/17/23
FT Made	11	vs TCU 02/20/24
FT Attempts	12	vs Cincinnati 02/03/24, vs TCU 02/20/24

SEASON STATS

				Tota	I	3-Point	ers	Free th	rows		Rebo	unds	5							
Opponent	Date	GS	MIN	FG-FGA	PCT	3FG-3FGA	PCT	FT-FTA	PCT	OFF	DEF	тот	AVG	PF	Α	то	BLK	STL	PTS	AVG
Tex. A&M-Commerce	11/08/2023	*	29:02	5-15	.333	2-7	.286	7-9	.778	0	4	4	4.0	2	1	5	0	2	19	19.0
San Jose St.	11/12/2023	*	34:24	1-7	.143	1-4	.250	5-6	.833	2	5	7	5.5	0	5	1	0	2	8	13.5
A&M-Corpus Christi	11/16/2023	*	27:15	2-8	.250	1-5	.200	3-4	.750	0	2	2	4.3	0	4	3	0	0	8	11.7
vs Villanova	11/22/2023	*	29:12	4-14	.286	4-11	.364	4-6	.667	0	3	3	4.0	2	3	3	0	0	16	12.8
vs UNI	11/23/2023	*	38:15	7-17	.412	4-11	.364	0-0	.000	1	3	4	4.0	1	2	2	1	1	18	13.8
vs Michigan	11/24/2023	*	31:03	5-18	.278	0-7	.000	3-4	.750	2	2	4	4.0	1	1	5	0	1	13	13.7
at Butler	11/30/2023	*	41:41	7-16	.438	1-5	.200	3-4	.750	0	1	1	3.6	3	4	2	0	0	18	14.3
Omaha	12/06/2023	*	25:37	4-13	.308	1-8	.125	2-2	1.000	0	2	2	3.4	1	4	2	0	2	11	13.9
Oral Roberts	12/12/2023	*	30:21	2-12	.167	1-7	.143	4-6	.667	0	3	3	3.3	0	5	2	1	1	9	13.3
vs Vanderbilt	12/16/2023	*	33:00	6-16	.375	3-7	.429	4-4	1.000	0	2	2	3.2	1	7	1	0	1	19	13.9
UT Arlington	12/21/2023	*	33:40	7-18	.389	2-9	.222	2-2	1.000	0	1	1	3.0	1	3	4	0	2	18	14.3
Sam Houston	12/28/2023	*	29:29	10-19	.526	5-11	.455	3-5	.600	0	3	3	3.0	2	4	2	0	1	28	15.4
North Ala.	01/01/2024	*	27:34	6-12	.500	3-5	.600	6-6	1.000	0	2	2	2.9	3	1	0	0	1	21	15.8
at Texas	01/06/2024	*	28:43	7-15	.467	3-5	.600	4-4	1.000	0	3	3	2.9	0	1	2	0	2	21	16.2
Oklahoma St.	01/09/2024	*	33:35	9-17	.529	4-8	.500	2-3	.667	1	4	5	3.1	2	4	0	0	0	24	16.7
Kansas St.	01/13/2024	*	29:15	2-11	.182	1-7	.143	5-5	1.000	1	0	1	2.9	2	1	1	1	1	10	16.3
at Houston	01/17/2024	*	32:15	4-15	.267	3-10	.300	1-2	.500	0	2	2	2.9	0	5	4	0	1	12	16.1
BYU	01/20/2024	*	36:09	11-19	.579	6-9	.667	4-4	1.000	0	5	5	3.0	1	4	3	0	3	32	16.9
at Oklahoma	01/27/2024	*	36:13	4-11	.364	1-6	.167	9-10	.900	0	3	3	3.0	2	4	2	0	0	18	17.0
at TCU	01/30/2024	*	39:29	8-18	.444	5-11	.455	4-4	1.000	1	4	5	3.1	2	9	2	0	1	25	17.4
Cincinnati	02/03/2024	*	35:13	5-19	.263	3-9	.333	9-12	.750	0	1	1	3.0	1	2	5	0	1	22	17.6
at Baylor	02/06/2024	*	33:48	4-12	.333	2-7	.286	1-2	.500	0	3	3	3.0	2	5	4	0	1	11	17.3
UCF	02/10/2024	*	32:54	2-13	.154	1-5	.200	2-2	1.000	0	5	5	3.1	3	6	3	0	0	7	16.9
Kansas	02/12/2024	*	33:50	1-9	.111	1-6	.167	4-4	1.000	0	4	4	3.1	1	5	1	0	1	7	16.5
at Iowa St.	02/17/2024	*	28:30	2-11	.182	0-7	.000	4-4	1.000	0	2	2	3.1	4	3	5	0	0	8	16.1
TCU	02/20/2024	*	35:24	4-11	.364	0-5	.000	11-12	.917	0	6	6	3.2	3	4	2	0	2	19	16.2
at UCF	02/24/2024	*	37:01	3-12	.250	1-8	.125	1-2	.500	0	4	4	3.2	2	1	3	0	0	8	15.9
Texas	02/27/2024	*	36:18	5-18	.278	2-8	.250	5-5	1.000	0	2	2	3.2	4	1	1	0	1	17	16.0
at West Virginia	03/02/2024	*	32:22	4-12	.333	2-6	.333	0-0	.000	0	2	2	3.1	1	5	2	0	2	10	15.8
at Oklahoma St.	03/05/2024	*	32:34	7-11	.636	2-5	.400	3-3	1.000	1	3	4	3.2	1	5	4	0	2	19	15.9
Totals		30	984:07	148-419	.353	65-219	.297	115-136	.846	9	86	95	3.2	48	109	76	3	32	476	15.9

Games Played	Minutes/ game	Points/ game	FG Pct	3FG Pct	FT Pct	Rebounds/ game	Assists/ game	Turnovers/ game	Assist/Turnover ratio	Steals/ game	Blocks/ game
30	32.8	15.9	35.3	29.7	84.6	3.2	3.6	2.5	1.4	1.1	0.1



CAREER SUPERLATIVES	2023-24	NCAA
Double-Figure Scoring	0	40
Double-Figure Rebounding	0	1
Double-Doubles	0	1
20+ Scoring	0	1
3+ Assists	0	23
2+ Steals	0	16

				Field G	oals				ws		Rebo	unds							Sco	ring
SEASON	TEAM	GP-GS	MIN/AVG	FG-FGA	FG%	3FG-3FGA	3FG%	FT-FTA	FT%	OFF	DEF	TOT	AVG	PF-FO	Α	то	BLK	STL	PTS	AVG
2020-21	GW	26-5	624/24.0	93-228	.408	53-139	.381	41-60	.683	6	69	75	2.9	59-0	53	42	2	28	280	10.8
2021-22	GW	31-29	982/31.7	149-363	.410	79-201	.393	74-92	.804	13	131	144	4.6	60-0	78	55	5	29	451	14.5
2022-23	TTU	27-1	291/10.8	25-59	.424	14-39	.359	19-24	.792	2	32	34	1.3	31-0	17	18	1	12	83	3.1
2023-24	TTU	7-0	19/2.8	1-3	.333	0-1	.000	0-0	.000	0	3	3	0.4	4-0	1	1	0	1	2	0.3
TOTAL FO	OR TTU	34-1	310/9.1	26-62	.419	14-40	.350	19-24	.792	2	35	37	1.1	35-0	18	19	1	13	85	2.5
TOT	AL	91-35	1916/21.1	268-653	.410	146-380	.384	134-176	.761	21	235	256	2.8	154-0	149	116	8	70	816	9.0

Single Game Highs

Siligle Gaille Highs		
Statistic	Value	
Points	27	vs Columbia Int'l 11/24/21
Rebounds	10	at UNLV 11/10/21
Assists	6	at High Point 02/02/22, vs Charleston So. 02/12/22
Steals	3	7 times
Blocks	1	8 times
FG Made	11	vs Columbia Int'l 11/24/21
FG Attempts	17	vs UNC Asheville 02/23/22
3FG Made	6	vs Western Caro. 11/27/21
3FG Attempts	11	vs Western Caro. 11/27/21, vs Charleston So. 02/12/22
FT Made	6	vs USC Upstate 01/19/22
FT Attempts	8	at VMI 12/11/21

SEASON STATS

				Total		3-Pointe	ers	Free th	rows		Rebo	unds								
Opponent	Date	GS	MIN	FG-FGA	PCT	3FG-3FGA	PCT	FT-FTA	PCT	OFF	DEF	TOT A	١VG	PF	ΑТ	O E	BLK S	STL	'TS	AVG
Tex. A&M-Commerce	11/08/2023		04:17	1-1	1.000	0-0	.000	0-0	.000	0	0	0	0.0	0	0	0	0	1	2	2.0
vs Villanova	11/22/2023		01:22	0-1	.000	0-0	.000	0-0	.000	0	0	0	0.0	0	0	0	0	0	0	1.0
Omaha	12/06/2023		03:55	0-1	.000	0-1	.000	0-0	.000	0	2	2	0.7	2	0	1	0	0	0	0.7
Sam Houston	12/28/2023		02:23	0-0	.000	0-0	.000	0-0	.000	0	0	0	0.5	0	1	0	0	0	0	0.5
North Ala.	01/01/2024		03:57	0-0	.000	0-0	.000	0-0	.000	0	0	0	0.4	1	0	0	0	0	0	0.4
Cincinnati	02/03/2024		02:45	0-0	.000	0-0	.000	0-0	.000	0	1	1	0.5	0	0	0	0	0	0	0.3
at Baylor	02/06/2024		00:48	0-0	.000	0-0	.000	0-0	.000	0	0	0	0.4	1	0	0	0	0	0	0.3
Totals		0	19:27	1-3	.333	0-1	.000	0-0	.000	0	3	3	0.4	4	1	1	0	1	2	0.3

Games Played	Minutes/ game	Points/ game	FG Pct	3FG Pct	FT Pct	Rebounds/ game	Assists/ game	Turnovers/ game	Assist/Turnover ratio	Steals/ game	Blocks/ game
7	2.8	0.3	33.3	0.0	0.0	0.4	0.1	0.1	1.0	0.1	0.0





CAREER SUPERLATIVES	2023-24	NCAA
Double-Figure Scoring	17	28
Double-Figure Rebounding	9	20
Double-Doubles	8	9
20+ Scoring	1	1
30+ Scoring	1	1
3+ Assists	13	30
2+ Steals	9	22
2+ Blocks	1	4

Highlights: Leads team with 8 double-double
vs. A&M-Corpus Christi - 14 rebounds, 10 points
vs. Michigan - 13 points, 10 rebounds
vs. ORU - 15 points, 10 rebounds
vs. Oklahoma State - 14 points, 10 rebounds
vs. UCF - 13 points, 13 rebounds (led team in scoring for first time)
vs. Kansas - 30 points, 11 rebounds (led team in scoring and rebounds)
at lowa State - 12 points, 11 rebounds
at UCF - 19 points, 11 rebounds (led team in scoring and rebounding)

				Field G	oals	3-Poi	nt	F-Thro	ws		Rebo	unds							Sco	ring
SEASON	TEAM	GP-GS	MIN/AVG	FG-FGA	FG%	3FG-3FGA	3FG%	FT-FTA	FT%	OFF	DEF	TOT	AVG	PF-FO	Α	то	BLK	STL	PTS	AVG
2022-23	Nevada	33-30	1006/30.5	91-220	.414	35-98	.357	35-44	.795	40	200	240	7.3	85-3	90	30	11	47	252	7.6
2023-24	TTU	30-30	985/32.8	118-241	.490	40-86	.465	67-75	.893	61	165	226	7.5	67-2	73	49	11	37	343	11.4
TOTAL F	OR TTU	30-30	985/32.8	118-241	.490	40-86	.465	67-75	.893	61	165	226	7.5	67-2	73	49	11	37	343	11.4
TO	ΓAL	63-60	1991/31.6	209-461	.453	75-184	.408	102-119	.857	101	365	466	7.4	152-5	163	79	22	84	595	9.4

Single Game Highs

Single Game riight		
Statistic	Value	
Points	30	vs Kansas 02/12/24
Rebounds	14	vs A&M-Corpus Christi 11/16/23
Assists	7	vs Air Force 02/03/23
Steals	5	at Oklahoma St. 03/05/24
Blocks	3	vs UNI 11/23/23
FG Made	12	vs Kansas 02/12/24
FG Attempts	14	vs New Mexico 01/23/23, at UCF 02/24/24
3FG Made	4	vs Arizona St. 03/15/23, vs Kansas 02/12/24
3FG Attempts	7	at UNLV 01/28/23
FT Made	6	4 times
FT Attempts	7	vs Fresno St. 02/10/23, vs A&M-Corpus Christi 11/16/23, at UCF 02/24/24

SEASON STATS

				Tota	ıl	3-Point	ers	Free ti	hrows		Rebo	unds								
Opponent	Date	GS	MIN	FG-FGA	PCT	3FG-3FGA	PCT	FT-FTA	PCT	OFF	DEF	TOT	AVG	PF	Α	то	BLK	STL	PTS	AVG
Tex. A&M-Commerce	11/08/2023	*	25:57	5-7	.714	2-4	.500	2-2	1.000	1	6	7	7.0	0	1	3	1	1	14	14.0
San Jose St.	11/12/2023	*	32:45	4-8	.500	1-2	.500	0-0	.000	3	3	6	6.5	1	2	1	0	2	9	11.5
A&M-Corpus Christi	11/16/2023	*	28:11	2-6	.333	0-4	.000	6-7	.857	4	10	14	9.0	2	0	1	1	1	10	11.0
vs Villanova	11/22/2023	*	28:25	2-5	.400	1-4	.250	0-0	.000	1	1	2	7.3	2	1	3	0	2	5	9.5
vs UNI	11/23/2023	*	32:20	3-9	.333	0-3	.000	4-4	1.000	2	7	9	7.6	5	1	1	3	2	10	9.6
vs Michigan	11/24/2023	*	37:55	5-9	.556	3-5	.600	0-0	.000	5	5	10	8.0	2	1	0	0	0	13	10.2
at Butler	11/30/2023	*	30:25	2-4	.500	2-2	1.000	0-0	.000	1	4	5	7.6	5	3	0	0	1	6	9.6
Omaha	12/06/2023	*	29:48	3-7	.429	2-4	.500	0-0	.000	3	3	6	7.4	2	3	2	0	0	8	9.4
Oral Roberts	12/12/2023	*	34:42	4-12	.333	2-6	.333	5-6	.833	3	7	10	7.7	1	2	1	0	0	15	10.0
vs Vanderbilt	12/16/2023	*	25:14	2-5	.400	0-1	.000	0-1	.000	0	5	5	7.4	1	1	5	0	1	4	9.4
UT Arlington	12/21/2023	*	33:23	4-6	.667	3-3	1.000	3-4	.750	2	7	9	7.5	1	6	5	0	1	14	9.8
Sam Houston	12/28/2023	*	27:22	3-6	.500	1-3	.333	2-2	1.000	1	3	4	7.3	3	6	0	1	2	9	9.8
North Ala.	01/01/2024	*	26:09	1-4	.250	1-2	.500	4-4	1.000	0	4	4	7.0	1	4	2	0	2	7	9.5
at Texas	01/06/2024	*	32:25	3-7	.429	0-1	.000	1-1	1.000	0	3	3	6.7	0	2	1	1	2	7	9.4
Oklahoma St.	01/09/2024	*	32:51	6-12	.500	0-1	.000	2-3	.667	3	7	10	6.9	1	4	0	0	0	14	9.7
Kansas St.	01/13/2024	*	32:46	3-6	.500	1-3	.333	3-3	1.000	3	3	6	6.9	2	2	2	0	1	10	9.7
at Houston	01/17/2024	*	27:51	2-9	.222	1-4	.250	0-0	.000	0	4	4	6.7	4	2	2	1	0	5	9.4
BYU	01/20/2024	*	33:44	2-5	.400	1-1	1.000	2-2	1.000	2	6	8	6.8	1	3	1	0	1	7	9.3
at Oklahoma	01/27/2024	*	34:11	2-10	.200	0-3	.000	3-4	.750	4	7	11	7.0	3	5	1	0	0	7	9.2
at TCU	01/30/2024	*	29:22	2-5	.400	2-3	.667	0-0	.000	1	4	5	6.9	4	2	0	1	0	6	9.0
Cincinnati	02/03/2024	*	37:15	2-5	.400	0-0	.000	3-3	1.000	4	3	7	6.9	1	2	3	0	2	7	8.9
at Baylor	02/06/2024	*	36:41	6-9	.667	2-3	.667	3-4	.750	0	2	2	6.7	4	2	2	0	0	17	9.3
UCF	02/10/2024	*	37:53	6-11	.545	0-2	.000	1-1	1.000	4	9	13	7.0	3	3	0	0	1	13	9.4
Kansas	02/12/2024	*	37:08	12-12	1.000	4-4	1.000	2-2	1.000	1	10	11	7.1	1	3	1	1	2	30	10.3
at Iowa St.	02/17/2024	*	37:53	3-5	.600	2-3	.667	4-4	1.000	1	10	11	7.3	4	2	4	0	2	12	10.4
TCU	02/20/2024	*	33:02	5-12	.417	1-2	.500	3-3	1.000	3	4	7	7.3	4	1	3	0	1	14	10.5
at UCF	02/24/2024	*	40:00	6-14	.429	1-3	.333	6-7	.857	3	8	11	7.4	1	3	0	1	1	19	10.8
Texas	02/27/2024	*	35:20	4-9	.444	2-3	.667	6-6	1.000	3	5	8	7.4	3	1	2	0	2	16	11.0
at West Virginia	03/02/2024	*	40:00	6-10	.600	3-4	.750	2-2	1.000	2	7	9	7.5	2	4	1	0	2	17	11.2
at Oklahoma St.	03/05/2024	*	34:01	8-12	.667	2-3	.667	0-0	.000	1	8	9	7.5	3	1	2	0	5	18	11.4
Totals		30	984:57	118-241	.490	40-86	.465	67-75	.893	61	165	226	7.5	67	73	49	11	37	343	11.4

Games Played	Minutes/ game	Points/ game	FG Pct	3FG Pct	FT Pct	Rebounds/ game	Assists/ game	Turnovers/ game	Assist/Turnover ratio	Steals/ game	Blocks/ game
30	32.8	11.4	49.0	46.5	89.3	7.5	2.4	1.6	1.5	1.2	0.4





CAREER SUPERLATIVES	2023-24	NCAA
Double-Figure Scoring	21	47
Double-Figure Rebounding	0	0
Double-Doubles	1	2
20+ Scoring	3	5
3+ Assists	21	81
2+ Steals	8	44

Led team 7 times in scoring against: UNI (21), Michigan (17), UTA (19), K-State (12), at Baylor (18), at lowa State (16), at WVU (21)

Highlight: Career-high 12 assists at Butler, Scored in double-figures in every game... Second career double-double at Butler with 18 points and 12 assists... First was 11 points and 11 assists for lowa vs. Alabama State on 11/18/2021

		-		Field G	oals	3-Poi	nt	F-Thro	ws		Rebo	unds							Scor	ring
SEASON	TEAM	GP-GS	MIN/AVG	FG-FGA	FG%	3FG-3FGA	3FG%	FT-FTA	FT%	OFF	DEF	TOT	AVG	PF-FO	Α	то	BLK	STL	PTS	AVG
2019-20	lowa	31-20	553/17.9	68-180	.378	11-37	.297	54-65	.831	20	42	62	2.0	62-1	90	62	2	36	201	6.5
2020-21	lowa	31-0	349/11.2	42-99	.424	3-11	.273	28-45	.622	10	27	37	1.2	49-0	75	45	1	24	115	3.7
2021-22	Iowa	36-21	625/17.4	60-142	.423	9-35	.257	26-31	.839	16	45	61	1.7	55-0	114	49	1	51	155	4.3
2022-23	WVU	34-1	739/21.7	96-257	.374	33-101	.327	96-122	.787	22	74	96	2.8	82-2	89	54	1	29	321	9.4
2023-24	TTU	30-30	1003/33.4	117-281	.416	32-103	.311	106-124	.855	13	65	78	2.6	67-2	132	65	1	42	372	12.4
TOTAL FO	OTAL FOR TTU 30-30 1003/33				.416	32-103	.311	106-124	.855	13	65	78	2.6	67-2	132	65	1	42	372	12.4
TOT	TOTAL 162-72 3269/20				.399	88-287	.307	310-387	.801	81	253	334	2.1	315-5	500	275	6	182	1164	7.2

Single Game Highs

Statistic	Value	
Points	22	at Texas Tech 01/25/23
Rebounds	8	vs Cal Poly 11/24/19
Assists	12	at Butler 11/30/23
Steals	6	at Maryland 01/07/21
Blocks	1	6 times
FG Made	9	at West Virginia 03/02/24
FG Attempts	18	at Nebraska 01/07/20
3FG Made	3	4 times
3FG Attempts	7	vs Villanova 11/22/23
FT Made	12	at Texas Tech 01/25/23
FT Attempts	14	at Texas Tech 01/25/23

SEASON STATS

				Tota	I	3-Point	ers	Free th	rows	F	Rebo	unds	6							
Opponent	Date	GS	MIN	FG-FGA	PCT	3FG-3FGA	PCT	FT-FTA	PCT	OFF	DEF	тот	AVG	PF	Α	то	BLK	STL	PTS	AVG
Tex. A&M-Commerce	11/08/2023	*	25:13	4-8	.500	0-3	.000	2-2	1.000	1	2	3	3.0	1	1	2	0	0	10	10.0
San Jose St.	11/12/2023	*	34:47	4-11	.364	1-5	.200	1-1	1.000	0	3	3	3.0	1	1	0	0	0	10	10.0
A&M-Corpus Christi	11/16/2023	*	30:17	4-9	.444	1-4	.250	5-7	.714	2	0	2	2.7	0	2	2	0	3	14	11.3
vs Villanova	11/22/2023	*	33:31	5-9	.556	3-7	.429	2-2	1.000	0	3	3	2.8	3	8	3	0	1	15	12.3
vs UNI	11/23/2023	*	34:23	6-13	.462	2-5	.400	7-7	1.000	0	1	1	2.4	3	2	1	0	1	21	14.0
vs Michigan	11/24/2023	*	39:18	4-8	.500	2-4	.500	7-7	1.000	0	4	4	2.7	0	4	1	0	0	17	14.5
at Butler	11/30/2023	*	42:47	7-13	.538	1-5	.200	3-3	1.000	0	1	1	2.4	4	12	2	0	3	18	15.0
Omaha	12/06/2023	*	29:32	6-9	.667	1-3	.333	7-8	.875	0	1	1	2.3	3	4	1	0	1	20	15.6
Oral Roberts	12/12/2023	*	34:22	4-10	.400	1-4	.250	0-0	.000	0	4	4	2.4	1	4	1	0	0	9	14.9
vs Vanderbilt	12/16/2023	*	33:14	3-5	.600	2-2	1.000	4-4	1.000	1	6	7	2.9	2	4	4	0	1	12	14.6
UT Arlington	12/21/2023	*	36:53	6-15	.400	2-6	.333	5-6	.833	1	5	6	3.2	4	2	3	0	1	19	15.0
Sam Houston	12/28/2023	*	32:21	2-6	.333	2-5	.400	7-10	.700	1	4	5	3.3	2	5	4	0	0	13	14.8
North Ala.	01/01/2024	*	29:31	3-9	.333	0-2	.000	2-2	1.000	0	2	2	3.2	2	4	1	0	1	8	14.3
at Texas	01/06/2024	*	34:59	7-13	.538	1-2	.500	0-0	.000	0	5	5	3.4	4	6	3	0	1	15	14.4
Oklahoma St.	01/09/2024	*	29:09	3-9	.333	0-1	.000	7-8	.875	1	1	2	3.3	4	2	0	0	2	13	14.3
Kansas St.	01/13/2024	*	33:26	4-13	.308	1-3	.333	3-3	1.000	0	1	1	3.1	2	2	1	0	1	12	14.1
at Houston	01/17/2024	*	34:27	2-4	.500	1-2	.500	4-7	.571	0	3	3	3.1	1	2	4	0	0	9	13.8
BYU	01/20/2024	*	26:21	1-10	.100	0-2	.000	3-4	.750	1	2	3	3.1	1	5	1	1	1	5	13.3
at Oklahoma	01/27/2024	*	33:42	5-11	.455	1-5	.200	3-4	.750	0	1	1	3.0	1	6	4	0	4	14	13.4
at TCU	01/30/2024	*	32:48	1-3	.333	0-1	.000	4-4	1.000	0	2	2	3.0	3	9	8	0	0	6	13.0
Cincinnati	02/03/2024	*	26:07	1-3	.333	0-0	.000	0-0	.000	1	1	2	2.9	5	4	0	0	2	2	12.5
at Baylor	02/06/2024	*	34:49	5-10	.500	1-3	.333	7-8	.875	2	1	3	2.9	5	6	2	0	0	18	12.7
UCF	02/10/2024	*	31:19	2-10	.200	1-3	.333	6-6	1.000	0	3	3	2.9	1	2	3	0	3	11	12.7
Kansas	02/12/2024	*	34:27	2-9	.222	2-4	.500	0-0	.000	0	4	4	3.0	3	3	1	0	0	6	12.4
at Iowa St.	02/17/2024	*	36:48	6-9	.667	3-4	.750	1-1	1.000	0	1	1	2.9	1	4	1	0	1	16	12.5
TCU	02/20/2024	*	36:07	4-10	.400	1-2	.500	5-5	1.000	1	0	1	2.8	0	7	1	0	3	14	12.6
at UCF	02/24/2024	*	39:12	1-7	.143	0-6	.000	1-2	.500	0	1	1	2.7	1	3	1	0	2	3	12.2
Texas	02/27/2024	*	32:26	3-10	.300	0-2	.000	7-9	.778	0	2	2	2.7	4	5	3	0	2	13	12.3
at West Virginia	03/02/2024	*	36:28	9-17	.529	2-6	.333	1-2	.500	1	1	2	2.7	3	7	4	0	3	21	12.6
at Oklahoma St.	03/05/2024	*	34:13	3-8	.375	0-2	.000	2-2	1.000	0	0	0	2.6	2	6	3	0	5	8	12.4
Totals		30	1002:58	117-281	.416	32-103	.311	106-124	.855	13	65	78	2.6	67	132	65	1	42	372	12.4

•											
Games Played	Minutes/ game	Points/ game	FG Pct	3FG Pct	FT Pct	Rebounds/ game	Assists/ game	Turnovers/ game	Assist/Turnover ratio	Steals/ game	Blocks/ game
30	33.4	12.4	41.6	31.1	85.5	2.6	4.4	2.2	2.0	1.4	0.0





CAREER SUPERLATIVES	2023-24	NCAA
Double-Figure Scoring	0	2
Double-Figure Rebounding	0	1
Double-Doubles	0	1
20+ Scoring	0	2
3+ Assists	0	0
2+ Steals	0	2

				Field G	ioals	3-Poi	3-Point		F-Throws		Rebo	und	5						Sco	ring
SEASON	TEAM	GP-GS	MIN/AVG	FG-FGA	FG%	3FG-3FGA	3FG%	FT-FTA	FT%	OFF	DEF	тот	AVG	PF-FO	Α	то	BLK	STL	PTS	AVG
2022-23	UGa	10-8	202/20.2	26-48	.542	1-2	.500	9-17	.529	22	30	52	5.2	18-1	3	15	3	9	62	6.2
2023-24	TTU	9-0	56/6.2	10-16	.625	0-0	.000	4-8	.500	1	11	12	1.3	9-0	1	4	6	2	24	2.7
TOTAL FO	R TTU	9-0	56/6.2	10-16	.625	0-0	.000	4-8	.500	1	11	12	1.3	9-0	1	4	6	2	24	2.7
TOTA	\L	19-8	258/13.6	36-64	.563	1-2	.500	13-25	.520	23	41	64	3.4	27-1	4	19	9	11	86	4.5

Single Game Highs

Statistic	Value	
Points	14	vs Miami (OH) 11/14/22
Rebounds	10	vs Miami (OH) 11/14/22
Assists	2	vs Bucknell 11/18/22
Steals	2	vs Bucknell 11/18/22, vs ETSU 11/27/22, vs TCU 02/20/24
Blocks	2	vs Western Caro. 11/07/22, vs TCU 02/20/24
FG Made	6	vs Miami (OH) 11/14/22
FG Attempts	9	vs TCU 02/20/24
3FG Made	1	at Wake Forest 11/11/22
3FG Attempts	1	at Wake Forest 11/11/22, vs UAB 11/22/22
FT Made	2	4 times
FT Attempts	4	at Wake Forest 11/11/22, at Iowa St. 02/17/24

SEASON STATS

				Tot	al	3-Pointe	ers	Free tl	nrows		Rebo	unds	5						
Opponent	Date	GS	MIN	FG-FGA	PCT	3FG-3FGA	PCT	FT-FTA	PCT	OFF	DEF	TOT	AVG	PF /	۱ T(BLK	STL	PTS	AVG
Omaha	12/06/2023		02:56	0-0	.000	0-0	.000	2-2	1.000	0	0	0	0.0	0) (0	0	2	2.0
vs Vanderbilt	12/16/2023		01:12	0-0	.000	0-0	.000	0-0	.000	0	0	0	0.0	0) (0	0	0	1.0
North Ala.	01/01/2024		02:54	2-2	1.000	0-0	.000	0-0	.000	0	0	0	0.0	0) () 1	0	4	2.0
at Baylor	02/06/2024		11:38	1-1	1.000	0-0	.000	0-0	.000	0	1	1	0.3	4) 1	. 1	0	2	2.0
Kansas	02/12/2024		01:16	1-1	1.000	0-0	.000	0-0	.000	0	0	0	0.2	0) () 1	0	2	2.0
at Iowa St.	02/17/2024		10:56	2-3	.667	0-0	.000	2-4	.500	0	4	4	0.8	0) 1	. 1	0	6	2.7
TCU	02/20/2024		23:09	4-9	.444	0-0	.000	0-2	.000	1	6	7	1.7	3	1 1	. 2	2	8	3.4
at UCF	02/24/2024		00:31	0-0	.000	0-0	.000	0-0	.000	0	0	0	1.5	0) 1	. 0	0	0	3.0
Texas	02/27/2024		01:34	0-0	.000	0-0	.000	0-0	.000	0	0	0	1.3	2) (0	0	0	2.7
Totals		0	56:06	10-16	.625	0-0	.000	4-8	.500	1	11	12	1.3	9	L 4	6 ا	2	24	2.7

Games Played	Minutes/ game	Points/ game	FG Pct	3FG Pct	FT Pct	Rebounds/ game	Assists/ game	Turnovers/ game	Assist/Turnover ratio	Steals/ game	Blocks/ game
9	6.2	2.7	62.5	0.0	50.0	1.3	0.1	0.4	0.3	0.2	0.7





CAREER SUPERLATIVES	2023-24	NCAA
Double-Figure Scoring	12	56
Double-Figure Rebounding	6	18
Double-Doubles	2	11
20+ Scoring	0	3
3+ Assists	7	19
2+ Steals	2	6
2+ Blocks	8	35

Highlights: Led team in rebounding (11 times) against: ORU (12); Omaha (12), Commerce (12), UTA (10), BYU (9), at Houston (9), K-State (8), Sam Houston (8), Villanova (8), Vanderbilt (7), TCU (6) Led team in scoring for first time with 18 points in win over ORU (also first double-double)... Season-high 19 points against BYU

				Field G	oals	3-Poir	nt	F-Thro	ws		Rebo	unds							Scor	ing
SEASON	TEAM	GP-GS	MIN/AVG	FG-FGA	FG%	3FG-3FGA	3FG%	FT-FTA	FT%	OFF	DEF	TOT	AVG	PF-FO	Α	то	BLK	STL	PTS	AVG
2018-19	OSU	27-0	209/7.8	15-28	.536	0-1	.000	6-12	.500	15	23	38	1.4	54-0	6	7	8	0	36	1.3
2020-21	Nevada	26-26	566/21.8	91-157	.580	0-1	.000	77-118	.653	45	108	153	5.9	78-5	19	38	17	10	259	10.0
2021-22	Nevada	22-20	525/23.9	90-148	.608	0-0	.000	52-71	.732	51	94	145	6.6	57-1	19	29	27	8	232	10.5
2022-23	ASU	34-34	915/26.9	121-215	.563	0-0	.000	72-108	.667	69	164	233	6.9	84-4	53	50	60	17	314	9.2
2023-24	TTU	24-24	652/27.2	101-163	.620	0-0	.000	35-63	.556	57	121	178	7.4	55-0	43	36	37	19	237	9.9
TOTAL F	OR TTU	24-24	652/27.2	101-163	.620	0-0	.000	35-63	.556	57	121	178	7.4	55-0	43	36	37	19	237	9.9
TOT	AL	133-104	2867/21.6	418-711	.588	0-2	.000	242-372	.651	237	510	747	5.6	328-10	140	160	149	54	1078	8.1


Single Game Highs

Statistic	Value	
Points	21	at Wyoming 01/22/21, vs Southern California 01/21/23
Rebounds	14	at Texas Southern 11/13/22
Assists	5	vs North Ala. 01/01/24, vs Oklahoma St. 01/09/24
Steals	3	at Utah St. 02/26/21
Blocks	5	vs San Diego 12/18/22
FG Made	9	vs San Diego 11/12/21, vs Washington St. 01/05/23
FG Attempts	14	vs San Diego 11/12/21
3FG Attempts	1	vs Southern California 01/10/19, at Grand Canyon 12/11/20
FT Made	9	vs Washington 11/24/21
FT Attempts	11	vs San Diego St. 03/12/21, vs Washington 11/24/21

SEASON STATS

	•			Tota	ıl	3-Pointe	ers	Free th	irows		Rebo	unds	;							
Opponent	Date	GS	MIN	FG-FGA	PCT	3FG-3FGA	PCT	FT-FTA	PCT	OFF	DEF	тот	AVG	PF	Α	то	BLK S	STL	PTS	AVG
Tex. A&M-Commerce	11/08/2023	*	24:40	2-5	.400	0-0	.000	4-6	.667	5	7	12	12.0	2	0	2	0	0	8	8.0
San Jose St.	11/12/2023	*	24:30	4-8	.500	0-0	.000	0-3	.000	3	2	5	8.5	3	1	1	1	1	8	8.0
A&M-Corpus Christi	11/16/2023	*	27:23	4-7	.571	0-0	.000	5-7	.714	3	5	8	8.3	3	3	4	1	2	13	9.7
vs Villanova	11/22/2023	*	24:21	2-4	.500	0-0	.000	2-2	1.000	1	7	8	8.3	3	1	3	4	1	6	8.8
vs UNI	11/23/2023	*	20:43	3-6	.500	0-0	.000	1-2	.500	1	5	6	7.8	4	1	2	1	1	7	8.4
vs Michigan	11/24/2023	*	24:43	4-8	.500	0-0	.000	0-0	.000	2	7	9	8.0	4	0	0	1	0	8	8.3
at Butler	11/30/2023	*	27:03	5-6	.833	0-0	.000	0-0	.000	2	4	6	7.7	0	2	0	1	2	10	8.6
Omaha	12/06/2023	*	21:34	2-3	.667	0-0	.000	0-0	.000	3	9	12	8.3	2	0	1	1	0	4	8.0
Oral Roberts	12/12/2023	*	30:15	8-10	.800	0-0	.000	2-4	.500	7	5	12	8.7	1	1	3	1	0	18	9.1
vs Vanderbilt	12/16/2023	*	26:27	4-9	.444	0-0	.000	1-2	.500	3	4	7	8.5	2	3	1	1	1	9	9.1
UT Arlington	12/21/2023	*	32:20	4-7	.571	0-0	.000	0-0	.000	2	8	10	8.6	1	4	1	3	1	8	9.0
Sam Houston	12/28/2023	*	27:12	4-7	.571	0-0	.000	1-3	.333	2	6	8	8.6	2	3	1	3	1	9	9.0
North Ala.	01/01/2024	*	22:32	5-5	1.000	0-0	.000	0-0	.000	3	3	6	8.4	1	5	1	4	0	10	9.1
at Texas	01/06/2024	*	28:26	5-5	1.000	0-0	.000	5-8	.625	0	3	3	8.0	3	0	1	3	1	15	9.5
Oklahoma St.	01/09/2024	*	32:57	7-10	.700	0-0	.000	2-2	1.000	0	3	3	7.7	2	5	1	2	1	16	9.9
Kansas St.	01/13/2024	*	35:13	5-8	.625	0-0	.000	1-4	.250	3	5	8	7.7	2	1	2	0	1	11	10.0
at Houston	01/17/2024	*	33:41	2-5	.400	0-0	.000	2-6	.333	5	4	9	7.8	1	3	1	3	2	6	9.8
BYU	01/20/2024	*	36:41	8-12	.667	0-0	.000	3-3	1.000	1	8	9	7.8	3	1	0	1	1	19	10.3
at Oklahoma	01/27/2024	*	35:02	5-6	.833	0-0	.000	0-0	.000	0	7	7	7.8	3	2	0	3	1	10	10.3
at TCU	01/30/2024	*	31:14	6-7	.857	0-0	.000	2-2	1.000	0	6	6	7.7	4	1	2	0	0	14	10.5
Cincinnati	02/03/2024	*	22:34	2-9	.222	0-0	.000	3-4	.750	3	2	5	7.6	3	1	2	0	1	7	10.3
UCF	02/10/2024	*	29:11	5-8	.625	0-0	.000	0-0	.000	6	5	11	7.7	1	2	3	2	0	10	10.3
Kansas	02/12/2024	*	20:25	5-7	.714	0-0	.000	1-5	.200	2	4	6	7.7	2	2	1	1	1	11	10.3
at UCF	02/24/2024	*	12:34	0-1	.000	0-0	.000	0-0	.000	0	2	2	7.4	3	1	3	0	0	0	9.9
Totals		24	651:41	101-163	.620	0-0	.000	35-63	.556	57	121	178	7.4	55	43	36	37	19	237	9.9

Games Played	Minutes/ game	Points/ game	FG Pct	3FG Pct	FT Pct	Rebounds/ game	Assists/ game	Turnovers/ game	Assist/Turnover ratio	Steals/ game	Blocks/ game
24	27.2	9.9	62.0	0.0	55.6	7.4	1.8	1.5	1.2	0.8	1.5





2023-24	NCAA
0	0
0	0
0	0
0	0
0	0
0	0
0	0
	2023-24 0 0 0 0 0 0 0

	Field Go IN TEAM GP-GS MIN/AVG FG-FGA I 24 TTU 14-0 104/7.5 10-20			ioals	3-Poi	nt	F-Thr	ows	F	Rebo	unds							Sco	ring
SEASON TEAM	GP-GS	MIN/AVG	FG-FGA	FG%	3FG-3FGA	3FG%	FT-FTA	FT%	OFF	DEF	TOT	AVG	PF-FO	Α	то	BLK	STL	PTS	AVG
2023-24 TTU	14-0	104/7.5	10-20	.500	2-8	.250	2-10	.200	5	10	15	1.1	14-0	3	6	1	1	24	1.7
TOTAL	14-0	104/7.5	10-20	.500	2-8	.250	2-10	.200	5	10	15	1.1	14-0	3	6	1	1	24	1.7

Single Game Highs

Statistic	Value	
Points	8	at UCF 02/24/24
Rebounds	6	at UCF 02/24/24
Assists	1	vs North Ala. 01/01/24, at UCF 02/24/24, at West Virginia 03/02/24
Steals	1	vs Cincinnati 02/03/24
Blocks	1	at UCF 02/24/24
FG Made	3	at UCF 02/24/24, at West Virginia 03/02/24
FG Attempts	5	at Oklahoma St. 03/05/24
3FG Made	2	at UCF 02/24/24
3FG Attempts	2	at UCF 02/24/24, at Oklahoma St. 03/05/24 SEASON STATS

-				Tot	al	3-Point	ers	Free th	rows		Rebo	unds	5							
Opponent	Date	GS	MIN	FG-FGA	PCT	3FG-3FGA	PCT	FT-FTA	PCT	OFF	DEF	тот	AVG	PF	Α	тοι	BLK	STL	PTS	AVG
Tex. A&M-Commerce	11/08/2023		06:21	1-1	1.000	0-0	.000	0-0	.000	0	0	0	0.0	0	0	0	0	0	2	2.0
San Jose St.	11/12/2023		04:35	0-1	.000	0-0	.000	0-0	.000	0	0	0	0.0	0	0	1	0	0	0	1.0
A&M-Corpus Christi	11/16/2023		02:23	0-0	.000	0-0	.000	0-0	.000	0	0	0	0.0	0	0	1	0	0	0	0.7
vs Villanova	11/22/2023		09:39	0-1	.000	0-0	.000	0-3	.000	1	1	2	0.5	3	0	0	0	0	0	0.5
vs UNI	11/23/2023		03:29	0-1	.000	0-1	.000	0-0	.000	0	0	0	0.4	0	0	0	0	0	0	0.4
Sam Houston	12/28/2023		03:20	0-0	.000	0-0	.000	0-0	.000	0	0	0	0.3	0	0	0	0	0	0	0.3
North Ala.	01/01/2024		03:57	0-1	.000	0-1	.000	0-0	.000	0	0	0	0.3	0	1	0	0	0	0	0.3
Cincinnati	02/03/2024		01:31	0-0	.000	0-0	.000	0-0	.000	0	0	0	0.3	0	0	0	0	1	0	0.3
at Baylor	02/06/2024		05:24	0-1	.000	0-1	.000	1-2	.500	0	0	0	0.2	1	0	0	0	0	1	0.3
Kansas	02/12/2024		01:16	0-0	.000	0-0	.000	0-0	.000	0	0	0	0.2	0	0	0	0	0	0	0.3
at UCF	02/24/2024		17:06	3-3	1.000	2-2	1.000	0-2	.000	1	5	6	0.7	2	1	3	1	0	8	1.0
Texas	02/27/2024		06:00	1-3	.333	0-1	.000	1-2	.500	0	1	1	0.8	0	0	0	0	0	3	1.2
at West Virginia	03/02/2024		17:28	3-3	1.000	0-0	.000	0-0	.000	0	1	1	0.8	4	1	0	0	0	6	1.5
at Oklahoma St.	03/05/2024		22:00	2-5	.400	0-2	.000	0-1	.000	3	2	5	1.1	4	0	1	0	0	4	1.7
Totals		0	104:29	10-20	.500	2-8	.250	2-10	.200	5	10	15	1.1	14	3	6	1	1	24	1.7

Games Played	Minutes/ game	Points/ game	FG Pct	3FG Pct	FT Pct	Rebounds/ game	Assists/ game	Turnovers/ game	Assist/Turnover ratio	Steals/ game	Blocks/ game
14	7.5	1.7	50.0	25.0	20.0	1.1	0.2	0.4	0.5	0.1	0.1





SUPERLATIVES	2023-24	NCAA
Double-Figure Scoring	10	26
Double-Figure Rebounding	0	0
Double-Doubles	0	0
20+ Scoring	1	1
3+ Assists	0	8
2+ Steals	0	4

Highlights: Led Tech in scoring for the first time with 22 points against Omaha... Led Tech with 18 points at Houston... Previous career-high was 19 as a true freshman at North Carolina

				Field G	oals	3-Poi	nt	F-Thr	ows		Rebo	unds							Sco	ring
SEASON	TEAM	GP-GS	MIN/AVG	FG-FGA	FG%	3FG-3FGA	3FG%	FT-FTA	FT%	OFF	DEF	TOT	AVG	PF-FO	Α	то	BLK	STL	PTS	AVG
2020-21	UNC	29-20	607/20.9	79-178	.444	58-138	.420	21-25	.840	8	42	50	1.7	30-0	53	34	5	15	237	8.2
2021-22	UNC	31-1	414/13.4	38-102	.373	23-65	.354	7-7	1.000	7	31	38	1.2	33-0	13	18	4	7	106	3.4
2022-23	TTU	27-7	346/12.8	34-75	.453	23-56	.411	7-8	.875	6	18	24	0.9	39-1	12	12	5	5	98	3.6
2023-24	TTU	29-22	686/23.6	83-165	.503	56-118	.475	20-27	.741	15	45	60	2.1	38-1	15	9	6	14	242	8.3
TOTAL FO	OR TTU	56-29	1032/18.4	117-240	.488	79-174	.454	27-35	.771	21	63	84	1.5	77-2	27	21	11	19	340	6.1
TOT	AL	116-50	2054/17.7	234-520	.450	160-377	.424	55-67	.821	36	136	172	1.5	140-2	93	73	20	41	683	5.9

Single Game Highs

Single Gaine Highs		
Statistic	Value	
Points	22	vs Omaha 12/06/23
Rebounds	5	4 times
Assists	4	4 times
Steals	2	5 times
Blocks	3	vs Vanderbilt 12/16/23
FG Made	8	vs Omaha 12/06/23
FG Attempts	13	at Florida St. 01/16/21
3FG Made	6	vs Omaha 12/06/23, at Houston 01/17/24
3FG Attempts	10	at Florida St. 01/16/21, vs Florida St. 02/27/21
FT Made	4	vs Kentucky 12/19/20, vs Florida St. 02/27/21
FT Attempts	6	vs Virginia Tech 03/11/21

SEASON STATS

				Tot	al	3-Point	ers	Free t	hrows	F	Rebo	unds	5							
Opponent	Date	GS	MIN	FG-FGA	PCT	3FG-3FGA	PCT	FT-FTA	PCT	OFF	DEF	тот	AVG	PF	Α	то	BLK	STL	PTS	AVG
Tex. A&M-Commerce	11/08/2023		08:09	1-3	.333	1-1	1.000	0-0	.000	0	1	1	1.0	0	0	0	0	0	3	3.0
A&M-Corpus Christi	11/16/2023		03:27	0-2	.000	0-2	.000	0-0	.000	0	0	0	0.5	0	0	0	0	0	0	1.5
vs Villanova	11/22/2023		01:54	0-0	.000	0-0	.000	0-0	.000	0	1	1	0.7	0	0	0	0	0	0	1.0
vs UNI	11/23/2023		15:27	1-4	.250	1-3	.333	0-0	.000	0	0	0	0.5	0	0	0	0	0	3	1.5
vs Michigan	11/24/2023		15:48	0-1	.000	0-0	.000	2-2	1.000	1	2	3	1.0	1	0	0	0	0	2	1.6
at Butler	11/30/2023		09:10	1-2	.500	1-2	.500	0-0	.000	0	0	0	0.8	1	0	0	1	1	3	1.8
Omaha	12/06/2023		27:43	8-9	.889	6-7	.857	0-0	.000	1	2	3	1.1	1	2	0	0	1	22	4.7
Oral Roberts	12/12/2023	*	34:44	5-8	.625	4-7	.571	3-4	.750	1	3	4	1.5	2	3	0	0	0	17	6.3
vs Vanderbilt	12/16/2023	*	21:25	4-5	.800	2-2	1.000	2-2	1.000	2	2	4	1.8	3	2	0	3	1	12	6.9
UT Arlington	12/21/2023	*	19:57	0-3	.000	0-2	.000	0-0	.000	1	0	1	1.7	2	1	0	0	0	0	6.2
Sam Houston	12/28/2023	*	27:44	7-12	.583	4-8	.500	0-0	.000	1	1	2	1.7	1	1	0	0	1	18	7.3
North Ala.	01/01/2024	*	26:06	3-5	.600	1-3	.333	2-3	.667	0	1	1	1.7	1	1	0	0	0	9	7.4
at Texas	01/06/2024	*	28:15	0-2	.000	0-2	.000	0-0	.000	0	2	2	1.7	2	0	1	0	0	0	6.8
Oklahoma St.	01/09/2024	*	32:34	7-8	.875	2-2	1.000	0-1	.000	0	5	5	1.9	1	1	1	0	1	16	7.5
Kansas St.	01/13/2024	*	25:26	2-7	.286	1-5	.200	0-0	.000	2	3	5	2.1	0	0	1	0	2	5	7.3
at Houston	01/17/2024	*	32:05	6-11	.545	6-9	.667	0-0	.000	2	1	3	2.2	0	0	1	0	0	18	8.0
BYU	01/20/2024	*	25:06	2-6	.333	2-6	.333	0-0	.000	0	2	2	2.2	1	0	0	0	0	6	7.9
at Oklahoma	01/27/2024	*	18:23	3-3	1.000	1-1	1.000	0-0	.000	0	1	1	2.1	5	0	0	0	1	7	7.8
at TCU	01/30/2024	*	25:03	3-5	.600	2-4	.500	0-0	.000	0	4	4	2.2	4	0	0	0	1	8	7.8
Cincinnati	02/03/2024	*	30:17	4-6	.667	2-3	.667	2-2	1.000	1	2	3	2.3	2	0	0	0	0	12	8.1
at Baylor	02/06/2024	*	29:22	3-5	.600	1-2	.500	0-0	.000	0	1	1	2.2	2	1	1	0	0	7	8.0
UCF	02/10/2024	*	29:46	4-5	.800	4-5	.800	0-2	.000	1	1	2	2.2	0	0	1	0	0	12	8.2
Kansas	02/12/2024	*	27:27	2-7	.286	2-6	.333	2-3	.667	1	2	3	2.2	1	0	2	0	1	8	8.2
at Iowa St.	02/17/2024	*	25:57	3-8	.375	3-8	.375	0-0	.000	0	0	0	2.1	3	1	0	0	1	9	8.2
TCU	02/20/2024	*	28:29	4-10	.400	3-8	.375	3-3	1.000	0	1	1	2.1	2	0	0	0	1	14	8.4
at UCF	02/24/2024	*	35:51	6-12	.500	4-9	.444	2-3	.667	1	1	2	2.1	1	1	1	0	1	18	8.8
Texas	02/27/2024	*	33:32	2-7	.286	2-4	.500	0-0	.000	0	0	0	2.0	1	0	0	0	0	6	8.7
at West Virginia	03/02/2024	*	20:05	1-5	.200	1-4	.250	0-0	.000	0	3	3	2.0	1	0	0	0	1	3	8.5
at Oklahoma St.	03/05/2024	*	26:31	1-4	.250	0-3	.000	2-2	1.000	0	3	3	2.1	0	1	0	2	0	4	8.3
Totals		22	685:43	83-165	.503	56-118	.475	20-27	.741	15	45	60	2.1	38	15	9	6	14	242	8.3

Games Played	Minutes/ game	Points/ game	FG Pct	3FG Pct	FT Pct	Rebounds/ game	Assists/ game	Turnovers/ game	Assist/Turnover ratio	Steals/ game	Blocks/ game
29	23.6	8.3	50.3	47.5	74.1	2.1	0.5	0.3	1.7	0.5	0.2





CAREER SUPERLATIVES	2023-24	NCAA
Double-Figure Scoring	2	2
Double-Figure Rebounding	0	0
Double-Doubles	0	0
20+ Scoring	0	0
3+ Assists	0	0
2+ Steals	0	2
2+ Blocks	0	1

	Field Goals ON TEAM GP-GS MIN/AVG FG-FGA FG9				oals	3-Poir	nt	F-Thr	ows		Rebo	ounds	•						Sco	ring
SEASO	N TEAM	GP-GS	MIN/AVG	FG-FGA	FG%	3FG-3FGA	3FG%	FT-FTA	FT%	OFF	DEF	TOT	AVG	PF-FO	Α	то	BLK	STL	PTS	AVG
2022-2	3 TTU	30-4	262/8.7	26-61	.426	3-9	.333	26-40	.650	30	28	58	1.9	28-0	4	10	6	8	81	2.7
2023-2	4 TTU	27-6	307/11.4	39-78	.500	0-0	.000	29-42	.690	43	39	82	3.0	47-1	12	21	3	6	107	4.0
TO	TAL	57-10	569/10.0	65-139	.468	3-9	.333	55-82	.671	73	67	140	2.5	75-1	16	31	9	14	188	3.3


Single Game Highs

Single Game Hig	ns	
Statistic	Value	
Points	14	vs Cincinnati 02/03/24
Rebounds	8	vs Oral Roberts 12/12/23
Assists	2	vs North Ala. 01/01/24, vs Kansas 02/12/24, at Oklahoma St. 03/05/24
Steals	2	vs Jackson St. 12/17/22, vs Houston Christian 12/21/22, vs Omaha 12/06/23
Blocks	2	vs Kansas St. 02/11/23
FG Made	7	vs Cincinnati 02/03/24
FG Attempts	10	vs Cincinnati 02/03/24
3FG Made	1	vs Jackson St. 12/17/22, vs Oklahoma 01/07/23, vs Texas 02/13/23
3FG Attempts	2	vs Oklahoma 01/07/23
FT Made	6	vs Kansas 02/12/24
FT Attempts	8	vs Kansas 02/12/24

SEASON STATS

				Tot	al	3-Pointe	ers	Free ti	nrows	ı	Rebo	unds	5							
Opponent	Date	GS	MIN	FG-FGA	PCT	3FG-3FGA	PCT	FT-FTA	PCT	OFF	DEF	тот	AVG	PF	Α	то	BLK	STL	PTS	AVG
Tex. A&M-Commerce	11/08/2023		08:40	0-1	.000	0-0	.000	2-2	1.000	1	2	3	3.0	1	0	1	0	0	2	2.0
San Jose St.	11/12/2023		01:43	0-1	.000	0-0	.000	0-0	.000	0	0	0	1.5	0	0	1	0	0	0	1.0
A&M-Corpus Christi	11/16/2023		06:14	0-0	.000	0-0	.000	0-0	.000	1	0	1	1.3	2	0	1	0	0	0	0.7
vs Villanova	11/22/2023		02:12	0-0	.000	0-0	.000	0-0	.000	0	0	0	1.0	0	0	0	0	0	0	0.5
Omaha	12/06/2023		08:13	0-1	.000	0-0	.000	0-0	.000	0	1	1	1.0	2	0	1	0	2	0	0.4
Oral Roberts	12/12/2023		09:45	2-9	.222	0-0	.000	2-2	1.000	7	1	8	2.2	0	0	0	0	0	6	1.3
vs Vanderbilt	12/16/2023		13:33	2-2	1.000	0-0	.000	0-0	.000	0	4	4	2.4	2	0	0	0	0	4	1.7
UT Arlington	12/21/2023		07:40	1-1	1.000	0-0	.000	1-1	1.000	1	1	2	2.4	0	0	1	0	1	3	1.9
Sam Houston	12/28/2023		11:51	3-4	.750	0-0	.000	0-0	.000	1	1	2	2.3	4	0	0	0	0	6	2.3
North Ala.	01/01/2024		13:31	3-6	.500	0-0	.000	0-0	.000	2	5	7	2.8	0	2	1	1	0	6	2.7
at Texas	01/06/2024		11:34	2-2	1.000	0-0	.000	1-2	.500	1	0	1	2.6	2	0	0	0	0	5	2.9
Oklahoma St.	01/09/2024		07:03	1-1	1.000	0-0	.000	0-0	.000	0	0	0	2.4	2	1	0	0	0	2	2.8
Kansas St.	01/13/2024		04:47	0-0	.000	0-0	.000	2-2	1.000	0	1	1	2.3	0	0	1	0	0	2	2.8
at Houston	01/17/2024		06:19	1-1	1.000	0-0	.000	0-0	.000	1	2	3	2.4	1	0	0	0	0	2	2.7
BYU	01/20/2024		03:19	0-1	.000	0-0	.000	0-0	.000	0	0	0	2.2	0	0	0	0	0	0	2.5
at Oklahoma	01/27/2024		04:58	1-2	.500	0-0	.000	0-0	.000	0	0	0	2.1	2	0	1	0	0	2	2.5
at TCU	01/30/2024		07:34	0-1	.000	0-0	.000	0-2	.000	1	0	1	2.0	1	1	1	0	0	0	2.4
Cincinnati	02/03/2024		15:55	7-10	.700	0-0	.000	0-1	.000	4	2	6	2.2	0	1	1	0	0	14	3.0
at Baylor	02/06/2024	*	16:15	1-5	.200	0-0	.000	0-0	.000	2	2	4	2.3	4	0	2	0	1	2	2.9
UCF	02/10/2024		10:49	2-3	.667	0-0	.000	2-2	1.000	2	1	3	2.4	0	0	0	0	0	6	3.1
Kansas	02/12/2024		19:31	1-2	.500	0-0	.000	6-8	.750	2	2	4	2.4	4	2	1	0	0	8	3.3
at Iowa St.	02/17/2024	*	28:31	4-7	.571	0-0	.000	5-7	.714	3	2	5	2.5	2	1	2	1	0	13	3.8
TCU	02/20/2024	*	14:44	1-5	.200	0-0	.000	0-1	.000	5	0	5	2.7	2	0	2	0	1	2	3.7
at UCF	02/24/2024		09:49	1-3	.333	0-0	.000	3-4	.750	2	2	4	2.7	5	1	1	0	0	5	3.8
Texas	02/27/2024	*	19:48	2-4	.500	0-0	.000	0-2	.000	2	2	4	2.8	4	1	2	0	0	4	3.8
at West Virginia	03/02/2024	*	22:32	2-4	.500	0-0	.000	1-2	.500	3	4	7	2.9	4	0	0	0	0	5	3.8
at Oklahoma St.	03/05/2024	*	19:54	2-2	1.000	0-0	.000	4-4	1.000	2	4	6	3.0	3	2	1	1	1	8	4.0
Totals		6	306:45	39-78	.500	0-0	.000	29-42	.690	43	39	82	3.0	47	12	21	3	6	107	4.0

Games Played	Minutes/ game	Points/ game	FG Pct	3FG Pct	FT Pct	Rebounds/ game	Assists/ game	Turnovers/ game	Assist/Turnover ratio	Steals/ game	Blocks/ game
27	11.4	4.0	50.0	0.0	69.0	3.0	0.4	0.8	0.6	0.2	0.1



CAREER SUPERLATIVES	2023-24	NCAA
Double-Figure Scoring	5	45
Double-Figure Rebounding	0	7
Double-Doubles	0	5
20+ Scoring	0	2
3+ Assists	0	4
2+ Steals	1	17
2+ Blocks	0	9

Led team in scoring against: San Jose (15); Michigan (17) **Note:** Suffered season-ending injury in win over Omaha

				Field G	oals	3-Point		F-Throws			Rebo	unds							Sco	ring
SEASON	TEAM	GP-GS	MIN/AVG	FG-FGA	FG%	3FG-3FGA	3FG%	FT-FTA	FT%	OFF	DEF	TOT	AVG	PF-FO	Α	то	BLK	STL	PTS	AVG
2019-20	AUB	31-0	408/13.2	49-115	.426	27-79	.342	5-18	.278	20	51	71	2.3	34-0	4	22	11	12	130	4.2
2020-21	AUB	27-19	683/25.3	86-229	.376	41-143	.287	28-48	.583	28	69	97	3.6	46-0	20	37	15	24	241	8.9
2021-22	AUB	33-14	646/19.6	66-164	.402	19-86	.221	24-36	.667	56	62	118	3.6	55-0	21	23	10	18	175	5.3
2022-23	ASU	36-35	962/26.7	130-258	.504	28-84	.333	65-100	.650	79	114	193	5.4	97-5	30	50	28	22	353	9.8
2023-24	TTU	8-8	208/26.0	29-55	.527	1-11	.091	25-36	.694	13	23	36	4.5	19-1	9	9	7	5	84	10.5
TOTAL FO	OR TTU	8-8	208/26.0	29-55	.527	1-11	.091	25-36	.694	13	23	36	4.5	19-1	9	9	7	5	84	10.5
тот	AL	135-76	2907/21.5	360-821	.438	116-403	.288	147-238	.618	196	319	515	3.8	251-6	84	141	71	81	983	7.3

Single Game Highs

Siligle Gaille Highs		
Statistic	Value	
Points	26	vs South Carolina 01/22/20
Rebounds	11	vs San Diego 12/18/22
Assists	3	4 times
Steals	3	vs Gonzaga 11/27/20, at Georgia 01/13/21, vs Georgia 02/02/21
Blocks	5	at Georgia 01/13/21
FG Made	10	vs South Carolina 01/22/20
FG Attempts	17	vs Tennessee 02/27/21
3FG Made	7	vs LSU 02/08/20
3FG Attempts	11	vs South Alabama 12/04/20
FT Made	5	4 times
FT Attempts	8	vs Saint Joseph's 11/26/20, at Butler 11/30/23

SEASON STATS

				Tot	al	3-Point	ers	Free th	nrows	ı	Rebo	unds	5							
Opponent	Date	GS	MIN	FG-FGA	PCT	3FG-3FGA	PCT	FT-FTA	PCT	OFF	DEF	тот	AVG	PF	A ·	то	BLK	STL	PTS	AVG
Tex. A&M-Commerce	11/08/2023	*	21:11	0-3	.000	0-2	.000	2-2	1.000	2	2	4	4.0	0	2	1	1	1	2	2.0
San Jose St.	11/12/2023	*	28:23	7-12	.583	0-1	.000	1-1	1.000	2	3	5	4.5	4	0	2	1	0	15	8.5
A&M-Corpus Christi	11/16/2023	*	19:56	2-2	1.000	0-0	.000	0-0	.000	0	4	4	4.3	0	1	2	1	0	4	7.0
vs Villanova	11/22/2023	*	25:42	3-5	.600	1-3	.333	4-6	.667	0	2	2	3.8	4	1	0	1	0	11	8.0
vs UNI	11/23/2023	*	28:26	3-7	.429	0-0	.000	4-6	.667	5	3	8	4.6	1	2	1	0	0	10	8.4
vs Michigan	11/24/2023	*	31:54	6-10	.600	0-2	.000	5-7	.714	2	5	7	5.0	3	2	0	1	2	17	9.8
at Butler	11/30/2023	*	33:43	6-11	.545	0-2	.000	4-8	.500	1	1	2	4.6	5	1	2	2	1	16	10.7
Omaha	12/06/2023	*	18:39	2-5	.400	0-1	.000	5-6	.833	1	3	4	4.5	2	0	1	0	1	9	10.5
Totals		8	207:54	29-55	.527	1-11	.091	25-36	.694	13	23	36	4.5	19	9	9	7	5	84	10.5

Games Played	Minutes/ game	Points/ game	FG Pct	3FG Pct	FT Pct	Rebounds/ game	Assists/ game	Turnovers/ game	Assist/Turnover ratio	Steals/ game	Blocks/ game
8	26.0	10.5	52.7	9.1	69.4	4.5	1.1	1.1	1.0	0.6	0.9

TEXAS TECH - GAME STATS

				Total		3-Pointe	ers	Free thi	ows		Reb	ounds								
Opponent	Date	Score		FG-FGA	PCT	3FG-3FGA	PCT	FT-FTA	PCT	OFF	DEF	TOT	AVG	PF	Α	то	BLK	STL	PTS	AVG
Tex. A&M-Commerce	11/08/2023	73-46	W	22-53	.415	5-23	.217	24-29	.828	11	37	48	48.0	9	11	18	2	5	73	73.0
San Jose St.	11/12/2023	56-42	W	23-59	.390	3-16	.188	7-11	.636	14	26	40	44.0	11	10	11	2	7	56	64.5
A&M-Corpus Christi	11/16/2023	73-64	W	24-54	.444	5-24	.208	20-27	.741	12	28	40	42.7	12	12	17	5	8	73	67.3
vs Villanova	11/22/2023	69-85	L	21-51	.412	14-36	.389	13-22	.591	6	25	31	39.8	19	17	15	6	5	69	67.8
vs UNI	11/23/2023	72-70	W	24-61	.393	8-26	.308	16-19	.842	11	21	32	38.2	17	10	8	5	7	72	68.6
vs Michigan	11/24/2023	73-57	W	25-58	.431	5-21	.238	18-21	.857	13	28	41	38.7	12	11	9	2	3	73	69.3
at Butler	11/30/2023	95-103	Lot	36-68	.529	13-26	.500	10-15	.667	7	17	24	36.6	20	23	7	4	8	95	73.0
Omaha	12/06/2023	87-58	W	29-58	.500	11-28	.393	18-20	.900	11	26	37	36.6	16	16	10	1	8	87	74.8
Oral Roberts	12/12/2023	82-76	W	27-68	.397	10-29	.345	18-24	.750	21	27	48	37.9	6	15	8	2	1	82	75.6
vs Vanderbilt	12/16/2023	76-54	W	26-53	.491	9-16	.563	15-17	.882	11	29	40	38.1	14	22	12	4	8	76	75.6
UT Arlington	12/21/2023	77-66	W	28-62	.452	10-27	.370	11-13	.846	11	26	37	38.0	10	17	17	3	9	77	75.7
Sam Houston	12/28/2023	96-60	W	32-60	.533	15-33	.455	17-24	.708	8	29	37	37.9	17	21	7	4	5	96	77.4
North Ala.	01/01/2024	85-57	W	30-55	.545	8-20	.400	17-19	.895	9	26	35	37.7	13	20	8	6	4	85	78.0
at Texas	01/06/2024	78-67	W	28-53	.528	7-15	.467	15-21	.714	4	23	27	36.9	13	10	9	4	6	78	78.0
Oklahoma St.	01/09/2024	90-73	W	35-59	.593	7-13	.538	13-17	.765	5	25	30	36.5	18	17	4	2	5	90	78.8
Kansas St.	01/13/2024	60-59	W	20-55	.364	5-25	.200	15-18	.833	14	17	31	36.1	10	7	9	1	9	60	77.6
at Houston	01/17/2024	54-77	L	18-49	.367	11-27	.407	7-15	.467	10	18	28	35.6	9	13	14	4	4	54	76.2
BYU	01/20/2024	85-78	W	29-61	.475	10-20	.500	17-18	.944	7	25	32	35.4	9	16	6	2	8	85	76.7
at Oklahoma	01/27/2024	85-84	W	30-57	.526	9-23	.391	16-19	.842	7	25	32	35.3	19	17	10	3	6	85	77.2
at TCU	01/30/2024	78-85	L	27-52	.519	14-28	.500	10-14	.714	4	23	27	34.9	21	23	13	2	3	78	77.2
Cincinnati	02/03/2024	72-75	L	24-59	.407	5-15	.333	19-24	.792	16	19	35	34.9	14	10	11	0	8	72	77.0
at Baylor	02/06/2024	73-79	L	26-53	.491	9-22	.409	12-16	.750	6	18	24	34.4	25	14	14	1	3	73	76.8
UCF	02/10/2024	66-59	W	23-60	.383	7-21	.333	13-15	.867	14	30	44	34.8	11	14	10	2	5	66	76.3
Kansas	02/12/2024	79-50	W	27-55	.491	10-26	.385	15-22	.682	8	34	42	35.1	14	19	8	3	6	79	76.4
at Iowa St.	02/17/2024	74-82	L	24-53	.453	8-28	.286	18-22	.818	6	28	34	35.0	15	13	16	2	4	74	76.3
TCU	02/20/2024	82-81	W	26-66	.394	6-22	.273	24-28	.857	14	22	36	35.1	17	14	9	2	10	82	76.5
at UCF	02/24/2024	61-75	L	20-54	.370	8-28	.286	13-20	.650	10	26	36	35.1	17	12	14	2	4	61	76.0
Texas	02/27/2024	69-81	L	21-59	.356	7-22	.318	20-26	.769	10	20	30	34.9	21	8	9	0	6	69	75.7
at West Virginia	03/02/2024	81-70	W	31-65	.477	13-31	.419	6-8	.750	8	22	30	34.8	16	21	8	0	8	81	75.9
at Oklahoma St.	03/05/2024	75-58	W	28-56	.500	7-21	.333	12-13	.923	10	24	34	34.7	15	16	14	4	13	75	75.9
Total		2276		784-1726	.454	259-712	.364	449-577	.778	298	744	1042	34.7	440	449	325	80	186	2276	75.9
Opponents		2071		757-1771	.427	221-679	.325	336-476	.706	334	688	1022	34.1	506	354	352	104	177	2071	69.0

Texas Tech Averages

Games Played	Points/ game	FG Pct	3FG Pct	FT Pct	Rebounds/ game	Assists/ game	Turnovers/ game	Assist/Turnover ratio	Steals/ game	Blocks/ game
30	75.9	45.4	36.4	77.8	34.7	15.0	10.8	1.4	6.2	2.7

OPPONENTS - GAME STATS

				Total		3-Pointe	ers	Free th	rows		Reb	ounds								
Opponent	Date	Score		FG-FGA	PCT	3FG-3FGA	PCT	FT-FTA	PCT	OFF	DEF	TOT	AVG	PF	Α	TO	BLK	STL	PTS	AVG
Tex. A&M-Commerce	11/08/2023	73-46	W	20-67	.299	5-35	.143	1-1	1.000	9	22	31	31.0	18	9	14	8	12	46	46.0
San Jose St.	11/12/2023	56-42	W	18-53	.340	4-25	.160	2-6	.333	9	19	28	29.5	16	6	16	7	2	42	44.0
A&M-Corpus Christi	11/16/2023	73-64	W	26-64	.406	7-17	.412	5-9	.556	13	20	33	30.7	26	8	17	5	11	64	50.7
vs Villanova	11/22/2023	69-85	L	25-58	.431	9-24	.375	26-32	.813	11	28	39	32.8	19	11	10	1	8	85	59.3
vs UNI	11/23/2023	72-70	W	24-51	.471	9-21	.429	13-19	.684	8	27	35	33.2	19	14	13	2	2	70	61.4
vs Michigan	11/24/2023	73-57	W	22-54	.407	6-20	.300	7-14	.500	9	21	30	32.7	14	8	8	5	4	57	60.7
at Butler	11/30/2023	95-103	Lot	36-66	.545	12-27	.444	19-25	.760	13	27	40	33.7	13	23	12	2	4	103	66.7
Omaha	12/06/2023	87-58	W	22-53	.415	6-22	.273	8-14	.571	9	18	27	32.9	18	9	15	1	4	58	65.6
Oral Roberts	12/12/2023	82-76	W	28-62	.452	16-36	.444	4-4	1.000	7	22	29	32.4	14	15	8	6	5	76	66.8
vs Vanderbilt	12/16/2023	76-54	W	21-59	.356	4-20	.200	8-15	.533	12	17	29	32.1	14	11	9	3	7	54	65.5
UT Arlington	12/21/2023	77-66	W	24-60	.400	8-28	.286	10-13	.769	11	21	32	32.1	13	13	17	6	13	66	65.5
Sam Houston	12/28/2023	96-60	W	22-57	.386	6-17	.353	10-19	.526	12	24	36	32.4	18	7	15	1	2	60	65.1
North Ala.	01/01/2024	85-57	W	22-58	.379	4-19	.211	9-11	.818	11	16	27	32.0	14	6	9	6	5	57	64.5
at Texas	01/06/2024	78-67	W	26-63	.413	6-18	.333	9-14	.643	15	23	38	32.4	18	12	14	4	5	67	64.6
Oklahoma St.	01/09/2024	90-73	W	26-55	.473	9-25	.360	12-19	.632	7	22	29	32.2	17	5	9	1	1	73	65.2
Kansas St.	01/13/2024	60-59	W	22-50	.440	10-23	.435	5-7	.714	11	23	34	32.3	19	10	18	7	3	59	64.8
at Houston	01/17/2024	54-77	L	33-63	.524	8-17	.471	3-3	1.000	12	26	38	32.6	15	14	6	2	9	77	65.5
BYU	01/20/2024	85-78	W	31-70	.443	13-39	.333	3-5	.600	16	26	42	33.2	16	15	12	0	4	78	66.2
at Oklahoma	01/27/2024	85-84	W	29-61	.475	11-26	.423	15-24	.625	12	22	34	33.2	18	17	11	4	6	84	67.2
at TCU	01/30/2024	78-85	L	25-58	.431	11-20	.550	24-32	.750	12	22	34	33.3	16	17	9	1	5	85	68.1
Cincinnati	02/03/2024	72-75	L	29-65	.446	7-20	.350	10-10	1.000	17	22	39	33.5	18	13	13	8	7	75	68.4
at Baylor	02/06/2024	73-79	L	25-51	.490	5-18	.278	24-32	.750	11	22	33	33.5	15	13	11	2	9	79	68.9
UCF	02/10/2024	66-59	W	23-63	.365	5-24	.208	8-12	.667	12	25	37	33.7	17	11	8	2	5	59	68.4
Kansas	02/12/2024	79-50	W	17-52	.327	3-16	.188	13-17	.765	4	22	26	33.3	14	11	9	3	4	50	67.7
at Iowa St.	02/17/2024	74-82	L	33-70	.471	6-19	.316	10-15	.667	11	24	35	33.4	20	13	6	1	8	82	68.2
TCU	02/20/2024	82-81	W	30-71	.423	5-19	.263	16-21	.762	21	28	49	34.0	21	16	12	3	7	81	68.7
at UCF	02/24/2024	61-75	L	27-58	.466	6-12	.500	15-19	.789	9	27	36	34.1	16	10	8	3	11	75	69.0
Texas	02/27/2024	69-81	L	26-56	.464	5-22	.227	24-30	.800	13	31	44	34.4	23	13	12	6	5	81	69.4
at West Virginia	03/02/2024	81-70	W	25-49	.510	9-22	.409	11-17	.647	5	23	28	34.2	14	15	14	2	1	70	69.4
at Oklahoma St.	03/05/2024	75-58	W	20-54	.370	6-28	.214	12-17	.706	12	18	30	34.1	13	9	17	2	8	58	69.0
Total		2071		757-1771	.427	221-679	.325	336-476	.706	334	688	1022	34.1	506	354	352	104	177	2071	69.0
Texas Tech		2276		784-1726	.454	259-712	.364	449-577	.778	298	744	1042	34.7	440	449	325	80	186	2276	75.9

Opponents Averages

Games Played	Points/ game	FG Pct	3FG Pct	FT Pct	Rebounds/ game	Assists/ game	Turnovers/ game	Assist/Turnover ratio	Steals/ game	Blocks/ game
3	0 69.0	42.7	32.5	70.6	34.1	11.8	11.7	1.0	5.9	3.5





BIG 12 CONFERENCE

2023-24 MEN'S BASKETBALL

Conference Standings

Week 18, March 5 | Joni Lehmann | 469-524-1022 | joni@Big12Sports.com

	C onfer	ence			O veral	I					Versus	s Top 25
	W-L	Pct.	Home	Away	W-L	Pct.	Home	Away	Neutral	Streak	Top 10	Top 25
Houston	13-3	.813	8-0	5-3	26-3	.897	16-0	6-3	4-0	W7	1-1	4-1
Iowa State	12-4	.750	8-0	4-4	23-6	.793	17-0	5-4	1-2	W3	2-1	3-5
Baylor	11-6	.647	7-2	4-4	22-8	.733	15-2	4-4	3-2	W3	1-2	5-4
Texas Tech	10-7	.588	6-2	4-5	21-9	.700	14-2	4-6	3-1	W2	1-2	5-4
Kansas	10-7	.588	8-1	2-6	22-8	.733	15-1	3-6	4-1	WI	4-1	7-3
BYU	9-7	.563	6-2	3-5	21-8	.724	15-2	3-6	3-0	W2	1-1	4-3
TCU	8-8	.500	5-3	3-5	19-10	.655	12-3	5-5	2-2	L2	2-2	4-6
Texas	8-9	.471	4-4	4-5	19-11	.633	13-4	4-6	2-1	LI	1-5	3-8
Oklahoma	8-9	.471	5-4	3-5	20-10	.667	14-4	3-5	3-1	WI	0-4	2-7
Kansas State	7-10	.412	6-2	1-8	17-13	.567	14-3	2-8	1-2	L2	2-1	3-7
Cincinnati	6-11	.353	3-5	3-6	17-13	.567	13-5	4-7	0-1	LI	0-4	3-8
UCF	6-10	.375	4-4	2-6	15-13	.536	11-6	2-7	2-0	LI	1-2	3-7
West Virginia	4-12	.250	4-4	0-8	9-20	.310	9-8	0-8	0-4	L3	1-2	2-6
Oklahoma State	4-13	.235	3-6	1-7	12-18	.400	10-8	1-8	1-2	L4	0-3	1-5

Time

THIS WEEK'S SCHEDULE

Monday, March 4

at No. II/II Baylor 93, Texas 85 (ESPN)

Tuesday, March 5

at Oklahoma 74, Cincinnati 71 (Big I2 Now on ESPN+) Texas Tech 75, at Oklahoma State 58 (Big I2 Now on ESPN+) at No. I4/I5 Kansas 90, K-State 68 (ESPN)

Wednesday, March 6

No. I/I Houston at UCF (Big I2 Now on ESPN+)	6:00 p.m. CT/7:00 p.m. ET
TCU at West Virginia (Big I2 Now on ESPN+)	6:00 p.m. CT/7:00 p.m. ET
No. 20/23 BYU at No. 6/6 Iowa State (ESPN2)	8:00 p.m. CT/7:00 p.m. MT

Saturday, March 9

West Virginia at Cincinnati (Big I2 Now on ESPN+)	1:00 p.m. CT/2:00 p.m. ET
Oklahoma at Texas (ESPN)	1:00 p.m. CT
No. 6/6 Iowa State at K-State (ESPN2)	1:00 p.m. CT
No. I4/I5 Kansas at No. I/I Houston (ESPN)	3:00 p.m. CT
UCF at TCU (Big I2 Now on ESPN+)	4:00 p.m. CT/5:00 p.m. ET
No. II/II Baylor at Texas Tech (ESPN2)	5:00 p.m. CT
Oklahoma State at No. 20/23 BYU (Big I2 Now on ESPI	N+)8:00 p.m. CT/7:00 p.m. MT

End of Regular Season.

TEAM VS. TEAM RESULTS

	BU	BYU	UCF	UC	UH	ISU	KU	K-State	OU	OSU	TCU	UT	TTU	WVU
BU	-	WL	W	W	L	W	LW	L	W	W	LW	LW	W	W
BYU	LW	-	WW	L	L	W	W	WL	L	L	W	W	L	W
UCF	L	LL	-	LL	L	L	W	L	W	W		W	LW	WL
UC	L	W	ww	-	LL	L	L	W	LL	L	WL	L	W	L
UH	W	W	W	ww	-	LW	L	W	W	W	L	WW	W	W
ISU	L	L	W	W	WL	-	W	W	LW	W	ww	W	W	W
KU	WL	L	L	W	W	L	-	LW	ww	ww	W	W	L	L
K-State	W	LW	W	L	L	L	WL	-	L	WL	L	L	L	WW
OU	L	W	L	ww	L	WL	LL	W	-	WW	L	L	L	W
OSU	L	W	L	W	L	L	LL	LW	LL	-	L	L	LL	W
TCU	WL	L		LW	W	LL	L	W	W	W	-	L	WL	W
UT	WL	L	L	W	LL	L	L	W	W	W	W	-	LW	LW
TTU	L	W	WL	L	L	L	W	W	W	ww	LW	WL	-	W
WVU	L	L	LW	W	L	L	W	LL	L	L	L	WL	L	-
		l		l			l .		I			l		

CONFERENCE NEWS & NOTES

7:11	The Big I2 is down to the final two games of the regular season. Houston (I3-
	3) continues in the top spot of the standings with a one-game lead over lowa
	State (I2-4). Baylor is in third (I0-6) while BYU, Kansas and Texas Tech are
	tied for fourth (9-7). The top four seeds will earn a double-bye in the Phillips
	66 Big I2 Men's Basketball Championship and begin play in the quarterfinal
	round.

The bracket for the Phillips 66 Big I2 Men's Basketball Championship will be released on Saturday, March 9 at the conclusion of all games. All-Big I2 men's basketball awards will be announced on Sunday, March I0 at 6 p.m. CT.

At least six Big I2 teams have recorded 20-plus wins in every complete season since 2006-07 (I6 seasons). The 20I9-20 and 2020-2I seasons were reduced due to COVID. Three additional teams currently sit at I9 victories.

ESPN.com's latest bracketology (March I) has the Big I2 with a nation-high nine teams projected for the 2024 NCAA men's basketball tournament: I-seed: Houston, 2-seed: lowa State, 3-seed: Baylor, Kansas, 5-seed: BYU, 7-seed: Texas Tech, 8-seed: Oklahoma, Texas, 9-seed: TCU.

The Big I2 has the lowest NET average ranking among conferences at 45.9. No other league is below 60.

The Big I2 is the only conference with five teams in the top I8 and I0 in the top 45 of the NET rankings: I. Houston, 8. Iowa State, I2. BYU, I3. Baylor, I8. Kansas, 27. Texas, 38. TCU, 4I. Oklahoma, 42. Texas Tech and 45. Cincinnati

In Ken Pom ratings, the Big I2 is the only league with six teams in the top 26 and I0 in the top 47: I. Houston, I0. Iowa State, I4. Baylor, I6. BYU, I7. Kansas, 26. Texas, 32. TCU, 33. Texas Tech, 37. Oklahoma and 47. Cincinnati.

The Big I2 has I2 teams in the top 57 of ESPN's Power Index: I. Houston, 9. lowa State, I3. Baylor, I6. BYU, I8. Kansas, 23. Texas, 26. TCU, 3I. Texas Tech, 34. Oklahoma, 36. Cincinnati, 55. K-State and 57. UCF.

The Big I2 holds the second-best average strength of schedule ranking among conferences at 45.8. Nine Conference teams are rated in the NCAA top 50 for cumulative opposition strength of schedule: 6. Kansas, 7. Baylor, 9. Houston, IO. West Virginia, 26. Texas, 27. UCF, 34. Oklahoma State, 37. Cincinnati, and 50. Iowa State.

The Big I2 has nine squads in the top 30 of ESPN's BPI remaining strength of schedule: I. UCF, 5. K-State, I7. Oklahoma State, I8. Baylor, I9. Kansas, 20. Texas, 23. Houston, 28. lowa State and 30. Oklahoma.

- Notes continued on page 5 -

- Notes commueu o



TEXAS TECH UNIVERSITY INFORMAT	ION
Location	Lubbock, Texas
Founded	1923
Enrollment	40,666
Nickname	Red Raiders
Colors	Scarlet (PMS 485c) and Black (Process Black)
Official Mascot	Masked Rider
Unofficial Mascot	Raider Red
Facility • Capacity	United Supermarkets Arena • 15,098
Conference	Big 12 • Charter Member
Chancellor	Tedd L. Mitchell, M.D.
President	Dr. Lawrence Schovanec
Director of Athletics	Kirby Hocutt
Deputy Director of Athletics • Men's Basketball Sport Adm	ninistrator Jonathan Botros
NCAA Faculty Representative	Brian Shannon

TEAM INFORMATION	
2022-23 Record	16-16 (Home: 11-6 • Away: 3-7 • Neutral: 2-3)
2022-23 Big 12 Record • Finish	5-13 • 9th
2022 Big 12 Tournament	0-1 • Quarterfinals
2022 Postseason	NA
Letterwinners Returning/Lost	5/9
Starters Returning/Lost	1/4
Newcomers/Transfers	3/6

COACHING STAFF	
Head Coach (Alma Mater • Year • Season at Tech)	Grant McCasland (Baylor • 1999 • 1st)
Career Record • Texas Tech Record	232-98 (10th NCAA) • 20-9
Assistant Coach	Dave Smart (Queens University • 1st)
Assistant Coach	Matt Braeuer (Wichita State • 1st)
Assistant Coach	Achoki Moikobu (Fort Hays • 1st)
Assistant Coach	Luke Barnwell (Newman • 1st)
General Manager	Kellen Buffington (Paul Quinn • 1st)
Director of Player Development	Clay Wilson (Princeton • 1st)
Director of Operations and Administration	Jardon Powell (Baylor • 1st)
Coordinator of Operations	Cooper Anderson (Texas Tech • 7th)
Head Strength & Conditioning Coach	Andrew Wright (TCU • 1st)
Head Athletic Trainer	Mike Neal (Little Rock • 5th)
Video Coordinator	Chris Nottingham (Baylor • 1st)

I HOGHAM HISTORI	
AUT: D. L/C.	4525 4472 (0011)
All-Time Record (Seasons)	1525-1173 (99th)
All-Time Big 12 Record (Seasons)	189-264 (27)
Big 12 Tournament Record (Appearances)	16-25 (25)
NCAA Tournament Record (Appearances)	20-21 (19)
Conference Regular Season Titles	1 • Big 12 • 2019
	6 • SWC • 1961 • 1962 • 1973 • 1985 • 1995 • 1996
	6 • Border • 1933 • 1934 • 1935 • 1954 • 1955 • 1956
Conference Tournament Titles	5 • SWC • 1976 • 1985 • 1986 • 1993 • 1996
	1956 • 1961 • 1962 • 1973 • 1976 • 1985 • 1986 • 1993 • 1996 •
2002 • 2004 • 2005 • 2007 • 2016 • 2018 • 2019 • 20	21 • 2022
(*2020 NCAA Tournament Canceled)	
NIT Appearances	4
••	1070 - 1005 - 2002 - 2010

(*2020 Tournaments Canceled due to Covid)

PROGRAM HISTORY

ATHLETIC COMMUNICATIONS • RADIO STATION/NETWORK

Senior Associate AD • External Operations & Strategie	Robert Giovannetti	
Men's Basketball SID • Email Address	Wes Bloomquist • v	ves.bloomquist@ttu.edu
Wes Bloomquist Cell		(512) 966-6971

Mailing • Overnight Address

TV • Radio Information

Texas Tech Athletics Communications 2526 South 6th Street, Room 117 Lubbock, TX 79409 Texas Tech Sports Network: KTTU-FM • 97.3 FM Radio Play-by-Play • Geoff Haxton • Analyst: Chris Level/Clark Lammert TV Play-by-Play • Analyst: John Harris • Chris Level

2023-24 ROSTI	ER				TexasTech.com
Chance McMillian	G	6-3	185	SR-TR	Vallejo, California (Grand Canyon)
Lamar Washington	G	6-4	205	SO-1L	Portland, Oregon (Arizona Compass)
Pop Isaacs	G	6-2	180	SO-1L	Las Vegas, Nevada (Coronado HS)
D'Maurian Williams	G	6-3	200	SR-1L	Phoenix, Arizona (Gardner-Webb)
Darrion Williams	G	6-6	210	SO-TR	Sacramento, California (Nevada)
Joe Toussaint	G	6-0	190	SR-TR	Bronx, New York (West Virginia)
Jack Francis	G	6-3	190	SO-RS	Austin (Anderson HS)
KyeRon Lindsay	F	6-8	210	SO-TR	Denton (Georgia)
Warren Washington	F	7-0	225	SR-TR	Escondido, California (Arizona State)
Eemeli Yalaho	F	6-8	240	FR-HS	Jyväskylä, Finland (Western Reserve)
Kerwin Walton	G	6-5	210	SR-1L	Hopkins, Minnesota (North Carolina)
Robert Jennings	F	6-7	230	SO-1L	Desoto (Alliance of Christian Athletes)
Devan Cambridge	F	6-6	215	SR-TR	Nashville, Tennessee (Arizona State)
	Chance McMillian Lamar Washington Pop Isaacs D'Maurian Williams Darrion Williams Joe Toussaint Jack Francis KyeRon Lindsay Warren Washington Eemeli Yalaho Kerwin Walton Robert Jennings	Lamar Washington G Pop Isaacs G D'Maurian Williams G Darrion Williams G Joe Toussaint G Jack Francis G KyeRon Lindsay F Warren Washington F Eemeli Yalaho F Kerwin Walton G Robert Jennings F	Chance McMillian G 6-3 Lamar Washington G 6-4 Pop Isaacs G 6-2 D'Maurian Williams G 6-3 Darrion Williams G 6-6 Joe Toussaint G 6-0 Jack Francis G 6-3 KyeRon Lindsay F 6-8 Warren Washington F 7-0 Eemeli Yalaho F 6-8 Kerwin Walton G 6-5 Robert Jennings F 6-7	Chance McMillian G 6-3 185 Lamar Washington G 6-4 205 Pop Isaacs G 6-2 180 D'Maurian Williams G 6-3 200 Darrion Williams G 6-6 210 Joe Toussaint G 6-0 190 Jack Francis G 6-3 190 KyeRon Lindsay F 6-8 210 Warren Washington F 7-0 225 Eemeli Yalaho F 6-8 240 Kerwin Walton G 6-5 210 Robert Jennings F 6-7 230	Chance McMillian G 6-3 185 SR-TR Lamar Washington G 6-4 205 SO-1L Pop Isaacs G 6-2 180 SO-1L D'Maurian Williams G 6-3 200 SR-1L Darrion Williams G 6-6 210 SO-TR Joe Toussaint G 6-0 190 SR-TR Jack Francis G 6-3 190 SO-RS KyeRon Lindsay F 6-8 210 SO-TR Warren Washington F 7-0 225 SR-TR Eemeli Yalaho F 6-8 240 FR-HS Kerwin Walton G 6-5 210 SR-1L Robert Jennings F 6-7 230 SO-1L

2022-23 STATS

Returners: Lamar Washington (3.4 ppg., 1.8 rpg., 57 assists, 29 steals - 32 games); Pop Isaacs (11.5 ppg., 2.0 rpg., 67 assists, 27 steals - 25 games); D'Maurian Williams (3.1 ppg., 1.3 rpg., 17 assists, 12 steals - 27 games); Kerwin Walton (3.6 ppg., 0.9 rpg., 12 assists, 5 steals - 27 games); Robert Jennings (2.7 ppg., 1.9 rpg., 4 assists, 8 steals, 6 blocks - 30 games)

Transfers: Chance McMilliam (10.4 ppg., 3.1 rpg., 78 assists, 26 steals) - 36 games at Grand Canyon; Darrion Williams (7.6 ppg., 7.3 rpg., 90 assists, 47 steals, 11 blocks) - 33 games at Nevada; Joe Toussaint (9.4 ppg., 2.8 rpg., 89 assists, 29 steals) - 34 games at West Virginia; KyeRon Lindsay (6.2 ppg., 5.2 rpg., 9 steals) - 10 games at Georgia; Warren Washington (9.2 ppg., 6.9 rpg., 60 blocks, 53 assists, 17 steals) - 34 games at Arizona State; Devan Cambridge (9.8 ppg., 5.4 rpg., 30 assists, 28 blocks, 22 steals) - 36 games at Arizona State

Newcomers from High School: Jack Francis; Eemeli Yalaho

ROSTER BREAKDOWN

3 seniors in final year: Devan Cambridge, Joe Toussaint, Warren Washington
3 seniors with 2 more years: D'Maurian Williams, Kerwin Walton, Chance McMillian
6 sophomores: Lamar Washington, Pop Isaacs, Darrion Williams, Jack Francis, KyeRon
Lindsay, Robert Jennings

1 freshman: Eemeli Yalaho

5 from transfer portal: Devan Cambridge (Arizona State), Joe Toussaint (West Virginia), Chance McMillian (Grand Canyon), Warren Washington (Arizona State), Darrion Williams (Nevada)

* Drew Steffe entered tranfer portal on January 4, 2024



BOX SCORES

NC44

NCAA Texas Tech - 75

NO. Name
5 Darrion Williams
25 Robert Jennings
2 Pop Isaacs
6 Joe Toussaint
24 Kerwin Walton
0 Chance McMillian
23 Eemeli Yalaho
1 Lamar Washington
10 Jack Francis
Team

Official Basketball Box Score - Final Texas Tech at Oklahoma St. 03/05/24 Gallagher-Iba Arena, St 2023-24 Men's Basketball

28-56 7-21 12-13 10 24 34 15 13 75 16 14 13 4 2 17

Technical Fouls::NONE

48.1% 28.6% 88.9% 51.7% 42.9% 100% 50.0% 33.3% 92.3%

| Shooting By Period | 1st FG% | 13-27 | 48.1 | 3PT% | 4-14 | 28.6 | FT% | 8-9 | 88.9 | 2nd FG% | 15-29 | 51.7 | 3PT% | 3-7 | 42.9 | FT% | 4-4 | 100 | GM FG% | 25-56 | 50.0 | 3PT% | 7-21 | 33.3 | FT% | 12-13 | 92.3 | Dead Ball Rebounds: | 12-13 | 92.3 | 12-13 | 12-13 | 12-13 | 12-13 | 12-13 | 12-13 | 12-13 | 12-13 | 12-13 | 12-13 | 12-13 | 12-13 | 12-13 | 12-13 | 12-13 | 12-13 | 12-13 | 12-13 | 12-13 | 12-13 | 12-13 | 12-13 | 12-13 | 12-13 | 12-13 | 12-13 | 12-13 | 12-13 | 12-13 | 12-13 | 12-13 | 12-13 | 12-13 | 12-13 | 12-13 | 12-13 | 12-13 | 12-13 | 12-13 | 12-13 | 12-13 | 12-13 | 12-13 | 12-13 | 12-13 | 12-13 | 12-13 | 12-13 | 12-13 | 12-13 | 12-13 | 12-13 | 12-13 | 12-13 | 12-13 | 12-13 | 12-13 | 12-13 | 12-13 | 12-13 | 12-13 | 12-13 | 12-13 | 12-13 | 12-13 | 12-13 | 12-13 | 12-13 | 12-13 | 12-13 | 12-13 | 12-13 | 12-13 | 12-13 | 12-13 | 12-13 | 12-13 | 12-13 | 12-13 | 12-13 | 12-13 | 12-13 | 12-13 | 12-13 | 12-13 | 12-13 | 12-13 | 12-13 | 12-13 | 12-13 | 12-13 | 12-13 | 12-13 | 12-13 | 12-13 | 12-13 | 12-13 | 12-13 | 12-13 | 12-13 | 12-13 | 12-13 | 12-13 | 12-13 | 12-13 | 12-13 | 12-13 | 12-13 | 12-13 | 12-13 | 12-13 | 12-13 | 12-13 | 12-13 | 12-13 | 12-13 | 12-13 | 12-13 | 12-13 | 12-13 | 12-13 | 12-13 | 12-13 | 12-13 | 12-13 | 12-13 | 12-13 | 12-13 | 12-13 | 12-13 | 12-13 | 12-13 | 12-13 | 12-13 | 12-13 | 12-13 | 12-13 | 12-13 | 12-13 | 12-13 | 12-13 | 12-13 | 12-13 | 12-13 | 12-13 | 12-13 | 12-13 | 12-13 | 12-13 | 12-13 | 12-13 | 12-13 | 12-13 | 12-13 | 12-13 | 12-13 | 12-13 | 12-13 | 12-13 | 12-13 | 12-13 | 12-13 | 12-13 | 12-13 | 12-13 | 12-13 | 12-13 | 12-13 | 12-13 | 12-13 | 12-13 | 12-13 | 12-13 | 12-13 | 12-13 | 12-13 | 12-13 | 12-13 | 12-13 | 12-13 | 12-13 | 12-13 | 12-13 | 12-13 | 12-13 | 12-13 | 12-13 | 12-13 | 12-13 | 12-13 | 12-13 | 12-13 | 12-13 | 12-13 | 12-13 | 12-13 | 12-13 | 12-13 | 12-13 | 12-13 | 12-13 | 12-13 | 12-13 | 12-13 | 12-13 | 12-13 | 12-13 | 12-13 | 12-13 | 12-13 | 12-13 | 12-13 | 12-13 | 12-13 | 12-13 | 12-13 | 12-13 | 12-13 | 12-13 | 12-13 | 12-13 | 12-13 | 12-13 | 12-13 |

Texas	Tech - 81		Re	cord: 20	-9 (9-7)																
			FG	3P	FT R		bou	nds	Fo	Fouls		AS	то	ет	Blocks		+/-	Shooting By Period			
NO.	Name		Min	M-A	M-A	M-A	OR	DR	TOT	PF	FD	11-	AS	10	31	BS	BA	+/-	1 st FG	% 15-3	7 40.5%
5	Darrion Williams	F	40:00	6-10	3-4	2-2	2	7	9	2	2	17	4	1	2	0	1	11	3P1	r% 6-16	37.5%
25	Robert Jennings	F	22:32	2-4	0-0	1-2	3	4	7	4	1	5	0	0	0	0	0	-1	FT9	6 3-3	100%
2	Pop Isaacs	G	32:22	4-12	2-6	0-0	0	2	2	1	5	10	5	2	2	0	0	8	2nd FG	% 16-2	8 57.1%
6	Joe Toussaint	G	36:28	9-17	2-6	1-2	1	1	2	3	4	21	7	4	3	0	0	11	3P1	r% 7-15	5 46.7%
24	Kerwin Walton	G	20:05	1-5	1-4	0-0	0	3	3	1	0	3	0	0	1	0	0	8	FT9	6 3-5	60%
23	Eemeli Yalaho		17:28	3-3	0-0	0-0	0	1	1	4	1	6	1	0	0	0	0	12	GM FG	% 31-6	5 47.7%
0	Chance McMillian		31:05	6-14	5-11	2-2	2	4	6	1	1	19	4	0	0	0	1	6	3P1	% 13-3	1 41.9%
Tear	n				-		0	0	0			0		1		•			FT9	6-8	75.0%
Tota	ls			31-65	13-31	6-8	8	22	30	17	14	81	21	8	8	0	2	11	Di	ad Ball R	ebounds:3,

30	17	14	81	21	8	8	0	2	11	Dead Ball Rebound

Most	Virginia - 70		P.	cord: 9-	20 (4.1	2)		Tec	hnica	ıl Fo	ouls	:Isaa	acs 1	^{SI} 14:	:30C	oach	2 ^{na}	13:13	ı
ivest	virginia - 70		ne	FG	3P	FT	Re	Rebound		ds Fouls		тр	AS	то	ет	Blocks		+/-	ı
NO.	Name		Min	M-A	M-A	M-A	OR	DR	TOT	PF	FD	11-	АЗ	10	31	BS	BA	+/-	ı
22	Josiah Harris	F	14:14	1-4	0-3	1-2	0	5	5	1	1	3	0	2	0	0	0	0	ı
7	Jesse Edwards	С	30:03	8-10	0-0	2-5	2	6	8	1	8	18	1	1	1	0	0	-2	ı
2	Kobe Johnson	G	30:12	3-5	2-3	0-0	0	1	1	0	0	8	4	2	0	0	0	-4	ı
3	Kerr Kriisa	G	33:25	3-6	2-5	2-2	0	3	3	1	2	10	4	2	0	0	0	-14	ı
21	RaeQuan Battle	G	32:45	5-11	3-8	2-2	0	3	3	1	0	15	1	3	0	1	0	-5	ı
11	Quinn Slazinski		26:37	3-9	2-3	1-2	1	3	4	1	1	9	4	1	0	1	0	-6	ı
14	Seth Wilson		17:20	0-0	0-0	0-0	0	0	0	3	0	0	1	1	0	0	0	-6	ı
1	Noah Farrakhan		02:43	0-0	0-0	0-0	0	0	0	3	0	0	0	1	0	0	0	-2	ı
24	Pat Suemnick		07:35	1-3	0-0	3-4	2	1	3	3	3	5	0	0	0	0	0	-9	ı
13	Akok Akok		05:06	1-1	0-0	0-0	0	1	1	0	0	2	0	1	0	0	0	-7	ı
Tear	n						0	0	0			0		0		•			ı
Tota	ls			25-49	9-22	11-17	5	23	28	14	15	70	15	14	1	2	0	-11	ı
													To	echr	ical	Fou	ls::N	ONE	•

Shooti	ng By Pe	riod									
1st FG%	16-26	61.5%									
3PT%	8-13	61.5%									
FT%	5-6	83.3%									
2 nd FG%	9-23	39.1%									
3PT%	1-9	11.1%									
FT%	6-11	54.5%									
GM FG%	25-49	51.0%									
3PT%	9-22	40.9%									
FT%	11-17	64.7%									
Dead Ball Rebounds: 2, 2											

Sno	oting By P	erioa
1 st FG ⁹	% 16-26	61.5%
3P1	°% 8-13	61.5%
FT9	6 5-6	83.3%
2 nd FG	% 9-23	39.1%
3P1	r% 1-9	11.1%
FT9	6 6-11	54.5%
GM FG	% 25-49	51.0%
3PT	% 9-22	40.9%
FT9	6 11-17	64.7%
De	ead Ball Reb	ounds: 2, 2

klai	noma St 58		Re	cord: 12														
				FG	3P	FT	Re	bou	nds	Fo	uls	TP		то	от	Blo	cks	+/-
NO.	Name		Min	M-A	M-A	M-A	OR	DR	TOT	PF	FD	11-	АЗ	10	31	BS	BA	+/-
23	Brandon Garrison	С	20:41	1-4	0-0	2-2	4	4	8	2	2	4	3	5	0	2	1	2
5	Quion Williams	G	21:56	2-8	0-2	2-2	2	2	4	1	3	6	1	0	0	0	2	-15
12	Javon Small	G	26:32	4-9	0-4	0-0	0	1	1	1	1	8	3	4	1	0	0	-12
14	Jamyron Keller	G	30:32	1-5	0-4	2-2	0	2	2	2	1	4	0	2	1	0	0	-6
51	John-Michael Wright	G	27:35	3-11	3-9	2-4	1	2	3	2	2	11	0	0	2	0	0	-22
4	Jarius Hicklen		16:11	2-5	1-4	1-1	0	2	2	0	1	6	1	0	1	0	0	-10
32	Mike Marsh		05:57	0-0	0-0	0-0	0	0	0	1	0	0	0	0	0	0	0	-8
2	Eric Dailey Jr.		21:32	4-6	2-3	2-4	0	4	4	1	3	12	1	1	0	0	0	-11
13	Connor Dow		15:11	2-2	0-0	0-0	1	0	1	3	0	4	0	2	2	0	0	-8
21	Justin McBride		11:51	1-4	0-2	1-2	2	0	2	0	2	3	0	3	1	0	1	-1
15	Carson Sager		01:01	0-0	0-0	0-0	0	0	0	0	0	0	0	0	0	0	0	3
35	Weston Church		01:01	0-0	0-0	0-0	0	1	1	0	0	0	0	0	0	0	0	3
Геа	n						2	0	2			0		0				
Γota	ils			20-54	6-28	12-17	12	18	30	13	15	58	9	17	8	2	4	-17
Technical Fouls::NONE																		

FG M-A 8-12 2-2 7-11 3-8 1-4 5-11 2-5 0-2 0-1

3P M-A 2-3 0-0 2-5 0-2 0-3 3-6 0-2 0-0 0-0

Min F 34:01 F 19:54 G 32:34 G 34:13 G 26:31 25:33 22:00 03:20 01:54

+/-	51100111	ng by Pe	riou
+/-	1st FG%	6-28	21.4%
2	3PT%	1-14	7.1%
-15	FT%	4-7	57.1%
-12	2 nd FG%	14-26	53.8%
-6	3PT%	5-14	35.7%
-22	FT%	8-10	80%
-10	GM FG%	20-54	37.0%
-8	3PT%	6-28	21.4%
-11	FT%	12-17	70.6%
-8	Dead	Ball Rebo	ounds: 3. 0

Technical	Fouls::NONE

	TTU	OSU							
L			Points from	TTU	osu	Period	by Pe	eriod S	corina
	25 (2 nd 3:49)	,	Turnovers	21	17		1st	2nd	TOT
Best Scoring Run	9(1st 6:38)	9(2 nd 12:54)	Paint	40	28				70
Lead Changes)	Second Chance	11	6	TTU	38	37	75
Times Tied)	Fast Breaks	12	14				
Time with Lead	39:02	00:00	Bench	18	25	osu	17	41	58
Time with Lead	39:02	00:00	Bench	18	25	030	17	41	36

	TTU	WVU
Biggest lead	13 (2 nd 1:12)	16 (1st 12:04)
Best Scoring Run	8(1 st 6:25)	10(1 st 14:12)
Lead Changes		3
Times Tied	;	3
Time with Lead	14:53	22:48

oints from	Ľ	WVU	Period by Period Scoring											
urnovers	16	11		1st	2nd	TOT								
aint	26	28												
econd Chance	9	7	TTU	39	42	81								
ast Breaks	5	4	wvu	45	25	70								
ench	25	16	WVVU	40	20	70								

NO. Name

5 Darrion Williams 25 Robert Jennings

25 Hobert Jennings 2 Pop Isaacs 6 Joe Toussaint 24 Kerwin Walton 0 Chance McMillian 21 KyeRon Lindsay 1 Lamar Washington Team

| Figure 1 | Figure 2 | Figure 3 | Figure 3

Time with Lead 25:24 07:44

NC44

Texas Tech - 74

NO. Name

5 Darrion Williams
25 Robert Jennings
2 Pop Isaacs
6 Joe Toussaint
24 Kervin Walton
0 Chance McMillian
21 KyeRon Lindsay

Official Basketball Box Score - Final Texas Tech at #10 lowa State

33.3% 10.0% 75% 53.1% 38.9% 90% 45.3% 28.6% 81.8%

Shooting By Per Fig. 1. Shooti

TCU -	81	Re	cord: 18	8-8 (7-6)																
			FG	3P	FT	Re	bou	ınds	Fo	uls	тп	AS	то	от	Blo	cks	+/-		Shooti	ng By Pe	riod
NO.	Name	Min	M-A	M-A	M-A	OR	DR	TOT	PF	FD	11-	AS	10	31	BS	ВА	+/-	151	FG%	15-32	46.99
2	Emanuel Miller F	33:52	5-12	0-2	5-5	5	7	12	2	5	15	1	2	1	0	0	6		зрт%	2-10	20.09
12	Xavier Cork F	04:49	0-0	0-0	2-2	1	1	2	2	1	2	0	0	0	0	0	-2		FT%	6-7	85.79
0	Micah Peavy G	29:39	3-9	0-1	4-7	1	4	5	2	4	10	3	2	0	0	1	-9	2 ⁿ	FG%	15-39	38.59
4	Jameer Nelson Jr. G	31:23	5-11	3-6	1-1	0	2	2	2	2	14	3	4	1	1	0	4		3PT%	3-9	33.39
11	Trevian Tennyson G	20:20	1-6	0-4	0-0	1	2	3	3	0	2	1	2	2	0	0	-5		FT%	10-14	71.49
3	Avery Anderson III	27:17	6-13	2-4	1-1	0	5	5	4	1	15	4	2	2	0	1	-2	GI	IFG%	30-71	42.39
44	Essam Mostafa	18:19	5-6	0-0	0-2	4	4	8	2	2	10	1	0	0	1	0	6		3PT%	5-19	26.39
5	Chuck O'Bannon	17:37	0-3	0-2	3-3	1	1	2	2	2	3	1	0	0	0	0	3		FT%	16-21	76.29
21	JaKobe Coles	16:43	5-11	0-0	0-0	4	2	6	2	0	10	2	0	1	1	0	-6		Dead	Ball Rebo	unds: 2,
Tear	n					4	0	4			0		0								

 Points from
 TCU
 TTU

 Turnovers
 7
 13

 Paint
 44
 34

 Second Chance
 16
 18

 Fast Breaks
 11
 10

 Bench
 38
 19

TCU 38 43

TTU 38 44 81

Points from Turnovers Paint

Bench

Min M-A M-A F 33:02 5-12 1-2 F 14:44 1-5 0-0 G 35:24 4-11 0-5 G 36:07 4-10 1-2 G 28:29 4-10 3-8 26:54 3-7 1-4 23:09 4-9 0-0 02:11 1-2 0-1

15:32 46.9% 2-10 20.0% 6-7 85.7% 15:39 38.5% 3-9 33.3% 10-14 71.4% 30-71 42.3% 5-19 26.3% 16:21 76.2% lall Rebounds: 2, 0 30-71 5-19 16-21 21 28 49 21 17 81 16 12 7 3 2 -1

										- 10	ecnn	ııcaı	Fou	IS::IN	ONE			
Re	cord: 19	-7 (8-5	5)															
	FG	3P	FT	Re	bou	nds	Fo	uls	ΤP	AS	то	ОТ	Blo	cks	+/-	Shooti	ng By Pe	riod
in	M-A	M-A	M-A	OR	DR	TOT	PF	FD	IP	AS	10	51	BS	BA	+/-	1st FG%	13-34	38.2%
:02	5-12	1-2	3-3	3	4	7	4	2	14	1	3	1	0	2	-1	3PT%	3-12	25.0%
:44	1-5	0-0	0-1	5	0	5	2	3	2	0	2	1	0	0	-5	FT%	9-12	75%
:24	4-11	0-5	11-12	0	6	6	3	8	19	4	2	2	0	0	9	2 nd FG%	13-32	40.6%
:07	4-10	1-2	5-5	1	0	1	0	3	14	7	1	3	0	0	5	3PT%	3-10	30.0%
:29	4-10	3-8	3-3	0	1	1	2	1	14	0	0	1	0	0	-11	FT%	15-16	93.8%
:54	3-7	1-4	2-2	1	3	4	2	1	9	1	0	0	0	0	8	GM FG%	26-66	39.4%
:09	4-9	0-0	0-2	1	6	7	3	3	8	1	1	2	2	1	3	3PT%	6-22	27.3%
:11	1-2	0-1	0-0	1	0	1	1	0	2	0	0	0	0	0	-3	FT%	24-28	85.7%
				2	2	4			0		0					Dead	Ball Rebo	unds: 2,
	26-66	6-22	24-28	14	22	36	17	21	82	14	9	10	2	3	1			
_		•					•			Te	echn	ical	Fou	ls::N	ONE			

Shooting By Period											
1 st FG%	13-34	38.2%									
3PT%	3-12	25.0%									
FT%	9-12	75%									
2nd FG%	13-32	40.6%									
3PT%	3-10	30.0%									
FT%	15-16	93.8%									
GM FG%	26-66	39.4%									
3PT%	6-22	27.3%									
FT%	24-28	85.7%									

				FG	3P	FT	Re	bου	ınds	Fo	uls	TP		то	ОТ.	Blo	cks	+/-
NO.	Name		Min	M-A	M-A	M-A	OR	DR	TOT	PF	FD	IP	AS	10	51	BS	BA	+/-
0	Tre King	F	24:54	4-8	0-1	0-1	0	3	3	2	2	8	0	1	1	0	0	9
12	Robert Jones	F	25:20	5-6	0-0	0-0	3	4	7	4	1	10	1	0	2	1	0	3
22	Milan Momcilovic	F	33:42	5-14	0-3	0-1	0	1	1	1	3	10	1	2	0	0	0	17
3	Tamin Lipsey	G	26:58	3-8	0-2	4-5	1	3	4	3	3	10	4	2	2	0	1	2
10	Keshon Gilbert	G	35:07	8-16	4-7	4-6	2	6	8	2	5	24	5	0	1	0	1	3
5	Curtis Jones		29:59	4-11	2-6	2-2	1	2	3	2	1	12	2	0	0	0	0	-1
24	Hason Ward		09:21	1-3	0-0	0-0	0	1	1	4	0	2	0	1	2	0	0	7
4	Demarion Watson		06:48	2-2	0-0	0-0	0	3	3	1	0	4	0	0	0	0	0	-2
1	Jackson Paveletzke		07:51	1-2	0-0	0-0	0	1	1	1	0	2	0	0	0	0	0	2
Гean	1				•		4	0	4			0		0				•
Γota	s			33-70	6-19	10-15	11	24	35	20	15	82	13	6	8	1	2	8

FT M-A 4-4 5-7 4-4 1-1 0-0 2-2 2-4

+/-	Shootii	ng By Pe	riod
+/-	1st FG%	17-39	43.6%
9	3PT%	2-11	18.2%
3	FT%	2-4	50%
17	2 nd FG%	16-31	51.6%
2	3PT%	4-8	50.0%
3	FT%	8-11	72.7%
-1	GM FG%	33-70	47.1%
7	3PT%	6-19	31.6%
-2	FT%	10-15	66.7%
2	Dead	Ball Rebo	unds: 2, 0

	160	iiiicai	rouis	NOIN
d	by P		coring	
	1st	2nd	TOT	

44

TP AS TO ST Blocks
BS BA
12 2 4 2 0 0

28 34 16 20 74 13 16 4 2 1 -8

TTU 24 50

ISU 38

							-
Biggest lead	0 (48) 40 570	a cond co as	Points from	TTU	ISU	Period	d
	, ,	21 (2 nd 11:23)	Turnovers	0	28		Γ
Best Scoring Run	7(2 nd 7:57)	10(1st 8:42)	Paint	22	44		r
Lead Changes		1	Second Chance	9	11	TTU	l
Times Tied		1	Fast Breaks	0	11	ISU	ľ
Γime with Lead	00:18	37:35	Bench	16	20	150	

NC44

Utilicial Basketball Box Score - F Texas Tech at UCF 02/24/24 Addition Financial Accord

			,	Ч
,	Hartness,	Christopher	Merio	

48.1% 37.5% 63.6%

45.2% 75.0% 100% 46.6% 50.0% 78.9%

Officials:	Keith	Kimble,	Jeb	Hartness,	Christopher	Merio

· CAU	7 TCGH - 01	- 110	coid. It	0 10 0	"/															
			FG	3P	FT	Rebounds Fouls		uls	TD	AS	то	ет	Blo	cks	+/-	Shoo	ing By Pe	riod		
NO.	Name	Min	M-A	M-A	M-A	OR	DR	TOT	PF	FD	11-	AS	10	31	BS	BA	+/-	1 st FG%	11-30	36.7%
5	Darrion Williams F	40:00	6-14	1-3	6-7	3	8	11	1	5	19	3	0	1	1	0	-14	3PT%	4-14	28.6%
22	Warren Washington F	12:34	0-1	0-0	0-0	0	2	2	3	0	0	1	3	0	0	0	-5	FT%	6-8	75%
2	Pop Isaacs G	37:01	3-12	1-8	1-2	0	4	4	2	2	8	1	3	0	0	0	-13	2nd FG%	9-24	37.5%
6	Joe Toussaint G	39:12	1-7	0-6	1-2	0	1	1	1	2	3	3	1	2	0	0	-12	3PT%	4-14	28.6%
24	Kerwin Walton G	35:51	6-12	4-9	2-3	1	1	2	1	2	18	1	1	1	0	1	-14	FT%	7-12	58.3%
25	Robert Jennings	09:49	1-3	0-0	3-4	2	2	4	5	4	5	1	1	0	0	0	-1	GM FG%	20-54	37.0%
1	Lamar Washington	07:56	0-2	0-0	0-0	1	0	1	2	0	0	1	1	0	0	2	-3	3PT%	8-28	28.6%
21	KyeRon Lindsay	00:31	0-0	0-0	0-0	0	0	0	0	0	0	0	1	0	0	0	0	FT%	13-20	65.0%
23	Eemeli Yalaho	17:06	3-3	2-2	0-2	1	5	6	2	1	8	1	3	0	1	0	-8	Dea	Ball Rebo	unds: 4, 0
Tear	n	•				2	3	5			0		0		•					
Tota	ls		20-54	8-28	13-20	10	26	36	17	16	61	12	14	4	2	3	-14			
						_			_			_	-		_					

		Technical Fouls::NONE																		
UCF -	- 75		Re	cord: 14	l-12 (5-	9)														
				FG	3P	FT	Re	bou	ınds	Fo	uls	ΤP		то	от.	Blo	cks		Shoot	ing By Pe
NO.	Name		Min	M-A	M-A	M-A	OR	DR	TOT	PF	FD	IP	AS	10	51	BS	BA	+/-	1st FG%	13-27
11	Ibrahima Diallo	F	19:52	2-5	0-0	2-3	0	2	2	3	5	6	0	0	1	2	0	-1	3PT%	3-8
21	C.J. Walker	F	19:41	2-7	0-0	4-4	1	7	8	1	2	8	1	2	0	0	1	8	FT%	7-11
2	Shemarri Allen	G	27:28	3-6	0-1	3-4	0	2	2	3	3	9	0	1	2	1	0	12	2 nd FG%	14-31
3	Darius Johnson	G	32:35	5-14	3-7	3-4	2	1	3	1	3	16	5	0	4	0	1	10	3PT%	3-4
24	Jaylin Sellers	G	26:35	6-11	2-3	1-2	0	1	1	1	2	15	1	0	1	0	0	8	FT%	8-8
5	Omar Payne		20:08	4-7	0-0	0-0	0	5	5	3	0	8	2	1	1	0	0	15	GM FG%	27-58
13	Marchelus Avery		07:31	0-1	0-0	2-2	1	0	1	0	2	2	0	0	0	0	0	-4	3PT%	6-12
1	Antwann Jones		11:44	3-4	0-0	0-0	0	2	2	1	0	6	1	1	0	0	0	-2	FT%	15-19
31	Thierno Sylla		18:30	1-1	1-1	0-0	1	6	7	2	0	3	0	0	0	0	0	9	Dead	Ball Rebo
12	DeMarr Langford Jr.		15:56	1-2	0-0	0-0	2	1	3	1	0	2	0	2	2	0	0	15		
Tear	n						2	0	2			0		1						
Tota	ils			27-58	6-12	15-19	9	27	36	16	17	75	10	8	11	3	2	14		

											Te	chnica	I Fouls:	:NONE
	TTU	UCF		Points	from	_	TTU	ше	=1					i
Biggest lead	5 (1 st 15:42)	a a hear a	-				110			Period	by Pe	eriod S	coring	
Diggest lead	5 (1" 15:42)	19 (2.0 1:0	9)	Turno	vers		8	17	1		1st	2nd	TOT	
Best Scoring Run	5(1st 15:42)	10(2 nd 1:0	9)	Paint			12	32	1					
Lead Changes		5		Secon	nd Cha	nce	9	9	1	TTU	32	29	61	
Times Tied		2		Fast E	Breaks		15	13	1	UCF	36	39	75	
Time with Lead	09:39	28:43		Bench	1		13	21	1	UCF	30	39	75	

NC44 Texas

Official Basketball Box Score - Fit

Texas at Texas Tech

02/27/24 United Supermarkets Arena, L.

Texas	3 - 81		Re	cord: 18	3-10 (7·	-8)															
				FG	3P	FT Rebour		nds	Fo	uls	тп	AS	то	от	Blo	cks	+/-	Shoo	ting By P	eriod	
NO.	Name		Min	M-A	M-A	M-A	OR	DR	TOT	PF	FD	"	AS	10	31	BS	BA	+/-	1 st FG%	18-30	60.0%
1	Dylan Disu	П	31:00	9-16	0-2	3-4	0	6	6	4	3	21	2	3	0	0	0	10	3PT%	4-12	33.3%
23	Dillon Mitchell	F	21:60	0-2	0-0	2-2	4	4	8	1	2	2	1	2	1	2	0	-16	FT%	7-9	77.8%
3	Max Abmas	G	30:19	5-15	4-12	4-4	0	0	0	4	3	18	4	0	0	0	0	16	2 nd FG%	8-26	30.8%
4	Tyrese Hunter	G	34:56	2-4	0-1	0-1	1	3	4	4	1	4	2	3	1	0	0	18	3PT%	1-10	10.0%
9	Ithiel Horton	G	20:30	0-1	0-1	2-2	1	0	1	3	1	2	0	0	0	0	0	-9	FT%	17-21	81%
2	Chendall Weaver		31:16	3-7	0-2	9-11	2	6	8	3	6	15	2	1	1	1	0	7	GM FG%	26-56	46.4%
5	Kadin Shedrick		07:47	5-6	0-0	0-2	2	4	6	2	2	10	0	2	0	2	0	7	3PT%	5-22	22.7%
30	Brock Cunningham		22:12	2-5	1-4	4-4	3	4	7	2	3	9	2	1	2	1	0	27	FT%	24-30	80.0%
14	Alex Anamekwe		00:00	0-0	0-0	0-0	0	0	0	0	0	0	0	0	0	0	0	0	Dea	d Ball Reb	unds: 2, 0
Team							0	4	4			0		0							
Tota	ils			26-56	5-22	24-30	13	31	44	23	21	81	13	12	5	6	0	12			

													Te	echn	ical	Fou	ls::N	ONE	
Texas	Tech - 69		Re	cord: 19	-9 (8-7	י													
				FG	3P	FT	Re	bοι	ınds	Fo	uls	Ŧ	AS	то.	ОТ.	Blo	cks	+/-	H
NO.	Name		Min	M-A	M-A	M-A	OR	DR	TOT	PF	FD	IP	AS	10	51	BS	BA	+/-	Ш
5	Darrion Williams	Т	35:20	4-9	2-3	6-6	3	5	8	3	4	16	1	2	2	0	1	-20	Н
25	Robert Jennings	F	19:48	2-4	0-0	0-2	2	2	4	4	4	4	1	2	0	0	1	-8	Н
2	Pop Isaacs	G	36:18	5-18	2-8	5-5	0	2	2	4	4	17	1	1	1	0	3	-6	П
6	Joe Toussaint	G	32:26	3-10	0-2	7-9	0	2	2	4	8	13	5	3	2	0	0	-15	Н
24	Kerwin Walton	G	33:32	2-7	2-4	0-0	0	0	0	1	0	6	0	0	0	0	1	-3	Н
0	Chance McMillian		32:59	4-8	1-4	1-2	3	6	9	2	2	10	0	0	0	0	0	0	ш
21	KyeRon Lindsay		01:34	0-0	0-0	0-0	0	0	0	2	0	0	0	0	0	0	0	-7	Н
23	Eemeli Yalaho		06:00	1-3	0-1	1-2	0	1	1	0	1	3	0	0	0	0	0	-4	Н
1	Lamar Washington		02:03	0-0	0-0	0-0	0	0	0	1	0	0	0	0	1	0	0	3	١.
Team 2 2 4 0 1																			
Tota	ls			21-59	7-22	20-26	10	20	30	21	23	69	8	9	6	0	6	-12	

-/-		Shoot	ing By Pe	eriod
	1 st	FG%	8-33	24.2%
20		3РТ%	1-10	10.0%
-8		FT%	6-8	75%
-6	2 nd	FG%	13-26	50.0%
15		зрт%	6-12	50.0%
-3		FT%	14-18	77.8%
0	GM	FG%	21-59	35.6%
-7		3PT%	7-22	31.8%
4		FT%	20-26	76.9%
3		Dead	Ball Rebo	unds: 3, 1

ò	•	_	,	٥	_	į
ch	nical	Fou	ıls:T	eam	2 nd ·	10:1

	TEX	TTU	Points from	TEV	TTU	_			
Biggest lead	nd	et		IEX	110	Period	l by P	eriod S	Scoring
	29 (2 nd 17:01)	0 (15 20:00)	Turnovers	15	16		1st	2nd	TOT
Best Scoring Run	9(1st 2:05)	7(2 nd 15:03)	Paint	32	26		47		
Lead Changes	0	•	Second Chance	13	14	TEX	4/	34	81
Times Tied	0		Fast Breaks	11	3	TTU	23	46	69
Time with Lead	38:42	00:00	Bench	34	13	110	23	40	09

United Supermarkets Arena, 2023-24 Men's Basketball

NC44

Official Basketball Box Score - Final Texas Tech at Baylor 02/06/24 Foster Pavilion, Waco, Texas

																	0	uis. O	wy m
Cinci	nnati - 75		Re	cord: 15	-7 (4-5)													
				FG	3P	FT	Re	bou	ınds	Fo	uls	TP	40	то	ет	Blo	cks	+/-	lГ
NO.	Name	N	Min	M-A	M-A	M-A	OR	DR	TOT	PF	FD	11-	AS	10	31	BS	BA	+/-	15
30	Viktor Lakhin	F 16	6:51	1-6	0-1	2-2	3	1	4	0	1	4	1	2	1	1	0	-7	
41	Simas Lukosius	35	5:21	6-12	4-7	0-0	1	3	4	0	2	16	2	5	2	0	0	8	
55	Aziz Bandaogo (26	6:53	3-6	0-0	4-4	5	5	10	0	5	10	0	1	0	2	0	1	2 ^r
1	Day Day Thomas (3 25	5:34	3-8	1-3	2-2	0	3	3	2	1	9	4	2	1	2	0	12	
15	John Newman III	32	2:52	5-9	1-4	0-0	2	3	5	4	3	11	2	1	1	0	0	6	
0	Dan Skillings Jr.	28	8:45	6-14	0-3	2-2	5	2	7	3	2	14	2	2	1	3	0	7	G
13	Jamille Reynolds	10	0:24	2-3	0-0	0-0	0	3	3	3	0	4	1	0	0	0	0	4	Н
2	Jizzle James	14	4:26	3-7	1-2	0-0	0	1	1	2	0	7	1	0	1	0	0	-9	Н
10	Josh Reed	08	8:54	0-0	0-0	0-0	0	0	0	4	0	0	0	0	0	0	0	-7	_
Tear	n		,				1	1	2			0		0					
Tota	ıls			29-65	7-20	10-10	17	22	39	18	14	75	13	13	7	8	0	3	l

Shooti	ng By P	eriod
1 st FG%	15-30	50.0%
3PT%	4-11	36.4%
FT%	2-2	100%
2 nd FG%	14-35	40.0%
3PT%	3-9	33.3%
FT%	8-8	100%
GM FG%	29-65	44.6%
3PT%	7-20	35.0%
FT%	10-10	100.0%
Dead	Ball Reb	ounds: 0, 0

exas	Tech - 73		Re	cord: 16)												
				FG	3P	FT	Re	bou	ınds	Fo	uls	TP	AS	то	от	Blo	cks	+/-
NO.	Name		Min	M-A	M-A	M-A	OR	DR	TOT	PF	FD	11-	АЗ	10	31	BS	BA	+/-
5	Darrion Williams	Ŧ	36:41	6-9	2-3	3-4	0	2	2	4	3	17	2	2	0	0	0	0
25	Robert Jennings	F	16:15	1-5	0-0	0-0	2	2	4	4	1	2	0	2	1	0	1	-7
2	Pop Isaacs	G	33:48	4-12	2-7	1-2	0	3	3	2	2	11	5	4	1	0	1	-10
6	Joe Toussaint	G	34:49	5-10	1-3	7-8	2	1	3	5	6	18	6	2	0	0	0	-1
24	Kerwin Walton	G	29:22	3-5	1-2	0-0	0	1	1	2	2	7	1	1	0	0	0	2
0	Chance McMillian		30:04	6-10	3-6	0-0	0	5	5	2	0	15	0	2	1	0	0	-7
21	KyeRon Lindsay		11:38	1-1	0-0	0-0	0	1	1	4	0	2	0	1	0	1	0	1
1	Lamar Washington		01:11	0-0	0-0	0-0	0	0	0	0	0	0	0	0	0	0	0	-2
23	Eemeli Yalaho		05:24	0-1	0-1	1-2	0	0	0	1	1	1	0	0	0	0	0	-5
3	D'Maurian Williams		00:48	0-0	0-0	0-0	0	0	0	1	0	0	0	0	0	0	0	-1
Tean	n						2	3	5			0		0				
Tota	ls	12-16	6	18	24	25	15	73	14	14	3	1	2	-6				
										_			Te	echn	ical	Fou	ls::N	ON

ks	+/-		Shooti	ng By Pe	eriod
BA	+/-	1 st	FG%	12-24	50.0%
0	0		зрт%	4-11	36.4%
1	-7		FT%	7-9	77.8%
1	-10	2 nd	FG%	14-29	48.3%
0	-1		3PT%	5-11	45.5%
0	2		FT%	5-7	71.4%
0	-7	GM	FG%	26-53	49.1%
0	1		зрт%	9-22	40.9%
0	-2		FT%	12-16	75.0%
0	-5		Dead	Ball Rebo	unds: 3, 1
0	-1				
^	6	ı			

Texas	Tech - 72	Re	cord: 16	-5 (5-3)													
			FG	3P	FT	Re	bοι	nds	Fo	uls	TP	40	то	ет	Blo	cks	+/-	
NO.	Name	Min	M-A	M-A	M-A	OR	DR	TOT	PF	FD	11-	AS	10	31	BS	BA	+/-	15
5	Darrion Williams F	37:15	2-5	0-0	3-3	4	3	7	1	2	7	2	3	2	0	0	4	ıll
22	Warren Washington F	22:34	2-9	0-0	3-4	3	2	5	3	3	7	1	2	1	0	1	-3	ıllı
2	Pop Isaacs G	35:13	5-19	3-9	9-12	0	1	1	1	8	22	2	5	1	0	2	-5	2 ⁿ
6	Joe Toussaint G	26:07	1-3	0-0	0-0	1	1	2	5	2	2	4	0	2	0	0	0	
24	Kerwin Walton G	30:17	4-6	2-3	2-2	1	2	3	2	1	12	0	0	0	0	0	2	
0	Chance McMillian	28:23	3-7	0-3	2-2	1	2	3	2	1	8	0	0	1	0	3	-6	GI
25	Robert Jennings	15:55	7-10	0-0	0-1	4	2	6	0	1	14	1	1	0	0	2	2	ıllı
3	D'Maurian Williams	02:45	0-0	0-0	0-0	0	1	1	0	0	0	0	0	0	0	0	-7	ıll
23	Eemeli Yalaho	01:31	0-0	0-0	0-0	0	0	0	0	0	0	0	0	1	0	0	-2	_
Tear	n					2	5	7			0		0					1
Tota	do.		24 EQ	E 1E	10.24	10	10	25	14	10	70	10	11	0	0	0	2	i i

Shooti	ng By Pe	riod
1st FG%	13-27	48.1%
3PT%	4-7	57.1%
FT%	7-11	63.6%
2 nd FG%	11-32	34.4%
3PT%	1-8	12.5%
FT%	12-13	92.3%
GM FG%	24-59	40.7%
3PT%	5-15	33.3%
FT%	19-24	79.2%
Dead	Ball Rebo	unds: 2, 0

Technical Fouls: NONE

ylc	or - 79		Re	cord: 17	-5 (6-3	3)																
				FG	3P	FT	Re	bou	nds	Fo	uls	TD	40	то	от	Blo	cks	+/-		Shootii	ng By F	۰e
Ю.	. Name		Min	M-A	M-A	M-A	OR	DR	TOT	PF	FD	11-	AS	10	31	BS	BA	+/-	1 st	FG%	12-31	
11	Jalen Bridges	F	26:06	3-5	1-2	0-0	2	2	4	0	0	7	2	1	0	0	0	-2		3PT%	3-13	
21	Yves Missi	F	25:50	5-7	0-0	7-8	2	5	7	3	7	17	1	1	1	1	1	15		FT%	9-12	
2	Jayden Nunn	G	31:52	5-10	1-4	3-4	1	4	5	3	4	14	2	2	1	0	0	6	2 nd	FG%	13-20	
4	Ja'Kobe Walter	G	32:29	2-9	1-5	3-4	2	0	2	3	4	8	2	1	2	1	0	7		3PT%	2-5	
10	RayJ Dennis	G	35:30	5-9	2-5	9-12	0	4	4	3	7	21	5	3	4	0	0	8		FT%	15-20	
13	Langston Love		28:35	2-5	0-0	2-4	1	3	4	1	2	6	1	2	1	0	0	7	GM	FG%	25-51	
15	Josh Ojianwuna		12:50	2-2	0-0	0-0	0	2	2	2	0	4	0	1	0	0	0	-11		3PT%	5-18	
1	Miro Little		02:04	0-1	0-1	0-0	0	2	2	0	1	0	0	0	0	0	0	-2		FT%	24-32	
33	Caleb Lohner		03:24	1-2	0-1	0-0	2	0	2	0	0	2	0	0	0	0	0	0		Dead	Ball Rel	bo
23	Jonathan Tchamwa Tchatchoua		01:20	0-1	0-0	0-0	1	0	1	0	0	0	0	0	0	0	0	2				
ear	m						0	0	0			0		0								
ota	als			25-51	5-18	24-32	11	22	33	15	25	79	13	11	9	2	1	6				
													Te	echn	ical	Fou	ls::N	ONE	,			

						Τe	chnic	al Fouls
TTU	BAY	Points from	TTU	BAY	Daviad	by D	orlad C	ooring
ggest lead 6 (1 st 3:28) 15 (2 nd 3:4 est Scoring Run 7(1 st 13:20) 13(2 nd 6:38		Turnovers	11	16	renou			TOT
7(1st 13:20)	13(2 nd 6:38)	Paint	20	36				
	4	Second Chance	2	6	110	35	38	73
	9	Fast Breaks	5	8	DAY	00	40	79
09:32	24:44	Bench	18	12	BAY	36	43	79
	6 (1 st 3:28) 7(1 st 13:20)	6 (1 st 3:28) 15 (2 nd 3:40) 7(1 st 13:20) 13(2 nd 6:38) 4 9	6 (1 st 3:28) 15 (2 nd 3:40) Turnovers 7(1 st 13:20) 13(2 nd 6:38) Paint 4 Second Chance 9 Fast Breaks	6 (1 st 3:28) 15 (2 nd 3:40) 7(1 st 13:20) 13 (2 nd 6:38) 4 9 Fonts from TTU Turnovers 11 Paint 20 Second Chance 2 Fast Breaks 5	6 (1 st 3:28) 15 (2 nd 3:40) Turnovers 11 16 7 (1 st 13:20) 13 (2 nd 6:38) Paint 20 36 9 Second Chance 2 6 9 Fast Breaks 5 8	Control Cont	TTU	Points from TTU BAY Period by Period 2 Period Period 2 Period Period 2 P

CIN TTU

 Points from
 CIN
 TTU

 Turnovers
 9
 10

 Paint
 28
 30

 Second Chance
 13
 17

 Fast Breaks
 9
 3

 Bench
 25
 22

 Period by Period Scoring

 1st
 2nd
 TOT

 CIN
 36
 39
 75
 TTU 37 35

NC44 UCF - 59

NO. Name
5 Omar Payne
1 Antwann Jone
2 Shemarri Allen
3 Darius Johnson
24 Jaylin Sellers
31 Thierno Sylla
13 Marchelus Avery
21 C.J. Walker
22 Nils Machowski
15 Tyler Hendricks
Team

Official Basketball Box Score - Final UCF at Texas Tech 2/10/24 United Supermarkets Arena, Lubbock 2023-24 Men's Basketball

Re	cord: 13	-9 (4-6)															
	FG	3P	FT	Re	bou	ınds	Fo	uls	TP		то	ОТ.	Blo	cks		Shooti	ng By Pe	eriod
in	M-A	M-A	M-A	OR	DR	TOT	PF	FD	IP	AS	10	51	BS	BA	+/-	1st FG%	10-31	32.3%
48	3-4	0-0	0-2	3	2	5	2	1	6	1	0	0	1	0	-8	3PT%	1-14	7.1%
15	2-8	0-4	0-0	0	3	3	1	1	4	3	1	0	0	0	-9	FT%	4-5	80%
10	0-2	0-1	0-0	1	1	2	4	2	0	3	0	0	0	0	-9	2 nd FG%	13-32	40.6%
37	4-13	1-5	5-5	1	1	2	5	2	14	3	2	2	0	1	3	3PT%	4-10	40.0%
36	5-13	4-6	0-0	0	2	2	1	1	14	1	3	0	0	0	-14	FT%	4-7	57.1%
34	2-5	0-2	0-0	2	7	9	2	0	4	0	0	1	1	0	3	GM FG%	23-63	36.5%
34	2-4	0-2	0-1	2	1	3	1	1	4	0	1	0	0	0	-2	3PT%	5-24	20.8%
80	5-10	0-1	3-4	3	5	8	1	3	13	0	1	1	0	1	4	FT%	8-12	66.7%
42	0-3	0-2	0-0	0	1	1	0	0	0	0	0	1	0	0	-3	Dead	Ball Rebo	unds: 2, 0
36	0-1	0-1	0-0	0	1	1	0	0	0	0	0	0	0	0	0			
				0	1	1			0		0							
	23-63	5-24	8-12	12	25	37	17	11	59	11	8	5	2	2	-7			
										Т	echr	nical	Fou	ls::N	ONE			

-8		3PT%	1-14	7.1%
-9		FT%	4-5	80%
-9	2 ⁿ	d FG%	13-32	40.6%
3		3PT%	4-10	40.0%
-14		FT%	4-7	57.1%
3	GI	/ FG%	23-63	36.5%
-2		3PT%	5-24	20.8%
4		FT%	8-12	66.7%
-3	_	Dead	Ball Rebo	unds: 2, 0
0				

kans	as - 50		Re	cord: 19)												
				FG	3P	FT	Re	bou	nds	Fo	uls	TD	AS	то	СТ	Blo	cks	+/-
NO.	Name		Min	M-A	M-A	M-A	OR	DR	TOT	PF	FD	11-	AS	10	31	BS	BA	+/
24	KJ Adams, Jr.	F	36:21	1-10	0-1	3-4	1	2	3	1	2	5	3	0	0	0	1	-2
1	Hunter Dickinson	С	30:00	2-12	0-2	1-2	2	5	7	3	3	5	3	2	1	0	1	-3
3	Dajuan Harris Jr.	G	35:30	2-8	0-3	3-4	0	1	1	0	3	7	3	3	1	1	0	-2
10	Johnny Furphy	G	32:07	4-8	1-3	4-4	1	6	7	1	2	13	2	1	0	1	0	-1
25	Nicolas Timberlake	G	29:25	5-7	2-4	1-1	0	3	3	3	1	13	0	3	0	0	0	-2
23	Parker Braun		05:32	0-0	0-0	0-0	0	0	0	1	0	0	0	0	0	1	0	4
13	Elmarko Jackson		24:25	3-5	0-2	1-2	0	1	1	4	3	7	0	0	2	0	0	-1
12	Wilder Evers		01:42	0-1	0-0	0-0	0	0	0	0	0	0	0	0	0	0	1	-2
20	Michael Jankovich		02:40	0-1	0-1	0-0	0	0	0	1	0	0	0	0	0	0	0	2
22	Dillon Wilhite		01:16	0-0	0-0	0-0	0	0	0	0	0	0	0	0	0	0	0	-2
5	Chris Carter		01:02	0-0	0-0	0-0	0	0	0	0	0	0	0	0	0	0	0	-2
Tear	n						0	4	4			0		0				
Tota	ıls			17-52	3-16	13-17	4	22	26	16	14	50	11	9	4	3	3	-2

^	ST	Blo	cks	.,		Shooti	ng By Pe	riod
U	31	BS	BA	+/-	1 st	FG%	9-26	34.6%
0	0	0	1	-29		3PT%	2-7	28.6%
2	1	0	1	-36		FT%	8-9	88.9%
3	1	1	0	-28	2 nd	FG%	8-26	30.8%
1	0	1	0	-10		3PT%	1-9	11.1%
3	0	0	0	-25		FT%	5-8	62.5%
0	0	1	0	4	GM	FG%	17-52	32.7%
0	2	0	0	-17		3PT%	3-16	18.8%
0	0	0	1	-2		FT%	13-17	76.5%
О	0	0	0	2	_	Dead	Ball Rebo	unds: 1, (
О	0	0	0	-2				
О	0	0	0	-2				
1								

53.8% 57.1% 20% 44.8% 16.7% 82.4% 49.1% 38.5% 68.2%

CAUL	Tech - 66		ne	cord: 17														_
				FG	3P	FT	Re	bou	nds	Fo	uls	TP		то	от	Blo	cks	+/-
NO.	Name		Min	M-A	M-A	M-A	OR	DR	TOT	PF	FD	11	АЗ	10	31	BS	BA	+/-
5	Darrion Williams	F	37:53	6-11	0-2	1-1	4	9	13	3	2	13	3	0	1	0	0	11
22	Warren Washington	F	29:11	5-8	0-0	0-0	6	5	11	1	2	10	2	3	0	2	0	3
2	Pop Isaacs	G	32:54	2-13	1-5	2-2	0	5	5	3	3	7	6	3	0	0	0	-2
6	Joe Toussaint	G	31:19	2-10	1-3	6-6	0	3	3	1	5	11	2	3	3	0	1	5
24	Kerwin Walton	G	29:46	4-5	4-5	0-2	1	1	2	0	2	12	0	1	0	0	0	11
0	Chance McMillian		27:09	2-9	1-6	2-2	0	4	4	3	1	7	1	0	1	0	1	7
25	Robert Jennings		10:49	2-3	0-0	2-2	2	1	3	0	2	6	0	0	0	0	0	4
1	Lamar Washington		00:59	0-1	0-0	0-0	0	0	0	0	0	0	0	0	0	0	0	-4
21	KyeRon Lindsay		00:00	0-0	0-0	0-0	0	0	0	0	0	0	0	0	0	0	0	0
Team								2	3			0		0				
Tota	ls			23-60	7-21	13-15	14	30	44	11	17	66	14	10	5	2	2	7

| Record: 13-0 (4-5) | Records | Rec

	Shooti	ng By Pe	riod		
1 st	FG%	12-35	34.3%		
	зрт%	5-15	33.3%		
	FT%	2-4	50%		
2 ^{nc}	FG%	11-25	44.0%		
	зрт%	2-6	33.3%		
	FT%	11-11	100%		
GM	FG%	23-60	38.3%		
	3PT%	7-21	33.3%		
	FT%	13-15	86.7%		
Dead Ball Rebounds: 0, 0					

100%	
38.3%	
33.3%	
86.7%	
nds:0 0	

NC44

2	,	4	-	•
			s::N	

	UCF	TTU	Points from	шог	TTU				
Biggest lead	0 (48) 20:00)	10 (18 7:16)	Turnovers		110	Period	by P	eriod S	
				8	7		1st	2nd	TOT
Best Scoring Run	6(1 st 2:22)	8(2 nd 0:11)	Paint	30	28		0.5		
Lead Changes	(Ď	Second Chance	15	14	UCF	25	34	59
Times Tied	2	2	Fast Breaks	8	2	TTU	31	35	66
Time with Lead	00:00	37:26	Bench	21	13	110	31	33	00

Totals	17-52	3-16	
exas Tech - 79 Re	cord: 18	-6 (7-4)

Texas	Tech - 79	Re	cord: 18	3-6 (7-4)																	
			FG	3P	FT	FT Rebounds			Fouls		ΤD	AS	то	от	Blocks		+/-	Sho	oti	ng By Pe	riod
NO.	Name	Min	M-A	M-A	M-A	OR	DR	тот	PF	FD	11-	AS	10	31	BS	BA	+/-	1 st FG	%	14-26	53.89
5	Darrion Williams F	37:08	12-12	4-4	2-2	1	10	11	1	2	30	3	1	2	1	0	29	3P1	%	8-14	57.19
22	Warren Washington F	20:25	5-7	0-0	1-5	2	4	6	2	3	11	2	1	1	1	1	11	FT9	6	1-5	209
2	Pop Isaacs G	33:50	1-9	1-6	4-4	0	4	4	1	1	7	5	1	1	0	1	25	2 nd FG	%	13-29	44.89
6	Joe Toussaint G	34:27	2-9	2-4	0-0	0	4	4	3	1	6	3	1	0	0	1	29	3PT	%	2-12	16.79
24	Kerwin Walton G	27:27	2-7	2-6	2-3	1	2	3	1	1	8	0	2	1	0	0	12	FT9	6	14-17	82.49
0	Chance McMillian	22:22	3-8	1-6	0-0	0	2	2	2	0	7	3	1	1	0	0	17	GM FG	%	27-55	49.19
25	Robert Jennings	19:31	1-2	0-0	6-8	2	2	4	4	6	8	2	1	0	0	0	14	3P1	%	10-26	38.59
1	Lamar Washington	01:16	0-0	0-0	0-0	0	0	0	0	0	0	0	0	0	0	0	2	FT9	6	15-22	68.29
21	KyeRon Lindsay	01:16	1-1	0-0	0-0	0	0	0	0	0	2	0	0	0	1	0	2	De	ead I	Ball Rebo	unds: 5.
23	Eemeli Yalaho	01:16	0-0	0-0	0-0	0	0	0	0	0	0	0	0	0	0	0	2				
10	Jack Francis	01:02	0-0	0-0	0-0	0	2	2	0	0	0	1	0	0	0	0	2				
Tear	n		•	-	-	2	4	6			0		0		•						
Tota	ls		27-55	10-26	15-22	8	34	42	14	14	79	19	8	6	3	3	29				

Official Basketball Box Score - Fina Kansas at Texas Tech 2/12/24 United Supermarkets Arena, Lubt 2023-24 Men's Basketball

	ø	٥	3	3	2	
,	chni	cal I	Foul	s::N0	ONE	

	KAN	TTU	Points from	KAN	TT11				
Biggest lead	0 (48) 20:00)	29 (2 nd 1:45)		KAN		Period	by Pe	eriod S	
			Turnovers	4	12		1st	2nd	TOT
Best Scoring Run	8(1 st 12:07)	9(1 st 6:50)	Paint	20	28	.,	28		
Lead Changes		0	Second Chance	0	7	KAN	28	22	50
Times Tied		1	Fast Breaks	11	5	TTU	37	42	79
Time with Lead	00:00	38:25	Bench	7	17	110	31	42	79

BYU TTU



Official Basketball Box Score - BYU at Texas Tech Supermarkets Arena, Lubbock

Official Basketball Box Score - Firmai Texas Tech at Houston NC44

Texas Tech - 54 Record: 14-3 (3-1)								ials: N								
			FG	3P	FT	Re	bοι	ınds	Fo	uls	TP		то	ОТ.	Blo	cks
NO.	Name	Min	M-A	M-A	M-A	OR	DR	TOT	PF	FD	IP	AS	10	51	BS	BA
5	Darrion Williams F	27:51	2-9	1-4	0-0	0	4	4	4	1	5	2	2	0	1	0
22	Warren Washington	33:41	2-5	0-0	2-6	5	4	9	1	6	6	3	1	2	3	1
2	Pop Isaacs C	32:15	4-15	3-10	1-2	0	2	2	0	1	12	5	4	1	0	0
6	Joe Toussaint C	34:27	2-4	1-2	4-7	0	3	3	1	3	9	2	4	0	0	0
24	Kerwin Walton	32:05	6-11	6-9	0-0	2	1	3	0	0	18	0	1	0	0	1
0	Chance McMillian	23:24	1-4	0-2	0-0	1	1	2	1	3	2	1	0	1	0	0
25	Robert Jennings	06:19	1-1	0-0	0-0	1	2	3	1	1	2	0	0	0	0	0
1	Lamar Washington	09:58	0-0	0-0	0-0	0	0	0	1	0	0	0	0	0	0	0
Tear	n	•	•	•	•	1	1	2			Λ		2		•	

Shooting By Pe

1st FG% 10-26
3PT% 6-14
FT% 3-7
2nd FG% 8-23
3PT% 5-13
FT% 4-8
GM FG% 18-49
3PT% 11-27
FT% 7-15
Dead Ball Baber 38.5% 42.9% 42.9% 34.8% 38.5% 50% 36.7% 40.7%

Shooting By Period

nds: 0. 0	Team
105.0,0	Totals

BYU -	- 78		Re	cord: 14	-4 (2-3)																
				FG	3P	FT	Re	bοι	ınds	Fo	uls	TP	AS	то.		Blo	cks	+/-	Shoot	ing By Pe	eriod
NO.	Name		Min	M-A	M-A	M-A	OR	DR	TOT	PF	FD	IP	AS	10	51	BS	BA	+/-	1st FG%	18-33	54.59
50	Aly Khalifa	С	27:42	9-17	2-8	1-2	1	6	7	1	2	21	3	1	0	0	0	6	3PT%	10-20	50.09
2	Jaxson Robinson	G	32:15	3-12	2-10	0-0	1	0	1	3	1	8	4	2	0	0	0	-6	FT%	2-3	66.79
15	Richie Saunders	G	33:20	6-9	2-2	2-3	2	2	4	1	2	16	1	0	1	0	0	-14	2 nd FG%	13-37	35.1%
20	Spencer Johnson	G	35:19	2-9	0-5	0-0	2	4	6	2	1	4	0	2	3	0	2	-7	3PT%	3-19	15.8%
30	Dallin Hall	G	33:41	4-9	4-8	0-0	2	5	7	5	0	12	6	3	0	0	0	0	FT%	1-2	50%
21	Trevin Knell		17:27	2-4	2-4	0-0	0	2	2	3	0	6	0	0	0	0	0	-8	GM FG%	31-70	44.39
45	Fousseyni Traore		12:18	4-8	0-0	0-0	3	5	8	1	2	8	1	4	0	0	0	-13	3PT%	13-39	33.3%
12	Townsend Tripple		07:58	1-2	1-2	0-0	2	0	2	0	1	3	0	0	0	0	0	7	FT%	3-5	60.09
Tear	n		•				3	2	5			0		0					Dead	Ball Rebo	ounds: 0,
Tota	ls			31-70	13-39	3-5	16	26	42	16	9	78	15	12	4	0	2	-7			
													Т	echr	nical	Fou	ls::N	ONE			
exas	Tech - 85		Re	cord: 15	-3 (4-1)																
				FG	3P	FT	F	Reb	ounds	s F	oul	s _,	AS			. Ble	ocks		Shoot	ing By Pe	eriod
NO.	Name		Min	M-A	M-A	M-A	c	R D	R TO	T PI	FE	۱۱۱ د	AS	110	181	BS	ВА	+/-	1st FG%	12-34	35.3%
5	Darrion Williams	F	33:44	2-5	1-1	2-2	: :	2 6	8 6	1	- 1	7	3	1	1	0	0	7	3PT%	4-11	36.49
22	Warren Washington	F	36:41	8-12	0-0	3-3		1 8	3 9	3	2	15	1	0	1	1	0	4	FT%	4-4	1009
		_									-			-			-	-			

			FG	3P	FT	Re	bou	nds	Fo	uls	TP	40	то	ет	Blo	cks	+/-
NO.	Name	Min	M-A	M-A	M-A	OR	DR	TOT	PF	FD	IP	AS	10	51	BS	ВА	+/-
5	Darrion Williams F	33:44	2-5	1-1	2-2	2	6	8	1	1	7	3	1	1	0	0	7
22	Warren Washington F	36:41	8-12	0-0	3-3	1	8	9	3	2	19	1	0	1	1	0	4
2	Pop Isaacs G	36:09	11-19	6-9	4-4	0	5	5	1	3	32	4	3	3	0	0	3
6	Joe Toussaint G	26:21	1-10	0-2	3-4	1	2	3	1	5	5	5	1	1	1	0	7
24	Kerwin Walton G	25:06	2-6	2-6	0-0	0	2	2	1	0	6	0	0	0	0	0	4
0	Chance McMillian	32:24	4-7	1-2	5-5	3	2	5	2	4	14	2	0	1	0	0	7
25	Robert Jennings	03:19	0-1	0-0	0-0	0	0	0	0	0	0	0	0	0	0	0	3
1	Lamar Washington	06:16	1-1	0-0	0-0	0	0	0	0	1	2	1	0	1	0	0	0
Tear	m	•				0	0	0			0		1				
Tota	nis		29-61	10-20	17-18	7	25	32	9	16	85	16	6	8	2	0	7
_						_			_		_	_					

: 15	5-3 (4-1)																	
à	3P	FT	Re	bou	nds	Fo	uls	TD	AS	Τ0		Blo	cks	+/-		Shooti	ng By Pe	riod
A	M-A	M-A	OR	DR	тот	PF	FD	IP	AS	10	51	BS	ВА	+/-	1 st	FG%	12-34	35.3%
5	1-1	2-2	2	6	8	1	1	7	3	1	1	0	0	7		3PT%	4-11	36.4%
2	0-0	3-3	1	8	9	3	2	19	1	0	1	1	0	4		FT%	4-4	100%
19	6-9	4-4	0	5	5	1	3	32	4	3	3	0	0	3	2 ^{nc}	FG%	17-27	63.0%
0	0-2	3-4	1	2	3	1	5	5	5	1	1	1	0	7		3PT%	6-9	66.7%
ŝ	2-6	0-0	0	2	2	1	0	6	0	0	0	0	0	4		FT%	13-14	92.9%
7	1-2	5-5	3	2	5	2	4	14	2	0	1	0	0	7	GM	IFG%	29-61	47.5%
1	0-0	0-0	0	0	0	0	0	0	0	0	0	0	0	3		3PT%	10-20	50.0%
1	0-0	0-0	0	0	0	0	1	2	1	0	1	0	0	0		FT%	17-18	94.4%
			0	0	0			0		1						Dead	Ball Rebo	unds: 0, 0
61	10-20	17-18	7	25	32	9	16	85	16	6	8	2	0	7				
									Te	chni	cal	Foul	s::N	ONE				
1	Points	from	Ti	BYU	TTI	ı	D		D			orin	_					
1 1	Turnov		T	4	22		rei	iou	1st	-		TOT						
	Paint		+	32	32				ısı	2n	a	101	-					
		d Chan	ce	18	7	+	В١	ľU	48	30)	78						
11	Fast B	reaks	1	2	12	ı	-		32	50		85	1					
] [Bench			17	16		Т	U	32	50	,	85	_					

Hous	ton - 77		Red	ord: 15-	2 (2-2)													
				FG	3P	FT	Re	bou	nds	Fo	uls	TP	40	то	от	Blo	cks	+/-
NO.	Name		Min	M-A	M-A	M-A	OR	DR	TOT	PF	FD	11-	AS	10	31	BS	BA	+/-
5	Ja'Vier Francis	F	24:52	3-7	0-0	0-0	2	4	6	1	0	6	0	0	1	2	1	31
13	J'Wan Roberts	F	29:16	6-9	0-0	0-0	3	4	7	2	2	12	2	1	2	0	0	16
1	Jamal Shead	G	33:38	12-16	2-3	3-3	0	4	4	1	2	29	10	2	2	0	1	30
4	LJ Cryer	G	34:22	3-8	2-4	0-0	0	2	2	2	0	8	2	0	1	0	1	24
21	Emanuel Sharp	G	20:57	3-8	2-5	0-0	0	3	3	3	1	8	0	1	0	0	1	9
11	Damian Dunn		28:06	2-6	1-2	0-0	2	2	4	0	2	5	0	0	2	0	0	16
25	Joseph Tugler		12:40	1-2	0-0	0-0	0	5	5	4	0	2	0	1	1	0	0	-4
3	Ramon Walker Jr.		10:06	1-4	1-3	0-0	3	1	4	0	2	3	0	0	0	0	0	-1
8	Mylik Wilson		02:57	1-2	0-0	0-0	0	0	0	2	0	2	0	1	0	0	0	-4
20	Ryan Elvin		01:50	0-0	0-0	0-0	0	0	0	0	0	0	0	0	0	0	0	-2
2	Cedric Lath		01:16	1-1	0-0	0-0	1	0	1	0	0	2	0	0	0	0	0	0
Tear	n						1	1	2			0		0				
Tota	ls			33-63	8-17	3-3	12	26	38	15	9	77	14	6	9	2	4	23
														oobr	iool	F	lau Ni	ONII

18-49 11-27 7-15 10 18 28 9 15 54 13 14 4 4 2 23

Technical Fouls: NONE

	Shooti	ng By P	eriod
1 st	FG%	15-35	42.9%
	3PT%	6-10	60.0%
	FT%	2-2	100%
2 nd	FG%	18-28	64.3%
	3PT%	2-7	28.6%
	FT%	1-1	100%
GM	FG%	33-63	52.4%
	3PT%	8-17	47.1%
1	FT%	3-3	100.0%

chr	ical	Foul	ls::N	ONE	

	TTU	HOU	n		HOU				
Biggest lead	2 (481 44:46)	27 (2 nd 2:58)	Points from	110	HOU	Period	by Pe	eriod S	
			Turnovers	7	17		1st	2nd	TOT
Best Scoring Run	5(1st 6:29)	13(1st 7:24)	Paint	8	40				
Lead Changes		4	Second Chance	7	10	TTU	29	25	54
Times Tied		2	Fast Breaks	2	10	HOU	38	39	77
Time with Lead	05:08	32:17	Bench	4	14	ноо	38	39	//

NC44

Official Basketball Box Score - Final **Texas Tech at Oklahoma** 01/27/24 Lloyd Noble Center, Norman 2023-24 Men's Basketball

12-32 4-13 5-6 18-25 5-10 11-13 30-57 9-23 37.5% 30.8% 83.3% 72.0% 50.0% 84.6% 52.6% 39.1%

84.2%

NC44

Official Basketball Box Score - F Texas Tech at TCU 01/30/24 Ed and Rae Scholmaier Arena, F 2023-24 Men's Basketbal

Game Time: 6:00 PM Game Duration: 2:18 Attendance: 6.903

Texas	Tech - 85	В	ecord: 16	6-3 (5-1)														
			FG	3P	FT	Re	bou	ınds	Fo	uls	тп	AS	то	ет	Blo	cks	+/-		Shootin
NO.	Name	Min	M-A	M-A	M-A	OR	DR	TOT	PF	FD	11-	AS	10	31	BS	BA	+/-	1 st	FG%
5	Darrion Williams	F 34:1	2-10	0-3	3-4	4	7	11	3	4	7	5	1	0	0	0	-6		3PT%
22	Warren Washington	F 35:02	5-6	0-0	0-0	0	7	7	3	3	10	2	0	1	3	1	10		FT%
2	Pop Isaacs	36:13	4-11	1-6	9-10	0	3	3	2	6	18	4	2	0	0	1	-7	2 ^{nc}	FG%
6	Joe Toussaint	33:42	5-11	1-5	3-4	0	1	1	1	4	14	6	4	4	0	2	7		3PT%
24	Kerwin Walton	3 18:23	3-3	1-1	0-0	0	1	1	5	0	7	0	0	1	0	0	-1		FT%
0	Chance McMillian	31:42	10-13	6-8	1-1	3	5	8	2	1	27	0	1	0	0	0	4	GM	FG%
25	Robert Jennings	04:58	1-2	0-0	0-0	0	0	0	2	0	2	0	1	0	0	0	-9		3PT%
1	Lamar Washington	05:49	0-1	0-0	0-0	0	1	-1	1	0	0	0	0	0	0	0	7		FT%
Tear	n					0	0	0			0		1						Dead E
Tota	ls		30-57	9-23	16-19	7	25	32	19	18	85	17	10	6	3	4	1		
												Te	chn	ical	Foul	s::N	ONE		

													Te	chn	ical	Fou	ls::N	ONE
Oklah	noma - 84		Re	cord: 1	5-5 (3-4)													
				FG	3P	FT	Re	bou	ınds	Fo	uls	TP	AS	то	СТ	Blo	cks	+/-
NO.	Name		Min	M-A	M-A	M-A	OR	DR	TOT	PF	FD	11-	AS	10	31	BS	BA	+/-
10	Sam Godwin	П	24:42	3-3	0-0	7-8	2	6	8	3	5	13	1	1	0	0	0	-2
14	Jalon Moore	F	25:52	3-4	1-1	0-0	0	1	1	2	0	7	0	2	1	1	0	8
2	Javian McCollum	G	24:29	2-11	2-7	1-1	0	1	1	3	1	7	3	0	0	0	0	-5
3	Otega Oweh	G	31:42	6-12	0-2	2-5	3	3	6	2	6	14	2	3	3	2	1	7
12	Milos Uzan	G	30:14	5-14	2-5	1-2	1	1	2	4	1	13	5	0	0	0	1	3
0	Le'Tre Darthard		21:16	1-4	1-4	0-0	0	1	1	3	0	3	0	2	1	0	0	-7
5	Rivaldo Soares		26:40	6-10	3-5	4-6	2	8	10	1	4	19	4	0	1	1	1	-10
1	John Hugley IV		15:01	3-3	2-2	0-2	1	0	1	0	2	8	1	2	0	0	0	-2
45	Luke Northweather		00:04	0-0	0-0	0-0	0	0	0	0	0	0	1	0	0	0	0	3
Tear	n						3	1	4			0		1				
Tota	ıls			29-61	11-26	15-24	12	22	34	18	19	84	17	11	6	4	3	-1
													Te	chn	ical	Fou	ls::N	ONE

6		Sh	ooting By P	eriod
	+/-	1 st FG	% 13-30	43.3%
	-2	3P	T % 5-13	38.5%
	8	FT	% 3-6	50%
	-5	2 nd FG	% 16-31	51.6%
	7	3P	T% 6-13	46.2%
	3	FT	% 12-18	66.7%
	-7	GM FG	% 29-61	47.5%
	-10	3P	T% 11-26	42.3%
	-2	FT	% 15-24	62.5%
	3	D	ead Ball Reb	ounds: 3, 0

Texas	Tech - 78		Re		5-4 (5-2)														_			
				FG	3P	FT	Re	bou	ınds	Fo	uls	TP	Λς.	то	ет	Blo	cks	+/-		Shooti	ng By Pe	riod
NO.	Name	1	Min	M-A	M-A	M-A	OR	DR	TOT	PF	FD		73		٥.	BS	BA	T /-	13	st FG%	13-24	54.2%
5	Darrion Williams	- 2	29:22	2-5	2-3	0-0	1	4	5	4	2	6	2	0	0	1	0	2		3PT%	6-12	50.0%
22	Warren Washington	3	31:14	6-7	0-0	2-2	0	6	6	4	1	14	1	2	0	0	0	-1		FT%	4-8	50%
2	Pop Isaacs C	3	39:29	8-18	5-11	4-4	1	4	5	2	4	25	9	2	1	0	0	-7	21	nd FG%	14-28	50.0%
6	Joe Toussaint C	3	32:48	1-3	0-1	4-4	0	2	2	3	6	6	9	8	0	0	0	4		3PT%	8-16	50.0%
24	Kerwin Walton	3 2	25:03	3-5	2-4	0-0	0	4	4	4	0	8	0	0	1	0	0	-9		FT%	6-6	100%
0	Chance McMillian	2	29:54	7-13	5-9	0-0	1	0	1	1	1	19	1	0	1	0	0	-12	G	M FG%	27-52	51.9%
25	Robert Jennings	0	7:34	0-1	0-0	0-2	1	0	1	1	1	0	1	1	0	0	1	-8		3PT%	14-28	50.0%
1	Lamar Washington	0	04:36	0-0	0-0	0-2	0	2	2	2	1	0	0	0	0	1	0	-4		FT%	10-14	71.4%
Tear	n						0	1	1			0		0						Dead	Ball Rebo	unds: 2,
Tota	ls			27-52	14-28	10-14	4	23	27	21	16	78	23	13	3	2	1	-7				
											Te	chn	ical	Foul	s:ls	aacs	2 nd	11:26				
rcu -	85		Rec	cord: 16	5-5 (5-3)																	
				FG	3P	FT	Re	ebou	ınds	Fo	uls	тп		τ0	ОТ	Blo	ocks	. ,		Shooti	ng By Pe	riod
NO.	Name	П	Min	M-A	M-A	M-A	OR	DR	TOT	PF	FD	I'P	AS	то	51	BS	BA	+/-	11	# FG%	13-31	41.9%

cu -	- 85		Re	cord: 16	-5 (5-3)																
				FG	3P	FT	Re	bou	nds	Fo	uls	Ŧ	•	то	от.	Blo	cks	+/-	Shootii	ng By Pe	eriod
NO.	Name		Min	M-A	M-A	M-A	OR	DR	TOT	PF	FD	IP	AS	10	51	BS	BA	+/-	1st FG%	13-31	41.99
2	Emanuel Miller	F	30:08	2-7	0-2	7-10	3	2	5	3	6	11	3	2	0	0	0	2	3PT%	4-10	40.09
8	Ernest Udeh Jr.	C	14:32	1-2	0-0	2-2	3	4	7	1	2	4	1	0	0	0	0	12	FT%	10-11	90.99
0	Micah Peavy	G	32:12	7-14	4-4	0-2	2	3	5	1	2	18	4	2	1	0	0	14	2 nd FG%	12-27	44.49
3	Avery Anderson III	G	16:37	1-5	1-4	0-0	0	3	3	3	0	3	3	0	0	0	0	0	3PT%	7-10	70.09
11	Trevian Tennyson	G	34:59	7-13	4-8	5-5	0	3	3	2	2	23	2	2	1	0	0	4	FT%	14-21	66.79
4	Jameer Nelson Jr.		25:15	2-9	2-2	4-7	1	3	4	2	6	10	3	0	2	0	2	5	GM FG%	25-58	43.19
12	Xavier Cork		16:16	1-1	0-0	0-0	1	0	1	0	0	2	0	2	0	0	0	-9	3PT%	11-20	55.09
5	Chuck O'Bannon		13:28	0-2	0-0	2-2	1	2	3	1	1	2	1	0	0	0	0	6	FT%	24-32	75.09
21	JaKobe Coles		13:33	4-5	0-0	4-4	0	0	0	3	2	12	0	1	1	1	0	6	Dead	Ball Rebo	ounds: 5
44	Essam Mostafa		03:00	0-0	0-0	0-0	1	0	1	0	0	0	0	0	0	0	0	-5			
Tear	m						0	2	2			0		0							
Tota	ıls			25-58	11-20	24-32	12	22	34	16	21	85	17	9	5	1	2	7			

									. oa.o
	TTU	TCU	Points from	TTII	TCU				
Biggest lead	11 (1817:00)	12 (2 nd 12:12)				Period	by Pe	erioa S	coring
Diggeot icua	,	,	Turnovers	13	13		1st	2nd	TOT
Best Scoring Run	8(1 st 7:26)	11(1 st 4:33)	Paint	24	22				70
Lead Changes		2	Second Chance	0	14	TTU	36	42	78
Times Tied	6		Fast Breaks	13	17	TCU	40	45	85
Time with Lead	11:11	26:00	Bench	19	26	100	40	45	85

	TTU	OKLA				
Biggest lead	8 (1 st 12:53)	9 (1st 3:23)				
Best Scoring Run	8(1 st 12:53)	12(1st 7:26)				
Lead Changes	13					
Times Tied	1	1				
Time with Lead	14:02	20:41				

oints from	TTU	OKLA	Period b	Period by Period Scoring									
ırnovers	17	17		1st	2nd	TOT							
aint	38	34		33	52	05							
econd Chance	9	14	TTU	33	52	85							
ast Breaks	6	6	OKLA	34	50	84							
ench	29	30	OKLA	34	50	04							

TTU TEX

26:45 09:50

13 (2nd 0:25) 7 (1st 11:59)

 Best Scoring Run
 10(1st 8:20)
 8(2nd 18:17)

 Lead Changes
 5

Biggest lead

CIAI BASKETDAII BOX SCORE - FI Texas Tech at Texas

NC44 North Ala. - 57

NO. Name
23 Tim Smith, Jr.
34 Dallas Howell
15 Eoin Nelson
5 Jacari Lane
2 Josiah Fulcher
0 Will Soucie
35 Jamal Albritton
12 Detalian Brown
4 Canin Jefferson
Team

Min F 19:57 F 23:04 C 23:48 G 23:20 G 27:52 23:18 19:35 08:13 19:00 11:53 FG M-A 0-3 4-8 2-7 1-9 7-12 2-5 4-5 0-1 1-5 1-3 3P FT
M-A M-A
0-2 0-0
3-7 0-0
0-0 0-0
0-3 2-2
0-0 5-7
0-1 0-0
1-1 0-0
0-0 2-2
0-3 0-0
0-2 0-0

Official Basketball Box Score - Final North Ala. at Texas Tech

TP AS TO ST

37.0% 28.6% 83.3% 38.7% 16.7% 80% 37.9% 21.1% 81.8%

Shooting By Pe

FG% 10-27
3PT% 2-7
FT% 5-6
nd FG% 12-31
3PT% 2-12
FT% 4-5
M FG% 22-58
3PT% 4-19
FT% 9-11
Deed Ball Baby

																Offic	ials: (Serry P	ollaro	i, Marques	Pettigrew,	Amy Bonner
Texas	Tech - 78		Re	cord: 12	-2 (1-0)																
				FG	3P	FT	Re	bou	nds	Fo	uls	TD	•	то	ОТ.	Blo	cks	+/-		Shootii	ng By Pe	riod
NO.	Name		Min	M-A	M-A	M-A	OR	DR	TOT	PF	FD	IP	AS	10	51	BS	ВА	+/-	15	FG%	15-30	50.0%
5	Darrion Williams	F	32:25	3-7	0-1	1-1	0	3	3	0	3	7	2	1	2	1	0	14		3PT%	3-7	42.9%
22	Warren Washington	F	28:26	5-5	0-0	5-8	0	3	3	3	4	15	0	1	1	3	0	-4		FT%	4-6	66.7%
2	Pop Isaacs	G	28:43	7-15	3-5	4-4	0	3	3	0	2	21	1	2	2	0	1	1	2 ⁿ	d FG%	13-23	56.5%
6	Joe Toussaint	G	34:59	7-13	1-2	0-0	0	5	5	4	4	15	5	3	1	0	1	17		3PT%	4-8	50.0%
24	Kerwin Walton	G	28:15	0-2	0-2	0-0	0	2	2	2	0	0	0	1	0	0	0	4		FT%	11-15	73.3%
0	Chance McMillian		28:03	3-6	2-4	3-4	1	4	5	1	2	11	0	1	0	0	1	11	GI	M FG%	28-53	52.8%
25	Robert Jennings		11:34	2-2	0-0	1-2	1	0	1	2	2	5	0	0	0	0	0	15		3PT%	7-15	46.7%
1	Lamar Washington		07:35	1-3	1-1	1-2	0	1	1	1	1	4	0	0	0	0	1	-3		FT%	15-21	71.4%
Tear	n						2	2	4			0		0						Dead	Ball Rebo	unds: 4, 0
Tota	ls			28-53	7-15	15-21	4	23	27	13	18	78	8	9	6	4	4	11				
													Τe	echni	ical	Foul	s::N	ONE				

- 67		Re	cord: 11	-3 (0-1))															
			FG	3P	FT	Re	bou	nds	Fo	uls	TD	40	то	ет	Blo	cks	.,	Shooti	ng By Pe	erio
Name		Min	M-A	M-A	M-A	OR	DR	TOT	PF	FD	11-	АЗ	10	31	BS	BA	+/-	1 st FG%	12-29	
Kadin Shedrick	F	28:31	1-7	0-1	0-0	2	3	5	2	0	2	0	1	1	2	0	-8	3PT%	3-8	
Dillon Mitchell	F	33:46	7-14	0-0	2-4	4	7	11	2	2	16	4	2	0	0	1	-10	FT%	6-8	
Brock Cunningham	F	31:30	0-2	0-2	0-0	2	3	5	5	0	0	0	1	0	0	0	-11	2 nd FG%	14-34	
Max Abmas	G	36:56	6-12	4-7	2-2	0	4	4	1	3	18	5	4	1	0	0	-10	3PT%	3-10	
Tyrese Hunter	G	34:04	8-16	1-3	3-5	0	2	2	2	4	20	3	3	1	0	3	-13	FT%	3-6	
Dylan Disu		16:59	3-9	1-3	2-3	1	1	2	4	4	9	0	3	2	2	0	-3	GM FG%	26-63	-
Ithiel Horton		09:00	0-1	0-1	0-0	0	0	0	1	0	0	0	0	0	0	0	1	3PT%	6-18	
Chendall Weaver		09:14	1-2	0-1	0-0	1	2	3	1	0	2	0	0	0	0	0	-1	FT%	9-14	
1						5	1	6			0		0					Dead	Ball Rebo	oun
s			26-63	6-18	9-14	15	23	38	18	13	67	12	14	5	4	4	-11			
	Kadin Shedrick Dillon Mitchell Brock Cunningham Max Abmas Tyrese Hunter Dylan Disu Ithiel Horton Chendall Weaver	Kadin Shedrick F Dillon Mitchell F Brock Cunningham F Max Abmas G Tyrese Hunter G Dylan Disu Ithiel Horton Chendall Weaver	Name Min Kadin Shedrick F 28:31 Dillon Mitchell F 33:46 Brock Curningham F 31:20 Max Abmas G 36:56 Tyrese Hunter G 34:04 Dylan Disu 18:59 Ithel Horton 09:00 Chendall Weaver 09:14	Name	Name Min F6 3P Kadin Shedrick F 28231 1,7 0.1 Dillon Milchell F 33346 7.14 0.0 Brock Cunningham F 313.0 0.2 0.2 0.2 Max Abmas G 3656 6.12 4.7 1.9 Tyrese Hunter G 3404 8.16 1.3 1.3 Dylan Disu 16.59 3.9 1.3 1.3 Ithel Horton 0.90.0 0.1 0.1 1.0 Chendall Weaver 0.9:14 1.2 0.1 1.2	Name	Name Min FG 3P FT R Kadin Shedrick F 28:31 1.7 0:1 0.0 2 4 Brock Cunningham F 33:46 7:14 0:0 2.4 4 Brock Cunningham F 31:50 0:2 0:2 0:0 2 Max Abmas G 36:56 6:12 4:7 2:2 0 2 Dylan Disu 16:59 3:9 1:3 3:5 1 3:2 1 Intel Horton 09:00 0:1 0:1 0:0 0 0 0:1 0:1 0:0 0 Chendall Weaver 09:14 1:2 0:1 0:0 1 5 5	Name	Name Min FG 3P FT Rebounds Kadin Shedrick F 28:31 1.7 0.1 0.0 2.2 3 5 Ultion Mitchell F 33:46 7.14 0.0 2.4 4 7 1 1 Brock Curningham F 31:30 0.2 0.2 0.0 2 3 5 1 1 1 1 1 1 1 1 1 1 1 1 1 1 1 2 0.0 2 3 5 0 2 2 0 0 2 4 4 7 1 1 1 1 1 1 1 2 1 3 1 2 0 1 3 1 2 1 1 2 3 1 1 2 1 1 1 2 3 1 1 2 1 1 1 2	Name	Name Min FG 3P FT Rebounds Founds Kadin Shedrick F 28231 1.7 0.1 0.0 2.2 3 5 2.0 Birock Cunningham F 33:46 7:14 0.0 2.4 4 7 1.1 2 2 Max Abmas G 36:56 6:12 4.7 2.2 0 4 4 7 1.1 2 2 Max Abmas G 36:56 6:12 4.7 2.2 0 4 4 1 3 5 0 2 2.3 5 5 0 Max Abmas G 36:56 6:12 4.7 2.2 0 4 4 1 3 3 5 0 2 2 2 4 4 1 3 3 1 1 2 4 4 1 3 3 1 1 2 4 4 1 <td>Name Min R Min MA MA</td> <td> Name</td> <td> Name</td> <td> Name Min FG 3P FT Rebounds Fouls TP AS TO ST </td> <td>Name Min FG 3P FT Rebounds Foundation Rebounds Foundation Tell AS To ST BIc Kadin Shedrick F 28:31 1.7 0.1 0.0 2.4 3 5 2 0 2 0 1 1 2 Birock Curningham F 31:30 0.2 0.2 0.0 2 3 5 5 0 0 0 1 1 2 Max Abmas G 36:56 6:12 4.7 2:2 0 4 4 1 0 0 1 1 0 0 Max Abmas G 36:56 6:12 4.7 2:2 0 4 4 1 0 0 1 0 0 1 0 0 0 1 0 0 0 0 0 0 0 0 0 0 0 0 0 0<td>Name Mn FG 3P FT Rebounds Founds To ST Blocks Kadin Shedrick F 28:31 1.7 0.1 0.0 2.3 5 2.0 2 0.1 1 1.2 2.0 1 1 2 0 0 1 1 2 0 0 1 1 2 0 0 1 1 2 0 0 1 1 2 0 0 1 1 2 0 0 1 1 2 0 0 1 1 2 0 0 1 1 2 0 0 1 1 2 0 0 1 1 0 0 0 0 1 1 2 0 0 1 1 0 0 0 0 0 0 0 0 0 0 0 0 0 0 0 0 0<td> Name</td><td> Name</td><td>Name Min FG branch 3P branch FT branch Rebounds Founds FV branch Shooting By P. Shooting B</td></td></td>	Name Min R Min MA MA	Name	Name	Name Min FG 3P FT Rebounds Fouls TP AS TO ST	Name Min FG 3P FT Rebounds Foundation Rebounds Foundation Tell AS To ST BIc Kadin Shedrick F 28:31 1.7 0.1 0.0 2.4 3 5 2 0 2 0 1 1 2 Birock Curningham F 31:30 0.2 0.2 0.0 2 3 5 5 0 0 0 1 1 2 Max Abmas G 36:56 6:12 4.7 2:2 0 4 4 1 0 0 1 1 0 0 Max Abmas G 36:56 6:12 4.7 2:2 0 4 4 1 0 0 1 0 0 1 0 0 0 1 0 0 0 0 0 0 0 0 0 0 0 0 0 0 <td>Name Mn FG 3P FT Rebounds Founds To ST Blocks Kadin Shedrick F 28:31 1.7 0.1 0.0 2.3 5 2.0 2 0.1 1 1.2 2.0 1 1 2 0 0 1 1 2 0 0 1 1 2 0 0 1 1 2 0 0 1 1 2 0 0 1 1 2 0 0 1 1 2 0 0 1 1 2 0 0 1 1 2 0 0 1 1 2 0 0 1 1 0 0 0 0 1 1 2 0 0 1 1 0 0 0 0 0 0 0 0 0 0 0 0 0 0 0 0 0<td> Name</td><td> Name</td><td>Name Min FG branch 3P branch FT branch Rebounds Founds FV branch Shooting By P. Shooting B</td></td>	Name Mn FG 3P FT Rebounds Founds To ST Blocks Kadin Shedrick F 28:31 1.7 0.1 0.0 2.3 5 2.0 2 0.1 1 1.2 2.0 1 1 2 0 0 1 1 2 0 0 1 1 2 0 0 1 1 2 0 0 1 1 2 0 0 1 1 2 0 0 1 1 2 0 0 1 1 2 0 0 1 1 2 0 0 1 1 2 0 0 1 1 0 0 0 0 1 1 2 0 0 1 1 0 0 0 0 0 0 0 0 0 0 0 0 0 0 0 0 0 <td> Name</td> <td> Name</td> <td>Name Min FG branch 3P branch FT branch Rebounds Founds FV branch Shooting By P. Shooting B</td>	Name	Name	Name Min FG branch 3P branch FT branch Rebounds Founds FV branch Shooting By P. Shooting B

Shooti	ng By Pe	riod
1 st FG%	12-29	41.4%
3PT%	3-8	37.5%
FT%	6-8	75%
2 nd FG%	14-34	41.2%
3PT%	3-10	30.0%
FT%	3-6	50%
GM FG%	26-63	41.3%
3PT%	6-18	33.3%
FT%	9-14	64.3%

_													
exas Tech - 85													
TP	Т	ъ л	S TO	ет	Blo	ocks	+/-						
	ч.		.5	7	BS	BA	T/-						
7	7	7 4	4 2	2	0	0	17						
10	1	10 5	5 1	0	4	0	24						
21	2	21 1	1 0	1	0	2	24						
8	8	8 4	4 1	1	0	2	19						
9	9	9 1	1 0	0	0	0	24						
16	1	16	1 0	0	0	0	26						
6	6	6 2	2 1	0	1	2	5						
4	4	4 '	1 3	0	0	0	11						
0	(0 (0 0	0	0	0	-1						
0	0	0 1	1 0	0	0	0	-1						
4	4	4 (0 0	0	1	0	-2						
0	C	0 (0 0	0	0	0	-6						
0	C	0	0										
85	- 8	35 2	20 8	4	6	6	28						
			0	0 0 0 0 0 85 20 8	0 0 0 0 0 0 0 85 20 8 4	0 0 0 0 0 0 0 0 85 20 8 4 6	0 0 0 0 0 0						

+/-	Shootii	ng By Pe	eriod
+/-	1st FG%	17-30	56.7%
17	3PT%	6-11	54.5%
24	FT%	4-5	80%
24	2 nd FG%	13-25	52.0%
19	3PT%	2-9	22.2%
24	FT%	13-14	92.9%
26	GM FG%	30-55	54.5%
5	3PT%	8-20	40.0%
11	FT%	17-19	89.5%
-1	Dead	Ball Rebo	unds: 2, 0

	UNA	TTU	Points from	ныл	TTU	Period by Period Scori								
Biggest lead	0 (1st 20:00)	34 (2 nd 1:37)	Turnovers	6	11	Period	1st	2nd	TOT					
Best Scoring Run	6(2 nd 13:30)	9(2 nd 17:15)	Paint	30	34									
Lead Changes	0		Second Chance	9	14	UNA	27	30	57					
Times Tied	0		Fast Breaks	6	6	TTU	44	41	85					
Time with Lead	00:00	39:39	Bench	19	30	110	44	*1	85					

NC44

Official Basketball Box Score - Final Oklahoma St. at Texas Tech 01/09/24 United Supermarkets Arena, Lubbock 2023-24 Men's Basketball

NC44

Official Basketball Box Score - Final Kansas St. at Texas Tech 13/24 United Supermarkets Arena, Lubbo 2023-24 Men's Basketball

Game Time: 3:00 PM Game Duration: 2:05

Oklahoma St. - 73

FG M-A 3-6 2-3 7-11 2-8 5-13 2-3 1-2 3-8 0-0 1-1 0-0 | Rebounds | Fouls | F TP AS TO ST TO ST BIOCKS
BS BA
0 0 0 0 0 0
1 0 0 0 0
3 0 1 0 1
2 0 0 0 0
0 0 0 0
0 0 0 1
1 0 0 0 0
0 0 0 0
0 0 0 0
0 0 0 0
0 0 0 0 NO. Name
2 Eric Dailey Jr.
23 Brandon Garrison Min F 19:32 C 32:45 G 38:46 G 25:21 G 34:57 16:45 07:15 18:01 02:32 03:10 00:56 M-A 0-0 0-0 1-3 0-2 2-7 2-3 0-0 3-6 0-0 1-1 0-0 23 Brandon Garrison
1 Bryce Thompson
5 Quion Williams
12 Javon Small
4 Jarius Hicklen
32 Mike Marsh
51 John-Michael Wright
21 Justin McBride
13 Connor Dow
14 Jamyron Keller
Team 0-1 2-4 1-4 3-3 0-0 1-1 5-6 0-0 0-0 -19 -15 -10 -11 -9 2 -9 -7 3

18 FG% 13-30 43.3% 3PT% 3-12 25.0% FT% 2-2 100% 3PT% 6-13 46.2% FT% 10-17 58.8% 3PT% 9-25 3.0% 3PT% 9-25 3.0% FT% 12-19 63.2%			ng By Pe	
PT% 2-2 100% 2nd FG% 13-25 52.0% 3PT% 6-13 46.2% FT% 10-17 58.8% GM FG% 26-55 47.3% 3PT% 9-25 36.0%	1 st	FG%	13-30	43.3%
and FG% 13-25 52.0% 3PT% 6-13 46.2% FT% 10-17 58.8% GM FG% 26-55 47.3% 3PT% 9-25 36.0%		3PT%	3-12	25.0%
3PT% 6-13 46.2% FT% 10-17 58.8% GM FG% 26-55 47.3% 3PT% 9-25 36.0%		FT%	2-2	100%
FT% 10-17 58.8% GM FG% 26-55 47.3% 3PT% 9-25 36.0%	2 nd	FG%	13-25	52.0%
GM FG% 26-55 47.3% 3PT% 9-25 36.0%		3PT%	6-13	46.2%
3PT% 9-25 36.0%		FT%	10-17	58.8%
	GM	FG%	26-55	47.3%
FT% 12-19 63.2%		3PT%	9-25	36.0%
		FT%	12-19	63.2%

																	O	ittic
Cansa	as St 59		Red	cord: 12	-4 (2-1)													
				FG	3P	FT	Re	bou	nds	Fo	uls	TP	40	то	от	Blo	cks	+/-
NO.	Name		Min	M-A	M-A	M-A	OR	DR	TOT	PF	FD	11-	АЗ	10	31	BS	BA	+/
1	David N'Guessan	F	33:29	2-3	1-1	0-0	2	2	4	2	1	5	0	1	0	1	0	2
24	Arthur Kaluma	F	36:16	4-10	2-5	0-0	1	5	6	3	0	10	3	3	1	0	0	-2
13	Will McNair Jr.	С	32:24	3-6	0-0	3-5	2	7	9	3	4	9	0	5	0	5	0	-1
2	Tylor Perry	G	37:11	5-15	4-11	2-2	1	1	2	3	4	16	4	4	1	0	0	-3
5	Cam Carter	G	37:34	6-11	3-5	0-0	1	3	4	4	0	15	2	1	1	1	1	-1
3	Dorian Finister		17:39	2-4	0-1	0-0	0	3	3	3	0	4	0	2	0	0	0	-5
8	RJ Jones		03:52	0-0	0-0	0-0	0	1	1	0	0	0	0	0	0	0	0	2
20	Jerrell Colbert		01:35	0-1	0-0	0-0	2	0	2	1	0	0	1	0	0	0	0	3
Tear	n						2	1	3			0		2				
Tota	ls			22-50	10-23	5-7	11	23	34	19	9	59	10	18	3	7	1	-1
											Too	hnio	al E	udai	Mak	loir I	r and	io.

+/-	Shooti	ng By Pe	riod
+/-	1st FG%	12-23	52.2%
2	3PT%	8-13	61.5%
-2	FT%	1-1	100%
-1	2 nd FG%	10-27	37.0%
-3	3PT%	2-10	20.0%
-1	FT%	4-6	66.7%
-5	GM FG%	22-50	44.0%
2	3PT%	10-23	43.5%
3	FT%	5-7	71.4%
	Dead	Ball Rebo	unds: 2, 0
-1			

10 20	0,	• • •	 5		_	9		2	,			
				-	Гес	hnica	al Fo	uls:	McN	lair J	r. 2 ⁿ	d9:

Texas	Tech - 90		Re	cord: 13	-2 (2-0)												
NO	Name		Min	FG M-A	3P M-A	FT M-A		bou	Inds TOT	Fo	uls	TP	AS	то	ST	Blo	cks BA	+/-
5	Darrion Williams	F	32:51	6-12	0-1	2-3	3	7	10	1	2	14	4	0	0	0	0	16
22	Warren Washington	F		7-10	0-0	2-2	0	3	3	2	2	16	5	1	1	2	0	16
2	Pop Isaacs	G	33:35	9-17	4-8	2-3	1	4	5	2	4	24	4	0	0	0	1	14
6	Joe Toussaint	G	29:09	3-9	0-1	7-8	1	1	2	4	7	13	2	0	2	0	0	11
24	Kerwin Walton	G	32:34	7-8	2-2	0-1	0	5	5	1	1	16	1	1	1	0	0	12
0	Chance McMillian		24:42	2-2	1-1	0-0	0	1	1	4	0	5	0	1	1	0	0	14
25	Robert Jennings		07:03	1-1	0-0	0-0	0	0	0	2	0	2	1	0	0	0	0	1
1	Lamar Washington		07:09	0-0	0-0	0-0	0	0	0	2	1	0	0	1	0	0	0	1
Tear	n						0	4	4			0		0				
Tota	ls			35-59	7-13	13-17	5	25	30	18	17	90	17	4	5	2	1	17
													Te	chn	ical	Foul	ls::N	ONE

Sho	oting By Po	eriod									
1 st FG	% 14-25	56.0%									
3P1	7% 3-6	50.0%									
FT9	6 9-11	81.8%									
2 nd FG	% 21-34	61.8%									
3P1	°% 4-7	57.1%									
FT9	6 4-6	66.7%									
GM FG	% 35-59	59.3%									
3PT	% 7-13	53.8%									
FT9	6 13-17	76.5%									
Dead Ball Rebounds: 1, 0											

73 90

Texas	Tech - 60	Re	cord: 14	-2 (3-0)												
			FG	3P	FT	Re	bou	nds	Fo	uls	TP	40	то	ет	Blo	cks	+/-
NO.	Name	Min	M-A	M-A	M-A	OR	DR	TOT	PF	FD	11	Ž	10	5	BS	BA	+/-
5	Darrion Williams F	32:46	3-6	1-3	3-3	3	3	6	2	2	10	2	2	1	0	1	5
22	Warren Washington F	35:13	5-8	0-0	1-4	3	5	8	2	2	11	1	2	1	0	2	-2
2	Pop Isaacs G	29:15	2-11	1-7	5-5	1	0	1	2	5	10	1	1	1	1	0	14
6	Joe Toussaint G	33:26	4-13	1-3	3-3	0	1	1	2	6	12	2	1	1	0	2	-2
24	Kerwin Walton G	25:26	2-7	1-5	0-0	2	3	5	0	0	5	0	1	2	0	2	-8
0	Chance McMillian	31:53	3-9	1-7	1-1	1	2	3	2	2	8	1	1	2	0	0	-1
25	Robert Jennings	04:47	0-0	0-0	2-2	0	1	1	0	1	2	0	1	0	0	0	3
1	Lamar Washington	07:14	1-1	0-0	0-0	1	0	1	0	0	2	0	0	1	0	0	-4
Tear	n					3	2	5			0		0				
Tota	ls		20-55	5-25	15-18	14	17	31	10	18	60	7	9	9	1	7	1

.,	Shoo	ting By P	eriod
+/-	1 st FG%	7-25	28.0%
5	3PT9	6 3-13	23.1%
-2	FT%	5-7	71.4%
14	2 nd FG%	13-30	43.3%
-2	3PT9	6 2-12	16.7%
-8	FT%	10-11	90.9%
-1	GM FG%	20-55	36.4%
3	3PT9	6 5-25	20.0%
-4	FT%	15-18	83.3%
	Dea	ad Ball Reb	ounds: 1, 0
4	l		

hnical	Fouls:V	/ashi	ington	2 nd s	9:2

Dead Ball Rebounds: 1. 0		KSU	TTU							
				Points from	KSU	Ω	Period	by D	ariod S	coring
	Biggest lead	12 (2nd 19·07)	9 (151 13:12)	Turnovers	10	12	renou			
								1st	2nd	TOT
	Best Scoring Run	20(1st 0:50)			18	28				
	Lead Changes	3		Second Chance	5	14	KSU	33	26	59
	Times Tied	4		Fast Breaks	5	2	TTU	22	38	60
	Time with Lead	22:57 13:50 E		Bench	4	12	110	22	30	60

											Tec	chnica	l Fouls:	:1
	OSU	TTU		Points	from	-	1011	TTU	l c		_			
est lead	9 (1 st 14:51)	at rand o					000	110	Ш	Period	by Pe	eriod S	coring	
	9 (1 14.51)	21 (2 . 9	.49)	Turno	vers		4	11	Ш		1st	2nd	TOT	
Scoring Run	7(1st 17:24)	11(1 st 5:	21)	Paint			24	46	۱t					

	OSU	TTU						
m			Points from	osu	TTU	Period	by Pe	eriod
Biggest lead	9 (1 st 14:51)	21 (2 nd 9:49)	Turnovers	4	11		1st	2nd
Best Scoring Run	7(1st 17:24)	11(1 st 5:21)	Paint	24	46			
Lead Changes		1	Second Chance	10	7	OSU	31	42
Times Tied		0	Fast Breaks	4	6	TTU	40	50
Time with Lead	12:53	26:40	Bench	26	7	110	40	50

Official Basketball Box Score - Final Oral Roberts at Texas Tech

NC44

Official Basketball Box Score - Final Vanderbilt at Texas Tech

Oral	Roberts - 76		Re	cord: 4-5	5																	
				FG	3P	FT	Re	bou	ınds	Fo	uls	Τ.	AS	то.	ОТ.	Blo	cks	. ,	Г	Shootii	ng By P	eriod
NO.	Name		Min	M-A	M-A	M-A	OR	DR	TOT	PF	FD	IP	AS	10	51	BS	BA	+/-	15	t FG%	13-30	43.3%
14	DeShang Weaver	F	29:31	3-10	1-8	0-0	0	3	3	4	0	7	0	1	1	2	0	-12		3PT%	8-16	50.0%
22	Josh Jones	С	18:02	1-2	0-0	0-0	2	3	5	3	0	2	2	3	0	1	1	-8		FT%	0-0	0%
2	Kareem Thompson	G	40:00	7-13	5-7	2-2	2	3	5	2	2	21	6	0	1	0	0	-6	2r	d FG%	15-32	46.9%
10	Issac McBride	G	40:00	3-14	3-11	0-0	0	1	1	1	1	9	4	1	1	0	0	-6		3PT%	8-20	40.0%
35	Jailen Bedford	G	35:54	9-16	6-8	2-2	1	5	6	1	1	26	1	1	0	0	0	1		FT%	4-4	100%
23	Sir Issac Herron		21:58	4-5	0-1	0-0	1	4	5	2	1	8	1	1	1	3	0	2	G	M FG%	28-62	45.2%
20	Trey Phipps		14:35	1-2	1-1	0-0	0	1	1	1	1	3	1	0	1	0	1	-1		3PT%	16-36	44.4%
Tear	am					•	1	2	3			0		1						FT%	4-4	100.0%
Tota	tals 28-6			28-62	16-36	4-4	7	22	29	14	6	76	15	8	5	6	2	-6		Dead	Ball Reb	ounds: 0, 0
	Technical Fouls::NONE																					

exa	s Tech - 82		Re	cord: 7-	2																	
				FG	3P	FT	Re	bou	nds	Fo	uls	TD	AS	то	от	Blo	cks	+/-	Sh	ootir	g By Pe	riod
NO.	. Name		Min	M-A	M-A	M-A	OR	DR	TOT	PF	FD	11-	AS	10	31	BS	BA	+/-	1 st FG	1%	15-38	39.5%
5	Darrion Williams	F	34:42	4-12	2-6	5-6	3	7	10	1	3	15	1	1	0	0	1	3	3P	T%	5-14	35.7%
22	Warren Washington	F	30:15	8-10	0-0	2-4	7	5	12	1	4	18	1	3	0	1	0	15	FT	%	3-4	75%
2	Pop Isaacs	G	30:21	2-12	1-7	4-6	0	3	3	0	2	9	5	2	1	1	1	12	2 nd FG	1%	12-30	40.0%
6	Joe Toussaint	G	34:22	4-10	1-4	0-0	0	4	4	1	1	9	4	1	0	0	1	-9	3P	T%	5-15	33.3%
24	Kerwin Walton	G	34:44	5-8	4-7	3-4	1	3	4	2	2	17	3	0	0	0	0	9	FT	%	15-20	75%
0	Chance McMillian		20:33	1-6	1-4	0-0	2	2	4	1	0	3	0	1	0	0	1	6	GM FG	1%	27-68	39.7%
25	Robert Jennings		09:45	2-9	0-0	2-2	7	1	8	0	1	6	0	0	0	0	2	-9	3P	T%	10-29	34.5%
1	Lamar Washington		05:18	1-1	1-1	2-2	1	1	2	0	1	5	0	0	0	0	0	3	FT	%	18-24	75.0%
Tea	eam					0	1	1			0		0					-	ead E	Ball Rebo	unds: 4, I	
Tota	als			27-68	10-29	18-24	21	27	48	6	14	82	14	8	1	2	6	6				

TTU

31:27

04:45

0-0 1-1	2-2 2-2 18-24	7 1 0	1 2	-	0	1	6 5 0	0 0	0 0	0 0	0	0	-9 3	L		FT%	18-2	y
							-	Te	chn	ical	Foul	s::N	ONE					
Poin	ts fron	1	ORU	тт	ΓU	Р	erio	d by	Per	riod	Sco	ring						
Turn	overs		8	1	1	Г		1	st	2nd	T	TC						
Pain	t		16	3	2	Τ.	^ DI			40	1 -	70						
Seco	nd Ch	ance	9	2	5	ľ	OHL	, 1 3	14	42	1	6						
Fast	Breaks	5	5		5	Г	TT 11			44	١,							
Beno	ch		11	1-	4		110	' '	18	44	١ ،	52						
						Τ												
	Poin Turn Pain Seco	Points from Turnovers Paint Second Ch	1-1 2-2 1 0 10-29 18-24 21	1-1 2-2 1 1 2 0 1 1 1 1 1 1 1 2 2 1 1	1-1 2-2 1 1 2 0 1 1 1 1 1 1 1 1 1	1-1 2-2 1 1 2 0 0 1 1 1 1 1 1 1 1	1-1 2-2 1 1 2 0 1 1 1 1 1 1 1 1 1	1-1 2-2 1 1 2 0 1 5	1-1 2-2 1 1 2 0 1 5 0	1-1 2-2 1 1 2 0 1 5 0 0	1-1 2-2 1 1 2 0 1 5 0 0 0	1-1 2-2 1 1 2 0 1 5 0 0 0 0	1-1 2-2 1 1 2 0 1 5 0 0 0 0 0 0	1-1 2-2 1 1 2 0 1 5 0 0 0 0 0 0 0 0 0	1-1 2-2 1 1 2 0 1 5 0 0 0 0 0 3	1-1 2-2 1 1 2 0 1 5 0 0 0 0 0 0 3 1	1-1 2-2 1 1 2 0 1 5 0 0 0 0 0 3 FT% Dead 10-29 18-24 21 27 48 6 14 82 14 8 1 2 6 6	1-1 2-2 1 1 2 0 1 5 0 0 0 0 0 0 0 3

√and	erbilt - 54		Re	cord: 4-6	5																
				FG	3P	FT	Re	bou	nds	Fo	uls	TD	AS	то	ет	Blo	cks	+/-	Shooti	ng By Pe	riod
NO.	Name		Min	M-A	M-A	M-A	OR	DR	TOT	PF	FD	11-	AS	10	31	BS	BA	+/-	1st FG%	9-27	33.3%
1	Colin Smith	F	04:08	0-2	0-2	0-0	1	0	1	0	0	0	0	1	0	0	0	-7	3PT%	3-11	27.3%
2	Ven-Allen Lubin	F	31:26	5-8	0-0	5-6	1	3	4	1	4	15	1	1	0	0	2	-22	FT%	4-5	80%
0	Tyrin Lawrence	G	29:28	3-12	1-6	1-3	0	3	3	1	3	8	2	1	4	1	0	-20	2 nd FG%	12-32	37.5%
5	Ezra Manjon	G	30:53	3-7	0-0	0-2	0	2	2	3	3	6	5	2	0	0	0	-17	3PT%	1-9	11.1%
12	Evan Taylor	G	30:41	3-11	1-6	0-0	2	2	4	2	1	7	1	2	0	0	1	-14	FT%	4-10	40%
21	Tasos Kamateros		04:06	0-0	0-0	0-0	1	0	1	1	0	0	0	0	0	0	0	-2	GM FG%	21-59	35.6%
35	Carter Lang		08:34	1-2	0-0	0-0	0	1	1	0	0	2	0	1	0	1	1	0	3PT%	4-20	20.0%
23	Jason Rivera-Torres		11:33	3-6	1-2	0-0	0	1	1	1	0	7	0	0	0	0	0	-14	FT%	8-15	53.3%
3	Paul Lewis		05:57	0-3	0-1	0-0	0	2	2	0	0	0	1	0	0	1	0	-5	Dead	Ball Rebo	unds: 4, 0
24	JaQualon "JQ" Roberts		10:29	0-2	0-1	1-2	1	0	1	1	2	1	1	0	0	0	0	-5			
4	Isaiah West		09:47	2-2	1-1	0-0	0	0	0	3	0	5	0	1	0	0	0	3			
13	Malik Presley		19:31	1-3	0-0	1-2	3	2	5	1	1	3	0	0	3	0	0	-7			
10	Jordan Williams		03:27	0-1	0-1	0-0	0	1	1	0	0	0	0	0	0	0	0	0			
Tear	n						3	0	3			0		0							
Tota	ls			21-59	4-20	8-15	12	17	29	14	14	54	11	9	7	3	4	-22			

lota	10			21-00	9 4-20	0-13	14	17	20	1**	14	54		9				-22			
·	Tech - 76		n-	cord: 8									Te	cnn	ical	roul	s::N	ONE			
exas	recn - /6		не	FG FG	3P	FT	Re	ebou	nds	Fo	uls					Blo	cks		Shooti	ng By P	eriod
NO.	Name		Min	M-A	M-A	M-A			тот			TP	AS	то	ST	BS	BA	+/-	1st FG%	14-32	43.
5	Darrion Willian	ns	F 25:14	2-5	0-1	0-1	0	5	5	1	1	4	1	5	1	0	0	9	3PT%	4-7	57.
22	Warren Washi	ington	F 26:27	4-9	0-0	1-2	3	4	7	2	1	9	3	1	1	1	0	19	FT%	1-2	5
2	Pop Isaacs		G 33:00	6-16	3-7	4-4	0	2	2	1	3	19	7	1	1	0	1	26	2 nd FG%	12-21	57.
6	Joe Toussaint		G 33:14	3-5	2-2	4-4	1	6	7	2	4	12	4	4	1	0	1	17	3PT%	5-9	55.
24	Kerwin Walton	1	G 21:25	4-5	2-2	2-2	2	2	4	3	2	12	2	0	1	3	0	11	FT%	14-15	93.
25	Robert Jennin	gs	13:33	2-2	0-0	0-0	0	4	4	2	0	4	0	0	0	0	0	3	GM FG%	26-53	49
0	Chance McMi		31:09	5-9	2-3	2-2	0	3	3	2	1	14	2	0	3	0	1	14	3PT%	9-16	56
1	Lamar Washir	ngton	14:46	0-2	0-1	2-2	1	3	4	1	2	2	3	1	0	0	0	13	FT%	15-17	88
21	KyeRon Linds	ay	01:12	0-0	0-0	0-0	0	0	0	0	0	0	0	0	0	0	0	-2	Dead	Ball Reb	ounds
Tean	n						4	0	4			0		0							
Tota	ls			26-53	9-16	15-17	11	29	40	14	14	76	22	12	8	4	3	22			
													Τe	chn	ical	Foul	s::N	ONE			
		Vandy	TTL	J	Points	from		Van	dv T	TII	1 =						_				
Bigg	est lead	0 (1st 20:00)	24 (2 nd :	5:57)	Turno			6	٠, .	7	1	erio	d by		2nd	TC					
Best	Scoring Run	5(1st 5:04)	9(1 st 17	(:07)	Paint	*****		24		30	1 -		_			1	-				
Lead	Changes		0		Secor	d Cha	nce	7		15	١ ا	Vand	iy :	25	29	5	4				
Time	s Tied		0		Fast E	Breaks		2		12	1 🗆	TTU		33	43	76					
Time	with Lead	00:00	39:4	6	Bench	1		18	3 3	20	11		,	33	43	I "	ь				

M	J_1	Д	

Biggest lead

Lead Changes Times Tied

Time with Lead

UT Arlington at Texas Tech

NC44

NO. Name

2 Davon Barnes

25 Cameron Huefner

31 Souleymane Doumbia

10 Damon Nicholas Jr.

13 Jaden Ray

5 Marcus Boykin

4 Kian Scroggins

4 Anthony Wrzeszcz

1 CJ Beaumont

10 Owen McClashan

11 Bryce cook

21 Lewis Rowe

21 Lewis Rowe Team Totals

Official Basketball Box Score - Final Sam Houston at Texas Tech 2/28/23 United Supermarkets Arena, Lubbock 2023-24 Men's Basketball

FT Rebounds Fouls TP AS TO Rebounds Fouls TP AS TO Rebounds Fouls TP AS TO Rebound TP Re

JT A	lington - 66		Re	cord: 6-	5														_		
				FG	3P	FT	Re	bou	nds	Fo	uls	TD	AS	-	ОТ.	Blo	cks	+/-	Shoo	ting By Pe	eriod
NO.	Name		Min	M-A	M-A	M-A	OR	DR	TOT	PF	FD	IP	AS	10	51	BS	BA	+/-	1 st FG%	10-28	35.79
11	Dwayne Koroma	F	18:38	2-2	0-0	0-0	4	0	4	2	1	4	1	1	0	0	0	-7	3PT%	5-17	29.49
22	Shemar Wilson	F	37:28	4-8	0-0	0-1	4	7	11	1	1	8	0	1	3	5	1	-8	FT%	0-0	09
1	Phillip Russell	G	34:37	5-18	0-7	8-10	0	0	0	4	6	18	7	4	3	0	1	-1	2nd FG%	14-32	43.89
2	Makaih Williams	G	16:22	1-5	1-4	0-0	0	0	0	1	1	3	0	1	0	0	0	-20	3PT%	3-11	27.39
3	DaJuan Gordon	G	18:19	3-5	1-3	0-0	1	1	2	2	0	7	1	2	2	0	0	-17	FT%	10-13	76.99
00	Aaron Cash		20:29	1-1	0-0	0-0	1	2	3	2	0	2	0	2	4	0	0	1	GM FG%	24-60	40.09
4	Akili Vining		32:05	5-11	4-6	2-2	0	8	8	0	1	16	3	3	1	1	1	-3	3PT%	8-28	28.69
13	Kade Douglas		20:48	3-9	2-8	0-0	0	2	2	1	0	8	1	1	0	0	0	3	FT%	10-13	76.99
30	Fabio Basili		01:16	0-1	0-0	0-0	0	0	0	0	0	0	0	0	0	0	0	-3	Dea	Ball Rebo	unds: 2
Tear	n						1	1	2			0		2							
Tota	ls			24-60	8-28	10-13	11	21	32	14	10	66	13	17	13	6	3	-11			
								Tec	chnic	al F	oul	s:Co	ach :	2nd9	:53R	usse	ell 2 ⁿ	d9:53			
	Took - 77		n-	cord: 0	•																

				FG	3P	FT	Re	bou	nds	Fo	uls	-				Blo	cks	
NO.	Name		Min	M-A	M-A	M-A	OR	DR	тот	PF	FD	IP	AS	10	SI	BS	ВА	+/-
5	Darrion Williams	F	33:23	4-6	3-3	3-4	2	7	9	1	3	14	6	5	1	0	0	14
22	Warren Washington	F	32:20	4-7	0-0	0-0	2	8	10	1	1	8	4	1	1	3	0	5
2	Pop Isaacs	G	33:40	7-18	2-9	2-2	0	1	1	1	1	18	3	4	2	0	1	2
6	Joe Toussaint	G	36:53	6-15	2-6	5-6	1	5	6	4	5	19	2	3	1	0	4	11
24	Kerwin Walton	G	19:58	0-3	0-2	0-0	1	0	1	2	1	0	1	0	0	0	0	5
0	Chance McMillian		29:30	5-11	3-7	0-0	0	3	3	0	0	13	1	1	1	0	1	15
25	Robert Jennings		07:40	1-1	0-0	1-1	1	1	2	0	1	3	0	1	1	0	0	6
1	Lamar Washington		06:37	1-1	0-0	0-0	1	0	1	1	0	2	0	2	2	0	0	-3
Tear	n						3	1	4			0		0				_
Tota	ls			28-62	10-27	11-13	11	26	37	10	12	77	17	17	9	3	6	11

 Points from
 UTA
 TTU

 Turnovers
 20
 18

 Paint
 24
 30

 Second Chance
 16
 8

 Fast Breaks
 4
 13

 Bench
 26
 18

UTA TTU 1 (1st 19:09) 20 (2nd 15:27)

38:44

Best Scoring Run 13(2nd 12:17) 8(1st 1:27)

00:43

3-4	2	7	9	1	3	14	6	5	1	0	0	14	3PT%	5-13	3
0-0	2	8	10	1	1	8	4	1	1	3	0	5	FT%	0-0	
2-2	0	1	1	1	1	18	3	4	2	0	1	2	2 nd FG%	11-33	3
5-6	1	5	6	4	5	19	2	3	1	0	4	11	3PT%	5-14	3
0-0	1	0	1	2	1	0	1	0	0	0	0	5	FT%	11-13	8
0-0	0	3	3	0	0	13	1	1	1	0	1	15	GM FG%	28-62	4
1-1	1	1	2	0	1	3	0	1	1	0	0	6	3PT%	10-27	3
0-0	1	0	1	1	0	2	0	2	2	0	0	-3	FT%	11-13	8
	3	1	4			0		0					Dead	Ball Rebo	unc
11-13	11	26	37	10	12	77	17	17	9	3	6	11			
							To	chni	nal.	Foul	eNi	JNE			

UTA 25 41

TTU 39 38

66

Shoot	ing By Pe	riod
1st FG%	17-29	58.6%
3PT%	5-13	38.5%
FT%	0-0	0%
2 nd FG%	11-33	33.3%
3PT%	5-14	35.7%
FT%	11-13	84.6%
GM FG%	28-62	45.2%
3PT%	10-27	37.0%
FT%	11-13	84.6%

Texas	Tech - 96		Re	cord: 10	0-2													
				FG	3P	FT	Re	bou	ınds	Fo	uls	ΤP	AS	то	от	Blo	cks	+/-
NO.	Name		Min	M-A	M-A	M-A	OR	DR	TOT	PF	FD	11-	AS	10	31	BS	BA	+/-
5	Darrion Williams	F	27:22	3-6	1-3	2-2	1	3	4	3	2	9	6	0	2	1	0	32
22	Warren Washington	F	27:12	4-7	0-0	1-3	2	6	8	2	3	9	3	1	1	3	0	21
2	Pop Isaacs	G	29:29	10-19	5-11	3-5	0	3	3	2	5	28	4	2	1	0	0	34
6	Joe Toussaint	G	32:21	2-6	2-5	7-10	1	4	5	2	5	13	5	4	0	0	1	42
24	Kerwin Walton	G	27:44	7-12	4-8	0-0	1	1	2	1	0	18	1	0	1	0	0	1
0	Chance McMillian		24:55	3-5	3-5	2-2	0	2	2	1	1	11	1	0	0	0	0	38
25	Robert Jennings		11:51	3-4	0-0	0-0	1	1	2	4	0	6	0	0	0	0	0	10
1	Lamar Washington		11:47	0-1	0-1	0-0	2	1	3	2	1	0	0	0	0	0	0	-1
23	Eemeli Yalaho		03:20	0-0	0-0	0-0	0	0	0	0	0	0	0	0	0	0	0	5
3	D'Maurian Williams		02:23	0-0	0-0	0-0	0	0	0	0	0	0	1	0	0	0	0	0
10	Jack Francis		01:36	0-0	0-0	2-2	0	0	0	0	1	2	0	0	0	0	0	-2
Tear	n			•	•		0	8	8			0		0				
Tota	ils			32-60	15-33	17-24	8	29	37	17	18	96	21	7	5	4	1	36
											-		_				. 01	

	FG	3P	FT	Re	bou	nds	Fo	uls	TP	AS	то	ST	Blo	cks	+/-		Shooti	ng By Pe	eriod
in	M-A	M-A	M-A	OR	DR	тот	PF	FD	"	MO	.0	91	BS	BA	+/-	1 st	FG%	11-23	47.8%
57	6-14	2-7	4-5	1	3	4	1	2	18	0	1	0	0	0	-29	1	3PT%	4-8	50.0%
37	0-1	0-1	0-1	0	1	1	0	2	0	0	0	1	0	0	-8		FT%	3-8	37.5%
07	0-3	0-0	1-2	2	2	4	2	1	1	0	4	0	0	2	-22	2 ^{nc}	FG%	11-34	32.4%
58	3-7	1-2	0-2	3	2	5	2	3	7	0	2	0	0	1	-26		3PT%	2-9	22.2%
80	3-11	0-0	1-1	2	2	4	2	1	7	5	1	0	0	0	-17		FT%	7-11	63.6%
30	3-5	2-2	2-5	0	3	3	4	4	10	1	2	0	1	0	-27	GN	IFG%	22-57	38.6%
44	2-4	0-0	0-1	1	5	6	2	2	4	1	3	0	0	0	-14	1	3PT%	6-17	35.3%
55	3-9	1-4	2-2	1	2	3	2	1	9	0	1	1	0	1	-24		FT%	10-19	52.6%
13	0-1	0-1	0-0	0	1	1	0	0	0	0	0	0	0	0	-8		Dead	Ball Rebo	unds: 3, 0
19	0-0	0-0	0-0	0	1	1	2	0	0	0	1	0	0	0	-5				
23	1-1	0-0	0-0	0	0	0	1	0	2	0	0	0	0	0	0				
09	1-1	0-0	0-0	1	0	1	0	0	2	0	0	0	0	0	0				
				1	2	3			0		0								
	22-57	6-17	10-19	12	24	36	18	16	60	7	15	2	1	4	-36				
	22-57	6-17	10-19	12	24	36	18	16	60	-	-		_	4 ls::N					
Re	22-57 cord: 10		10-19	12	24	36	18	16	60	-	-		_						
Re			10-19 FT			36 unds		16 ouls		Te	chn	ical	Fou		ONE		Shooti	ng By Pe	eriod
Re	cord: 10)-2		R	eboi		Fo	ouls	60 TP	Te	-		Fou	ls::N		1 st	Shooti FG%	ng By Pe	eriod 51.7%
	cord: 10)-2 3P	FT	R	eboi	unds	Fo	ouls		Te	chn	ical	Fou	ls::N	ONE	1 st		, ,	
n	FG M-A)-2 3P M-A	FT M-A	R	eboi	unds TOT	FC	ouls	TP	AS	TO	ST	Fou Blo	ls::Nocks	+/-	1 st	FG%	15-29	51.7%
n 22	FG M-A	3P M-A 1-3	FT M-A 2-2	R or	eboi	unds TOT	Fo PF	ouls FD	TP	AS 6	TO 0	ST 2	Fou Blo BS	ocks BA	+/- 32		FG% 3PT%	15-29 6-16	51.7% 37.5%
n 22 12	FG M-A 3-6 4-7	3P M-A 1-3 0-0	FT M-A 2-2 1-3	Ri OF	eboi 3 6	unds TOT 4 8	For PF	puls FD 2 3	TP 9 9	AS 6 3	TO 0 1	ST 2	Blo BS 1	ocks BA 0	+/- 32 21		FG% 3PT% FT%	15-29 6-16 12-19	51.7% 37.5% 63.2%
n 22 12 29	FG M-A 3-6 4-7 10-19	3P M-A 1-3 0-0 5-11	FT M-A 2-2 1-3 3-5	1 2 0	ebor 3 6 3	unds тот 4 8 3	3 2 2	FD 2 3 5	TP 9 9 28	AS 6 3 4	TO 0 1 2	ST 2 1 1	Blo BS 1 3 0	DCKS BA 0 0	+/- 32 21 34		FG% 3PT% FT% FG%	15-29 6-16 12-19 17-31	51.7% 37.5% 63.2% 54.8%
n 22 12 29 21	FG M-A 3-6 4-7 10-19 2-6	3P M-A 1-3 0-0 5-11 2-5	FT M-A 2-2 1-3 3-5 7-10	R OF 1 2 0 1	eboi 3 6 3	unds тот 4 8 3 5	3 2 2 2	FD 2 3 5 5	TP 9 9 28 13	AS 6 3 4 5	TO 0 1 2 4	ST 2 1 1 0	Blo BS 1 3 0	DCKS BA 0 0 0	+/- 32 21 34 42	2 ^{nc}	FG% 3PT% FT% FG% 3PT%	15-29 6-16 12-19 17-31 9-17	51.7% 37.5% 63.2% 54.8% 52.9%
n 22 12 29 21 44	FG M-A 3-6 4-7 10-19 2-6 7-12	3P M-A 1-3 0-0 5-11 2-5 4-8	FT M-A 2-2 1-3 3-5 7-10 0-0	R OF 1 2 0 1 1	eboi 3 6 3 4	unds TOT 4 8 3 5 2	3 2 2 2	5 5 0	TP 9 9 28 13 18	AS 6 3 4 5	TO 0 1 2 4 0	ST 2 1 1 0 1	Blo BS 1 3 0 0	0 0 0 1	+/- 32 21 34 42	2 ^{nc}	FG% 3PT% FT% FG% 3PT% FT%	15-29 6-16 12-19 17-31 9-17 5-5	51.7% 37.5% 63.2% 54.8% 52.9% 100%
n 22 12 29 21 44	3-6 4-7 10-19 2-6 7-12 3-5	3P M-A 1-3 0-0 5-11 2-5 4-8 3-5	FT M-A 2-2 1-3 3-5 7-10 0-0 2-2	1 2 0 1 1 0	8 DR 3 6 3 4 1	unds TOT 4 8 3 5 2 2	F0 PF 3 2 2 2 1	2 3 5 0 1	9 9 28 13 18	AS 6 3 4 5 1	TO 0 1 2 4 0 0	ST 2 1 1 0 1 0	Bio BS 1 3 0 0 0	0 0 0 1 0	+/- 32 21 34 42 1 38	2 ^{nc}	FG% 3PT% FT% FG% 3PT% FT%	15-29 6-16 12-19 17-31 9-17 5-5 32-60	51.7% 37.5% 63.2% 54.8% 52.9% 100% 53.3% 45.5%
n 22 12 29 21 44 55	FG M-A 3-6 4-7 10-19 2-6 7-12 3-5 3-4	3P M-A 1-3 0-0 5-11 2-5 4-8 3-5 0-0	FT M-A 2-2 1-3 3-5 7-10 0-0 2-2 0-0	1 2 0 1 1 0 1	3 6 3 4 1 2	unds TOT 4 8 3 5 2 2 2	3 2 2 2 1 1	2 3 5 0 1	9 9 28 13 18 11 6	AS 6 3 4 5 1 1	TO 0 1 2 4 0 0 0 0	ST 2 1 1 0 1 0 0	BIG BS 1 3 0 0 0 0 0 0 0	0 0 0 1 0 0	+/- 32 21 34 42 1 38 10	2 ^{nc}	FG% SPT% FG% SPT% FT% SPT% SPT% FG% SPT% FF%	15-29 6-16 12-19 17-31 9-17 5-5 32-60 15-33 17-24	51.7% 37.5% 63.2% 54.8% 52.9% 100% 53.3%

								Cililicai	i oui	3.11
	SAM	TTU	1	Points from	SAM	TTII	Ιτ			
Biggest lead	0 (1st 20:00)	38 (2 nd 1:47)		Turnovers	3	15		Period		
Best Scoring Run	,	(/	4	Paint	18	26	ļ		1st	2n
Lead Changes	0(2 10.20)	14(2 4.47)		Second Chance		13		SAM	29	31
		0	1		-		IJ			
Times Tied		0	1	Fast Breaks	0	16		TTII	48	48

echnical Fouls:Washington 1st4:	:46

	SAM	TTU							
Biggest lead	ot	nd		SAM	TTU	Period	by Pe	eriod S	coring
biggest lead	0 (15120:00)	38 (2 nd 1:47)	Turnovers	3	15		1st	2nd	TOT
Best Scoring Run	6(2 nd 10:26)	14(2 nd 4:47)	Paint	18	26				
Lead Changes		0	Second Chance	8	13	SAM	29	31	60
Times Tied		0	Fast Breaks	0	16	TTU	48	48	96
Time with Lead	00:00	39:43	Bench	27	19	110	48	48	96
							•	•	

Time with Lead 04:04

NC44

Official Basketball Box Score - Final Michigan at Texas Tech

																	Ot	ticials:	aul Szelc, Jeb	Hartness,	Owen Shortt
Texas	Tech - 72		Re	cord: 4-	1																
				FG	3P	FT	Re	bou	nds	Fo	uls	TD	40	то	от	Blo	cks	+/-	Shooti	ng By Pe	eriod
NO.	Name		Min	M-A	M-A	M-A	OR	DR	TOT	PF	FD	11-	AS	10	31	BS	BA	+/-	1st FG%	9-28	32.1%
5	Darrion Williams	F	32:20	3-9	0-3	4-4	2	7	9	5	4	10	1	1	2	3	1	10	3PT%	5-14	35.7%
22	Warren Washington	F	20:43	3-6	0-0	1-2	1	5	6	4	3	7	1	2	1	1	0	-7	FT%	8-9	88.9%
2	Pop Isaacs	G	38:15	7-17	4-11	0-0	1	3	4	1	0	18	2	2	1	1	0	2	2 nd FG%	15-33	45.5%
6	Joe Toussaint	G	34:23	6-13	2-5	7-7	0	1	1	3	4	21	2	1	1	0	0	8	3PT%	3-12	25.0%
35	Devan Cambridge	G	28:26	3-7	0-0	4-6	5	3	8	1	6	10	2	1	0	0	1	4	FT%	8-10	80%
0	Chance McMillian		21:30	1-4	1-3	0-0	1	1	2	1	0	3	2	0	1	0	0	-11	GM FG%	24-61	39.3%
1	Lamar Washington		05:27	0-0	0-0	0-0	0	0	0	2	2	0	0	0	1	0	0	-6	3PT%	8-26	30.8%
23	Eemeli Yalaho		03:29	0-1	0-1	0-0	0	0	0	0	0	0	0	0	0	0	0	-3	FT%	16-19	84.2%
24	Kerwin Walton		15:27	1-4	1-3	0-0	0	0	0	0	0	3	0	0	0	0	0	13	Dead	Ball Rebo	unds: 2, 1
Tear	n						1	1	2			0		1							
Tota	ls			24-61	8-26	16-19	11	21	32	17	19	72	10	8	7	5	2	2			

												Te	echn	ical	Fou	s::N	ONE				
II -	70	Re	cord: 1-	4																	
			FG	3P	FT	Re	bou	nds	Fo	uls	TD	40	то	от	Blo	cks	+/-		Shootin	ng By Pe	riod
Ю.	Name	Min	M-A	M-A	M-A	OR	DR	TOT	PF	FD	11-	AS	10	31	BS	ВА	+/-	1 st	FG%	14-29	48.3%
11	Jacob Hutson C	23:25	3-5	0-0	1-4	1	3	4	5	7	7	3	3	0	0	0	-11		3PT%	5-12	41.7%
0	Nate Heise G	36:59	5-10	3-5	5-6	0	8	8	1	3	18	3	2	0	2	0	-2		FT%	7-9	77.8%
4	Trey Campbell G	29:46	4-10	1-4	0-0	0	4	4	1	0	9	0	0	1	0	2	-12	2 ^{no}	FG%	10-22	45.5%
13	Bowen Born G	29:29	4-8	2-6	1-1	0	4	4	2	1	11	2	0	0	0	0	-13		3PT%	4-9	44.4%
32	Tytan Anderson G	26:10	4-8	1-2	5-6	1	3	4	4	4	14	2	3	0	0	1	0		FT%	6-10	60%
1	Cole Henry	12:06	1-1	0-0	0-0	0	1	1	0	0	2	1	2	1	0	0	11	GN	IFG%	24-51	47.1%
3	Landon Wolf	06:02	0-2	0-0	0-0	2	0	2	1	0	0	0	2	0	0	1	-1		3PT%	9-21	42.9%
15	Michael Duax	18:33	1-2	1-1	1-2	2	1	3	3	2	4	0	1	0	0	1	2		FT%	13-19	68.4%
10	RJ Taylor	10:31	1-2	1-1	0-0	0	0	0	2	0	3	3	0	0	0	0	11		Dead I	Ball Rebo	unds: 3, 0
22	Kyle Pock	06:59	1-3	0-2	0-0	1	1	2	0	0	2	0	0	0	0	0	5				

Period by Period Scoring
1st 2nd TOT

TTU 31 41 72

UNI 40 30 70

Points from Turnovers Paint Second Chan Fast Breaks Bench

32:34

s from TTU UNI overs 18 6 26 26 nd Chance 7 7 Breaks 2 2 h 6 11

hn	ical	Eou	leN	ONE					
3	2	2	5	-2	ĺ				
)					ĺ				
)	0	0	0	5					
)	0	0	0	11	١.		Dead	Ball Rebo	unds: 3, 0
1	0	0	1	2	ı	F	T%	13-19	68.4%
2	0	0	1	-1	ı	3	PT%	9-21	42.9%
2	1	0	0	11		GM F	G%	24-51	47.1%
3	0	0	1	0		F	T%	6-10	60%
)	0	0	0	-13		3	PT%	4-9	44.4%
)	1	0	2	-12	ı	2 nd F	G%	10-22	45.5%
2	0	2	0	-2		F	T%	7-9	77.8%
3	0	0	0	-11		3	PT%	5-12	41.7%

			FG	3P	FT	Re	bou	nds	Fo	uls	TP	**	то	ОТ.	Blo	cks	. ,	Shooti	ing By Pe	eriod
Name		Min	M-A	M-A	M-A	OR	DR	TOT	PF	FD	IP	AS	10	51	BS	BA	+/-	1st FG%	8-23	34.1
Ferrance Williams II	F	33:49	4-8	1-5	1-2	3	2	5	2	1	10	0	1	1	0	0	-11	3PT%	2-9	22.3
Olivier Nkamhoua	F	35:01	7-10	2-2	0-0	1	4	5	1	0	16	2	4	0	0	0	-16	FT%	3-8	37.5
Tarris Reed Jr.	F	17:19	0-2	0-0	4-6	2	4	6	4	4	4	1	0	0	2	0	-5	2 nd FG%	14-31	45.2
Dug McDaniel	G	38:36	5-12	2-5	0-0	0	3	3	0	0	12	3	2	3	0	1	-16	3PT%	4-11	36.4
Nimari Burnett	G	26:31	1-10	0-4	0-1	1	4	5	3	1	2	1	0	0	2	1	-5	FT%	4-6	66.7
Fray Jackson		22:54	2-6	0-2	1-1	0	3	3	1	2	5	0	1	0	1	0	-9	GM FG%	22-54	40.7
Will Tschetter		14:19	2-3	0-0	1-4	0	0	0	2	4	5	1	0	0	0	0	-9	3PT%	6-20	30.0
George Washington III		04:47	0-1	0-0	0-0	0	0	0	0	0	0	0	0	0	0	0	-7	FT%	7-14	50.0
Youssef Khayat		06:44	1-2	1-2	0-0	0	0	0	1	0	3	0	0	0	0	0	-2	Dead	Ball Rebo	ounds:
						2	1	3			0		0							
3			22-54	6-20	7-14	9	21	30	16	12	57	8	8	4	5	2	-16			
	Ferrance Williams II Dilvier Nkamhoua Tarris Reed Ur. Dug McDaniel Ilmari Burnett Tray Jackson Will Tschetter Beorge Washington III Youssef Khayat	Ferrance Williams II F Jilvier Nkamhoua F Farris Reed Jr. F F Dug McDaniel G Ilmari Burnett G Tray Jackson Will Tschetter Seorge Washington III Coussef Khayat	Farance Williams II	Farance Fara	France Williams I	F 3349 4.8 1.5 1.2	France Williams I	Farance Williams II	Farance Williams II	France Williams F 33:49 4.8 1.5 1.2 3 2 5 2 2 2 2 2 2 2 2	France Williams I	France Williams I	Farance Williams II	Face Face	France Williams F 33:49 4.8 1.5 1.2 3 2 5 2 1 10 0 1 1	France Williams I	France Williams I	Farance Williams II	Family F	Farance Fara

			Tee	chnica	I Fouls	::Co	ach	2 ^{na} 2(00:0	Coa	ch 2	^{na} 20	:00V	/illiar	ns II	2 nd 1	0:01			
exas	s Tech - 73	F	ecord: 5-	1																
			FG	3P	FT	Re	bou	nds	Fo	uls	TD	40	то	от	Blo	cks	+/-	Shoot	ing By Pe	riod
NO.	Name	Min	M-A	M-A	M-A	OR	DR	TOT	PF	FD	11-	AS	10	31	BS	BA	+/-	1st FG%	14-35	40.0%
5	Darrion Williams F	37:5	5-9	3-5	0-0	5	5	10	2	1	13	1	0	0	0	0	11	3PT%	2-11	18.2%
22	Warren Washington F	24:4	3 4-8	0-0	0-0	2	7	9	4	0	8	0	0	0	1	3	8	FT%	5-5	100%
2	Pop Isaacs G	31:0	5-18	0-7	3-4	2	2	4	1	2	13	1	5	1	0	1	14	2 nd FG%	11-23	47.8%
6	Joe Toussaint G	39:1	4-8	2-4	7-7	0	4	4	0	4	17	4	1	0	0	0	15	3PT%	3-10	30.0%
35	Devan Cambridge G	31:5	6-10	0-2	5-7	2	5	7	3	4	17	2	0	2	1	0	17	FT%	13-16	81.3%
0	Chance McMillian	15:5	0-3	0-3	0-0	0	1	1	1	0	0	2	2	0	0	0	6	GM FG%	25-58	43.1%
24	Kerwin Walton	15:4	0-1	0-0	2-2	1	2	3	1	1	2	0	0	0	0	1	2	3PT%	5-21	23.8%
1	Lamar Washington	03:2	3 1-1	0-0	1-1	0	0	0	0	1	3	1	1	0	0	0	7	FT%	18-21	85.7%
ear	m					1	2	3			0		0					Dead	Ball Rebo	unds: 1, 0
ota	ıls		25-58	5-21	18-21	13	28	41	12	13	73	11	9	3	2	5	16			

									i ouis
	MIC	TTU	Points from	MIC	TTU				
Biggest lead	0 (1 st 20:00)	23 (2 nd 10:01)	Turnovers	7	12	Period	1st	2nd	TOT
Best Scoring Run	8(2 nd 7:53)	9(1st 8:04)	Paint	22	28	МІС	21	36	57
Lead Changes		0	Second Chance	11	15	MIC	21	36	5/
Times Tied		1	Fast Breaks	2	9	TTU	35	38	73
Time with Lead	00:00	39:20	Bench	13	5	110	35	38	/3

FG M-A 7-11 0-3 5-11 1-2 2-5 2-4 3-7 1-5 0-3 1-2 3P M-A 1-2 0-0 1-4 1-2 1-3 0-1 1-4 1-3 0-2 0-1

F 32:53 F 20:49 F 36:44 G 22:59 G 24:30 11:16 15:33 14:38 05:05 15:33



Texas Tech at Butler

Attenuance.	7,000

		V
issinner	Tony Chiarra	

NO. Name

10 Marquel Sutton

21 Nick Davis

23 Frankle Fidler

3 Grant Stubblefield

32 Tony Osburn

1 JJ Whise

2 Jaeden Marshall

45 Biko Johnson

14 Marcel Bryant

5 Ja'Sean Glover

Team

Team Totals

Official Basketball Box Score - Final
Omaha at Texas Tech
12/06/23 United Supermarkets Arena, Lubbock
2023-24 Men's Basketball

22-53 6-22 8-14 9 18 27 18 16 58 9 15 4 1 1 -29

Shooting By Period

1st FG% 10-21 47.6% 3PT% 2-8 25.0% FT% 0-2 0% 3PT% 4-14 28.6% 3PT% 8-12 66.7% 3PT% 6-22 27.3% FT% 8-14 57.1% Dead Ball Rebounds:2,0

exa	s recn - 95		ne	coru: 5	-2																	
				FG	3P	FT	Re	bou	ınds	Fo	uls	ΤP	AS	то	от	Blo	cks	+/-	SI	nootii	ng By Pe	riod
NO.	Name		Min	M-A	M-A	M-A	OR	DR	TOT	PF	FD	11-	AS	10	31	BS	BA	+/-	1 st F0	3%	14-33	42.4%
5	Darrion Williams	F	30:25	2-4	2-2	0-0	1	4	5	5	1	6	3	0	1	0	0	-2	3F	PT%	7-15	46.7%
22	Warren Washington	F	27:03	5-6	0-0	0-0	2	4	6	0	0	10	2	0	2	1	0	-6	F1	Γ%	3-4	75%
2	Pop Isaacs	G	41:41	7-16	1-5	3-4	0	1	1	3	4	18	4	2	0	0	1	-1	2 nd F	3%	17-26	65.4%
6	Joe Toussaint	G	42:47	7-13	1-5	3-3	0	1	1	4	3	18	12	2	3	0	0	-6	3F	РТ%	6-9	66.7%
35	Devan Cambridge	G	33:43	6-11	0-2	4-8	1	1	2	5	4	16	1	2	1	2	1	0	F1	Г%	5-7	71.4%
0	Chance McMillian		36:04	8-15	8-10	0-0	2	5	7	2	0	24	1	1	0	0	0	-8	:OTF	3%	5-9	55.6%
24	Kerwin Walton		09:10	1-2	1-2	0-0	0	0	0	1	0	3	0	0	1	1	0	-10	3F	PT%	0-2	0.0%
1	Lamar Washington		04:07	0-1	0-0	0-0	0	0	0	0	0	0	0	0	0	0	0	-7	FI	Γ%	2-4	50%
Tea	m						1	1	2			0		0		•			GM F	3%	36-68	52.9%
Tota	ıls			36-68	13-26	10-15	7	17	24	20	12	95	23	7	8	4	2	-8	3F	РΤ%	13-26	50.0%
							_			7	ook	nico	I Ea	ulou	Faura	o o io	nd.	15:38	FI	Г%	10-15	66.7%
											ecii	IIICa	II FU	uis.	ous	Salli	ιz	10.00	_			

Butle	r - 103	Re	cord: 6	-2														_
NO.	Name	Min	FG M-A	3P M-A	FT M-A			nds тот		uls FD	TP	AS	то	ST	Blo	cks BA	+/-	1
1	Jalen Thomas C	24:59	1-4	0-1	0-0	2	6	8	5	1	2	2	1	0	1	0	-5	ıl
4	DJ Davis G	36:50	6-12	3-8	10-10	0	4	4	2	5	25	2	3	0	0	0	10	ıl
5	Posh Alexander G	39:09	2-10	1-2	5-6	4	6	10	2	5	10	11	3	3	0	2	7	2
11	Jahmyl Telfort G	42:50	10-16	3-6	3-3	1	4	5	1	4	26	7	2	0	0	1	6	Ш
21	Pierre Brooks G	35:45	7-11	3-6	1-4	1	1	2	0	3	18	1	1	0	0	0	10	Ш
23	Andre Screen	19:22	7-8	0-0	0-2	3	3	6	1	1	14	0	1	0	1	1	11	26
14	Landon Moore	12:27	2-4	1-3	0-0	0	0	0	1	0	5	0	0	0	0	0	0	Ш
22	Connor Turnbull	11:25	1-1	1-1	0-0	0	1	1	1	0	3	0	1	1	0	0	0	Ш
13	Finley Bizjack	02:13	0-0	0-0	0-0	0	0	0	0	0	0	0	0	0	0	0	1	G
Tear	n					2	2	4			0		0					Ш
Tota	ls		36-66	12-27	19-25	13	27	40	13	19	103	23	12	4	2	4	8	ıL

•	ST	DIU	CNS	+/-		31100111	ing by Fe	iiiou
_	5	BS	BA	+	1	st FG%	17-31	54.8%
	0	1	0	-5	Ш	3PT%	4-12	33.3%
	0	0	0	10	Ш	FT%	7-9	77.8%
	3	0	2	7	2	nd FG%	15-29	51.7%
	0	0	1	6	Ш	3PT%	6-13	46.2%
	0	0	0	10	Ш	FT%	2-6	33.3%
	0	1	1	11	9	OTFG%	4-6	66.7%
	0	0	0	0	Ш	3PT%	2-2	100.0%
	1	0	0	0	Ш	FT%	10-10	100%
	0	0	0	1	c	M FG%	36-66	54.5%
					Ш	3PT%	12-27	44.4%
2	4	2	4	8		FT%	19-25	76.0%
3:	Tho	mas	2 nd 1	5:38		Dead	Ball Rebo	ounds: 6, 0

_			
/-	Shooti	ng By P	eriod
	1st FG%	17-31	54.8%
5	3PT%	4-12	33.3%
0	FT%	7-9	77.8%
,	2 nd FG%	15-29	51.7%
3	3PT%	6-13	46.2%
0	FT%	2-6	33.3%
1	:OTFG%	4-6	66.7%
ш	3PT%	2-2	100.0%
	FT%	10-10	100%
╛	GM FG%	36-66	54.5%
T	3PT%	12-27	44.4%
П	FT%	19-25	76.0%
	Dead	Ball Reb	ounds: 6, 0

			_		_						lec	nnı	cal F	ouis	:ма	rsnai	I 1°1	2:2
Texas	Tech - 87		Re	cord: 6-	2 3P	FT	De	hou	ınds	Ec	uls					Blo	cks	
NO.	Name		Min	M-A	M-A	M-A		DR			FD	TP	AS	то	ST	BS	BA	+/
5	Darrion Williams	F	29:48	3-7	2-4	0-0	3	3	6	2	2	8	3	2	0	0	1	22
22	Warren Washington	F	21:34	2-3	0-0	0-0	3	9	12	2	2	4	0	1	0	1	0	3
2	Pop Isaacs	G	25:37	4-13	1-8	2-2	0	2	2	1	1	11	4	2	2	0	0	2
6	Joe Toussaint	G	29:32	6-9	1-3	7-8	0	1	1	3	7	20	4	1	1	0	0	2
35	Devan Cambridge	G	18:39	2-5	0-1	5-6	1	3	4	2	3	9	0	1	1	0	0	9
0	Chance McMillian		19:20	1-5	1-4	0-0	0	3	3	0	0	3	1	1	0	0	0	12
24	Kerwin Walton		27:43	8-9	6-7	0-0	1	2	3	1	0	22	2	0	1	0	0	2
1	Lamar Washington		11:47	3-5	0-0	2-2	1	0	1	1	1	8	2	0	1	0	0	5
25	Robert Jennings		08:13	0-1	0-0	0-0	0	1	1	2	0	0	0	1	2	0	0	-4
3	D'Maurian Williams		03:55	0-1	0-1	0-0	0	2	2	2	0	0	0	1	0	0	0	-3
21	KyeRon Lindsay		02:56	0-0	0-0	2-2	0	0	0	0	1	2	0	0	0	0	0	-5
10	Jack Francis		00:56	0-0	0-0	0-0	0	0	0	0	0	0	0	0	0	0	0	-2
Tear	n						2	0	2			0		0				
Tota	le			20.58	11-28	18-20	11	26	27	16	17	Ω7	16	10	Ω	1	1	20

		Shoot	ing By Pe	eriod
1	1 st	FG%	11-28	39.3%
2		зрт%	7-16	43.8%
١		FT%	13-14	92.9%
ı	2 nd	FG%	18-30	60.0%
1		зрт%	4-12	33.3%
ı		FT%	5-6	83.3%
1	GM	FG%	29-58	50.0%
١		3PT%	11-28	39.3%
ı		FT%	18-20	90.0%
1		Dead	Ball Rebo	unds: 2, 0
ı				
П				

•						Tech	nica	ıl Fou	ls:Tho	mas 2
	TT	BU	Points from	TT	BU	Peri	od b	y Per	iod Sc	coring
	- (- /	10 (1 st 10:30)	Turriovers	19	9		1st	2nd	OT1	TOT
Best Scoring Run	8(2 nd 4:51)	9(1st OT 1:29)	Paint	38	42					
Lead Changes		11	Second Chance	9	15	TT	38	45	12	95
Times Tied		7	Fast Breaks	21	4	BU	45	38	20	103
Time with Lead	10:27	32:22	Bench	27	22	ьо	45	38	20	103

									· · ou.o.
	OMA	TTU	Points from	ОМА	TTII	.			
Biggest lead	3 (1 st 15:16)	38 (2 nd 2:26)	Turnovers	11	24	Period		2nd	TOT
Best Scoring Run	9(2 nd 0:09)	14(2 nd 4:18)	Paint	22	26				
Lead Changes		5	Second Chance	11	11	OMA	22	36	58
Times Tied		1	Fast Breaks	4	12	TTU	42	45	87
Time with Lead	02:09	35:51	Bench	21	35	110	42	40	67



Official Basketball Box Score - Final **Tex. A&M-Commerce at Texas Tech**11/08/23 United Supermarkets Arena, Lubbock 2023-24 Men's Basketball

NC44

Official Basketball Box Score - Final San Jose St. at Texas Tech 11/12/23 United Supermarkets Arena, Lubbool 2023-24 Men's Basketball

Officials: Darron George, Chris Pacsi, James Duke

Shooting By Period

\$\text{Shooting By Period}\$
\text{1st FG%}\$ 10:28 35.7%\$
\text{3PT%}\$ 1:13 7.7%\$
\text{FT%}\$ 0:2 0%\$
\text{2nd FG%}\$ 8:25 32.0%\$
\text{3PT%}\$ 3:12 25.0%\$
\text{5PT%}\$ 2:4 50%\$
\text{GM FG%}\$ 18:53 34.0%\$
\text{3PT%}\$ 4:25 16.0%\$
\text{FF%}\$ 2:6 33.3%\$
\text{Dead Ball Rebounds: 4.0}\$
\text{Dead Ball Rebounds: 4.0}\$

Tex.	A&M-Commerce - 46		Red	ord: 0-2	2														
				FG	3P	FT	Re	bou	nds	Fo	uls	ΤP	40	то	ет	Blo	cks	+/-	ı
NO.	Name		Min	M-A	M-A	M-A	OR	DR	TOT	PF	FD	11-	AS	10	31	BS	BA	+/-	
24	Jerome Brewer, Jr.	F	33:50	5-13	1-6	0-0	3	6	9	2	4	11	0	1	2	4	0	-28	ı
2	Kalen Williams	G	25:32	5-17	3-10	0-0	0	0	0	1	0	13	1	1	2	0	1	-24	ı
3	Tommie Lewis	G	28:52	3-6	0-2	0-0	0	5	5	2	3	6	2	4	2	3	0	-17	
10	Alonzo Dodd	G	21:52	2-6	0-3	1-1	1	2	3	1	1	5	0	1	1	0	0	-15	ı
11	Khaliq Abdul-Mateen	G	24:41	1-7	1-6	0-0	1	5	6	2	0	3	1	2	1	0	1	-16	ı
0	Zondrick Garrett		21:01	1-6	0-2	0-0	1	0	1	2	1	2	1	3	2	0	0	-15	ı
1	James "Pop" Weathers		17:48	1-3	0-0	0-0	1	2	3	3	0	2	4	0	1	0	0	-10	ı
30	Evan Phelps		16:25	0-5	0-4	0-0	1	1	2	3	0	0	0	1	1	0	0	-7	ı
23	KC Ugwuakazi		08:10	2-4	0-2	0-0	0	1	1	1	0	4	0	0	0	1	0	-1	Ι'
4	VJ Reeves		01:49	0-0	0-0	0-0	0	0	0	1	0	0	0	0	0	0	0	-2	ı
Tear	n						1	0	1			0		1					ı
Tota	ls			20-67	5-35	1-1	9	22	31	18	9	46	9	14	12	8	2	-27	ı

Shooting By Period								
1 st FG%	8-28	28.6%						
3PT%	0-13	0.0%						
FT%	1-1	100%						
2 nd FG%	12-39	30.8%						
3PT%	5-22	22.7%						
FT%	0-0	0%						
GM FG%	20-67	29.9%						
3PT%	5-35	14.3%						
FT%	1-1	100.0%						

3PT%	5-35	14.3
FT%	1-1	100.0
Dead	Ball Reb	ounds: 1

echnical Fouls:Coach 1st12:29	
-------------------------------	--

Texas	s Tech - 73		Re	cord: 1	-0													
				FG	3P	FT	Re	bou	nds		uls	TP	AS	то	ет	Blo	cks	+/
NO.	Name		Min	M-A	M-A	M-A	OR	DR	TOT	PF	FD	i F	ž	2	31	BS	BA	+/
5	Darrion William	ns	F 25:57	5-7	2-4	2-2	1	6	7	0	1	14	1	3	1	1	0	23
22	Warren Wash	ington	F 24:40	2-5	0-0	4-6	5	7	12	2	5	8	0	2	0	0	1	19
2	Pop Isaacs		3 29:02	5-15	2-7	7-9	0	4	4	2	4	19	1	5	2	0	3	19
6	Joe Toussaint		3 25:13		0-3	2-2	1	2	3	1	1	10	1	2	0	0	1	28
35	Devan Cambi		3 21:11	0-3	0-2	2-2	2	2	4	0	3	2	2	1	1	1	1	18
0	Chance McM	illian	25:14	2-4	0-2	2-2	0	6	6	1	1	6	2	0	0	0	0	1
1	Lamar Washir	ngton	21:16	1-5	0-4	3-4	0	4	4	2	2	5	4	2	0	0	0	1
25	Robert Jennin	gs	08:40	0-1	0-0	2-2	1	2	3	1	1	2	0	1	0	0	1	7
24	Kerwin Waltor	1	08:09	1-3	1-1	0-0	0	1	1	0	0	3	0	0	0	0	1	2
23	Eemeli Yalaho		06:21	1-1	0-0	0-0	0	0	0	0	0	2	0	0	0	0	0	-
3	D'Maurian Wi	lliams	04:17	1-1	0-0	0-0	0	0	0	0	0	2	0	0	1	0	0	C
Tear	m				,		1	3	4			0		2				
Tota	ıls			22-53	5-23	24-29	11	37	48	9	18	73	11	18	5	2	8	2
													Te	chn	ical	Foul	s::N	10
		AMC	TTU	J	Points	s from		AM	СТТ	11	D		b D			orin	-1	
Bigg	jest lead	0 (1st 20:00)	31 (2 nd	6:21)	Turno			13			Pe	rioa	1st	-		TOT		
Best	Scoring Run	5(2 nd 7:52)	8(1 st 17	1:17)	Paint			22			\vdash			+	-		-1	
Leac	d Changes)		Secor	nd Char	псе	7	12		A	МС	17	2	9	46		
Time	es Tied		0		Fast E	Breaks		9	11	7	_	TU	41	3	2	73		
Time	with Lead	00:00	39:4	6	Bench	, —		8	21	n T	1 '	ıu	41	3	-	13	1	

Shooti	ng By Pe	riod
1st FG%	12-27	44.4%
3PT%	4-13	30.8%
FT%	13-16	81.3%
2 nd FG%	10-26	38.5%
3PT%	1-10	10.0%
FT%	11-13	84.6%
GM FG%	22-53	41.5%
3PT%	5-23	21.7%
FT%	24-29	82.8%

Sho	oting By Pe	eriod
1 st FG9	6 12-27	44.4%
3РТ	% 4-13	30.8%
FT%	13-16	81.3%
2 nd FG9	6 10-26	38.5%
3РТ	% 1-10	10.0%
FT%	11-13	84.6%
GM FG9	6 22-53	41.5%
3PT	% 5-23	21.7%
FT%	24-29	82.8%

				FG	3P	FT	Re	bou	ınds	Fo	uls	TP		то	СТ	Blo	cks	+/-
NO.	Name		Min	M-A	M-A	M-A	OR	DR	TOT	PF	FD	IP	AS	10	51	BS	BA	+/-
5	Tibet Gorener	F	36:50	0-7	0-4	0-0	3	0	3	1	0	0	0	3	1	1	2	-12
15	Trey Anderson	F	35:41	4-9	1-5	0-2	2	3	5	2	2	9	0	1	0	1	0	-15
4	Adrame Diongue	С	20:27	3-3	0-0	1-2	3	3	6	5	4	7	1	4	0	2	0	1
0	Myron Amey Jr.	G	23:30	2-11	0-4	1-2	0	2	2	1	1	5	0	0	0	2	0	-10
13	Alvaro Cardenas	G	34:46	6-15	2-7	0-0	0	2	2	3	0	14	4	4	1	1	0	-14
6	Latrell Davis		08:44	1-2	1-2	0-0	1	0	1	1	0	3	0	2	0	0	0	-6
21	William Humer		19:34	1-3	0-2	0-0	0	3	3	2	2	2	0	1	0	0	0	-15
2	Rickey Mitchell Jr.		04:39	0-0	0-0	0-0	0	0	0	0	0	0	0	0	0	0	0	2
25	Ryen Perry		15:51	1-3	0-1	0-0	0	5	5	1	0	2	1	1	0	0	0	-1
Tear	m						0	1	1			0		0				
Tota	ils			18-53	4-25	2-6	9	19	28	16	9	42	6	16	2	7	2	-14
											1	Tech	nical	Fou	ls:D	iongu	Je 2 ⁿ	d6:56
Texas	Texas Tech - 56 Record: 2-0																	

Texas	Tech - 56		Red	ord: 2-0)															
				FG	3P	FT	Re	bou	nds	Fo	uls	TP	•	то	ОТ	Blo	cks			31
NO.	Name		Min	M-A	M-A	M-A	OR	DR	TOT	PF	FD	IP	AS	10	51	BS	BA	+/-	1 st F	-(
5	Darrion Williams	F	32:45	4-8	1-2	0-0	3	3	6	1	1	9	2	1	2	0	0	16	3	BF
22	Warren Washington	F	24:30	4-8	0-0	0-3	3	2	5	3	2	8	1	1	1	1	0	5	F	7
2	Pop Isaacs	G	34:24	1-7	1-4	5-6	2	5	7	0	3	8	5	1	2	0	3	17	2 nd F	-(
6	Joe Toussaint	G	34:47	4-11	1-5	1-1	0	3	3	1	5	10	1	0	0	0	1	14	3	3F
35	Devan Cambridge	G	28:23	7-12	0-1	1-1	2	3	5	4	2	15	0	2	0	1	1	7	F	7
1	Lamar Washington		13:02	2-6	0-1	0-0	1	3	4	1	1	4	0	1	0	0	0	-1	GM F	=(
0	Chance McMillian		25:51	1-5	0-3	0-0	2	4	6	1	1	2	1	0	2	0	1	14	3	3F
25	Robert Jennings		01:43	0-1	0-0	0-0	0	0	0	0	0	0	0	1	0	0	0	-2	F	7
23	Eemeli Yalaho		04:35	0-1	0-0	0-0	0	0	0	0	0	0	0	1	0	0	1	0		Ε
Tear	n						1	3	4			0		3		•				
Tota	ls			23-59	3-16	7-11	14	26	40	11	15	56	10	11	7	2	7	14		

Shooti	ng By Pe	riod
1st FG%	10-30	33.3%
3PT%	0-8	0.0%
FT%	2-4	50%
2 nd FG%	13-29	44.8%
3PT%	3-8	37.5%
FT%	5-7	71.4%
GM FG%	23-59	39.0%
3PT%	3-16	18.8%
FT%	7-11	63.6%

chnical Fouls:Cambridge	2 nd 8:01Washington	2 nd 6:5
-------------------------	--------------------------------	---------------------

Biggest lead 4 (2 rd 18:00) 14 (2 rd 0:23) Turnovers 4 19 Paint 22 38 Lead Changes 19 Second Chance 6 13 SJS 21 21 42		SJS	TTU	n	0.10									
Best Scoring Run 5(1st 11:59) 10(2nd 0:23) Paint 22 38 Substituting 22 38 Substituting 38 Substitu	Riggest lead	4 (ond 40.00)	4.4 (ond o.oo)		SJS		Period	Period by Period Scoring						
Lead Changes 19 Second Chance 6 13 SJS 21 21 21 42		, , ,	(/	Tulliovers		19		1st	2nd	TOT				
Lead Changes 19 Second Chance 6 13	Best Scoring Run	5(1st 11:59)	10(2 nd 0:23)	Paint	22	38								
	Lead Changes	19		Second Chance	6	13	SJS	21	21	42				
Times Tied 5 Fast Breaks 2 6 TTU 22 34 56	Times Tied		5	Fast Breaks	2	6	TT11	-00	0.4	56				
Time with Lead 18:31 18:20 Bench 7 6 110 22 34 50	Time with Lead	18:31	18:20	Bench	7	6	110	22	34	36				



Official Basketball Box Score - Final **A&M-Corpus Christi at Texas Tech**

	Attendance: 11,336	
Officials: Doug Sirmons Brooks	Wells, John Jenkins	

t	
	NC44

Villanova - 85

Official Basketball Box Score - Final **Texas Tech at Villanova** 11/22/23 Atlantis, Paradise Island 2023 Bad Moy Mowers Battle 4 Atlantis

A&M-	Corpus Christi - 64		Red	ord: 2-2	!													
				FG	3P	FT	Re	bou	nds	Fo	uls	TP	40	то	ет	Blo	cks	+/-
NO.	Name		Min	M-A	M-A	M-A	OR	DR	TOT	PF	FD	11-	АЗ	10	31	BS	BA	+/-
12	Owen Dease	F	26:13	5-16	2-4	2-2	1	1	2	5	4	14	0	1	2	2	1	-2
33	Garry Clark	F	20:25	3-6	0-0	0-1	3	4	7	4	1	6	0	2	4	0	0	4
32	Stephen Giwa	С	20:35	3-4	0-0	0-2	3	1	4	4	1	6	0	1	0	1	0	3
0	Marion Humphrey	G	09:35	1-1	1-1	0-0	0	0	0	0	0	3	0	2	0	0	0	-2
2	Jordan Roberts	G	23:38	2-6	2-3	0-0	1	2	3	1	1	6	2	3	0	0	0	-11
40	Lance-Amir Paul		13:41	2-5	1-2	0-0	0	0	0	3	0	5	0	0	0	0	0	-15
44	Dayne Prim		24:20	1-4	0-2	0-0	0	7	7	4	1	2	1	0	1	0	0	-15
13	Shilo Jackson		16:01	2-4	0-0	0-0	0	0	0	1	0	4	0	2	0	1	2	-14
1	Dian Wright-Forde		23:33	6-14	1-3	3-4	3	1	4	2	3	16	2	3	2	1	1	5
4	Kam Parker		02:01	0-0	0-0	0-0	0	0	0	0	0	0	1	1	1	0	0	0
5	Amont'e Allen-Johnson		08:45	0-2	0-1	0-0	0	0	0	2	0	0	0	2	1	0	1	2
3	Christian Villegas		11:15	1-2	0-1	0-0	0	2	2	0	1	2	2	0	0	0	0	0
Team							2	2	4			0		0				
Tota	ls			26-64	7-17	5-9	13	20	33	26	12	64	8	17	11	5	5	-9
Technical Souta (Paul 2004) 200																		

.	Shooti	ng By Pe	eriod
	1st FG%	13-30	43.3%
:	3PT%	5-10	50.0%
	FT%	0-2	0%
	2 nd FG%	13-34	38.2%
!	3PT%	2-7	28.6%
ш	FT%	5-7	71.4%
5	GM FG%	26-64	40.6%
5	3PT%	7-17	41.2%
ı	FT%	5-9	55.6%
1	Dead	Ball Rebo	unds: 1, 0

11		Shooti	ng By Pe	eriod
Ш	1 st	FG%	13-30	43.3%
		3PT%	5-10	50.0%
		FT%	0-2	0%
ı	2 nd	FG%	13-34	38.2%
		3PT%	2-7	28.6%
		FT%	5-7	71.4%
	GM	FG%	26-64	40.6%
		3PT%	7-17	41.2%
Н		FT%	5-9	55.6%
Ι.		Dead	Ball Rebo	unds: 1, 0

																On	riciai
exas	Tech - 69	Re	cord: 3	-1													
			FG	3P	FT	Re	bοι	ınds	Fo	uls	Ŧ	AS	то.	от.	Blo	cks	+/-
NO.	Name	Min	M-A	M-A	M-A	OR	DR	TOT	PF	FD	IP	AS	10	51	BS	BA	+/
5	Darrion Williams F	28:25	2-5	1-4	0-0	1	1	2	2	0	5	1	3	2	0	0	-12
22	Warren Washington F	24:21	2-4	0-0	2-2	1	7	8	3	3	6	1	3	1	4	0	4
2	Pop Isaacs G	29:12	4-14	4-11	4-6	0	3	3	2	4	16	3	3	0	0	0	-14
6	Joe Toussaint G	33:31	5-9	3-7	2-2	0	3	3	3	2	15	8	3	1	0	0	-6
35	Devan Cambridge G	25:42	3-5	1-3	4-6	0	2	2	4	4	11	1	0	0	1	0	-9
0	Chance McMillian	24:48	3-7	3-6	0-1	0	3	3	0	2	9	0	0	0	1	0	-9
1	Lamar Washington	18:54	2-5	2-5	1-2	0	2	2	2	2	7	3	3	1	0	0	-14
23	Eemeli Yalaho	09:39	0-1	0-0	0-3	1	1	2	3	2	0	0	0	0	0	0	-12
24	Kerwin Walton	01:54	0-0	0-0	0-0	0	1	1	0	0	0	0	0	0	0	0	-1
25	Robert Jennings	02:12	0-0	0-0	0-0	0	0	0	0	0	0	0	0	0	0	0	-7
3	D'Maurian Williams	01:22	0-1	0-0	0-0	0	0	0	0	0	0	0	0	0	0	1	0
Tear	n		•	•		3	2	5			0		0				•
Tota	le		21.51	14-36	13-22	6	25	31	20	19	69	17	15	5	6	1	-16

,	Shootii	ng By Pe	riod
•	1st FG%	11-25	44.0%
2	3PT%	7-19	36.8%
	FT%	4-6	66.7%
4	2 nd FG%	10-26	38.5%
6	3PT%	7-17	41.2%
9	FT%	9-16	56.3%
9	GM FG%	21-51	41.2%
4	3PT%	14-36	38.9%
2	FT%	13-22	59.1%
1	Dead	Ball Rebo	unds: 5, 0
7			
1			

cas Tech - 73	Re	cord: 3-0	0		

				FG	3P	FT	Re	bou	nds	Fo	uls	ΤP	40	то	ет	Blo	cks	+/-	1 Г
NO.	Name		Min	M-A	M-A	M-A	OR	DR	TOT	PF	FD	11-	AS	10	31	BS	BA	+/-	Н
5	Darrion Williams	F	28:11	2-6	0-4	6-7	4	10	14	2	5	10	0	1	1	1	0	3	11
22	Warren Washington	F	27:23	4-7	0-0	5-7	3	5	8	3	6	13	3	4	2	1	1	8	П
2	Pop Isaacs	G	27:15	2-8	1-5	3-4	0	2	2	0	4	8	4	3	0	0	1	4	H
6	Joe Toussaint	G	30:17	4-9	1-4	5-7	2	0	2	0	6	14	2	2	3	0	1	11	Ш
35	Devan Cambridge	G	19:56	2-2	0-0	0-0	0	4	4	0	0	4	1	2	0	1	0	8	Ш
0	Chance McMillian		25:08	7-12	3-8	0-0	0	2	2	1	2	17	0	2	1	2	0	5	П
1	Lamar Washington		29:47	3-8	0-1	1-2	0	3	3	4	2	7	2	1	1	0	2	9	Ш
25	Robert Jennings		06:14	0-0	0-0	0-0	1	0	1	2	0	0	0	1	0	0	0	2	П
24	Kerwin Walton		03:27	0-2	0-2	0-0	0	0	0	0	0	0	0	0	0	0	0	-1	١.
23	Eemeli Yalaho		02:23	0-0	0-0	0-0	0	0	0	0	0	0	0	1	0	0	0	-4	ı
Tear	m						2	2	4			0		0					1
Tota	ıls			24-54	5-24	20-27	12	28	40	12	25	73	12	17	8	5	5	9	1

Sho	oting By Pe	eriod
1 st FG ^q	6 14-32	43.8%
3PT	% 2-17	11.8%
FT9	6 11-15	73.3%
2nd FG	6 10-22	45.5%
ЗРТ	% 3-7	42.9%
FT9	6 9-12	75%
GM FG	6 24-54	44.4%
3PT	% 5-24	20.8%
FT9	6 20-27	74.1%

44.4%
00 001

Te	chnica	I Fouls	s:Coach	12 nd 16:

			FG	3P	FT	Re	bοι	ınds	Fo	uls	ΤP	AS	то.	СТ	Blo	cks	+/-
NO.	Name	Min	M-A	M-A	M-A	OR	DR	TOT	PF	FD	IP	AS	10	51	BS	BA	+/-
23	Tyler Burton F	21:09	2-4	1-1	0-5	2	3	5	2	2	5	0	1	1	0	1	4
43	Eric Dixon F	27:46	6-13	2-5	5-6	3	3	6	1	3	19	1	2	3	0	1	6
0	TJ Bamba G	17:49	2-6	1-3	4-4	0	2	2	3	2	9	1	1	1	0	1	13
2	Mark Armstrong G	22:42	3-5	0-0	2-2	1	2	3	3	2	8	3	2	0	0	1	9
5	Justin Moore G	28:42	6-15	2-6	4-4	1	5	6	3	1	18	5	0	2	0	1	12
13	Hakim Hart	24:29	1-3	1-2	4-4	0	3	3	1	2	7	0	1	0	0	0	5
15	Jordan Longino	25:18	3-4	0-1	3-3	2	3	5	4	4	9	1	1	0	0	0	9
1	Brendan Hausen	15:40	2-6	2-6	2-2	0	1	1	0	2	8	0	1	0	0	0	7
14	Lance Ware	13:40	0-2	0-0	2-2	0	5	5	1	1	2	0	0	1	0	1	14
4	Chris Arcidiacono	01:23	0-0	0-0	0-0	0	0	0	0	0	0	0	0	0	0	0	1
21	Nnanna Njoku	01:22	0-0	0-0	0-0	0	0	0	1	0	0	0	0	0	1	0	0
Tear	n					2	1	3			0		1				
Tota	ils		25-58	9-24	26-32	11	28	39	20	19	85	11	10	8	1	6	16
										_	-			_		and.	

	Shooti	ng By Pe	riod
1 st	FG%	11-29	37.9%
	зрт%	4-14	28.6%
	FT%	15-15	100%
2 nd	FG%	14-29	48.3%
	зрт%	5-10	50.0%
	FT%	11-17	64.7%
GM	FG%	25-58	43.1%
	3PT%	9-24	37.5%
	FT%	26-32	81.3%
	Dead	Ball Rebo	unds: 3, 0

Technical Fouls::NONE

	AMC	TTU	
			Points from
Biggest lead	6 (1 st 17:37)	12 (1 st 2:08)	Turnovers
Best Scoring Run	7(2 nd 12:22)	7(1st 12:51)	Paint
Lead Changes	:	3	Second Char
Times Tied	- :	2	Fast Breaks
Time with Lead	08:54	30:06	Bench

Points from	AMC	TTU	Period by Period Scoring								
Turnovers	18	14		1st	2nd	TOT					
Paint	34	34	AMC	31	33	64					
Second Chance	15	14	AWC	31	33	64					
Fast Breaks	8	15	TTU	41	32	70					
Bench	29	24	110	41	32	73					

				2nd ₁	
13	00	 10	0	0	10

	TTU	VIL	Points from	TTU	VIL				
Riggest lead	Biggest lead 6 (1 st 13:12) 17 (2 nd 2:11)		renou by renou scom						
				7	15		1st	2nd	TOT
Best Scoring Run	9(2 nd 10:41)	12(1st 7:28)	Paint	14	26	TTU	33	36	69
Lead Changes		5	Second Chance	3	6	110			
Times Tied		4	Fast Breaks	2	2	VIL	41	44	85
Time with Lead	07:08	30:37	Bench	16	26	VIL	41	44	- 05

T	XAS TEC	H REC	ORDS •	YEAR	-BY-YE	AR & CO	ACHING	RECORI	OS											
SEASON	OVERALL	CONF.	CONF.	НОМЕ	AWAY	NEUTRAL	SEASON	OVERALL	CONF.	CONF.	HOME	AWAY	NEUTRAL	SEASON	OVERALL	CONF.	CONF.	HOME	AWAY	NEUTRAL
	W-L	W-L	FINISH	W-L	W-L	W-L		W-L	W-L	FINISH	W-L	W-L	W-L		W-L	W-L	FINISH	W-L	W-L	W-L
1925-26	6-8	_	_	5-4	1-4	0-0	1959-60	10-14	7-7	T-4th	6-5	4-7	0-2	1993-94	17-11	10-4	T-2nd	8-4	6-5	3-2
1926-27	8-10	_	_	6-3	2-7	0-0	1960-61	15-10	11-3	1st	9-4	5-5	1-1	1994-95	20-10	11-3	T-1st	13-0	4-8	3-2
1927-28	9-7	_		5-3	4-4	0-0	1961-62	19-8	11-3	T-1st	10-2	7-4	2-2	1995-96	30-2	14-0	1st	13-0	11-0	6-2
1928-29	9-8	_	_	6-4	3-4	0-0	1962-63	6-17	6-8	T-5th	4-8	2-9	0-0	1996-97	19-9	10-6	T-3rd	9-3	7-4	3-2
1929-30	13-6	_	_	10-2	3-4	0-0	1963-64	16-7	11-3	2nd	11-1	5-6	0-0	1997-98	13-14	7-9	T-7th	8-5	5-8	0-1
1930-31	11-9	_	_	7-3	4-6	0-0	1964-65	17-6	12-2	1st	10-1	6-4	1-1	1998-99	13-17	5-11	T-10th	10-5	2-9	1-3
1931-32	9-14	_	_	5-4	4-10	0-0	1965-66	13-11	8-6	3rd	10-3	3-8	0-0	1999-00	12-16	3-13	11th	8-7	4-8	0-1
1932-33	15-8	5-1	1st	6-4	9-4	0-0	1966-67	9-15	7-7	5th	7-5	2-10	0-0	2000-01	9-19	3-13	T-11th	6-8	2-9	1-2
1933-34	18-5	7-1	1st	9-3	9-2	0-0	1967-68	9-15	5-9	T-7th	7-5	2-10	0-0	2001-02	23-9	10-6	T-3rd	15-2	6-5	2-2
1934-35	14-10	9-1	1st	10-6	4-4	0-0	1968-69	11-13	6-8	T-4th	6-7	5-6	0-0	2002-03	22-13	6-10	T-7th	13-4	6-6	3-3
1935-36	10-10	8-6	3rd	4-4	6-6	0-0	1969-70	14-10	8-6	T-3rd	10-3	3-7	1-0	2003-04	23-11	9-7	T-5th	15-1	4-7	4-3
1936-37	18-7	11-5	2nd	10-1	5-5	3-1	1970-71	16-10	9-5	3rd	11-3	4-7	1-0	2004-05	22-11	10-6	4th	13-2	5-5	4-4
1937-38	9-13	7-7	T-4th	4-6	4-4	1-3	1971-72	14-12	8-6	5th	9-3	5-6	0-3	2005-06	15-17	6-10	T-7th	12-4	2-9	1-4
1938-39	13-6	13-5	2nd	8-2	5-3	0-1	1972-73	19-8	12-2	1st	11-2	7-5	1-1	2006-07	21-13	9-7	5th	13-3	6-5	2-5
1939-40	21-7	5-1	N/A	11-0	7-5	3-2	1973-74	17-9	10-4	T-2nd	10-3	7-6	0-0	2007-08	16-15	7-9	T-7th	13-2	2-10	1-3
1940-41	19-6	6-0	N/A	10-0	7-2	2-4	1974-75	18-8	11-3	T-2nd	11-2	7-5	0-1	2008-09	14-19	3-13	11th	12-6	0-11	2-2
1941-42	16-11	12-4	2nd	8-1	6-7	2-3	1975-76	25-6	13-3	2nd	12-1	7-3	6-2	2009-10	19-16	4-12	T-9th	14-5	4-10	1-1
1942-43	13-11	7-5	5th	6-3	6-4	1-4	1976-77	20-9	12-4	3rd	11-2	7-4	2-3	2010-11	13-19	5-11	T-10th	11-7	2-9	0-3
1943-44	5-18			4-9	0-7	1-2	1977-78	19-10	10-6	4th	11-3	6-3	2-4	2011-12	8-23	1-17	10th	7-8	1-11	0-4
1944-45	10-14			5-3	4-9	1-2	1978-79	19-11	9-7	T-4th	11-4	4-5	4-2	2012-13	11-20	3-15	9th	9-11	1-8	1-1
1945-46	15-10	7-4	3rd	10-2	4-7	1-1	1979-80	16-13	8-8	T-4th	11-2	4-7	1-4	2013-14	14-18	6-12	9th	11-6	2-10	1-2
1946-47	10-12	8-8	T-5th	8-1	1-9	1-2	1980-81	15-13	8-8	T-4th	12-2	2-10	1-1	2014-15	13-19	3-15	10th	13-6	0-10	0-3
1947-48	16-12	10-6	2nd	9-1	3-9	4-2	1981-82	17-11	8-8	6th	11-3	5-7	1-1	2015-16	19-13	9-9	7th	14-3	3-7	2-3
1948-49	21-9	11-5	2nd	10-0	6-6	5-3	1982-83	11-20	7-9	6th	8-5	3-9	0-6	2016-17	18-14	6-12	7th	16-3	1-9	1-2
1949-50	14-12	8-8	5th	8-4	6-7	0-1	1983-84	17-12	10-6	4th	9-3	7-5	1-4	2017-18	27-10	11-7	T-2nd	17-1	4-6	6-3
1950-51	14-15	10-6	3rd	8-3	5-10	1-2	1984-85	23-8	12-4	1st	12-3	7-4	4-1	2018-19	31-7	14-4	T-1st	17-1	6-3	8-3
1951-52	14-10	9-5	3rd	8-1	4-7	2-2	1985-86	17-14	9-7	5th	8-7	5-6	4-1	2019-20	18-13	9-9	T-3rd	13-4	3-7	2-2
1952-53	14-10	9-5	3rd	8-1	3-8	3-1	1986-87	15-14	9-7	T-3rd	10-3	3-10	2-1	2020-21	18-11	9-8	6th	11-4	5-4	2-3
1953-54	21-5	11-1	1st	8-0	9-4	4-1	1987-88	9-19	4-12	7th	8-4	0-14	1-1	2021-22	27-10	12-6	3rd	18-0	3-7	6-3
1954-55	18-7	9-3	T-1st	8-0	6-5	4-2	1988-89	13-15	8-8	T-4th	9-7	4-7	0-1	2022-23	16-16	5-13	9th	11-6	3-7	2-3
1955-56	13-12	8-4	1st	9-0	4-8	0-4	1989-90	5-22	0-16	9th	4-10	0-12	1-0	2023-24	21-9	10-7	TBD	14-2	4-6	3-1
1956-57	12-11			8-5	3-4	1-2	1990-91	8-23	4-12	T-7th	4-10	3-10	1-3							
1957-58	15-8	8-6	T-3rd	9-2	5-4	1-2	1991-92	15-14	6-8	5th	8-5	5-7	2-2							
1958-59	15-9	8-6	3rd	11-0	2-8	2-1	1992-93	18-12	6-8	5th	8-4	4-7	6-1							



		TOTAL	ALL GAMES		CONF. GAME	S	HOME		AWAY		NEUTRAL	
COACH	SEASONS	SEASONS	W-L	PCT.	W-L	PCT.	W-L	PCT	W-L	PCT	W-L	PCT
Grady Higgenbotham	1925-1927	2	14-18	.438	_	_	11-7	.611	3-11	.214	0-0	.000
Victor Payne	1927-1930	3	31-21	.596	_	_	21-9	.700	10-12	.455	0-0	.000
W.L. Golightly	1930-1931	1	11-9	.550	_	_	7-3	.700	4-6	.400	0-0	.000
Dell Morgan	1931-1934	3	42-27	.609	12-2	.857	20-11	.645	22-16	.579	0-0	.000
Virgil Ballard	1934-1935	1	14-10	.583	9-1	.900	10-6	.625	4-4	.500	0-0	.000
Berl Huffman	1935-42, 1946-47	8	116-72	.617	70-36	.660	63-15	.808	41-41	.500	12-16	.429
Polk Robison	1942-46, 1947-61	18	255-197	.564	133-74	.643	144-43	.770	79-119	.399	32-35	.478
Gene Gibson	1961-1969	8	100-92	.521	66-46	.589	65-32	.670	32-57	.360	3-3	.500
Bob Bass	1969-1971	1.5	22-15	.595	9-6	.600	16-5	.762	4-10	.286	2-0	1.000
Gerald Myers	1971-1991	20.5	325-262	.554	180-145	.554	197-80	.711	96-142	.403	32-40	.444
James Dickey ^	1991-2001	10	166-124	.574	75-75	.500	91-41	.689	50-65	.435	25-18	.581
Bob Knight	2001-2008	6.7	138-82	.627	53-49	.520	91-16	.850	30-43	.411	17-23	.425
Pat Knight	2008-2011	3.3	50-61	.450	16-42	.276	40-20	.667	7-34	.171	3-7	.300
Billy Gillispie	2011-2012	1	8-23	.258	1-17	.055	7-8	.467	1-11	.083	0-4	.000
Chris Walker	2012-13	1	11-20	.355	3-15	.167	9-11	.450	1-8	.111	1-1	.500
Tubby Smith	2013-15	3	46-50	.479	18-36	.333	38-15	.717	5-27	.156	3-8	.273
Chris Beard	2016-21	5	112-55	.681	49-40	.555	74-13	.875	19-29	.359	19-13	.629
Mark Adams	2021-23	2	43-26	.730	17-19	.666	29-6	.828	6-17	.300	8-6	.666
Grant McCasland	2023-24	1	21-9		10-7		14-2		4-6		3-1	
OVERALL		99	1525-1173		721-610		944-343		418-658		160-175	

^{^ —} Texas Tech vacated its 1995-96 NCAA Tournament appearance which adjusted the team's record from 30-2 (14-0 SWC) to 28-1 (14-0 SWC) for the use of an ineligible player. Texas Tech also forfeited 11 wins during the 1996-97 season which adjusted the team's record from (10-6 Big 12) to 8-20 (0-16 Big 12) for the use of an ineligible player. Actual totals are shown.

TEXAS TECH • UNITED SUPERMARKETS ARENA W-L RECORDS

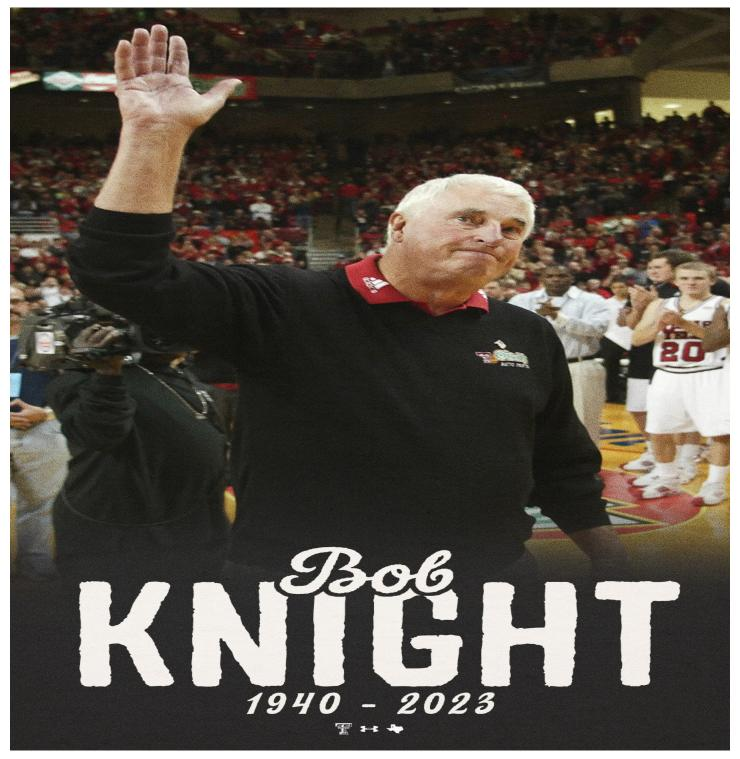
YEAR-BY-YEA	R RECORD AT	UNITED SUPERMARK	ETS ARENA	
		NON-CONFERENCE	BIG 12	OVERALL
SEASON	GAMES	RECORD	RECORD	RECORD
1999-2000	15	6-1	2-6	8-7
2000-01	14	3-3	3-5	6-8
2001-02	17	8-1	7-1	15-2
2002-03	17	9-0	4-4	13-4
2003-04	16	8-0	7-1	15-1
2004-05	15	7-0	6-2	13-2
2005-06	16	7-1	5-3	12-4
2006-07	16	7-1	6-2	13-3
2007-08	15	7-0	6-2	13-2
2008-09	18	9-1	3-5	12-6
2009-10	19	11-0	3-5	14-5
2010-11	18	8-2	3-5	11-7
2011-12	15	6-0	1-8	7-8
2012-13	20	7-4	2-7	9-11
2013-14	17	7-1	4-5	11-6
2014-15	19	10-0	3-6	13-6
2015-16	17	8-0	6-3	14-3
2016-17	19	10-0	6-3	16-3
2017-18 ^	17	8-0	8-1	16-1
2018-19*	17	8-0	8-1	16-1
2019-20	17	7-1	6-3	13-4
2020-21	15	6-0	5-4	11-4
2021-22	18	9-0	9-0	18-0
2022-23	17	8-0	3-6	11-6
2023-24	16	8-0	6-2	14-2
A - Texas Tech	n played Rice o	n 12/16/2017 at Lubbo	ck Municipal Co	liseum



^{^ -} Texas Tech played Rice on 12/16/2017 at Lubbock Municipal Coliseum

^{* -} Texas Tech played ACU on 12/15/2018 at Lubbock Municipal Coliseum

TEXAS T	ECH • UNITED :	SUPERMAR	KETS ARENA	ATTENDANC	E RECORDS						
DATE	OPPONENT	RESULT	ATTENDANCE	2/16/2019	Baylor	W • 86-61	14,598	12/7/2022	Nicholls	W • 78-71	12,682
02/01/2022	[23] Texas	W • 77-64	15,300	01/22/2022	West Virginia	W • 78-65	14,556	11/24/2021	Omaha	W • 96-40	12,670
01/26/2004	[16] Texas	L • 62-61 • 0T	15,250	02/17/2016	[3] Oklahoma	W • 65-63	14,471	02/18/2014	[8] Kansas	L • 64-63	12,667
02/22/2005	Texas	W • 69-65	15,152	01/03/2023	[3] Kansas	L • 75-72	14,385	03/01/2017	Texas	W • 67-57	12,643
02/27/2024	Texas	L • 81-69	15,098	01/09/2024	Oklahoma State	W • 90-73	14,362	01/23/2018	Oklahoma State	W • 75-70	12,585
02/20/2024	TCU	W • 82-81	15,098	01/04/2020	Oklahoma State	W • 85-50	14,325	11/21/2019	Tennessee State	W • 72-57	12,584
02/12/2024	[6] Kansas	W • 79-50	15,098	01/08/2022	[6] Kansas	W • 75-67	14,320	01/06/2018	Kansas State	W • 74-58	12,531
02/03/2024	Cincinnati	L • 75-72	15,098	01/26/2019	Arkansas	W • 67-64	14,290	01/02/2016	Texas	W • 82-74	12,491
01/20/2024	[20] BYU	W • 85-78	15,098	11/09/2021	North Florida	W • 89-71	14,245	02/20/2010	[15] Texas	L • 71-67	12,481
11/08/2022	Northwestern State	W • 73-49	15,098	02/20/2002	Missouri	W • 91-68	14,426	12/15/2021	Arkansas State	W • 75-62	12,431
02/28/2022	Kansas State	W • 73-68	15,098	02/25/2023	[24] TCU	L • 83-82	14,410	03/05/2014	Texas	W • 59-53	12,429
02/22/2022	Oklahoma	W • 66-42	15,098	01/15/2000	Texas A&M	L • 88-86	14,324	11/15/2021	Prairie View A&M	W • 84-49	12,419
01/29/2022	Mississippi State	W • 76-50	15,098	02/13/2023	[6] Texas	W • 74-67	14,241	01/17/2009	[11] Texas	L• 71-49	12,382
01/18/2022	[15] Iowa State	W • 72-60	15,098	12/30/2001	Minnesota	W • 80-60	14,232	03/02/2016	Kansas State	W • 80-71	12,359
11/05/2019	Eastern Illinois	W • 85-60	15,098	01/09/2016	[1] Kansas	L • 69-59	14,231	02/14/2005	[3] Kansas	W • 80-79 • 20T	12,298
11/09/2019	Bethune-Cookman	W • 79-44	15,098	11/12/2021	Grambling	W • 88-62	14,171	12/16/2019	Southern Miss	W • 71-65	12,290
01/07/2020	[4] Baylor	W • 57-52	15,098	01/17/2023	[21] Baylor	L • 81-74	14,152	12/28/2023	Sam Houston	W • 96-60	12,271
01/18/2020	Iowa State	W • 72-52	15,098	01/8/2019	Oklahoma	W • 66-59	14,090	02/27/2019	Oklahoma State	W • 84-80	12,248
02/29/2020	Texas	L•68-58	15,098	01/07/2023	Oklahoma	L • 68-63 (OT)	14,082	11/27/2021	Lamar	W • 89-58	12,233
03/07/2020	[1] Kansas	L • 66-62	15,098	12/29/2019	CSU Bakersfield	W • 73-58	14,055	02/25/2014	Kansas State	L • 60-56	12,224
01/05/2019	Kansas State	W • 63-57	15,098	01/22/2000	[14] Texas	L • 72-59	14,045	02/21/2004	Texas A&M	W • 76-60	12,135
01/16/2019	Iowa State	L • 68-64	15,098	01/01/2002	Wyoming	W • 90-84	13,956	12/22/2021	Eastern Washington	W • 78-46	12,133
02/23/2019	[12] Kansas	W • 91-62	15,098	03/04/2023	Oklahoma State	L • 71-68	13,885	12/28/2021	Alabama State	W • 75-53	12,059
03/04/2019	Texas	W • 70-51	15,098	02/12/2002	Baylor	W • 90-65	13,856	02/22/2003	Texas A&M	W • 70-69	12,029
02/24/2018	[8] Kansas	L•74-72	15,098	11/10/2022	Texas Southern	W • 70-69	13,835	01/06/2001	[7] Kansas	L • 94-82	11,820
02/13/2018	[23] Oklahoma	W • 88-78	15,098	12/01/2001	TCU	W • 99-86	13,811	01/25/2023	West Virginia	L• 76-61	11,802
01/31/2018	Texas	W • 73-71 • 0T	15,098	02/11/2017	[3] Kansas	L • 80-79	13,806	12/13/2022	Eastern Washington	W • 77-70	11,627
01/13/2018	[2] West Virginia	W • 72-71	15,098	01/06/2002	Kansas State	W • 74-49	13,791	02/28/2009	[3] Oklahoma	L• 78-63	11,574
02/08/2014	[19] Oklahoma State	W • 65-61	15,098	02/10/2024	UCF	W • 66-59	13,715	12/23/2006	Bucknell	W • 72-60	11,561
01/01/2007	New Mexico	W • 70-68	15,098	12/17/2001	Louisiana-Lafayette	W • 89-72	13,713	01/20/2007	[5] Kansas	W • 69-64	11,469
12/28/2006	UNLV	L • 74-66	15,098	12/22/2009	Stanford	W • 100-87	13,617	01/08/2005	[7] Oklahoma State	L • 76-66	11,456
02/23/2002	Texas A&M	W • 74-53	15,098	12/22/2001	Stetson	W • 101-47	13,609	02/13/2010	Texas A&M	L • 67-65	11,453
02/15/2003	[5] Oklahoma	L • 63-58	15,098	01/29/2020	No. 12 West Virginia	W • 89-81	13,586	12/28/2018	UTRGV	W • 71-46	11,418
02/02/2002	Iowa State	W • 69-43	15,098	11/24/2001	Sam Houston State	L • 69-65	13,567	01/21/2017	Oklahoma State	L • 83-64	11,360
01/26/2002	[6] Oklahoma	W • 92-79	15,098	12/21/2019	UTRGV	W • 68-58	13,516	12/18/2000	Texas A&M-Corpus Chris	ti L• 86-80	11,352
01/19/2002	[6] Oklahoma State	W • 94-70	15,098	01/31/2007	[22] Texas	L • 76-64	13,498	11/17/2023T	exas A&M-Corpus Chri	sti W • 73-64	11,336
01/14/2002	Texas	L• 74-71•0T	15,098	11/24/2019	Long Island	W • 96-66	13,286	03/06/2004	Iowa State	W • 72-58	11,285
03/05/2005	[20] Oklahoma	L• 74-54	15,078	02/07/2018	Iowa State	W • 76-58	13,221	01/16/2008	[10] Texas A&M	W • 68-53	11,268
11/19/1999	Indiana	L• 68-60	15,050	11/26/2001	UTEP	W • 81-56	13,093	03/01/2008	[5] Texas	W • 83-80	11,184
01/15/2005	Texas A&M	W • 70-56	15,048	02/12/2020	TCU	W • 88-42	13,050	02/12/2000	Baylor	W • 79-68	11,161
01/19/2004	[11] Oklahoma	W • 67-47	15,018	01/29/2005	Nebraska	W • 84-68	13,049	01/28/2017	LSU	W • 77-64	11,056
03/01/2003	[5] Texas	L• 76-71	15,018	01/10/2004	Oklahoma State	W • 83-62	13,043	02/05/2003	Nebraska	W • 75-49	11,008
01/24/2007	[6] Texas A&M	W • 70-68	15,011	11/15/2022	Louisiana Tech	W • 64-55	13,027	02/07/2009	Baylor	W • 83-76	10,962
02/16/2022	[7] Baylor	W • 83-73	14,923	02/11/2023	[12] Kansas State	W • 71-63	12,973	02/10/2001	Texas A&M	L• 72-70	10,931
01/13/2024	Kansas State	W • 60-59	14,856	11/08/2023	A&M-Commerce	W • 73-46	12,930	02/24/2007	Oklahoma State	W • 59-57	10,898
01/14/2022	Oklahoma State	W • 78-57	14,853	03/03/2018	TCU	W • 79-75	12,871	12/01/2012	[9] Arizona	L • 85-57	10,782
02/12/2022	TCU	W • 82-69	14,810	02/4/2019	West Virginia	W • 81-50	12,831	01/23/2016	[6] West Virginia	L • 80-76	10,732
01/27/2020	[15] Kentucky	L • 76-74 (OT)	14,763	12/29/2017	[18] Baylor	W • 77-53	12,827	12/27/2011	Cal State Bakersfield	W • 74-58	10,678
02/19/2020	Kansas State	W • 69-62	14,695	01/16/2016	[22] Baylor	L• 63-60	12,827	01/29/2000	[18] Oklahoma	L • 78-61	10,624
11/30/2022	Georgetown	W • 79-65	14,649	03/03/2003	[7] Kansas	L • 65-56	12,821	02/21/2009	Texas A&M	L • 79-73	10,551



The Red Raiders are wearing a "BK" patch on their jerseys throughout the season to honor Bog Knight.

Knight led the Red Raiders from 2001-08 where he had an impressive 138-82 record, including five seasons of 20-plus wins. He earned NABC District Coach of the Year during the 2001-02 season after leading Tech to a 23-9 record in his first season in Lubbock and led his 2004-05 to a 22-11 record and the NCAA Sweet 16. The Red Raiders advanced to the NCAA Tournament four times under Knight, reaching the 2005 Sweet 16 after earning wins over UCLA and Gonzaga to open the tournament. Knight passed former North Carolina coach Dean Smith as the then-winningest Division I men's coach Jan. 1, 2007, getting career win No. 880 with a 70-68 Red Raider win over New Mexico and the United Supermarkets Arena.

"Texas Tech joins college basketball fans across the country who mourn the passing of legendary head coach Bob Knight. Coach Knight, from his 902 career wins, three national titles and 24 NCAA Tournament appearances, will forever be remembered as one of the top coaches in not only Texas Tech history but all of college basketball. He truly changed the game with not only his motion offense but his insistence that his teams be defined by their defense. His impact was felt off the court, too, as he was a profound supporter of student-athletes receiving a quality education, which was evident by his teams annually producing a near-perfect graduation rate. Coach Knight's impact on our basketball program will forever be cherished as one of the greatest tenures in our history. Our thoughts and prayers are with the Knight family during this difficult time."

Knight was among the winningest coaches in the sport, finishing his career with 902 victories in 42 seasons at Army, Indiana, and Tech. He also coached the U.S. Olympic team to a gold medal in 1984.

HEAD COACH GRANT McCASLAND



A proven winner who began his career as the Texas Tech men's basketball Director of Operations from 1999-2001, Grant McCasland returned to Lubbock as the 19th head coach in Red Raider history after stacking success at various levels for nearly 25 years. Director of Athletics Kirby Hocutt announced the hiring on March 31, 2023 along with a six-year contract.

Most recently at the University of North Texas for six seasons, McCasland is 211-89 as a head coach after leading the Mean Green to a 31-7 record this season and the National Invitation Tournament Championship. His teams have led the nation in scoring defense the past two seasons after limiting opponents to just 55.7 points per game in both seasons. UNT held 27 of its 38 opponents under 60 points this season.

"We're excited to welcome in the next era of Red Raider Basketball under the leadership of Coach McCasland," Hocutt said. "This position received tremendous interest nationally as we firmly believe this program is one of the best jobs in college basketball. Our search committee was immediately impressed not only by Coach McCasland and his ability to win at every level of college basketball, all while creating a positive culture built upon toughness, but also his passion for Texas Tech and his vision for our basketball program. We are pleased to welcome Coach McCasland, his wife, Cece, and their entire family back home to Texas Tech."

McCasland started his coaching career as the Texas Tech Director of Operations for two seasons under head coach James Dickey and took his first head coaching job at Midland College where he would win a NJCAA National Championship in 2007. The Red Raiders will be the 46-year-old McCasland's fifth head coaching job in a journey back to Texas Tech which includes leading Midland College from 2004-09, two years as the head coach at Midwestern State (2009-11), five seasons as an assistant coach at Baylor (2011-16), and one as the head coach at Arkansas State (2016-17) before amassing an impressive 135-65 (.675) record at UNT.

An Irving, Texas native, McCasland is a Baylor graduate who played for the Bears from 1995-99 as a walk-on. He earned Academic All-Big 12 honorable-mention honors as a senior and graduated from Baylor in 1999 with a degree in entrepreneurship and management before getting his master's from Texas Tech in 2001.

At North Texas, McCasland led the Mean Green to three straight Conference USA titles (2020, 2021, 2022), their first NCAA Tournament

victory, first NIT victories, most single-season victories, and most single-season league victories in program history among other achievements. Along with leading the nation by limiting teams to only 55.7 points per game, UNT ranked seventh nationally by holding opponents to 39.2 percent shooting.

During his final season in Denton, McCasland led UNT to a program-record 31 wins after winning the 2023 NIT Championship with a 68-61 victory over UAB in Las Vegas. The Mean Green were second in the C-USA standings with a 16-4 conference record and a 14-2 record on their home court. The program advanced to the NIT Finals with wins over Alcorn State, Sam Houston, Oklahoma State and Wisconsin to set up its matchup against UAB. The Mean Green earned the postseason championship by jumping out to a 37-27 halftime lead and limiting UAB to only 35.6 shooting throughout the night — capping the season with another dominant defensive performance. The Mean Green reached the NIT finals with a 56-54 win over Wisconsin in the semifinals by holding the Badgers scoreless over the final nine minutes of play and to only 13 second-half points. UNT trailed 41-29 at halftime before locking down on defense and limiting Wisconsin to only 24.0 percent shooting in the second half with its final basket coming with 9:07 still on the clock.

McCasland was named the 2020 C-USA Coach of the Year and has recruited and led UNT men's basketball student-athletes to 19 all-league honors, including two Conference USA Player of the Year selections in Javion Hamlet (2020) and Tylor Perry (2023). The Mean Green won the C-USA regular-season championship in 2020 and 2022 along with winning the C-USA Tournament in 2021. He led UNT to a 12-3 record in postseason games with the program having never won a postseason game before his arrival.

Under McCasland, UNT won its first NCAA Tournament game in programhistory with a 78-69 overtime victory over Purdue on March 19, 2021. It was the program's fourth trip to the NCAA Tournament and its first since 2010. They earned their highest ever seeding in a NCAA Tournament with a No. 13 seed and their victory over the No. 20-ranked Boilermakers was their first AP Top 25 win since 1972. They earned the bid into the NCAA Tournament after securing the 2021 C-USA Tournament championship. The Mean Green won four games in four days to win their first league tournament title in 11 years and their first since joining C-USA.

FULL BIO ON TEXASTECH.com

PERSONAL

• Family: Wife Cece; daughters Amaris and Jersey; sons Jett and Beckett

EDUCATION

• College: Baylor, 1999 (B.S.); Texas Tech, 2001 (M.S.)

COACHING EXPERIENCE

- 1999-2001: Texas Tech, director of operations
- 2001-03: Northeastern JC, assistant coach
- 2004-09: Midland College, head coach
- 2009-11: Midwestern State, head coach
- 2011-16: Baylor, assistant coach2016-17: Arkansas State, head coach
- 2017-23: North Texas, head coach
- 2023-Current: Texas Tech, head coach

RECORD BY SEASON (232-98 overall)

2009-10: Midwestern State, 31-3, 10-2 LSC 2010-11: Midwestern State, 25-9, 9-5 LSC 2016-17: Arkansas State, 20-12, 11-7 SBC 2017-18: North Texas, 20-18, 8-10 C-USA 2018-19: North Texas, 21-12, 8-10 C-USA 2019-20: North Texas, 20-11, 14-4 C-USA 2020-21: North Texas, 18-10, 9-5 C-USA 2021-22: North Texas, 18-10, 9-5 C-USA 2021-22: North Texas, 31-7, 16-4 C-USA 2022-23: North Texas, 31-7, 16-4 C-USA 2023-24: Texas Tech, 21-9, 10-7 Big 12

POSTSEASON EXPERIENCE

- 2004-05 NJCAA, Elite Eight (Midland)
- 2006-07 NJCAA, National Champions (Midland)
- 2008-09 NJCAA, Finals (Midland)
- 2009-10 NCAA Division II, Elite Eight (Midwestern State)
- 2010-11 NCAA Division II, Elite Eight (Midwestern State)
- 2011-12 NCAA, Elite Eight (Baylor)
- 2012-13 NIT, champions (Baylor)
- 2013-14 NCAA, Sweet 16 (Baylor)
- 2014-15 NCAA, First Round (Baylor)
- 2015-16 NCAA, First Round (Baylor)
- 2017-18 CBI Champions (North Texas)
- 2020-21 NCAA Tournament, Round of 32 (North Texas)
- 2021-22 NIT Second Round (North Texas)
- 2022-23 NIT Champions (North Texas)

TEXAS TECH • NATIONAL & BIG 12 STAT RANKINGS THROUGH MARCH 5, 2024

Statistic	National (Rank	Conference Rank	Value National Leader	Value Conference Leader	Value
Assist/Turnover Ratio (351 ranked)	62	5	1.38 Colorado St.	1.85 BYU	1.79
Assists Per Game (351 ranked)	73	7	15.0 Kansas	19.3 Kansas	19.3
Bench Points per game (351 ranked)	231	10	17.37 South Carolina St.	36.70 BYU	32.38
Blocks Per Game (351 ranked)	278	13	2.7 App State	6.8 UCF	5.1
Effective FG pct (351 ranked)	91	6	0.529 Indiana St.	0.600 Baylor	0.567
Fastbreak Points (351 ranked)	245	14	8.20 TCU	19.17 TCU	19.17
Field Goal Percentage (351 ranked)	132	8	45.4 Wright St.	53.1 Kansas	49.8
Field Goal Percentage Defense (351 ranked)	116	9	42.7 Tennessee	38.3 Houston	38.3
Fouls Per Game (351 ranked)	25	1	14.7 Creighton	11.4 Texas Tech	14.7
Free Throw Attempts Per Game (351 ranked)	177	9	19.2 Winthrop	27.4 Baylor	23.1
Free Throw Percentage (351 ranked)	16	1	77.8 Villanova	81.7 Texas Tech	77.8
Free Throws Made Per Game (351 ranked)	104	6	15.0 High Point	20.9 Baylor	17.1
Rebound Margin (351 ranked)	180	12	0.7 Saint Mary's (CA)	11.9 Cincinnati	8.1
Rebounds (Defensive) Per Game (351 ranked)	207	9	24.80 UT Martin	31.13 Kansas	28.00
Rebounds (Offensive) Per Game (351 ranked)	206	10	9.93 Texas A&M	17.52 Houston	14.00
Rebounds Per Game (351 ranked)	215	11	34.73 Florida	43.23 BYU	39.86
Scoring Defense (351 ranked)	90	7	69.0 Houston	57.2 Houston	57.2
Scoring Margin (351 ranked)	75	8	6.8 McNeese	18.8 Houston	17.2
Scoring Offense (351 ranked)	113	7	75.9 Alabama	90.8 BYU	82.7
Steals Per Game (351 ranked)	213	10	6.2 UTEP	11.7 Iowa St.	10.5
Three Point Attempts Per Game (351 ranked)	99	3	23.7 North Florida	33.2 BYU	32.3
Three Point Percentage (351 ranked)	56	2	36.4 Purdue	40.9 Baylor	40.3
Three Point Percentage Defense (351 ranked)	124	8	32.5 Louisiana	27.6 Oklahoma	29.3
Three Pointers Per Game (351 ranked)	63	3	8.6 North Florida	12.0 BYU	11.3
Turnover Margin (351 ranked)	126	7	0.9 Houston	7.4 Houston	7.4
Turnovers Forced Per Game (351 ranked)	188	9	11.73 UTEP	19.07 lowa St.	17.90
Turnovers Per Game (351 ranked)	85	3	10.8 Princeton	8.3 Houston	8.6
Winning Percentage (351 ranked)	52	6	70.0 James Madison	90.3 Houston	89.7

Statistic	Diaman	National C	Conference	Value	National London	Value	Conference	V-1
Statistic	Player	Rank	Rank	value	National Leader	value	Conference Leader	Valu
Assist/Turnover Ratio (350 ranked)	Joe Toussaint	138	8	2.03	CJ Fulton, Col. of Charleston	4.88	Aly Khalifa, BYU	3.5
,	Pop Isaacs	292	20	1.43			, ,	
Assists (349 ranked)	Joe Toussaint	82	7		Isaiah Stevens, Colorado St.	215	RayJ Dennis, Baylor	20
	Pop Isaacs	173	13	109				
Assists Per Game (338 ranked)	Joe Toussaint	95	7		Tyler Kolek, Marquette	7.6	RayJ Dennis, Baylor	6.
	Pop Isaacs	206	16	3.6				
Blocks (330 ranked)	Warren Washington	140	7		Isaiah Cozart, Eastern Ky.		Ibrahima Diallo, UCF	49
Blocks Per Game (350 ranked)	Warren Washington	75	2		Isaiah Cozart, Eastern Ky.		Ibrahima Diallo, UCF	1.8
Double Doubles (590 ranked)	Darrion Williams	74	.2		Enrique Freeman, Akron	27	Hunter Dickinson, Kansas	16
	Warren Washington Joe Toussaint	415 590	15 29	2				
Field Goal Attempts (346 ranked)	Pop Isaacs	56	1	410	Tyler Thomas, Hofstra	F01	Pop Isaacs, Texas Tech	419
. ,	Pop isaacs	26	- 1	419	,		' '	60.
Field Goal Percentage (349 ranked)		200		1.10	AJ Braun, Wright St.		KJ Adams, Jr., Kansas	
Field Goals (341 ranked)	Pop Isaacs	332	10		Tyler Thomas, Hofstra		Hunter Dickinson, Kansas	230
Free Throw Attempts (349 ranked)	Pop Isaacs Joe Toussaint	184 274	6 10	136 124	Zach Edey, Purdue	323	Keshon Gilbert, Iowa St.	158
Free Throw Percentage (349 ranked)	Joe Toussaint	80	5	85.5	DJ Davis, Butler	96.7	Javian McCollum, Oklahoma	94.
	Pop Isaacs	102	9	84.6				
Free Throws (345 ranked)	Pop Isaacs	117	4		Zach Edey, Purdue	231	Tylor Perry, Kansas St.	14
	Joe Toussaint	175	9	106				
Minutes Per Game (350 ranked)	Joe Toussaint	177	9		Issac McBride, Oral Roberts	38:39	Tylor Perry, Kansas St.	36:47
	Darrion Williams Pop Isaacs	250 254	11 12	32:50 32:48				
Points (349 ranked)	Pop Isaacs	156	4		Tommy Bruner, Denver	760	Hunter Dickinson, Kansas	540
Points Per Game (348 ranked)	Pop Isaacs	194	6		Tommy Bruner, Denver		Kevin McCullar Jr., Kansas	19.
Rebounds (348 ranked)	Darrion Williams	111	3		Enrique Freeman, Akron		Hunter Dickinson, Kansas	330
riebourius (540 ratikeu)	Warren Washington	309	9	178	Ellique i Teeman, Akton	300	lunter Dickinson, Kansas	330
Rebounds (Defensive) Per Game (348 ranked)		109	4		Vonterius Woolbright, Western Caro.	9 77	Hunter Dickinson, Kansas	8.3
riobbando (Bolonolvo) i di damo (bilo famod)	Warren Washington	170	6	5.04	voltende vvoetengin, vveeten eare.	0.77	Transcon, Ransco	0.0
Rebounds (Offensive) Per Game (346 ranked)		163	9	2.38	Zach Edey, Purdue	4.57	Sam Godwin, Oklahoma	3.03
	Darrion Williams	279	15	2.03	,		,	
Rebounds Per Game (349 ranked)	Darrion Williams	126	3	7.5	Enrique Freeman, Akron	12.9	Hunter Dickinson, Kansas	11.0
	Warren Washington	138	4	7.4				
Steals (344 ranked)	Joe Toussaint	216	12		Arturo Dean, FIU	92	Tamin Lipsey, Iowa St.	7
	Darrion Williams	344	19	37				
Steals Per Game (342 ranked)	Joe Toussaint	265	14	1.40	Arturo Dean, FIU	3.41	Tamin Lipsey, Iowa St.	2.7
Three Point Attempts (347 ranked)	Pop Isaacs	47	4		Tyler Thomas, Hofstra	312	Tylor Perry, Kansas St.	248
	Chance McMillian	322	15	150				
Three Point Percentage (92 ranked)					Koby Brea, Dayton		LJ Cryer, Houston	38.8
Three Pointers Per Game (348 ranked)	Pop Isaacs	195	6		Tyler Thomas, Hofstra	3.74	LJ Cryer, Houston	3.0
	Chance McMillian	257	11	2.03				
Total 2 point ECM (247 results of)					Tulor Thomas Hofetin	110	L L Cryor Houston	0.
iotai 3-point FGM (347 ranked)			- 1		ryier rnomas, Horstra	116	LJ Cryer, Houston	88
Triple Doubles (6 ranked)			- ' '	- 30	Vonterius Woolbright Western Caro	5	Kevin McCullar Ir Kansas	- 2
Total 3-point FGM (347 ranked) Triple Doubles (6 ranked)	Kerwin Walton Pop Isaacs Chance McMillian Kerwin Walton	307 166 253 296	14 5 10 14	1.93 65 59 56	Tyler Thomas, Hofstra Vonterius Woolbright, Western Caro.		LJ Cryer, Houston Kevin McCullar Jr., Kansas	-

PTS	POINTS • ALL GAMES			GAMF •	FIELD GOAL PERCE	NTAGE • ALL GAMES • MIN: 10 F	GA	GAM	E • INDI\	/IDUAL • REBOUNI	DS • ALL GAMES	
	OPPONENT	DATE	RESULT	PCT	PLAYER	FGM-FGA OPPONENT	DATE		REB	PLAYER	OPPONENT	D
128	Texas [SWC]	02/20/2004	W • 128-125	1. 1.00			02/12/2024	1.	27	Jim Reed	at Texas	02/14/1
122	at Baylor [SWC]	02/11/1995	W • 122-91	1.00		11-11 Rice • SWC	02/24/1970		27	Jim Reed	at Eastern New Mexico	01/27/1
119	UNC Ashville	11/19/2004	W • 119-55	1.00	,	10-10 Midwestern State	12/17/1992	3.	26	Jim Reed	at Furman	12/17/1
119	Texas Wesleyan	11/30/1981	W • 119-89	1.00		10-10 UTRGV	12/03/1990	4.	24	Jim Reed	Hardin-Simmons • BC	02/28/1
118	Houston Baptist	01/29/1992	W • 118-53	5923	Jarrett Culver	12-13 Abilene Christian	12/15/2018	5.	23	Jim Reed	New Mexico State • BC	02/13/1
117	Oral Roberts	02/15/1993	W • 117-99	917	Andre Emmett	11-12 at Iowa State • B12	02/12/2003	٥.	23	Jim Reed	Hardin-Simmons • BC	03/03/
117	at Texas [SWC]	02/19/1966	W • 117-86		Amare Emmete	TT IZ UCTOTUDUUC DIZ	02, 12, 2003	-	23	Eugene Carpenter		02/01/
117	UTEP [BC]	02/27/1956	W • 117-90	GAME •	INDIVIDUAL - ASS	STS • ALL GAMES			23	Will Flemons	Houston • SWC	02/14/1
116	Houston Baptist	11/29/1994	W • 117-90 W • 116-82	- AS		OPPONENT	DATE	9.	22	Rick Bullock	Adams State	12/02/
	Baylor [SWC]	01/04/1966	W • 115-77		4 Stan Bonew		12/21/1996	_ ,.	22	Bob Glover	Arizona	12/02/
115 114	McMurry	12/02/1965	W • 113-77 W • 114-70		3 John Robers		01/28/2009	-	22	Eugene Carpenter		02/29/
					3 Stan Bonew		12/27/1996			, ,		
113	Arizona State [BC]	02/01/1956	W • 113-63		3 Mark Davis	TCU • SWC	02/04/1995		22	Eugene Carpenter	,	12/29/
111	Houston Christian	12/21/2022	W • 111-67		2 Joe Toussai		11/30/2023		22	Jim Reed	McMurry	12/01/
111	vs. [21] Fresno State	12/21/1996	W • 111-101		2 John Robers		01/26/2011		21	Will Flemons	vs. Baylor • SWC	03/12/
111	South Dakota State	12/01/1979	W • 111-75		 John Robers 		01/30/2010		21	Rick Bullock	Arkansas • SWC	02/12/
IGLE GAME	• TOTAL POINTS • AL	L GAMES • FRESHMAN			2 Mark Davis	at Texas A&M • SWC	03/05/1994		21	William Johnson	at Texas • SWC	01/26/
AYER	PTS	OPPONENT	DATE		2 Bryant Moor		02/02/1991		21	Bob Glover	Baylor • SWC	01/04/
on Sasser	31	at Baylor • SWC	03/06/1993		1 Chris Clarke	vs. Houston Baptist	11/13/2019	-				
ce Hughes	31	at Rice • SWC	02/22/1992		1 Drew Coffma		01/04/2005	GAM	E • TEAM	· REBOUNDS · BI	G 12 GAMES	
n Roberson	28 No	orthwestern State	12/29/2007		1 Nick Valdez	[6] Oklahoma State • B12	01/19/2002		REB	OP	PONENT	1
dan Tolbert		l State Bakersfield	12/27/2011		1 Jamal Brown		12/05/2000	1.	52		Missouri	01/13/
dan Tolbert	27	at TCU	12/06/2011		1 Jamal Brown		11/25/2000	2.	49		Nebraska	01/30/
mi'us Ramse		Long Island	11/24/2019		1 Rayford You		11/25/1998	3.	47		wa State	01/30/
mi'us Ramse		at No. 3 Kansas	02/01/2020		1 Jason Martir		01/25/1995	4.				
ett Culver		at West Virginia	2/26/2018	_	1 Jason Martir 1 Mark Davis	Texas • SWC	01/25/1995 02/20/1994	4.	46		klahoma	03/02/
ni'us Ramse		at west virginia s. Houston Baptist	11/13/2019						46		Missouri	01/24
					1 Bryant Moor		02/25/1992		46		ansas State	01/18/
ett Culver		Oklahoma State	1/23/2018	_	1 Bryant Moor	,	02/09/1991		46		olorado	01/11/
Isaacs	24	Nicholls	12/07/2022	_	1 Sean Gay	Houston • SWC	01/11/1989	8.	45		Baylor	01/11
		L GAMES • SOPHOMORE		1	1 Kent Willian	s TCU • SWC-T	02/25/1980	_	45	N	ebraska	01/29
YER	PTS	OPPONENT	DATE						45		16] Texas	01/25/
e Singletary		xas A&M • B12 Tourny	03/11/2009	GAME	3-POINT FIELD GO	ALS MADE • ALL GAMES			45		olorado	01/29/
k Bullock	41	TCU • SWC	02/02/1974	3FG		OPPONENT	DATE		45		Baylor	01/02/
Malaise	40	Wyoming	12/12/1964	1. 9	Alan Voskuil	[9] Kansas • B12	03/04/2009		45		t Baylor	02/15/
ıl Nolen	38 A	Arizona State • BC	02/14/1951	1. J	Chance McMillia		11/30/2023		43	a	L Dayloi	02/13/
g Lowery	35	at Texas • SWC	02/07/1970									
Ray Mounts		Arkansas • SWC	02/02/1960	_ 8	Alan Voskuil	Eastern Kentucky	11/22/2008	GAM		THROWS MADE • /		
	• TOTAL POINTS • AL		02,02,1500	8	Devaughtah Willia		03/06/2015		FTM	OP	PONENT	
AYER	PTS	OPPONENT	DATE	4. 7	Lance Hughes	Houston • SWC	02/15/1995	1.	42	vs. Hou	ıston • SWC-T	03/10/
ke Russell		Texas A&M • SWC	01/18/1977	- 7	Cory Carr	Rice • SWC	03/02/1996	2.	41	Ari	zona • BC	02/06/
				- 7	Cory Carr	vs. New Mexico State	12/27/1996		41	at A	rizona • BC	01/11/
yford Young		24] Kansas • B12	02/13/1999	- 7	Cory Carr	at Missouri • B12	02/25/1997	4.	40		na-Lafayette	12/06/
n Reed	41	at Furman	12/17/1954	- 7	Stan Bonewitz	at Texas A&M • B12	02/21/1998	5.	38		zona • BC	02/22/
rrius Jackson		rt Nebraska • B12	02/18/2006	- 7	Javson Mitchell	North Texas	12/01/1999	6.	37		cas • SWC	02/22/
son Sasser	36	at TCU • SWC	03/04/1995	- 7	Nathan Doudney		03/14/2003	0.				
son Sasser	36	TCU • SWC	02/04/1995	_ ′	Nathan Doudney	VS. [3] TEXAS • B12-1	03/14/2003		37		TEP • BC	02/27/
NGLE GAME	• TOTAL POINTS • AL								37		ward Payne	12/10/
.AYER	PTS	OPPONENT	DATE	GAME	• TEAM • ASSISTS •			9.	36		na State • B12	02/06/
b Malaise	50	at Texas • SWC	02/19/1966		ASST	OPPONENT	DATE	_	36	Miss	souri • B12	01/23/
II Flemons	47	Oral Roberts	02/15/1993	1.	35	East Central	11/20/2008		36	at Ba	aylor • SWC	02/11/
k Bullock	44 a	t Arkansas • SWC	01/28/1976	2.	31	Rice	12/16/2018		36	[20]	Oklahoma	12/06/
b Malaise	43	TCU • SWC	02/01/1966	3.	30	vs. Houston Baptist	11/13/2019					
			02/15/1966	_	30	UNC-Asheville	11/19/2004	CAM	E EDEE	THROWS MADE •	ALL CAMES	
		IPYAS AXIMI • NWI		_								
b Malaise		Texas A&M • SWC	02/13/1700		30	Raylor • R12	02/12/2002				TA OPPONENT	
b Malaise IME • 3-POI	INT FIELD GOALS MAI	DE • ALL GAMES			30	Baylor • B12	02/12/2002	F			14 Minner D13	01/22
Malaise ME • 3-POI 3FGM	INT FIELD GOALS MAI OPPO	DE • ALL GAMES NENT	DATE	_	30	Nicholls State	12/14/1995	1.	19		24 Missouri • B12	
Malaise ME•3-POI 3FGM 16	INT FIELD GOALS MAI OPPO Kan	DE • ALL GAMES NENT Isas	DATE 02/25/2019		30 30	Nicholls State TCU • SWC	12/14/1995 02/04/1995	_	19		24 MISSOUTI • B12 20 Texas • B12	
Malaise ME • 3-POI 3FGM 16 16	INT FIELD GOALS MAI OPPO Kan UNC-As	DE - ALL GAMES NENT Isas sheville	DATE 02/25/2019 11/19/2004	_	30 30 29	Nicholls State TCU • SWC Stetson	12/14/1995 02/04/1995 12/22/2001	1.	19 18 I	Keenan Evans		01/31
Malaise ME • 3-POI 3FGM 16 16 16	INT FIELD GOALS MAI OPPO Kan UNC-As	DE • ALL GAMES NENT Isas	DATE 02/25/2019		30 30 29 28	Nicholls State TCU • SWC Stetson South Carolina State	12/14/1995 02/04/1995 12/22/2001 12/17/2014	1.	19 18 I 18 F	Keenan Evans Z Rayford Young	20 Texas • B12	01/23, 01/31, 02/13, 02/02,
Malaise ME • 3-POI 3FGM 16 16	INT FIELD GOALS MAI OPPO Kan UNC-As	DE - ALL GAMES NENT ISAS sheville exico State	DATE 02/25/2019 11/19/2004		30 30 29 28 28	Nicholls State TCU - SWC Stetson South Carolina State Eastern Kentucky	12/14/1995 02/04/1995 12/22/2001 12/17/2014 11/22/2008	1. 2. 4.	19 18 I 18 F 17 D	Keenan Evans Rayford Young rel Ray Mounts	20 Texas • B12 18 [24] Kansas • B12	01/31, 02/13, 02/02,
Malaise ME • 3-POI 3FGM 16 16 16	INT FIELD GOALS MAI OPPO Kan UNC-As vs. New Mi Sam He	DE - ALL GAMES NENT ISAS sheville exico State	DATE 02/25/2019 11/19/2004 12/27/1996		30 30 29 28	Nicholls State TCU • SWC Stetson South Carolina State	12/14/1995 02/04/1995 12/22/2001 12/17/2014	1. 2. 4.	19 18 I 18 F 17 D 17 Eu	Keenan Evans Rayford Young el Ray Mounts gene Carpenter	20 Texas • B12 18 [24] Kansas • B12 19 Arkansas • SWC 20 Hardin-Simmons • BC	01/31, 02/13, 02/02, 01/07,
Malaise ME • 3-POI 3FGM 16 16 16 16	INT FIELD GOALS MAI OPPO Kan UNC-As vs. New Mi Sam He	DE - ALL GAMES NENT ISAS sheville exico State ouston as - B12	DATE 02/25/2019 11/19/2004 12/27/1996 12/28/2023		30 30 29 28 28 28	Nicholls State TCU - SWC Stetson South Carolina State Eastern Kentucky	12/14/1995 02/04/1995 12/22/2001 12/17/2014 11/22/2008	1. 2. 4. 6.	19 18 I 18 F 17 D 17 Eu 16 F	Keenan Evans Aayford Young el Ray Mounts gene Carpenter Aayford Young	20 Texas • B12 18 [24] Kansas • B12 19 Arkansas • SWC 20 Hardin-Simmons • BC 18 Texas State	01/31 02/13 02/02 01/07 12/21
Malaise ME • 3-POI 3FGM 16 16 16 15	INT FIELD GOALS MAI OPPO Kan UNC-As vs. New M Sam Hi [9] Kans	DE - ALL GAMES NENT sass sheville exico State ouston as - B12 1 Baptist	DATE 02/25/2019 11/19/2004 12/27/1996 12/28/2023 03/04/2009		30 30 29 28 28 28 28 28	Nicholls State TCU - SWC Stetson South Carolina State Eastern Kentucky UTRGV	12/14/1995 02/04/1995 12/22/2001 12/17/2014 11/22/2008 12/10/2005	1. 2. 4. 6.	19 18 I 18 F 17 D 17 Eu 16 F	Keenan Evans Rayford Young el Ray Mounts gene Carpenter Rayford Young Mike Russell	20 Texas • B12 18 [24] Kansas • B12 19 Arkansas • SWC 20 Hardin-Simmons • BC 18 Texas State 17 Texas A&M • SWC	01/31 02/13 02/02 01/07 12/21 01/18
Malaise ME • 3-POI 3FGM 16 16 16 15 15	INT FIELD GOALS MAI OPPO Kan UNC-A: vs. New M Sam H (9) Kans Houstor at [25	DE - ALL GAMES NENT sas sheville exico State outson as - B12 B aptist	DATE 02/25/2019 11/19/2004 12/27/1996 12/28/2023 03/04/2009 01/29/1992		30 30 29 28 28 28 28 28	Nicholls State TCU • SWC Stetson South Carolina State Eastern Kentucky UTRGV ws. [21] Fresno State at New Mexico State	12/14/1995 02/04/1995 12/22/2001 12/17/2014 11/22/2008 12/10/2005 12/21/1996 12/29/1984	1. 2. 4. 6.	19 18 I 18 F 17 D 17 Eu 16 F 16	Keenan Evans Rayford Young el Ray Mounts gene Carpenter Rayford Young Mike Russell Dub Malaise	20 Texas • B12 18 [24] Kansas • B12 19 Arkansas • SWC 20 Hardin-Simmons • BC 18 Texas State 17 Texas A&M • SWC 18 Texas A&M • SWC	01/31 02/13 02/02 01/07 12/21 01/18 02/15
Malaise ME - 3-POI 3FGM 16 16 16 15 15 15 14 14	INT FIELD GOALS MAI OPPO Kan UNC-As vs. New M Sam H [9] Kans Houstor at [25 vs. Vill	DE - ALL GAMES NENT saas sheville exico State ouston aas - B12 B Baptist 5] TCU lanova	DATE 02/25/2019 11/19/2004 12/27/1996 12/28/2023 03/04/2009 01/29/1992 01/30/2024 11/22/2023		30 30 29 28 28 28 28 28 28	Nicholls State TCU • SWC Stetson South Carolina State Eastern Kentucky UTRGV ws. [21] Fresno State at New Mexico State at TCU • SWC	12/14/1995 02/04/1995 12/22/2001 12/17/2014 11/22/2008 12/10/2005 12/21/1996 12/29/1984 01/12/1980	1. 2. 4. 6.	19 18 I 18 F 17 D 17 Eu 16 F 16 16	Keenan Evans Rayford Young Iel Ray Mounts gene Carpenter Rayford Young Mike Russell Dub Malaise Dub Malaise	20 Texas • B12 18 [24] Kansas • B12 19 Arkansas • SWC 20 Hardin-Simmons • BC 18 Texas State 17 Texas A&M • SWC 18 Texas A&M • SWC 18 Texas • SWC	01/31 02/13 02/02 01/07 12/21 01/18 02/15 02/16
ME • 3-POI 3FGM 16 16 16 15 15 15 14 14	INT FIELD GOALS MAI OPPO Kan UNC-As vs. New Mi Sam Hi [9] Kans Houstor at [25 vs. Vill South Care	DE - ALL GAMES NENT ISAS Sheville exico State ouston as - B12 Baptist 5] TCU anova	DATE 02/25/2019 11/19/2004 12/27/1996 12/28/2023 03/04/2009 01/29/1992 01/30/2024 11/22/2023 12/27/2022	- -	30 30 29 28 28 28 28 28 28 27	Nicholls State TCU • SWC Stetson South Carolina State Eastern Kentucky UTRGV vs. [21] Fresno State at New Mexico State at TCU • SWC Houston Christian	12/14/1995 02/04/1995 12/22/2001 12/17/2014 11/22/2008 12/10/2005 12/21/1996 12/29/1984 01/12/1980 12/21/2022	1. 2. 4. 6.	19 18 I 18 F 17 D 17 Eu 16 F 16 16	Keenan Evans Rayford Young Iel Ray Mounts gene Carpenter Rayford Young Mike Russell Dub Malaise Dub Malaise	20 Texas • B12 18 [24] Kansas • B12 19 Arkansas • SWC 20 Hardin-Simmons • BC 18 Texas State 17 Texas A&M • SWC 18 Texas A&M • SWC	01/31 02/13 02/02 01/07 12/21 01/18 02/15 02/16
b Malaise IME • 3-POI 3FGM 16 16 15 15 14 14 14	INT FIELD GOALS MAI OPPO Kan UNC-As vs. New M Sam Hi [9] Kans Houstor at [25 vs. Vill South Care	DE - ALL GAMES NENT sas scheville exico State ouston sas - B12 Baptist J TCU lanova	DATE 02/25/2019 11/19/2004 12/27/1996 12/28/2023 03/04/2009 01/29/1992 01/30/2024 11/22/2023 12/27/2022 12/19/2018	-	30 30 29 28 28 28 28 28 28 28 27 27	Nicholls State TCU • SWC Stetson South Carolina State Eastern Kentucky UTRGV vs. [21] Fresno State at New Mexico State at TCU • SWC Houston Christian at lowa State • B12	12/14/1995 02/04/1995 12/22/2001 12/17/2014 11/22/2008 12/10/2005 12/21/1996 12/29/1984 01/12/1980 12/21/2022 01/26/2011	1. 2. 4. 6.	19 18 I 18 F 17 D 17 Eu 16 F 16 16	Keenan Evans Rayford Young Iel Ray Mounts gene Carpenter Rayford Young Mike Russell Dub Malaise Dub Malaise	20 Texas • B12 18 [24] Kansas • B12 19 Arkansas • SWC 20 Hardin-Simmons • BC 18 Texas State 17 Texas A&M • SWC 18 Texas A&M • SWC 18 Texas • SWC	01/31, 02/13, 02/02, 01/07, 12/21, 01/18, 02/15, 02/16
b Malaise ME • 3-P01 3FGM 16 16 16 15 15 14 14 14 14	INT FIELD GOALS MAI OPPO Kan UNC-A- vs. New M Sam Hi [9] Kans Houston at [25 vs. Viill South Car Florida Eastern H	DE - ALL GAMES NENT ISSAS sheville exico State ouston as - B12 I Baptist 5] TCU anova Jolina State Atlantic Kentucky	02/25/2019 11/19/2004 12/27/1996 12/28/2023 03/04/2009 01/29/1992 01/30/2024 11/22/2023 12/19/2018 11/22/2028		30 30 29 28 28 28 28 28 28 27 27 27	Nicholls State TCU • SWC Stetson South Carolina State Eastern Kentucky UTRGV vs. [21] Fresno State at New Mexico State at TCU • SWC Houston Christian at lowa State • B12 Northern Colorado	12/14/1995 02/04/1995 12/22/2001 12/17/2014 11/22/2008 12/10/2005 12/21/1996 12/29/1984 01/12/180 12/21/2022 01/26/2011 01/04/2005	1. 2. 4. 6.	19 18 I 18 F 17 D 17 Eu 16 F 16 16 16	Keenan Evans Rayford Young Iel Ray Mounts gene Carpenter Rayford Young Mike Russell Dub Malaise Dub Malaise	Texas • B12	01/31, 02/13, 02/02, 01/07, 12/21, 01/18, 02/15, 02/16
b Malaise ME • 3-P01 3FGM 16 16 16 15 15 14 14 14 14 13	INT FIELD GOALS MAI OPPO Kan UNC-A: vs. New M Sam Hi [9] Kans Houston at [25 vs. Viil South Car Florida Eastern I at Bi	DE - ALL GAMES NENT Isas sheville exico State outson as - 812 I Baptist 5] TCU anova solina State Atlantic (entucky utler	DATE 02/25/2019 11/19/2004 12/27/1996 12/28/2023 03/04/2009 01/29/1992 01/30/2024 11/22/2023 12/27/2022 12/19/2018 11/22/2008	- -	30 30 29 28 28 28 28 28 28 27 27 27 27	Nicholls State TCU - SWC Stetson South Carolina State Eastern Kentucky UTRGV vs. [21] Fresno State at New Mexico State at TCU - SWC Houston Christian at lowa State - B12 Northern Colorado Oklahoma State - B12	12/14/1995 02/04/1995 12/22/2001 12/17/2014 11/22/2008 12/10/2005 12/21/1996 12/29/1984 01/12/1980 12/21/2022 01/26/2011 01/04/2005 01/19/2002	1. 2. 4. 6. GAMI	19 18 I 18 F 17 D 17 Eu 16 F 16 16 16	Keenan Evans Rayford Young el Ray Mounts gene Carpenter Asyford Young Mike Russell Dub Malaise Dub Malaise Dub Malaise	Texas • B12	01/31, 02/13, 02/02, 01/07, 12/21, 01/18, 02/15, 02/16, 12/19,
b Malaise IME • 3-POI 3FGM 16 16 15 15 15 14 14 14 14 14 13	INT FIELD GOALS MAI OPPO Kara UNC-As vs. New Mi Sam Hi [9] Kans Houstor at [25 vs. Viii South Care Florida. Eastern I at Bi Jacksor	DE - ALL GAMES NENT SASS Scheville sexico State Douston SASS - B12 Baptist DI TCU SANOVA Dilina State Attantic Kentucky STATE	DATE 02/25/2019 11/19/2004 12/27/1996 12/28/2023 03/04/2009 01/29/1992 11/22/2023 12/27/2022 12/19/2018 11/30/2023 12/17/2023	- -	30 30 29 28 28 28 28 28 28 27 27 27 27 27	Nicholls State TCU - SWC Stetson South Carolina State Eastern Kentucky UTRGV vs. [21] Fresno State at TCU - SWC Houston Christian at lowa State - B12 Northern Colorado Oklahoma State - B12 Prairie View A&M	12/14/1995 02/04/1995 12/22/2001 12/17/2014 11/22/2008 12/10/2005 12/21/1996 12/29/1984 01/12/1980 12/21/2022 01/26/2011 01/04/2005 01/19/2002 12/10/1994	1. 2. 4. 6. GAMI	19 18 I 18 F 17 D 17 Eu 16 F 16 16 16 16	Keenan Evans Aayford Young el Ray Mounts gene Carpenter Aayford Young Mike Russell Dub Malaise Dub Malaise Dub Malaise	Texas • B12 [24] Kansas • B12 [24] Kansas • B12 [29]	01/31, 02/13, 02/02, 01/07, 12/21, 01/18, 02/15, 02/16, 12/19,
D Malaise ME • 3-POI 3FGM 16 16 15 15 14 14 14 14 13 13	INT FIELD GOALS MAI OPPO Kan UNC-As vs. New Mi Sam Hi [9] Kans Houstor at [25 vs. Viil South Care Florida Eastern H Jacksor	DE - ALL GAMES NENT Sass Seheville exico State ouston as - 812 Baptist j) TCU anova olina State Atlantic Kentucky uttler n State	DATE 02/25/2019 11/19/2004 12/27/1996 12/28/2023 03/04/2009 01/29/1992 01/30/2024 11/22/2023 12/27/2022 12/19/2018 11/22/2008		30 30 29 28 28 28 28 28 28 27 27 27 27	Nicholls State TCU - SWC Stetson South Carolina State Eastern Kentucky UTRGV vs. [21] Fresno State at New Mexico State at TCU - SWC Houston Christian at lowa State - B12 Northern Colorado Oklahoma State - B12	12/14/1995 02/04/1995 12/22/2001 12/17/2014 11/22/2008 12/10/2005 12/21/1996 12/29/1984 01/12/1980 12/21/2022 01/26/2011 01/04/2005 01/19/2002	1. 2. 4. 6. GAMI	19 18 I 18 F 17 D 17 Eu 16 F 16 16 16 16 16 E-INDIV	Keenan Evans Aayford Young el Ray Mounts gene Carpenter Aayford Young Mike Russell Dub Malaise Dub Malaise Dub Malaise Dub Malaise	Texas • B12 [24] Kansas • B12 Arkansas • SWC Arkansas • SWC Texas State Texas A&M • SWC Texas • SWC Te	01/31, 02/13, 02/02, 01/07, 12/21, 01/18, 02/15, 02/16, 12/19,
ME - 3-POI 3FGM 16 16 16 15 15 15 14 14 14 14 14 13 13	INT FIELD GOALS MAI OPPO Kara UNC-As vs. New Mi Sam Hi [9] Kans Houstor at [25 vs. Viii South Care Florida. Eastern I at Bi Jacksor	DE - ALL GAMES NENT Sass Seheville exico State ouston as - 812 Baptist j) TCU anova olina State Atlantic Kentucky uttler n State	DATE 02/25/2019 11/19/2004 12/27/1996 12/28/2023 03/04/2009 01/29/1992 11/22/2023 12/27/2022 12/19/2018 11/30/2023 12/17/2023	- - - -	30 30 29 28 28 28 28 28 28 27 27 27 27 27	Nicholls State TCU - SWC Stetson South Carolina State Eastern Kentucky UTRGV vs. [21] Fresno State at TCU - SWC Houston Christian at lowa State - B12 Northern Colorado Oklahoma State - B12 Prairie View A&M	12/14/1995 02/04/1995 12/22/2001 12/17/2014 11/22/2008 12/10/2005 12/21/1996 12/29/1984 01/12/1980 12/21/2022 01/26/2011 01/04/2005 01/19/2002 12/10/1994	1. 2. 4. 6. GAMI	19 18 I 18 F 17 D 17 Eu 16 F 16 16 16 16 16 16 17 18 18 18 18 19 19 19 19 19 19 19 19 19 19 19 19 19	Keenan Evans Rayford Young el Ray Mounts gene Carpenter Rayford Young Mike Russell Dub Malaise Dub Malaise Dub Malaise Pub Malaise Jub Malaise Jub Malaise Jub Malaise Jub Malaise Jub Malaise	Texas • B12	01/31 02/13 02/02 01/07 12/21 01/18 02/15 02/16 12/19
Malaise ME - 3-POI 3FGM 16 16 16 15 15 14 14 14 14 14 13 13	INT FIELD GOALS MAI OPPO Kan UNC-As vs. New Mi Sam Hi [9] Kans Houstor at [25] vs. Vill South Care Florida Eastern I at BB Jacksor VIDUAL - BLOCKS - AI	DE - ALL GAMES NENT Sass Seheville exico State ouston as - 812 Baptist j) TCU anova olina State Atlantic Kentucky uttler n State	DATE 02/25/2019 11/19/2004 12/27/1996 12/28/2023 03/04/2009 01/29/1992 11/22/2023 12/27/2022 12/19/2018 11/30/2023 12/17/2023		30 30 29 28 28 28 28 28 28 27 27 27 27 27	Nicholls State TCU - SWC Stetson South Carolina State Eastern Kentucky UTRGV vs. [21] Fresno State at TCU - SWC Houston Christian at lowa State - B12 Northern Colorado Oklahoma State - B12 Prairie View A&M	12/14/1995 02/04/1995 12/22/2001 12/17/2014 11/22/2008 12/10/2005 12/21/1996 12/29/1984 01/12/1980 12/21/2022 01/26/2011 01/04/2005 01/19/2002 12/10/1994	1. 2. 4. 6. GAMI	19 18 I 18 F 17 D 17 Eu 16 F 16 16 16 16 16 17 5TL 7	Keenan Evans Rayford Young el Ray Mounts gene Carpenter Asyford Young Mike Russell Dub Malaise Dub Malaise Dub Malaise Dub Malaise Jub Malaise Dub Malaise Jub Malaise Asyford Strake PLAYER Josh Gray Ronald Ross	20 Texas • B12 18 [24] Kansas • B12 19 Arkansas • SWC 20 Hardin-Simmons • BC 17 Texas A&M • SWC 18 Texas A&M • SWC 18 Texas A&M • SWC 10 Texas • SWC 21 Nebraska ALL GAMES OPPONENT Jackson State at UTEP	01/31 02/13 02/02 01/07 12/21 01/18 02/15 02/16 12/19
ME - 3-POI 3FGM 16 16 16 15 15 15 14 14 14 14 13 13 13 IME - INDIN	INT FIELD GOALS MAI OPPO Kar UNC-As vs. New Mr Sam Hr [9] Kans Houstor at [25 vs. Vill South Care Florida Eastern I at Bi Jacksor TV VIDUAL - BLOCKS - AI PLAYER	DE - ALL GAMES NENT Sass Scheville exico State ouston as - B12 Baptist 5] TCU anova olina State Atlantic (centucky uttler n State LU LL GAMES	DATE 02/25/2019 11/19/2004 12/27/1996 12/28/2023 03/04/2009 01/29/1992 01/30/2024 11/22/2023 12/27/2022 12/19/2018 11/22/2008 11/30/2023 12/17/2022 02/10/2020 DATE	-	30 30 29 28 28 28 28 28 28 27 27 27 27 27	Nicholls State TCU - SWC Stetson South Carolina State Eastern Kentucky UTRGV vs. [21] Fresno State at TCU - SWC Houston Christian at lowa State - B12 Northern Colorado Oklahoma State - B12 Prairie View A&M	12/14/1995 02/04/1995 12/22/2001 12/17/2014 11/22/2008 12/10/2005 12/21/1996 12/29/1984 01/12/1980 12/21/2022 01/26/2011 01/04/2005 01/19/2002 12/10/1994	1. 2. 4. 6. GAMI	119 118 I 118 F 117 D 117 Eu 116 F 116 116 116 117 117 117 117 117 117 117	Keenan Evans Aayford Young el Ray Mounts gene Carpenter Aayford Young Mike Russell Dub Malaise Dub Malaise Dub Malaise PLAYER Josh Gray Ronald Ross Nick Valdez	20 Texas • B12 [24] Kansas • B12 [19] Arkansas • SWC 20 Hardin-Simmons • BC 18 Texas State 17 Texas A&M • SWC 18 Texas A&M • SWC 21 Nebraska ALL GAMES OPPONENT Jackson State at UTEP at UTEP	01/31 02/13 02/02 01/07 12/21 01/18 02/15 02/16 12/19 11/26/ 12/04/ 11/30/ 12/13/
Malaise ME • 3-POI 3FGM 16 16 16 15 15 15 14 14 14 14 13 13 3 ME • INDIX BLK 8	INT FIELD GOALS MAI OPPO Kan UNC-As vs. New M Sam Hi [9] Kans Houstor at [25 vs. Vill South Care Florida. Eastern H at Bi Jacksor TC VIDUAL - BLOCKS - AI PLAYER Tariq Owens	DE - ALL GAMES NENT Sass sheville exico State ouston sas - B12 Baptist For TCU lanova Jolina State Atlantic Kentucky utler n to State LU LL GAMES OPPONENT Memphis	DATE 02/25/2019 11/19/2004 12/27/1996 12/28/2023 03/04/2009 01/29/1992 01/30/2024 11/22/2023 12/17/2022 12/19/2018 11/22/2008 11/30/2023 12/17/2022 02/10/2020 DATE 12/01/2018		30 30 29 28 28 28 28 28 28 27 27 27 27 27 27 27	Nicholls State TCU - SWC Stetson South Carolina State Eastern Kentucky UTRGV vs. [21] Fresno State at New Mexico State at TCU - SWC Houston Christian at lowa State - B12 Northern Colorado Oklahoma State - B12 Prairie View A&M Oral Roberts	12/14/1995 02/04/1995 12/22/2001 12/17/2014 11/22/2008 12/10/2005 12/21/1996 12/29/1984 01/12/1980 12/21/2022 01/26/2011 01/04/2005 01/19/2002 12/10/1994	1. 2. 4. 6. GAMI	19 18 I 18 F 17 D 17 Eu 16 F 16 16 16 16 17 7 7 6	Keenan Evans Aayford Young el Ray Mounts gene Carpenter Aayford Young Mike Russell Dub Malaise Dub Malaise Dub Malaise JUDUAL - STEALS - PLAYER Josh Gray Ronald Ross Nick Valdez De'Vion Harmon	20 Texas • B12 18 [24] Kansas • B12 19 Arkansas • SWC 20 Hardin-Simmons • BC 18 Texas State 17 Texas A&M • SWC 18 Texas • SWC 21 Nebraska ALL GAMES OPPONENT Jackson State at UTEP Eastern Washington	01/31 02/13 02/02 01/07 12/21 01/18 02/15 02/16 12/19 11/26/ 11/30/ 12/13/ 12/06/
Malaise ME - 3-POI 3FGM 16 16 16 15 15 14 14 14 13 13 13 13 ME - INDIX BLK 8	INT FIELD GOALS MAI OPPO Kan UNC-As vs. New Mr Sam Hr [9] Kans Houston at [25 vs. Vill South Care Florida. Eastern H at Bi Jackson TC VIDUAL - BLOCKS - AI PLAYER Tariq Owens Will Flemons	DE - ALL GAMES NENT ISSAS sheville exico State ouston as - B12 I Baptist E) TCU lanova Jolina State Atlantic Kentucky utler In State LL GAMES OPPONENT Memphis Texas A&M - SWC	DATE 02/25/2019 11/19/2004 12/27/1996 12/28/2023 03/04/2009 01/29/1992 01/30/2024 11/22/2023 12/27/2022 12/19/2018 11/22/2008 11/30/2023 12/17/2022 02/10/2020 DATE 12/01/2018 01/31/1990	GAM	30 30 29 28 28 28 28 28 28 27 27 27 27 27 27 27	Nicholls State TCU - SWC Stetson South Carolina State Eastern Kentucky UTRGV vs. [21] Fresno State at New Mexico State at TCU - SWC Houston Christian at lowa State - B12 Northern Colorado Oklahoma State - B12 Prairie View A&M Oral Roberts ALL GAMES	12/14/1995 02/04/1995 12/22/2001 12/17/2014 11/22/2008 12/10/2005 12/21/1996 12/29/1984 01/12/1800 12/21/2022 01/26/2011 01/04/2005 01/19/2002 12/10/1994 02/15/1993	1. 2. 4. 6. GAMI	19 18 I 18 F 17 D 17 Eu 16 F 16 16 16 16 17 T 5 T 7 T 6 6	Keenan Evans Aayford Young el Ray Mounts gene Carpenter Rayford Young Mike Russell Dub Malaise Dub Malaise Dub Malaise Jub Malaise PLAYER Josh Gray Ronald Ross Nick Valdez De'Vion Harmon Nimari Burnett	20 Texas • B12 18 [24] Kansas • B12 19 Arkansas • SWC 20 Hardin-Simmons • BC 17 Texas State 17 Texas A&M • SWC 18 Texas • SWC 21 Nebraska ALL GAMES OPPONENT Jackson State at UTEP at UTEP Eastern Washington Grambling	01/31 02/13 02/02 01/07 12/21 01/18 02/15 02/16 12/19 11/26/ 12/04/ 11/30/ 12/13/ 12/06/ 12/16/
ME - 3-POI 3FGM 16 16 16 15 15 15 14 14 14 14 13 13 13 3 ME - INDIX 8 7	INT FIELD GOALS MAI OPPO Kan UNC-As vs. New Mi Sam Hi [9] Kans Houstor at [25 vs. Viil South Care Florida. Eastern H at Bi Jacksor TC VIDUAL - BLOCKS - AI PLAYER Tariq Owens Will Flemons Daniel Batcho	DE - ALL GAMES NENT SASS Scheville sexico State DOUSTON SASS STATE DOUSTON DATE DITOL DATE DATE DATE DATE DATE DOPONENT Memphis Texas A&M - SWC Louisiana Tech	DATE 02/25/2019 11/19/2004 12/27/1996 12/28/2023 03/04/2009 01/29/1992 11/22/2023 12/27/2022 12/19/2018 11/22/2008 11/30/2023 12/17/2022 02/10/2020 DATE 12/01/2018 01/31/1990 11/14/2022	GAM	30 30 29 28 28 28 28 28 28 27 27 27 27 27 27 27	Nicholls State TCU - SWC Stetson South Carolina State Eastern Kentucky UTRGV vs. [21] Fresno State at New Mexico State at TCU - SWC Houston Christian at lowa State - B12 Northern Colorado Oklahoma State - B12 Prairie View A&M Oral Roberts	12/14/1995 02/04/1995 12/22/2001 12/17/2014 11/22/2008 12/10/2005 12/21/1996 12/29/1984 01/12/1980 12/21/2022 01/26/2011 01/04/2005 01/19/2002 12/10/1994	1. 2. 4. 6. GAMI	19 18	Keenan Evans Aayford Young el Ray Mounts gene Carpenter Aayford Young Mike Russell Dub Malaise Dub Malaise Dub Malaise PLAYER Josh Gray Ronald Ross Nick Valdez De'Vion Harmon Nimari Burnett Jarrett Culver Jaye Crockett	20 Texas • B12 [24] Kansas • B12 [94] Karkansas • SWC 204 Hardin-Simmons • BC 18 Texas State 17 Texas A&M • SWC 18 Texas A&M • SWC 21 Nebraska ALL GAMES OPPONENT Jackson State at UTEP at UTEP Eastern Washington Grambling Rice at West Virginia • B12	01/31 02/13 02/02 01/07 12/21 01/18 02/15 02/16 12/19 11/26/ 12/04/ 11/30/ 12/13/ 12/06/ 12/16/ 02/16/
Malaise ME - 3-POI 3FGM 16 16 16 15 15 15 14 14 14 13 13 13 3 ME - INDIX 8 7 6 6	INT FIELD GOALS MAI OPPO Kan UNC-As vs. New Mr Sam Hr [9] Kans Houstor at [25 vs. Vill South Carr Florida Eastern H at Bi Jacksor IC VIDUAL - BLOCKS - AI PLAYER Tariq Owens Daniel Batcho Tariq Owens	DE - ALL GAMES NENT SEAS Scheville exico State DUSTON SEAS SEAS SEAS SEAS SEAS SEAS SEAS SE	DATE 02/25/2019 11/19/2004 12/27/1996 12/28/2023 03/04/2009 01/29/1992 01/30/2024 11/22/2003 12/27/2022 12/19/2018 11/22/2008 11/20/2020 DATE 12/01/2012 01/31/1990 11/14/2022 11/6/2018	GAM	30 30 29 28 28 28 28 28 28 27 27 27 27 27 27 27	Nicholls State TCU - SWC Stetson South Carolina State Eastern Kentucky UTRGV vs. [21] Fresno State at New Mexico State at TCU - SWC Houston Christian at lowa State - B12 Northern Colorado Oklahoma State - B12 Prairie View A&M Oral Roberts ALL GAMES	12/14/1995 02/04/1995 12/22/2001 12/17/2014 11/22/2008 12/10/2005 12/21/1996 12/29/1984 01/12/1800 12/21/2022 01/26/2011 01/04/2005 01/19/2002 12/10/1994 02/15/1993	1. 2. 4. 6. GAMI	19 18	Keenan Evans Aayford Young el Ray Mounts gene Carpenter Aayford Young Mike Russell Dub Malaise Dub Malaise Dub Malaise PLAYER Josh Gray Ronald Ross Nick Valdez De'Vion Harmon Nimari Burnett Jarrett Culver Jaye Crockett Nick Okorie	20 Texas • B12 18 [24] Kansas • B12 19 Arkansas • SWC 20 Hardin-Simmons • BC 18 Texas State 17 Texas A&M • SWC 18 Texas • SWC 21 Nebraska ALL GAMES OPPONENT Jackson State at UTEP Eastern Washington Grambling Rice at West Virginia • B12 at [3] Kansas • B12	01/31 02/13 02/02 01/07 12/21 01/18 02/15 02/16 12/04/ 11/30/ 12/13/ 12/16/ 02/16/ 01/16/
Malaise ME - 3-POI 3FGM 16 16 16 15 15 14 14 14 14 13 13 13 ME - INDIX 8 7	INT FIELD GOALS MAI OPPO Kara UNC-As vs. New Mr Sam Hr [9] Kans Houstor at [25] vs. Vill South Care Florida Eastern H at Bit Jackson IC VIDUAL - BLOCKS - AI PLAYER Tariq Owens Will Flemons Daniel Batcho Tariq Owens Jaye Crockett	DE - ALL GAMES NENT SEAS SHEVILLE SERVICE STATE SEAS SHEVE SHEVILLE SEAS SHEVE SHE	DATE 02/25/2019 11/19/2004 12/27/1996 12/28/2023 03/04/2009 01/29/1992 11/22/2023 12/27/2022 12/19/2018 11/22/2008 11/30/2023 12/17/2022 02/10/2020 DATE 12/01/2018 01/31/1990 11/14/2022	1.	30 30 29 28 28 28 28 28 28 27 27 27 27 27 27 27 27 27 27 27 27 27	Nicholls State TCU - SWC Stetson South Carolina State Eastern Kentucky UTRGV vs. [21] Fresno State at TCU - SWC Houston Christian at lowa State - B12 Northern Colorado Oklahoma State - B12 Prairie View A&M Oral Roberts ALL GAMES OPPONENT Nicholls State	12/14/1995 02/04/1995 12/22/2001 12/17/2014 11/22/2008 12/10/2005 12/21/1996 12/29/1984 01/12/1980 12/21/2002 01/26/2011 01/04/2005 01/19/2002 12/10/1994 02/15/1993 DATE 12/07/2002	1. 2. 4. 6. GAMI	19	Keenan Evans Aayford Young el Ray Mounts gene Carpenter Rayford Young Mike Russell Dub Malaise Dub Malaise Dub Malaise PLAYER Josh Gray Ronald Ross Nick Valdez De'Vion Harmon Nimari Burnett Jarrett Culver Jaye Crockett Mick Okorie Martin Zeno	20 Texas • B12 18 [24] Kansas • B12 19 Arkansas • SWC 20 Hardin-Simmons • BC 17 Texas State 17 Texas A&M • SWC 18 Texas A&M • SWC 18 Texas A&M • SWC 21 Nebraska ALL GAMES OPPONENT Jackson State at UTEP beatern Washington Grambling Rice at West Virginia • B12 at [3] Kansas • B12 at [17] Oklahoma State • B12	01/31 02/13 02/02 01/07 12/21 01/18 02/15 02/16/ 12/204/ 11/30/ 12/13/ 12/16/ 02/16/ 02/16/ 02/10/
Malaise ME - 3-POI 3FGM 16 16 16 15 15 15 14 14 14 13 13 13 3 ME - INDIX 8 7 6 6	INT FIELD GOALS MAI OPPO Kara UNC-As vs. New Mr Sam Hr [9] Kans Houstor at [25] vs. Vill South Care Florida Eastern H at Bit Jackson IC VIDUAL - BLOCKS - AI PLAYER Tariq Owens Will Flemons Daniel Batcho Tariq Owens Jaye Crockett	DE - ALL GAMES NENT SEAS Scheville exico State DUSTON SEAS SEAS SEAS SEAS SEAS SEAS SEAS SE	DATE 02/25/2019 11/19/2004 12/27/1996 12/28/2023 03/04/2009 01/29/1992 01/30/2024 11/22/2003 12/27/2022 12/19/2018 11/22/2008 11/20/2020 DATE 12/01/2012 01/31/1990 11/14/2022 11/6/2018	1.	30 30 29 28 28 28 28 28 28 28 27 27 27 27 27 27 27 27 27 27	Nicholls State TCU - SWC Stetson South Carolina State Eastern Kentucky UTRGV vs. [21] Fresno State at New Mexico State at TCU - SWC Houston Christian at lowa State - B12 Northern Colorado Oklahoma State - B12 Prairie View A&M Oral Roberts ALL GAMES OPPONENT Nicholls State Massachusetts	12/14/1995 02/04/1995 12/22/2001 12/17/2014 11/22/2008 12/10/2005 12/21/1996 12/29/1984 01/12/1980 11/21/2022 01/26/2011 01/04/2005 01/19/2002 12/10/1994 02/15/1993 DATE 12/07/2002 11/21/2003	1. 2. 4. 6. GAMI	19	Keenan Evans Aayford Young el Ray Mounts gene Carpenter Aayford Young Mike Russell Dub Malaise Dub Malaise Dub Malaise PLAYER Josh Gray Ronald Ross Nick Valdez De'Vion Harmon Nimari Burnett Jarrett Culver Jaye Crockett Nick Okorie Martin Zeno Jarrius Jackson	20 Texas • B12 [24] Kansas • B12 [19] Arkansas • SWC 20 Hardin-Simmons • BC 18 Texas State 17 Texas A&M • SWC 18 Texas A&M • SWC 21 Nebraska ALL GAMES OPPONENT Jackson State at UTEP at UTEP Eastern Washington Grambling Rice at West Virginia • B12 at [31] Kansas • B12 at [31] Oklahoma State • B12 Texas • B12	01/31 02/13 02/02 01/07 12/21 01/18 02/15 02/16 12/16 02/16, 02/16, 02/10, 12/10/
Malaise ME • 3-POI 3FGM 16 16 16 15 15 15 14 14 14 13 13 3 ME • INDIX BLK 8 7 6 6 6	INT FIELD GOALS MAI OPPO Kar UNC-As vs. New Mr Sam Hr [9] Kans Houstor at [25 vs. Vill South Care Florida: Eastern I at Bit Jacksor TV VIDUAL - BLOCKS - AI PLAYER Tariq Owens Will Flemons Daniel Batcho Tariq Owens Jaye Crockett Dior Lowhorn	DE - ALL GAMES NENT SEAS SHEVILLE SERVICE STATE SEAS SHEVE SERVICE STATE SEAS SHEVE SHEVE SHEVE SHEVE SEAS SHEVE SHEVE SHEVE SEAS SHEVE SHEVE SEAS SHEVE SH	02/25/2019 11/19/2004 12/27/1996 12/28/2023 03/04/2009 01/29/1992 01/30/2024 11/22/2023 12/27/2022 12/19/2018 11/22/2008 11/30/2023 12/17/2022 02/10/2020 DATE 12/01/2018 01/31/1990 11/14/2022 11/6/2018 01/02/2011 01/01/2006	1.	30 30 29 28 28 28 28 28 28 27 27 27 27 27 27 27 27 27 27 27	Nicholls State TCU - SWC Stetson South Carolina State Eastern Kentucky UTRGV vs. [21] Fresno State at TCU - SWC Houston Christian at lowa State - B12 Northern Colorado Oklahoma State - B12 Prairie View A&M Oral Roberts ALL GAMES OPPONENT Nicholls State Massachusetts ast Central - Oklahoma	12/14/1995 02/04/1995 12/22/2001 12/17/2014 11/22/2008 12/10/2005 12/21/1996 12/29/1984 01/12/1980 12/21/2022 01/26/2011 01/04/2005 01/19/2002 12/10/1994 02/15/1993 DATE 12/07/2002 11/21/2003 11/21/2003	1. 2. 4. 6. GAMI	19 18	Keenan Evans Aayford Young el Ray Mounts gene Carpenter Aayford Young Mike Russell Dub Malaise Dub Malaise Dub Malaise PLAYER Josh Gray Ronald Ross Nick Valdez De'Vion Harmon Nimari Burnett Jarrett Culver Jaye Crockett Nick Okorie Martin Zeno Jarrius Jackson Ronald Ross	20 Texas • B12 [24] Kansas • B12 [24] Kansas • B12 [25] Arkansas • SWC 20 Hardin-Simmons • BC 18 Texas State 17 Texas A&M • SWC 18 Texas • SWC 21 Nebraska ALL GAMES OPPONENT Jackson State at UTEP at UTEP Eastern Washington Grambling Rice at West Virginia • B12 at [17] Oklahoma State • B12 Texas Pan American Baylor • B12	01/31 02/12 02/02 01/07 12/27 01/18 02/19 02/16 12/04, 11/30, 12/16, 02/16, 02/10, 02/03,
Malaise ME - 3-POI 3FGM 16 16 16 15 15 14 14 14 13 13 13 3 ME - INDIX BLK 8 7 6 6 6 6 6	INT FIELD GOALS MAI OPPO Kan UNC-As vs. New M Sam Hi [9] Kans Houstor at [25 vs. Vill South Care Florida. Eastern H At Bi Jacksor TC VIDUAL - BLOCKS - AI PLAYER Tariq Owens Will Flemons Daniel Batcho Tariq Owens Jaye Crockett Dior Lowhorn Devonne Giles	DE - ALL GAMES NENT JAMES NENT JAMES NEW	DATE 02/25/2019 11/19/2004 11/19/2004 12/27/1996 12/28/2023 03/04/2009 01/29/1992 01/30/2024 11/22/2023 12/27/2022 12/19/2018 11/22/2008 11/30/2023 12/17/2022 02/10/2020 DATE 12/01/2018 01/31/1990 11/14/2022 11/6/2018 01/02/2011 01/01/2006 12/04/2004	1. 2. 3.	30 30 29 28 28 28 28 28 28 27 27 27 27 27 27 27 27 27 27	Nicholls State TCU - SWC Stetson South Carolina State Eastern Kentucky UTRGV vs. [21] Fresno State at New Mexico State at TCU - SWC Houston Christian at lowa State - B12 Northern Colorado Oklahoma State - B12 Prairie View A&M Oral Roberts ALL GAMES OPPONENT Nicholls State Massachusetts fast Central - Oklahoma Davidson	12/14/1995 02/04/1995 12/22/2001 12/17/2014 11/22/2008 12/10/2005 12/21/1996 12/29/1984 01/12/1800 12/21/2022 01/26/2011 01/04/2005 01/19/2002 12/10/1994 02/15/1993 DATE 12/07/2002 11/21/2003 11/20/2008 11/18/2003	1. 2. 4. 6. GAMI	19 18 I I I I I I I I I	Keenan Evans Aayford Young el Ray Mounts gene Carpenter Aayford Young Mike Russell Dub Malaise Dub Malaise Dub Malaise Dub Malaise PLAYER Josh Gray Ronald Ross Nick Valdez De'Vion Harmon Nimari Burnett Jarrett Culver Jaye Crockett Nick Okorie Martin Zeno Jarrius Jackson Ronald Ross Ronald Ross Ronald Ross	20 Texas • B12 18 [24] Kansas • B12 19 Arkansas • SWC 20 Hardin-Simmons • BC 18 Texas State 17 Texas A&M • SWC 18 Texas A&M • SWC 18 Texas • SWC 21 Nebraska ALL GAMES OPPONENT Jackson State at UTEP at UTEP Eastern Washington Grambling Rice at West Virginia • B12 at [3] Kansas • B12 at [17] Oklahoma State • B12 Texas • Pan American Baylor • B12 San Diego State	01/31 02/13 02/02 01/07 12/21 01/18 02/15 12/04, 11/30, 12/13, 12/06, 01/16, 02/10, 02/10, 02/10, 02/13, 02/10, 02/13, 02/13,
Malaise ME - 3-POI 3FGM 16 16 16 15 15 14 14 14 14 13 13 13 3 ME - INDIX BLK 8 7 6 6 6 6 6 6	INT FIELD GOALS MAI OPPO Kan UNC-As vs. New Mi Sam Hi [9] Kans Houstor at [25 vs. Viil South Care Florida. Eastern H AT BI Jackson TC VIDUAL - BLOCKS - AI PLAYER Tariq Owens Will Flemons Daniel Batcho Tariq Owens Jaye Crockett Dior Lowhorn Devonne Giles Tony Battie	DE - ALL GAMES NENT SEAS Sheville sexico State DUSTON DITCU	DATE 02/25/2019 11/19/2004 12/27/1996 12/28/2023 03/04/2009 01/29/1992 11/22/2023 12/27/2022 12/19/2018 11/22/2008 11/30/2023 12/17/2022 02/10/2020 DATE 12/01/2018 01/31/1990 11/14/2022 11/6/2018 01/02/2011 01/01/2006 12/04/2004 02/22/1997	1.	30 30 29 28 28 28 28 28 28 27 27 27 27 27 27 27 27 27 27	Nicholls State TCU - SWC Stetson South Carolina State Eastern Kentucky UTRGV vs. [21] Fresno State at New Mexico State at TCU - SWC Houston Christian at lowa State - B12 Northern Colorado Oklahoma State - B12 Prairie View A&M Oral Roberts ALL GAMES OPPONENT Nicholls State Massachusetts asst Central - Oklahoma Davidson Grambling State	12/14/1995 02/04/1995 12/22/2001 12/17/2014 11/12/2008 12/10/2005 12/21/1996 12/29/1984 01/12/1800 12/21/2022 01/26/2011 01/04/2005 01/19/2002 12/10/1994 02/15/1993 DATE 12/07/2002 11/21/2003 11/20/2008 11/18/2003 11/20/20012	1. 2. 4. 6. GAMI	19	Keenan Evans Aayford Young el Ray Mounts gene Carpenter Aayford Young Mike Russell Dub Malaise Dub Malaise Dub Malaise Dub Malaise PLAYER Josh Gray Ronald Ross Nick Valdez De'Vion Harmon Nimari Burnett Jarrett Culver Jaye Crockett Nick Okorie Martin Zeno Jarrius Jackson Ronald Ross Andre Emmett	Texas • B12 [24] Kansas • B12 Arkansas • SWC Hardin-Simmons • BC Texas State Texas A&M • SWC Rexas A&M • SWC Rexas A&M • SWC Nebraska ALL GAMES OPPONENT Jackson State at UTEP at U	01/31 02/13 02/02 01/07 12/21 01/18 02/15 12/19 11/26, 12/16, 02/16, 02/16, 02/10, 02/21, 02/24, 02/24,
ME - 3-POI 3FGM 16 16 16 15 15 15 14 14 14 14 18 18 18 18 7 6 6 6 6 6 6	INT FIELD GOALS MAI OPPO Kan UNC-As vs. New M. Sam H. [9] Kans Houstor at [25 vs. Vill South Care Florida Eastern Jacksor TC VIDUAL - BLOCKS - AI PLAYER Tariq Owens Will Flemons Daniel Batcho Tariq Owens Jaye Crockett Dior Lowhorn Devonne Giles Tony Battie Tony Battie	DE - ALL GAMES NENT ISAS Sheville exico State DUSTON DUSTO	DATE 02/25/2019 11/19/2004 12/27/1996 12/28/2023 03/04/2009 01/29/1992 11/22/2023 12/27/2022 12/19/2018 11/22/2008 11/29/2020 02/10/2020 DATE 12/01/2018 01/31/1990 11/14/2022 11/6/2018 01/02/2011 01/01/2006 02/22/1997 03/07/1996	1. 2. 3.	30 30 29 28 28 28 28 28 28 27 27 27 27 27 27 27 27 27 27	Nicholls State TCU - SWC Stetson South Carolina State Eastern Kentucky UTRGV vs. [21] Fresno State at TCU - SWC Houston Christian at lowa State - B12 Northern Colorado Oklahoma State - B12 Prairie View A&M Oral Roberts ALL GAMES OPPONENT Nicholls State Massachusetts atst Central - Oklahoma Davidson Grambling State Northwestern State	12/14/1995 02/04/1995 12/22/2001 12/17/2014 11/22/2008 12/10/2005 12/21/1996 12/29/1984 01/12/1980 12/21/2002 01/26/2011 01/04/2005 01/19/2002 12/10/1994 02/15/1993 DATE 12/07/2002 11/21/2003 11/20/2008 11/18/2003 11/20/2012 12/29/2007	1. 2. 4. 6. GAMI	19	Keenan Evans Aayford Young el Ray Mounts gene Carpenter Aayford Young Mike Russell Dub Malaise Dub Malaise Dub Malaise Dub Malaise PLAYER Josh Gray Ronald Ross Nick Valdez De'Vion Harmon Nimari Burnett Jarrett Culver Jaye Crockett Nick Okorie Martin Zeno Ronald Ross Ronald Ross Ronald Ross Ronald Ross Andre Emmett Will Chavis	20 Texas • B12 [24] Kansas • B12 [24] Kansas • B12 [25] Arkansas • SWC 20 Hardin-Simmons • BC 18 Texas State 17 Texas A&M • SWC 18 Texas A&M • SWC 21 Nebraska ALL GAMES OPPONENT Jackson State at UTEP at UTEP Eastern Washington Grambling Rice at West Virginia • B12 at [17] Oklahoma State • B12 Texas Pan American Baylor • B12 San Diego State at [16] Oklahoma State • B12	01/31 02/13 02/02 01/07 12/21 01/18 02/15 02/16 12/04/ 11/30/ 12/13/ 12/13/ 02/16/ 02/16/ 02/16/ 02/03/ 03/21/ 02/12/ 02/12/ 02/12/
ME - 3-POI 3FGM 16 16 16 15 15 15 14 14 14 13 13 13 3 ME - INDIX 8 7 6 6 6 6 6 6 6	INT FIELD GOALS MAI OPPO Kan UNC-As vs. New M. Sam H. [9] Kans Houstor at [25 vs. Vill South Carc Florida. Eastern I at Bit Jacksor IC VIDUAL - BLOCKS - AI PLAYER Tariq Owens Will Flemons Daniel Batcho Tariq Owens Jaye Crockett Dior Lowhorn Devonne Giles Tony Battie Tony Battie Tony Battie	DE - ALL GAMES NENT SEAS Sheville exico State DUSTON SEAS SEAS SH2 SEAS SEAS SH2 SEAS SEAS SH2 SEAS SEAS SEAS SEAS SEAS SEAS SEAS SEA	DATE 02/25/2019 11/19/2004 12/27/1996 12/28/2023 03/04/2009 01/29/1992 11/22/2023 12/27/2022 12/19/2018 11/22/2008 11/30/2023 12/17/2022 02/10/2020 DATE 12/01/2018 01/31/1990 11/14/2022 11/6/2018 01/02/2011 01/01/2006 12/04/2004 02/22/1997	1. 2. 3.	30 30 29 28 28 28 28 28 28 27 27 27 27 27 27 27 27 27 27	Nicholls State TCU - SWC Stetson South Carolina State Eastern Kentucky UTRGV vs. [21] Fresno State at New Mexico State at TCU - SWC Houston Christian at lowa State - B12 Northern Colorado Oklahoma State - B12 Prairie View A&M Oral Roberts ALL GAMES OPPONENT Nicholls State Massachusetts asst Central - Oklahoma Davidson Grambling State	12/14/1995 02/04/1995 12/22/2001 12/17/2014 11/12/2008 12/10/2005 12/21/1996 12/29/1984 01/12/1800 12/21/2022 01/26/2011 01/04/2005 01/19/2002 12/10/1994 02/15/1993 DATE 12/07/2002 11/21/2003 11/20/2008 11/18/2003 11/20/20012	1. 2. 4. 6. GAMI	19 18	Keenan Evans Aayford Young el Ray Mounts gene Carpenter Aayford Young Mike Russell Dub Malaise Dub Malaise Dub Malaise Dub Malaise PLAYER Josh Gray Ronald Ross Nick Valdez De'Vion Harmon Nimari Burnett Jarrett Culver Jaye Crockett Nick Okorie Martin Zeno Ronald Ross Ronald Ross Ronald Ross Ronald Ross Ronald Ross Andre Emmett Will Chavis Andre Emmett	20 Texas • B12 [24] Kansas • B12 [24] Kansas • B12 [25] Arkansas • SWC 20 Hardin-Simmons • BC 18 Texas State 17 Texas A&M • SWC 18 Texas • SWC 21 Nebraska ALL GAMES OPPONENT Jackson State at UTEP at UTEP Eastern Washington Grambling Rice at West Virginia • B12 at [3] Kansas • B12 at [7] Oklahoma State • B12 Texas Pan American Baylor • B12 San Diego State at [6] Oklahoma State • B12 to [16] Oklahoma State • B12 Nicholls State	01/31 02/02 01/07 12/21 01/18 02/15 02/16 12/04/ 12/04/ 12/13/ 12/16/ 02/16/16/ 02/16/
ME - 3-POI 3FGM 16 16 16 15 15 15 14 14 14 13 13 13 3 ME - INDIX 8 7 6 6 6 6 6 6 6	INT FIELD GOALS MAI OPPO Kan UNC-As vs. New M. Sam H. [9] Kans Houstor at [25 vs. Vill South Care Florida Eastern Jacksor TC VIDUAL - BLOCKS - AI PLAYER Tariq Owens Will Flemons Daniel Batcho Tariq Owens Jaye Crockett Dior Lowhorn Devonne Giles Tony Battie Tony Battie	DE - ALL GAMES NENT SEAS Sheville exico State DUSTON SEAS SEAS SH2 SEAS SEAS SH2 SEAS SEAS SH2 SEAS SEAS SEAS SEAS SEAS SEAS SEAS SEA	DATE 02/25/2019 11/19/2004 12/27/1996 12/28/2023 03/04/2009 01/29/1992 11/22/2023 12/27/2022 12/19/2018 11/22/2008 11/29/2020 02/10/2020 DATE 12/01/2018 01/31/1990 11/14/2022 11/6/2018 01/02/2011 01/01/2006 02/22/1997 03/07/1996	1. 2. 3.	30 30 29 28 28 28 28 28 28 27 27 27 27 27 27 27 27 27 27	Nicholls State TCU - SWC Stetson South Carolina State Eastern Kentucky UTRGV vs. [21] Fresno State at TCU - SWC Houston Christian at lowa State - B12 Northern Colorado Oklahoma State - B12 Prairie View A&M Oral Roberts ALL GAMES OPPONENT Nicholls State Massachusetts atst Central - Oklahoma Davidson Grambling State Northwestern State	12/14/1995 02/04/1995 12/22/2001 12/17/2014 11/22/2008 12/10/2005 12/21/1996 12/29/1984 01/12/1980 12/21/2002 01/26/2011 01/04/2005 01/19/2002 12/10/1994 02/15/1993 DATE 12/07/2002 11/21/2003 11/20/2008 11/18/2003 11/20/2012 12/29/2007	1. 2. 4. 6. GAMI	19 18 18 18 18 18 19 17 17 17 17 17 17 17	Keenan Evans Aayford Young el Ray Mounts gene Carpenter Aayford Young Mike Russell Dub Malaise Dub Malaise Dub Malaise Dub Malaise PLAYER Josh Gray Ronald Ross Nick Valdez De'Vion Harmon Nimari Burnett Jarrett Culver Jaye Crockett Nick Okorie Martin Zeno Jarius Jackson Ronald Ross Ronald Ross Ronald Ross Andre Emmett Will Chavis Andre Emmett Jason Sasser	20 Texas • B12 18 [24] Kansas • B12 19 Arkansas • SWC 20 Hardin-Simmons • BC 18 Texas State 17 Texas A&M • SWC 18 Texas A&M • SWC 18 Texas • SWC 21 Nebraska ALL GAMES OPPONENT Jackson State at UTEP at UTEP Eastern Washington Grambling Rice at West Virginia • B12 at [3] Kansas • B12 at [17] Oklahoma State • B12 Texas • Pan American Baylor • B12 San Diego State at [16] Oklahoma State • B12 Nicholls State at BYU	01/31 02/02 01/07 12/211 02/15 02/15 02/16 12/19/ 11/26/ 02/16/16/ 02/16
b Malaise IME - 3-POI 3FGM 16 16 16 15 15 14 14 14 13 13 13 3AME - INDIX BLK 8 7 6 6 6 6 6 6 6 6	INT FIELD GOALS MAI OPPO Kan UNC-As vs. New M. Sam H. [9] Kans Houstor at [25 vs. Vill South Carc Florida. Eastern I at Bit Jacksor IC VIDUAL - BLOCKS - AI PLAYER Tariq Owens Will Flemons Daniel Batcho Tariq Owens Jaye Crockett Dior Lowhorn Devonne Giles Tony Battie Tony Battie Tony Battie	DE - ALL GAMES NENT SEAS NENT SEAS Scheville exico State DUSTON SEAS SEAS SEAS SEAS SEAS SEAS SEAS SE	DATE 02/25/2019 11/19/2004 12/27/1996 12/28/2023 03/04/2009 01/29/1992 11/22/2023 12/27/2022 12/19/2018 11/22/2008 11/29/2020 02/10/2020 DATE 12/01/2018 01/31/1990 11/14/2022 11/6/2018 01/02/2011 01/01/2006 02/22/1997 03/07/1996	1. 2. 3.	30 30 29 28 28 28 28 28 28 27 27 27 27 27 27 27 27 27 27	Nicholls State TCU - SWC Stetson South Carolina State Eastern Kentucky UTRGV vs. [21] Fresno State at TCU - SWC Houston Christian at lowa State - B12 Northern Colorado Oklahoma State - B12 Prairie View A&M Oral Roberts ALL GAMES OPPONENT Nicholls State Massachusetts ast Central - Oklahoma Davidson Grambling State Northwestern State UC Riverside UTRGV	12/14/1995 02/04/1995 12/22/2001 12/17/2014 11/22/2008 12/10/2005 12/21/1996 12/29/1984 01/12/1980 12/21/2022 01/26/2011 01/04/2005 01/19/2002 12/10/1994 02/15/1993 DATE 12/07/2002 11/21/2003 11/20/2008 11/18/2003 11/20/2012 12/29/2007 12/10/2005	1. 2. 4. 6. GAMI	19	Keenan Evans Aayford Young el Ray Mounts gene Carpenter Aayford Young Mike Russell Dub Malaise Dub Malaise Dub Malaise PLAYER Josh Gray Ronald Ross Nick Valdez De'Vion Harmon Nimari Burnett Jarett Culver Jaye Crockett Nick Okorie Martin Zeno Jarrius Jackson Ronald Ross Ronald Ross Ronald Ross Ronald Ross Andre Emmett Will Chavis Andre Emmett Will Chavis Andre Emmett Jason Sasser Lance Hughes	20 Texas • B12 [24] Kansas • B12 [24] Kansas • SWC 20 Hardin-Simmons • BC 18 Texas State 17 Texas A&M • SWC 18 Texas A&M • SWC 21 Nebraska ALL GAMES OPPONENT Jackson State at UTEP at UTEP Eastern Washington Grambling Rice at West Virginia • B12 at [31] Kansas • B12 at [31] Oklahoma State • B12 Exas-Pan American Baylor • B12 San Diego State at [16] Oklahoma State • B12 at Iowa State • B12 Nicholls State at BYU [19] Wisconsin	01/31 02/02 01/07 11/27 10/18 02/15 02/16 11/26/ 11/30/ 12/13/ 12/04/ 11/30/ 02/16/16/ 02/16/16/ 02/16/ 02/16/ 02/16/ 02/16/ 02/16/ 02/16/ 02/16/ 02/16/ 02/16/16/ 02/16/16/ 02/16/ 02/16/ 02/16/ 02/16/ 02/16/ 02/16/ 02/16/ 02/16/ 02/16/ 02/16/ 02/16/ 02/16/ 02/16/ 02/16/ 02/16/ 02/16/ 02/16/ 02/1
ME - 3-POI 3FGM 16 16 15 15 15 14 14 14 13 13 13 1ME - INDIX 8 7 6 6 6 6 6 6 6 6 ME - TEAM	INT FIELD GOALS MAI OPPO Kan UNC-As vs. New Mi Sam Hi [9] Kans Houstor at [25] vs. Vill South Care Florida Eastern I at Bit Jackson IC VIDUAL - BLOCKS - AI PLAYER Tarig Owens Will Flemons Daniel Batcho Tarig Owens Jaye Crockett Dior Lowhorn Devonne Giles Tony Battie	DE - ALL GAMES NENT SEAS Scheville exico State DUSTON SEAS - B12 Baptist SEAS SEAS SEAS SEAS SEAS SEAS SEAS SEA	DATE 02/25/2019 11/19/2004 12/27/1996 12/28/2023 03/04/2009 01/29/1992 01/30/2024 11/22/2003 12/27/2022 12/19/2018 11/22/2008 11/20/2020 DATE 12/01/2018 01/31/1990 01/31/1996 02/07/1996	1. 2. 3.	30 30 29 28 28 28 28 28 28 28 27 27 27 27 27 27 27 27 27 27	Nicholls State TCU - SWC Stetson South Carolina State Eastern Kentucky UTRGV vs. [21] Fresno State at New Mexico State at TCU - SWC Houston Christian at lowa State - B12 Northern Colorado Oklahoma State - B12 Prairie View A&M Oral Roberts ALL GAMES OPPONENT Nicholls State Massachusetts ast Central - Oklahoma Davidson Grambling State Northwestern State UC Riverside	12/14/1995 02/04/1995 12/22/2001 12/17/2014 11/22/2008 12/10/2005 12/21/1996 12/29/1984 01/12/1980 12/21/2022 01/26/2011 01/04/2005 01/19/2002 12/10/1994 02/15/1993 DATE 12/07/2002 11/21/2003 11/20/2008 11/18/2003 11/18/2003 11/20/2012 12/29/2007 11/10/2007	1. 2. 4. 6. GAMI	19 18 18 18 18 18 19 17 17 17 17 17 17 17	Keenan Evans Aayford Young el Ray Mounts gene Carpenter Aayford Young Mike Russell Dub Malaise Dub Malaise Dub Malaise Dub Malaise PLAYER Josh Gray Ronald Ross Nick Valdez De'Vion Harmon Nimari Burnett Jarrett Culver Jaye Crockett Nick Okorie Martin Zeno Jarius Jackson Ronald Ross Ronald Ross Ronald Ross Andre Emmett Will Chavis Andre Emmett Jason Sasser	20 Texas • B12 18 [24] Kansas • B12 19 Arkansas • SWC 20 Hardin-Simmons • BC 18 Texas State 17 Texas A&M • SWC 18 Texas A&M • SWC 18 Texas • SWC 21 Nebraska ALL GAMES OPPONENT Jackson State at UTEP at UTEP Eastern Washington Grambling Rice at West Virginia • B12 at [3] Kansas • B12 at [17] Oklahoma State • B12 Texas • Pan American Baylor • B12 San Diego State at [16] Oklahoma State • B12 Nicholls State at BYU	01/31 02/02 01/07 12/211 02/15 02/15 02/16 12/19/ 11/26/ 02/16/16/ 02/16

SEASON - SO	CORING AVERAGE •	ALL GAME	s				CEA	SON • INDIVIDUAL •	BIOCKS - ALL CAM	FS			ANNIIAI	TEAM POINT	ΓS • Δ11	GAMES		SW	C ONI
PLAYE			CL	GAMES	PTS	AVG	JLA	PLAYER	SEASON	GAMES	BPG	BLK	SEASON	GAMES	PTS	PPG	GAMES	PTS	PP
l Greg Lo			Sr.	26	636	24.5	1	Tariq Owens	2018-19	38	2.40	92	1957-58	23	1653	71.9	14	975	69
2 Dub Ma			Jr.	23	547	23.8	2	Tony Battie	1996-97	28	2.54	71	1958-89	24	1600	66.7	14	896	64
3 Cory Ca 4 Cory Ca			Sr. Jr.	27 28	628 646	23.3	3	Brodney Kennard	1999-2000	28	2.46	69	1959-60	24	1589	66.2	14	925	66
Rick Bu			Sr.	31	708	22.8	- 4 5	Tony Battie Devonne Giles	1995-96 2004-05	30	2.27 1.70	68 56	1960-61 1961-62	25 27	1897 1919	75.9 71.1	14 14	983	78 70
5 Jim Ree			Jr.	25	558	22.3	6	Andy Ellis	2001-02	32	1.72	55	1962-63	23	1618	70.3	14	1032	
7 Mike Ru	ussell 1976-7	7 F	Jr.	29	643	22.2	7	Devonne Giles	2003-04	34	1.50	51	1963-64	23	1961	85.3	14	1189	
Gene Kı			Sr.	26	572	22.0	8	Zach Smith	2015-16	32	1.47	47	1964-65	23	2000	87.0	14	1242	88
	mmett 2002-0		Jr.	34	741	21.8	9	Zach Smith	2014-15	31	1.45	45	1965-66	24	2086	86.9	14	1251	89
10 Dub Ma 11 Rick Bu			Sr. So.	24 26	515 557	21.5	10	D'Walyn Roberts Zach Smith	2009-10 2016-17	34	1.29	44 43	1966-67 1967-68	24	1639 1674	68.3	14 14	984 981	70 70
12 Rick Bu			Jr.	23	480	20.9	. ''	Mark Davis	1993-94	28	1.54	43	1967-68	24	1821	75.9	14	997	71
Gene Kı			Jr.	24	501	20.9	13	Zhaire Smith	2017-18	37	1.14	42	1969-70	24	1771	73.8	14	1054	75
Jim Ree	ed 1955-5	6 F	Sr.	22	460	20.9		Rick Bullock	1974-75	23	1.83	42	1970-71	26	2065	79.4	14	1133	
15 Andre E			Sr.	34	701	20.6	15	Dejan Kravic	2013-14	32	1.28	41	1971-72	26	2082	80.1	14	1079	77
Jason S			So.	28	576	20.6		Dejan Kravic	2012-13	31	1.32	41	1972-73	27	1916	71.0	14	1002	
7 Jarrius .	Jackson 2005-0	6 G	Jr.	32	657	20.5		Rick Bullock	1973-74	26	1.58	41	1973-74	26	1994	76.7	14	1111	79
EASON • 3-	POINT FIELD GOAL	PERCENT	AGE • A	LL GAMES	;		SE/	SON - INDIVIDUAL -	ASSISTS PER GAM	E• ALL GAMES	5		1974-75 1975-76	26 31	1874 2379	72.1 76.7	14 16	995 1295	71 80
PCT	PLAYER		SON	GAMES		3FGA	_	PLAYER	SEASON	GAMES		ASSISTS	1976-77	29	2096	72.3	16	1142	
.500	Alan Voskuil		17-08	31	67	134	_ 1	John Roberson	2008-09	33	6.42	212	1977-78	29	2044	70.5	16	1085	
.477	Lance Hughes Stan Bonewitz		12-93 16-97	28 28	31 62	65 134	2	Jamal Brown Bryant Moore	2000-01	28 29	6.25	175	1978-79	30	2222	74.1	16	1172	73
.461	Todd Duncan		8-89	28	65	141	- 3	Jason Martin	1991-92 1995-96	32	6.17 5.69	179 182	1979-80	29	2007	69.2	16	1038	
.460	David Tairu		19-10	35	29	63	5	John Roberson	2009-10	35	5.43	190	1980-81	28	1781	63.6	16	968	60
.459	Davide Moretti	201	8-19	38	73	159	6	Stan Bonewitz	1996-97	28	5.39	151	1981-82 1982-83	28 31	2056 1953	73.4 63.0	16 16	1079 1048	
.459	Todd Duncan		7-88	28	67	146	7	Bryant Moore	1990-91	29	5.38	156	1983-84	29	1836	63.3	16	1090	
.458	Jarrius Jackson		14-05	33	44	96	8	Chris Clarke	2019-20	31	4.60	137	1984-85	31	2138	69.0	16	1059	
.448	Jarrius Jackson		15-06	32	73	163	9	Lenny Holly	1992-93	30	4.97	149	1985-86	31	1923	62.0	16	961	60
0 .440	James Ware	193	18-99	30	44	100	- 10 11	Kent Williams Paul Nolan	1979-80 1950-51	29 28	4.90 4.79	142	1986-87	29	1865	64.3	16	1008	
EASON • FI	REE THROW PERCE	NTAGE • AI	L GAM	ES • MIN:	100 FTA		12	Kasib Powell	2002-03	35	4.31	151	1987-88	28	1835	65.5	16	1031	64
PCT	PLAYER	SE/	SON	GAMES	FTM	FTA	13	Jarrett Culver	2018-19	38	3.70	142	1988-89	28 27	1946	69.5	16	1127	70
.924	Davide Moretti		8-19	38	97	105	14	Mark Davis	1994-95	30	4.73	142	1989-90 1990-91	31	1865 2058	69.1 66.4	16 16	1033	
.877	Rayford Young		8-99	25	100	114	SEA	SON • INDIVIDUAL •	STEALS • ALL GAMI	ES			1991-92	29	2186	75.4	14	1029	
.874	Aaron Ross		5-16	32 23	97	111		PLAYER	SEASON	GAMES	SPG	STL	1992-93	30	2405	80.2	14	1114	
.870	Gerald Myers Bubba Jennings		7-58 4-85	31	107	123 121	1	Ronald Ross	2004-05	33	2.61	86	1993-94	28	2336	83.4	14	1195	85
.861	Cory Carr		7-98	27	143	166	2	Matt Mooney	2018-19	38	1.84	70	1994-95	30	2664	88.8	14	1257	89
	Bubba Jennings		32-83	26	88	103	3	Andre Emmett	2002-03	34	1.88	64	1995-96	32	2629	82.2	14	1128	80
.854	bubba Jeninings	120				126	- 4	Jarrius Jackson	2003-04	34	1.82	62	ANNUIAL T	TEAM POINT	rs . All	GAMES		BIG 1	2 ON
.849	Keenan Evans		6-17	31	107		- 5		2012 12	21									
.849 .848	Keenan Evans Bubba Jennings	201 198	3-84	29	89	105	5	Josh Gray	2012-13	31		61 57					GAMES		PP
.849	Keenan Evans	201 198					5 6 7		2012-13 2018-19 2002-03	31 38 35	1.50	57	SEASON 1996-97	GAMES 28	PTS 2243	PPG 80.1	GAMES 16	PTS 1188	
.849 .848 0 .846	Keenan Evans Bubba Jennings Greg Lowery	201 198 197	3-84 70-71	29 26	89	105	6	Josh Gray Jarrett Culver	2018-19	38	1.50	57	SEASON	GAMES	PTS	PPG		PTS	
.849 .848 0 .846	Keenan Evans Bubba Jennings Greg Lowery	201 198 197 INDS • ALL	3-84 '0-71 . GAME	29 26	89 121	105 143	6 7 8 9	Josh Gray Jarrett Culver Ronald Ross Bryant Moore Sean Gay	2018-19 2002-03 1991-92 1985-86	38 35 29 31	1.50 1.60 1.90 1.74	57 56 55 54	1996-97 1997-98 1998-99	28 27 30	PTS 2243 2088 2109	PPG 80.1 77.3 70.3	16 16 16	PTS 1188 1194 1063	74 74 66
.849 .848 0 .846 EASON - IN PLAYEI	Keenan Evans Bubba Jennings Greg Lowery NDIVIDUAL • REBOT R SE	201 198 197 INDS • ALL	3-84 70-71 GAME	29 26 S SAMES	89 121 AVG	105 143 REB	6 7 8 9	Josh Gray Jarrett Culver Ronald Ross Bryant Moore Sean Gay Steve Smith	2018-19 2002-03 1991-92 1985-86 1981-82	38 35 29 31 28	1.50 1.60 1.90 1.74 1.89	57 56 55 54 53	SEASON 1996-97 1997-98 1998-99 1999-00	28 27 30 28	PTS 2243 2088 2109 1969	PPG 80.1 77.3 70.3 70.3	16 16 16 16	PTS 1188 1194 1063 1075	74 74 66 67
.849 .848 0 .846 EASON • IN PLAYEI	Keenan Evans Bubba Jennings Greg Lowery NDIVIDUAL • REBOU R SE Olen 19	201 198 197 INDS - ALL ASON I 50-51	3-84 '0-71 . GAME	29 26 S SAMES 28	89 121 AVG 17.57	105 143 REB 492	6 7 8 9 10 11	Josh Gray Jarrett Culver Ronald Ross Bryant Moore Sean Gay Steve Smith Jarrius Jackson	2018-19 2002-03 1991-92 1985-86 1981-82 2005-06	38 35 29 31 28 32	1.50 1.60 1.90 1.74 1.89 1.66	57 56 55 54 53	SEASON 1996-97 1997-98 1998-99 1999-00 2000-01	28 27 30 28 28	PTS 2243 2088 2109 1969 1918	PPG 80.1 77.3 70.3 70.3 68.5	16 16 16 16 16	PTS 1188 1194 1063 1075 1010	74 74 66 67 63
.849 .848) .846 EASON • IN PLAYEI	Keenan Evans Bubba Jennings Greg Lowery NDIVIDUAL - REBOI R SE Jelen 19 ed 19	201 198 197 INDS • ALL	3-84 70-71 GAME POS (29 26 S SAMES 28 25	89 121 AVG	105 143 REB	6 7 8 9	Josh Gray Jarrett Culver Ronald Ross Bryant Moore Sean Gay Steve Smith Jarrius Jackson Sean Gay	2018-19 2002-03 1991-92 1985-86 1981-82 2005-06 1987-88	38 35 29 31 28 32 27	1.50 1.60 1.90 1.74 1.89 1.66 1.89	57 56 55 54 53 53	SEASON 1996-97 1997-98 1998-99 1999-00 2000-01 2001-02	28 27 30 28 28 28 32	PTS 2243 2088 2109 1969 1918 2532	PPG 80.1 77.3 70.3 70.3 68.5 79.1	16 16 16 16 16 16	PTS 1188 1194 1063 1075 1010 1270	74 74 66 67 63 79
.849 .848 0 .846 EASON • IN PLAYEI Paul No Jim Ree Tony Ba Will Fle	Keenan Evans Bubba Jennings Greg Lowery NDIVIDUAL - REBOI R SE Jolen 19 ed 19 ettie 19 ettie 19	201 198 197 INDS • ALL ASON I 50-51 54-55 96-97	GAME CO-71 C GAME C C F C F	29 26 S SAMES 28 25 28 30	89 121 AVG 17.57 16.28 11.75 10.80	105 143 REB 492 407 329 324	6 7 8 9 10 11	Josh Gray Jarrett Culver Ronald Ross Bryant Moore Sean Gay Steve Smith Jarrius Jackson	2018-19 2002-03 1991-92 1985-86 1981-82 2005-06 1987-88 1999-00	38 35 29 31 28 32 27 28	1.50 1.60 1.90 1.74 1.89 1.66 1.89 1.82	57 56 55 54 53 53 51	SEASON 1996-97 1997-98 1998-99 1999-00 2000-01	28 27 30 28 28	PTS 2243 2088 2109 1969 1918	PPG 80.1 77.3 70.3 70.3 68.5	16 16 16 16 16	PTS 1188 1194 1063 1075 1010	74 74 66 67 63 79
.849 .848 D .846 EASON - IN PLAYEI Paul No Jim Ree Tony Ba Will Fle Jim Ree	Keenan Evans Bubba Jennings Greg Lowery NDIVIDUAL - REBOI R SE olen 19 ed 19 attie 19 amons 19 ed 19	201 198 197 1NDS • ALL ASON I 50-51 54-55 96-97 92-93 52-53	GAME CO-71 GAME COS (C F C F	29 26 SEAMES 28 25 28 30 24	89 121 AVG 17.57 16.28 11.75 10.80 13.46	105 143 REB 492 407 329 324 323	6 7 8 9 10 11	Josh Gray Jarrett Culver Ronald Ross Bryant Moore Sean Gay Steve Smith Jarrius Jackson Sean Gay Rayford Young	2018-19 2002-03 1991-92 1985-86 1981-82 2005-06 1987-88	38 35 29 31 28 32 27	1.50 1.60 1.90 1.74 1.89 1.66 1.89	57 56 55 54 53 53	\$EASON 1996-97 1997-98 1998-99 1999-00 2000-01 2001-02 2002-03	28 27 30 28 28 28 32 35	PTS 2243 2088 2109 1969 1918 2532 2543	PPG 80.1 77.3 70.3 70.3 68.5 79.1 72.7	16 16 16 16 16 16	PTS 1188 1194 1063 1075 1010 1270 1069	74 74 66 67 63 79 66 71
.849 .848 D .846 EASON • IN PLAYEI Paul No Jim Ree Tony Ba Will Fle Jim Ree Rick Bu	Keenan Evans Bubba Jennings Greg Lowery NDIVIDUAL - REBOI R SE olen 19 ed 19 mmons 19 ed 19 ed 19	201 198 197 201 201 202 203 203 204 204 205 205 205 205 205 205 205 205 205 205	GAME CO-71 GAME COS CO F C F C F	29 26 SS SAMES 28 25 28 30 24 31	89 121 AVG 17.57 16.28 11.75 10.80 13.46 10.39	105 143 REB 492 407 329 324 323 322	6 7 8 9 10 11	Josh Gray Jarrett Culver Ronald Ross Bryant Moore Sean Gay Steve Smith Jarrius Jackson Sean Gay Rayford Young Mark Davis	2018-19 2002-03 1991-92 1985-86 1981-82 2005-06 1987-88 1999-00 1994-95	38 35 29 31 28 32 27 28 30	1.50 1.60 1.90 1.74 1.89 1.66 1.89 1.82 1.70	57 56 55 54 53 53 51 51	SEASON 1996-97 1997-98 1998-99 1999-00 2000-01 2001-02 2002-03 2003-04	28 27 30 28 28 32 35 34	2243 2088 2109 1969 1918 2532 2543 2490 2535 2187	PPG 80.1 77.3 70.3 70.3 68.5 79.1 72.7 73.2 76.8 68.3	16 16 16 16 16 16 16 16	1188 1194 1063 1075 1010 1270 1069 1147	74 74 66 67 63 79 66 71
.849 .848 0 .846 EASON • IN PLAYEI Paul No Jim Ree Tony Ba Will Fle Jim Ree Rick Bu Eugene	Keenan Evans Bubba Jennings Greg Lowery NDIVIDUAL - REBOU R SE Jelen 19 ed 19	201 198 197 201 201 202 203 203 204 204 205 205 205 205 205 205 205 205 205 205	GAME CO-71 CGAME CGAME CGAME CGAME CGAME	29 26 S SAMES 28 25 28 30 24 31 25	89 121 AVG 17.57 16.28 11.75 10.80 13.46 10.39 12.84	105 143 REB 492 407 329 324 323 322 321	6 7 8 9 10 11 12	Josh Gray Jarrett Culver Ronald Ross Bryant Moore Sean Gay Steve Smith Jarrius Jackson Sean Gay Rayford Young Mark Davis Brad Reese	2018-19 2002-03 1991-92 1985-86 1981-82 2005-06 1987-88 1999-00 1994-95 2010-11	38 35 29 31 28 32 27 28 30 32	1.50 1.60 1.90 1.74 1.89 1.66 1.89 1.82 1.70 1.59	57 56 55 54 53 53 51 51 51	\$EASON 1996-97 1997-98 1998-99 1999-00 2000-01 2001-02 2002-03 2003-04 2004-05 2005-06 2006-07	28 27 30 28 28 32 35 34 33 32 34	2243 2088 2109 1969 1918 2532 2543 2490 2535 2187 2437	PPG 80.1 77.3 70.3 70.3 68.5 79.1 72.7 73.2 76.8 68.3 71.7	16 16 16 16 16 16 16 16 16 16 16	PTS 1188 1194 1063 1075 1010 1270 1069 1147 1180 1027 1102	74 74 66 67 63 79 66 71 73 64 68
.849 .848) .846 PLAYEI Paul No Jim Ree Tony Ba Will Fle Jim Ree Rick Bu Eugene Paul No	Keenan Evans Bubba Jennings Greg Lowery NDIVIDUAL - REBOI R SE Jelen 19 Jed 19	201 198 197 200 S ALL ASON F 50-51 54-55 96-97 92-93 52-53 75-76 64-55 51-52	GAME POS (F C F C F	29 26 S SAMES 28 25 28 30 24 31 25 24	89 121 AVG 17.57 16.28 11.75 10.80 13.46 10.39 12.84 13.25	105 143 REB 492 407 329 324 323 322 321 318	6 7 8 9 10 11 12	Josh Gray Jarrett Culver Ronald Ross Bryant Moore Sean Gay Steve Smith Jarrius Jackson Sean Gay Rayford Young Mark Davis Brad Reese Bryant Moore	2018-19 2002-03 1991-92 1985-86 1981-82 2005-06 1987-88 1999-00 1994-95 2010-11	38 35 29 31 28 32 27 28 30 32 29	1.50 1.60 1.90 1.74 1.89 1.66 1.89 1.82 1.70 1.59	57 56 55 54 53 53 51 51 51 51 50	\$EASON 1996-97 1997-98 1998-99 1999-00 2000-01 2001-02 2002-03 2003-04 2004-05 2005-06 2006-07 2007-08	28 27 30 28 28 28 32 35 34 33 32 34 31	2243 2088 2109 1969 1918 2532 2543 2490 2535 2187 2437 2166	PPG 80.1 77.3 70.3 70.3 68.5 79.1 72.7 73.2 76.8 68.3 71.7 69.9	16 16 16 16 16 16 16 16 16 16 16 16	PTS 1188 1194 1063 1075 1010 1270 1069 1147 1180 1027 1102 1098	74 74 66 67 63 79 66 71 73 64 68
.849 .848) .846 PLAYEI Paul No Jim Ree Tony Ba Will Fle Jim Ree Rick Bu Eugene Paul No Jim Ree	Keenan Evans Bubba Jennings Greg Lowery NDIVIDUAL - REBOU R SE Jed 19	201 198 197 201 201 202 203 203 204 204 205 205 205 205 205 205 205 205 205 205	GAME CO-71 CGAME CGAME CGAME CGAME CGAME	29 26 SAMES 28 25 28 30 24 31 25 24 24	89 121 AVG 17.57 16.28 11.75 10.80 13.46 10.39 12.84	105 143 REB 492 407 329 324 323 322 321	6 7 8 9 10 11 12	Josh Gray Jarrett Culver Ronald Ross Bryant Moore Sean Gay Steve Smith Jarrius Jackson Sean Gay Rayford Young Mark Davis Brad Reese Bryant Moore	2018-19 2002-03 1991-92 1985-86 1981-82 2005-06 1987-88 1999-00 1994-95 2010-11	38 35 29 31 28 32 27 28 30 32 29	1.50 1.60 1.90 1.74 1.89 1.66 1.89 1.82 1.70 1.59	57 56 55 54 53 53 51 51 51 51 51	\$EASON 1996-97 1997-98 1998-99 1999-00 2000-01 2001-02 2002-03 2003-04 2004-05 2005-06 2006-07 2007-08 2008-09	28 27 30 28 28 32 35 34 33 32 34 31 33 33	2243 2088 2109 1969 1918 2532 2543 2490 2535 2187 2437 2166 2563	PPG 80.1 77.3 70.3 70.3 68.5 79.1 72.7 73.2 76.8 68.3 71.7 69.9	16 16 16 16 16 16 16 16 16 16 16 16	1188 1194 1063 1075 1010 1270 1069 1147 1180 1027 1102 1098 1167	744 666 677 79 666 68 68 68 68 68 68 68 68 68 68 68 68
.849 .848 0 .846 EASON • IN PLAYEI Paul No Jim Ree Tony Ba Will Fle Jim Ree Paul No Jim Ree	Keenan Evans Bubba Jennings Greg Lowery NDIVIDUAL - REBOIR R SE Delen 19 etch 19	201 198 197 200 S ALL ASON F 50-51 54-55 96-97 92-93 52-53 75-76 64-55 51-52 53-54	GAME POS (F C F C F C F	29 26 SAMES 28 25 28 30 24 31 25 24 24 24 22	89 121 AVG 17.57 16.28 11.75 10.80 13.46 10.39 12.84 13.25 12.75	105 143 REB 492 407 329 324 323 322 321 318 306	6 7 8 9 10 11 12	Josh Gray Jarrett Culver Ronald Ross Bryant Moore Sean Gay Steve Smith Jarrius Jackson Sean Gay Rayford Young Mark Davis Brad Reese Bryant Moore	2018-19 2002-03 1991-92 1985-86 1981-82 2005-06 1987-88 1999-00 1994-95 2010-11	38 35 29 31 28 32 27 28 30 32 29	1.50 1.60 1.90 1.74 1.89 1.66 1.89 1.82 1.70 1.59	57 56 55 54 53 53 51 51 51 51 51	\$EASON 1996-97 1997-98 1998-99 1999-00 2000-01 2001-02 2002-03 2003-04 2004-05 2005-06 2006-07 8 2008-09 2009-10	28 27 30 28 28 32 35 34 33 32 34 31 33 35	2243 2088 2109 1969 1918 2532 2543 2490 2535 2187 2437 2166 2563 2684	PPG 80.1 77.3 70.3 70.3 68.5 79.1 72.7 73.2 76.8 68.3 71.7 69.9 77.7	16 16 16 16 16 16 16 16 16 16 16 16 16	1188 1194 1063 1075 1010 1270 1069 1147 1180 1027 1102 1098 1167 1166	744 744 666 677 63 79 666 71 73 64 68 68 72 72
.849 .848 .846 .846 .846 .846 .846 .846 .846	Keenan Evans Bubba Jennings Greg Lowery IDIVIDUAL - REBOU R SE Jelen 19 Jed 1	201 198 197 201 201 201 201 201 201 201 201 201 201	GAME GAME GAME C F C F C F C F C C C C C	29 26 SAMES 28 25 28 30 24 31 25 24 24 24 22 24	89 121 AVG 17.57 16.28 11.75 10.80 13.46 10.39 12.84 13.25 12.75 13.50 12.25 12.25	105 143 REB 492 407 329 324 323 322 321 318 306 297 294	6 7 8 9 10 11 12	Josh Gray Jarrett Culver Ronald Ross Bryant Moore Sean Gay Steve Smith Jarrius Jackson Sean Gay Rayford Young Mark Davis Brad Reese Bryant Moore	2018-19 2002-03 1991-92 1985-86 1981-82 2005-06 1987-88 1999-00 1994-95 2010-11	38 35 29 31 28 32 27 28 30 32 29	1.50 1.60 1.90 1.74 1.89 1.66 1.89 1.82 1.70 1.59	57 56 55 54 53 53 51 51 51 51 51	\$EASON 1996-97 1997-98 1998-99 1999-00 2000-01 2001-02 2002-03 2003-04 2004-05 2005-06 2006-07 2007-08 2008-09	28 27 30 28 28 32 35 34 33 32 34 31 33 33	2243 2088 2109 1969 1918 2532 2543 2490 2535 2187 2437 2166 2563	PPG 80.1 77.3 70.3 70.3 68.5 79.1 72.7 73.2 76.8 68.3 71.7 69.9	16 16 16 16 16 16 16 16 16 16 16 16	1188 1194 1063 1075 1010 1270 1069 1147 1180 1027 1102 1098 1167	74 74 66 65 65 77 77 73 64 68 68 68 68 77 77 77
.849 .848 .846 .846 .846 .846 .846 .846 .846	Keenan Evans Bubba Jennings Greg Lowery NDIVIDUAL - REBOU R SE Jelen 19 Jed 19 Je	201 198 197 20NDS - ALL ASON I 50-51 54-55 96-97 22-93 52-53 75-76 54-55 51-52 53-54 55-56 55-56 55-56	GAME O-71 GAME O-71 C F C F C F C F C C F C C F C C F C C F C C F F C C F F C C F F F C C F F F C C F F F F C C C F F F F C C C F F F F C C C F F F F C C C F F F F C C C F F F F C C C F F F F C C C C C F F F F C C C C F F F F C C C C F F F F C C C C F F F F C C C C F F F F C C C C F F F F C C C C F F F F C C C C F F F F C C C C F F F F C C C C F F F C C C C F F F F C C C C F F F F C C C C F F F F C C C C F F F F C C C C F F F F C C C C F F F F C C C C F F F F C C C C F F F F C C C C F F F F C C C C F F F F C C C C F F F F C C C C F F F F C C C C F F F F C C C C F F F F C C C C F F F F C C C C F F F F C C C C F F F F C C C C F F F F C C C C C F F F C C C C C C F F F C	29 26 S SAMES 28 25 28 30 24 31 25 24 24 24 22 24 24 29	89 121 AVG 17.57 16.28 11.75 10.80 13.46 10.39 12.84 13.25 12.75 13.50 12.25 12.25 9.86	105 143 REB 492 407 329 324 323 322 321 318 306 297 294 294	6 7 8 9 10 11 12	Josh Gray Jarrett Culver Ronald Ross Bryant Moore Sean Gay Steve Smith Jarrius Jackson Sean Gay Rayford Young Mark Davis Brad Reese Bryant Moore	2018-19 2002-03 1991-92 1985-86 1981-82 2005-06 1987-88 1999-00 1994-95 2010-11	38 35 29 31 28 32 27 28 30 32 29	1.50 1.60 1.90 1.74 1.89 1.66 1.89 1.82 1.70 1.59	57 56 55 54 53 53 51 51 51 51 51	\$EASON 1996-97 1997-98 1998-99 1999-00 2000-10 2001-02 2002-03 2003-04 2004-05 2005-06 2006-07 2007-08 2008-09 2009-10 2010-11	28 27 30 28 28 32 35 34 33 32 34 31 33 35 32	2243 2088 2109 1969 1918 2532 2543 2490 2535 2187 2437 2166 2563 2684 2342	PPG 80.1 77.3 70.3 70.3 68.5 79.1 72.7 73.2 76.8 68.3 71.7 69.9 77.7 76.7	16 16 16 16 16 16 16 16 16 16 16 16 16 1	1188 1194 1063 1075 1010 1270 1069 1147 1180 1027 1102 1098 1167 1166 1113	74 74 66 63 63 63 79 77 77 73 64 68 68 68 68 65 77 77 77 77 77 77 77 77 77 77 77 77 77
.849 .848) .846 EASON • IN PLAYEI Paul No Jim Ree Rick Bu Eugene Paul No Jim Ree) Jim Ree) Jim Ree lab Glo Paul No 3 Mike Rt	Keenan Evans Bubba Jennings Greg Lowery NDIVIDUAL - REBOI R SE Jelen 19 Jed 1	201 198 197 201NDS - ALL ASON I 50-51 54-55 96-97 92-93 52-53 75-76 54-55 51-52 53-54 55-56 55-56 51-52 76-77 91-92	GAME O-71 GAME O-71 GAME O-71 C F C F C F C C F C F C C F F C C F F F C C F F F F C C F F F F C C F F F F C C F F F F C C C F F F F C C C F F F F C C C F F F F C C C F F F F C C C F F F F F C C C F F F F F C C C F F F F F C C C F F F F F C C C F F F F F C C C F F F F F C C C C F F F F F F C C C F	29 26 S SAMMES 28 25 28 30 24 31 25 24 24 22 24 24 22 24 29 29	89 121 AVG 17.57 16.28 11.75 10.80 13.46 10.39 12.84 13.25 12.75 13.50 12.25 12.25 9.86 9.83	105 143 REB 492 407 329 324 323 322 321 318 306 297 294 294 286 285	6 7 8 9 10 11 12	Josh Gray Jarrett Culver Ronald Ross Bryant Moore Sean Gay Steve Smith Jarrius Jackson Sean Gay Rayford Young Mark Davis Brad Reese Bryant Moore	2018-19 2002-03 1991-92 1985-86 1981-82 2005-06 1987-88 1999-00 1994-95 2010-11	38 35 29 31 28 32 27 28 30 32 29	1.50 1.60 1.90 1.74 1.89 1.66 1.89 1.82 1.70 1.59	57 56 55 54 53 53 51 51 51 51 51	\$EASON 1996-97 1997-98 1998-99 1999-00 2001-02 2002-03 2003-04 2004-05 2005-06 2006-07 2007-08 2008-09 2009-10 2010-11 2011-12 2012-13 2013-14	28 27 30 28 28 32 35 34 33 32 34 31 33 35 32 31 31 32	2243 2088 2109 1969 1918 2532 2543 2490 2535 2187 2437 2166 2563 2684 2342 1844 2026 2190	PPG 80.1 77.3 70.3 70.3 68.5 79.1 72.7 73.2 76.8 68.3 71.7 69.9 77.7 76.7 73.2 65.4 66.4	16 16 16 16 16 16 16 16 16 16 16 16 16 1	PTS 1188 1194 1063 1075 1010 1270 1069 1147 1180 1027 1102 1098 1167 1166 1113 970 1051 1161	7-4 66 66 67 77 77 66 66 66 67 77 7
.849 .848 .846 .846 .846 .846 .846 .846 .846	Keenan Evans Bubba Jennings Greg Lowery NDIVIDUAL - REBOIL R SE Bolen 19 ed 19 ed 19 eld 19	201 198 197 20NDS - ALL ASON I 50-51 54-55 96-97 92-93 52-53 75-76 54-55 511-52 63-54 55-56 65-66 51-62 73-74	GAME GOOS GF C F C F C F C F C F C C F C C	29 26 S SAMES 28 25 28 30 24 31 25 24 24 24 22 24 22 24 29 29	89 121 AVG 17.57 16.28 11.75 10.80 13.46 10.39 12.84 13.25 12.75 13.50 12.25 12.25 12.25 9.86 9.83	105 143 REB 492 407 329 324 323 322 321 318 306 297 294 294 286 285 279	6 7 8 9 10 11 12	Josh Gray Jarrett Culver Ronald Ross Bryant Moore Sean Gay Steve Smith Jarrius Jackson Sean Gay Rayford Young Mark Davis Brad Reese Bryant Moore	2018-19 2002-03 1991-92 1985-86 1981-82 2005-06 1987-88 1999-00 1994-95 2010-11	38 35 29 31 28 32 27 28 30 32 29	1.50 1.60 1.90 1.74 1.89 1.66 1.89 1.82 1.70 1.59	57 56 55 54 53 53 51 51 51 51 51	\$EASON 1996-97 1997-98 1998-99 1999-00 2001-02 2002-03 2003-04 2004-05 2005-06 2006-07 2007-08 2008-09 2009-10 2011-11 2011-12 20112-13 2013-14 2014-15	28 27 30 28 28 32 35 34 33 32 32 31 31 32 32 32	2243 2088 2109 1969 1918 2532 2543 2490 2535 2187 2166 2563 2684 2342 1844 2026 2190 1949	PPG 80.1 77.3 70.3 70.3 70.3 68.5 79.1 72.7 73.2 68.3 71.7 69.9 77.7 76.7 73.2 59.5 66.4 68.4 60.9	16 16 16 16 16 16 16 16 16 16 16 16 16 1	PTS 1188 1194 1063 1075 1010 1270 1069 1147 1180 1027 1106 1166 1113 970 1051 1161 999	7-7-7-7-7-7-7-7-7-7-7-7-7-7-7-7-7-7-7-
.849 .848 .846 .846 .846 .846 .846 .846 .846	Keenan Evans Bubba Jennings Greg Lowery NDIVIDUAL - REBOIL R SE Bolen 19 ed 19 ed 19 eld 19	201 198 197 201NDS - ALL ASON I 50-51 54-55 96-97 92-93 52-53 75-76 54-55 51-52 53-54 55-56 55-56 51-52 76-77 91-92	GAME O-71 GAME O-71 GAME O-71 C F C F C F C C F C F C C F F C C F F F C C F F F F C C F F F F C C F F F F C C F F F F C C C F F F F C C C F F F F C C C F F F F C C C F F F F C C C F F F F F C C C F F F F F C C C F F F F F C C C F F F F F C C C F F F F F C C C F F F F F C C C C F F F F F F C C C F	29 26 S SAMES 28 25 28 30 24 31 25 24 24 24 22 24 22 24 29 29	89 121 AVG 17.57 16.28 11.75 10.80 13.46 10.39 12.84 13.25 12.75 13.50 12.25 12.25 9.86 9.83	105 143 REB 492 407 329 324 323 322 321 318 306 297 294 294 286 285	6 7 8 9 10 11 12	Josh Gray Jarrett Culver Ronald Ross Bryant Moore Sean Gay Steve Smith Jarrius Jackson Sean Gay Rayford Young Mark Davis Brad Reese Bryant Moore	2018-19 2002-03 1991-92 1985-86 1981-82 2005-06 1987-88 1999-00 1994-95 2010-11	38 35 29 31 28 32 27 28 30 32 29	1.50 1.60 1.90 1.74 1.89 1.66 1.89 1.82 1.70 1.59	57 56 55 54 53 53 51 51 51 51 51	\$EASON 1996-97 1997-98 1998-99 1999-00 2000-01 2001-02 2002-03 2003-04 2004-05 2005-07 2007-08 2008-09 2009-10 2010-11 2011-12 2012-13 2013-14 2014-15 2015-16	28 27 30 28 32 35 34 33 35 32 31 31 32 32 32 32 32 32	PTS 2243 2088 2109 1969 1918 2532 2543 2490 2535 2187 2166 2563 2684 2342 2342 2190 1949 2305	PPG 80.1 77.3 70.3 70.3 70.3 68.5 79.1 72.7 73.2 76.8 68.3 71.7 69.9 77.7 76.7 73.2 59.5 65.4 68.4 60.9 72.0	16 16 16 16 16 16 16 16 16 16 16 16 16 1	PTS 1188 1194 1063 1075 1010 1270 1069 1147 1180 1027 1102 1069 1166 1113 970 1051 1161 999 1275	7.7 7.6 66 66 77 77 77 77 77 77 77 77 77 77 77
.849 .848 .846 .846 .846 .846 .846 .846 .846	Keenan Evans Bubba Jennings Greg Lowery NDIVIDUAL - REBOIL R SE Bolen 19 ed 19 ed 19 eld 19	201 198 197 20NDS - ALL ASON I 50-51 54-55 96-97 92-93 52-53 75-76 54-55 511-52 63-54 55-56 65-66 51-62 73-74	GAME GOOS GF C F C F C F C F C F C C F C C	29 26 S SAMES 28 25 28 30 24 31 25 24 24 24 22 24 22 24 29 29	89 121 AVG 17.57 16.28 11.75 10.80 13.46 10.39 12.84 13.25 12.75 13.50 12.25 12.25 12.25 9.86 9.83	105 143 REB 492 407 329 324 323 322 321 318 306 297 294 294 286 285 279	6 7 8 9 10 11 12	Josh Gray Jarrett Culver Ronald Ross Bryant Moore Sean Gay Steve Smith Jarrius Jackson Sean Gay Rayford Young Mark Davis Brad Reese Bryant Moore	2018-19 2002-03 1991-92 1985-86 1981-82 2005-06 1987-88 1999-00 1994-95 2010-11	38 35 29 31 28 32 27 28 30 32 29	1.50 1.60 1.90 1.74 1.89 1.66 1.89 1.82 1.70 1.59	57 56 55 54 53 53 51 51 51 51 51	\$EASON 1996-97 1997-98 1998-99 1999-00 2000-01 2001-02 2002-03 2003-04 2004-05 2005-06 2006-07 2007-08 2008-10 2010-11 2011-12 2012-13 2013-14 2014-15 2015-16 2016-17	28 27 30 28 28 28 32 35 34 31 33 35 32 31 31 32 32 32 32 32 32 32 32 32 32	243 2088 2109 1969 1918 2532 2543 2490 2535 2187 2166 2563 2684 2342 2192 2199 1949 2305 2346	PPG 80.1 77.3 70.3 70.3 68.5 79.1 72.7 73.2 76.8 68.3 71.7 69.9 77.7 73.2 59.5 65.4 68.4 60.9 77.0 73.3	16 16 16 16 16 16 16 16 16 16 16 16 16 1	PTS 1188 1194 1063 1075 1010 1270 1069 1147 1180 1027 1102 1098 1167 1166 1113 970 1275 1233	74 74 74 74 74 74 74 74 74 74 74 74 74 7
.849 .848 .846 .846 .846 .846 .846 .846 .846	Keenan Evans Bubba Jennings Greg Lowery NDIVIDUAL - REBOIL R SE Bolen 19 ed 19 ed 19 eld 19	201 198 197 20NDS - ALL ASON I 50-51 54-55 96-97 92-93 52-53 75-76 54-55 511-52 63-54 55-56 65-66 51-62 73-74	GAME GOOS GF C F C F C F C F C F C C F C C	29 26 S SAMES 28 25 28 30 24 31 25 24 24 24 22 24 22 24 29 29	89 121 AVG 17.57 16.28 11.75 10.80 13.46 10.39 12.84 13.25 12.75 13.50 12.25 12.25 12.25 9.86 9.83	105 143 REB 492 407 329 324 323 322 321 318 306 297 294 294 286 285 279	6 7 8 9 10 11 12	Josh Gray Jarrett Culver Ronald Ross Bryant Moore Sean Gay Steve Smith Jarrius Jackson Sean Gay Rayford Young Mark Davis Brad Reese Bryant Moore	2018-19 2002-03 1991-92 1985-86 1981-82 2005-06 1987-88 1999-00 1994-95 2010-11	38 35 29 31 28 32 27 28 30 32 29	1.50 1.60 1.90 1.74 1.89 1.66 1.89 1.82 1.70 1.59	57 56 55 54 53 53 51 51 51 51 51	\$EASON 1996-97 1997-98 1998-99 1999-00 2000-01 2001-02 2002-03 2003-04 2004-05 2005-06 2006-07 2007-08 2008-09 2009-10 2010-11 2011-12 2012-13 2013-14 2014-15 2015-16 2016-17 2017-18	28 27 30 28 28 28 32 35 34 33 32 32 31 31 32 32 32 32 36	PTS 2243 2088 2109 1969 1969 2532 2543 2490 2535 2187 2437 2436 2563 2684 2342 1844 2026 2190 2190 2305 2346 2759	PPG 80.1 77.3 70.3 70.3 70.3 68.5 79.1 72.7 73.2 68.3 71.7 69.9 77.7 76.7 76.7 73.2 59.5 65.4 68.4 60.9 72.0 73.3 74.6	16 16 16 16 16 16 16 16 16 16 16 16 16 1	PTS 1188 1194 1063 1075 1010 1270 1069 1147 1180 1027 1102 1098 1167 1166 1113 970 1051 1275 1233 1297	7.7 7.4 66 66 6.5 7.7 7.7 6.6 6.6 6.7 7.7 7.7 6.6 6.6 6.7 7.7 7
.849 .848 .846 .846 .846 .846 .846 .846 .846	Keenan Evans Bubba Jennings Greg Lowery NDIVIDUAL - REBOIL R SE Bolen 19 ed 19 ed 19 eld 19	201 198 197 20NDS - ALL ASON I 50-51 54-55 96-97 92-93 52-53 75-76 54-55 511-52 63-54 55-56 65-66 51-62 73-74	GAME GOOS GF C F C F C F C F C F C C F C C	29 26 S SAMES 28 25 28 30 24 31 25 24 24 24 22 24 22 24 29 29	89 121 AVG 17.57 16.28 11.75 10.80 13.46 10.39 12.84 13.25 12.75 13.50 12.25 12.25 12.25 9.86 9.83	105 143 REB 492 407 329 324 323 322 321 318 306 297 294 294 286 285 279	6 7 8 9 10 11 12	Josh Gray Jarrett Culver Ronald Ross Bryant Moore Sean Gay Steve Smith Jarrius Jackson Sean Gay Rayford Young Mark Davis Brad Reese Bryant Moore	2018-19 2002-03 1991-92 1985-86 1981-82 2005-06 1987-88 1999-00 1994-95 2010-11	38 35 29 31 28 32 27 28 30 32 29	1.50 1.60 1.90 1.74 1.89 1.66 1.89 1.82 1.70 1.59	57 56 55 54 53 53 51 51 51 51 51	\$EASON 1996-97 1997-98 1998-99 1999-00 2000-01 2001-02 2002-03 2003-04 2004-05 2005-06 2006-07 2007-08 2008-10 2010-11 2011-12 2012-13 2013-14 2014-15 2015-16 2016-17	28 27 30 28 28 28 32 35 34 31 33 35 32 31 31 32 32 32 32 32 32 32 32 32 32	243 2088 2109 1969 1918 2532 2543 2490 2535 2187 2166 2563 2684 2342 2192 2199 1949 2305 2346	PPG 80.1 77.3 70.3 70.3 68.5 79.1 72.7 73.2 76.8 68.3 71.7 69.9 77.7 73.2 59.5 65.4 68.4 60.9 77.0 73.3	16 16 16 16 16 16 16 16 16 16 16 16 16 1	PTS 1188 1194 1063 1075 1010 1270 1069 1147 1180 1027 1102 1098 1167 1166 1113 970 1275 1233	74 74 74 74 74 74 74 74 74 74 74 74 74 7

29 37 32

2020-21 2021-22 2022-23

2103 72.5 2667 72.1 2347 73.3

17 18 18

1224 72.0 1231 68.4 1229 68.3

TEXAS TECH • ANNUAL LEADERS IN RECORD BOOK

	SCORING AVERAGE LEA		ALL G	AMES		
SEASON	PLAYER	POS	CL	GAMES	PTS	AVG
1947-48	Don Grove	(Jr.	26	347	13.3
1948-49 1949-50	Don Grove Chester "Jiggs" Jackson	C	Sr. Sr.	30 26	439 330	14.6
1950-51	Paul Nolen	(So.	28	538	19.2
1951-52	Paul Nolen	(Jr.	24	378	15.8
1952-53	Paul Nolen	C	Sr.	24	390	16.3
1953-54	Jim Reed	F	So.	24	377	15.7
1954-55	Jim Reed	F	Jr.	25	558	22.3
1955-56	Jim Reed	F	Sr.	22	460	20.9
1956-57	Leon "Podd" Hill	C	So.	23	298	13.0
1957-58	Leon "Podd" Hill	C	Jr.	23	386	16.8
1958-59	Leon "Podd" Hill	C	Sr.	24	374	15.6
1959-60 1960-61	Del Ray Mounts Del Ray Mounts	G	So. Jr.	24	393 497	16.4
1961-62	Del Ray Mounts	G	Sr.	27	456	16.9
1962-63	Harold Denney	C	So.	23	297	12.9
1993-64	Harold Denney	C	Jr.	23	403	17.5
1964-65	Dub Malaise	G	Jr.	23	547	23.8
1965-66	Dub Malaise	G	Sr.	24	515	21.5
1966-67	Billy Tapp	G	Sr.	24	302	12.6
1967-68	Vernon Paul	C	Sr.	24	365	15.2
1968-69	Steve Hardin	C	Jr.	24	305	12.7
1969-70	Gene Knolle	F	Jr.	24	501	20.9
1970-71 1971-72	Gene Knolle Greg Lowery	G	Sr. Sr.	26 26	572 636	22.0
1972-73	Rick Bullock	C	Fr.	27	373	13.8
1973-74	Rick Bullock	(So.	26	557	21.4
1974-75	Rick Bullock	C	Jr.	23	480	20.9
1975-76	Rick Bullock	C	Sr.	31	708	22.8
1976-77	Mike Russell	F	Jr.	29	643	22.2
1977-78	Mike Russell	F	Sr.	29	568	19.6
1978-79	Kent Williams	G	Jr.	30	371	12.4
1979-80	Jeff Taylor	G	So.	29	390	13.4
1980-81	Jeff Taylor	G	Jr. Sr.	28 28	374 486	13.4
1981-82 1982-83	Clarence Swannegan Bubba Jennings	G	So.	26	486	17.4
1983-84	Bubba Jennings	G	Jr.	29	401	13.8
1984-85	Bubba Jennings	G	Sr.	31	605	19.5
1985-86	Tony Benford	G	Sr.	31	445	14.4
1986-87	Sean Gay	G	So.	29	434	15.0
1987-88	Sean Gay	G	Jr.	27	406	15.0
1988-89	Sean Gay	G	Sr.	28	440	15.7
1989-90	Derex Butts	G	Jr.	27	313	11.6
1990-91	Steve Miles	C	Sr.	31	505	16.3
1991-92	Will Flemons Will Flemons	F	Jr.	29 30	567 607	19.6
1992-93 1993-94	Jason Sasser	F	Sr. So.	28	576	20.2
1994-95	Jason Sasser	F	Jr.	30	602	20.0
1995-96	Jason Sasser	F	Sr.	31	605	19.5
1996-97	Cory Carr	G	Jr.	28	646	23.1
1997-98	Cory Carr	G	Sr.	27	628	25.3
1998-99	Rayford Young	G	Jr.	25	403	16.1
1999-00	Rayford Young	G	Sr.	28	497	17.8
2000-01	Andy Ellis	C	Jr.	27	391	14.5
2001-02	Andre Emmett	G	So.	32	599	18.7
2002-03	Andre Emmett	G	Jr.	34	741	21.8
2003-04 2004-05	Andre Emmett Ronald Ross	G	Sr. Sr.	34	701 578	20.6 17.5
2004-03	Jarrius Jackson	G	Jr.	32	657	20.5
2005-00	Jarrius Jackson	G	Sr.	34	677	19.9
2007-08	Martin Zeno	G	Sr.	31	497	16.0
2008-09	John Roberson	G	So.	33	460	13.9
2009-10	Mike Singletary	F	Jr.	35	525	15.0
2010-11	John Roberson	G	Sr.	30	422	14.1
2011-12	Jordan Tolbert	F	Fr.	31	357	11.5
2012-13	Jaye Crockett	F	Jr.	31	368	11.9
2013-14	Jaye Crockett	F	Sr.	32	446	13.9
2014-15 2015-16	Devaugntah Williams Toddrick Gotcher	G	Jr. Sr.	32 32	335 349	10.5
2015-16	Keenan Evans	G	Jr.	31	476	10.9
2010-17	Keenan Evans	G	Sr.	36	633	17.6
2017-10	Jarrett Culver	G	So.	37	704	18.5
2019-20	Jahmi'us Ramsey	G	Fr.	27	406	15.0
	Mac McClung	G	Jr.	29	450	15.5
2020-21						
2020-21	Bryson Williams	F	Sr.	37	522	14.1

ANNUAL	ANNUAL 3-POINT FIELD GOALS MADE • ALL GAMES • SWC ERA										
SEASON	PLAYER	POS	CL	GP	3FGM-FGA	PCT					
1986-87	Sean Gay	G	So.	29	52-127	.409					
1987-88	Todd Duncan	G	Jr.	28	67-146	.459					
1988-89	Todd Duncan	G	Sr.	28	65-141	.461					
1989-90	Derex Butts	G	Jr.	27	32-76	.421					
	Jerry Mason	G	Sr.	23	32-95	.337					
1990-91	Stacy Bailey	G	Jr.	28	50-128	.391					
1991-92	Stacy Bailey	G	Sr.	28	54-143	.378					
1992-93	Koy Smith	G	Fr.	30	63-152	.414					
1993-94	Koy Smith	G	So.	28	55-173	.318					
1994-95	Lance Hughes	G	Sr.	29	76-197	.386					
1995-96	Cory Carr	G	So.	32	92-235	.391					

ANNUAL	3-POINT FIELD GOALS	MADE •	ALL GA	MES •	BIG 12 ERA	
SEASON	PLAYER	POS	CL	GP	3FGM-FGA	PCT
1996-97	Cory Carr	G	Jr.	28	94-249	.378
1997-98	Stan Bonewitz	G	Jr.	27	84-201	.418
1998-99	Stan Bonewitz	G	Sr.	26	66-152	.434
1999-00	James Ware	G	Sr.	28	63-158	.399
2000-01	Jamal Brown	G	Jr.	28	33-124	.266
2001-02	Nathan Doudney	G	Fr.	31	42-109	.385
2002-03	Will Chavis	G	Sr.	35	46-121	.380
2003-04	Jarrius Jackson	G	Fr.	34	36-114	.316
2004-05	Jarrius Jackson	G	So.	33	44-96	.458
2005-06	Jarrius Jackson	G	Jr.	32	73-163	.448
2006-07	Jarrius Jackson	G	Sr.	34	79-181	.436
2007-08	Alan Voskiul	G	Jr.	31	67-134	.500
2008-09	Alan Voskuil	G	Sr.	33	91-209	.435
2009-10	John Roberson	G	Jr.	35	71-172	.413
2010-11	John Roberson	G	Sr.	30	78-191	.408
2011-12	Ty Nurse	G	Jr.	30	47-121	.388
2012-13	Dusty Hannahs	G	Fr.	31	46-123	.374
2013-14	Dusty Hannahs	G	So.	32	41-111	.369
2014-15	Devaugntah Williams	G	Jr.	32	54-138	.391
2015-16	Toddrick Gotcher	G	Sr.	32	62-158	.392
2016-17	Anthony Livingston	F	Sr.	32	55-138	.399
2017-18	Jarrett Culver	G	Fr.	37	55-144	.382
2018-19	Davide Moretti	G	So.	38	73-159	.489
2019-20	Davide Moretti	G	Jr.	31	67-175	.383
2020-21	Kyler Edwards	G	Jr.	29	56-134	.418
2021-22	Kevin Obanor	F	Sr.	37	48-143	.336
2022-23	Pop Isaacs	G	Fr.	32	62-164	.378

SEASON	PLAYER	POS	CL	GAMES	ASST	AVG
1996-97	Stan Bonewitz	G	So.	28	151	5.39
1997-98	Rayford Young	G	So.	27	116	4.30
1998-99	Stan Bonewitz	G	Sr.	26	110	4.23
1999-00	Rayford Young	G	Sr.	28	117	4.18
2000-01	Jamal Brown	G	Jr.	28	175	6.25
2001-02	Kasib Powell	G	Jr.	32	123	3.84
2002-03	Kasib Powell	G	Sr.	35	151	4.31
2003-04	Ronald Ross	G	Jr.	34	106	3.12
2004-05	Jarrius Jackson	G	So.	33	114	3.45
2005-06	Jarrius Jackson	G	Jr.	32	93	2.91
2006-07	Martin Zeno	G	Jr.	34	109	3.21
2007-08	John Roberson	G	Fr.	31	101	3.26
2008-09	John Roberson	G	So.	33	212	6.42
2009-10	John Roberson	G	Jr.	35	190	5.43
2010-11	John Roberson	G	Sr.	30	133	4.43
2011-12	Javarez Willis	G	So.	31	58	1.87
2012-13	Josh Gray	G	Fr.	31	99	3.19
2013-14	Robert Turner	G	Jr.	32	84	2.63
2014-15	Robert Turner	G	Sr.	32	59	1.84
2015-16	Keenan Evans	G	So.	32	92	2.88
2016-17	Keenan Evans	G	Jr.	31	94	3.03
2017-18	Keenan Evans	G	Sr.	36	116	3.22
2018-19	Jarrett Culver	G	So.	38	142	3.71
2019-20	Chris Clarke	G	Sr.	37	137	4.60
2020-21	Kyler Edwards	G	Jr.	29	81	3.44
2021-22	Adonis Arms	G	Sr.	37	104	2.81
2022-23	De'Vion Harmon	G	Sr.	32	114	3.56

SEASON	PLAYER	POS	CL	GAMES	REB	AVG
1950-51	Paul Nolen	C	So.	28	492	17.57
1951-52	Paul Nolen	C	Jr.	24	318	13.25
1952-53	Jim Reed	F	Fr.	24	323	13.46
1953-54	Jim Reed	F	So.	24	306	12.75
1954-55	Jim Reed	F	Jr.	25	407	16.28
1955-56	Jim Reed	F	Sr.	22	297	13.50
1956-57	Leon Hill	(So.	23	195	8.48

SEASON	PLAYER	POS	CL	GAMES	REB	AVG
1957-58	Leon Hill	C	Jr.	23	189	8.22
1958-59	Leon Hill	C	Sr.	24	189	7.88
1959-60	Gene Arrington	F	Sr.	24	161	6.71
1960-61	Mac Percival	F	Jr.	25	238	9.52
1961-62	Harold Hudgens	C	Sr.	27	277	10.26
1962-63	Glen Hallum	F	So.	23	175	7.61
1963-64	Harold Denney	C	Jr.	23	204	8.87
1964-65	Harold Denney	C	Sr.	23	214	9.30
1965-66	Bob Glover	C	So.	24	294	12.25
1966-67	Vernon Paul	C	Jr.	20	175	8.75
1967-68	Vernon Paul	C	Sr.	24	223	9.29
1968-69	Jerry Turner	F	So.	24	279	11.63
1969-70	Jerry Turner	F	Jr.	24	221	9.21
1970-71	Gene Knolle	F	Sr.	26	215	8.27
1971-72	Ralph Palomar	(Jr.	26	223	8.58
1972-73	Rick Bullock	(Fr.	27	202	7.48
1973-74	Rick Bullock	(So.	26	279	10.73
1974-75	Rick Bullock	(Jr.	23	254	11.04
1975-76	Rick Bullock	(Sr.	31	322	10.39
1976-77	Mike Russell	F	Jr.	29	286	9.86
1977-78	Mike Russell	F	Sr.	29	235	8.10
1978-79	Ralph Brewster	C	So.	30	229	7.63
1979-80	Ralph Brewster	C	Jr.	29	207	7.14
1980-81	Clarence Swannegan	C	Jr.	28	195	6.96
1981-82	Clarence Swannegan	(Sr.	28	190	6.79
1982-83	Vince Taylor	F	So.	30	164	5.47
1983-84	Vince Taylor	F	Jr.	29	194	6.69
1984-85	Vince Taylor	F	Sr.	31	214	6.90
1985-86	Ray Irvin	C	Sr.	31	141	4.55
1986-87	Sean Gay	G	So.	29	143	4.93
1987-88	Wes Lowe	C	So.	28	145	5.18
1988-89	Sean Gay	G	Sr.	28	136	4.86
	James Johnson	F	So.	28	136	4.86
1989-90	Will Flemons	F	Fr.	25	251	10.04
1990-91	Steve Miles	C	Sr.	31	213	6.87
1991-92	Will Flemons	F	Jr.	29	285	9.83
1992-93	Will Flemons	F	Sr.	30	324	10.80
1993-94	Mark Davis	F	Jr.	28	227	8.11
1994-95	Mark Davis	F	Sr.	30	254	8.47
1995-96	Tony Battie	(So.	30	266	8.87

SEASON	PLAYER	POS	CL	GAMES	REB	AVG
1996-97	Tony Battie	C	Jr.	28	329	11.75
1997-98	Cliff Owens	F	So.	26	200	7.69
1998-99	Cliff Owens	F	Jr.	27	190	7.04
1999-00	Brodney Kennard	F	Sr.	28	195	6.96
2000-01	Cliff Owens	F	Sr.	27	198	7.36
2001-02	Andy Ellis	C	Sr.	32	223	6.97
2002-03	Andre Emmett	G	Jr.	34	226	6.65
2003-04	Andre Emmett	G	Sr.	34	225	6.62
2004-05	Devonne Giles	F	Sr.	33	215	6.52
2005-06	Martin Zeno	G	So.	32	171	5.34
2006-07	Martin Zeno	G	Jr.	34	179	5.26
2007-08	Martin Zeno	G	Sr.	31	140	4.52
2008-09	Mike Singletary	F	So.	33	192	5.82
2009-10	Mike Singletary	F	Jr.	35	239	6.83
2010-11	Mike Singletary	F	Sr.	31	180	5.81
2011-12	Jordan Tolbert	F	Fr.	31	177	5.71
2012-13	Jaye Crockett	F	Jr.	31	202	6.52
2013-14	Jaye Crockett	F	Sr.	32	206	6.44
2014-15	Zach Smith	F	Fr.	32	153	4.94
2015-16	Zach Smith	F	So.	32	234	7.31
2016-17	Zach Smith	F	Jr.	31	223	7.19
2017-18	Zhaire Smith	G	Fr.	37	185	5.00
2018-19	Jarrett Culver	G	So.	38	243	6.40
2019-20	Chris Clarke	G	Sr.	30	199	6.60
2020-21	Marcus Santos-Silva	F	Sr.	29	186	6.40
2021-22	Kevin Obanor	F	Sr.	37	205	5.50
2022-23	Kevin Obanor	F	S-Sr.	32	205	6.40

TOUGHEST TEAM WINS.

You've probably heard it when Texas Tech head coach Grant McCasland talks about his vision for the program and what it takes to win championships.

Toughest Team Wins

Each word has a purpose to convey a message of being strong and united. A culture with expectations to win. In our social media society, we can condense the three words into a hashtag of #TTW. But on the court, it can become the personality of a team that has no limitations when it's fully understood and embraced.

After two months of summer workouts, each player on the roster was interviewed for this article to discuss what toughness means to them. What is tough? What is a tough basketball player? As players and people, what made them tough? Is this going to be a tough team? What does Toughest Team Wins mean to them?

Their responses tell this story.

McCasland: "Our saying 'Toughest Team Wins' means a lot to us. We're going to win because we are competitive in everything we do. We believe in each other and are going to give our hearts to each other."

Lamar Washington, sophomore from Portland, Oregon: "Toughness is doing whatever it takes to win."

Kerwin Walton, senior from Hopkins, Minnesota: "Toughness is fighting through everything obstacle, whether it's a physical or mental challenge."

Joe Toussaint, senior from New York: "Toughness to me is being calm, cool, and collected. You have poise. Being an alpha. The head of the snake. You always have your head on straight."

Pop Isaacs, sophomore from Las Vegas: "You don't get phased by anything. You find a way."

Robert Jennings, sophomore from Desoto: "You don't let the circumstances determine who you are. You find ways to push through adversity."

Darrion Williams, sophomore from Sacramento, California: "Man, how do you describe it? Toughness is fighting through no matter what is going on. You have the ability to get through anything."

Chance McMillian, junior from Vallejo, California: "It's having that grit. An edge about you. Toughness gets you through any obstacle in your way."

Devan Cambridge, senior from Nashville, Tennessee: "You never take a rep off in practice. Never rest during a game. You're diving on the floor. Fighting. You put your nose in for every rebound and are always aggressive." Warren Washington, senior from Escondido, California: "When adversity hits, it doesn't change who you are. That's toughness. You're not affected by adversity."

Jack Francis, sophomore from Austin: "Toughness is being able to do what others aren't willing to do. The little things. Doing them correctly."

KyeRon Lindsay, sophomore from Denton: "You never give up. Even when things aren't going your way."

Eemeli Yalaho, freshman from Jyväskylä, Finland: "It's a mentality. How you pursue the game."

D'Maurian Williams, senior from Phoenix, Arizona: "Toughness is doing hard things for a better purpose."

Toussaint: "A tough basketball player is calm, cool, collected. You have to be very disciplined. A lot of things happen in a basketball game. Tons of ups and downs. Calls don't always go your way. A good, strong mindset, makes a tough basketball player because you can overcome anything."

Walton: "You're hardworking and are willing to do anything. Play anyone. Never back down from coaching or an opponent. Tough players will always do what it takes to win."

Yalaho: "Tough players give their heart out on the court. They do everything they can to win."

McMillian: "You have to be coachable. You have to listen and be ready to do anything to win. A tough player is willing to keep learning and not get distracted by anything."

D'Maurian Williams: "Tough teams play together. They're united. Those are the teams that have a great bond and move as one."

Lindsay: "Tough players live in the moment. They're never too high or too low."

Cambridge: "You hear the message."

Isaacs: "A tough player will do anything for their team to win. There's no ego. Scoring isn't what is the most important thing to them. They make the most sacrifices it takes to win."

Francis: "Someone who is mentally and physically tough. Tough players take coaching. They dive on the floor for 50/50 balls and block-out on every play."

McCasland: "You win in the margins and usually the tough things you do during the course of a game is what separates teams and creates championship culture."

D'Maurian Williams: "We were down 23 against lowa State last year and came back and won. They were a top-15 in the country but we fought back and beat them in overtime. We were tough in that game. It showed me that if a team never gives up and plays together you can win. We put our unselfishness aside and won. We were the tougher team in that game."

Toussaint: "During my sophomore year of high school I won a state championship. In the semifinals we played against Bishop Loughlin who had Markquis Nowell, Keith Williams, and Julian and Justin Champagnie. They were a pro team basically. No one thought we would win. I was having an awful game. We were down the entire game and I was like 1-for-12. It came down to the last couple possessions though and I hit a 3. My mindset was always straight. I kept positive and tough. I got a steal and a layup to end the game. That was a game when I felt like I could overcome anything to win."

Lamar Washington: "No doubt I'm a tough basketball player. I felt like I was tough as a younger kids too but really started feeling that way my junior and senior year. I had no hesitation to dive on the floor for loose balls. It was never about just scoring for me. I wanted to play defense and rebound. Do the tough things to help us win. That's all I've ever cared about."

Darrion Williams: "I had a sprained ankle last season. It was pretty bad. It happened in the first half and I thought I was done. I came back in the second half though and played. It showed me that I have the mental capacity to push through a limit that I didn't think I could before that."

Jennings: "Being a freshman last year and learning what it takes was tough. You have to break through a freshman barrier. I think last year made me tougher as a person and player. To come back this year with the lessons we learned last year is really going to help us."

Warren Washington: "I played in a game last season against Arizona. It was a big game, huge crowd. People didn't think we had a chance. We fought the entire game and didn't let anything change what we were trying to do. We didn't complain about calls or let the atmosphere become too big. It was about us and staying focused on what we needed to do. We found a way to win and advanced to March Madness."

Walton: "I was a freshman in high school and we won a state championship. We were playing against a great team and the odds were not good that we would win. We came together though and won the game. My teammates were really tough in that game. I was young but saw that and followed their lead. It was a great game where I saw my teammates playing with grit in a tough environment against a great opponent."

TOUGHEST TEAM WINS.

Isaacs: "I knew I was tough early on. My dad made sure of that. He yelled and pushed me to be a better player. That was in middle school. He helped me to develop into a player who doesn't get phased. I take coaching. That's important in this game. Listening to the words. Not the tone. People can try to get you emotional sometimes to weaken you. Staying strong and focused when others are pushing you or trying to beat you in a game shows toughness."

McMillian: "We got to the conference tournament in my freshman year at Grand Canyon and my hip started hurting. I played through that game and the tournament. We won the tournament. When we got back from the tournament, I found out I had torn my labrum. I had played the entire conference tournament and March Madness with a torn labrum. It showed me that you can do anything you want to as long as you put your mind to it and fight through. I was hurt. I knew that. I still pushed through because I wanted our team to keep winning."

Cambridge: "We heard from the 2019 team quite a bit over the last couple weeks. They were a tough team. You can tell that from the stories they talk about. Each guy on that team had adversity that fought through before even getting to Texas Tech. They had adversity in that season but stayed together and made it to the national championship game. I can relate. I was an underdog my freshman year at Auburn with people not thinking I would play. I had to prove myself. Still have that mentality. I think that makes you a tougher player. Feeling like you have something to prove. This team has that for sure."

Francis: "I tore cartilage in my shooting hand wrist as a sophomore in high school. It was the first game of the year. I knew the team needed me that season though and wanted to play through it. I taped it up every game and fought through the pain. It wasn't easy for sure, but it was what the team needed."

McCasland: "In the toughest of times, I always believe we are going to win."

Toussaint: "My mom raised us by herself. She's a single parent. Seeing her work hard and sacrifice for us is something I'm really proud of her for. That's real-life toughness. She showed it every day for us and set a great example."

Lindsay: "When I was 15-years-old, I lost my best friend, my cousin, Jacob. He was also 15. It's really hard to think about. He's my motivation now. I wear 21 because of him. That was his number. I have it tattooed on me. He's always with me. His death showed me that nothing is guaranteed. I step on the court and play for him. I have to play tough because I would be letting him down if I don't. He pushes me to play

harder. To play for him. I'm still not through it, but it made me see life and basketball differently. You have to live in the moment and fight for everything. You never know when it's going to be the last possession."

Isaacs: "I came home from prep school after my sophomore year for Christmas break and my mom was having to stay in a weekly hotel. She didn't have a home. Nowhere to stay. My brother, sister and her didn't have anywhere else. That was really tough to see and go through. The fact that we're in a much better situation now shows how strong my family is. Who we are. What we can get through. I was so young when we were going through that, but it motivated me. Made me a stronger person"

Darrion Williams: "My grandpa's passing is the hardest thing that I've ever had to go through. I helped my mom and sister through it too. I stayed as strong as I could. I wanted to be strong for them. Put others before myself but also made sure I was all right. It was tough and taught me a lot about who I am as a person."

Lamar Washington: "My mom is the toughest person I know. She's dealt with a lot in her life and has never given up. I've never seen any weakness in her."

Yalaho: "Even though everything may not be perfect, you still push through. Being away from home for my senior year of high school was tough. I left my family and friends in Finland behind. Getting used to meeting new people. Different languages. It's not easy adjusting to different cultures. It's made me grow faster as a person. I've seen life from different perspectives in a short amount of time."

Francis: "I had a hard time in fourth grade with a knee surgery. I wasn't able to do anything for a while. It was really hard because I loved being active and playing with my friends. I was really young and couldn't do anything. I sat on the sidelines. Looking back, it really makes me grateful and appreciative of what I'm able to do now."

McCasland: "The teams that give the most to each other are the ones that win. They are tough because they are connected and believe in each other. That's how we are going to win."

Jennings: "We came out here all summer ready to compete. We blocked out everything. Mentally and physically. We took coaching and pushed ourselves to the limit because we want to win so bad."

Lamar Washington: "This team is going to be tough. We have been this summer for sure. We are playing hard and pushing each other. Iron sharpens iron. I feel like we all have that approach. We all want to push each other to be better. To play tougher. No matter what, we play with intensity." Lindsay: "Tough teams don't let emotions negatively affect them. I'm a young player. I know that. We have a lot of young and talented players on this team. We can't be emotional out on the court though. We have to play connected and for each other. Be mature and tough even if we're young."

Warren Washington: "A tough team is disciplined. They have grit."

D'Maurian Williams: "The toughest team is always playing hard. They are competing until the end of every game."

Darrion Williams: "I see us as a team where everyone is bought in to doing whatever it takes to win. We will be the first team on the ground. We are going to sprint back on every play. Disciplined."

Isaacs: "Tough teams buy in. They sacrifice for each other. Not everything is fun, but it's beneficial for the entire team."

McMillian: "A tough basketball team is always together. They believe in each other. They trust each other on and off the court."

Francis: "Toughest Team Wins means doing all the little things correctly. Doing what the other team isn't willing to do. Diving for balls. Rebounding. Getting the best shot possible. Trusting each other for the benefit of the team."

Toussaint: "We have to be connected. If a play is messed up we have to have each other's backs on the next one. Having trust in each other is important. Calm, cool, collected. It always go back to that for me. Staying composed and tough at all times is what can take this team to where we want to go."

Jennings: "Whether you're in the film room, weight room, at home, or on the court, you always have to have a tough mindset. You can't let down. When you have a team that puts it all together, that's the team that usually comes out on top. Being locked in at all times is what toughness is about."

Walton: "Tough teams play together. For each other. Same goals and aspirations. Every day and game is different. You'll have ups and downs, but if you're a team full of tough players then you can go against any challenge. Other teams don't want to play that team."

McCasland: "Tough teams win."

#TTW

TEXAS TECH

BASKETBALL ROSTER

2019 NCAA NATIONAL RUNNER-UP

Big 12 Champions: 2019 NCAA Final Four: 2019 NCAA Elite Eight: 2018, 2019

NCAA Sweet 16: 1976, 1996, 2005, 2018, 2019, 2022

19 NCAA TOURNAMENT APPEARANCES 1954 • 1956 • 1961 • 1962 • 1973 • 1976 • 1985 • 1986 • 1993 • 1996 • 2002 • 2004 • 2005 • 2007 • 2016 • 2018 • 2019 • 2021 • 2022





CHANCE MCMILLIAN 6-3 • Senior • Guard Vallejo, California



LAMAR WASHINGTON 6-4 • Soph. • Guard Portland, Oregon



POP ISAACS 6-2 · Soph. · Guard Las Vegas, Nevada



D'MAURIAN WILLIAMS 6-3 • Senior • Guard Phoenix, Arizona



DARRION WILLIAMS 6-6 • Soph. • Forward Sacramento, California



JOE TOUSSAINT 6-0 • 5th-Senior • Guard Bronx, New York



JACK FRANCIS 6-3 · Soph. · Guard Austin, Texas



KYERON LINDSAY 6-7 • Soph. • Forward Denton, Texas



WARREN WASHINGTON 7-0 • 5th-Senior • Forward Escondido, California



EEMELI YALAHO 6-8 • Freshman • Forward Jyväskylä, Finland



KERWIN WALTON 6-5 • Senior • Guard lopkins, Minnesota



ROBERT JENNINGS 6-7 • Soph. • Forward Desoto, Texas



DEVAN CAMBRIDGE 6-6 • 5th-Senior • Forward Nashville, Tennessee



GRANT MCCASLAND Head Coach



DAVE SMART Assistant Coach



MATT BRAEUER **Assistant Coach**



ACHOKI MOIKOBU **Assistant Coach**



LUKE BARNWELL Assistant Coach



KELLEN BUFFINGTON General Manager



ANDREW WRIGHT Strength & Conditioning



MIKE NEAL **Athletic Trainer**



Player Development Administration and Ops



JARDON POWELL



COOPER ANDERSON Operations



CHRIS NOTTINGHAM Video Coordinator



CHRISTIAN HOSLEY Assistant S&C



TONY LOPEZ **Creative Content**



TRAJAN WESLEY **Graduate Assistant**



ERIC RWAHWIRE Graduate Assistant



AIKI KITAMOTO Graduate Assistant



BEAU MARTIN Student Assistant



TYREKE SHANKLIN **Student Assistant**



MARLEI BURROWES Student Assistant



TYLER BENEDICT Student Assistant



JAKE HIRST Student Assistant



ARMAAN BHAKTA **Student Assistant**



BRODY MCCLURE Student Assistant



TYE SCOGIN **Student Assistant**