

MEN'S BASKETBALL



BIG 12 CONFERENCE



TEXAS TECH (21-9, 10-7 Big 12) vs. No. 11/11 BAYLOR (22-8, 11-6 Big 12)

March 9, 2024 • 5:00 p.m. CT • Watch: ESPN2 and ESPN App • Listen: Baylor Sports Media Network via ESPN Central Texas Lubbock, Texas • United Supermarkets Arena (15,098) • Social Media: @BaylorMBB | #SicEm | #CultureofJOY

MEDIA INFORMATION

TV: ESPN2 and the ESPN App

Talent: Rich Hollenberg (pxp), Adrian Branch (analyst) BU Radio: Baylor Sports Media Network via ESPN Central Texas 1660 AM & 92.3 FM

Talent: John Morris (pxp), Pat Nunley (analyst) Satellite Radio: Sirius 83 and on the SXM App Social Media: @BaylorMBB | #SicEm | #CultureofJOY All-Time Series Baylor is 65-82

Drew Era Baylor is 25-15 Waco Baylor is 40-30 Lubbock Baylor is 22-47 Tied 3-5 Neutral

Last Meeting Baylor won 79-73, Feb. 6, 2024 in Waco

2022.24 CCHEDIII E & DECIII TO

| 2023-24 SCHEDULE & RESULTS | | | | | |
|----------------------------|----------|---------------------------------------|------------------------------|--|--|
| DATE B | U OPI | OPPONENT | TV TIME/SCORE | | |
| N7 20 | /17 rv/r | vs. Auburn¹ | ESPN W, 88-82 | | |
| N9 20 | /17 — | JOHN BROWN | ESPN+ W, 96-70 | | |
| N12 20 | /17 — | GARDNER-WEBB | ESPN+ W, 77-62 | | |
| N14 15 | /13 — | KANSAS CITY | ESPN+ W, 99-61 | | |
| | /12 - | vs. Oregon State ² | ESPN2 W, 88-72 | | |
| N24 13 | /12 nr/r | vs. Florida ² | ESPN W, 95-91 | | |
| N28 9 | /9 — | NICHOLLS | ESPN+ W,108-70 | | |
| D2 9 | /9 — | | ESPN+ W, 91-40 | | |
| D5 6 | /6 – | | ESPN2 W, 78-60 | | |
| | /6 — | voi imoingan otato | FOX L, 64-88 | | |
| D20 10 | /10 21/1 | 9 vs. Duke ⁵ | ESPN L, 70-78 | | |
| D22 10 | /10 — | MISSISSIPPI VALLEY | ESPN+ W, 107-48 | | |
| J2 18 | /18 — | CORNELL | ESPN+ W. 98-79 | | |
| J6 18 | /18 — | at Oklahoma State | ESPN+ W, 75-70 ⁰⁷ | | |
| J9 14 | 14 18/1 | 7 ● BYU | ESPN+ W, 81-72 | | |
| J13 14 | /14 rv/r | / ● CINCINNATI | ESPN W, 62-59 | | |
| J16 9 | 19 — | at Kansas State | ESPN+ L, 64-68 ⁰⁷ | | |
| J20 9 | /9 rv/r | • at Texas | ESPN L, 73-75 | | |
| J27 15 | /14 rv/r | ı • TCU | ESPN2 L,102-105 30T | | |
| J31 18 | /18 — | at UCF | ESPN+ W, 77-69 | | |
| F3 18 | /18 12/1 | 1 • IOWA STATE | ESPN2 W, 70-68 | | |
| F6 13 | 113 23/2 | 3 • TEXAS TECH | ESPN W, 79-73 | | |
| F10 13 | 13 4/4 | at Kansas | ESPN L, 61-64 | | |
| F13 12 | 113 25/2 | 1 • OKLAHOMA | ESPN2 W, 79-62 | | |
| F17 12 | /13 – | at West Virginia | ESPN2 W, 94-81 | | |
| F20 11 | /11 25/2 | 1 • at BYU | ESPN L, 71-78 | | |
| F24 11 | 111 2/2 | HOUSTON | CBS L, 76-82 | | |
| F26 15 | /14 rv/r | ı • at TCU | ESPN W, 62-54 | | |
| M2 15 | /14 7/9 | • KANSAS | ABC W, 82-74 | | |
| M4 11 | /11 rv/n | r • TEXAS | ESPN W, 93-85 | | |
| M9 11 | /11 rv/r | • at Texas Tech | ESPN2 5 pm | | |
| M13-16 - | | Big 12 Championships ⁶ | ESPN/2/U TBD | | |

SCHEDULE KEY

- 1 Sioux Falls, S.D. (Sanford Pentagon)
- 2 NIT Season Tip-off (Brooklyn, N.Y.)
- 3 Big East-Big 12 Battle; Waco, Texas (Ferrell Center)
- Continental Tire Motor City Invitational; Detroit, Mich. (Little Caesars Arena)
- 5 The Garden Classic, New York, NY (Madison Square Garden)
- 6 Big 12 Championship; Kansas City, Kansas City, Mo.

Rankings: AP/Coaches at time of game; All times Central

BAYLOR ATHLETICS COMMUNICATIONS MATT ROBERTS

Associate Director

254-227-2280 • WM Roberts@baylor.edu

STORY LINES

- No. 11/11 Baylor heads to Lubbock for the final regular season game of the season looking for the season sweep of Texas Tech for the second-straight season on ESPN2 at 5 p.m.
- The Bears and Red Raiders are completing a home-and-home series for the 67th-straight year.
- While the Red Raiders own the all-time series 82-65, The Bears lead the series with a 25-15 edge in the Scott Drew era.
- BU has won seven of the last nine in the series overall and three of the last four on the South Plains.
- Baylor is 84-25 against in-state opponents since the start of the 2011-12 season, and the Bears have advanced deeper into postseason play than any of Texas' 23 Division I teams in five of the last ten seasons.
- The Bears are third in the nation in 3-point FG% (40.3), rank fifth in nation in offensive efficiency (124.5) and second in the Big 12 in points per game (82.0).
- The Bears are the only team in the nation with six active players averaging double-digit points.
- In the last meeting, Baylor used a 13-0 second half run to top No. 23 Texas Tech and former BU assistant coach Grant McCasland. The win over McCasland gave Drew his first win over a former assistant coach (1-3).
- Last time out, Baylor erased a 14-point first-half deficit against Texas for the second-straight year, shooting .692 from three a program-record for three-point percentage in a conference game.
- Jalen Bridges set a career high with 32 points on 6-of-7 shooting from three with zero turnovers.
- In the absence of guard Langston Love, Bridges and Jayden Nunn have helped shoulder the scoring load averaging 15.1 and 13.3 points respectively.
- RayJ Dennis continues to climb in the Baylor history books climbing to fifth on Baylor's single-season assist chart. His 203 assists are 19 shy of the fourth-best season in program history (Lester Medford 222, 2015-16.)
- Dennis' 6.7 assists per game would rank as the fifth-best single-season average in program history.
- Freshman Ja'Kobe Walter is averaging a team-leading 14.7 points per game, most among Big 12 freshmen.
- Fellow freshman Yves Missi is averaging 11.1 points 5.7 rebounds and 1.5 blocks per game. His 1.5 blocks pre game are tied for the second-most in the conference.
- Langston Love is averaging 11.1 points per game in Big 12 play, most in the league among players with no starts.
- Baylor has had six players win Big 12 Sixth-Man of the Year, no other conference school has more than two.
- BU has now secured double-digit Big 12 wins for the sixth-straight season, and the 11th time in the **Drew** Era, after winning double-digit conference games just eight times prior to that.
- The Bears are the only school in the conference to win double-digit Big 12 games in six-straight seasons.
- BU's 126-32 record since 2019-20 is the best among Power Six teams in that span.
- Baylor is 64-51 in Big 12 road games since 2012, second-best in the league behind only Kansas (70-45).
- Baylor's 317 wins since 2011-12 are second-most in the Big 12 behind only Kansas (354).
- Baylor has played four overtime games in 2023-24, its most since playing four overtimes in 1970-71.
- BU has been ranked in the top-10 for a fifth-straight year, one of just four programs to accomplish that feat.

| TEAI | M INFORMATION | | | BAYLOR 20 | 123 | 24 S | TAT | S | |
|--|---|---------------|---------|---|-------------------|----------------------|-------------------|--------------------|----------------------|
| BAYLOR (21-8, | 10-6 Rin 12) | # | P | NAME | YR | PPG | RPG | APG | MPG |
| Ranking Head Coach Career Record | 11 – AP, 11 – Coaches Scott Drew (Butler, 1993) 462-252 (22nd season) | 4 10 11 | G | Ja'Kobe Walter RayJ Dennis+ Jalen Bridges | Fr. Sr. Sr. | 14.7 13.5 11.9 | 4.5 3.9 5.4 | 1.6 6.8 1.5 | 31.7 33.7 31.2 |
| BU Record vs. Texas Tech | 442-241 (21st season) 25-15 | | | Yves Missi Langston Love | Fr. So. | 11.1 11.1 | 5.7 2.8 | 1.5* 1.2 | 23.1 25.1 |
| TEXAS TECH Ranking | RV — AP, RV — Coaches | 2 15 33 | F | Jayden Nunn% Josh Ojianwuna Caleb Lohner | Jr. So. Jr. | 10.7 5.0 2.0 | 2.6 3.3 2.0 | 2.1 0.1* 0.3 | 28.3 15.4 8.6 |
| Head Coach Texas Tech Record Career Record | Grant McCasland (Baylor, 1999) 21-9 (1st season) 232-98 (10th season) | 1 23 | G FJ | Miro Little I. Tchamwa Tchatchoua | Fr. Gr. | 2.0 | 1.3 | 0.7 0.2* | 7.7 5.9 |
| vs. Baylor SID | 0-1 Wes Bloomquist — Wes.Bloomquist@ttu.edu | 20 * - | | Austin Sacks ks per game, +- Transfer | Jr. from | 1.0 Toledo, ' | 0.2 %- Trar | 0.1 osfer fro | 1.5 m VCU |

PRONUNCIATIONS

Omar ADEGBOLA AH-deg-bowl-uh
RAYJ Dennis RAY-jay
John JAKUS JAYK-us
MIRO Little MEER-oh
YVES MISSI EVE MEE-see
YANIS NDJONGA YAW-ness JOHN-go

Caleb **LOHNER** LOH-ner

Josh OJIANWUNA Oh-JON-wuh-nuh
Jonathan TCHAMWA TCHATCHOUA

CHOM-wuh CHAA-chew-wuh

JA'KOBE Walter Juh-COBY

| BAYLO | RINI | THE RANKIN | GS |
|------------|------|------------|------------|
| WEEK | W/L | AP | COACHES |
| Preseason | 0-0 | 20th (431) | 17th (258) |
| Nov. 13 | 3-0 | 15th (578) | 13th (344) |
| Nov. 20 | 4-0 | 13th (774) | 12th (435) |
| Nov. 27 | 6-0 | 9th (1030) | 9th (537) |
| Dec. 4 | 8-0 | 6th (1234) | 6th (630) |
| Dec. 11 | 9-0 | 6th (1239) | 6th (642) |
| Dec. 18 | 9-1 | 10th (896) | 10th (431) |
| Dec. 25/26 | 10-2 | 17th (532) | 19th (251) |
| Jan. 1/2 | 10-2 | 18th (589) | 18th (265) |
| Jan. 8 | 12-2 | 14th (787) | 14th (378) |
| Jan. 15 | 14-2 | 9th (1055) | 9th (523) |
| Jan. 22 | 14-4 | 15th (645) | 14th (362) |
| Jan. 29 | 14-5 | 18th (404) | 18th (188) |
| Feb. 5 | 16-5 | 13th (730) | 13th (394) |
| Feb. 12 | 17-6 | 12th (811) | 13th (402) |
| Feb. 19 | 19-6 | 11th (959) | 11th (508) |
| Feb. 25 | 19-8 | 15th (689) | 14th (353) |
| March 4 | 21-8 | 11th (901) | 11th (452) |

ACTIVE STREAKS

CONSECUTIVE STARTS

| 116 | Jalen Bridges (64 at BU) |
|-----|--------------------------|
| 99 | RayJ Dennis (30 at BU) |
| 93 | Jayden Nunn (30 at BU) |
| 30 | Ja'Kobe Walter |

18 Yves Missi

CONSECUTIVE GAMES PLAYED

| 159 | RayJ Dennis (30 at BU) |
|-----|--------------------------|
| 126 | Caleb Lohner (64 at BU) |
| 125 | Jalen Bridges (64 at BU) |
| 85 | Jayden Nunn (30 at BU) |
| 32 | Josh Ojianwuna |
| 30 | Ja'Kobe Walter |
| 19 | Miro Little |
| | |

CONSECUTIVE GAMES WITH 3-POINTER

14 Jalen Bridges4 Ja'Kobe Walter

CONSECUTIVE GAMES WITH 10+ POINTS

8 Ja'Kobe Walter2 RayJ Dennis

QUICK HITS

- With back-to-back Big 12 titles in 2020-21 & 2021-22, BU became one of just three Big 12 teams to win back-to-back conference titles
- Selected 16th overall by the Utah Jazz in June's NBA Draft, Keyonte George gave BU three-straight top-16 picks
 for the first time in program history (Jeremy Sochan 9th overall to San Antonio in 2022 Davion Mitchell 9th
 overall to Sacramento in 2021).
- The Bears have had 11 picks in the last 11 drafts, which is the most in the state of Texas and second-most in the Big 12 since 2012
- Baylor is the only school with three-straight top-16 draft picks and one of two schools to have three-straight top-20 picks in the NBA Draft (Duke).
- The Bears have now been ranked in the top-10 for a fifth-straight year, one of just four programs (Duke, Gonzaga and Kansas) to accomplish that feat.
- Baylor is on a school-record streak of 11-consecutive postseason appearances, the nations fifth-longest active streak
- The Bears have gone to nine NCAA Tournaments and two National Invitation Tournaments since 2012.
- BU is 68-7 in home games over the last five seasons.
- Baylor played its final games at the famed Ferrell Center this season, before opening up brand new Foster Pavilion in January.
- The Ferrell Center was home to Baylor basketball from 1988-2023
- Baylor finished with a 402-169 record with over 3.2 million men's basketball fans coming through the turnstyles in the building's 35-year history.
- Baylor has reached the 25-win milestone in three of the last four seasons and in 7 of the last 14 years. Prior to that, BU reached 25 wins just once in the program's first 103 years (25-5 in 1945-46).
- Baylor is 32-15 against ranked teams over the last four seasons, including a 16-6 mark away from home.
- Baylor's 65-24 Big 12 record over the last five seasons is the second best record of any Power-5 team in that span.
- Head coach Scott Drew is in his 21st season at Baylor with a school-record 442 career victories.
- Drew is tied for the eighth longest-tenured head coach in Division I men's college basketball.
- Baylor is playing its 683rd game of the 21-year Drew era more than half (378) have been as a ranked team.
- Over the last five seasons, Baylor is 97-11 when leading at the half and 120-17 when taking a 2nd-half lead.
- Baylor spent a school-record 54-straight weeks ranked in the top-10 of the AP Poll, from Dec. 16, 2019-Dec 5, 2022.
- BU set a school-record streak of 65-straight weeks ranked in the AP Top 25 (previous record was 25). The streak lasted from Nov. 5, 2019 to Jan 9, 2023 (1,161 Days).
- Baylor has been ranked in all 25 spots in the AP Top 25 at some point in the last 7 years.
- Baylor has been No. 1 ranked in 4 of the last 7 seasons (Gonzaga, Duke and Kansas are only others).
- Baylor and Kansas are the only Power-6 schools to win 18+ games every year since 2008.
- BU has built double-digit leads in 114 of 150 games over the last four seasons (108-6).
- Baylor has won 90% of its games when leading at the half since 2011-12 (246-28).
- Entering 2023-24, Baylor is 296-117 over the last 12 seasons, averaging 24.5 wins per season since 2011-12.
- Baylor's 317 wins since 2011-12 are second-most in the Big 12 behind only Kansas (354).
- Baylor is 408-171 since 2007-08, the first year Drew's staff had a full allotment of scholarships.
- Twelve of Baylor's 13 starting point guards under Drew have earned All-Big recognition (17 of last 18 seasons).
- Baylor is 126-32 over the last five seasons, the nation's best winning percentage among Power-6 teams in that span (.795%).

| 20 | 2023-24 BAYLOR BASKETBALL ROSTER | | | | | | | |
|-----|----------------------------------|------------|------|-----|-------------------|---------|--|--|
| NO. | NAME | POS. | HT. | WT. | CL. | EXP. | HOMETOWN/HIGH SCHOOL (PREVIOUS COLLEGE) | |
| 1 | Miro Little | G | 6-4 | 185 | Fr. | HS | Tampere, Finland/Sunrise Christian | |
| 2 | Jayden Nunn | G | 6-4 | 190 | Jr. | TR | Flint, Mich./ Dream City Christian School (VCU) | |
| 4 | Ja'Kobe Walter | G | 6-5 | 195 | Fr. | HS | McKinney, Texas/ Link Academy | |
| 10 | RayJ Dennis | G | 6-2 | 185 | RSr. | TR | Plainfield, III./ Oswego East (Toledo) | |
| 11 | Jalen Bridges | F | 6-9 | 225 | Sr. | 1L | Fairmont, W.Va./Fairmont Senior HS (West Virginia) | |
| 13 | Langston Love | G | 6-5 | 210 | RSo.^ | 1L | Universal City, Texas/Montverde Academy | |
| 15 | Josh Ojianwuna | F | 6-10 | 230 | So. | 1L | Asaba, Nigeria/NBA Global Academy | |
| 20 | Austin Sacks | F | 6-7 | 200 | Sr. | SQ | Encino, Calif./Oakwood HS (Santa Clara) | |
| 21 | Yves Missi | C | 7-0 | 235 | Fr. | HS | Yaounde, Cameroon/Prolific Prep | |
| 23 | Jonathan Tchamwa Tchatchoua | F | 6-8 | 250 | RSr. [%] | 3L | Douala, Cameroon/NBA Global Academy - Australia (UNLV) | |
| 25 | Omar Adegbola | G | 6-4 | 205 | Fr. | HS | Houston, Texas/Montverde Academy | |
| 33 | Caleb Lohner | F | 6-8 | 235 | Sr. | TR | Flower Mound, Texas/Watsatch Academy (BYU) | |
| 41 | Yanis Ndjonga | F | 6-7 | 210 | Jr. | TR | Yaounde, Cameroon/College François-Xavier Vogt (New Mexico Military Institute) | |
| n/ | 44 2010 20 | ما تمام له | | A | | 11 00 - | a wadahint | |

% - sat out 2019-20 season as redshirt

^- sat out 2021-22 as redshirt

COACHING STAFF

Head Coach: Scott Drew (Butler, 1993), 21st season at Baylor (22nd season as Division I head coach)

Associate Head Coach: Alvin Brooks III (Idaho State, 2002), eighth season at Baylor

Associate Head Coach: John Jakus (Trinity International, 1999), seventh season at Baylor

Assistant Coach: Jared Nuness (Valparaiso, 2001), 14th season at Baylor

Special Assistant to the Head Coach: Bill Peterson (Eckerd, 1979), seventh season at Baylor

Director of Basketball Operations: Luke Simons (Purdue, 2000), second season at Baylor

Director of Video Operations: Ty Beard (Baylor, 2009), seventh season at Baylor

Director of Player Development: Tweety Carter (Baylor, 2010) second season at Baylor Director of Recruiting Operations: Jason Smith (Baylor, 2011), third season at Baylor

ONE OF THE GREATEST REBUILDS IN NCAA HISTORY

- Scott Drew became Baylor's head coach in 2003, starting of one of the greatest rebuilds in NCAA history.
- Drew is one of 10 active men's Division I coaches with at least 400 wins at their current school.
- Drew is one of 2 active coaches to have won an NCAA Title and an NIT Title. He is the only active coach to have won both at the same school (John Calipari NCAA: Kentucky, NIT: Memphis).
- Drew was named 2020 NBC Sports National Coach of the Year and 2017 Basketball Times National COY.
- Drew is now in his 21st season at Baylor and is the school's all-time wins leader (442).
- Baylor has a .704 winning percentage (408-171) since Drew's first year with no scholarship restrictions in 2007-08 and a .718 winning percentage (317-124) over the last 12 seasons since 2011-12.
- Drew (52) is the second-youngest active collegiate head coach to win a National Championship.
- In Drew's first 20 seasons at Baylor, 54 players have gone on to professional careers.
- Was announced as a member of the Texas Sports Hall of Fame Class of 2023.
- He is the 23rd BU player or coach to be inducted into the Texas Sports Hall of Fame

NATION'S-BEST 32-15 VS. RANKED TEAMS OVER LAST FIVE SEASONS

- Baylor is a nation's-best 32-15 against AP Top-25 ranked teams since 2019-2020.
- BU is 15-4 at home vs. ranked teams in the last five seasons wins vs. #12 Arizona (Dec. 2019), #18 Butler (Dec. 2019), #14 West Virginia (Feb. 2020), #9 Kansas (Jan. 2021), #17 Oklahoma State (March 2021), #18 Texas Tech (March 2021), #6 Villanova (Dec. 2021), #20 Texas (Feb. 2022), #5 Kansas (Feb. 2022), #9 Kansas (Feb. 2023), #8 Texas (Feb. 2023), #18 BYU (Jan. 2024), #12 Iowa State (Feb.2024), #23 Texas Tech, #25 Oklahoma, and No. 7 Kansas (March 2024), and Iosses by 3 points to #3 Kansas (Feb. 2020) and #19 Texas Tech (Jan. 2022).
- The record includes 16-9 away from home, with neutral wins vs. #17 Villanova (Nov. 2019), vs. #5 Illinois (Nov. 2020), vs. #18 Villanova (March 2021), vs. #10 Arkansas (March 2021), vs. #6 Houston (April 2021), #1 Gonzaga (April 2021), #8 UCLA and #14 Gonzaga, with road wins at #22 Texas Tech (Jan. 2020), at #4 Kansas (Jan. 2020), at #15 Texas Tech (Jan. 2021), at #6 Texas (Feb. 2021), at #6 West Virginia (March 2021), at #8 Iowa State (January 2022), at #21 Texas (Feb. 2022) and at #17 TCU (Feb. 2023).

BAYLOR-TEXAS TECH SERIES HISTORY

- The first meeting between there two teams came on Jan. 2, 1937, a 38-28 Texas Tech win and the two have played a home-and-home series every year since Tech joined the Southwest Conference in 1958.
- •Tech leads the overall series 82-65, but the Bears hold the 25-15 edge in the Scott Drew era.
- Saturday is the 148th all-time series meeting.

FEELING FINE AT FOSTER

- Baylor and the City of Waco have partnered on a \$700 million riverfront development project, headlined by the \$212 million Foster Pavilion, the home of Baylor's national champion basketball programs.
- Foster Pavilion (capacity 7,500) is located along the Brazos River on the opposite side of I-35 from McLane Stadium.
- BU MBB beat Cornell 98-79 in the first game at Foster Pavilion, while the BU women's team beat TCU 71-50 the following night in their first game in the new building.
- Development Centers for both basketball programs are included in the 245k square foot Foster Pavilion project and is expected to be completed in the summer of 2024.

FAREWELL TO FERRELL

- BU played in the Ferrell Center from 1988-2023, and holds a 401-169 record all-time in the building.
- In the final game at Ferrell BU set a program record shooting .762% and hitting 19 three-pointers, the most by a BU team in Ferrell Center History
- LaceDarius Dunn holds the individual scoring record at the Ferrell Center when he scored 43 against Morgan State on 1/4/2011.
- The team record is 118 points by BU against Savannah State on 12/17/2017. The Bears got within one point of that in a 117-52 win over MVSU in the season opener last season (11/7/22).
- Three of the top six crowds in Ferrell Center history have come in the last four seasons (10,628 vs. KU 2/26/22, 10,627 vs. Arkansas 1/28/23 and 10,627 vs. Kansas 2/22/20)



SCOTT DREW HEAD COACH 21ST SEASON AT BAYLOR

THE DREW FILE

PERSONAL

Birthdate: Oct. 23, 1970 Birthplace: Kansas City, Mo.

Family: Wife, Kelly; daughter Mackenzie, sons Peyton and Brody

DUCATION

College: Butler, 1993; Valparaiso, 1994 (Master's)

COACHING EXPERIENCE

1993-01 Valparaiso (assistant coach)
2001-02 Valparaiso (associate head coach)
2002-03 Valparaiso (head coach)
2003-pres. Baylor (head coach)

THE DREW WORKSHEET

| YEAR | SCHOOL | OVERALL | CONF. |
|-----------------|----------------------|--------------------|-------------|
| 2002-03 | Valparaiso | 20-11 | 12-2 |
| 2003-04 | Baylor | 8-21 | 3-13 |
| 2004-05 | Baylor | 9-19 | 1-15 |
| 2005-06‡ | Baylor | 4-13 | 4-12 |
| 2006-07 | Baylor | 15-16 | 4-12 |
| 2007-08 | Baylor ¹ | 21-11 | 9-7 |
| 2008-09 | Baylor ² | 24-15 | 5-11 |
| 2009-10 | Baylor ¹ | 28-8 | 11-5 |
| 2010-11 | Baylor | 18-13 | 7-9 |
| 2011-12 | Baylor ¹ | 30-8 | 12-6 |
| 2012-13* | Baylor ² | 23-14 | 9-9 |
| 2013-14 | Baylor ¹ | 26-12 | 9-9 |
| 2014-15 | Baylor ¹ | 24-10 | 11-7 |
| 2015-16 | Baylor ¹ | 22-12 | 10-8 |
| 2016-17 | Baylor ¹ | 27-8 | 12-6 |
| 2017-18 | Baylor ² | 19-15 | 8-10 |
| 2018-19 | Baylor ¹ | 20-14 | 10-8 |
| 2019-20 | Baylor ³ | 26-4 | 15-3 |
| 2020-21 | Baylor ¹ | 28-2 | 13-1 |
| 2021-22 | Baylor ¹ | 27-7 | 14-4 |
| 2022-23 | Baylor ¹ | 23-11 | 11-7 |
| 2023-24 | Baylor ¹ | 22-8 | 11-6 |
| TOTAL | 22nd season | 462-252 | 199-170 |
| BAYLOR | 21st season | 442-241 | 187-168 |
| + Daylor played | no non conforance co | hadula dua ta NCA/ | \ conctions |

- ‡ Baylor played no non-conference schedule due to NCAA sanctions.
- * Two of Baylor's wins were credited to interim head coach Jerome Tang.

 1 NCAA Tournament Appearances | 2 NIT Appearances | 3 COVID-19 pandemic

DREW VS. 2023-24 OPPONENTS

| OPPONENT | CAREER |
|--------------------|---------|
| Auburn | |
| BYU | 4-1 |
| Cincinnati | 1-1 |
| Cornell | 1-0 |
| Duke | 0-2 |
| Florida | 2-1 |
| Gardner-Webb | 2-0 |
| Houston | 1-1 |
| lowa State | 21-16 |
| John Brown | |
| Kansas | 9-29 |
| Kansas City | |
| Kansas State | 18-19 |
| Michigan State | |
| Mississippi Valley | 3-0 |
| Nicholls | 4-0 |
| Northwestern State | 5-0 |
| Oklahoma | |
| Oklahoma State | |
| Oregon State | |
| Seton Hall | 1-Ō |
| Texas | |
| TCU | |
| Texas Tech | |
| UCF | |
| West Virginia | |
| CAREER W-L TOTAL | 462.252 |

| MISCELLANEOUS STATISTICS |
|---|
| Current StreakWon 3 |
| Current Home StreakWon 1 |
| Current Neutral StreakLost 2 |
| Current Road StreakWon 1 |
| Last Win March 4 vs. Texas (93-85) |
| Last Home Win March 4 vs. Texas (93-85) |
| Last Neutral WinNov. 25 vs. Florida (95-91) |
| Last Road WinFeb. 26 vs. TCU (62-54) |
| Last Loss Feb. 24 vs. No. 2 Houston (76-82 07) |
| Last Home Loss Feb. 24 vs. No. 2 Houston (76-82 07) |
| Last Neutral LossDec. 20 vs. Duke (78-70) |
| Last Road Loss Feb. 20 at BYU (71-78) |

2023-24 RECORD BY STARTING LINEUP

Dennis (g), Nunn (g), Walter (g), Bridges (f), Missi (c)17-8 Dennis (g), Nunn (g), Walter (g), Bridges (f), Tchamwa Tchatchoua (f)....2-0 Dennis (g), Nunn (g), Walter (g), Bridges (f), Ojianwuna (c) ..1-0

| Dennis (g), Numi (g), Waiter (g), Driug | 63 (I), U | jiaiivvuii | ia (c/ 1-0 |
|---|-----------|------------|------------|
| RECORD WHEN | | | |
| | | 3-24 | DREW |
| | ALL | B12 | ERA |
| Leading or tied at halftime | 18-2 | 8-2 | 358-58 |
| Trailing at halftime | 4-6 | 3-4 | 85-183 |
| Shoot 50 percent or higher | 12-0 | 4-0 | 200-12 |
| Shoot lower than 50 percent | 10-8 | 7-6 | 243-230 |
| Shoot higher pct than opponent | 17-1 | 7-1 | 372-30 |
| Shoot lower percentage than opp | 5-7 | 4-5 | 72-211 |
| Opp. shoot lower than 50 percent | 18-5 | 7-4 | 409-129 |
| Opp. shoot 50 percent or higher | 4-3 | 4-2 | 35-112 |
| Score fewer than 60 points | 0-0 | 0-0 | 18-54 |
| Score 60-plus points | 22-8 | 11-6 | 426-188 |
| Score 70-plus points | 20-5 | 9-4 | 367-84 |
| Score 80-plus points | 13-1 | 4-1 | 192-16 |
| Score 90-plus points | 9-1 | 2-1 | 81-5 |
| Score 100-plus points | 2-1 | 0-1 | 29-1 |
| Opp. score fewer than 50 points | 2-0 | _ | 46-1 |
| Opp. score fewer than 60 points | 4-0 | 2-0 | 158-9 |
| Opp. score fewer than 70 points | 9-2 | 4-2 | 312-59 |
| Opp. score fewer than 80 points | 17-5 | 8-5 | 415-158 |
| Opp. score 80-plus points | 4-3 | 2-3 | 25-83 |
| Opp. score 90-plus points | 1-1 | 0-1 | 4-23 |
| More rebounds than opponent | 16-4 | 7-4 | 328-94 |
| Equal/fewer rebounds than opp. | 6-4 | 4-2 | 116-147 |
| Fewer turnovers than opp. | 11-1 | 6-1 | 243-79 |
| Equal/more turnovers than opp. | 11-7 | 5-5 | 201-162 |
| Games decided by 5 or fewer pts | 4-4 | 3-4 | 87-72 |
| OT games | 1-3 | 1-3 | 22-10 |
| Games as a ranked team | 22-8 | 11-6 | 278-95 |
| Games vs. AP ranked opponents | 5-4 | 5-3 | 73-114 |
| Games following a win | 17-4 | 8-3 | 313-136 |
| Games following a loss | 5-4 | 3-3 | 130-105 |
| More points in paint than opp. | 12-3 | 6-3 | 301-95 |
| Equal/fewer pts in paint than opp. | 10-4 | 5-3 | 143-146 |
| More points off TO than opp. | 14-1 | 5-1 | 284-81 |
| Equal/fewer pts off TO than opp. | 8-6 | 6-5 | 160-160 |
| | | | |
| More bench points than opp. | 11-2 | 3-1 | 264-118 |
| Equal/fewer bench points than opp. | 11-6 | 8-5 | 180-123 |
| More 2nd-chance points than opp. | 17-4 | 8-3 | 273-129 |
| Equal/fewer 2nd-ch. pts than opp. | 5-4 | 3-3 | 171-112 |
| Playing in November | 7-0 | _ | 98-18 |
| Playing in December | 3-2 | _ | 98-22 |
| Playing in January | 5-3 | 4-3 | 102-72 |
| Playing in February | 6-2 | 6-2 | 87-77 |
| Playing in March | 2-0 | 2-0 | 57-51 |
| Playing in April | - | _ | 4-1 |

MILESTONE WATCH

- With 15 points against Auburn, **RayJ Dennis** eclipsed the 1,500 point mark for his career (1,892), and dished out his 500th-career assist against Kansas City and his 600th assist against TCU (681).
- Dennis ranks in the top-10 among active players in career games played (159), and his 681 career assists are eighth-most among active players.
- With 203 assists this season, Dennis enters this matchup with the fifth-most assists in a season in program
 history, and is just 19 assists away from catching Lester Medford for fourth-most (222).
- Dennis is on pace to finish among the top-5 in assists per game in a single-season (6.8).
- Jalen Bridges has appeared in every game in a Baylor uniform, and eclipsed the 1,000-point mark for his career with 12 points against UCF (1/31/24)
- Jonathan Tchamwa Tchatchoua played in his 100th career game against Kansas City after making his careerfirst start at BU in the season-opener against Auburn.
- Tchatchoua is 21 points away from 500 in his Baylor career (479).

NOTABLE STREAKS

- BU is 95-1 in its last 95 games when shooting a higher percentage than its opponent (last loss Feb. 20, 2024 at BYU).
- Baylor has won 58-straight games when shooting 50% or higher (last loss March 18, 2018 vs. Mississippi State).
- BU has appeared in 27-straight AP Polls, the 8th-longest active streak in the nation, and the third-longest in the Big 12 and the second-longest in program history.

WALKED THE WALK, NOW TALKING THE TALK

- Former BU Player Pat Nunley (1978-81) is entering his 43rd season as a radio analyst for Baylor men's basketball.
- Nunley was named to the Baylor Hall of Fame class of 2023, enshrined on Nov. 3, 2023.
- Playing alongside Southwest Conference Hall of Famer Terry Teagle and first-round pick Vinnie Johnson, Nunley averaged a career-best 12.3 points per game as a junior in 1979-80.
- Nunley started for four years with the Bears, and was named the Bill Henderson SWC Sportsman of the year in 1981.
- His fellow 2023 inductees include J.D. Walton (Football), Ken Quesenberry (football), Max Muncy (baseball), Denes Lukacs (tennis), Stan Curry (track and field), Sandy Forsythe Massey (track and field) and Tiffany Townsend (track and field).

ONE TO REMEMBER ME BY

- Baylor erased a 14-point Texas lead for a second-straight season at home, thanks to a 21-2 second-half run to claim the final regular-season meeting between the Bears and the Longhorns.
- The Bears held the Horns without a field goal for a 9:41 stretch in the second half, turning an 11-point deficit into a seven-point lead.
- BU's 42 free-throw attempts were the most since taking 43 vs. Mississippi Valley State in 2022-23.
- Baylor's 34 made free throws are its most since making 38 against Nebraska in the 2014 NCAA Tournament (3/21/14).
- Jalen Bridges tallied a career-high 32 points of 6-of-7 shooting from beyond the arc.

SPLITTING HAIRS

- Baylor beat Kansas for a fifth-straight season with an 82-74 win over the Jayhawks at Foster Pavilion.
- RayJ Dennis notched his third double-double of the season with a team-high 19 points and 10 assists.
- Dennis combined with Jayden Nunn (18 points) to go 9-for-9 from the floor in the second half.
- With the win, BU secured a series split with the Jayhawks for a fifth-straight season and a sixth time in the last seven years.

BIG BEARS IN COWTOWN

- BU's 54 points allowed against the Frogs were it's fewest allowed by the Bears in conference play this season, and the fewest allowed to a conference opponent since giving up just 49 against Kansas State on Jan. 25, 2022.
- A win put the Bears over the 20-win mark for the sixth-straight season and the 15th time in the last 17 seasons.
- 25 points were Baylor's second-fewest in a first half this season (17 vs. Michigan State).
 Yves Missi and Ja'Kobe Walter tied for the game-high with 16 points in the win.
- RayJ Dennis scored nine points to go along with nine rebounds and nine assists.

ANOTHER THRILLER AT FOSTER

- The Bears dropped a third overtime game of the season with an 82-76 setback against No. 2 Houston.
- Baylor trailed 29-12 with 7:57 left in the first quarter, marking its largest deficit since trailing by 30 vs. Michigan State in Detroit.
- The 17-point deficit was Baylor's largest overcome since they trailed by 20 in the second half to North Carolina in the 2022 NCAA Tournament, before forcing overtime in Fort Worth.
- **Jalen Bridges** had 17 points and a career-high 13 rebounds in 42 minutes, recording his second double-double at Baylor and the fourth of his career.

A TOUGH TUESDAY NIGHT IN PROVO

- The Bears were beat on the offensive boards 16-7 and outscored 20-4 in second-chance points in a 78-71 loss to BYU.
- BU had it's streak of 92-straight wins when shooting higher than the opponent come to an end.
- Jalen Bridges extended his career-long streak having hit a three-pointer in 10-straight games.
- RayJ Dennis accounted for all of Baylor's eight assists, his 23rd time to lead the team in assists this season.

A WIN ON THE COUNTRY ROADS

- Baylor scored 94 points in the win, it's most points in a regulation Big 12 game since scoring 107 against Kansas State on Jan. 27, 2021.
- BU won a seconds-straight Big 12 game by 10+ points, marking the first time the Bears have had back-to-back double-digit conference wins since Feb. 8, 2023 (Texas Tech +27 & Oklahoma +10).
- The Bears had six players in double figures for the first time since Jan. 25, 2023, against No. 8 Texas, and all five starters in double-figures for the second-straight game.

A RARE COMFORTABLE WIN IN THE BIG 12

- Baylor captured its first double-digit win in conference play with a 79-62 win over No. 25 Oklahoma.
- A game after tying a season high in turnovers (21) against Kansas, the Bears committed a season-low five turnovers in a 17-point win over No. 25 Oklahoma.
- The 17-point margin was Baylor's largest win against a ranked opponent since beating No. 20 Texas 80-63 on 2/12/22.
- **Jayden Nunn** Recorded his best game at Baylor with 27 points on 8 of 12 shooting and a team-high three steals against OU (2/13/24).

JUST SHORT AGAINST THE JAYHAWKS

- Down by as many as 13 in the first half to Kansas, BU chipped away and got within one of the Jayhawks in the second-half before the No. 4 Jayhawks prevailed with the 64-61 win.
- The Bears had two three-point attempts to tie the game in the final seven seconds, but came away empty.
- In the game Baylor's three-true freshmen Yves Missi, Ja'Kobe Walter and Miro Little combined for 41 of BU's 61 points.

HELLO AGAIN OLD FRIEND

- Baylor used a 13-0 second half run to top No. 23 Texas Tech and former BU assistant coach Grant McCasland.
- The win over McCasland gave Drew his first win over a former assistant coach (1-3).
- Baylor's **RayJ Dennis** had a game-high 21 points and dished out five assists, his 16th game this season with 5+ assists.
- BU's Yves Missi added 17 points and seven rebounds, while notching a career-high seven made free throws.

A WILD ONE AT FOSTER

- Baylor survived a 20-0 run by lowa State and erased a 7-point deficit in the second half to snap a three-game losing streak against lowa State.
- **Jayden Nunn** became the first Baylor player since **Jo Lual-Acuil** in 2018 to make a game-winning shot in the final 10 seconds, when his lay-up dropped with 2.0 seconds to play in the game.
- RayJ Dennis poured in a team-high 18 points, his 16th double-figure scoring game of the season and the sixth time he led the team in scoring this year.
- The senior played in his 150th consecutive game tonight, and ranks in the top-15 among active players in the country in career games played.
- In the wake of two technical fouls, Scott Drew was ejected for the first time in his 22 year career.

CAUGHT A SNAPPER IN FLORIDA

- Baylor snapped its three-game losing skind with a 77-69 win over Central Florida in Orlando
- The win snapped a streak of three-straight losses by four points or less, the first time that had happened to the Bears since 1975.
- Despite trailing for for 30:58 and getting down by as many as 10-points, the Bears snapped a three-game losing streak with a 77-69 win at UCF.
- Baylor's 10-point deficit against UCF is the largest deficit overcome in a win this season, and its largest since
 erasing a 14-point first-half deficit in a win over Texas last season (2/25/24).
- Langston Love established a new career with 24 points to go along with a team-high 7 rebounds

A TRIPLE-OVERTIME THRILLER

- BU played its first game of at least three overtimes since 2008 (a 50T game at Texas A&M).
- It marked Baylor's first triple OT game since Jan. 23, 2008 at Texas A&M and was just the fourth time in program history a game has gone at least three overtimes, with the Bears going 2-2 in those games.
- Saturday's game marked the third-straight game in the series to be decided by four points or less.
- Yves Missi had a career-best 25 points on 10-of-14 shooting with nine rebounds in a career-high 42 minutes.
- It marked the most points out of the center position since Jo Lual-Acuil had 31 points vs. Savannah State in 2017.

2023-24 HONORS

Preseason All-Big 12 (Honorable Mention) Julius Erving Preseason Top-20 NIT Season Tip-Off All-Tournament Team

RAYJ DENNIS

Preseason All-Big 12 (Honorable Mention) NIT Season Tip-Off Tournament MVP Big 12 co-Newcomer of the Week (11/27)

SCOTT DREW

NABC Guardians of the Game Award for Leadership

YVES MISSI

Big 12 Newcomer of the Week (2/12)

JAYDEN NUNN

Big 12 Player of the Week (2/19) Big 12 Newcomer of the Week (2/19)

JA'KOBE WALTER

Preseason Big 12 Freshman of the Year Jerry West Award Preseason Top-20 Big 12 Player of the Week (11/13) NABC Player of the Week (11/14) Wooden Award Preseason Top-50 NIT Season Tip-Off All-Tournament Team Wooden Award Midseason Top-25 Jerry West Award Top-10

| ADJ. POINTS PE | R POSSESS | SION |
|--------------------------|-----------|----------|
| GAME | BAYLOR | OPPONENT |
| vs. Auburn | 1.14 | 1.06 |
| John Brown | 1.33 | 0.97 |
| Gardner-Webb | 1.04 | 0.84 |
| Kansas City | 1.50 | 0.92 |
| vs. Oregon State | 1.22 | 1.00 |
| vs. Florida | 1.28 | 1.23 |
| Nicholls | 1.48 | 0.96 |
| Northwestern State | 1.34 | 0.59 |
| Seton Hall | 1.26 | 0.97 |
| vs. Michigan State | 0.90 | 1.24 |
| vs. Duke | 1.06 | 1.18 |
| Mississippi Valley State | 1.60 | 0.72 |
| Cornell | 1.34 | 1.08 |
| at Oklahoma State | 1.07 | 1.00 |
| BYU | 1.19 | 1.09 |
| Cincinnati | 0.98 | 0.94 |
| at Kansas State | 0.88 | 0.93 |
| at Texas | 1.27 | 1.24 |
| TCU | 1.13 | 1.17 |
| at UCF | 1.22 | 1.10 |
| Iowa State | 1.08 | 1.05 |
| Texas Tech | 1.09 | 1.18 |
| at Kansas | 0.91 | 0.96 |
| Oklahoma | 1.36 | 1.07 |
| at West Virginia | 1.34 | 1.16 |
| at BYU | 1.15 | 1.26 |
| Houston | 1.06 | 1.14 |
| at TCU | 0.95 | 0.83 |
| Kansas | 1.28 | 1.16 |
| Texas | 1.33 | 1.21 |
| at Texas Tech | - | _ |

| KENPOM RANKINGS (2023-24 SEASON) | | | | | | |
|----------------------------------|----------|---------------|--|--|--|--|
| CATEGORY | NATIONAL | BIG 12 | | | | |
| Team Rankings — +23.17 | 13th | 3rd | | | | |
| Adj. Offensive Eff. — 124.5 | 5th | 1st | | | | |
| Adj. Defensive Eff. — 101.4 | 75th | 11th | | | | |

| LARGEST | T LEADS | & [| DEFIC | CITS | |
|------------------|---------------------------|-----|-------|---------|---------|
| | W/L | HAL | FTIME | LARGEST | LARGES |
| | SCORE | MA | RGIN | LEAD | DEFICIT |
| vs. Auburn | W, 88-82 | -9 | 34-43 | +6 | -9 |
| JOHN BROWN | W , 96-70 | +13 | 47-34 | +31 | -3 |
| GARDNER-WEBE | W, 77-62 | +6 | 40-34 | +16 | -3 |
| KANSAS CITY | W, 99-61 | +18 | 51-34 | +39 | -1 |
| vs. Oregon State | w, 88-72 | +18 | 44-26 | +19 | - |
| vs. Florida | W, 95-91 | 0 | 41-41 | +11 | -7 |
| NICHOLLS | W, 108-70 | +25 | 50-25 | +41 | _ |
| NORTHWESTERN S | | +26 | 40-14 | +51 | _ |
| SETON HALL | W, 78-60 | +10 | 42-32 | +18 | -2 |
| vs. Michigan St. | L, 88-64 | -28 | 17-45 | _ | -30 |
| vs. Duke | L, 70-78 | -2 | 32-34 | +6 | -13 |
| MISS. VALLEY | W, 107-48 | +30 | 50-20 | +59 | _ |
| CORNELL | W, 98-79 | +16 | 58-42 | +19 | -1 |
| at Ok. State | W, 75-70 ⁰ | +4 | 31-27 | +6 | -4 |
| BYU | W, 81-72 | -6 | 33-39 | +11 | -9 |
| CINCINNATI | W, 62-59 | 0 | 27-27 | +9 | -7 |
| at Kansas State | L, 68-64 ^{0T} | +5 | 31-26 | +8 | -4 |
| at Texas | L, 73-75 | -1 | 41-42 | +6 | -8 |
| TCU | L, 102-105 ³⁰⁷ | +5 | 40-35 | +10 | -5 |
| at UCF | W, 77-69 | -6 | 32-38 | +9 | -10 |
| IOWA STATE | W, 70-68 | +12 | 40-28 | +15 | -7 |
| TEXAS TECH | W, 79-73 | + 1 | 36-35 | +15 | -6 |
| at Kansas | L, 64-61 | -6 | 28-34 | +2 | -13 |
| OKLAHOMA | W, 79-62 | +13 | 40-27 | +21 | -3 |
| at West Virginia | W, 94-81 | +8 | 42-34 | +22 | -3 |
| at BYU | L, 71-78 | -5 | 37-42 | +9 | -9 |
| HOUSTON | L, 76-82 ^{0T} | -16 | 25-41 | +2 | -17 |
| at TCU | W, 62-54 | +2 | 25-23 | +18 | -4 |
| KANSAS | W, 82-74 | + 1 | | +13 | -5 |
| TEXAS | W, 93-85 | -8 | 40-48 | +12 | -14 |
| at Texas Tech | _ | _ | | - | - |

| GAME TR | ENDS | | | |
|-------------------|-----------------------|-------------------|-------------------|-----------------|
| | W/L | TIME | TIME | TIME |
| | SCORE | LEADING | TRAILING | TIED |
| vs. Auburn | W, 88-82 | 11:08 | 25:20 | 3:32 |
| JOHN BROWN | W, 96-70 | 37:09 | 2:40 | 0:11 |
| GARDNER-WEBB | W, 77-62 | 32:31 | 5:34 | 1:55 |
| KANSAS CITY | W, 99-61 | 39:31 | 0:09 | 0:20 |
| vs. Oregon State | W, 88-72 | 39:21 | 0:00 | 0:39 |
| vs. Florida | W, 95-91 | 30:39 | 6:31 | 2:50 |
| NICHOLLS | W, 95-91 W, 108-70 | 39:39 | 0:00 | 0:21 |
| NWST | W, 106-70 W, 91-40 | 39:27 | 0:00 | 0:21 |
| SETON HALL | W, 31-40 W, 78-60 | 38:10 | 0:54 | 0:56 |
| vs. Michigan St. | L. 64-88 | 0:00 | 39:18 | 0:42 |
| vo. micingan oc. | L, 04-00 | 0.00 | 00.10 | 0.72 |
| vs. Duke | L. 70-78 | 8:45 | 27:21 | 3:54 |
| MISS. VALLEY | W, 107-48 | 39:14 | 0:00 | 0:46 |
| CORNELL | W, 98-79 | 38:26 | 0:46 | 0:12 |
| at Oklahoma State | e W, 31-27 | 23:37 | 11:02 | 5:21 |
| BYU | W, 81-72 | 18:28 | 18:56 | 2:36 |
| | | | | |
| CINCINNATI | W, 62-59 | 17:16 | 17:34 | 5:10 |
| at Kansas State | L, 68-64 | 36:29 | 4:09 | 4:23 |
| at Texas | L, 73-75 | 14:22 | 19:09 | 6:29 |
| TCU | L,102-105 | 31:49 | 14:49 | 9:38 |
| at UCF | W, 77-69 | 6:42 | 30:58 | 3:20 |
| IOWA STATE | W, 70-68 | 29:52 | 8:18 | 1:50 |
| TEXAS TECH | W, 79-73 | 24:44 | 9:32 | 5:44 |
| at Kansas | L, 61-64 | 0:17 | 38:36 | 1:07 |
| OKLAHOMA | W, 79-62 | 35:50 | 2:07 | 2:03 |
| at West Virginia | W, 94-81 | 34:05 | 3:41 | 2:14 |
| at BYU | L. 71-78 | 14:31 | 22:59 | 2:30 |
| HOUSTON | L, 71-76 L. 76-82 | 0:24 | 41:44 | 3:52 |
| at TCU | W. 62-54 | 33:20 | 4:00 | 2:40 |
| KANSAS | W, 02-34 W, 82-74 | 26:52 | 7:04 | 6:04 |
| TEXAS | W, 02-74 W, 93-85 | 6:50 | 32:04 | 1:06 |
| ILANO | 11, 00-00 | 0.00 | 02.04 | 1.00 |
| at Texas Tech | - | - | - | - |
| TOTAL | | 759:28 (61.8%) | 394:15 (32.1%) | 80:58 (6.6%) |

DOWNED BY TEXAS AT THE HORN

- Texas' Tyrese Hunter hit a shot at the buzzer to beat the Bears 75-73, handing BU consecutive losses in Austin for the first time since 2014 and 15.
- Ja'Kobe Walter had game highs in points (22) and rebounds (7), while recording his sixth 20-point game of the season.
- After Texas started the game 9-for-11 from three in the first half, Baylor held Texas to 0-for-8 from deep in the second half.
- Baylor shot .800 from the free throw line, tied for it's second-best free throw percentage of the season.

FIRST BIG 12 LOSS OF THE SEASON AT KANSAS STATE

- Kansas State closed the game on a 9-0 run in overtime to hand BU its first Big 12 loss of the season and its thirdstraight against the WIldcats.
- The Bears shot season-lows from the field (.329) and the free throw line (.563).
- BU pulled down a season-high 32 offensive rebounds.
- 47 total rebounds were BU's most since grabbing a season-high 51 against Northwestern State (12/2/23).

BEARS PULL OUT A TIGHT ONE AGAINST CINCY

- Despite their season-low scoring output, the Bears held off a late comeback attempt by Cincinnati 62-59 to remain unbeaten in the league.
- The Bears and Bearcats were tied 27-27 at the half, improving to 12-0 on the season when tied or leading at the half.
- Baylor improved to 3-0 in conference play for the fourth time in the last five years.
- · Langston Love led the way with 11 first-half points, while Ja'Kobe Walter scored all 14 of his points in the second half.

BIG 12 BATTLE BETWEEN BYU AND BAYLOR GOES TO THE BEARS

- BU overcame a nine-point second-half deficit to win its fourth conference home-opener in the last five years.
- Baylor shot 43.1 percent in the game but was 14-of-27 in the second half for a 51.9 percent.
- Jalen Bridges had a game-high and season-best 25 points on 7-of-14 shooting, with five rebounds and two
 assists in 36 minutes.
- Ja'Kobe Walter had 16 points with two rebounds in 30 minutes. He has scored in double figures in 11 of his 15 collegiate games.

SURVIVED IN STILLWATER

- BU outlasted a fiesty Oklahoma State squad 75-70 in overtime for its ninth-straight win at Gallagher-Iba Arena.
- Despite only hitting two three-pointers, the nation's leading 3-point shooting team out-rebounded the Pokes on the
 offensive glass 16-5, giving them a 12-6 advantage in second-chance points.
- The win was Baylor's first overtime victory since it won 66-64 in Stillwater on Feb 21, 2022.
- Yves Missi recorded his fourth double-double of the season, the most by a BU player since Freddie Gillespie had 10 in 2019-20.

HOME SWEET HOME

- BU opened Foster Pavilion with a 58-point first half, the most points in a half for BU since scoring 61 in the first half against Mississippi Valley in the season opener last year.
- Ja'Kobe Walter had a game-high 23 points, his second-straight 20-point outing of the season (5th overall). BU
 improved to 5-0 when he scores 20+.
- Yves Missi scored a career-high 16 points on a perfect 8-of-8 shooting night, becoming he first BU player since Flo Thamba in 2021 to shoot 1.000 taking at least eight shots.

SHOOTING THE LIGHTS OUT

- Baylor started the game on a 20-0 run its longest run since a 24-0 spurt against MVSU in the season opener last year.
- BU set a new program record for field-goal percentage in a game (.672).
- The Bears 59-point win tied for the fifth-largest in program history and was its largest since a 64-point win against Mississippi Valley last season.
- 19 three-pointers are the second-most in program history and the most BU has ever made in a game at the Ferrell Center. The program record is 20 three-pointers set 2/14/1995 at TCU.
- Ja'Kobe Walter had a team-high 26 points with a career-high 5 assists.

DOWNED BY THE BLUE DEVILS

- Baylor dropped to 9-2 on the season and 3-3 in Madison Square Garden
- Baylor's 12-0 run in the first half was its second longest of the year and its longest since a 13-0 run against John Brown on Nov. 11.
- With 11 points and 10 rebounds, Yves Missi recorded his third double-double of the season, the most in a single-season by a Baylor player since James Akinjo had 3 in 2021-22.
- With his team-high 17 points, Dennis scored in double figures for the 58th time in his last 60 games.
 Dennis pulled down a season-high 7 rebounds.

STUMBLE VS. SPARTY

- BU allowed Michigan State to shoot .633, Baylor's highest opponent FG % allowed since Oklahoma shot .661 from the field on Feb. 26, 2005.
- Baylor failed to take the lead at any point in the game for the first time since Dec. 2, 2018 at Kansas State, snapping a 164 game streak.
- The Bears scored just 17 points in the first half, its fewest since it scored 15 against Wichita State on 12/1/2018.
- RayJ Dennis scored in double figures for the eighth time at Baylor and the 57th time in the last 60 games.

400 WINS AT FERRELL

- With a 78-60 win over Seton Hall in the Big East-Big 12 Battle BU recorded its 400th- all-time win at the famed Ferrell Center.
- BU Improved to a league-best 14-4 in Conference Challenges, and 3-1 in the Big East-Big 12 Battle.
- Baylor is second in the nation and improved to 26-3 when faced with a rest disadvantage.
- RayJ Dennis had a team-high 17 points, with seven assists and five rebounds in 36 minutes.

LOCKED DOWN THE DEMONS

- BU limited Northwestern State to just 14 first-half points, the second-fewest allowed in a half by BU in the Big 12 era (1996-97).
- 40 points were Baylor's fewest allowed since holding No. 6 Villanova to 36 on 12/12/21.
- BU's 51-point win tied for the 12th widest margin of victory in program history and the largest since beating Mississippi Valley by 64 in the season opener last season.
- BU improved to 45-1 under Drew when holding teams under 50 points.
- Yves Missi recorded his second career double-double with 13 points and 10 rebounds, Baylor's third double-double this season.

CRUSHED THE COLONELS

- BU's 108 points were its most since scoring 117 in the season opener against MVSU last year in the season opener.
- Baylor allowed zero second-chance points for the first time since Jan. 4, 2022 when they held Oklahoma scoreless in that category.
- BU's 25 assists were its most since it had 26 against Texas Tech last season (2/4/23).
- Baylor finished the month of November with an undefeated record for the third time in the last four seasons.
- The Bears won seven games in November for the third time in school history (2021 & 2016).

GIVING THANKS FOR ANOTHER REGULAR-SEASON TOURNEY TITLE

- With a win over Florida, BU won it's fifth regular-season tournament title in it's last six opportunities.
- BU improved to 20-11 against SEC opponents during the Drew era, including 15-7 since 2012-13, and six of the last seven games.
- RayJ Dennis took home tournament MVP Honors highlighted by his 24 points and 8 assists against the Gators.
- Jalen Bridges hit five threes and averaged 18.5 points in two games to join Dennis and Ja'Kobe Walter on the all-tournament team.
- Walter averaged 17.5 points per game, including 11 against the Gators in the championship game.

BEARS BEAT THE BEAVERS AT BARCLAYS

- BU improved to 5-0 to start a season for the fourth time in the last six years.
- Ja'Kobe Walter has the most points by a freshman through five games in the Scott Drew Era (96).
- Yves Missi recorded his career-first double-double, BU's first since Flo Thamba had 12 points and 12 rebounds
 against Texas last season (2/25/23).
- Missi's 14 rebounds are the most by a Baylor player since Mark Vital had 15 vs. Oklahoma State on March 12, 2021.

CRUISING PAST THE 'ROOS

- Jayden Nunn scored 14-straight first-half points en route to a season-high 25 to lead the Bears past Kansas City
- Ja'Kobe Walter poured in 23 for his second 20-point game of the season.
- It marked the first game with two 20-point scorers for BU since Adam Flagler and Keyonte George did it at Kansas 2(18)23
- RayJ Dennis scored 11 points and dished out 8 assists to reach 500 career assists.
- Baylor improved to 4-0 for the fourth time in the last six seasons.

FINDING OTHER WAYS TO WIN

- Despite snapping a streak of 1,032 straight games with at least one 3-pointer, the Bears found a way to win a 77-62 contest against Gardner-Webb.
- Baylor also snapped a streak of 181-straight games of making 2-plus three-pointers.
- Ja'Kobe Walter had a team-high 14-points to lead the Bears for a second time in three games.
- Yves Missi established a career high in points (11), blocks (5) and rebounds (8).

| | | ME 31 — TEXAS TE |
|--|---|---|
| DOUBLE-FIGUR | E GAM | ES |
| POINTS | 23-24 | CAREER |
| RayJ Dennis | 22 | 99 (22 at BU) |
| Jalen Bridges | 18 | 52 (37 at BU) |
| Jayden Nunn | 14 | 39 (14 at BU) |
| J. Tchamwa Tchatchoua | 1 | 20 (19 at BU) |
| Caleb Lohner | 1 | 19 (3 at BU) |
| Langston Love | 14 | 24 |
| Ja'Kobe Walter | 21 | 21 |
| Yves Missi | 19 | 19 |
| Josh Ojianwuna | 3 | 5 |
| REBOUNDS | 23-24 | CAREER |
| Caleb Lohner | 0 | 11 (1 at BU) |
| J. Tchamwa Tchatchoua | 0 | 11 (9 at BU) |
| Jalen Bridges | 1 | 6 (2 at BU) |
| Yves Missi | 5 | 5 |
| RayJ Dennis | 0 | 4 (0 at BU) |
| Josh Ojianwuna | 1 | 2 |
| Langston Love | 1 | 1 |
| ASSISTS | 23-24 | CAREER |
| RayJ Dennis | 3 | 5 (3 at BU) |
| DOUBLE-DOUBLES | 23-24 | CAREER |
| RayJ Dennis | 3 | 8 (3 at BU) |
| J. Tchamwa Tchatchoua | 0 | 5 (4 at BU) |
| Yves Missi | 4 | 4 |
| Jalen Bridges | | |
| Caleb Lohner | 1 | 4 (2 at BU) |
| | 1 0 | 4 (2 at BU) 2 (0 at BU) |
| | | |
| | 0 | 2 (0 at BU) |
| Josh Ojianwuna | 0 | 2 (O at BU) 1 |
| Josh Ojianwuna Langston Love 20+ POINTS | 0 0 1 | 2 (0 at BU) 1 1 |
| Josh Ojianwuna Langston Love 20+ POINTS RayJ Dennis | 0 0 1 23-24 | 2 (O at BU) 1 1 CAREER |
| Josh Ojianwuna Langston Love 20+ POINTS RayJ Dennis Jalen Bridges | 0 0 1 23-24 | 2 (O at BU) 1 1 CAREER 25 (4 at BU) |
| Josh Ojianwuna Langston Love 20+ POINTS RayJ Dennis Jalen Bridges | 0 0 1 23-24 4 3 | 2 (O at BU) 1 1 CAREER 25 (4 at BU) 7 (5 at BU) |
| Josh Ojianwuna Langston Love 20+ POINTS RayJ Dennis Jalen Bridges Ja'Kobe Walter Jayden Nunn | 0 0 1 23-24 4 3 8 | 2 (O at BU) 1 1 1 CAREER 25 (4 at BU) 7 (5 at BU) 8 |
| Josh Ojianwuna Langston Love 20+ POINTS RayJ Dennis Jalen Bridges Ja'Kobe Walter | 0 0 1 23-24 4 3 8 3 | 2 (0 at BU) 1 1 CAREER 25 (4 at BU) 7 (5 at BU) 8 7 (3 at BU) |
| Josh Ojianwuna Langston Love 20+ POINTS RayJ Dennis Jalen Bridges Ja'Kobe Walter Jayden Nunn Langston Love | 0 0 1 23-24 4 3 8 3 3 | 2 (0 at BU) 1 1 1 CAREER 25 (4 at BU) 7 (5 at BU) 8 7 (3 at BU) 4 |

PARTICIPATION

CAREER STARTS

| 139 RayJ Dei | nnis (30 at BU) |
|--------------|-----------------|
|--------------|-----------------|

116 Jalen Bridges (64 at BU)

94 Jayden Nunn (30 at BU)

45 Caleb Lohner (0 at BU)

30 Ja'Kobe Walter

27 Yves Missi

13 Jonathan Tchamwa Tchatchoua (2 at BU)

2 Langston Love

Josh Ojianwuna

CAREER GAMES PLAYED (NCAA)

159 RayJ Dennis (30 at BU)

126 Caleb Lohner (64 at BU)

125 Jalen Bridges (64 at BU)

112 Jonathan Tchamwa Tchatchoua (82 at BU)

96 Jayden Nunn (30 at BU)

59 Josh Ojianwuna

53 Langston Love

30 Ja'Kobe Walter

29 Miro Little

29 Yves Missi

17 Austin Sacks

SPECIALTY STATISTICS

[PP - Paint; POT - Turnovers; 2nd - Second chance; BP - Bench]

| | [BAYLOR-C | | T] | 2. 20 |
|--------------------|-----------|-------|-------|-------|
| OPPONENT | PP | POT | 2ND | BP |
| vs. Auburn | 32-34 | 18-16 | 17-12 | 25-39 |
| John Brown | 66-28 | 25-16 | 18-16 | 52-15 |
| Gardner-Webb | 48-34 | 13-11 | 14-4 | 29-19 |
| Kansas City | 30-36 | 14-19 | 7-11 | 26-20 |
| vs. Oregon State | 52-38 | 25-7 | 9-2 | 21-24 |
| vs. Florida | 26-38 | 13-21 | 14-16 | 26-14 |
| Nicholls | 42-28 | 15-2 | 11-0 | 62-27 |
| Northwestern State | 36-18 | 32-6 | 17-3 | 29-13 |
| Seton Hall | 28-34 | 17-14 | 16-7 | 19-9 |
| vs. Michigan State | 28-42 | 22-29 | 6-15 | 19-35 |
| vs. Duke | 32-36 | 12-13 | 15-7 | 13-4 |
| Mississippi Valley | 40-20 | 28-6 | 13-4 | 49-18 |
| Cornell | 40-40 | 12-14 | 15-6 | 23-42 |
| at Oklahoma State | 50-36 | 10-11 | 12-6 | 23-6 |
| BYU | 22-34 | 18-4 | 6-5 | 19-26 |
| Cincinnati | 26-32 | 11-11 | 9-14 | 25-9 |
| at Kansas State | 38-28 | 14-11 | 18-9 | 22-14 |
| at Texas | 20-28 | 7-8 | 7-12 | 10-12 |
| TCU | 50-42 | 11-16 | 12-13 | 22-43 |
| at UCF | 30-16 | 14-6 | 15-11 | 32-18 |
| Iowa State | 12-20 | 13-26 | 16-12 | 9-16 |
| Texas Tech | 36-20 | 16-11 | 6-2 | 12-18 |
| at Kansas | 22-30 | 5-17 | 15-4 | 3-3 |
| Oklahoma | 28-20 | 22-6 | 13-3 | 5-22 |
| at West Virginia | 30-36 | 20-12 | 22-14 | 30-36 |
| at BYU | 38-30 | 14-15 | 4-20 | 15-26 |
| Houston | 24-32 | 7-21 | 14-9 | 2-12 |
| at TCU | 22-20 | 9-22 | 11-8 | 1-8 |
| Kansas | 36-46 | 12-17 | 11-9 | 8-10 |
| Texas | 26-22 | 7-22 | 7-9 | 15-24 |
| at Texas Tech | - | - | - | - |
| BAYLOR TOTAL | 1,010 | 456 | 371 | 646 |
| Baylor Average | 33.7 | 15.2 | 12.4 | 21.5 |
| OPP TOTAL | 878 | 410 | 263 | 582 |
| Opp Average | 29.3 | 13.7 | 8.8 | 19.4 |
| | | | | |

| RUN TRACKER | | |
|--------------------|--------|---------|
| GAME | BAYLOR | OPPONEN |
| vs. Auburn | 11-0 | 7-0 |
| John Brown | 13-0 | 6-0 |
| Gardner-Webb | 8-0 | 7-0 |
| Kansas City | 11-0 | 5-0 |
| vs. Oregon State | 8-0 | 6-0 |
| vs. Florida | 10-0 | 7-0 |
| Nicholls | 9-0 | 5-0 |
| Northwestern State | 11-0 | 5-0 |
| Seton Hall | 10-0 | 7-0 |
| vs. Michigan State | 9-0 | 13-0 |
| vs. Duke | 12-0 | 9-0 |
| Mississippi Valley | 20-0 | 5-0 |
| Cornell | 13-0 | 15-0 |
| Oklahoma State | 6-0 | 7-0 |
| BYU | 10-0 | 6-0 |
| Cincinnati | 13-0 | 7-0 |
| at Kansas State | 9-0 | 9-0 |
| at Texas | 6-0 | 8-0 |
| TCU | 7-0 | 7-0 |
| at UCF | 7-0 | 11-0 |
| Iowa State | 12-0 | 20-0 |
| Texas Tech | 13-0 | 7-0 |
| at Kansas | 8-0 | 9-0 |
| Oklahoma | 9-0 | 5-0 |
| at West Virginia | 8-0 | 6-0 |
| at BYU | 8-0 | 8-0 |
| Houston | 12-0 | 10-0 |
| at TCU | 10-0 | 8-0 |
| Kansas | 8-0 | 6-0 |
| Texas | 11-0 | 6-0 |
| of Towns Tools | | |

at Texas Tech

CAUGHT THE TIGERS BY THE TAIL

- Trailing by 9 at the half and 6 with 6-minutes to play, BU used a 13-2 run over the next five minutes to take control of the game and open the season with a win against a power conference opponent for the first time since Colorado in 2013.
- BU improved to 19-2 in season openers under **Scott Drew** (five-straight wins).
- Five-star freshman Ja'Kobe Walter burst out of the gates with 28-points, the most by a freshman in a debut in program history.
- Walter is one of four freshman in Big 12 history to score at least 28 points in his debut, and the only one to do it
 against a power conference opponent.
- Walter went a perfect 10-for-10 from the free throw line making him the ninth different player in program history to shoot 1.000 percent from the line [min. 10 attempts]

ELEVEN CONSECUTIVE POSTSEASON BERTHS

- Baylor is on a school-record streak of 11-consecutive postseason berths and has appeared in 14 of the last 15
 postseasons. BU made seven postseason appearances in the program's 97 seasons prior to the Scott Drew era.
- Baylor is 1 of 8 teams to appear in every postseason since 2012, joining Gonzaga, Iona, Kansas, Michigan State, Oregon, Saint Mary's and Virginia.
- BU earned NCAA bids in 2012, 2014, 2015, 2016, 2017, 2019, 2021, 2022, and 2023 and NIT bids in 2013 and 2018.
- Baylor has appeared in 13 of 14 postseasons since 2008. Prior to that, Baylor's only postseason berths were in 1946 (NCAA), 1948 (NCAA), 1950 (NCAA), 1987 (NIT), 1988 (NCAA), 1990 (NIT) and 2001 (NIT).

THREE-STRAIGHT TOP-THREE SEEDS

- Last season, Baylor earned its third-straight top-three seed for a third-straight NCAA Tournament joining Kansas, and Gonzaga as the only four teams to accomplish that.
- 2023 marked the fourth time BU has earned a No. 3 seed after also doing it in 2010, 2012, 2015 and 2017.
- Baylor has earned a top-3 seed in 7 of the last 13 NCAA Tournaments.
- BU is 17-6 in NCAAT games as the higher seed, but 2021 was the first time as a higher seed after the Sweet 16.
- BU is 3-5 in NCAAT games as the lower/same seed, though four of those five losses were to top-2 seeds.

A TOP-25 STAPLE

- BU has now been ranked in 89 of the last 90 AP Polls.
- Ranked in the AP Top-25 for 27-straight weeks, Baylor has the eighth-longest active streak in the country and the third-longest in the Big 12 Conference. (Houston 82, Kansas 61).
- Ranked as high as No. 6 this year, The Bears have now been ranked in the top-10 for a fifth-straight year, one of
 just four programs (Duke, Gonzaga and Kansas) to accomplish that feat.
- BU spent a school-record 54 weeks in the AP Top-10 from Dec. 16, 2019-Dec. 5, 2022.
- Baylor set a school-record streak of 65-straight weeks ranked in the AP Top 25 (previous record was 25). The streak lasted from Nov. 5, 2019 to Jan 9, 2023 (1,161 Days).

THE BIG 12'S MOST WINS IN CONFERENCE CHALLENGES

- Baylor is 14-4 in conference challenges 8-2 in Big 12/SEC Challenge, 3-1 in Big 12/Pac-12, 3-1 in Big 12/Big East.
- Baylor's 14-4 record in conference challenges (Big 12-Big East, Big 12/SEC, Big 12/Pac-12) is best in the Big 12, followed by Kansas at 12-7, OSU at 11-8, Iowa State at 10-8, Texas Tech at 10-9, OU at 10-9, Texas at 8-9, TCU at 7-7, K-State at 7-11 and WVU at 5-10.

SUCCESS IN TOURNAMENTS

- Baylor is 42-13 in regular-season tournaments during the Drew era, including titles in 4 of the last 5 tournaments.
- BU is 29-5 in its eight regular-season tournaments since 2013-14, going 3-1, 3-1, 3-1, 4-0, 4-0, 3-1, 3-0, 3-0, 1-1 and 2-0.
- BU advanced to championship games in the 2007 Paradise Jam (won), 2008 76 Classic (lost), 2011 Las Vegas
 Classic (won), 2013 Maui Invitational (lost), 2014 Las Vegas Invitational (lost), 2016 Battle 4 Atlantis (won), 2017
 Hall of Fame Classic (won), 2019 Myrtle Beach Invitational (won) and 2021 Battle 4 Atlantis (won).
- Baylor has won seven regular-season tournament titles under Drew 2023 NIT Season Tip-Off, 2021 Battle 4
 Atlantis, 2019 Myrtle Beach Invitational, 2017 Hall of Fame Classic, 2016 Battle 4 Atlantis, 2011 Las Vegas
 Classic and 2007 Paradise Jam.

RANKED IN EVERY AP TOP 25 SPOT IN LAST SEVEN YEARS

- Baylor has been ranked in every AP Top 25 spot at some point in the last seven years (since March 2, 2015).
- The Bears were ranked in every AP Top 10 spot at some point over the last three seasons (since Dec. 6, 2021).

| KANK-LASI IIME | KANK - LAST TIME |
|------------------------|------------------------|
| No. 1 – Jan. 10, 2022 | No. 14 – Jan. 8, 2024 |
| No. 2 - Dec. 6, 2021 | No. 15 – Feb. 26, 2024 |
| No. 3 – March 7, 2022 | No. 16 - Oct. 21, 2019 |
| No. 4 – March 14, 2022 | No. 17 - Dec. 25, 2023 |
| No. 5 – Nov. 14, 2022 | No. 18 – Jan. 29, 2024 |
| No. 6 – Dec. 11, 2023 | No. 19 – Nov. 29, 2019 |
| No. 7 – Feb. 27, 2023 | No. 20 – Oct. 16, 2023 |
| No. 8 – Jan. 31, 2022 | No. 21 – Jan. 16, 2023 |
| No. 9 – Jan. 15, 2024 | No. 22 – Nov. 20, 2017 |
| No. 10 – Dec. 19, 2023 | No. 23 – Dec. 4, 2017 |
| No. 11 – March 4, 2024 | No. 24 – Nov. 18, 2019 |
| No. 12 – Feb. 12, 2024 | No. 25 – Nov. 13, 2017 |
| No. 13 – Feb. 5, 2024 | |

SCOTT DREW COACHING TREE

- Four current Division I head coaches took their first DI head coaching jobs after stints on Scott Drew's BU staff.
- Jerome Tang is in his second year as head coach at Kansas State. He was a member of Drew's original Baylor staff in 2003-04 and spent 19 years with Drew.
- Grant McCasland is in his first season as head coach at Texas Tech. He spent five years as a Baylor assistant before taking over as Arkansas State head coach for one season in 2016-17.
- Matthew Driscoll is in his 15th season as head coach at North Florida after six seasons as a Baylor assistant.
- Paul Mills is in his first season as head coach at Wichita State. He was a member of Drew's original Baylor staff in 2003-04 and spent 14 years with Drew, the final eight as an assistant coach.
- All four former assistants have led their teams to NCAA Tournaments Driscoll led UNF to the 2015 NCAA
 Tournament, while McCasland took UNT to the 2021 Second Round and Mills took ORU to the 2021 Sweet 16.
- Additionally, McCasland led North Texas to the NIT Championship in 2023, prior to leaving for Texas Tech.
- Drew is 1-3 all time when facing a former assistant as a head coach.

PROTECTING HALFTIME LEADS

- Baylor is 129-15 when leading at halftime since the start of 2017-18.
- Baylor has won 90% of its games (246-28) when leading at the half in the last 10+ seasons ... 18-2 in 2023-24, 19-5 in 2022-23 20-3 in 2021-22, 24-0 in 2020-21, 21-2 in 2019-20, 15-3 in 2018-19, 15-0 in 2017-18, 18-3 in 2016-17, 18-2 in 2015-16, 21-7 in 2014-15, 18-2 in 2013-14, 17-1 in 2012-13 and 26-1 in 2011-12.
- BU has won 43% of games in which it's been tied or trailing at the half since 2011-12, going 69-93 in those.

SECOND-MOST WINS AMONG BIG 12 TEAMS IN LAST 13 YEARS

- Baylor's 317-125 record since 2011-12 trails only Kansas (354-94) among Big 12 teams.
- Houston (311-121) is third, Cincinnati (299-132) is fourth, BYU (297-140) is fifth, Iowa State (261-168) is sixth,
 Texas (259-175) is seventh, West Virginia (253-182) is eighth, Kansas State (249-181) is ninth, Oklahoma (249-171) is 10th, Texas Tech (241-183) is 11th, Oklahoma St. (229-194) is 12th, TCU (227-201) is 13th and UCF (225-177) is 14th.
- Baylor has averaged 24.6 wins per season over the last 11 seasons since 2011-12.

NON-CONFERENCE HIGHLIGHTS

- Baylor is 14-3 against the Big East during the Drew era.
- The Bears are 20-11 against the SEC during the Drew era, including 15-7 since 2012-13.
- Baylor is 5-0 against Big Ten teams since 2016 with two wins over Michigan State and Wisconsin, along with a win over Illinois.
- The Bears are 11-1 against their last 12 Pac 12 opponents, with wins in each of their last 6 meetings against teams from out west.
- Drew is 6-6 against the ACC since BU's first year without scholarship restrictions in 2007-08.

POINT GUARDS THRIVE IN DREW'S SYSTEM

- Twelve of Baylor's 13 starting point guards during the **Scott Drew** era have earned All-Big 12 recognition.
- Baylor's starting point guard has earned All-Big 12 recognition in 17 of 18 seasons since 2004-05.
- Adam Flagler (2023), James Akinjo (2022), Jared Butler (2019, 2020, 2021), Davion Mitchell (2020, 2021),
 Makai Mason (2019), Manu Lecomte (2017, 2018), Lester Medford (2016), Kenny Chery (2014, 2015), Pierre Jackson (2012, 2013), Tweety Carter (2010), Curtis Jerrells (2007, 2008, 2009) and Aaron Bruce (2005, 2006, 2007) have earned All-Big 12 recognition.

54 PRO PLAYERS IN DREW ERA

- In Scott Drew's 20 years at Baylor, 54 of his players have gone on to professional careers.
- Eight Bears are currently on NBA rosters Kendall Brown (Pacers), Jared Butler (Wizards), Keyonte George (Jazz), Davion Mitchell (Kings), Royce O'Neale (Nets), Taurean Prince (Lakers), Jeremy Sochan (Spurs) and Ishmail Wainright (Trail Blazers).
- In addition to the eight current NBA players, eight more of Drew's former players have played in the NBA (most recent team) Quincy Acy (Raptors), Freddie Gillespie (Raptors), Pierre Jackson (Mavs), Cory Jefferson (Suns), Perry Jones III (Thunder), Quincy Miller (Kings), Johnathan Motley (Clippers) and Ekpe Udoh (Jazz).
- With his selection to the rookie team in the Rising Stars Challenge in 2023, Jeremy Sochan became the first
 player in program history to be a participant in the NBA's All-Star Weekend.

HISTORY OF DEVELOPMENT WITH REDSHIRTS

- Baylor has a track record of success when redshirting players. Adam Flagler, Davion Mitchell, MaCio Teague, Freddie Gillespie, Mark Vital, Ekpe Udoh, Johnathan Motley, Cory Jefferson, Brady Heslip, Jo Lual-Acuil Jr., Manu Lecomte have all gone on to professional careers after redshirting.
- Jonathan Tchamwa Tchatchoua redshirted in 2019-20 while sitting out to satisfy NCAA transfer rules,
 Langston Love redshirted during the 2021-22 season and freshman Omar Adegbola has elected to use a redshirt year in 2023-24.

DUNKS

BAYLOR 95 OPPONENT 73

- 48 Yves Missi
- 21 Josh Ojianwuna
- 12 Jalen Bridges
 - Caleb Lohner
- Ja'Kobe Walter
- RayJ Dennis
- 2 Langston Love
- Miro Little
- Dantwan Grimes

| A | SSISTS | | | | |
|-----|------------------|---------|----|-------|-----|
| SEA | SON LEADERS | | | | |
| | PLAYER | SEASON | GP | AVG | AST |
| 1. | Nelson Haggerty | 1994-95 | 28 | 10.14 | 284 |
| 2. | Pierre Jackson | 2012-13 | 36 | 7.08 | 255 |
| 3. | Pierre Jackson | 2011-12 | 38 | 5.87 | 223 |
| 4. | Lester Medford | 2015-16 | 34 | 6.53 | 222 |
| 5. | RayJ Dennis | 2023-24 | 30 | 6.77 | 203 |
| 6. | Curtis Jerrells | 2008-09 | 39 | 4.92 | 192 |
| 7. | Nelson Haggerty | 1992-93 | 26 | 7.27 | 189 |
| 8. | Tweety Carter | 2009-10 | 32 | 5.88 | 188 |
| 9. | James Akinjo | 2021-22 | 32 | 5.78 | 185 |
| 10. | Micheal Williams | 1987-88 | 34 | 5.35 | 182 |
| 11. | Kenny Chery | 2013-14 | 37 | 4.70 | 174 |
| 12. | DeMarcus Minor | 1999-00 | 29 | 5.83 | 169 |
| 1 | | | | | |

ASSISTS PER GAME

| no. | 010101 | VIAIT. | | | |
|-----|------------------------|-------------|---------|-----|-------|
| SE/ | SON LEADERS | MINIMUM 100 | ASSISTS | | |
| | PLAYER | SEASON | GP | AST | AVG |
| 1. | Nelson Haggerty | 1994-95 | 28 | 284 | 10.14 |
| 2. | Nelson Haggerty | 1993-94 | 22 | 161 | 7.32 |
| 3. | Nelson Haggerty | 1992-93 | 26 | 189 | 7.27 |
| 4. | Pierre Jackson | 2012-13 | 36 | 255 | 7.08 |
| 5. | RayJ Dennis | 2023-24 | 30 | 203 | 6.77 |
| 5. | Lester Medford | 2015-16 | 34 | 222 | 6.53 |
| 6. | Vinnie Johnson | 1978-79 | 25 | 159 | 6.11 |
| 7. | Vinnie Johnson | 1977-78 | 25 | 149 | 5.96 |
| 8. | Tweety Carter | 2009-10 | 32 | 188 | 5.88 |
| 9. | Pierre Jackson | 2011-12 | 38 | 223 | 5.86 |
| 10. | DeMarcus Minor | 1999-00 | 29 | 169 | 5.83 |
| | | | | | |

BAYLOR BASKETBALL ON THE RADIO

- Baylor basketball is aired live via the Baylor Sports Media Network from Playfly on ESPN Central Texas and Flagship station 1660AM/92.3 FM ESPN Radio (KRZI) in Waco and worldwide on Sirius/XM Radio.
- Games are broadcast by the "Voice of the Bears" John Morris, who was named NSMA 2019 Texas co-Sportscaster of the Year on Jan. 13, 2020, and Baylor Hall of Famer Pat Nunley.
- Morris is in his 40th year doing BU broadcasts (29th full-time), and Nunley is in his 43rd season as analyst.
- At 29 years together, Morris and Nunley rank in the top-5 of the longest radio duo's in men's college basketball
- All of Baylor's games can be heard live on the Internet at https://www.centexsportsfan.com.

OFFENSIVE REBOUNDING A BAYLOR STAPLE

- BU is third in the conference (21rd in the nation) in offensive rebound % (35.5%) according to KenPom.
- Baylor has ranked top-13 nationally in offensive rebounding percentage in nine of the last 10 seasons since 2013 14, including six times ranked in the nation's top-5. The Bears only cracked the top-20 once in Drew's first 10 years.
- Baylor finished ranked No. 13 nationally in 2021-22, No. 5 nationally in 2020-21, No. 8 in 2019-20, No. 2 in 2018-19, No. 9 in 2017-18, No. 3 in 2016-17, No. 4 in 2015-16, No. 1 in 2014-15 and No. 3 in 2013-14. Prior to that top-10 streak, BU's best rank was No. 16 in 2011-12.

BREAKTHROUGH IN BIG 12

- BU is 171-110 in Big 12 play in 14 seasons since 2010 after going 59-149 in the league's first 13 seasons.
- BU is 188-130 in Big 12 play in 16 seasons since 2008 after going 45-131 in the league's first 11 seasons.
- Baylor is 64-51 in Big 12 road games since 2012, second-best in the league behind only Kansas (70-45).
- BU has won 8+ Big 12 games in 13-straight seasons after winning 8+ just 3 times in the league's first 15 years.
- BU has double-digit Big 12 wins in six-straight seasons, 8 of the last 9 years and 10 of the last 14 seasons. BU
 didn't reach double-digit Big 12 wins in any of its first 13 years in the league before reaching 10+ for the first
 time in 2010.

DREW IS THIRD BIG 12 COACH TO REACH 150 CONFERENCE WINS

- Scott Drew joined Rick Barnes and Bill Self as the only coaches to reach 150 Big 12 wins on March 4, 2021 vs. OSU.
- Drew needed 136 games over 2,940 days for his first 50 Big 12 wins (50-86), 88 games over 1,821 days for his next 50 Big 12 wins (50-38) and only 77 games over 1,493 days for his next 50 Big 12 wins (50-27).

IMPRESSIVE NON-CONFERENCE NUMBERS AT HOME

- Baylor is 88-4 in its last 91 non-conference home games dating back to Dec. 12, 2012.
- Baylor is 152-16 in non-conference home games in the **Drew era**, including 123-8 since 2007-08.
- Baylor is 67-8 in home games against unranked opponents (including Big 12 play) since 2016.

GRADUATING 91 PERCENT OF SENIORS


- Since Scott Drew took over the Baylor Basketball program in 2003, 40 of 44 scholarship players who have
 played their final years of collegiate eligibility under Drew have graduated from Baylor.
- Players recruited by Drew to graduate at Baylor: Tim Bush, Patrick Fields, Aaron Bruce, Mamadou Diene, Delbert Simpson, Curtis Jerrells, Henry Dugat, Kevin Rogers, Tweety Carter, Josh Lomers, Ekpe Udoh, Fred Ellis, Quincy Acy, Anthony Jones, J'mison Morgan, A.J. Walton, Cory Jefferson, Brady Heslip, Gary Franklin, Kenny Chery, Royce O'Neale, Lester Medford, Rico Gathers, Taurean Prince, Al Freeman, Johnathan Motley, Ishmail Wainright, Manu Lecomte, Jo Lual-Acuil Jr., Nuni Omot, Jake Lindsey, King McClure, Freddie Gillespie, Devonte Bandoo, MaCio Teague, Jared Butler, Mark Vital, Flo Thamba, Matthew Mayer and Adam Flagler.

BEST IN TEXAS

- Baylor is 84-25 against in-state opponents since the start of the 2011-12 season, and the Bears have advanced deeper into postseason play than any of Texas' 23 Division I teams in five of the last ten seasons.
- BU is a combined 94-27 against Lone Star State teams over the last 14 seasons after going 10-27 against in-state teams in Scott Drew's first six seasons at Baylor (3-3 in 2023-24, 5-2 in 2022-23, 5-2 in 2021-22, 6-0 in 2020-21, 6-1 in 2019-20, 4-5 in 2018-19, 6-3 in 2017-18, 7-1 in 2016-17, 9-3 in 2015-16, 10-1 in 2014-15, 6-3 in 2013-14, 7-1 in 2012-13, 10-0 in 2011-12, 5-3 in 2010-11 and 9-1 in 2009-10).
- Additionally, 10 of the 30 NBA Draft picks from Texas colleges since 2012 have come from Baylor. Texas (seven), SMU (three), Texas Tech (three), Texas A&M (two), Houston (two), North Texas (one), TCU (one) and UT Arlington (one) have also had players selected in the last 10 NBA Drafts.

BIG 12 BOASTS SOME OF THE BEST

- The Big 12 has won two of the last three NCAA men's basketball national championships, played in three of the last four national championship games and appeared in four of the last five Final Fours.
- It's the only conference to have a representative in the title game in three of the last four seasons.
- in 2021 and 2022, The Big 12 becamse the first conference to win back-to-back national championships since the ACC in 2009 and 2010.
- 57% percent of the current Big 12 institutions have advanced to the Final Four since 2002, the highest percentage among conferences.



11 — JALEN BRIDGES

F • 6-9 • 225 • SR. • 1L FAIRMONT, W. VA. (FAIRMONT SENIOR HS / WEST VIRGINIA)

SEASON HIGHS

Points: 32 vs. Texas (3/4/24) FG: 8 vs. Texas (3/4/24)

FGA: 14 at Oklahoma State (11/6/24), vs. BYU (1/9/24)

3FG: 6 vs. Texas (3/4/24) 3FGA: 9 at Texas (1/20/24) FT: 10 vs. Texas (3/4/24) FTA: 13 vs. Texas (3/4/24)

Rebounds: 13 vs. Houston (2/24/24)

Assists: 5 vs. Florida (11/24/23), vs. Cornell (1/2/24), at UCF (1/31/24) Turnovers: 3 at Kansas (2/10/24)

Blocks: 3 vs. Seton Hall (12/5/23) Steals: 4 at TCU (2/26/24) Minutes Played: 44 vs. TCU (1/27/24)

CAREER HIGHS

Points: - 32 vs. Texas (3/4/24) FG: - 10 vs. Iowa State (3/9/23) FGA: -14, three times

3FG: - 7 vs. lowa State (3/9/23)

3FGA: - 9 vs. Texas (1/20/24)

FT: - 10 vs. Oklahoma State (1/11/22); vs. Texas (3/4/24)

FTA: - 13 vs. Texas (3/4/24)

Rebounds: - 13 vs. Houston (2/24/24)

Assists: - 5 vs. Florida (11/24/23), vs. Cornell (1/2/24), at UCF (1/31/24)

Turnovers: - 3, vs. Syracuse (3/21/21) **Blocks:** - 5 vs. Pittsburgh (11/12/21)

Steals: - 3, seven times

Minutes Played: - 48 vs. Oklahoma (2/13/21)

| MISCELLANEOUS | | |
|---------------------------|-------|-----------|
| | 23-24 | BU RECORD |
| Double-Figure Points: | 18 | 29-7 |
| 20 + Points: | 3 | 4-1 |
| 5+ Assists: | 3 | 3-0 |
| Led team in Points: | 5 | 7-2 |
| Led team in Rebounds: | 8 | 14-7 |
| Led team in Assists: | _ | 2-0 |
| Led team in Blocks: | 8 | 22-5 |
| Led team in Bench Points: | _ | _ |

BRIDGES NOTEBOOK

- Notched a new career high of 32 points on 6-of-7 shooting from three-point range to go along with nine rebounds in a win vs. UT. Bridges' .857 3-point percentage tied for the fifth best in sporgram history (3/4/24).
- Recorded his fourth career double-double and his second at Baylor with 17 points and a career-high 13 rebounds against No. 2 Houston (2/24/24).
- Transfer from West Virginia, has started 115-straight games dating back to his time at West Virginia
- Scored a game-high 15 points and pulled down a team-high 8 rebounds against BYU (2/20/24).
- Eclipsed the 1,000-career points with 12 points in a road win at UCF (1/31/24).
- Found a rythm with 25 points on 7-of-14 shooting against BYU, while also leading the Bears in rebounds (5) and blocks (1) (1/9/24)
- Buried a team-high 16 points on 4-of-8 shooting from beyond the arc against Northwestern State (12/2/23)
- Named to the NIT Season Tip-Off All-Tournament team on the heels of a 23-point, 5 assist and 3 rebound performance against Florida (11/24/23)
- Poured in a then-season high 14 points against Oregon State (11/22/23)
- Had a team-high eight rebounds to go along with 13 points in season-opening win over Auburn (11/7/23)
- BU's lone returning starter from last year's team, and only returning player who averaged more than 20-minutes per game.
- Named to the Julius Erving Preseason Top-20
- Preseason All-Big 12 Honorable Mention
- One of two players to start all 34 games for the Bears in 2022-23 (Flo Thamba)
- Led the team in rebounds (192) and blocks (35) in 2022-23
- Set a career high with 28 points on 10-of-11 shooting setting a Big 12 Tournament Record for 3-pt FG % (7-8, .875)
- Notched a team-high 18 points and pulled down 8 rebounds to lead BU past No. 8 Texas (2/25/23)
- Capped a nine-game double-figure scoring streak with a team-high 18 points against Texas Tech (2/4/23)
- Notched a double-double (10 points & 11 rebs) in return to WVU (1/11/23)
- · Was the only player to start all 33 games for the Mountaineers in 2021-22
- Named to the 2020-21 All-Big 12 Freshman Team after averaging 5.9 points and 3.6 rebounds
- Improved his free throw percentage from .714 in 2020-21 to .823 in 2021-22
- Scored 19 points and grabbed two steals in his first-career start at Oklahoma (1/2/21)
- Set career-highs with 22 points and 12 rebounds in his first career double-double vs. TCU (3/4/21)
- Led Fairmont Senior High School to four-straight state championship games, winning two
- · Captain of the Class AA Boys All-State Basketball First Team by the West Virginia Sports Writers Association
- . Won the Bill Evans Award in 2019, given annually to the state player of the year in West Virginia

| 2023-24 GAME- | | W | | | | | | | | | | | |
|--------------------|-------|----|-----|------|-----|-------|----------|----|---|---|---|---|-----|
| OPPONENT | DATE | GS | MIN | FG | 3FG | FT | OR-DR-TR | PF | Α | T | В | S | PTS |
| vs. Auburn | 11/7 | * | 31 | 4/10 | 2/6 | 3/5 | 1-7-8 | 1 | 2 | 0 | 1 | 2 | 13 |
| JOHN BROWN | 11/9 | * | 22 | 2/4 | 0/2 | 0/0 | 2-0-2 | 1 | 2 | 2 | 1 | 2 | 4 |
| GARDNER-WEBB | 11/12 | * | 23 | 1/4 | 0/0 | 0/0 | 3-2-5 | 2 | 0 | 0 | 1 | 1 | 2 |
| KANSAS CITY | 11/14 | * | 18 | 3/6 | 2/3 | 4/4 | 2-24 | 2 | 1 | 0 | 2 | 0 | 12 |
| vs. Oregon State | 11/22 | * | 25 | 6/11 | 2/4 | 0/0 | 0-2-2 | 1 | 1 | 0 | 0 | 0 | 14 |
| vs. Florida | 11/24 | * | 33 | 6/9 | 5/7 | 6/6 | 1-2-3 | 2 | 5 | 1 | 1 | 0 | 23 |
| NICHOLLS | 11/28 | * | 19 | 4/7 | 0/2 | 0/0 | 1-3-4 | 1 | 0 | 0 | 0 | 0 | 8 |
| NORTHWESTERN STATE | 12/2 | * | 23 | 6/12 | 4/8 | 0/0 | 3-5-8 | 0 | 0 | 1 | 2 | 0 | 16 |
| SETON HALL | 12/5 | * | 32 | 3/9 | 2/6 | 0/0 | 2-1-3 | 1 | 0 | 2 | 3 | 1 | 8 |
| vs. Michigan State | 12/16 | * | 25 | 2/5 | 1/3 | 0/0 | 1-2-3 | 2 | 0 | 1 | 0 | 1 | 5 |
| vs. Duke | 12/20 | * | 31 | 4/6 | 2/3 | 0/0 | 1-4-5 | 2 | 1 | 0 | 0 | 0 | 10 |
| MISSISSIPPI VALLEY | 12/22 | * | 22 | 1/4 | 1/4 | 0/0 | 0-1-1 | 2 | 2 | 1 | 1 | 3 | 3 |
| CORNELL | 1/2 | * | 28 | 3/7 | 2/6 | 0/0 | 1-4-5 | 3 | 5 | 0 | 1 | 0 | 8 |
| at Oklahoma State | 1/6 | * | 37 | 4/14 | 0/5 | 2-2 | 5-2-7 | 2 | 1 | 2 | 0 | 1 | 10 |
| BYU | 1/9 | * | 36 | 7/14 | 3/6 | 8/9 | 1-4-5 | 2 | 2 | 0 | 1 | 1 | 25 |
| CINCINNATI | 1/13 | * | 34 | 1/6 | 0/5 | 2/2 | 3-5-8 | 1 | 2 | 1 | 1 | 1 | 4 |
| at Kansas State | 1/16 | * | 38 | 5/13 | 1/6 | 0/0 | 3-2-5 | 1 | 2 | 0 | 0 | 1 | 11 |
| at Texas | 1/20 | * | 31 | 5/9 | 5/9 | 2/2 | 2-3-5 | 0 | 0 | 1 | 0 | 0 | 17 |
| TCU | 1/27 | * | 44 | 4/10 | 1/4 | 0/2 | 4-1-5 | 2 | 4 | 1 | 0 | 0 | 9 |
| at UCF | 1/31 | * | 31 | 4/9 | 2/5 | 2/2 | 1-5-6 | 1 | 5 | 1 | 0 | 0 | 12 |
| IOWA STATE | 2/3 | * | 35 | 4/7 | 4/5 | 2/2 | 0-4-4 | 2 | 2 | 1 | 0 | 3 | 14 |
| TEXAS TECH | 2/6 | * | 26 | 3/5 | 1/2 | 0/0 | 2-2-4 | 0 | 2 | 1 | 0 | 0 | 7 |
| at Kansas | 2/10 | * | 35 | 3/9 | 3/7 | 0/0 | 1-3-4 | 0 | 0 | 3 | 0 | 1 | 9 |
| OKLAHOMA | 2/13 | * | 35 | 5/7 | 2/4 | 2/2 | 1-4-5 | 2 | 2 | 2 | 0 | 2 | 14 |
| at West Virginia | 2/17 | * | 36 | 3/9 | 1/5 | 3/4 | 2-5-7 | 4 | 0 | 1 | 2 | 2 | 10 |
| at BYU | 2/20 | * | 33 | 6/12 | 3/8 | 0/0 | 3-5-8 | 0 | 0 | 1 | 1 | 1 | 15 |
| HOUSTON | 2/24 | * | 43 | 4/9 | 3/7 | 6/6 | 3-10-13 | 2 | 1 | 2 | 0 | 1 | 17 |
| at TCU | 2/26 | * | 39 | 5/10 | 4/6 | 1/3 | 1-7-8 | 1 | 0 | 2 | 0 | 4 | 15 |
| KANSAS | 3/2 | * | 38 | 3/10 | 1/4 | 2/2 | 1-4-5 | 0 | 1 | 0 | 0 | 3 | 9 |
| TEXAS | 3/4 | * | 39 | 8/11 | 6/7 | 10/13 | 1-8-9 | 2 | 1 | 0 | 1 | 2 | 32 |
| at Texas Tech | 3/9 | | | | | | | | | | | | |

| BRIDGE | RIDGES, Jalen | | | | | | | | | | | | | | | | | | | |
|---------------|---------------|---------|-----------|---------|------|----------|------|---------|------|-----|------|------|-----|-------|-----|-----|---------|-----|------|------|
| | | | | Field G | oals | 3-Poir | nt | F-Thro | ws | | Rebo | unds | | | | | Scoring | | | |
| SEASON | TEAM | GP-GS | MIN/AVG | FG-FGA | FG% | 3FG-3FGA | 3FG% | FT-FTA | FT% | OFF | DEF | TOT | AVG | PF-FO | Α | то | BLK | STL | PTS | AVG |
| 2020-21 | WVU | 28-19 | 508/18.1 | 59-119 | .496 | 27-66 | .409 | 20-28 | .714 | 49 | 52 | 101 | 3.6 | 46-0 | 9 | 14 | 12 | 14 | 165 | 5.9 |
| 2021-22 | WVU | 33-33 | 885/26.8 | 95-222 | .428 | 37-114 | .325 | 51-62 | .823 | 66 | 91 | 157 | 4.8 | 65-1 | 26 | 24 | 22 | 32 | 278 | 8.4 |
| 2022-23 | Baylor | 34-34 | 927/27.3 | 125-247 | .506 | 36-111 | .324 | 63-81 | .778 | 81 | 111 | 192 | 5.6 | 77-1 | 35 | 36 | 35 | 30 | 349 | 10.3 |
| 2023-24 | Baylor | 30-30 | 937/31.2 | 119-258 | .461 | 63-149 | .423 | 55-66 | .833 | 52 | 109 | 161 | 5.4 | 42-0 | 44 | 27 | 19 | 33 | 356 | 11.9 |
| TOTAL FO | R Baylor | 64-64 | 1863/29.1 | 244-505 | .483 | 99-260 | .381 | 118-147 | .803 | 133 | 220 | 353 | 5.5 | 119-1 | 79 | 63 | 54 | 63 | 705 | 11.0 |
| тот | AL | 125-116 | 3257/26.1 | 398-846 | .470 | 163-440 | .370 | 189-237 | .797 | 248 | 363 | 611 | 4.9 | 230-2 | 114 | 101 | 88 | 109 | 1148 | 9.2 |



10 — RAYJ DENNIS

G • 6-2 • 185 • RSR. • TR PLAINFIELD, ILL. (OSWEGO EAST HS / TOLEDO)

SEASON HIGHS

Points: 24 vs. Florida (11/24/23), vs. TCU (1/27/24)

FG: 10 vs. Florida (11/24/23)

FGA: 20 at Oklahoma State (1/6/24)

3FG: 4, vs. Seton Hall (12/5/23), vs. ISU (2/3/24)

3FGA: 6 at Kansas State (1/16/24), vs. vs. ISU (2/3/24)

FT: 9 vs. Texas Tech (2/6/24) FTA: 12 vs. Texas Tech (2/6/24)

Rebounds: 9 at Kansas State (1/16/24), at TCU (2/26/24)

Assists: 10; three times

Turnovers: 8 vs. Houston (2/24/24) Blocks: 2 vs. Auburn (11/7/23) Steals: 6 vs. John Brown (11/9/23) Minutes Played: 50 vs. TCU (1/27/24)

CAREER HIGHS

Points: — 32 at Ball State (3/3/23)

FG: - 10; Five Times

FGA: — 20 at Oklahoma State (1/6/24)

 $\mathbf{3FG:}-4$ vs. Utah State (1/18/20), vs. Seton Hall (12/5/23), vs. ISU (2/3/24)

 $\mathbf{3FGA}: -10 \ vs. \ Kansas \ City \ (11/21/22)$

FT: - 15 vs. Canisius (12/10/22) FTA: - 20 vs. Canisius (12/10/22)

Rebounds: — 10; Four Times

AMORELL A MERUIC

Assists: — 12 vs. Oakland (11/16/22)

Turnovers: — 8 vs. Houston (2/24/24)

Blocks: - 2 vs. Ohio (1/17/23), vs. Auburn (11/7/23)

Steals: — 6 vs. John Brown (11/9/23) **Minutes Played:** — 50 vs. TCU (1/27/24)


| 23-24 | BU RECORD |
|-------|-------------------------------|
| 22 | 18-4 |
| 4 | 2-2 |
| 23 | 17-6 |
| 8 | 6-2 |
| 1 | 1-0 |
| 27 | 19-8 |
| _ | _ |
| 8 | 6-2 |
| _ | _ |
| | 22 4 23 8 1 27 |

DENNIS NOTEBOOK

- Redshirt senior transfer from Toledo
- Scored a team high 19 points, while dishing out 10 assists en route to his eighth career double double against No. 7 KU (3/2/24).
- Fifth-most single-season assists in BU history (203), also ranks 8th in the nation in career assists (681), and 10th in career names (159).
- Dennis stuffed the stat sheet with 18 points, 8 assists and three rebounds in 39 minutes in a road win at WVU (2/17/24).
- Poured in a game high 21 points in addition to team highs in assists (5) and steals (4), and hit a season high nine free throws in win over Tech (2/6/24).
- Had a team-high 18 points and a team-high 7 rebounds in a win over lowa State (2/3/24).
- Tied a season-highs with 24 points and 10 assists in a career-high 50 minutes, for his seventh-career double-double (1/27/24).
- Had a team-high 18 points including the final six of regulation and four more in OT to help BU get a road win at OSU (1/6/24).
- Netted 18 points and a game-high six assists to lead BU past Cornell in the first game at Foster Pavilion (1/2/24).
- Had a team-high 17 points and a season-high seven rebounds against Duke (12/20/23).
- Led the team in points (17) and assists (7) against Seton Hall in the Big East-Big 12 Battle (12/5/23).
- Stuffed the stat sheet with 14 points, 6 assists and 4 rebounds against Northwetsern State (12/2/23).
- Notched his first double-double (sixth of his career) at Baylor with 14 points and 10 assists against Nicholls (11/28/23)
- Recorded season-highs with 24 points and eight assists en route to NIT Season Tip-Off Honors
- Preseason All-Big 12 Honorable Mention, tied for the eighth longest-tenured active player (141 career games)
- Scored in double figures in 71 of the last 79 games (22 at Baylor)
- Scored a BU-career high 16 poinst against and set a new career high with 6 steals against John Brown (11/9/23)
- Scored nine of his 15 points in the second half, including a big three-pointer to tie the game at 77, part of an 11-0 run vs. Auburn (11/7/23)
- Unanimous MAC Player of the year in 2022-23 (Avg. 19.5 points (2nd in the MAC), 5.8 Asst. & 1.5 steals per game)
- His 683 points in 2022-23 tied for the second-most in Toledo history
- Lute Olson Player of the Year and Lou Henson Mid-Major Player of the Year finalist in 2022-23
- MAC All-Tournament Team honoree in 2022-23
- Helped the Rockets tie a school record with 27 wins en route to a third-straight outright MAC Championship
- Has appeared in every possible game in four seasons with Boise State (2019-21) and Toledo (2021-23) (129-straight games)
- Ranked third in the MAC with a 1.83 assist-turnover ratio in 2021-22
- Led Boise State in steals (34) and assists per game (2.9) in 2020-21
- Started 15 of 34 games as a true freshman at Boise State in 2019-20
- Three-star recruit out of high school, McDonald's All-America nominee
- His dad, Ray, played college baseball at TCU, and RayJ is an avid golfer

| 2023-24 GAME- | BY-G/ | AME | | | | | | | | | | | |
|--------------------|-------|-----|-----|-------|-----|------|----------|----|----|---|---|---|-----|
| OPPONENT | DATE | GS | MIN | FG | 3FG | FT | OR-DR-TR | PF | Α | T | В | S | PTS |
| vs. Auburn | 11/7 | * | 29 | 6/10 | 1/1 | 2/2 | 0-4-4 | 4 | 2 | 7 | 2 | 2 | 15 |
| JOHN BROWN | 11/9 | * | 25 | 8/12 | 0/2 | 0/0 | 0-3-3 | 1 | 8 | 4 | 0 | 6 | 16 |
| GARDNER-WEBB | 11/12 | * | 29 | 4/12 | 0/2 | 1/2 | 1-4-5 | 2 | 4 | 4 | 0 | 0 | 9 |
| KANSAS CITY | 11/14 | * | 24 | 5/7 | 1/3 | 0/0 | 0-3-3 | 2 | 8 | 2 | 0 | 0 | 11 |
| vs. Oregon State | 11/22 | * | 28 | 4/9 | 0/2 | 0/0 | 0-3-3 | 3 | 6 | 1 | 1 | 1 | 8 |
| vs. Florida | 11/24 | * | 38 | 10/17 | 2/3 | 2/3 | 1-3-4 | 1 | 8 | 5 | 0 | 3 | 24 |
| NICHOLLS | 11/28 | * | 24 | 5/8 | 2/3 | 2/2 | 0-5-5 | 3 | 10 | 2 | 0 | 0 | 14 |
| NORTHWESTERN STATE | 12/2 | * | 24 | 5/10 | 2/3 | 2/2 | 1-3-4 | 3 | 6 | 3 | 0 | 0 | 14 |
| SETON HALL | 12/5 | * | 36 | 5/11 | 3/6 | 4/4 | 1-4-5 | 1 | 7 | 4 | 0 | 1 | 17 |
| vs. Michigan State | 12/16 | * | 34 | 5/9 | 1/3 | 0/1 | 1-0-1 | 3 | 7 | 6 | 0 | 1 | 11 |
| vs. Duke | 12/20 | * | 32 | 7/15 | 1/3 | 2/6 | 0-7-7 | 3 | 4 | 5 | 0 | 0 | 17 |
| MISSISSIPPI VALLEY | 12/22 | * | 19 | 3/5 | 1/3 | 0/0 | 1-2-3 | 1 | 7 | 1 | 0 | 1 | 7 |
| CORNELL | 1/2 | * | 30 | 6/7 | 2/3 | 4/4 | 0-2-2 | 1 | 6 | 2 | 0 | 0 | 18 |
| at Oklahoma State | 1/6 | * | 38 | 8/20 | 1/3 | 1/1 | 0-5-5 | 5 | 4 | 2 | 0 | 2 | 18 |
| BYU | 1/9 | * | 30 | 4/11 | 0/2 | 2/3 | 0-2-2 | 2 | 4 | 2 | 0 | 2 | 10 |
| CINCINNATI | 1/13 | * | 38 | 5/7 | 1/2 | 0/0 | 0-3-3 | 1 | 9 | 2 | 0 | 2 | 11 |
| at Kansas State | 1/16 | * | 42 | 2/15 | 1/6 | 2/4 | 2-7-9 | 2 | 8 | 2 | 0 | 0 | 7 |
| at Texas | 1/20 | * | 35 | 1/2 | 0/0 | 0/0 | 0-1-1 | 3 | 8 | 2 | 0 | 0 | 2 |
| TCU | 1/27 | * | 50 | 9/17 | 1/4 | 5/7 | 1-3-4 | 3 | 10 | 5 | 0 | 1 | 24 |
| at UCF | 1/31 | * | 36 | 3/9 | 1/4 | 4/7 | 0-1-1 | 3 | 8 | 3 | 0 | 3 | 11 |
| IOWA STATE | 2/3 | * | 34 | 6/10 | 4/6 | 2/3 | 0-7-7 | 4 | 1 | 6 | 0 | 1 | 18 |
| TEXAS TECH | 2/6 | * | 21 | 5/9 | 2/5 | 9/12 | 0-4-4 | 3 | 5 | 3 | 0 | 4 | 21 |
| at Kansas | 2/10 | * | 34 | 1/5 | 1/2 | 0/2 | 0-7-7 | 4 | 8 | 6 | 0 | 1 | 3 |
| OKLAHOMA | 2/13 | * | 36 | 5/10 | 1/3 | 0/0 | 1-1-2 | 2 | 8 | 1 | 0 | 2 | 11 |
| at West Virginia | 2/17 | * | 39 | 4/8 | 2/3 | 8/9 | 1-2-3 | 2 | 8 | 1 | 0 | 1 | 18 |
| at BYU | 2/20 | * | 39 | 2/8 | 0/4 | 2/2 | 1-1-2 | 1 | 8 | 2 | 0 | 2 | 6 |
| HOUSTON | 2/24 | * | 43 | 9/16 | 1/4 | 2/4 | 0-2-2 | 3 | 5 | 8 | 0 | 3 | 21 |
| at TCU | 2/26 | * | 37 | 4/10 | 1/4 | 0/0 | 1-8-9 | 2 | 9 | 5 | 0 | 1 | 9 |
| KANSAS | 3/2 | * | 40 | 7/8 | 1/1 | 4/5 | 0-3-3 | 0 | 10 | 3 | 0 | 2 | 19 |
| TEXAS | 3/4 | * | 40 | 6/11 | 0/2 | 4/5 | 0-3-3 | 5 | 8 | 4 | 0 | 0 | 16 |
| at Texas Tech | 3/9 | | | | | | | | | | | | |

| | | | | Field Go | als | 3-Poi | nt | F-Thro | ws | | Rebo | unds | | | | | | | Scor | ring |
|----------|----------|---------|-----------|----------|------|----------|------|---------|------|-----|------|------|-----|-------|-----|-----|-----|-----|------|------|
| SEASON | TEAM | GP-GS | MIN/AVG | FG-FGA | FG% | 3FG-3FGA | 3FG% | FT-FTA | FT% | OFF | DEF | тот | AVG | PF-FO | Α | то | BLK | STL | PTS | AVG |
| 2019-20 | Boise | 32-15 | 559/17.5 | 42-117 | .359 | 20-77 | .260 | 28-35 | .800 | 4 | 52 | 56 | 1.8 | 36-0 | 57 | 30 | 2 | 13 | 132 | 4.1 |
| 2020-21 | Boise | 28-25 | 762/27.2 | 92-208 | .442 | 23-79 | .291 | 33-48 | .688 | 6 | 77 | 83 | 3.0 | 58-1 | 80 | 40 | 5 | 34 | 240 | 8.6 |
| 2021-22 | UT | 34-34 | 1145/33.7 | 173-344 | .503 | 27-84 | .321 | 58-81 | .716 | 36 | 156 | 192 | 5.6 | 68-0 | 139 | 76 | 2 | 29 | 431 | 12.7 |
| 2022-23 | UT | 35-35 | 1184/33.8 | 265-547 | .484 | 53-145 | .366 | 100-130 | .769 | 28 | 124 | 152 | 4.3 | 68-0 | 202 | 68 | 6 | 52 | 683 | 19.5 |
| 2023-24 | Baylor | 30-30 | 1012/33.7 | 154-309 | .498 | 34-92 | .370 | 64-90 | .711 | 13 | 103 | 116 | 3.9 | 73-2 | 203 | 103 | 1 | 42 | 406 | 13.5 |
| TOTAL FO | R Baylor | 30-30 | 1012/33.7 | 154-309 | .498 | 34-92 | .370 | 64-90 | .711 | 13 | 103 | 116 | 3.9 | 73-2 | 203 | 103 | 1 | 42 | 406 | 13.5 |
| тот | AL | 159-139 | 4661/29.3 | 726-1525 | .476 | 157-477 | .329 | 283-384 | .737 | 87 | 512 | 599 | 3.8 | 303-3 | 681 | 317 | 16 | 170 | 1892 | 11.9 |



1 — MIRO LITTLE

G • 6-4 • 185 • FR. • HS

TAMPERE, FINLAND
(SUNRISE CHRISTIAN ACADEMY)

SEASON/CAREER HIGHS

Points: 9 vs. MVSU (12/22/23)
FG: 3 vs. MVSU (12/22/23)
FGA: 5 vs. MVSU (12/22/23)
3FGA: 5 vs. MVSU (12/22/23)
3FGA: 5 MVSU (12/22/23)
3FGA: 5 MVSU (12/22/23)
FT: 4 vs. Nicholls (11/28/23)
FTA: 5 vs. Nicholls (11/28/23)
Rebounds: 6 at Kansas (2/10/24)

Assists: 3 vs. MVSU (12/22/23) vs. Cornell (1/2/24)

Turnovers: 2, three times

Blocks: -

Steals: 1, three times

Minutes Played: 19 at Kansas (2/10/24)

| MISCELLANEOUS | | |
|---------------------------|-------|-----------|
| | 23-24 | BU RECORD |
| Double-Figure Points: | _ | _ |
| Double-Figure Assists: | _ | _ |
| Double-Doubles: | _ | _ |
| 20+ Points: | _ | _ |
| 5+ Assists: | _ | _ |
| Led team in Points: | _ | _ |
| Led team in Rebounds: | _ | _ |
| Led team in Assists: | _ | _ |
| Led team in Blocks: | _ | _ |
| Led team in Bench Points: | 3 | 1-2 |
| | | |

LITTLE NOTEBOOK

- Freshman from Tampere, Finland
- Scored a career-high nine points, includiong the final points in the history of the Ferrell Center (12/22/23).
- Played five games with the Finnish National team at the 2023 FIBA World Cup
- The youngest player to ever compete for the Finnish National Team
- Averaged 5.0 points and 4.6 assists in 17.5 minutes per game
- Tallied 9 assists in the classification round against Venezuela, and 10 points in the classification round against Cape Verde
- Participated in the 2022 FIBA U18 European Championships, averaging 15.6 points, 4.0 assists and 9.4 rebounds
- Played with the senior team in the 2022 FIBA EuroBasket Championships, helping them to a quarterfinal berth against Spain
- Participated in the 2022 Adidas Next Generation Tournament in Patras, Greece, where he averaged 23 points, 8.3 rebounds and 4.3 assists in four games
- In 2021 at the U18 Nordic Championship, Little averaged 17.8 points, 7.3 rebounds and 4.8 assists.
- A four-star point guard, was one of the most highly regarded internmational prospects in his class
- The third player to sign with Baylor via Sunrise Christian in the last five years, joining Jordan Turner (2019) and 2021 Big 12 Preseason Freshman of the Year Kendall Brown (2021).

| 2023-24 GAME- | BY-G/ | ME | | | | | | | | | | | |
|--------------------|-------|----|-----|-----|-----|-----|----------|----|---|---|---|---|-----|
| OPPONENT | DATE | GS | MIN | FG | 3FG | FT | OR-DR-TR | PF | Α | T | В | S | PTS |
| vs. Auburn | 11/7 | | 2 | 1/1 | 0/0 | 0/0 | 0-1-1 | 2 | 0 | 2 | 0 | 0 | 2 |
| JOHN BROWN | 11/9 | | 15 | 2/3 | 0/1 | 1/2 | 1-0-1 | 2 | 1 | 1 | 0 | 0 | 5 |
| GARDNER-WEBB | 11/12 | | 4 | 0/1 | 0/1 | 0/0 | 0-1-1 | 0 | 0 | 0 | 0 | 0 | 0 |
| KANSAS CITY | 11/14 | | 9 | 2/3 | 1/2 | 3/4 | 1-2-3 | 1 | 0 | 2 | 0 | 0 | 8 |
| vs. Oregon State | 11/22 | | 11 | 1/2 | 0/1 | 0/0 | 0-0-0 | 1 | 1 | 0 | 0 | 0 | 2 |
| vs. Florida | 11/24 | | 2 | 0/0 | 0/0 | 0/0 | 0-1-1 | 0 | 0 | 0 | 0 | 0 | 0 |
| NICHOLLS | 11/28 | | 17 | 1/3 | 1/1 | 4/5 | 0-4-4 | 1 | 2 | 0 | 0 | 0 | 7 |
| NORTHWESTERN STATE | 12/2 | | 15 | 1/2 | 0/1 | 0/0 | 1-2-3 | 2 | 1 | 2 | 0 | 0 | 2 |
| SETON HALL | 12/5 | | 2 | 0/0 | 0/0 | 0/0 | 0-0-0 | 0 | 1 | 0 | 0 | 0 | 0 |
| vs. Michigan State | 12/16 | | 9 | 1/1 | 1/1 | 2/2 | 0-0-0 | 0 | 0 | 0 | 0 | 1 | 5 |
| vs. Duke | 12/20 | | | | | | DNP | | | | | | |
| MISSISSIPPI VALLEY | 12/22 | | 18 | 3/5 | 3/4 | 0/0 | 0-1-1 | 3 | 3 | 1 | 0 | 0 | 9 |
| CORNELL | 1/2 | | 15 | 2/3 | 2/3 | 0/0 | 0-2-2 | 2 | 3 | 1 | 0 | 0 | 6 |
| at Oklahoma State | 1/6 | | 7 | 0/0 | 0/0 | 0/0 | 0-3-3 | 0 | 0 | 0 | 0 | 0 | 0 |
| BYU | 1/9 | | 3 | 0/0 | 0/0 | 0/0 | 0-0-0 | 0 | 0 | 0 | 0 | 0 | 0 |
| CINCINNATI | 1/13 | | 2 | 0/0 | 0/0 | 0/0 | 0-0-0 | 0 | 0 | 0 | 0 | 0 | 0 |
| at Kansas State | 1/16 | | 4 | 0/1 | 0/0 | 0/0 | 1-0-1 | 1 | 0 | 1 | 0 | 1 | 0 |
| at Texas | 1/20 | | 2 | 0/0 | 0/0 | 0/0 | 0-0-0 | 1 | 0 | 1 | 0 | 0 | 0 |
| TCU | 1/27 | | 3 | 0/2 | 0/2 | 0/0 | 0-1-1 | 1 | 0 | 0 | 0 | 0 | 0 |
| at UCF | 1/31 | | 4 | 0/0 | 0/0 | 0/0 | 0-0-0 | 0 | 0 | 0 | 0 | 0 | 0 |
| IOWA STATE | 2/3 | | 3 | 0/0 | 0/0 | 0/0 | 0-0-0 | 0 | 0 | 0 | 0 | 0 | 0 |
| TEXAS TECH | 2/6 | | 2 | 0/1 | 0/1 | 0/0 | 0-2-2 | 0 | 0 | 0 | 0 | 0 | 0 |
| at Kansas | 2/10 | | 19 | 1/2 | 0/1 | 1/2 | 2-4-6 | 3 | 0 | 0 | 0 | 1 | 3 |
| OKLAHOMA | 2/13 | | 7 | 0/1 | 0/0 | 0/0 | 0-1-1 | 1 | 1 | 1 | 0 | 0 | 0 |
| at West Virginia | 2/17 | | 14 | 0/1 | 0/1 | 0/0 | 0-3-3 | 2 | 2 | 1 | 0 | 2 | 0 |
| at BYU | 2/20 | | 10 | 2/3 | 0/0 | 2/3 | 0-1-1 | 2 | 0 | 0 | 0 | 0 | 6 |
| HOUSTON | 2/24 | | 6 | 0/1 | 0/1 | 0/0 | 0-0-0 | 1 | 1 | 0 | 0 | 0 | 0 |
| at TCU | 2/26 | | 9 | 0/0 | 0/0 | 0/0 | 0-2-2 | 1 | 0 | 0 | 0 | 0 | 0 |
| KANSAS | 3/2 | | 4 | 0/0 | 0/0 | 0/0 | 0-0-0 | 1 | 0 | 0 | 0 | 0 | 0 |
| TEXAS | 3/4 | | 8 | 1/3 | 1/1 | 0/0 | 1-1-2 | 1 | 2 | 1 | 0 | 0 | 3 |
| at Texas Tech | 3/9 | | | | | | | | | | | | |

| LITTL | E, Miro | | | | | | | | | | | | | | | | | | | |
|--------|----------|-------|---------|---------|-------|----------|------|--------|------|-----|------|------|-----|-------|----|----|-----|-----|-----|------|
| | | | | Field G | ioals | 3-Poii | nt | F-Thr | ows | ı | Rebo | unds | 5 | | | | | | Sco | ring |
| SEASO | N TEAM | GP-GS | MIN/AVG | FG-FGA | FG% | 3FG-3FGA | 3FG% | FT-FTA | FT% | OFF | DEF | тот | AVG | PF-FO | Α | TO | BLK | STL | PTS | AVG |
| 2023-2 | 4 Baylor | 29-0 | 223/7.7 | 18-40 | .450 | 9-23 | .391 | 13-18 | .722 | 7 | 32 | 39 | 1.3 | 29-0 | 19 | 14 | 0 | 5 | 58 | 2.0 |
| TC | TAL | 29-0 | 223/7.7 | 18-40 | .450 | 9-23 | .391 | 13-18 | .722 | 7 | 32 | 39 | 1.3 | 29-0 | 19 | 14 | 0 | 5 | 58 | 2.0 |



33 — CALEB LOHNER

F • 6-8 • 235 • SR. • 1L FLOWER MOUND, TEXAS (WASATCH ACADEMY / BYU)

SEASON HIGHS

Points: 12 vs. Nicholls (11/28/23) FG: 5 vs. Nicholls (11/28/23) FGA: 6 vs. Nicholls (11/28/23) 3FG: 2 vs. Nicholls (11/28/23) 3FGA: 2 vs. Nicholls (11/28/23)

FT: 2 vs. Northwestern St. (12/2/23), vs. Michigan State (12/16/23)

FTA: 3 vs. Northwestern St. (12/2/23)

Rebounds: 7 vs. Northwestern St. (12/2/23), vs. MVSU (12/23/23) **Assists:** 2 vs. Oregon State (11/22/23), vs. Nicholls (11/28/23)

Turnovers: 1, 10 times

Blocks: 1 vs. John Brown (11/9/23), vs. Kansas City (11/14/23)

Steals: 2 vs. Oklahoma (2/13/24)

Minutes Played: 21 vs. Nicholls (11/28/23)

CAREER HIGHS

Points: — 20 vs. Long Beach State (3/16/22) **FG:** — 9 vs. Long Beach State (3/16/22)

FGA: — 12 vs. San Diego State (11/12/21)

3FG: - 5, at Pacific (2/18/21)

3FGA: - 6 at Pacific (2/18/21)

FT: - 4 at Pepperdine (1/27/21), at LMU (2/20/21), at Missouri St. (12/4/21)

FTA: - 7, at LMU (2/20/21)

Rebounds: — 14 vs. South Florida (12/22/21)

Assists: — 6 vs. Portland (1/21/22) **Turnovers:** — 5 vs. Utah (12/12/20)

Blocks: — 2 vs. UNI (3/19/22)

Steals: -4 vs. Westminster (UT) (11/25/20)

 $\label{eq:minutes} \textbf{Minutes Played:} - 35 \text{ at Pepperdine (2/12/22) vs. UCLA (3/20/21); vs.}$

Pepperdine (3/8/21)

| MISCELLANEOUS | | |
|---------------------------|-------|-----------|
| | 23-24 | BU RECORD |
| Double-Figure Points: | 1 | 2-1 |
| 2+ Blocks: | _ | _ |
| Led team in Points: | _ | _ |
| Led team in Rebounds: | 1 | 2-0 |
| Led team in Blocks: | _ | 1-0 |
| Led team in Bench Points: | _ | 3-2 |

LOHNER NOTEBOOK

- 6-foot-8 athletic transfer forward from BYU; played in 62 games with 44 starts over two seasons in Provo.
- Scored six points against TCU matching his Big 12 career high (1/27/24)
- One of three Bears to appear in all 34 games last season
- Notched a season-high 12 points including a pair of highlight-reel dunks against Nicholls (11/28/23)
- Scored a season-high 13 points to help lead Baylor past UCSB in the opening round of the NCAA Tournament (3/17/23)
- Notched his first double-digit scoring effort at BU with 11 points against No. 16 Virginia (11/18/22)
- Set a Baylor career high with 10 rebounds against Northern Colorado (11/14/22)
- Led the Bears with 6.6 rebounds per game in five games at Canada Basketball's GLOBL JAM in July of 2022
- Helped BYU to a 44-18 record during his two years
- Averaged 7.0 points and 6.7 rebounds in two seasons with the Cougars
- Played in 35 games with 31 starts in 2021-22, finishing second on the team with 6.4 rebounds and 7.0 points per game
- Recorded nine double-figure scoring efforts in 2021-22
- Had nine points and season highs in rebounds (11) and assists (5) in a 77-58 NIT quarterfinal loss to Washington State
- Scored a career-high 20 against Long Beach State in the opening round of the NIT
- Led the team in rebounding 13 times in 2021-22, including six of his seven double-digit rebounding performances
- Pulled down a career-high 14 rebounds against South Florida (12/22/21)
- Played in 27 games with 13 starts as a freshman in 2020-21
- Averaged 7.0 points, 7.1 rebounds and 1.2 blocks per game in 2020-21
- Shot a career-best 33 percent from three-point-range in 23.8 minutes per game
- Scored six points and grabbed a team-leading 10 rebounds in the NCAA First Round against UCLA (3/20/21)
- Played at Wasatch Academy in Utah from 2018-20
- Helped lead the Tigers to a 27-2 record, averaging 14.5 points, 5.8 rebounds, 1.7 assists and 1.3 steals as a senior
- Helped Wasatch to a 26-3 record with a bid to the GEICO High School Nationals
- · Played his freshman and sophomore seasons for Flower Mound High School in Flower Mound, Texas

| 2023-24 GAME- | BY-G/ | \ME | | | | | | | | | | | |
|--------------------|-------|-----|-----|-----|-----|-----|----------|----|---|---|---|---|-----|
| OPPONENT | DATE | GS | MIN | FG | 3FG | FT | OR-DR-TR | PF | Α | T | В | S | PTS |
| vs. Auburn | 11/7 | | 12 | 0/0 | 0/0 | 0/0 | 1-1-2 | 0 | 1 | 0 | 0 | 0 | 0 |
| JOHN BROWN | 11/9 | | 12 | 2/3 | 0/0 | 0/0 | 3-2-5 | 0 | 1 | 0 | 1 | 0 | 4 |
| GARDNER-WEBB | 11/12 | | 14 | 1/2 | 0/0 | 2/2 | 2-2-4 | 0 | 0 | 0 | 0 | 1 | 4 |
| KANSAS CITY | 11/14 | | 16 | 1/3 | 0/0 | 1/2 | 3-3-6 | 2 | 0 | 1 | 1 | 0 | 3 |
| vs. Oregon State | 11/22 | | 15 | 1/1 | 0/0 | 0/0 | 1-1-2 | 1 | 2 | 0 | 0 | 0 | 2 |
| vs. Florida | 11/24 | | 7 | 0/3 | 0/1 | 0/0 | 0-0-0 | 0 | 0 | 0 | 0 | 1 | 0 |
| NICHOLLS | 11/28 | | 21 | 5/6 | 2/2 | 0/0 | 0-4-4 | 1 | 2 | 1 | 0 | 0 | 12 |
| NORTHWESTERN STATE | 12/2 | | 17 | 2/2 | 0/0 | 2/3 | 2-5-7 | 0 | 0 | 1 | 0 | 0 | 6 |
| SETON HALL | 12/5 | | 8 | 2/2 | 0/0 | 0/0 | 1-0-1 | 2 | 0 | 0 | 0 | 0 | 4 |
| vs. Michigan State | 12/16 | | 11 | 0/2 | 0/1 | 2/2 | 0-2-2 | 1 | 0 | 0 | 0 | 0 | 2 |
| vs. Duke | 12/20 | | 9 | 1/2 | 0/1 | 0/0 | 0-0-0 | 1 | 0 | 0 | 0 | 0 | 2 |
| MISSISSIPPI VALLEY | 12/22 | | 18 | 4/4 | 0/0 | 0-0 | 0-7-7 | 1 | 1 | 0 | 0 | 0 | 8 |
| CORNELL | 1/2 | | 7 | 0/2 | 0/0 | 0/0 | 0-1-1 | 2 | 0 | 1 | 0 | 0 | 0 |
| at Oklahoma State | 1/6 | | 3 | 0/0 | 0/0 | 0/0 | 0-0-0 | 0 | 0 | 0 | 0 | 0 | 0 |
| BYU | 1/9 | | 3 | 0/1 | 0/1 | 0/0 | 0-0-0 | 0 | 0 | 0 | 0 | 0 | 0 |
| CINCINNATI | 1/13 | | 4 | 0/0 | 0/0 | 0/0 | 0-2-2 | 1 | 1 | 1 | 0 | 0 | 0 |
| at Kansas State | 1/16 | | 4 | 0/0 | 0/0 | 0/0 | 1-0-1 | 0 | 0 | 0 | 0 | 0 | 0 |
| at Texas | 1/20 | | 3 | 0/1 | 0/0 | 0/0 | 0-0-0 | 0 | 0 | 1 | 0 | 0 | 0 |
| TCU | 1/27 | | 10 | 2/2 | 0/0 | 2/2 | 1-2-3 | 0 | 0 | 0 | 0 | 0 | 6 |
| at UCF | 1/31 | | 8 | 0/2 | 0/1 | 0/0 | 0-1-1 | 0 | 0 | 0 | 0 | 1 | 0 |
| IOWA STATE | 2/3 | | 6 | 0/0 | 0/0 | 0/2 | 1-0-1 | 1 | 0 | 0 | 0 | 0 | 2 |
| TEXAS TECH | 2/6 | | 4 | 1/2 | 0/1 | 0/0 | 2-0-2 | 0 | 0 | 0 | 0 | 0 | 2 |
| at Kansas | 2/10 | | 7 | 0/0 | 0/0 | 0/0 | 1-3-4 | 1 | 0 | 0 | 0 | 0 | 0 |
| OKLAHOMA | 2/13 | | 13 | 0/1 | 0/0 | 0/0 | 0-3-3 | 2 | 1 | 0 | 0 | 2 | 0 |
| at West Virginia | 2/17 | | 8 | 0/0 | 0/0 | 0/0 | 0-1-1 | 2 | 0 | 0 | 1 | 0 | 0 |
| at BYU | 2/20 | | 8 | 1/2 | 0/1 | 0/0 | 0-0-0 | 3 | 0 | 1 | 0 | 0 | 2 |
| HOUSTON | 2/24 | | 3 | 0/0 | 0/0 | 0/0 | 0-0-0 | 1 | 0 | 1 | 0 | 0 | 0 |
| at TCU | 2/26 | | 2 | 0/0 | 0/0 | 0/0 | 0-1-1 | 2 | 0 | 1 | 0 | 0 | 0 |
| KANSAS | 3/2 | | 2 | 1/1 | 0/0 | 0/0 | 0-0-0 | 1 | 0 | 1 | 0 | 0 | 2 |
| TEXAS | 3/4 | | 6 | 1/1 | 0/0 | 0/0 | 0-0-0 | 1 | 0 | 1 | 0 | 0 | 2 |
| at Texas Tech | 3/9 | | | | | | | | | | | | |

| LOHNER | , Calek |) | | | | | | | | | | | | | | | | | | |
|----------|----------|----------|-----------|---------|------|----------|------|---------|------|-----|------|------|-----|-------|----|-----|-----|-----|-----|------|
| | | | | Field G | oals | 3-Poi | nt | F-Thro | ws | | Rebo | unds | | | | | | | Sco | ring |
| SEASON | TEAM | GP-GS | MIN/AVG | FG-FGA | FG% | 3FG-3FGA | 3FG% | FT-FTA | FT% | OFF | DEF | TOT | AVG | PF-FO | Α | то | BLK | STL | PTS | AVG |
| 2020-21 | BYU | 27-13 | 643/23.8 | 67-143 | .469 | 19-57 | .333 | 36-54 | .667 | 49 | 144 | 193 | 7.1 | 69-4 | 32 | 43 | 2 | 19 | 189 | 7.0 |
| 2021-22 | BYU | 35-31 | 811/23.2 | 100-237 | .422 | 13-61 | .213 | 31-56 | .554 | 64 | 159 | 223 | 6.4 | 98-2 | 39 | 59 | 7 | 15 | 244 | 7.0 |
| 2022-23 | Baylor | 34-0 | 416/12.2 | 41-75 | .547 | 4-16 | .250 | 23-36 | .639 | 38 | 81 | 119 | 3.5 | 64-1 | 10 | 30 | 1 | 19 | 109 | 3.2 |
| 2023-24 | Baylor | 30-0 | 257/8.6 | 25-45 | .556 | 2-9 | .222 | 11-14 | .786 | 19 | 41 | 60 | 2.0 | 26-0 | 9 | 11 | 3 | 5 | 63 | 2.1 |
| TOTAL FO | R Baylor | 64-0 | 673/10.5 | 66-120 | .550 | 6-25 | .240 | 34-50 | .680 | 57 | 122 | 179 | 2.8 | 90-1 | 19 | 41 | 4 | 24 | 172 | 2.7 |
| тот | AL | 126-44 | 2128/16.9 | 233-500 | .466 | 38-143 | .266 | 101-160 | .631 | 170 | 425 | 595 | 4.7 | 257-7 | 90 | 143 | 13 | 58 | 605 | 4.8 |
| | | <u> </u> | : | | : | | : | | : | | | : | | | | : | | : | | |



13 — LANGSTON LOVE

G • 6-5 • 210 • RSO. • 1L **UNIVERSAL CITY, TEXAS** (MONTVERDE ACADEMY)

SEASON HIGHS

FG: 8 vs. John Brown (11/9/23), vs. Nicholls (11/28/23) FGA: 14 vs. John Brown (11/9/23), at Kansas State (1/16/24)

3FG: 5 vs. Nicholls (11/28/23), at UCF (1/31/24)

3FGA: 7 vs. Nicholls (11/28/23), at Kansas State (1/16/24), at UCF (1/31/24) FT: 7 vs. Gardner-Webb (11/12/23) at UCF (1/31/24)

FTA: 8 vs. Gardner-Webb (11/12/23) Rebounds: 10 vs. TCU (1/27/24) Assists: 4 vs ISII (2/3/24) Turnovers: 4 vs. Cincinnati (1/14/24) Blocks: 1, four times Steals: 1, six times

Minutes Played: 42 vs. TCU (1/27/24)

CAREER HIGHS

Points: 24 at UCF (1/31/24)

FG: 8 vs. John Brown (11/9/23), vs. Nicholls (11/28/23)

FGA: 15 vs. Tarleton (12/6/22)

3FG: 5 vs. Nicholls (11/28/23), at UCF (1/31/24)

3FGA: 7 vs. Nicholls (11/28/23), at Kansas State (1/16/24), at UCF (1/31/24)

FT: 7 vs. Gardner-Webb (11/12/23), at UCF (1/31/24)

FTA: 8 vs. Gardner-Webb (11/12/23) Rebounds: 10 vs. TCU (1/27/24)

Assists: 4 vs. Texas Tech (2/4/23), vs. WVU (2/13/23), vs. ISU (2/3/24)

Turnovers: 3 vs. Tarleton (12/6/22) vs. lowa State (12/31/22)

Blocks: 1, three times Steals: 2. three times

Minutes Played: 42 vs. TCU (1/27/24)

MISCELLANEOUS 2023-24 RII RECORD **Double-Figure Points:** 14 18-6 20 + Points: 3 4-0 5+ Assists: Led team in Points: 4 3-1 Led team in Rebounds: Led team in Assists: 1-0 Led team in Bench Points: 16 20-4

LOVE NOTEBOOK


- Redshirt sophomore guard from Universal City, Texas
- Set a new career-high with 24 points to go along with a game-high seven rebounds at UCF (1/31/24)
- Notched his career-first double-double with 11 points and 10 rebouynds, his first double-digit rebounding performance of his career (1/27/24).
- Led the team for a second-straight game with 15 points to go along with a season-high five rebounds at Kansas State (1/16/24).
- Scored 11 first-half points en route to a team-high 14 against Cincinnati (1/13/24).
- Notched his second-straight game game of 15+ points with 15 against BYU in the conference home opener (1/9/24).
- Came up with 17 big points off the bench for the Bears in an overtime win at Oklahoma State (1/6/24)
- Enjoyed a career night with 23 points on 8-of-10 shooting (5-of-7 from three) as the Bears routed Nicholls (11/28/23)
- Finished with 16 points and a plus-minus rating of +18, helping Baylor win the NIT Season Tip-Off against Florida (11/25/23)
- Tallied double-figures in back-to-back games matching a career-high with 20 points against John Brown (11/9/23)
- Tallied 11 points on 4-of-7 shooting (.571) in a home win over No. 8 Texas
- Scored 19 points on .778 shooting, including a pair of threes, helping the Bears beat Oklahoma (2/8/23)
- Led the team in bench points for a sixth time with 11 points to help lift BU to a win over Kansas (1/23/23)
- Went 5-of-6 with 17 points to help the short-handed Bears past Nicholls (12/28/22)
- Had a career night in his first career start, scoring 20 points with 6 rebs., 2 assists and 2 steals to lift the short-handed Bears past Tarleton (12/6)
- Notched his third-career game in double figures, scoring 10 points to help lift the Bears over No. 14 Gonzaga (12/2/22)
- Scored 13 points against MVSU (11/7/22), which are the most in a BU debut since LJ Cryer had 17 against UL on 11/28/2020
- Became the first player with 10+ points and 8+ rebounds in his BU debut since MaCio Teague against Central Arkansas (11/5/19)
- Suffered a torn ACL in a private scrimmage prior to 2021-22 and missed the full season
- Four-star guard ranked No. 28 in 2021 recruiting class (ESPN100)
- Attended Montverde Academy in Florida, signed with Baylor in Nov. 2020 as part of highest-ranked recruiting class in program history (No. 4 by ESPN)
- Helped Montverde Academy to a 24-1 record and MaxPreps National Championship as a senior in 2020-21
- Participated in 2021 USA Basketball Men's U19 World Cup Team Training Camp
- Played in 2019 USA Basketball Men's Junior National Team minicamps

2023-24 CAME-RV-GAME

- Played first two high school seasons at Cibolo Steele High School before transferring to Montverde
- Averaged 23.1 points and 7.8 rebounds to help Steele to Class 6A state semifinals as a sophomore in 2018-19

| ODDONIENT DATE OS MINI EC 2EC ET OD DE A T P S D | | | | | | | | | | | | | |
|--|-------|----|-----|------|-----|-----|----------|----|---|---|---|---|-----|
| OPPONENT | DATE | GS | MIN | FG | 3FG | FT | OR-DR-TR | PF | Α | T | В | S | PTS |
| vs. Auburn | 11/7 | | 20 | 3/9 | 2/4 | 2/3 | 1-1-2 | 1 | 1 | 0 | 0 | 1 | 10 |
| JOHN BROWN | 11/9 | | 20 | 8/14 | 2/4 | 2/2 | 2-1-3 | 0 | 1 | 2 | 0 | 1 | 20 |
| GARDNER-WEBB | 11/12 | | 28 | 2/9 | 0/1 | 7/8 | 0-2-2 | 3 | 0 | 1 | 1 | 0 | 11 |
| KANSAS CITY | 11/14 | | 25 | 2/6 | 0/2 | 2/2 | 0-3-3 | 3 | 1 | 1 | 0 | 0 | 6 |
| vs. Oregon State | 11/22 | | 19 | 3/6 | 1/1 | 0/0 | 0-1-1 | 3 | 1 | 1 | 0 | 1 | 7 |
| vs. Florida | 11/24 | | 29 | 4/7 | 3/5 | 5/6 | 0-1-1 | 3 | 2 | 1 | 1 | 0 | 16 |
| NICHOLLS | 11/28 | | 22 | 8/10 | 5/7 | 2/2 | 0-1-1 | 1 | 1 | 0 | 0 | 0 | 23 |
| NORTHWESTERN STATE | 12/2 | | 19 | 1/5 | 0/4 | 2/4 | 1-2-3 | 0 | 2 | 0 | 0 | 0 | 4 |
| SETON HALL | 12/5 | | 28 | 4/6 | 1/2 | 2/2 | 0-2-2 | 3 | 2 | 2 | 0 | 0 | 11 |
| vs. Michigan State | 12/16 | | 18 | 0/4 | 0/4 | 0/0 | 0-0-0 | 2 | 0 | 2 | 0 | 0 | 0 |
| vs. 21 Duke | 12/20 | | 25 | 3/7 | 1/1 | 1/1 | 1-2-3 | 3 | 2 | 0 | 0 | 1 | 8 |
| MISSISSIPPI VALLEY | 12/22 | | 20 | 6/7 | 3/3 | 0/0 | 0-0-0 | 2 | 3 | 1 | 0 | 1 | 15 |
| CORNELL | 1/2 | | 15 | 1/5 | 1/3 | 3/4 | 0-2-2 | 3 | 0 | 0 | 0 | 0 | 6 |
| at Oklahoma State | 1/6 | | 34 | 6/11 | 0/1 | 5/6 | 0-2-2 | 3 | 0 | 0 | 0 | 1 | 17 |
| BYU | 1/9 | | 30 | 4/8 | 3/4 | 4/4 | 0-4-4 | 2 | 1 | 1 | 0 | 0 | 15 |
| CINCINNATI | 1/13 | | 30 | 4/10 | 3/6 | 3/4 | 0-2-2 | 0 | 0 | 4 | 1 | 0 | 14 |
| at Kansas State | 1/16 | | 32 | 6/14 | 3/7 | 1/2 | 0-5-5 | 2 | 1 | 2 | 1 | 0 | 15 |
| at Texas | 1/20 | | 25 | 4/10 | 1/2 | 1/2 | 1-0-1 | 1 | 3 | 0 | 0 | 0 | 10 |
| TCU | 1/27 | | 42 | 4/8 | 0/0 | 3/4 | 4-6-10 | 3 | 1 | 2 | 0 | 1 | 11 |
| at UCF | 1/31 | | 28 | 6/11 | 5/7 | 7 7 | 2-5-7 | 1 | 1 | 2 | 0 | 0 | 24 |
| IOWA STATE | 2/3 | | 28 | 1/6 | 1/3 | 0/1 | 2-2-4 | 1 | 4 | 0 | 0 | 0 | 3 |
| TEXAS TECH | 2/6 | | 29 | 2/5 | 0/0 | 2/4 | 1-3-4 | 1 | 1 | 2 | 0 | 1 | 6 |
| at Kansas | 2/10 | | | | | | DNP | | | | | | |
| OKLAHOMA | 2/13 | | | | | | DNP | | | | | | |
| at West Virginia | 2/17 | | | | | | DNP | | | | | | |
| at BYU | 2/20 | | 15 | 1/2 | 1/2 | 0/1 | 0-2-2 | 1 | 0 | 0 | 0 | 1 | 3 |
| HOUSTON | 2/24 | | | | | | DNP | | | | | | |
| at TCU | 2/26 | | | | | | DNP | | | | | | |
| KANSAS | 3/2 | | | | | | DNP | | | | | | |
| TEXAS | 3/4 | | | | | | DNP | | | | | | |
| at Texas Tech | 3/9 | | | | | | | | | | | | |

| LOVE, I | Langs | ton | | | | | | | | | | | | | | | | | | |
|---------|--------|-------|-----------|---------|------|----------|------|--------|------|-----|------|------|-----|-------|----|----|-----|-----|-----|------|
| | | | | Field G | oals | 3-Poii | nt | F-Thro | ows | | Rebo | unds | ; | | | | | | Sco | ring |
| SEASON | TEAM | GP-GS | MIN/AVG | FG-FGA | FG% | 3FG-3FGA | 3FG% | FT-FTA | FT% | OFF | DEF | TOT | AVG | PF-FO | Α | то | BLK | STL | PTS | AVG |
| 2022-23 | Baylor | 30-2 | 501/16.7 | 64-148 | .432 | 24-66 | .364 | 38-55 | .691 | 27 | 39 | 66 | 2.2 | 46-0 | 24 | 21 | 4 | 12 | 190 | 6.3 |
| 2023-24 | Baylor | 23-0 | 577/25.1 | 83-180 | .461 | 36-73 | .493 | 53-67 | .791 | 15 | 49 | 64 | 2.8 | 40-0 | 28 | 24 | 5 | 9 | 255 | 11.1 |
| тот | AL | 53-2 | 1077/20.3 | 147-328 | .448 | 60-139 | .432 | 91-122 | .746 | 42 | 88 | 130 | 2.5 | 86-0 | 52 | 45 | 9 | 21 | 445 | 8.4 |



21 — YVES MISSI F • 7-0 • 235 • FR. • HS YAOUNDE, CAMEROON (PROLIFIC PREP)

SEASON/CAREER HIGHS

Points: 25 vs. TCU (1/27/24) FG: 10 vs. TCU (1/27/24) FGA: 14 vs. TCU (1/27/24) 3FG: — 3FGA: —

FT: 9 at Kansas (2/10/24) FTA: 12 at Kansas (2/10/24)

Rebounds: 14 vs.Oregon State (11/22/23)
Assists: 2 at WVU (2/17/24) & at TCU (2/26/24)
Turnovers: 4. vs. Houston (2/24/24)

Blocks: 5 vs. Gardner-Webb (11/12/23), vs. Duke (12/20/23)

Steals: 3 at Oklahoma State (1/6/24) Minutes Played: 42 vs. TCU (1/27/24)

| MISCELLANEOUS | | |
|---------------------------|---------|-----------|
| | 2023-24 | BU RECORI |
| Double-Figure Points: | 19 | 14-5 |
| Double-Figure Rebounds: | 5 | 3-2 |
| 20+ Points: | 2 | 0-2 |
| 5+ Assists: | _ | _ |
| Led team in Points: | 4 | 1-3 |
| Led team in Rebounds: | 11 | 7-4 |
| Led team in Bench Points: | 1 | 1-0 |

MISSI NOTEBOOK


- Athletic 7-foot center from Yaounde, Cameroon by way of Prolific Prep in California.
- Notched his second-straight game in double figures with 17 points against No. 7 KU (3/2/24).
- Was the KenPom game MVP with 16 points, five rebounds and a block against TCU (2/26/24).
- Scored 21 points and pulled down 8 rebounds while setting a season high in free throw makes (9) and attempts (12).
- Threw down a couple of highlight-reel dunks en route to 17 points and a team-high seven rebounds against Texas Tech (2/6/24)
- Enjoyed a career night against TCU, pouring in a team-high 25 points to go along with nine rebounds (1/27/24).
- Recorded his fourth-career double-double with 13 points and 10 rebounds in a road win at Oklahoma State (1/6/23).
- Returned to the line-up with a career-high 16 points on 8-of-8 shooting
- Recorded his third-career double-double with 11 points and 10 rebounds against Duke (12/20/23).
- Scored one-point shy of his career high (13) and pulled down a team-high 8 rebounds, leading BU passed Seton Hall (12/5/23).
- Recorded second-career double-double with 13 points and 10 rebounds against Northwestern State (12/2/23).
- Notched his career-first double-double with 14 points and 14 rebounds against Oregon State. His 14 rebounds were the most by a Baylor player since Mark Vital had 15 vs. Oklahoma State on March 12, 2021. (11/22/23)
- Established career highs in blocks (5), points (11) and rebounds (8) helping BU to a win over Gardner-Webb.
- Tallied 10 points, 2 steals and 2 blocks in his collegiate debut against Auburn (11/7/23)
- Averaged 9.3 points, 8.7 rebounds and 1.3 blocks per game at Prolific Prep
- The No. 2 prospect in the state of California according to ESPN

2022 24 CAME DV CAME

- Participated in the 2023 Nike Hoop Summit, where he played with fellow signee Miro Little on the World Select Team
- Missi and Little played against Ja'Kobe Walter and Team USA, with Team USA getting the 90-84 win
- Helped his team win The Grind Session World Championship, earning a spot in the GEICO High School Nationals tournament
- In December, he also helped Prolific Prep win the 2022 John Wall Holiday Invitational
- His brother, Steve Moundou-Missi, was a three-time All-lvy League selection at Harvard, in addition to being the 2015 lvy League Defensive Player of the Year

| 2023-24 GAME- | BY-G/ | MI. | | | | | | | | | | | |
|--------------------|-------|-----|-----|-------|-----|------|------------|----|---|---|---|---|-----|
| OPPONENT | DATE | GS | MIN | FG | 3FG | FT | OR-DR-TR | PF | Α | T | В | S | PTS |
| vs. Auburn | 11/7 | | 18 | 3/5 | 0/0 | 4/6 | 0-0-0 | 4 | 0 | 1 | 2 | 2 | 10 |
| JOHN BROWN | 11/9 | | 21 | 4/6 | 0/0 | 2/4 | 4-2-6 | 1 | 0 | 0 | 3 | 2 | 10 |
| GARDNER-WEBB | 11/12 | * | 23 | 5/8 | 0/0 | 1/2 | 4-4-8 | 2 | 0 | 1 | 5 | 1 | 11 |
| KANSAS CITY | 11/14 | * | 17 | 1/4 | 0/0 | 0/5 | 3-2-5 | 2 | 1 | 0 | 1 | 1 | 2 |
| vs. Oregon State | 11/22 | * | 25 | 5/9 | 0/0 | 4/8 | 6-8-14 | 4 | 1 | 1 | 2 | 0 | 14 |
| vs. Florida | 11/24 | * | 12 | 3/3 | 0/0 | 2/2 | 0-0-0 | 4 | 1 | 2 | 0 | 1 | 8 |
| NICHOLLS | 11/28 | * | 12 | 2/4 | 0/0 | 5/8 | 3-4-7 | 0 | 0 | 0 | 2 | 0 | 9 |
| NORTHWESTERN STATE | 12/2 | * | 18 | 4/5 | 0/0 | 4/8 | 2-8-10 | 0 | 0 | 0 | 4 | 0 | 13 |
| SETON HALL | 12/5 | * | 26 | 6/9 | 0/0 | 1/4 | 5-3-8 | 2 | 0 | 1 | 1 | 1 | 13 |
| vs. Michigan State | 12/16 | * | 19 | 5/6 | 0/0 | 1/4 | 1-2-3 | 4 | 0 | 2 | 0 | 1 | 11 |
| vs. Duke | 12/20 | * | 26 | 4/7 | 0/0 | 3/3 | 8-2-10 | 4 | 0 | 2 | 5 | 1 | 11 |
| MISSISSIPPI VALLEY | 12/22 | | | | | | DNP (Back) | | | | | | |
| CORNELL | 1/2 | * | 21 | 8/8 | 0/0 | 0/0 | 3-2-5 | 3 | 0 | 2 | 0 | 1 | 16 |
| at Oklahoma State | 1/6 | * | 30 | 6/9 | 0/0 | 1/3 | 6-4-10 | 2 | 1 | 0 | 0 | 3 | 13 |
| BYU | 1/9 | * | 25 | 0/2 | 0/0 | 0/0 | 0-1-1 | 3 | 0 | 1 | 0 | 0 | 0 |
| CINCINNATI | 1/13 | * | 12 | 2/4 | 0/0 | 0/2 | 1-1-2 | 3 | 0 | 0 | 0 | 0 | 4 |
| at Kansas State | 1/16 | * | 24 | 3/8 | 0/0 | 3/7 | 7-4-11 | 2 | 0 | 1 | 1 | 0 | 9 |
| at Texas | 1/20 | * | 21 | 3/4 | 0/0 | 1/2 | 1-1-2 | 4 | 0 | 1 | 1 | 0 | 7 |
| TCU | 1/27 | * | 42 | 10/14 | 0/0 | 5/7 | 4-5-9 | 1 | 0 | 1 | 1 | 1 | 25 |
| at UCF | 1/31 | * | 25 | 5/8 | 0/0 | 1/1 | 1-0-1 | 3 | 0 | 1 | 2 | 0 | 12 |
| IOWA STATE | 2/3 | * | 20 | 2/5 | 0/0 | 2/2 | 1-1-2 | 4 | 1 | 1 | 4 | 1 | 6 |
| TEXAS TECH | 2/6 | * | 26 | 5/7 | 0/0 | 7/8 | 2-5-7 | 3 | 1 | 1 | 1 | 1 | 17 |
| at Kansas | 2/10 | * | 30 | 6/9 | 0/0 | 9/12 | 1-7-8 | 3 | 1 | 1 | 2 | 0 | 21 |
| OKLAHOMA | 2/13 | * | 27 | 5/9 | 0/0 | 2/3 | 1-0-1 | 1 | 0 | 0 | 1 | 0 | 12 |
| at West Virginia | 2/17 | * | 21 | 5/5 | 0/0 | 3/6 | 3-1-4 | 3 | 2 | 1 | 1 | 1 | 13 |
| at BYU | 2/20 | * | 25 | 5/6 | 0/0 | 3/4 | 1-6-7 | 2 | 0 | 2 | 1 | 0 | 13 |
| HOUSTON | 2/24 | * | 34 | 1/5 | 0/0 | 0/1 | 1-4-5 | 3 | 1 | 4 | 2 | 0 | 2 |
| at TCU | 2/26 | * | 21 | 6/9 | 0/0 | 4/4 | 3-2-5 | 3 | 2 | 1 | 1 | 0 | 16 |
| KANSAS | 3/2 | * | 27 | 7/12 | 0/0 | 3/3 | 3-2-5 | 0 | 0 | 0 | 1 | 0 | 17 |
| TEXAS | 3/4 | * | 25 | 2 7 | 0/0 | 3/4 | 4-4-8 | 4 | 0 | 2 | 0 | 0 | 7 |
| at Texas Tech | 3/9 | | | | | | | | | | | | |

| MISSI, | Yves | | | | | | | | | | | | | | | | | | | |
|---------|--------|-------|----------|---------|------|----------|------|--------|------|-----|------|-------|-----|-------|----|----|-----|-----|-----|------|
| | | | | Field G | oals | 3-Poir | nt | F-Thre | ows | | Rebo | ounds | 5 | | | | | | Sco | ring |
| SEASON | TEAM | GP-GS | MIN/AVG | FG-FGA | FG% | 3FG-3FGA | 3FG% | FT-FTA | FT% | OFF | DEF | TOT | AVG | PF-FO | Α | TO | BLK | STL | PTS | AVG |
| 2023-24 | Baylor | 29-27 | 669/23.1 | 123-197 | .624 | 0-0 | .000 | 75-123 | .610 | 79 | 86 | 165 | 5.7 | 73-0 | 12 | 30 | 44 | 18 | 321 | 11.1 |
| тот | AL | 29-27 | 669/23.1 | 123-197 | .624 | 0-0 | .000 | 75-123 | .610 | 79 | 86 | 165 | 5.7 | 73-0 | 12 | 30 | 44 | 18 | 321 | 11.1 |



2 — JAYDEN NUNN
G • 6.4 • 190 • JR. • TR
FLINT, MICH
(DREAM CITY CHRISTIAN SCHOOL/ VCU)

SEASON HIGHS

Points: 27 vs. Oklahoma (2/13/24)

FG: 8 vs. Kansas City (11/14/23), vs. Oklahoma (2/13/24)

FGA: 12 vs. Oklahoma (2/13/24) 3FG: 6 vs. Oklahoma (2/13/24) 3FGA: 9 vs. Oklahoma (2/13/24) FT: 6 vs. Iowa State (2/3/24)

FTA: 10 vs. Iowa State (2/3/24) Rebounds: 6 vs. Auburn (11/7/23) Assists: 5 vs. Houston (2/24/24)

Turnovers: 6 vs. Michigan State (12/16/23)

Blocks: 1 five times

Steals: 4 vs. John Brown (11/9/23), vs. MVSU Minutes Played: 43 vs. Houston (2/24/24)

CAREER HIGHS

Points: — 31 at Saint Joes (2/21/23)

FG: — 12 at Saint Joes (2/21/23) **FGA:** — 14 vs. UCONN (11/26/21)

3FG: - 7 at Saint Joes (2/21/23)

3FGA: — 10 at Wake Forest (3/19/22)

FT: - 8; twice, vs. Kennesaw St. (11/26/22), vs. Saint Louis (2/28/23)

FTA: - 12 vs. Kennesaw St. (11/26/22) Rebounds: - 8 vs. UCONN (11/26/21)

Assists: — 5; four times

Turnovers: - 6 vs. Saint Peters (11/9/21), vs. Michigan State (12/16/23)

Blocks: — 3 vs. Saint Louis (3/11/23)

Steals: - 4; six times

Minutes Played: - 43 vs. Houston (2/24/24)

| MISCELLANEOUS | | |
|---------------------------|---------|-----------|
| | 2023-24 | BU RECORD |
| Double-Figure Points: | 14 | 12-2 |
| 20+ Points: | 3 | 3-0 |
| 5+ Assists: | 1 | 0-1 |
| Led team in Points: | 2 | 2-0 |
| Led team in Rebounds: | _ | _ |
| Led team in Assists: | 2 | 1-1 |
| Led team in Steals: | 7 | 5-2 |
| Led team in Bench Points: | _ | _ |

NUNN NOTEBOOK

- A 6-foot-4 190-pound transfer guard
- Has averaged 13.3 points per game in the 8 games since Langston Love went down with an injury. Averaged 9.8 points per game before that.
- Went a perfect 4-for-4 in the second half en route to 18 points against No. 7 Kansas (3/2/24).
- Averaged 23.5 points on 15-of-23 shooting (.652) en roue to becoming the first player in program history to sweep Big 12 Player and Newcomer of the week in the same week (2/19).
- Notched back-to-back 20-point games for the first time in his career, with 20 points in a road win at West Virginia (2/17/24).
- Recorded his best game at Baylor with 27 points on 8 of 12 shooting and a team-high three steals against OU (2/13/24).
- Had a Big 12-best 16 points including the game-winning shot with 2.0 seconds left against ISU, the first BU player to hit a game-winning shot in the final 10 seconds since Jo Lual-Acuil in Feb. of 2018. (2/3/24)
- Had game-high three steals and hit a couple of big three-pointers in route to 11 points in a win over BYU (1/9/24)
- Tallied 15 points, including 4-of-4 from deep in a win over MVSU (12/22/23).
- Notched a season-high 25 points including a 5-plus minute stretch in the first half where he scored 14-straight points against Kansas City (11/14/23).
- Scored a Baylor career high with 15 points and tied a career-high with four Steals against John Brown (11/9/23)
- Brings the experience of 66 games and 64 starts over the last two seasons for the VCU Rams
- With VCU, he averaged 9.0 points and 1.7 assists while shooting 42% from the floor and 38.3% from long distance
- Finished fourth in the conference in three-point field goal percentage (.404), and ninth in steals per game (1.5) in 2022-23
- 2021-22 Atlantic 10 All-Rookie team, averaging 8.6 points, 2.5 rebounds and 1.8 assists in 29.1 minutes per game
- Became just the third true freshman since 2009 to start the season opener for the Rams
- Father, Tim, played basketball at Wisconsin-Green Bay after winning a Michigan State High School Championship alongside future NBA star Glen Rice and future NFL star Andre Rison

| 2023-24 GAME- | BY-G/ | ME | | | | | | | | | | | |
|--------------------|-------|----|-----|------|-----|------|----------|----|---|---|---|---|-----|
| OPPONENT | DATE | GS | MIN | FG | 3FG | FT | OR-DR-TR | PF | Α | T | В | S | PTS |
| vs. Auburn | 11/7 | * | 29 | 1/8 | 0/1 | 5/6 | 2-4-6 | 3 | 3 | 0 | 0 | 3 | 7 |
| JOHN BROWN | 11/9 | * | 25 | 6/10 | 2/4 | 1/3 | 0-2-2 | 1 | 3 | 0 | 0 | 4 | 15 |
| GARDNER-WEBB | 11/12 | * | 21 | 3/5 | 0/1 | 1/2 | 0-1-1 | 4 | 1 | 4 | 0 | 0 | 11 |
| KANSAS CITY | 11/14 | * | 27 | 8/9 | 4/5 | 5/5 | 0-1-1 | 1 | 4 | 3 | 0 | 0 | 25 |
| vs. Oregon State | 11/22 | * | 27 | 2/8 | 0/2 | 3/5 | 0-2-2 | 1 | 4 | 2 | 0 | 2 | 7 |
| vs. Florida | 11/24 | * | 33 | 1/8 | 1/4 | 0/0 | 0-4-4 | 1 | 4 | 0 | 1 | 1 | 3 |
| NICHOLLS | 11/28 | * | 21 | 4/8 | 2/3 | 3/4 | 1-1-2 | 0 | 3 | 1 | 1 | 0 | 13 |
| NORTHWESTERN STATE | 12/2 | * | 24 | 3/4 | 0/1 | 3/4 | 0-2-2 | 2 | 1 | 0 | 1 | 0 | 9 |
| SETON HALL | 12/5 | * | 26 | 2/6 | 0/1 | 2/2 | 0-3-3 | 0 | 3 | 3 | 1 | 1 | 6 |
| vs. Michigan State | 12/16 | * | 23 | 3/6 | 2/3 | 1/3 | 0-0-0 | 4 | 2 | 6 | 0 | 2 | 9 |
| vs. Duke | 12/20 | * | 25 | 0/5 | 0/2 | 4/4 | 0-0-0 | 1 | 2 | 1 | 1 | 0 | 4 |
| MISSISSIPPI VALLEY | 12/22 | * | 21 | 5/7 | 4/4 | 1/2 | 0-3-3 | 0 | 2 | 1 | 0 | 4 | 15 |
| CORNELL | 1/2 | * | 29 | 3/8 | 2/5 | 2/4 | 1-4-5 | 2 | 4 | 0 | 0 | 0 | 10 |
| at Oklahoma State | 1/6 | * | 23 | 2/5 | 0/1 | 0/0 | 0-2-2 | 4 | 1 | 0 | 0 | 1 | 4 |
| BYU | 1/9 | * | 28 | 4/9 | 2/4 | 1/3 | 1-3-4 | 0 | 3 | 1 | 0 | 3 | 11 |
| CINCINNATI | 1/13 | * | 15 | 2/4 | 0/1 | 0/0 | 0-1-1 | 3 | 0 | 0 | 0 | 0 | 4 |
| at Kansas State | 1/16 | * | 35 | 3/10 | 0/4 | 1/4 | 0-2-2 | 4 | 1 | 3 | 0 | 0 | 7 |
| at Texas | 1/20 | * | 30 | 5/10 | 2/4 | 3/3 | 0-5-5 | 1 | 1 | 0 | 0 | 1 | 15 |
| TCU | 1/27 | * | 33 | 2/5 | 1/3 | 2/5 | 0-0-0 | 3 | 1 | 2 | 1 | 1 | 7 |
| at UCF | 1/31 | * | 24 | 1/3 | 0/1 | 1/2 | 1-3-4 | 2 | 4 | 0 | 1 | 1 | 3 |
| IOWA STATE | 2/3 | * | 25 | 4/5 | 2/3 | 6/10 | 0-3-3 | 4 | 2 | 3 | 0 | 2 | 16 |
| TEXAS TECH | 2/6 | * | 32 | 5/10 | 1/4 | 3/4 | 1-4-5 | 3 | 2 | 2 | 0 | 1 | 14 |
| at Kansas | 2/10 | * | 35 | 3/7 | 2/5 | 0/0 | 1-1-2 | 0 | 0 | 2 | 0 | 0 | 8 |
| OKLAHOMA | 2/13 | * | 36 | 8/12 | 6/9 | 5/6 | 0-3-3 | 2 | 0 | 0 | 0 | 3 | 27 |
| at West Virginia | 2/17 | * | 31 | 7/11 | 5/9 | 1/2 | 0-1-1 | 4 | 4 | 2 | 0 | 1 | 20 |
| at BYU | 2/20 | * | 25 | 3/6 | 1/2 | 2/2 | 0-1-1 | 5 | 0 | 1 | 0 | 1 | 9 |
| HOUSTON | 2/24 | * | 43 | 3/9 | 1/3 | 4/4 | 0-4-4 | 2 | 5 | 0 | 2 | 0 | 11 |
| at TCU | 2/26 | * | 35 | 1/6 | 1/3 | 2/2 | 0-1-1 | 5 | 2 | 1 | 1 | 1 | 5 |
| KANSAS | 3/2 | * | 39 | 7/8 | 3/3 | 1/3 | 0-5-5 | 1 | 1 | 4 | 0 | 2 | 18 |
| TEXAS | 3/4 | * | 32 | 1/5 | 0/0 | 6/6 | 1-4-5 | 0 | 0 | 1 | 0 | 1 | 8 |
| at Texas Tech | 3/9 | | | | | | | | | | | | |

| NUNN | Jayder | l | | | | | | | | | | | | | | | | | | |
|---------|----------|-------|-----------|---------|------|----------|------|---------|------|-----|------|------|-----|-------|-----|-----|-----|-----|-----|-------|
| | | | | Field G | oals | 3-Poir | nt | F-Thro | ws | | Rebo | unds | ; | | | | | | Sco | oring |
| SEASO | N TEAM | GP-GS | MIN/AVG | FG-FGA | FG% | 3FG-3FGA | 3FG% | FT-FTA | FT% | OFF | DEF | TOT | AVG | PF-FO | Α | то | BLK | STL | PTS | AVG |
| 2021-2 | 2 VCU | 31-29 | 898/29.0 | 88-219 | .402 | 32-89 | .360 | 59-78 | .756 | 12 | 65 | 77 | 2.5 | 46-0 | 56 | 51 | 9 | 46 | 267 | 8.6 |
| 2022-2 | 3 VCU | 35-35 | 996/28.4 | 107-247 | .433 | 40-99 | .404 | 70-100 | .700 | 13 | 75 | 88 | 2.5 | 75-1 | 53 | 41 | 19 | 51 | 324 | 9.3 |
| 2023-2 | 4 Baylor | 30-30 | 849/28.3 | 102-217 | .470 | 44-95 | .463 | 74-105 | .705 | 9 | 70 | 79 | 2.6 | 63-2 | 63 | 44 | 13 | 37 | 322 | 10.7 |
| TOTAL I | OR Baylo | 30-30 | 849/28.3 | 102-217 | .470 | 44-95 | .463 | 74-105 | .705 | 9 | 70 | 79 | 2.6 | 63-2 | 63 | 44 | 13 | 37 | 322 | 10.7 |
| T | OTAL | 96-94 | 2743/28.6 | 297-683 | .435 | 116-283 | .410 | 203-283 | .717 | 34 | 210 | 244 | 2.5 | 184-3 | 172 | 136 | 41 | 134 | 913 | 9.5 |



15 - JOSH OJIANWUNA

F • 6-10 • 230 • SO. • 1L ASABA, NIGERIA (NBA GLOBAL ACADEMY)

SEASON HIGHS

Points: 11 vs. Cincinnati (1/13/24)

FG: 5 vs. West Virginia (2/17/24)

FGA: 5 vs. Nicholls (11/28/23), vs. Cincinnati (1/13/24), vs. West Virginia 3FG: -

3FGA: 1 at TCU (2/26/24)

FT: 4 vs. BYU (1/9/24)

FTA: 4 vs.Oregon State (11/22/23), vs. BYU (1/9/24) vs. Cincinnati (1/13/24)

Rebounds: 10 vs. John Brown (11/9/23) Assists: 2 vs. Oklahoma (2/13/24)

Turnovers: 4 at Kansas (2/10/24)

Blocks: 1 vs. Northwestern St. (12/2/23), vs. Cornell (1/2/24)

Steals: 3 vs. West Virginia (2/17/24) Minutes Played: 21 vs. MVSU (12/23/23)

CAREER HIGHS

Points: 11 vs. Nicholls (12/28/22), vs. TCU (1/4/23), vs. Cincinnati (1/13/24)

FG: 5 vs. West Virginia (2/17/24)

FGA: 7 vs. Tarleton (12/6/22), vs. Nicholls (12/28/22)

3FGA: 1 at TCU (2/26/24) FT: 4, vs. BYU (1/9/24)

FTA: 6 vs. Norfolk State (11/11/22), at Oklahoma (1/21/23)

Rebounds: 11 vs. Nicholls (12/28/22)

Assists: 2, three times

Turnovers: 4 at Kansas (2/10/24) Blocks: 3 vs. Nicholls (12/28/22)

Steals: 3 vs. West Virginia (2/17/24)

Minutes Played: 22 vs. Tarleton (12/6/22), at WVU (1/11/23)


| MISCELLANEOUS | | |
|---------------------------|-------|----------|
| | 23-24 | BU RECOR |
| Double-Figure Points: | 4 | 6-0 |
| Double-Figure Rebounds: | _ | 1-0 |
| Double-Doubles: | _ | 1-0 |
| 2+ Blocks: | _ | 2-0 |
| Led team in Points: | _ | _ |
| Led team in Rebounds: | 3 | 7-0 |
| Led team in Blocks: | 2 | 4-1 |
| Led team in Bench Points: | 8 | 19-2 |

OJIANWUNA NOTEBOOK

- 6-foot-10 sophomore from Asaba, Nigeria, who played at the NBA Global Academy
- Gave the Bears big minutes off the bench with 10 points and seven rebounds on 5-for-5 shooting in a win at WVU (2/14/24).
- Tied a career high with 11 points including three rim-rocking dunks to help lead Bu past Cincinnati (1/13/24).
- Notched a double-figure scoring effort for the third time in his career with 10 against Gardner-Webb (11/12/23)
- Tallied his second-career double-figure rebounding game with 10 boards against John Brown (11/9/23)
- Matched his career high with 11 points off the bench against TCU (1/4/23)
- Recorded his career-first double-double with 11 points and 11 rebounds against Nicholls (12/28/22)
- · Made his debut with the Bears as they represented Team USA in the inaugural GLOBL JAM in Toronto in July of 2021
- He arrived just hours before BU's game against Team Canada, but played 14 minutes, scoring 6 points and grabbing 4 rebounds
- Finished second on the team with 5.5 rebounds per game in four contests
- Attended NBA Academy Africa in 2017, before transitioning to NBA Global Academy in 2019
- Participated in the NCAA's Next Generation Sunday event at the 2019 Men's Final Four
- Competed for The NBA Academy Africa at the 2019 NBA Academy Games in Atlanta
- Participated in Basketball Without Borders Africa 2019 in Senegal
- Helped his team to a third-place finish in the 2018 NBA Academy Games for NBA Academy Africa
- · Competed alongside top prospects from the league's academies in a series of exhibition games at the NBA G League Winter Showcase in Las Vegas in December of 2018

| 2023-24 GAME- | BY-G/ | AME | | | | | | | | | | | |
|--------------------|-------|-----|-----|-----|-----|-----|----------|----|---|---|---|---|-----|
| OPPONENT | DATE | GS | MIN | FG | 3FG | FT | OR-DR-TR | PF | Α | T | В | S | PTS |
| vs. Auburn | 11/7 | | 16 | 1/2 | 0/0 | 1/2 | 3-2-5 | 4 | 1 | 2 | 0 | 0 | 3 |
| JOHN BROWN | 11/9 | | 12 | 3/4 | 0/0 | 1/3 | 8-2-10 | 0 | 0 | 2 | 0 | 0 | 7 |
| GARDNER-WEBB | 11/12 | | 17 | 4/4 | 0/0 | 2/2 | 3-5-8 | 3 | 0 | 1 | 0 | 1 | 10 |
| KANSAS CITY | 11/14 | | 14 | 0/0 | 0/0 | 0/0 | 1-1-1 | 2 | 0 | 1 | 0 | 2 | 0 |
| vs. Oregon State | 11/22 | | 15 | 3/3 | 0/0 | 1/4 | 1-2-3 | 4 | 0 | 2 | 0 | 1 | 7 |
| vs. Florida | 11/24 | | 19 | 2/2 | 0/0 | 3/4 | 2-3-5 | 4 | 0 | 0 | 0 | 0 | 7 |
| NICHOLLS | 11/28 | | 13 | 2/5 | 0/0 | 0/0 | 2-2-4 | 1 | 0 | 1 | 0 | 0 | 4 |
| NORTHWESTERN STATE | 12/2 | | 14 | 2/2 | 0/0 | 1/2 | 2-2-4 | 2 | 1 | 0 | 1 | 0 | 5 |
| SETON HALL | 12/5 | | 14 | 2/2 | 0/0 | 0/0 | 1-0-1 | 2 | 1 | 0 | 0 | 2 | 4 |
| vs. Michigan State | 12/16 | | 20 | 3/3 | 0/0 | 0/0 | 1-2-3 | 3 | 0 | 1 | 0 | 1 | 6 |
| vs. Duke | 12/20 | | 11 | 0/0 | 0/0 | 0/0 | 0-0-0 | 0 | 0 | 0 | 0 | 0 | 0 |
| MISSISSIPPI VALLEY | 12/22 | * | 21 | 3/4 | 0/0 | 1/1 | 0-3-3 | 3 | 1 | 1 | 0 | 0 | 7 |
| CORNELL | 1/2 | | 16 | 3/4 | 0/0 | 1/2 | 0-1-1 | 2 | 0 | 0 | 1 | 2 | 7 |
| at Oklahoma State | 1/6 | | 15 | 3/3 | 0/0 | 0/0 | 2-2-4 | 2 | 0 | 2 | 0 | 0 | 6 |
| BYU | 1/9 | | 16 | 0/1 | 0/0 | 4/4 | 1-2-3 | 2 | 0 | 0 | 0 | 1 | 4 |
| CINCINNATI | 1/13 | | 25 | 4/5 | 0/0 | 3/4 | 2-2-4 | 0 | 0 | 1 | 0 | 0 | 11 |
| at Kansas State | 1/16 | | 21 | 3/4 | 0/0 | 1/2 | 3-1-4 | 3 | 0 | 1 | 0 | 1 | 7 |
| at Texas | 1/20 | | 19 | 0/0 | 0/0 | 0/0 | 1-0-1 | 3 | 0 | 1 | 1 | 0 | 0 |
| TCU | 1/27 | | 14 | 2/3 | 0/0 | 1/1 | 0-1-1 | 1 | 0 | 0 | 0 | 0 | 5 |
| at UCF | 1/31 | | 14 | 4/5 | 0/0 | 0/0 | 2-1-3 | 1 | 0 | 0 | 0 | 0 | 8 |
| IOWA STATE | 2/3 | | 16 | 2/3 | 0/0 | 0/1 | 3-1-4 | 4 | 1 | 3 | 0 | 0 | 4 |
| TEXAS TECH | 2/6 | | 13 | 2/2 | 0/0 | 0/0 | 0-2-2 | 2 | 1 | 1 | 0 | 0 | 4 |
| at Kansas | 2/10 | | 8 | 0/0 | 0/0 | 0/0 | 0-0-0 | 0 | 0 | 4 | 0 | 0 | 0 |
| OKLAHOMA | 2/13 | | 14 | 1/2 | 0/0 | 0/1 | 0-0-0 | 2 | 2 | 1 | 0 | 0 | 2 |
| at West Virginia | 2/17 | | 16 | 5/5 | 0/0 | 0/1 | 3-4-7 | 3 | 3 | 1 | 0 | 3 | 10 |
| at BYU | 2/20 | | 15 | 2/3 | 0/0 | 0/0 | 1-3-4 | 1 | 0 | 1 | 0 | 0 | 4 |
| HOUSTON | 2/24 | | 9 | 0/2 | 0/0 | 2/2 | 3-1-4 | 0 | 0 | 1 | 0 | 0 | 2 |
| at TCU | 2/26 | | 19 | 0/5 | 0/1 | 1/2 | 2-2-4 | 2 | 1 | 0 | 0 | 1 | 1 |
| KANSAS | 3/2 | | 14 | 2/2 | 0/0 | 2/2 | 0-1-1 | 1 | 0 | 1 | 0 | 0 | 6 |
| TEXAS | 3/4 | | 15 | 4/4 | 0/0 | 2/2 | 1-3-4 | 1 | 0 | 1 | 0 | 1 | 10 |
| at Texas Tech | 3/9 | | | | | | | | | | | | |

| OJIAN | WUNA, | Josh | | | | | | | | | | | | | | | | | | |
|--------|----------|-------|----------|---------|------|----------|------|--------|------|-----|------|------|-----|-------|----|----|-----|-----|-----|------|
| | | | | Field G | oals | 3-Poir | nt | F-Thr | ows | | Rebo | unds | | | | | | | Sco | ring |
| SEASO | N TEAM | GP-GS | MIN/AVG | FG-FGA | FG% | 3FG-3FGA | 3FG% | FT-FTA | FT% | OFF | DEF | TOT | AVG | PF-FO | Α | то | BLK | STL | PTS | AVG |
| 2022-2 | 3 Baylor | 29-0 | 381/13.1 | 46-78 | .590 | 0-0 | .000 | 29-44 | .659 | 46 | 55 | 101 | 3.5 | 55-0 | 7 | 19 | 11 | 11 | 121 | 4.2 |
| 2023-2 | 4 Baylor | 30-1 | 461/15.4 | 62-84 | .738 | 0-1 | .000 | 27-42 | .643 | 47 | 51 | 98 | 3.3 | 68-0 | 9 | 30 | 3 | 13 | 151 | 5.0 |
| TC | TAL | 59-1 | 842/14.3 | 108-162 | .667 | 0-1 | .000 | 56-86 | .651 | 93 | 106 | 199 | 3.4 | 123-0 | 16 | 49 | 14 | 24 | 272 | 4.6 |



23 - JONATHAN TCHAMWA TCHATCHOUA

F • 6-8 • 250 • SR. • 2L **DOUALA, CAMEROON** (NBA GLOBAL ACADEMY - AUSTRALIA / UNLV)

SEASON HIGHS

Points:10 vs. MVSU (12/22/23) FG: 5 vs. MVSU (12/22/23) FGA: 8 vs. MVSU (12/22/23) 3FG: 1 three times 3FGA: 2 vs. Northwetsern St. (12/2/23)

FT: -

FTA: -

Rebounds: 7 vs. Nicholls (11/28/23) Assists: 2 vs. Nicholls (11/28/23)

Turnovers: 2 vs. Nicholls (11/28/23), vs. MVSU (12/22/23)

Blocks: 1, three times Steals: 1 vs. Nicholls (11/28/23) Minutes Played: 19 vs. MVSU (12/22/23)

CAREER HIGHS

Points: — 21 at Kansas State (2/9/22) FG: - 9 at Kansas State (2/9/22) **FGA:** - 10, three times

3FG: -2, three times 3FGA: - 5 vs. Oklahoma (2/8/23)

FT: — 9 vs. Colorado State (1/2/19) FTA: - 10 vs. Colorado State (1/2/19)

Rebounds: - 13 vs. UAPB (12/4/21)

Assists: - 2, six times **Turnovers:** -4, four times

Blocks: - 4 at Oklahoma State (1/23/21)

Steals: — 2, 12 times

Minutes Played: - 40 vs. BYU (12/15/18)

MISCELLANEOUS

| | 23-24 | BU CAREER | BU RECORD |
|---------------------------|-------|-----------|-----------|
| Double-Figure Points: | _ | 19 | 17-2 |
| Double-Figure Rebounds: | _ | 9 | 7-2 |
| Double-Doubles: | _ | 4 | 3-1 |
| 20+ Points: | _ | 1 | 1-0 |
| 2+ Blocks: | _ | 5 | 5-0 |
| Led team in Points: | _ | 2 | 2-0 |
| Led team in Rebounds: | 1 | 26 | 21-5 |
| Led team in Blocks: | _ | 16 | 13-3 |
| Led team in Bench Points: | _ | 21 | 17-4 |
| | | | |

TCHAMWA TCHATCHOUA NOTEBOOK

- Sixth-year senior big man with tremendous athleticism, extremely coachable
- Made his career-first start at Baylor against Auburn (11/7/23)
- Lost 20 pounds this offseason to improve mobility
- Recorded his first double-double in over a year with 11 points and 12 rebounds at Kansas State (2/21/23)
- Scored in double-figures (11) for the first time since Feb. 9, 2022, against WVU (2/13/23).
- Made his return to the court 357 days after a devastating knee injury and scored 8 points on a career-high two threes vs. Tech (2/4/23)
- Suffered season-ending injury in win over Texas (2/12/22)
- Had a 4 1/2 hour surgery on 2/13 to repair multiple ligaments in left knee
- Had a second surgery to repair nerve damage in his knee on July 1st
- Honored as 2022 Big 12 Defensive Player of the Year and named to Big 12 All-Defensive Team
- · Coaches refer to him as "Everyday Jon," because they know he's going to be the same energy-giving person every day
- Transferred to Baylor after playing one year at UNLY, sat out 2019-20 season and participated on BU practice squad
- Scored in double-figures off bench in 10 of final 20 games in 2021-22; did so in 7 of previous 65 collegiate games
- Has 19 career double-figure scoring games (18 at BU; Bears are 17-1), 11 career double-figure rebounding games (9 at BU)
- Had 11 points and 6 rebounds in 21 minutes of Final Four win vs. Houston (4/3/21), highest-scoring game since Dec. 29, 2020
- Played 31 games (11 starts) as freshman at UNLV, averaging 3.4 PPG, 3.5 RPG, 0.7 BPG in 13.3 MPG
- Recorded career-first double-double with 13 points and 12 rebounds in 16 minutes vs. Colorado State (1/2/19) while at UNLV
- Played 40 minutes in overtime win in first collegiate start vs. BYU (12/15/18) while at UNLV
- Born in Cameroon, moved to Australia and played at NBA Global Academy for final two high school seasons

| 2023-24 GAME- | BY-G/ | ME | | | | | | | | | | | |
|--------------------|-------|----|-----|-----|-----|-----|----------|----|---|---|---|---|-----|
| OPPONENT | DATE | GS | MIN | FG | 3FG | FT | OR-DR-TR | PF | Α | T | В | S | PTS |
| vs. Auburn | 11/7 | * | 7 | 0/0 | 0/0 | 0/0 | 1-0-1 | 1 | 0 | 0 | 0 | 0 | 0 |
| JOHN BROWN | 11/9 | * | 7 | 1/2 | 0/1 | 0/0 | 0-3-3 | 0 | 1 | 0 | 1 | 0 | 2 |
| GARDNER-WEBB | 11/12 | | | | | | DNP | | | | | | |
| KANSAS CITY | 11/14 | | 9 | 0/1 | 0/0 | 0/0 | 0-1-1 | 0 | 0 | 1 | 0 | 0 | 0 |
| vs. Oregon State | 11/22 | | | | | | DNP | | | | | | |
| vs. Florida | 11/24 | | 9 | 1/1 | 1/1 | 0/0 | 1-3-4 | 1 | 0 | 1 | 0 | 0 | 3 |
| NICHOLLS | 11/28 | | 15 | 2/3 | 1/1 | 0/0 | 2-5-7 | 2 | 2 | 2 | 0 | 1 | 5 |
| NORTHWESTERN STATE | 12/2 | | 9 | 1/2 | 1/2 | 0/0 | 0-1-1 | 1 | 0 | 0 | 1 | 0 | 3 |
| SETON HALL | 12/5 | | | | | | DNP | | | | | | |
| vs. Michigan State | 12/16 | | | | | | DNP | | | | | | |
| vs. Duke | 12/20 | | 3 | 0/1 | 0/0 | 0/0 | 0-0-0 | 1 | 0 | 0 | 0 | 0 | 0 |
| MISSISSIPPI VALLEY | 12/22 | | 19 | 5/8 | 0/1 | 0/0 | 1-1-2 | 0 | 1 | 2 | 1 | 0 | 10 |
| CORNELL | 1/2 | | 3 | 0/1 | 0/1 | 0/0 | 0-0-0 | 0 | 0 | 0 | 0 | 0 | 0 |
| at Oklahoma State | 1/6 | | | | | | DNP | | | | | | |
| BYU | 1/9 | | | | | | DNP | | | | | | |
| CINCINNATI | 1/13 | | 2 | 0/1 | 0/0 | 0/0 | 0-1-1 | 0 | 0 | 0 | 0 | 0 | 0 |
| at Kansas State | 1/16 | | | | | | DNP | | | | | | |
| at Texas | 1/20 | | | | | | DNP | | | | | | |
| TCU | 1/27 | | | | | | DNP | | | | | | |
| at UCF | 1/31 | | 2 | 0/0 | 0/0 | 0/0 | 0-0-0 | 0 | 0 | 1 | 0 | 0 | 0 |
| IOWA STATE | 2/3 | | 5 | 0/0 | 0/0 | 0/0 | 0-1-1 | 2 | 0 | 1 | 0 | 0 | 0 |
| TEXAS TECH | 2/6 | | 2 | 0/1 | 0/0 | 0/0 | 1-0-1 | 0 | 0 | 0 | 0 | 0 | 0 |
| at Kansas | 2/10 | | 3 | 0/2 | 0/2 | 0/0 | 0-0-0 | 0 | 0 | 0 | 0 | 0 | 0 |
| OKLAHOMA | 2/13 | | | | | | DNP | | | | | | |
| at West Virginia | 2/17 | | 4 | 0/0 | 0/0 | 0/0 | 0-1-1 | 1 | 1 | 0 | 0 | 0 | 0 |
| at BYU | 2/20 | | | | | | DNP | | | | | | |
| HOUSTON | 2/24 | | 3 | 0/0 | 0/0 | 0/0 | 0-0-0 | 0 | 0 | 1 | 0 | 0 | 0 |
| at TCU | 2/26 | | | | | | DNP | | | | | | |
| KANSAS | 3/2 | | | | | | DNP | | | | | | |
| TEXAS | 3/4 | | 1 | 0/0 | 0/0 | 0/0 | 0-0-0 | 0 | 0 | 0 | 0 | 0 | 0 |
| at Texas Tech | 3/9 | | | | | | | | | | | | |

| TCHAMV | VA TCH | IATCH | OUA, Jon | athan | | | | | | | | | | | | | | | | |
|----------|----------|--------|-----------|---------|------|----------|------|---------|------|-----|------|------|-----|-------|----|-----|-----|-----|-----|------|
| | | | | Field G | oals | 3-Poi | nt | F-Thro | ws | | Rebo | unds | | | | | | | Sco | ring |
| SEASON | TEAM | GP-GS | MIN/AVG | FG-FGA | FG% | 3FG-3FGA | 3FG% | FT-FTA | FT% | OFF | DEF | TOT | AVG | PF-FO | Α | то | BLK | STL | PTS | AVG |
| 2018-19 | UNLV | 31-11 | 410/13.2 | 38-80 | .475 | 0-3 | .000 | 30-44 | .682 | 57 | 50 | 107 | 3.5 | 68-0 | 6 | 25 | 21 | 7 | 106 | 3.4 |
| 2020-21 | Baylor | 29-0 | 556/19.2 | 76-132 | .576 | 0-0 | .000 | 34-44 | .773 | 57 | 87 | 144 | 5.0 | 63-0 | 13 | 27 | 19 | 15 | 186 | 6.4 |
| 2021-22 | Baylor | 25-0 | 523/20.9 | 88-130 | .677 | 6-13 | .462 | 27-35 | .771 | 54 | 116 | 170 | 6.8 | 57-2 | 17 | 29 | 9 | 17 | 209 | 8.4 |
| 2022-23 | Baylor | 12-0 | 222/18.5 | 22-46 | .478 | 6-14 | .429 | 11-13 | .846 | 16 | 41 | 57 | 4.8 | 23-0 | 6 | 12 | 4 | 4 | 61 | 5.1 |
| 2023-24 | Baylor | 17-2 | 101/5.9 | 10-23 | .435 | 3-9 | .333 | 0-0 | .000 | 6 | 17 | 23 | 1.4 | 9-0 | 5 | 9 | 3 | 1 | 23 | 1.4 |
| TOTAL FO | R Baylor | 83-2 | 1401/16.9 | 196-331 | .592 | 15-36 | .417 | 72-92 | .783 | 133 | 261 | 394 | 4.7 | 152-2 | 41 | 77 | 35 | 37 | 479 | 5.8 |
| тот | AL | 114-13 | 1811/15.9 | 234-411 | .569 | 15-39 | .385 | 102-136 | .750 | 190 | 311 | 501 | 4.4 | 220-2 | 47 | 102 | 56 | 44 | 585 | 5.1 |



4 - JA'KOBE WALTER

G • 6-5 • 195 • FR. • HS MCKINNEY, TEXAS (LINK ACADEMY)

SEASON/CAREER HIGHS

Points: 28 vs. Auburn (11/7/23)

FG: 7 vs. Auburn (11/7/23), vs. Oregon State (11/22/23), vs. Houston (2/24/24)

FGA: 19 vs. Cornell (1/2/24)

3FG: 5 vs. MVSU (12/22/23) vs. Houston (2/24/24)

3FGA: 14 vs. WVU (2/17/24)

FT: 10 vs. Auburn (11/7/23), vs. TCU (1/27/24)

FTA: 11 at Texas (1/20/24) Rebounds: 9 vs. Cornell (1/2/24)

Assists: 5 vs. MVSU (12/22/23), vs. TCU (1/27/24)

Turnovers: 5 at Kansas (2/10/24)

Blocks: 1 vs. Florida (11/24/23), vs. Seton Hall (12/5/23)

Steals: 4 vs. Oregon State (11/22/23), vs. Northwestern St. (12/2/23)

Minutes Played: 43 vs. Houston (2/24/24)

MISCELLANEOUS 2023-24 **BU RECORD Double-Figure Points:** 22 16-6 20+ Points: 8 6-2 5+ Assists: 2 1-1 Led team in Points: 8 6-2 Led team in Rebounds: 5-2 Led team in Assists: Led team in Bench Points:

WALTER NOTEBOOK

- Highly-touted freshman from McKninney, Texas, by way of Link Academy in Branson, Mo.
- Tallied a game-high 23 points on 7-of-13 shooting and tied a career high with five threes against Houston (2/24/24).
- Scored a game-high 23 points, his seventh 20-point game of the season to lead BU past West Virginia (2/17/24).
- Scored 17 points and pulled down a game-high 8 rebounds and two steals at No. 4 Kansas (2/10/24).
- Was the KenPom game MVP with a game-highs in points (22) and rebounds (7) at Texas (1/20/24).
- Scored all 14 of his points in the second half on 4-of-8 shooting to lead the Bears past Cincinnati (1/13/24).
- Netted his second-straight 20-point game with 23 points and a career-high 9 rebounds in the first game at Foster Pavilion (1/2/24).
- Shot 4-of-7 from three-point range en route to 15 points and five rebounds against Seton Hall (12/5/23)
- Named to the NIT Season Tip-Off All-Tournament Team after averaging 17.5 points, 5 rebounds and 2 steals in the event (11/24/23)
- Stuffed the stat sheet with 24 points, 5 rebounds, 3 assists and 4 steals in win over Oregon State (11/22/23)
- Named Big 12 Player of the Week on Nov. 13, becoming the first BU Freshman to win the award.
- scored a team-leading 14 points and pulled down a career-high 8 rebounds against Gardner-Webb (11/12/23)
- Set a program record for the most points by a freshman in his debut with 28, and became just the 4th freshman in Big 12 with at least 28 points in his debut, and the only one to do it against a power-conference opponent (11/7/23)
- Went 10-for 10 from the free throw line, making him the ninth different player in program history to shoot 1.000 percent from the line [minimum 10 attempts] (11/7/23)
- · Sixth McDonald's All-American in program history
- Poured in 10 points of 4-of-6 shooting in 14 minutes for the West squad in the 2023 McDonald's All-American Game
- Baylor's third-straight Preseason Big 12 Freshman of the Year, following Keyonte George (2022) and Kendall Brown (2021)
- Preseason All-Big 12 Honorable Mention selection
- Jerry West Award (Top Shooting Guard) Preseason Top-20 selection
- ESPN's No. 17 rated player
- Led McKinney to its first-ever state championship game, where he scored a team-high 23 points against Duncanville
- 2021-22 Texas Association of Basketball Coaches All-State Team and the 6A All-State Tournament Team
- · Averaged 23.3 points and 7.6 rebounds en route to 5-6A Offensive Player of the Year honors
- First name is a combination of Michael Jordan and Kobe Bryant

| 2023-24 GAME- | RV-G/ | MI: | | | | | | | | | | | |
|--------------------|-------|-----|-----|------|------|-------|----------|----|---|---|---|---|-----|
| OPPONENT | DATE | GS | MIN | FG | 3FG | FT | OR-DR-TR | PF | Α | T | В | S | PTS |
| vs. Auburn | 11/7 | * | 33 | 7/13 | 4/6 | 10/10 | 3-3-6 | 2 | 0 | 2 | 0 | 0 | 28 |
| JOHN BROWN | 11/9 | * | 24 | 3/9 | 1/6 | 0/0 | 0-1-1 | 0 | 1 | 1 | 0 | 1 | 7 |
| GARDNER-WEBB | 11/12 | * | 33 | 4/11 | 0/4 | 6/9 | 2-6-8 | 0 | 0 | 2 | 0 | 2 | 14 |
| KANSAS CITY | 11/14 | * | 26 | 6/11 | 4/6 | 7 7 | 3-1-4 | 0 | 0 | 1 | 0 | 0 | 23 |
| vs. Oregon State | 11/22 | * | 30 | 7/13 | 4/8 | 6/6 | 2-3-5 | 2 | 3 | 0 | 0 | 4 | 24 |
| vs. Florida | 11/24 | * | 17 | 3/7 | 2/4 | 3/4 | 1-4-5 | 4 | 0 | 2 | 1 | 0 | 11 |
| NICHOLLS | 11/28 | * | 28 | 1/8 | 0/3 | 0/0 | 1-1-2 | 1 | 1 | 1 | 0 | 1 | 2 |
| NORTHWESTERN STATE | 12/2 | * | 25 | 4/11 | 0/5 | 2/3 | 0-1-1 | 0 | 2 | 0 | 0 | 4 | 10 |
| SETON HALL | 12/5 | * | 29 | 4/10 | 4/7 | 3/3 | 1-4-5 | 2 | 3 | 0 | 1 | 0 | 15 |
| vs. Michigan State | 12/16 | * | 33 | 3/9 | 0/1 | 3/3 | 0-2-2 | 3 | 2 | 0 | 0 | 1 | 9 |
| vs. Duke | 12/20 | * | 31 | 5/11 | 3/6 | 2-2 | 1-3-4 | 4 | 1 | 4 | 0 | 1 | 15 |
| MISSISSIPPI VALLEY | 12/22 | * | 23 | 9/14 | 5/9 | 3/4 | 1-3-4 | 0 | 5 | 0 | 0 | 2 | 26 |
| CORNELL | 1/2 | * | 30 | 9/19 | 4/9 | 1/2 | 4-5-9 | 1 | 3 | 1 | 0 | 1 | 23 |
| at Oklahoma State | 1/6 | * | 38 | 2/11 | 1/5 | 2/2 | 2-4-6 | 2 | 1 | 0 | 1 | 1 | 7 |
| BYU | 1/9 | * | 30 | 6/11 | 2/5 | 2/4 | 1-1-2 | 2 | 0 | 0 | 0 | 0 | 16 |
| CINCINNATI | 1/13 | * | 37 | 4/11 | 1/6 | 0/0 | 0-7-7 | 1 | 1 | 3 | 0 | 1 | 14 |
| at Kansas State | 1/16 | * | 26 | 3/11 | 0/5 | 2/2 | 3-2-5 | 4 | 2 | 1 | 1 | 0 | 7 |
| at Texas | 1/20 | * | 36 | 5/12 | 3/7 | 9/11 | 1-6-7 | 2 | 1 | 0 | 0 | 2 | 22 |
| TCU | 1/27 | * | 41 | 2/12 | 2/9 | 9/10 | 2-5-7 | 4 | 5 | 2 | 0 | 1 | 15 |
| at UCF | 1/31 | * | 32 | 1/4 | 1/2 | 5/6 | 0-2-2 | 1 | 1 | 1 | 0 | 3 | 8 |
| IOWA STATE | 2/3 | * | 31 | 2/10 | 1/6 | 2/2 | 3-3-6 | 1 | 3 | 3 | 0 | 1 | 7 |
| TEXAS TECH | 2/6 | * | 33 | 2/9 | 1/5 | 3/4 | 2-0-2 | 3 | 2 | 1 | 1 | 2 | 8 |
| at Kansas | 2/10 | * | 30 | 5/12 | 2/9 | 5/5 | 2-6-8 | 3 | 3 | 5 | 0 | 2 | 17 |
| OKLAHOMA | 2/13 | * | 33 | 3/8 | 1/4 | 3/4 | 1-5-6 | 2 | 1 | 0 | 0 | 0 | 10 |
| at West Virginia | 2/17 | * | 35 | 6/17 | 4/14 | 7/8 | 0-0-0 | 2 | 1 | 1 | 0 | 1 | 23 |
| at BYU | 2/20 | * | 32 | 3/9 | 0/3 | 7/9 | 1-2-3 | 2 | 0 | 1 | 0 | 1 | 13 |
| HOUSTON | 2/24 | * | 44 | 7/13 | 5/10 | 4/5 | 0-4-4 | 5 | 0 | 2 | 0 | 0 | 23 |
| at TCU | 2/26 | * | 39 | 4/13 | 3/8 | 5/6 | 1-3-4 | 1 | 1 | 3 | 0 | 2 | 16 |
| KANSAS | 3/2 | * | 39 | 3/13 | 2/9 | 3/5 | 2-6-8 | 3 | 2 | 1 | 0 | 0 | 11 |
| TEXAS | 3/4 | * | 37 | 2/5 | 2/3 | 9/12 | 0-3-3 | 3 | 3 | 3 | 0 | 0 | 15 |
| at Texas Tech | 3/9 | | | | | | | | | | | | |

| WALTER, Ja'kobe | | | | | | | | | | | | | | | | | | | | |
|-----------------|---|-------|----------|---------|------|----------|------|---------|------|-----|-----|-----|-----|-------|----|-----|------|-----|-----|------|
| | Field Goals 3-Point F-Throws Rebounds Sco | | | | | | | | | | | | | | | Sco | ring | | | |
| SEASON T | TEAM | GP-GS | MIN/AVG | FG-FGA | FG% | 3FG-3FGA | 3FG% | FT-FTA | FT% | OFF | DEF | TOT | AVG | PF-FO | Α | то | BLK | STL | PTS | AVG |
| 2023-24 I | Baylor | 30-30 | 951/31.7 | 125-327 | .382 | 62-185 | .335 | 128-154 | .831 | 40 | 95 | 135 | 4.5 | 61-1 | 48 | 41 | 5 | 33 | 440 | 14.7 |
| TOTA | \L | 30-30 | 951/31.7 | 125-327 | .382 | 62-185 | .335 | 128-154 | .831 | 40 | 95 | 135 | 4.5 | 61-1 | 48 | 41 | 5 | 33 | 440 | 14.7 |

2023-24 SEASON STATISTICS



2023-24 Baylor Men's Basketball Combined Team Statistics All games

Page 1/1 **as of Mar 05, 2024**

| Game Records | | | | |
|----------------|---------|------|------|---------|
| Record | Overall | Home | Away | Neutral |
| ALL GAMES | 22-8 | 15-2 | 4-4 | 3-2 |
| CONFERENCE | 11-6 | 7-2 | 4-4 | 0-0 |
| NON-CONFERENCE | 11-2 | 8-0 | 0-0 | 3-2 |

| Score by Periods | | | | |
|------------------|------|------|----|------|
| Team | 1st | 2nd | ОТ | тот |
| Baylor | 1129 | 1273 | 58 | 2460 |
| Opponents | 1003 | 1071 | 66 | 2140 |

| Tea | am Box Score Total 3-Point F-Throw Rebounds | | | | | | | | | | | | | | | | | | | | | |
|------------|---|-------|---------|------|----------|------|----------|------|---------|------|-----|-----|-------|------|-----|----|-----|-----|-----|-----|------|------|
| NI. | Diavas | | | | Total | | 3-Poir | nt | F-Thro | w | | Reb | ounds | | | | | | | | | |
| No. Player | | GP-GS | MIN | AVG | FG-FGA | FG% | 3FG-3FGA | 3FG% | FT-FTA | FT% | OFF | DEF | TOT | AVG | PF | DQ | Α | то | BLK | STL | PTS | AVG |
| 4 | WALTER, Ja'Kobe | 30-30 | 950:42 | 31.7 | 125-327 | .382 | 62-185 | .335 | 128-154 | .831 | 40 | 95 | 135 | 4.5 | 61 | 1 | 48 | 41 | 5 | 33 | 440 | 14.7 |
| 10 | DENNIS, RayJ | 30-30 | 1011:38 | 33.7 | 154-309 | .498 | 34-92 | .370 | 64-90 | .711 | 13 | 103 | 116 | 3.9 | 73 | 2 | 203 | 103 | 1 | 42 | 406 | 13.5 |
| 11 | BRIDGES, Jalen | 30-30 | 936:49 | 31.2 | 119-258 | .461 | 63-149 | .423 | 55-66 | .833 | 52 | 109 | 161 | 5.4 | 42 | 0 | 44 | 27 | 19 | 33 | 356 | 11.9 |
| 13 | LOVE, Langston | 23-0 | 576:31 | 25.1 | 83-180 | .461 | 36-73 | .493 | 53-67 | .791 | 15 | 49 | 64 | 2.8 | 40 | 0 | 28 | 24 | 5 | 9 | 255 | 11.1 |
| 21 | MISSI, Yves | 29-27 | 668:36 | 23.1 | 123-197 | .624 | 0-0 | .000 | 75-123 | .610 | 79 | 86 | 165 | 5.7 | 73 | 0 | 12 | 30 | 44 | 18 | 321 | 11.1 |
| 2 | NUNN, Jayden | 30-30 | 849:11 | 28.3 | 102-217 | .470 | 44-95 | .463 | 74-105 | .705 | 9 | 70 | 79 | 2.6 | 63 | 2 | 63 | 44 | 13 | 37 | 322 | 10.7 |
| 15 | OJIANWUNA, Josh | 30-1 | 461:07 | 15.4 | 62-84 | .738 | 0-1 | .000 | 27-42 | .643 | 47 | 51 | 98 | 3.3 | 68 | 0 | 9 | 30 | 3 | 13 | 151 | 5.0 |
| 12 | GRIMES, Dantwan | 12-0 | 100:32 | 8.4 | 18-30 | .600 | 8-12 | .667 | 12-15 | .800 | 3 | 12 | 15 | 1.3 | 8 | 0 | 16 | 3 | 0 | 8 | 56 | 4.7 |
| 33 | LOHNER, Caleb | 30-0 | 257:17 | 8.6 | 25-45 | .556 | 2-9 | .222 | 11-14 | .786 | 19 | 41 | 60 | 2.0 | 26 | 0 | 9 | 11 | 3 | 5 | 63 | 2.1 |
| 1 | LITTLE, Miro | 29-0 | 223:24 | 7.7 | 18-40 | .450 | 9-23 | .391 | 13-18 | .722 | 7 | 32 | 39 | 1.3 | 29 | 0 | 19 | 14 | 0 | 5 | 58 | 2.0 |
| 23 | TCHAMWA TCHATCHOUA, Jonathan | 17-2 | 100:31 | 5.9 | 10-23 | .435 | 3-9 | .333 | 0-0 | .000 | 6 | 17 | 23 | 1.4 | 9 | 0 | 5 | 9 | 3 | 1 | 23 | 1.4 |
| 20 | SACKS, Austin | 9-0 | 13:43 | 1.5 | 3-7 | .429 | 3-7 | .429 | 0-0 | .000 | 1 | 1 | 2 | 0.2 | 2 | 0 | 1 | 4 | 0 | 0 | 9 | 1.0 |
| Tea | am | | | | | | | | | | 51 | 45 | 96 | | | | | 22 | | | | |
| Tot | tal | 30 | 6150 | | 842-1717 | .490 | 264-655 | .403 | 512-694 | .738 | 342 | 711 | 1053 | 35.1 | 494 | 5 | 457 | 362 | 96 | 204 | 2460 | 82.0 |
| Op | ponents | 30 | 6150 | | 779-1714 | .454 | 205-611 | .336 | 377-519 | .726 | 275 | 597 | 872 | 29.1 | 580 | 16 | 406 | 364 | 103 | 206 | 2140 | 71.3 |

Team Statistics

| | BAYLOR | OPP |
|------------------------|----------|----------|
| Scoring | 2460 | 2140 |
| Points per game | 82.0 | 71.3 |
| Scoring margin | +10.7 | - |
| Field goals-att | 842-1717 | 779-1714 |
| Field goal pct | .490 | .454 |
| 3 point fg-att | 264-655 | 205-611 |
| 3-point FG pct | .403 | .336 |
| 3-pt FG made per game | 8.8 | 6.8 |
| Free throws-att | 512-694 | 377-519 |
| Free throw pct | .738 | .726 |
| F-Throws made per game | 17.1 | 12.6 |
| Rebounds | 1053 | 872 |
| Rebounds per game | 35.1 | 29.1 |
| Rebounding margin | +6.0 | - |
| Assists | 457 | 406 |
| Assists per game | 15.2 | 13.5 |
| Turnovers | 362 | 364 |
| Turnovers per game | 12.1 | 12.1 |
| Turnover margin | +0.1 | - |
| Assist/turnover ratio | 1.3 | 1.1 |
| Steals | 204 | 206 |
| Steals per game | 6.8 | 6.9 |
| Blocks | 96 | 103 |
| Blocks per game | 3.2 | 3.4 |
| Winning streak | 3 | - |
| Home win streak | 2 | - |
| Attendance | 133015 | 90060 |
| Home games-Avg/Game | 17-7824 | 8-11258 |
| Neutral site-Avg/Game | - | 5-7662 |

Team Results

| Date | Opponent | | Score | Att. |
|------------|------------------|------|---------|-------|
| 11/07/2023 | vs Auburn | w | 88-82 | 3028 |
| 11/09/2023 | John Brown | w | 96-70 | 9414 |
| 11/12/2023 | Gardner-Webb | w | 77-62 | 8037 |
| 11/14/2023 | Kansas City | w | 99-61 | 7903 |
| 11/22/2023 | vs Oregon St. | l w | 88-72 | 1873 |
| 11/24/2023 | vs Florida | w | 95-91 | 1620 |
| 11/28/2023 | Nicholls | w | 108-70 | 7166 |
| 12/02/2023 | Northwestern St. | W | 91-40 | 8432 |
| 12/05/2023 | Seton Hall | w | 78-60 | 8269 |
| 12/16/2023 | vs Michigan St. | L | 64-88 | 13277 |
| 12/20/2023 | vs Duke | L | 70-78 | 18512 |
| 12/22/2023 | Mississippi Val. | w | 107-48 | 8794 |
| 01/02/2024 | Cornell | w | 98-79 | 7500 |
| 01/06/2024 | at Oklahoma St. | Wot | 75-70 | 6513 |
| 01/09/2024 | BYU | w | 81-72 | 7500 |
| 01/13/2024 | Cincinnati | w | 62-59 | 7500 |
| 01/16/2024 | at Kansas St. | Lot | 64-68 | 10055 |
| 01/20/2024 | at Texas | L | 73-75 | 11163 |
| 01/27/2024 | TCU | Lot3 | 102-105 | 7500 |
| 01/31/2024 | at UCF | w | 77-69 | 8683 |
| 02/03/2024 | Iowa St. | w | 70-68 | 7500 |
| 02/06/2024 | Texas Tech | w | 79-73 | 7500 |
| 02/10/2024 | at Kansas | L | 61-64 | 16300 |
| 02/13/2024 | Oklahoma | w | 79-62 | 7500 |
| 02/17/2024 | at West Virginia | w | 94-81 | 12558 |
| 02/20/2024 | at BYU | L | 71-78 | 17978 |
| 02/24/2024 | Houston | Lot | 76-82 | 7500 |
| 02/26/2024 | at TCU | w | 62-54 | 6810 |
| 03/02/2024 | Kansas | w | 82-74 | 7500 |
| 03/04/2024 | Texas | W | 93-85 | 7500 |

2023-24 CONFERENCE STATISTICS



2023-24 Baylor Men's Basketball Combined Team Statistics In Conference games

Page 1/1 **as of Mar 05, 2024**

 Game Records

 Record
 Overall
 Home
 Away
 Neutral

 ALL GAMES
 11-6
 7-2
 4-4
 0-0

 CONFERENCE
 11-6
 7-2
 4-4
 0-0

 NON-CONFERENCE
 0-0
 0-0
 0-0
 0-0

| Score by Periods | | | | |
|------------------|-----|-----|----|------|
| Team | 1st | 2nd | ОТ | тот |
| Baylor | 583 | 660 | 58 | 1301 |
| Opponents | 580 | 593 | 66 | 1239 |

| Tea | eam Box Score Total 3-Point F-Throw Rebounds | | | | | | | | | | | | | | | | | | | | | |
|-----|--|-------|--------|------|---------|-------|----------|-------|---------|------|-----|------|-------|------|-----|----|-----|-----|-----|-----|------|------|
| Na | Player | | | | Tota | ıl | 3-Poi | nt | F-Thro | w | | Rebo | ounds | | | | | | | | | |
| NO. | riayei | GP-GS | MIN | AVG | FG-FGA | FG% | 3FG-3FGA | 3FG% | FT-FTA | FT% | OFF | DEF | тот | AVG | PF | DQ | Α | то | BLK | STL | PTS | AVG |
| 4 | WALTER, Ja'Kobe | 17-17 | 587:37 | 34.6 | 60-181 | .331 | 31-110 | .282 | 82-101 | .812 | 21 | 59 | 80 | 4.7 | 42 | 1 | 27 | 27 | 3 | 16 | 233 | 13.7 |
| 11 | BRIDGES, Jalen | 17-17 | 604:32 | 35.6 | 74-164 | .451 | 40-95 | .421 | 42-51 | .824 | 34 | 74 | 108 | 6.4 | 22 | 0 | 25 | 19 | 6 | 23 | 230 | 13.5 |
| 10 | DENNIS, RayJ | 17-17 | 642:21 | 37.8 | 81-176 | .460 | 18-55 | .327 | 45-64 | .703 | 7 | 60 | 67 | 3.9 | 45 | 2 | 120 | 57 | 0 | 27 | 225 | 13.2 |
| 13 | LOVE, Langston | 10-0 | 290:49 | 29.1 | 38-85 | .447 | 17-32 | .531 | 25-33 | .758 | 10 | 31 | 41 | 4.1 | 15 | 0 | 12 | 13 | 2 | 4 | 118 | 11.8 |
| 21 | MISSI, Yves | 17-17 | 431:07 | 25.4 | 73-123 | .593 | 0-0 | .000 | 47-69 | .681 | 40 | 48 | 88 | 5.2 | 44 | 0 | 10 | 18 | 19 | 7 | 193 | 11.4 |
| 2 | NUNN, Jayden | 17-17 | 518:46 | 30.5 | 61-125 | .488 | 27-59 | .458 | 38-56 | .679 | 5 | 43 | 48 | 2.8 | 43 | 2 | 27 | 23 | 6 | 20 | 187 | 11.0 |
| 15 | OJIANWUNA, Josh | 17-0 | 259:50 | 15.3 | 34-49 | .694 | 0-1 | .000 | 16-22 | .727 | 24 | 26 | 50 | 2.9 | 34 | 0 | 5 | 19 | 1 | 7 | 84 | 4.9 |
| 20 | SACKS, Austin | 2-0 | 00:50 | 0.4 | 1-1 | 1.000 | 1-1 | 1.000 | 0-0 | .000 | 0 | 0 | 0 | 0.0 | 0 | 0 | 0 | 0 | 0 | 0 | 3 | 1.5 |
| 33 | LOHNER, Caleb | 17-0 | 89:16 | 5.3 | 6-13 | .462 | 0-4 | .000 | 4-5 | .800 | 6 | 13 | 19 | 1.1 | 15 | 0 | 2 | 7 | 1 | 3 | 16 | 0.9 |
| 1 | LITTLE, Miro | 17-0 | 105:52 | 6.2 | 4-16 | .250 | 1-8 | .125 | 3-5 | .600 | 4 | 18 | 22 | 1.3 | 15 | 0 | 7 | 5 | 0 | 4 | 12 | 0.7 |
| 23 | TCHAMWA TCHATCHOUA, Jonathan | 8-0 | 19:01 | 2.4 | 0-4 | .000 | 0-2 | .000 | 0-0 | .000 | 1 | 3 | 4 | 0.5 | 3 | 0 | 1 | 3 | 0 | 0 | 0 | 0.0 |
| Tea | m | | | | | | | | | | 33 | 20 | 53 | | | | | 12 | | | | |
| Tot | al | 17 | 3550 | | 432-937 | .461 | 135-367 | .368 | 302-406 | .744 | 185 | 395 | 580 | 34.1 | 278 | 5 | 236 | 203 | 38 | 111 | 1301 | 76.5 |
| Op | ponents | 17 | 3550 | | 448-956 | .469 | 127-363 | .350 | 216-299 | .722 | 146 | 353 | 499 | 29.4 | 320 | 11 | 240 | 190 | 56 | 118 | 1239 | 72.9 |

Team Statistics

| | BAYLOR | OPP |
|------------------------|---------|---------|
| Scoring | 1301 | 1239 |
| Points per game | 76.5 | 72.9 |
| Scoring margin | +3.6 | - |
| Field goals-att | 432-937 | 448-956 |
| Field goal pct | .461 | .469 |
| 3 point fg-att | 135-367 | 127-363 |
| 3-point FG pct | .368 | .350 |
| 3-pt FG made per game | 7.9 | 7.5 |
| Free throws-att | 302-406 | 216-299 |
| Free throw pct | .744 | .722 |
| F-Throws made per game | 17.8 | 12.7 |
| Rebounds | 580 | 499 |
| Rebounds per game | 34.1 | 29.4 |
| Rebounding margin | +4.8 | - |
| Assists | 236 | 240 |
| Assists per game | 13.9 | 14.1 |
| Turnovers | 203 | 190 |
| Turnovers per game | 11.9 | 11.2 |
| Turnover margin | -0.8 | - |
| Assist/turnover ratio | 1.2 | 1.3 |
| Steals | 111 | 118 |
| Steals per game | 6.5 | 6.9 |
| Blocks | 38 | 56 |
| Blocks per game | 2.2 | 3.3 |
| Winning streak | 3 | - |
| Home win streak | 2 | - |
| Attendance | 67500 | 90060 |
| Home games-Avg/Game | 9-7500 | 8-11258 |
| Neutral site-Avg/Game | - | 0-0 |

Team Results

| ream Results | | | | |
|--------------|------------------|------|---------|-------|
| Date | Opponent | | Score | Att. |
| 01/06/2024 | at Oklahoma St. | Wot | 75-70 | 6513 |
| 01/09/2024 | BYU | W | 81-72 | 7500 |
| 01/13/2024 | Cincinnati | W | 62-59 | 7500 |
| 01/16/2024 | at Kansas St. | Lot | 64-68 | 10055 |
| 01/20/2024 | at Texas | L | 73-75 | 11163 |
| 01/27/2024 | TCU | Lot3 | 102-105 | 7500 |
| 01/31/2024 | at UCF | w | 77-69 | 8683 |
| 02/03/2024 | Iowa St. | W | 70-68 | 7500 |
| 02/06/2024 | Texas Tech | W | 79-73 | 7500 |
| 02/10/2024 | at Kansas | L | 61-64 | 16300 |
| 02/13/2024 | Oklahoma | w | 79-62 | 7500 |
| 02/17/2024 | at West Virginia | W | 94-81 | 12558 |
| 02/20/2024 | at BYU | L | 71-78 | 17978 |
| 02/24/2024 | Houston | Lot | 76-82 | 7500 |
| 02/26/2024 | at TCU | w | 62-54 | 6810 |
| 03/02/2024 | Kansas | W | 82-74 | 7500 |
| 03/04/2024 | Texas | w | 93-85 | 7500 |

2023-24 BAYLOR GAME-BY-GAME STATISTICS



2023-24 Baylor Men's Basketball Team Game-by-Game All games

Page 1/1 **as of Mar 05, 2024**

| | | | | Total | | 3-Pointe | ers | Free thr | ows | | Reb | ounds | | | | | | | | |
|------------------|------------|---------|------|----------|------|----------|------|----------|------|-----|-----|-------|------|-----|-----|-----|-----|-----|------|------|
| Opponent | Date | Score | | FG-FGA | PCT | 3FG-3FGA | PCT | FT-FTA | PCT | OFF | DEF | TOT | AVG | PF | Α | то | BLK | STL | PTS | AVG |
| vs Auburn | 11/07/2023 | 88-82 | W | 26-60 | .433 | 9-19 | .474 | 27-34 | .794 | 14 | 24 | 38 | 38.0 | 22 | 10 | 15 | 4 | 10 | 88 | 88.0 |
| John Brown | 11/09/2023 | 96-70 | W | 41-73 | .562 | 5-23 | .217 | 9-16 | .563 | 21 | 22 | 43 | 40.5 | 8 | 20 | 13 | 6 | 18 | 96 | 92.0 |
| Gardner-Webb | 11/12/2023 | 77-62 | W | 26-58 | .448 | 0-9 | .000 | 25-32 | .781 | 15 | 32 | 47 | 42.7 | 16 | 7 | 14 | 7 | 6 | 77 | 87.0 |
| Kansas City | 11/14/2023 | 99-61 | W | 31-54 | .574 | 13-23 | .565 | 24-31 | .774 | 14 | 23 | 37 | 41.3 | 15 | 17 | 13 | 4 | 3 | 99 | 90.0 |
| vs Oregon St. | 11/22/2023 | 88-72 | W | 33-63 | .524 | 7-18 | .389 | 15-25 | .600 | 10 | 24 | 34 | 39.8 | 20 | 20 | 7 | 3 | 9 | 88 | 89.6 |
| vs Florida | 11/24/2023 | 95-91 | W | 30-58 | .517 | 14-25 | .560 | 21-25 | .840 | 11 | 22 | 33 | 38.7 | 21 | 20 | 14 | 4 | 6 | 95 | 90.5 |
| Nicholls | 11/28/2023 | 108-70 | W | 38-67 | .567 | 14-23 | .609 | 18-23 | .783 | 14 | 32 | 46 | 39.7 | 11 | 25 | 9 | 3 | 5 | 108 | 93.0 |
| Northwestern St. | 12/02/2023 | 91-40 | W | 32-60 | .533 | 10-28 | .357 | 17-26 | .654 | 14 | 37 | 51 | 41.1 | 13 | 14 | 9 | 9 | 4 | 91 | 92.8 |
| Seton Hall | 12/05/2023 | 78-60 | W | 28-55 | .509 | 10-22 | .455 | 12-15 | .800 | 11 | 20 | 31 | 40.0 | 13 | 17 | 12 | 6 | 5 | 78 | 91.1 |
| vs Michigan St. | 12/16/2023 | 64-88 | L | 23-48 | .479 | 6-19 | .316 | 12-19 | .632 | 6 | 14 | 20 | 38.0 | 24 | 13 | 21 | 0 | 8 | 64 | 88.4 |
| vs Duke | 12/20/2023 | 70-78 | L | 25-58 | .431 | 8-18 | .444 | 12-16 | .750 | 11 | 19 | 30 | 37.3 | 20 | 10 | 13 | 7 | 3 | 70 | 86.7 |
| Mississippi Val. | 12/22/2023 | 107-48 | W | 41-61 | .672 | 19-30 | .633 | 6-8 | .750 | 6 | 22 | 28 | 36.5 | 12 | 27 | 9 | 3 | 12 | 107 | 88.4 |
| Cornell | 01/02/2024 | 98-79 | W | 36-65 | .554 | 14-31 | .452 | 12-18 | .667 | 10 | 25 | 35 | 36.4 | 21 | 21 | 10 | 2 | 4 | 98 | 89.2 |
| at Oklahoma St. | 01/06/2024 | 75-70 | Wot | 31-73 | .425 | 2-15 | .133 | 11-14 | .786 | 16 | 24 | 40 | 36.6 | 20 | 8 | 7 | 1 | 9 | 75 | 88.1 |
| BYU | 01/09/2024 | 81-72 | W | 25-58 | .431 | 10-23 | .435 | 21-28 | .750 | 8 | 20 | 28 | 36.1 | 15 | 10 | 5 | 1 | 7 | 81 | 87.7 |
| Cincinnati | 01/13/2024 | 62-59 | W | 22-48 | .458 | 5-20 | .250 | 13-18 | .722 | 7 | 25 | 32 | 35.8 | 14 | 13 | 12 | 2 | 4 | 62 | 86.1 |
| at Kansas St. | 01/16/2024 | 64-68 | Lot | 25-76 | .329 | 5-28 | .179 | 9-19 | .474 | 23 | 24 | 47 | 36.5 | 19 | 14 | 11 | 3 | 4 | 64 | 84.8 |
| at Texas | 01/20/2024 | 73-75 | L | 23-48 | .479 | 11-22 | .500 | 16-20 | .800 | 8 | 18 | 26 | 35.9 | 15 | 13 | 10 | 2 | 3 | 73 | 84.1 |
| TCU | 01/27/2024 | 102-105 | Lot3 | 35-73 | .479 | 5-22 | .227 | 27-38 | .711 | 17 | 27 | 44 | 36.3 | 18 | 21 | 17 | 2 | 5 | 102 | 85.1 |
| at UCF | 01/31/2024 | 77-69 | W | 24-51 | .471 | 9-20 | .450 | 20-25 | .800 | 8 | 18 | 26 | 35.8 | 12 | 19 | 9 | 3 | 8 | 77 | 84.7 |
| Iowa St. | 02/03/2024 | 70-68 | W | 21-46 | .457 | 12-23 | .522 | 16-23 | .696 | 13 | 23 | 36 | 35.8 | 23 | 14 | 20 | 4 | 8 | 70 | 84.0 |
| Texas Tech | 02/06/2024 | 79-73 | W | 25-51 | .490 | 5-18 | .278 | 24-32 | .750 | 11 | 22 | 33 | 35.7 | 15 | 13 | 11 | 2 | 9 | 79 | 83.7 |
| at Kansas | 02/10/2024 | 61-64 | L | 19-46 | .413 | 8-26 | .308 | 15-21 | .714 | 10 | 32 | 42 | 36.0 | 15 | 12 | 21 | 2 | 5 | 61 | 82.7 |
| Oklahoma | 02/13/2024 | 79-62 | W | 28-51 | .549 | 11-21 | .524 | 12-16 | .750 | 5 | 19 | 24 | 35.5 | 14 | 16 | 5 | 1 | 9 | 79 | 82.6 |
| at West Virginia | 02/17/2024 | 94-81 | W | 30-56 | .536 | 12-32 | .375 | 22-30 | .733 | 9 | 18 | 27 | 35.1 | 23 | 19 | 8 | 4 | 11 | 94 | 83.0 |
| at BYU | 02/20/2024 | 71-78 | L | 25-51 | .490 | 5-20 | .250 | 16-21 | .762 | 7 | 23 | 30 | 34.9 | 17 | 8 | 9 | 2 | 5 | 71 | 82.6 |
| Houston | 02/24/2024 | 76-82 | Lot | 24-55 | .436 | 10-25 | .400 | 18-22 | .818 | 11 | 26 | 37 | 35.0 | 17 | 13 | 19 | 4 | 4 | 76 | 82.3 |
| at TCU | 02/26/2024 | 62-54 | W | 20-53 | .377 | 9-22 | .409 | 13-17 | .765 | 13 | 28 | 41 | 35.2 | 17 | 15 | 15 | 2 | 9 | 62 | 81.6 |
| Kansas | 03/02/2024 | 82-74 | W | 30-54 | .556 | 7-17 | .412 | 15-20 | .750 | 10 | 21 | 31 | 35.1 | 7 | 14 | 11 | 1 | 7 | 82 | 81.6 |
| Texas | 03/04/2024 | 93-85 | W | 25-47 | .532 | 9-13 | .692 | 34-42 | .810 | 9 | 27 | 36 | 35.1 | 17 | 14 | 13 | 2 | 4 | 93 | 82.0 |
| Total | | 2460 | | 842-1717 | .490 | 264-655 | .403 | 512-694 | .738 | 342 | 711 | 1053 | 35.1 | 494 | 457 | 362 | 96 | 204 | 2460 | 82.0 |
| Opponents | | 2140 | | 779-1714 | .454 | 205-611 | .336 | 377-519 | .726 | 275 | 597 | 872 | 29.1 | 580 | 406 | 364 | 103 | 206 | 2140 | 71.3 |

Baylor Averages

| Games Played | Points/ game | FG Pct | 3FG Pct | FT Pct | Rebounds/ game | Assists/ game | Turnovers/ game | Assist/Turnover ratio | Steals/ game | Blocks/ game |
|-----------------|-----------------|--------|------------|--------|-------------------|------------------|--------------------|-----------------------|-----------------|-----------------|
| 30 | 82.0 | 49.0 | 40.3 | 73.8 | 35.1 | 15.2 | 12.1 | 1.3 | 6.8 | 3.2 |



2023-24 Baylor Men's Basketball Category Leaders All games

Page 1/2 as of Mar 05, 2024

| ## | Player | G | Pts | Pts/G |
|----|------------------------------|----|-----|-------|
| 4 | Walter, Ja'Kobe | 30 | 440 | 14.7 |
| 10 | Dennis, RayJ | 30 | 406 | 13.5 |
| 11 | Bridges, Jalen | 30 | 356 | 11.9 |
| 2 | Nunn, Jayden | 30 | 322 | 10.7 |
| 21 | Missi, Yves | 29 | 321 | 11.1 |
| 13 | Love, Langston | 23 | 255 | 11.1 |
| 15 | Ojianwuna, Josh | 30 | 151 | 5.0 |
| 33 | Lohner, Caleb | 30 | 63 | 2.1 |
| 1 | Little, Miro | 29 | 58 | 2.0 |
| 12 | Grimes, Dantwan | 12 | 56 | 4.7 |
| 23 | Tchamwa Tchatchoua, Jonathan | 17 | 23 | 1.4 |
| 20 | Sacks, Austin | 9 | 9 | 1.0 |

Field Goal Percentage

| riei | leid doar Fercentage | | | | |
|------|------------------------------|-----|-----|------|--|
| ## | Player | FG | Att | Pct | |
| 15 | Ojianwuna, Josh | 62 | 84 | .738 | |
| 21 | Missi, Yves | 123 | 197 | .624 | |
| 12 | Grimes, Dantwan | 18 | 30 | .600 | |
| 33 | Lohner, Caleb | 25 | 45 | .556 | |
| 10 | Dennis, RayJ | 154 | 309 | .498 | |
| 2 | Nunn, Jayden | 102 | 217 | .470 | |
| 11 | Bridges, Jalen | 119 | 258 | .461 | |
| 13 | Love, Langston | 83 | 180 | .461 | |
| 1 | Little, Miro | 18 | 40 | .450 | |
| 23 | Tchamwa Tchatchoua, Jonathan | 10 | 23 | .435 | |
| 20 | Sacks, Austin | 3 | 7 | .429 | |
| 4 | Walter, Ja'Kobe | 125 | 327 | .382 | |

3-Point FG Percentage

| ## | Player | 3FG | Att | Pct |
|----|------------------------------|-----|-----|------|
| 12 | Grimes, Dantwan | 8 | 12 | .667 |
| 13 | Love, Langston | 36 | 73 | .493 |
| 2 | Nunn, Jayden | 44 | 95 | .463 |
| 20 | Sacks, Austin | 3 | 7 | .429 |
| 11 | Bridges, Jalen | 63 | 149 | .423 |
| 1 | Little, Miro | 9 | 23 | .391 |
| 10 | Dennis, RayJ | 34 | 92 | .370 |
| 4 | Walter, Ja'Kobe | 62 | 185 | .335 |
| 23 | Tchamwa Tchatchoua, Jonathan | 3 | 9 | .333 |
| 33 | Lohner, Caleb | 2 | 9 | .222 |

Free Throw Percentage

| ## | Player | Made | Att | Pct |
|----|-----------------|------|-----|------|
| 11 | Bridges, Jalen | 55 | 66 | .833 |
| 4 | Walter, Ja'Kobe | 128 | 154 | .831 |
| 12 | Grimes, Dantwan | 12 | 15 | .800 |
| 13 | Love, Langston | 53 | 67 | .791 |
| 33 | Lohner, Caleb | 11 | 14 | .786 |
| 1 | Little, Miro | 13 | 18 | .722 |
| 10 | Dennis, RayJ | 64 | 90 | .711 |
| 2 | Nunn, Jayden | 74 | 105 | .705 |
| 15 | Ojianwuna, Josh | 27 | 42 | .643 |
| 21 | Missi, Yves | 75 | 123 | .610 |

Scoring Average

| ## | Player | G | Pts | Pts/G |
|----|------------------------------|----|-----|-------|
| 4 | Walter, Ja'Kobe | 30 | 440 | 14.7 |
| 10 | Dennis, RayJ | 30 | 406 | 13.5 |
| 11 | Bridges, Jalen | 30 | 356 | 11.9 |
| 13 | Love, Langston | 23 | 255 | 11.1 |
| 21 | Missi, Yves | 29 | 321 | 11.1 |
| 2 | Nunn, Jayden | 30 | 322 | 10.7 |
| 15 | Ojianwuna, Josh | 30 | 151 | 5.0 |
| 12 | Grimes, Dantwan | 12 | 56 | 4.7 |
| 33 | Lohner, Caleb | 30 | 63 | 2.1 |
| 1 | Little, Miro | 29 | 58 | 2.0 |
| 23 | Tchamwa Tchatchoua, Jonathan | 17 | 23 | 1.4 |
| 20 | Sacks, Austin | 9 | 9 | 1.0 |

Field Goal Attempts

| | ricia doar Attempts | | | | |
|----|---------------------|----|-----|-------|--|
| ## | Player | G | Att | Att/G | |
| 4 | Walter, Ja'Kobe | 30 | 327 | 10.9 | |
| 10 | Dennis, RayJ | 30 | 309 | 10.3 | |
| 11 | Bridges, Jalen | 30 | 258 | 8.6 | |
| 2 | Nunn, Jayden | 30 | 217 | 7.2 | |
| 21 | Missi, Yves | 29 | 197 | 6.8 | |

Field Goals Made

| ## | Player | G | Made | Made/G |
|----|-----------------|----|------|--------|
| 10 | Dennis, RayJ | 30 | 154 | 5.1 |
| 4 | Walter, Ja'Kobe | 30 | 125 | 4.2 |
| 21 | Missi, Yves | 29 | 123 | 4.2 |
| 11 | Bridges, Jalen | 30 | 119 | 4.0 |
| 2 | Nunn, Jayden | 30 | 102 | 3.4 |

3-Point FG Attempts

| 3-F | 3-Follit i d Attempts | | | | |
|-----|-----------------------|----|-----|-------|--|
| ## | Player | G | Att | Att/G | |
| 4 | Walter, Ja'Kobe | 30 | 185 | 6.2 | |
| 11 | Bridges, Jalen | 30 | 149 | 5.0 | |
| 2 | Nunn, Jayden | 30 | 95 | 3.2 | |
| 10 | Dennis, RayJ | 30 | 92 | 3.1 | |
| 13 | Love, Langston | 23 | 73 | 3.2 | |

3-Point FG Made

| ## | Player | G | Made | Made/G |
|----|-----------------|----|------|--------|
| 11 | Bridges, Jalen | 30 | 63 | 2.1 |
| 4 | Walter, Ja'Kobe | 30 | 62 | 2.1 |
| 2 | Nunn, Jayden | 30 | 44 | 1.5 |
| 13 | Love, Langston | 23 | 36 | 1.6 |
| 10 | Dennis, RayJ | 30 | 34 | 1.1 |

Free Throw Attempts

| ## | Player | G | Att | Att/G |
|----|-----------------|----|-----|-------|
| 4 | Walter, Ja'Kobe | 30 | 154 | 5.1 |
| 21 | Missi, Yves | 29 | 123 | 4.2 |
| 2 | Nunn, Jayden | 30 | 105 | 3.5 |
| 10 | Dennis, RayJ | 30 | 90 | 3.0 |
| 13 | Love, Langston | 23 | 67 | 2.9 |

Free Throws Made

| LIE | e IIIIOWS Maue | | | |
|-----|-----------------|----|------|--------|
| ## | Player | G | Made | Made/G |
| 4 | Walter, Ja'Kobe | 30 | 128 | 4.3 |
| 21 | Missi, Yves | 29 | 75 | 2.6 |
| 2 | Nunn, Jayden | 30 | 74 | 2.5 |
| 10 | Dennis, RayJ | 30 | 64 | 2.1 |
| 11 | Bridges, Jalen | 30 | 55 | 1.8 |

THE LAST TIME ...

| THE LACT TIME A DAVI OF TEAM | |
|--|---|
| THE LAST TIME A BAYLOR TEAM | C7 2 (41 C1) MVCH (12/22/22) |
| Shot 65 pct from floor | |
| Shot less than 30 pct from floor | |
| Shot 65 pct from 3FG | |
| Shot 60 pct from 3FG | 69.2 (9-13) vs. Texas (3/4/24) |
| Shot less than 15 pct from 3FG | |
| Shot less than 10 pct from 3FG | |
| Made 15 3-point field goals | |
| Failed to make a 3FG | |
| Shot 95 pct from FT line | |
| Shot less than 40 pct from FT line | |
| Had 60 Rebounds | |
| Had 55 Rebounds | |
| Had 50 Rebounds | |
| Had 25 Offensive Rebounds | |
| Had 20 Offensive Rebounds | |
| Had 40 Defensive Rebounds Had 30 Assists | |
| Had 25 Assists | |
| Had 25 Turnovers | |
| Had 20 Turnovers | |
| Had fewer than 7 Turnovers | |
| Had fewer than 6 Turnovers | |
| Had fewer than 4 Turnovers | |
| Had O Live-Ball Turnovers | |
| Had 17 Steals | |
| Had 15 StealsHad 12 Blocked Shots | |
| Had 10 Blocked Shots | |
| Had no Blocked Shots | |
| Had two 20-point scorersJa'Kobe V | Valter (23), RayJ Dennis (21) vs. Houston (2/24/24) |
| Had two 25-point scorers Jo Lual-Acuil Jr. (31), | Manu Lecomte (25) vs. Savannah State (12/17/17) |
| Had seven double-figure scorers | |
| Had six double-figure scorers | |
| Had all five starters score in double figures Had all five starters score 15+ points | at West Virginia (2/17/24) |
| Had three reserves score in double figures | VS. Gentral Arkansas (11/10/17) |
| Had no players score in double figures | |
| Had no starters score in double figures | at Kansas State (3/3/18) |
| Had four players score 15+ points | vs. Louisiana-Lafayette (11/28/20) |
| Had five players score 15+ points | |
| Had four players score 18+ points | |
| Had four players with 5+ assists | |
| Had two double-figure rebounders | |
| Scored 50-plus points in first half | |
| Scored 50-plus points in first half on road | |
| Scored 50-plus points in second half | |
| Scored 50-plus points in both halves | |
| Scored 60-plus points in first half | |
| Scored 60-plus points in second half | |
| Scored fewer than 20 points in 1st half Scored fewer than 20 points in 2nd half | |
| Never trailed in a game | |
| Came back from a 20-point deficitvs. North Ca | |
| Overcame a 20-point deficit to win | |
| Overcame a 15-pt deficit with less than 10 min left to win. | |
| Overcame a 15-point deficit to win | |
| Overcame a 15-point halftime deficit to win | |
| Overcame a 10-point halftime deficit to win | |
| Overcame a 10-point 2nd half deficit to win at home Overcame a 10-point 2nd half deficit to win on the roa | |
| Won an OT game | |
| Lost an OT game | |
| Won a 20T game | |
| Lost a 20T game | 84-91 to Colorado (3/13/08) |
| Won a 30T game | |
| Lost a 30T game | |
| Won a 40T game | |
| Won a 50T game | 110-110 at 1exas Aqıvı (1/23/08) |
| THE LAST TIME AN OPPOSING PLAYER | |
| Scored 35 Points | Brandon Clarke (36) vs. Gonzaga (3/23/19) |
| | |

| Scored 35 Points | Brandon Clarke (36) vs. Gonzaga (3/23/19) |
|---------------------|--|
| Scored 30 Points | |
| Had 20 Rebounds | Jamahl Mosley (20) vs. Colorado [Kansas City] (3/8/01) |
| Had 15 Rebounds | |
| Had 10 Assists | Darius Johnson (10) at UCF (1/31/24) |
| Had 8 Turnovers | Trae Young (8) vs. Oklahoma (2/27/18) |
| Had 7 Turnovers | |
| Had 8 Blocked Shots | Sagaba Konate (9) vs. West Virginia (2/20/18) |
| Had 7 Blocked Shots | doka Azubuike (7) at Kansas (1/11/20) |
| Had 5 Steals | |
| Had 6 Steals | |
| OD AVI ODIADD | |

THE LAST TIME A BAYLOR PLAYER...

| THE LAST TIME A DATLUM PLATE | n |
|---|---|
| | Kenny Chery (20/10/12) vs. Kansas State (2/15/14) |
| | Ekpe Udoh (18/17/10) vs. Morgan State (1/6/10) |
| Recorded a Double-Double Before Halftime | King McClure (12p/10r) vs. George Mason (11/24/18) |
| | Makai Mason (40) vs. TCU (2/2/19) |
| | Jalen Bridges (32) vs. Texas (3/4/24) |
| Scored 30 Points in a Road Game | Keyonte George (32) at WVU (1/11/23) |
| | |
| | RayJ Dennis (22) vs. Florida (11/24/23) |
| | Nuni Omot (30) at Kansas State (3/3/18) |
| Scored 25 Points off the Bench | Terry Maston (26) vs. Mississippi State (3/18/18) |
| | Langston Love (24) at UCF (1/31/24) |
| Made 5+ 3-pointers in a 1st Half | Jalen Bridges (5-5) vs. Texas (3/4/24) |
| | King McClure (6-7) 1st half at Oklahoma State (1/14/19) |
| | Langston Love (5-6) vs. Nicholls (11/28/23) |
| Made 7+ 3-pointers in a 2nd Half | MaCio Teague (7-8) vs. Texas Tech (3/7/21) |
| Had 20 Rebounds | Jo Lual-Acuil Jr. (20) vs. Savannah State (12/17/17) |
| | Mark Vital (15) vs. Oklahoma State (3/12/21) |
| | Mark Vital (8) vs. Gonzaga (4/5/21) |
| | Mark Vital (9) at Arizona (12/15/18) |
| | Johnathan Motley (14 in 2nd half) vs. Texas (1/17/17) |
| Had 10 Rebounds in a Half | Mark Vital (11 in 2nd half) vs. Oklahoma State (3/12/21) |
| | Jared Butler (13) at Kansas State (12/19/20) |
| Had 12+ Assists | |
| | Dale Bonner (12) vs. McNeese (11/23/22) |
| | dam Flagler (11 AST/0 TO) vs. Northwestern State (12/28/21) |
| | Freddie Gillespie (6) vs. TCU (2/1/20) |
| Had 7 Blocked Shots | |
| | RayJ Dennis (6) vs. John Brown (11/12/23) |
| Had 7 Steals | Lester Medford (7) vs. Savannah State (11/23/15) |
| | nnis (43), Jalen Bridges (43), Jayden Nunn (43) vs. Houston (2/24/24) |
| | |
| | James Akinjo (2FG) at Oklahoma State, 66-64 <i>OT</i> (2/21/22) |
| | ondsJayden Nunn vs. ISU, 70-68 (2/3/24) |
| | Lester Medford (3FG) at Texas Tech, 63-60 (1/16/16) |
| Made a Game-Winning FT in Final 10 Second | ds Mario Kegler vs. Texas, 84-83 <i>0T</i> (2/29/19) |
| | |

THE LAST TIME A BAYLOR OPPONENT..

| THE LAST TIME A BAYLUR UPPUNENT | |
|--|--|
| Scored 100 Points | |
| Scored 90 Points | |
| Scored Fewer than 50 Points at Home | |
| Scored Fewer than 50 Points on the Road | |
| Scored Fewer than 40 Points | |
| Shot 65 pct from floor | |
| Shot 60 pct from floor | 63.3 (31-49) vs. Mich. State (12/16/23) |
| Shot less than 25 pct from floor | 22.2 (12-52) vs. Villanova (12/12/21) |
| Shot 55 pct from 3FG | |
| Shot less than 15 pct from 3FG | 11.1 (2-18) vs. Nicholls (12/28/22) |
| Made 15 3-point field goals | |
| Shot 95 pct from FT line (min. 10 FTs) | |
| Shot less than 40 pct from FT line | 14.3 (1-7) at UCF (1/31/24) |
| Had 50 Rebounds | 62 vs. Wake Forest [Anaheim] (11/30/08) |
| Had fewer than 20 Rebounds | |
| Had 20 Offensive Rebounds | |
| Had 25 Assists | 29 vs. Oklahoma (1/23/16) |
| Had 25 Turnovers | 25 at Oklahoma (1/22/22) |
| Had fewer than 5 Turnovers | 4 at Kansas (2/18/23) |
| Had 13 Steals | 14 vs. Houston (2/24/24) |
| Had O Steals | vs. Wisconsin (3/21/21) |
| Had 12+ Blocked Shots | 13 vs. West Virginia (2/20/18) |
| Had 10+ Blocked Shots | |
| Had no Blocked Shots | vs. MVSU (12/22/23) |
| Had two 20-point scorersHunter Dickinson (20 | 0), Kevin McCullar Jr. (20) vs. Kansas (3/2/24) |
| Had three 20-point scorers Abdel Nader (26), Georges Niang | (24), Monte Morris (20) vs. Iowa State (2/16/16) |
| Had five double-figure scorers | vs. TCU (1/27/24) |
| Had four 15+ point scorers | |
| Had no double-figure scorers | vs. Iowa State (1/15/20) |
| Had two double-figure rebounders David McCormack (| |
| Scored 50-plus points in 1st half | 51 at Marquette (11/29/22) |
| Scored 50-plus points in 2nd half | |
| Scored 20 points or fewer in 1st half at home | |
| Scored 20 points or fewer in 1st half on road | 14 vs. Northwestern St. (12/2/23) |
| Scored 20 points or fewer in 2nd half | |
| Failed to make a 3FG | vs. Oklahoma, 0-12 (2/25/12) |
| | |

2023-24 TEAM SUPERLATIVES



2023-24 Baylor Men's Basketball Team High/Low Analysis All games

Page 1/4 as of Mar 05, 2024

Baylor - Game Highs

| Baylor - Game Highs | | | |
|-----------------------|------|---------|----------------------------------|
| POINTS | 108 | | Nicholls (11/28/2023) |
| | 107 | | Mississippi Val. (12/22/2023) |
| | 102 | | TCU (01/27/2024) |
| | 99 | | Kansas City (11/14/2023) |
| | 98 | | Cornell (01/02/2024) |
| FIELD GOALS MADE | 41 | | Mississippi Val. (12/22/2023) |
| | 41 | | John Brown (11/09/2023) |
| FIELD GOAL ATTEMPTS | 76 | | at Kansas St. (01/16/2024) |
| | 73 | | TCU (01/27/2024) |
| | 73 | | at Oklahoma St. (01/06/2024) |
| | 73 | | John Brown (11/09/2023) |
| FIELD GOAL PERCENTAGE | .672 | (41-61) | Mississippi Val. (12/22/2023) |
| | .574 | (31-54) | Kansas City (11/14/2023) |
| 3 PT FG MADE | 19 | | Mississippi Val. (12/22/2023) |
| | 14 | | Cornell (01/02/2024) |
| | 14 | | Nicholls (11/28/2023) |
| | 14 | | vs Florida (N) (11/24/2023) |
| 3 PT FG ATTEMPTS | 32 | | at West Virginia (02/17/2024) |
| | 31 | | Cornell (01/02/2024) |
| 3 PT FG PERCENTAGE | .692 | (9-13) | Texas (03/04/2024) |
| | .633 | (19-30) | Mississippi Val. (12/22/2023) |
| FREE THROWS MADE | 34 | | Texas (03/04/2024) |
| | 27 | | TCU (01/27/2024) |
| | 27 | | vs Auburn (N) (11/07/2023) |
| FREE THROW ATTEMPTS | 42 | | Texas (03/04/2024) |
| | 38 | | TCU (01/27/2024) |
| FREE THROW PERCENTAGE | .840 | (21-25) | vs Florida (N) (11/24/2023) |
| | .818 | (18-22) | Houston (02/24/2024) |
| REBOUNDS | 51 | | Northwestern St. (12/02/2023) |
| | 47 | | at Kansas St. (01/16/2024) |
| | 47 | | Gardner-Webb (11/12/2023) |
| ASSISTS | 27 | | Mississippi Val. (12/22/2023) |
| | 25 | | Nicholls (11/28/2023) |
| STEALS | 18 | | John Brown (11/09/2023) |
| | 12 | | Mississippi Val. (12/22/2023) |
| BLOCKED SHOTS | 9 | | Northwestern St. (12/02/2023) |
| | 7 | | vs Duke (N) (12/20/2023) |
| | 7 | | Gardner-Webb (11/12/2023) |
| TURNOVERS | 21 | | at Kansas (02/10/2024) |
| | 21 | | vs Michigan St. (N) (12/16/2023) |
| FOULS | 26 | | Iowa St. (02/03/2024) |
| | 24 | | vs Michigan St. (N) (12/16/2023) |

27

2023-24 TEAM SUPERLATIVES



2023-24 Baylor Men's Basketball Team High/Low Analysis All games

Page 3/4 as of Mar 05, 2024

Baylor - Game Lows

| Baylor - Game Lows | | | |
|-----------------------|------|---------|----------------------------------|
| POINTS | 61 | | at Kansas (02/10/2024) |
| | 62 | | at TCU (02/26/2024) |
| | 62 | | Cincinnati (01/13/2024) |
| | 64 | | at Kansas St. (01/16/2024) |
| | 64 | | vs Michigan St. (N) (12/16/2023) |
| FIELD GOALS MADE | 19 | | at Kansas (02/10/2024) |
| | 20 | | at TCU (02/26/2024) |
| FIELD GOAL ATTEMPTS | 46 | | at Kansas (02/10/2024) |
| | 46 | | lowa St. (02/03/2024) |
| FIELD GOAL PERCENTAGE | .329 | (25-76) | at Kansas St. (01/16/2024) |
| | .377 | (20-53) | |
| 3 PT FG MADE | 0 | | Gardner-Webb (11/12/2023) |
| | 2 | | at Oklahoma St. (01/06/2024) |
| 3 PT FG ATTEMPTS | 9 | | Gardner-Webb (11/12/2023) |
| | 13 | | Texas (03/04/2024) |
| 3 PT FG PERCENTAGE | .000 | (0-9) | Gardner-Webb (11/12/2023) |
| | .133 | (2-15) | at Oklahoma St. (01/06/2024) |
| FREE THROWS MADE | 6 | · , | Mississippi Val. (12/22/2023) |
| | 9 | | at Kansas St. (01/16/2024) |
| | 9 | | John Brown (11/09/2023) |
| FREE THROW ATTEMPTS | 8 | | Mississippi Val. (12/22/2023) |
| | 14 | | at Oklahoma St. (01/06/2024) |
| FREE THROW PERCENTAGE | .474 | (9-19) | at Kansas St. (01/16/2024) |
| | .563 | (9-16) | John Brown (11/09/2023) |
| REBOUNDS | 20 | | vs Michigan St. (N) (12/16/2023) |
| | 24 | | Oklahoma (02/13/2024) |
| ASSISTS | 7 | | Gardner-Webb (11/12/2023) |
| | 8 | | at BYU (02/20/2024) |
| | 8 | | at Oklahoma St. (01/06/2024) |
| STEALS | 3 | | at Texas (01/20/2024) |
| | 3 | | vs Duke (N) (12/20/2023) |
| | 3 | | Kansas City (11/14/2023) |
| BLOCKED SHOTS | 0 | | vs Michigan St. (N) (12/16/2023) |
| | 1 | | Kansas (03/02/2024) |
| | 1 | | Oklahoma (02/13/2024) |
| | 1 | | BYU (01/09/2024) |
| | 1 | | at Oklahoma St. (01/06/2024) |
| TURNOVERS | 5 | | Oklahoma (02/13/2024) |
| | 5 | | BYU (01/09/2024) |
| FOULS | 7 | | Kansas (03/02/2024) |
| | 8 | | John Brown (11/09/2023) |

2023-24 OPPONENT SUPERLATIVES



2023-24 Baylor Men's Basketball Team High/Low Analysis All games

Page 2/4 as of Mar 05, 2024

Opponent - Game Highs

| Opponent - Game Highs | | | |
|-----------------------|-------|---------|----------------------------------|
| POINTS | 105 | | TCU (01/27/2024) |
| | 91 | | vs Florida (N) (11/24/2023) |
| | 88 | | vs Michigan St. (N) (12/16/2023) |
| | 85 | | Texas (03/04/2024) |
| | 82 | | Houston (02/24/2024) |
| | 82 | | vs Auburn (N) (11/07/2023) |
| FIELD GOALS MADE | 40 | | TCU (01/27/2024) |
| | 32 | | Kansas (03/02/2024) |
| FIELD GOAL ATTEMPTS | 76 | | TCU (01/27/2024) |
| | 69 | | vs Florida (N) (11/24/2023) |
| FIELD GOAL PERCENTAGE | .633 | (31-49) | vs Michigan St. (N) (12/16/2023) |
| | .552 | (32-58) | Kansas (03/02/2024) |
| 3 PT FG MADE | 14 | | at BYU (02/20/2024) |
| | 14 | | at UCF (01/31/2024) |
| 3 PT FG ATTEMPTS | 36 | | at BYU (02/20/2024) |
| | 27 | | at UCF (01/31/2024) |
| 3 PT FG PERCENTAGE | .667 | (8-12) | vs Michigan St. (N) (12/16/2023) |
| | .519 | (14-27) | at UCF (01/31/2024) |
| FREE THROWS MADE | 24 | | vs Duke (N) (12/20/2023) |
| | 21 | | vs Florida (N) (11/24/2023) |
| FREE THROW ATTEMPTS | 32 | | Iowa St. (02/03/2024) |
| | 29 | | vs Duke (N) (12/20/2023) |
| FREE THROW PERCENTAGE | 1.000 | (2-2) | John Brown (11/09/2023) |
| | .933 | (14-15) | Nicholls (11/28/2023) |
| REBOUNDS | 40 | | at Kansas St. (01/16/2024) |
| | 39 | | at BYU (02/20/2024) |
| ASSISTS | 20 | | at BYU (02/20/2024) |
| | 18 | | Kansas (03/02/2024) |
| | 18 | | vs Michigan St. (N) (12/16/2023) |
| | 18 | | vs Auburn (N) (11/07/2023) |
| STEALS | 17 | | at Kansas (02/10/2024) |
| | 15 | | vs Michigan St. (N) (12/16/2023) |
| BLOCKED SHOTS | 10 | | vs Auburn (N) (11/07/2023) |
| | 6 | | at TCU (02/26/2024) |
| | 6 | | at Oklahoma St. (01/06/2024) |
| | 6 | | vs Michigan St. (N) (12/16/2023) |
| | 6 | | vs Florida (N) (11/24/2023) |
| TURNOVERS | 20 | | Mississippi Val. (12/22/2023) |
| | 20 | | John Brown (11/09/2023) |
| FOULS | 32 | | vs Auburn (N) (11/07/2023) |
| | 27 | | Texas (03/04/2024) |

2023-24 OPPONENT SUPERLATIVES



2023-24 Baylor Men's Basketball Team High/Low Analysis All games

Page 4/4 as of Mar 05, 2024

| Opponent - Game Lows | | | |
|-----------------------|------|---------|----------------------------------|
| POINTS | 40 | | Northwestern St. (12/02/2023) |
| | 48 | | Mississippi Val. (12/22/2023) |
| | 54 | | at TCU (02/26/2024) |
| | 59 | | Cincinnati (01/13/2024) |
| | 60 | | Seton Hall (12/05/2023) |
| FIELD GOALS MADE | 14 | | Northwestern St. (12/02/2023) |
| | 17 | | at TCU (02/26/2024) |
| FIELD GOAL ATTEMPTS | 45 | | Oklahoma (02/13/2024) |
| | 48 | | Mississippi Val. (12/22/2023) |
| FIELD GOAL PERCENTAGE | .250 | (14-56) | Northwestern St. (12/02/2023) |
| | .333 | (17-51) | at TCU (02/26/2024) |
| 3 PT FG MADE | 2 | | Gardner-Webb (11/12/2023) |
| | 4 | | Kansas (03/02/2024) |
| | 4 | | Cincinnati (01/13/2024) |
| | 4 | | at Oklahoma St. (01/06/2024) |
| | 4 | | Mississippi Val. (12/22/2023) |
| | 4 | | vs Duke (N) (12/20/2023) |
| | 4 | | Seton Hall (12/05/2023) |
| | 4 | | vs Oregon St. (N) (11/22/2023) |
| | 4 | | Kansas City (11/14/2023) |
| 3 PT FG ATTEMPTS | 12 | | Mississippi Val. (12/22/2023) |
| | 12 | | vs Duke (N) (12/20/2023) |
| | 12 | | vs Michigan St. (N) (12/16/2023) |
| 3 PT FG PERCENTAGE | .118 | (2-17) | Gardner-Webb (11/12/2023) |
| | .174 | (4-23) | Kansas City (11/14/2023) |
| FREE THROWS MADE | 1 | | at UCF (01/31/2024) |
| | 2 | | John Brown (11/09/2023) |
| FREE THROW ATTEMPTS | 2 | | John Brown (11/09/2023) |
| | 7 | | at UCF (01/31/2024) |
| FREE THROW PERCENTAGE | .143 | (1-7) | at UCF (01/31/2024) |
| | .500 | (4-8) | Mississippi Val. (12/22/2023) |
| REBOUNDS | 20 | | Mississippi Val. (12/22/2023) |
| | 21 | | Texas (03/04/2024) |
| ASSISTS | 7 | | Mississippi Val. (12/22/2023) |
| | 7 | | Nicholls (11/28/2023) |
| STEALS | 2 | | at Oklahoma St. (01/06/2024) |
| | 2 | | vs Oregon St. (N) (11/22/2023) |
| BLOCKED SHOTS | 0 | | Cornell (01/02/2024) |
| | 0 | | Mississippi Val. (12/22/2023) |
| | 0 | | vs Duke (N) (12/20/2023) |
| TURNOVERS | 5 | | Texas (03/04/2024) |
| | 7 | | at BYU (02/20/2024) |
| | 7 | | at Texas (01/20/2024) |
| FOULS | 11 | | Mississippi Val. (12/22/2023) |
| | 13 | | Oklahoma (02/13/2024) |
| | 13 | | vs Duke (N) (12/20/2023) |

2023-24 BAYLOR INDIVIDUAL SUPERLATIVES



2023-24 Baylor Men's Basketball Player Highs Analysis All games

Page 1/4 as of Mar 05, 2024

Baylor - Individual Game Highs

| Baylor - Individual Game Highs | | | |
|---|-------|---------|---|
| POINTS | 32 | | Jalen Bridges vs Texas (03/04/2024) |
| | 28 | | Ja'Kobe Walter vs Auburn (N) (11/07/2023) |
| | 27 | | Jayden Nunn vs Oklahoma (02/13/2024) |
| | 26 | | Ja'Kobe Walter vs Mississippi Val. (12/22/2023) |
| | 25 | | Yves Missi vs TCU (01/27/2024) |
| | 25 | | Jalen Bridges vs BYU (01/09/2024) |
| | 25 | | Jayden Nunn vs Kansas City (11/14/2023) |
| FIELD GOALS MADE | 10 | | Yves Missi vs TCU (01/27/2024) |
| TIES COALS MASE | 10 | | RayJ Dennis vs Florida (N) (11/24/2023) |
| FIELD GOAL ATTEMPTS | 20 | | Rayl Dennis at Oklahoma St. (01/06/2024) |
| TILLED GOAL ATTEMPTS | 19 | | Ja'Kobe Walter vs Cornell (01/02/2024) |
| FIELD GOAL PERCENTAGE (min 5 made) | 1.000 | (8-8) | Yves Missi vs Cornell (01/02/2024) |
| FIELD GOAL PERCENTAGE (IIIIII 5 IIIade) | 1.000 | | |
| | 1.000 | (5-5) | Josh Ojianwuna at West Virginia (02/17/2024) |
| 2 | _ | (5-5) | Yves Missi at West Virginia (02/17/2024) |
| 3 PT FG MADE | 6 | | Jalen Bridges vs Texas (03/04/2024) |
| | 6 | | Jayden Nunn vs Oklahoma (02/13/2024) |
| 3 PT FG ATTEMPTS | 14 | | Ja'Kobe Walter at West Virginia (02/17/2024) |
| | 10 | | Ja'Kobe Walter vs Houston (02/24/2024) |
| 3 PT FG PERCENTAGE (min 2 made) | 1.000 | (4-4) | Jayden Nunn vs Mississippi Val. (12/22/2023) |
| | 1.000 | (3-3) | Jayden Nunn vs Kansas (03/02/2024) |
| | 1.000 | (3-3) | Langston Love vs Mississippi Val. (12/22/2023) |
| | 1.000 | (3-3) | Dantwan Grimes vs Northwestern St. (12/02/2023) |
| | 1.000 | (2-2) | Dantwan Grimes vs Mississippi Val. (12/22/2023) |
| | 1.000 | (2-2) | Caleb Lohner vs Nicholls (11/28/2023) |
| FREE THROWS MADE | 10 | | Jalen Bridges vs Texas (03/04/2024) |
| | 10 | | Ja'Kobe Walter vs Auburn (N) (11/07/2023) |
| FREE THROW ATTEMPTS | 13 | | Jalen Bridges vs Texas (03/04/2024) |
| | 12 | | Ja'Kobe Walter vs Texas (03/04/2024) |
| | 12 | | Yves Missi at Kansas (02/10/2024) |
| | 12 | | RayJ Dennis vs Texas Tech (02/06/2024) |
| FREE THROW PERCENTAGE (min 3 made) | 1.000 | (10-10) | Ja'Kobe Walter vs Auburn (N) (11/07/2023) |
| | 1.000 | (7-7) | Langston Love at UCF (01/31/2024) |
| | 1.000 | (7-7) | Ja'Kobe Walter vs Kansas City (11/14/2023) |
| | 1.000 | (6-6) | Jayden Nunn vs Texas (03/04/2024) |
| | 1.000 | (6-6) | Jalen Bridges vs Houston (02/24/2024) |
| | 1.000 | (6-6) | Jalen Bridges vs Florida (N) (11/24/2023) |
| STEALS | 6 | | RayJ Dennis vs John Brown (11/09/2023) |
| | 4 | | Jalen Bridges at TCU (02/26/2024) |
| | 4 | | RayJ Dennis vs Texas Tech (02/06/2024) |
| | 4 | | Jayden Nunn vs Mississippi Val. (12/22/2023) |
| | 4 | | Ja'Kobe Walter vs Northwestern St. (12/02/2023) |
| | 4 | | Ja'Kobe Walter vs Oregon St. (N) (11/22/2023) |
| | 4 | | Jayden Nunn vs John Brown (11/09/2023) |
| BLOCKED SHOTS | 5 | | Yves Missi vs Duke (N) (12/20/2023) |
| DEOCKED SHOTS | | | t |
| TURNOVERS | 5 | | Yves Missi vs Gardner-Webb (11/12/2023) |
| TURNOVERS | 8 | | RayJ Dennis vs Houston (02/24/2024) |
| | 7 | | RayJ Dennis vs Auburn (N) (11/07/2023) |
| FOULS | 5 | | RayJ Dennis vs Texas (03/04/2024) |
| | 5 | | Jayden Nunn at TCU (02/26/2024) |
| | 5 | | Ja'Kobe Walter vs Houston (02/24/2024) |
| | 5 | | Jayden Nunn at BYU (02/20/2024) |
| | 5 | | RayJ Dennis at Oklahoma St. (01/06/2024) |

2023-24 BAYLOR OPPONENT INDIVIDUAL SUPERLATIVES



2023-24 Baylor Men's Basketball Player Highs Analysis All games

Page 3/4 as of Mar 05, 2024

Opponent - Individual Game Highs

| Opponent - Individual Game Highs | | | |
|------------------------------------|--|--|---|
| POINTS | 33 | | Max Abmas vs Texas (03/04/2024) |
| | 30 | | Jameer Nelson Jr. vs TCU (01/27/2024) |
| | 25 | | RaeQuan Battle at West Virginia (02/17/2024) |
| | 25 | | Tyson Walker vs Michigan St. (N) (12/16/2023) |
| | 25 | | Riley Kugel vs Florida (N) (11/24/2023) |
| FIELD GOALS MADE | 13 | | Max Abmas vs Texas (03/04/2024) |
| | 11 | | Jameer Nelson Jr. vs TCU (01/27/2024) |
| FIELD GOAL ATTEMPTS | 21 | | Max Abmas vs Texas (03/04/2024) |
| | 20 | | Riley Kugel vs Florida (N) (11/24/2023) |
| FIELD GOAL PERCENTAGE (min 5 made) | 1.000 | (7-7) | Brandon Garrison at Oklahoma St. (01/06/2024) |
| | 1.000 | (7-7) | Malachi Reeves vs John Brown (11/09/2023) |
| 3 PT FG MADE | 5 | | Keshon Gilbert vs Iowa St. (02/03/2024) |
| | 5 | | Darius Johnson at UCF (01/31/2024) |
| | 5 | | Drew Miller vs John Brown (11/09/2023) |
| 3 PT FG ATTEMPTS | 10 | | Max Abmas vs Texas (03/04/2024) |
| | 10 | | Drew Miller vs John Brown (11/09/2023) |
| 3 PT FG PERCENTAGE (min 2 made) | 1.000 | (4-4) | Tyson Walker vs Michigan St. (N) (12/16/2023) |
| | 1.000 | (3-3) | Reginald Reynolds vs Mississippi Val. (12/22/2023) |
| | 1.000 | (2-2) | Elmarko Jackson vs Kansas (03/02/2024) |
| | 1.000 | (2-2) | DaJohn Craig vs Oregon St. (N) (11/22/2023) |
| | 1.000 | (2-2) | Malachi Reeves vs John Brown (11/09/2023) |
| FREE THROWS MADE | 11 | | Tylor Perry at Kansas St. (01/16/2024) |
| | 7 | | Johnny Furphy at Kansas (02/10/2024) |
| | 7 | | Joe Toussaint vs Texas Tech (02/06/2024) |
| | 7 | | Jameer Nelson Jr. vs TCU (01/27/2024) |
| | 7 | | Jeremy Roach vs Duke (N) (12/20/2023) |
| | 7 | | Zyon Pullin vs Florida (N) (11/24/2023) |
| | 7 | | Julien Soumaoro vs Gardner-Webb (11/12/2023) |
| FREE THROW ATTEMPTS | 12 | | Tylor Perry at Kansas St. (01/16/2024) |
| | 11 | | Jesse Edwards at West Virginia (02/17/2024) |
| FREE THROW PERCENTAGE (min 3 made) | 1.000 | (7-7) | Johnny Furphy at Kansas (02/10/2024) |
| | 1.000 | (6-6) | LJ Cryer vs Houston (02/24/2024) |
| | 1.000 | (6-6) | Emanuel Sharp vs Houston (02/24/2024) |
| | 1.000 | (6-6) | Brandon Garrison at Oklahoma St. (01/06/2024) |
| | 1.000 | (5-5) | Quinn Slazinski at West Virginia (02/17/2024) |
| | 1.000 | (5-5) | Rivaldo Soares vs Oklahoma (02/13/2024) |
| | 1.000 | (5-5) | Bryce Thompson at Oklahoma St. (01/06/2024) |
| | 1.000 | (4-4) | Jameer Nelson Jr. at TCU (02/26/2024) |
| | 1.000 1.000 | (4-4) (4-4) | Jaxson Robinson at BYU (02/20/2024) |
| | | (4-4) | Pat Suemnick at West Virginia (02/17/2024) |
| | | | Kadin Shadrick at Toyas (01/20/2024) |
| | 1.000 | (4-4) | Kadin Shedrick at Texas (01/20/2024) |
| | 1.000 1.000 | (4-4) (4-4) | Jared McCain vs Duke (N) (12/20/2023) |
| | 1.000 1.000 1.000 | (4-4) (4-4) (4-4) | Jared McCain vs Duke (N) (12/20/2023) Caleb Foster vs Duke (N) (12/20/2023) |
| | 1.000 1.000 1.000 1.000 | (4-4) (4-4) (4-4) (4-4) | Jared McCain vs Duke (N) (12/20/2023) Caleb Foster vs Duke (N) (12/20/2023) Rob Brown III vs Nicholls (11/28/2023) |
| | 1.000 1.000 1.000 1.000 1.000 | (4-4) (4-4) (4-4) (4-3) | Jared McCain vs Duke (N) (12/20/2023) Caleb Foster vs Duke (N) (12/20/2023) Rob Brown III vs Nicholls (11/28/2023) Max Abmas vs Texas (03/04/2024) |
| | 1.000 1.000 1.000 1.000 1.000 1.000 | (4-4) (4-4) (4-4) (3-3) (3-3) | Jared McCain vs Duke (N) (12/20/2023) Caleb Foster vs Duke (N) (12/20/2023) Rob Brown III vs Nicholls (11/28/2023) Max Abmas vs Texas (03/04/2024) Day Day Thomas vs Cincinnati (01/13/2024) |
| | 1.000 1.000 1.000 1.000 1.000 1.000 1.000 | (4-4) (4-4) (4-4) (4-4) (3-3) (3-3) | Jared McCain vs Duke (N) (12/20/2023) Caleb Foster vs Duke (N) (12/20/2023) Rob Brown III vs Nicholls (11/28/2023) Max Abmas vs Texas (03/04/2024) Day Day Thomas vs Cincinnati (01/13/2024) Jaxson Robinson vs BYU (01/09/2024) |
| | 1.000 1.000 1.000 1.000 1.000 1.000 1.000 1.000 | (4-4) (4-4) (4-4) (4-4) (3-3) (3-3) (3-3) | Jared McCain vs Duke (N) (12/20/2023) Caleb Foster vs Duke (N) (12/20/2023) Rob Brown III vs Nicholls (11/28/2023) Max Abmas vs Texas (03/04/2024) Day Day Thomas vs Cincinnati (01/13/2024) Jaxson Robinson vs BYU (01/09/2024) Cooper Noard vs Cornell (01/02/2024) |
| | 1.000 1.000 1.000 1.000 1.000 1.000 1.000 1.000 | (4-4) (4-4) (4-4) (4-4) (3-3) (3-3) (3-3) (3-3) | Jared McCain vs Duke (N) (12/20/2023) Caleb Foster vs Duke (N) (12/20/2023) Rob Brown III vs Nicholls (11/28/2023) Max Abmas vs Texas (03/04/2024) Day Day Thomas vs Cincinnati (01/13/2024) Jaxson Robinson vs BYU (01/09/2024) Cooper Noard vs Cornell (01/02/2024) Byron Ireland vs Nicholls (11/28/2023) |
| REROUNDS | 1.000 1.000 1.000 1.000 1.000 1.000 1.000 1.000 1.000 | (4-4) (4-4) (4-4) (4-4) (3-3) (3-3) (3-3) | Jared McCain vs Duke (N) (12/20/2023) Caleb Foster vs Duke (N) (12/20/2023) Rob Brown III vs Nicholls (11/28/2023) Max Abmas vs Texas (03/04/2024) Day Day Thomas vs Cincinnati (01/13/2024) Jaxson Robinson vs BYU (01/09/2024) Cooper Noard vs Cornell (01/02/2024) Byron Ireland vs Nicholls (11/28/2023) Micah Thomas vs Nicholls (11/28/2023) |
| REBOUNDS | 1.000 1.000 1.000 1.000 1.000 1.000 1.000 1.000 1.000 1.000 | (4-4) (4-4) (4-4) (4-4) (3-3) (3-3) (3-3) (3-3) | Jared McCain vs Duke (N) (12/20/2023) Caleb Foster vs Duke (N) (12/20/2023) Rob Brown III vs Nicholls (11/28/2023) Max Abmas vs Texas (03/04/2024) Day Day Thomas vs Cincinnati (01/13/2024) Jaxson Robinson vs BYU (01/09/2024) Cooper Noard vs Cornell (01/02/2024) Byron Ireland vs Nicholls (11/28/2023) Micah Thomas vs Nicholls (11/28/2023) Johni Broome vs Auburn (N) (11/07/2023) |
| REBOUNDS | 1.000 1.000 1.000 1.000 1.000 1.000 1.000 1.000 1.000 1.000 | (4-4) (4-4) (4-4) (4-4) (3-3) (3-3) (3-3) (3-3) | Jared McCain vs Duke (N) (12/20/2023) Caleb Foster vs Duke (N) (12/20/2023) Rob Brown III vs Nicholls (11/28/2023) Max Abmas vs Texas (03/04/2024) Day Day Thomas vs Cincinnati (01/13/2024) Jaxson Robinson vs BYU (01/09/2024) Cooper Noard vs Cornell (01/02/2024) Byron Ireland vs Nicholls (11/28/2023) Micah Thomas vs Nicholls (11/28/2023) Johni Broome vs Auburn (N) (11/07/2023) Arthur Kaluma at Kansas St. (01/16/2024) |
| REBOUNDS | 1.000 1.000 1.000 1.000 1.000 1.000 1.000 1.000 1.000 1.000 | (4-4) (4-4) (4-4) (4-4) (3-3) (3-3) (3-3) (3-3) | Jared McCain vs Duke (N) (12/20/2023) Caleb Foster vs Duke (N) (12/20/2023) Rob Brown III vs Nicholls (11/28/2023) Max Abmas vs Texas (03/04/2024) Day Day Thomas vs Cincinnati (01/13/2024) Jaxson Robinson vs BYU (01/09/2024) Cooper Noard vs Cornell (01/02/2024) Byron Ireland vs Nicholls (11/28/2023) Micah Thomas vs Nicholls (11/28/2023) Johni Broome vs Auburn (N) (11/07/2023) |





2023-24 22-8 **BIG 12** 11-6

AP 11th COACHES

11th

NET

13th

March 9, 2024 (Lubbock, Texas / United Supermarkets Arena GAME 3 11/11 BAYLOR vs. TEXAS TECH

Broadcast Notes

Miro Little (MEER-ohh)

AST FG% 3FG% FT% MIN 2.0 1.3 .450 .391 .722 7.7 B12 0.7 1.3 0.4 .250 .125 .600 6.2 CAR 2.0 722 7.7 1.3 0.7 450 .391

> LAST GAME vs. TEXAS REB AST STL BLK MIN 2 2 0 0

G • 6-4 • 185 • Fr. • Tampere, Finland

- Played five games with the Finnish National team at the 2023 FIBA World Cup
- The youngest player to ever compete for the Finnish National Team
- Participated in the 2022 FIBA U18 European Championships, averaging 15.6 points,
- 4 N assists and 9.4 rehounds
- Played with the senior team in the 2022 FIBA EuroBasket Championships, helping them to a quarterfinal berth against Spain
 CAREER HIGHS

| | , | ,,,,,,,,,,,,,,,,,,,,,,,,,,,,,,,,,,,,,, | • | |
|-----|-----|--|-----|-----|
| PTS | REB | AST | STL | BLK |
| 9 | 6 | 3 | 1 | _ |





Javden Nunn (JAY-den)

10.7 2.6 2.1 .463 .705 28.3 **B12** 11.0 1.6 30.5 **BUCAR** 10.7 2.6 2.1 .470 .463 705 28.3 28.6 CAR* 9.5 2.5 1.8 .435 .410 .717 Includes VCU (2021-22, 2022-23)

LAST GAME vs. TEXAS **PTS** REB AST BLK MIN 5 N 31:31 G • 6-4 • 190 • Jr. • Flint, Michigan

• Junior transfer guard from VCU

- Averaging 13.3 points in 8 gms since Langston Love went down (avg. 9.8 PPG prior)
- The first player in program history to sweep Big 12 Player and Newcomer of the Week
- in the same week, after averaging 23.5 points on .652% shooting vs. OU & @ WVU (2/19)
- Played 66 games and 64 starts over the last two seasons for the Rams

| CAREER HIGHS (*-at VCU) | | | | | | |
|-------------------------|-----|-----|-----|-----|--|--|
| PTS | REB | AST | STL | BLK | | |
| 31* | 8* | 5 | 4 | 3* | | |



Ja'Kobe Walter (JUH-Coby) Preseason Big 12 Freshman of The Year G ● 6-5 ● 195 ● Fr. ● McKinney, Texas

| | | PTS | REB | AST | FG% | 3FG% | FT% | MIN | |
|--|-----|------|-----|-----|------|------|------|------|--|
| | SEA | 14.7 | 4.5 | 1.6 | .382 | .335 | .831 | 31.7 | |
| | B12 | 13.7 | 4.7 | 1.6 | .331 | .282 | .812 | 34.6 | |
| | CAR | 14.7 | 4.5 | 1.6 | .382 | .335 | .831 | 31.7 | |
| | | | | | | | | | |

LAST GAME vs. TEXAS **PTS** AST STL BLK MIN • First freshman in program history to be named Big 12 Player of the Week (11/13)

- Just the fourth freshman in Big 12 history to score 28 or more in his debut.
- . Averaging a team-leading 14.7 points per game, & 14.6 PPG against power-conference tms.
- · Sixth McDonald's All-American in program history
- · Baylor's third-straight Preseason Big 12 Freshman of the Year

| PTS | REB ` | AST | STL | BLK |
|-----|-------|-----|-----|-----|
| 28 | 9 | 5 | 3 | 1 |



RayJ Dennis

PTS REB AST FG% 3FG% FT% MIN SEA 13.5 3.9 6.8 .498 .370 .711 33.7 B12 13.2 3.9 7.1 .460 .327 .703 37.8 **BUCAR** 13.5 3.9 6.8 .498 .370 .711 33.7 CAR* 11.9 3.8 4.3 .476 .329 .737 29.3 - Includes BSU (2019-20, 2020-21) & UT (2021-22, 2022-23)

LAST GAME vs. TEXAS PTS REB AST STL BLK

Preseason All-Big 12 Honorable Mention G ● 6-2 • 185 • RSr. • Plainfield, Ohio

- 5th-year senior transfer from the University of Toledo, T-10th most games played among active players • Preseason All-Big 12 Honorable Mention; 2023 NIT Season Tip-Off Most Valuable Player
- Big 12 leader in assists (203) and APG (6.8), t-8th in the country in career assists (681).
- Big 12 leader in minutes per game in conference play (37.8 mpg).
- Unanimous MAC Player of the year in 2022-23 (Avg. 19.5 points, 5.8 Asst. & 1.5 spg. CAREER HIGHS *(at Toledo)

PTS REB STL **BLK** AST 32* 10* 12* 6 2*



Jalen Bridges

PTS RFR RIK 3FG% FT% MIN FG% SEA 11.9 5.4 0.6 .461 .423 .833 31.2 B12 13.5 6.4 0.4 .451 .421 .824 35.6 BUCAR 11.0 5.5 0.8 .483 .381 .803 29.1 CAR* .470 .370 .797 26.1 Includes WVU (2020-21, 2021-22)

> LAST GAME vs. TEXAS REB AST BLK MIN

Preseason All·Big 12 Honorable Mention F • 6-7 • 225 • Sr. • Fairmont W. Va.

- Senior transfer from West Virginia, with a team-leading 114 consecutive starts Averaging 16.0 points and 7.9 rebounds per game over the last seven games.
- Named to the Julius Erving Preseason Top-20 (Nation's top small forward)
- . Has started 116-straight games between WVU and Baylor
- Scored his 1,000th career point in a road win @ UCF
- Named to the 2020-21 All-Big 12 Freshman Team @ WVU (5.9 points and 3.6 rebounds) CAREER HIGHS (* - AT WVU)

STL

PTS REB BLK AST 32 13 5 4 5*



Langston Love

PTS REB AST FG% 3FG% FT% MIN SEA 11.1 2.8 .493 .791 25.1 1.2 .461 **B12** 11.8 4.1 1.2 .447 531 .758 29.1 CAR 8.4 2.5 1.0 .448 .432 .746 20.3

> LAST GAME at No. 25 BYU PTS MIN REB AST STL BLK U U

G • 6-5 • 210 • RSo. • Universal City, Texas

• Redshirt Sophomore guard, overcame a pectoral injury this summer & eye injury that cost him time at the end of last season.

• Averaging 11.8 points per game in Big 12 Play. (Most in conf. among players with 0 starts)

• Scored in double figures in 14 of the first 23 games this season (had 10 last yr)

• 4-star, attended Montverde (Fla.) Academy, where he won 2021 national championship

CAREER HIGHS **PTS REB AST** STL **BLK** 23 10 4 2



Josh Ojianwuna (Oh-JON-wu-nuh)

REB BLK FG% 3FG% FT% MIN .4 .3 .3 F • 6-10 • 230 • So. • Asaba, Nigeria

• Appeared in 29 games and finished third on the team in blocks in 2022-23

• 6-foot-10 Freshman from Asaba, Nigeria, who played at the NBA Global Academy

• Notched 1st career double-double (11 pts., 11 rebs.) against Nicholls last season

• Finished 2nd on the team with 5.5 rebounds per game, in four games at GLOBL Jam

• Attended NBA Academy Africa in 2017, before transitioning to NBA Global Academy in 2019

| CAREER HIGHS |
|--------------|
|--------------|

PTS STL **BLK** REB AST 11 11 2 3 3

| SEA | 5.0 | 3.3 | 0.1 | .738 | .000 | .643 | 15. |
|-----|-----|-----|-----|------|------|------|-----|
| B12 | 4.9 | 2.9 | 0.1 | .694 | .000 | .727 | 15. |
| CAR | 4.6 | 3.4 | 0.2 | .667 | .000 | .651 | 14. |
| | | | | | | | |
| | | | | | | | |

LAST GAME vs. TEXAS

AST STL

1

U

BLK MIN

14:57

REB

PTS

10



2023-24 22-8 **BIG 12** 11-6

AP 11th

COACHES 11th NET 13th

> 7030C3st Mofes March 9, 2024 (Lubbock, Texas / United Supermarkets Arena GAME 3 11/11 BAYLOR vs. TEXAS TECH



Austin Sacks

FG% 3FG% FT% MIN SEA 1.0 0.2 0.1 .429 .429 1.5 B12 1.5 0.0 0.0 1.000 1.000 0.4 CAR 0.5 0.1 0.1 .273 .273 1.6

> LAST GAME vs. TEXAS PTS REB AST STL BLK MIN 0 0 0 0 0:20

F • 6-7 • 200 • Sr. • Los Angeles, Calif.

 Senior former walk-on, transferred to BU after redshirting 2020-21 season at Santa Clara • Surprised with a scholarship by ESPN's Jay Bilas during his '94 feet' segment prior to KU

Scored his career-first points against Kansas City (11/14/23)

• Made collegiate debut in season opener vs. UIW (11/12), had 1 steal in 1:22 of action

• Led Oakwood School in North Hollywood to 24-5, including 7-0 in league play as HS senior All-Independent League first-team honors, averaging 14.7 ppg, 11.0 rpg, 4.5 apg as senior CARFFR HIGHS

| PTS | REB | AST | STL | BLK |
|-----|-----|-----|-----|-----|
| 3 | 1 | 1 | 1 | 0 |



Yves Missi (EVE MEE-see)

FG% 3FG% PTS REB BLK FT% MIN SEA 11.1 5.7 1.5 .624 .610 23.1 B12 11.4 5.2 1.1 .593 .681 25.4 CAR 11.1 5.7 .624 .610 23.1 1.5

> LAST GAME vs. TEXAS **PTS** REB AST STL BLK MIN 0 24:27

C • 7-0 • 235 • Fr. • Yaounde, Cameroon

• Athletic 7-foot center from Yaounde, Cameroon by way of Prolific Prep in California

• Tied for second in the Big 12 in blocks per game (1.5)

• 7'3" wingspan, The No. 2 prospect in the state of California according to ESPN

• Participated in the 2023 Nike Hoop Summit, where he played with Miro Little on the World Select Team

CAREER HIGHS

| | | MILEET III GIIG | • | |
|-----|-----|-----------------|-----|-----|
| PTS | REB | AST | STL | BLK |
| 25 | 14 | 2 | 3 | 5 |



Jonathan Tchamwa Tchatchoua (CHOM-wuth CHAA-chew-uth) F • 6-8 • 250 • 5th • Douala, Cameroon

| | PTS | REB | BLK | FG% | 3FG% | FT% | MIN | |
|---------------------------|-----|-----|-----|------|------|------|------|--|
| SEA | 1.4 | 1.4 | 0.2 | .435 | .333 | _ | 5.9 | |
| B12 | 0.0 | 0.6 | 0.0 | .000 | _ | _ | 2.4 | |
| BUCAR | 5.8 | 4.7 | 0.4 | .592 | .417 | .783 | 16.9 | |
| CAR* | 5.1 | 4.4 | 0.4 | .569 | .385 | .750 | 15.9 | |
| * - Includes UNLV (18-19) | | | | | | | | |

LAST GAME vs. TEXAS REB AST STL BLK

. Lost about 20 pounds this offseason to improve mobility • Made his career-first start at Baylor against Auburn (11/7)

• Made his return to the court after 357 days & scored 8 pts vs. Tech (2/4/23), after

suffering a season-ending injury to left knee (multiple ligaments) on Feb. 12, 2022 vs. Texas • Notched his first double-double in over a year with 11 pts & 12 rebs @ KSU (2/21/23)

Had 4 1/2 hour surgery on 2/14/22; had a second surgery to repair nerve damage July 1 CAREER HIGHS

PTS REB AST BLK 21 2 2 13 4



Omar Adegbola (Ah-DEG-bowl-uh)

REB BLK FG% 3FG% FT% MIN SFA B12 CAR

> LAST GAME n/a PTS REB AST STL BLK MIN

$G \bullet 6-4 \bullet 205 \bullet Fr. \bullet Houston, Texas$

Freshman walk-on from Houston, has elected to redshirt

• Averaged 24.6 points per game as a senior at Montverde Academy

• Eclipsed the 30-point mark eight times, including a season-high 38 against Palm Beach Prep

• Led Montverde's Center for Basketball Development to the 2021-22 SIAA championship, where he was named the tournament's most valuable player

> **CAREER HIGHS PTS** STL **BLK REB** AST 21 13 2 2 4



Caleb Lohner (LOH-ner)

REB BLK FG% 3FG% PTS FT% MIN SFA 2.1 2.0 0.1 .556 .222 .786 8.6 B12 0.9 .000 0.1 .462 .800 5.3 1.1 RIICAR 2.7 2.8 0.1 .550 .240 RRN 10.5 CAR* 4.8 4.7 0.1 .466 .266 .631 16.9 - Includes BYU (20-21, 21-22)

LAST GAME vs. BLK MIN PTS REB AST STL U U 0 U 1:57

F • 6-8 • 235 • Sr. • Flower Mound, Texas

• Transfer forward from BYU; played in 62 games with 44 starts for the Cougars

• One of three players to play all 34 games for the Bears in 2022-23

. Has appeared in 125-straight games dating back to his time with BYU

• Set BU's NCAAT FG% record last season against UCSB (5-5, 1.000%)

Played at Wasatch Academy in Utah from 2018-20; after freshman and sophomore year at Flower

Mound HS

CAREER HIGHS (*- at BYU) **AST REB**

PTS STL **BLK** 20* 14* 6* 4* 2*



Yanis Ndjonga (YAWN-iss JOHN-go)

REB PTS BLK FG% 3FG% FT% MIN SEA B12 CAR

> LAST GAME n/a PTS REB STL BLK

$F \bullet 6-7 \bullet 210 \bullet Fr. \bullet Yaounde, Cameroon$

- Suffered a torn ACL during practice this summer and will miss the 2023-24 season
- Played his freshman season at New Mexico Military Institute, where he averaged 13.5 points, 8.3 rebounds and 1.2 blocks in 26 games for the Broncos.
- Cousin of Philadelphia 76ers star Joel Embiid
- In just under 11 minutes per contest, he also made 15 of 36 three-point attempts (.417%)
- . Played in the FIBA Africa Champions Clubs Road to B.A.L.

CAREER HIGHS **PTS REB** STL **BLK** AST

Scott Drew **Head Coach** 21st season at BU



Alvin Brooks III Associate **Head Coach** 8th season at BU



Head Coach

7th season at BU

John Jakus Associate



Jared Nuness Assistant Coach 14th season at BU 7th season at BU



Bill Peterson Special Asst. to the Head Coach



Luke Simons Director of Basketball Ops 2nd season at BU



Ty Beard Director of Video Ops

7th season at BU



Tweety Carter Director of Player Development

2nd season at BU



Jason Smith Director of Recruiting Ops

3rd season at BU



Charlie Melton Strength Coach



Dave Snyder Athletic Trainer 19th season at BU 7th season at BU