

• Tuesday's game will be televised on Big 12 Now on ESPN+, with Pete Sousa (play-by-play) and former Baylor left-handed pitcher Pat Combs (color analyst) on the call.

• Fans can also tune in to the Baylor radio broadcast on ESPN Central Texas 1660 AM/92.3 FM, featuring Derek Smith and Tom Barfield calling the action.

2024 BASEBALL GAME NOTES

#### PENDY'S HEATING UP

6:30 p.m.

6:30 p.m. 6:30 p.m.

2 p.m.

1 p.m.

4 p.m.

2 p.m.

. 6 p.m.

1 p.m. TBD

TBD

TRD

TRD

6:30 p.m.

6:30 p.m.

• Redshirt junior INF Will Pendergrass had a very productive weekend series vs. ORU, batting .429 with four extra-base hits, including his first home run of 2024.

• He also drove in a team-leading three runs in the series out of the three-hole in the order.

### YOU GO, WE GO, 'ZO!

• Of the 24 times that redshirt junior OF Enzo Apodaca has reached base, he has either scored a run or driven in a run 15 times (63%).

• In the 35 innings that Baylor has scored at least one run, Apodaca has reached base in 19 of them (54%).

Big 12 Championship (Arlington, Texas)

TCU\*

TCU\*

TCU\*

Tarleton

at Oklahoma

at Oklahoma<sup>4</sup>

at Oklahoma

Big 12 Championship !

NCAA Super Regionals \$ NCAA College World Series \$

NCAA Regionals \$

All times CT and subject to change | Home games in **bold** 

\* Big 12 Conference game
 # Shriners Children's College Showdown (Arlington, Texas)

\$ NCAA Championships (Campus Sites | Omaha, Neb.)

at TCU UCF\*

UCF\*

UCF\*

May 3

May 4

May 5

May 7

May 10

May 11

May 12

May 14

May 16

May 17

May 18 May 21-25

June 7-10

June 14-24

May 31-June 2

#### **GAME 12 - DALLAS BAPTIST 2024 QUICK FACTS**

#### UNIVERSITY

Location:		Waco, Texas
Chartered:	1845, b	y Republic of Texas
Enrollment:		20,824
Conference:		Big 12
Colors: Gro	een (PMS 560)	& Gold (PMS 1235)
Nickname:		Bears
Mascot:	Indy & B	elle (live Black Bear)
President:	Dr.	Linda A. Livingstone
<b>Faculty Representa</b>	tive:	Carson Mencken
<b>Director of Athletic</b>	s:	Mack Rhoades
Sport Administrato	r:	Chad Jackson
Athletic Departmen	t Phone:	254.710.1234
<b>Ticket Information</b>	Phone:	254.710.1000
Stadium (capacity):	Baylor E	Ballpark at Ferrell Field
		(5,000)
Largest Crowd:	5,911 (4/21)	12 vs. Texas A&M)
Dimensions:		330-400-330
Press Box Phone:		254.754.5546

BASEBALL HISTORY	
First Season:	1902
All-Time Record:	2,418-1,800-12 (.573)
All-Time Big 12 Record:	359-331 (.520)
<b>Overall Postseason Record:</b>	45-45 (.500)
NCAA Regional Appearances:	21
NCAA Super Regional Appeara	inces: 4
014/0 4	0 (1077 1070 0000)

3 (1977, 1978, 2005) **CWS** Appearances: Last NCAA Appearance: 2019 (Los Angeles Regional) 5 (1923, 1966, 2000, 2005, 2012) Conference Titles: Conf. Tournament Titles: 4 (1977, 1978, 1993, 2018)

#### **2023 REVIEW**

2023 Overall Record:	21-35
2023 Big 12 Record (Finish):	6-18 (9th)
2023 Final Rankings:	NR/NR/NR/NR/NR
2023 Postseason:	N/A

#### 2024 PREVIEW

Returning/Lost:	21/17
Position Starters Returning/Lost:	5/4
Starting Pitchers Returning/Lost:	1/2
Newcomers:	20

#### **COACHING STAFF**

Head Coach: Mitch Thompson	(Fort Hays State, 1988)
Record at Baylor:	24-42 (2nd season)
Division I Career Record:	24-42 (2nd season)
Overall Career Record:	396-180-1 (11th season)
Assistant Coaches:	
Zach Dillon (2nd season; Baylo	or, 2005)
James Leverton (2nd season;	Texas Tech, 2016)
Jim Blair (2nd season; Baylor,	2000)
Director of Operations:	Darin Thomas
Director of Player Developme	
Associate Director of Ath. Pe	rformance: Bo Hollan
Athletics Trainer:	Josh Barnhill
Team Chaplains: Bob Jo	hns; Byron Weathersbee
Baseball Office Phone:	254.710.3029

#### ATHLETICS COMMUNICATIONS

Baseball Contact:	Max Calderone
Cell Phone:	254-265-1639
E-mail:	Max Calderone@Baylor.edu
BAC Office:	1500 S. University Parks Dr.
	Waco, TX 76706
Athletics Website:	www.BaylorBears.com
Social Media:	@BaylorBaseball

254.710.3008

#### **SCORING EARLY, SCORING OFTEN**

- 35 of BU's 66 runs so far this season have been scored in the first four innings (53%).
- Baylor has out-scored its opponents 16-13 in the first two innings.

 Last weekend against ORU, Baylor scored in 14 of its 24 offensive innings (58%), including a season-high seven-run sixth inning in Friday's series opener.

#### **BULLPEN TAKING SHAPE**

Baylor received fantastic relief performances over the weekend from redshirt junior RHP Patrick Hail (3.1 IP, 4 H,

0 R, 1 BB, 5 K) and sophomore LHP Ethan Calder (4.0 IP, 3 H, 0 R, 0 BB, 4 K) in the wins on Friday and Saturday.

 Hail and Calder are two of five Bears with sub-3.25 ERA's who have pitched more than once out of the bullpen, joining freshman LHP RJ Ruais (2.57), freshman RHP Stephen Sepulveda (3.12) and redshirt junior RHP Drew Leach (3.24).

. Freshman LHP Mason Green has also given the Bears good innings out of the 'pen, including back-to-back three-strikeout appearances in his last two outings.

#### ADD IT TO THE K-COUNTER

- The Bears have eclipsed double-digit strikeouts on the mound 26 times in the Thompson era, including six games so far in 2024.
- Friday's 13 punchouts against ORU marked the 13th time under Thompson that BU has fanned at least 13 opposing batters.

 Furthermore, Baylor racked up 15 or more K's in four games last season, including a program record in a Big 12 game with 18 at Oklahoma State on March 24.

Baylor racked up a total of 492 strikeouts in 2023, good for the fifth-most in a single season in program history.

#### **NEW BEARS ON THE BLOCK**

• Eighteen Bears have made their Baylor debut so far in 2024, including 13 players making their Division I debut and nine freshmen making their collegiate debuts.

- Nearly half of BU's 2024 roster is comprised of newcomers, as 20 new Bears join the fold this spring.
- The newcomers include eight freshmen, six junior college transfers and six additions from the transfer portal.
- Two newcomers -- Ty Johnson and Mason Greer -- have previous experience playing for Coach Thompson at MCC.
- After having only one scholarship left-handed pitcher on the roster in 2023, the Bears now have seven LHP at their disposal.

#### **FRESH FACES AT THE DISH**

- 53% of Baylor's offense (56 of 105 hits) has been produced by underclassmen or players in their first season at Baylor.
- Gonzaga transfer Enzo Apodaca leads the way offensively with a .395 batting average and 17 hits.

#### YOUNG ARMS TAKING THE MOUND

- True or redshirt freshmen have accounted for 45% of innings pitched on the mound this season (43.2 of 97.0).
- Freshmen Stephen Sepulveda and Mason Green are tied for fourth on the club with 8.2 innings pitched each.

#### **BITTEN BY THE INJURY BUG**

 Baylor lost senior OF Hunter Simmons to a season-ending ankle fracture after he crashed into the left-field wall in the series opener against Indiana.

• The Bears were already without redshirt sophomore OF Gavin Brzozowski, sophomore INF Jack Little and freshman 1B/OF John Youens, as their improved depth is already being tested.

#### MARRIOTT GROWING INTO FRIDAY NIGHT ACE

- Junior RHP Mason Marriott has put together two very solid starts so far in 2024.
- The native of Tomball, Texas has set and tied his career high with 5.2 innings pitched twice, vs. Nebraska and against Oral Roberts.
- In those two starts, Marriott has combined to allow just two earned runs on five hits and has struck out 18.

 Marriott's 10 strikeouts on Opening Day were the most by a Baylor starter in a season opener since Shawn Tolleson fanned 11 against Duke on Feb. 19, 2010.

#### WHO'S THAT NEW GUY?

• Redshirt junior outfielder Enzo Apodaca joins the Bears after two seasons at Gonzaga, where he was a 2022 Freshman All-American. He recently picked up 2023 Cape Cod League All-Star honors this past summer.

 Junior infielder Tyriq Kemp, a flashy undersized sparkplug from The Netherlands, figures to start at shortstop for BU this season.

. Junior outfielder Ty Johnson heads across town to join back up with his former head coach at McLennan CC and provides a potential top-of-the-order bat in the lineup as well as ability to cover a lot of ground in center field. • Fifth-year senior Mason Greer also teams back up with Coach Thompson after winning the 2021 JUCO World

Series as a McLennan Highlander. Greer spent his last two seasons at Missouri State, where has was the 2022 Missouri Valley Conference Tournament MVP.

• Junior outfielder Wesley Jordan puts on the green & gold after coming from Navarro College, where he hit 16 home runs as a sophomore. Coach Thompson says he has as good of raw power from the right-hand side as anyone he's coached at Baylor.

 Redshirt junior RHP Patrick Hail comes to BU after two seasons at Lamar. He struck out the side in Waco last season in an inning against the Bears.

## **Baseball Office Fax:**

#### **TURNING TWO**

• After leading the nation in 2022 with 64 double plays and 1.19 twin killings per game, the Bears are off to another hot start turning two in 2024.

• Through 11 games, Baylor has turned 13 double plays (1.18 per game) to lead the Big 12 and rank seventh nationally.

#### **2024 SCHEDULE AT A GLANCE**

• 33 of Baylor's 55 regular-season games in 2024 will be played at home at Baylor Ballpark, including conference series against Texas Tech, Cincinnati, Kansas, TCU and UCF.

• BU will play 28 games against 11 NCAA Tournament teams from a year ago and face off against seven teams who were conference champions in 2023.

The 2024 slate includes 17 games against 30-game winners in 2023 and nine games against 40-game winners.
Baylor plays 26 games against the RPI top-50 from last season, the most in the Big 12, and plays just nine games against the bottom-150, tied for the fewest in the Big 12.

• New this season is a fourth non-conference game against TCU. The two sides have agreed to play a midweek game at the opposite location of where the weekend series is held as part of the schedule for years to come.

#### 2023 IN REVIEW

• Baylor is coming off a 20-35 season in which it finished ninth in the Big 12 after a 6-18 conference record.

As a result, BU was picked to finish 11th in the Big 12 this season in a preseason vote by the league's head coaches.
Junior catcher Cortlan Castle (.299/1/13) is the only returning Bear who earned 2023 All-Big 12 recognition as an honorable mention selection.

• Junior infielder Hunter Teplanszky (.308/6/34) and senior outfielder Hunter Simmons (.297/4/34) return productive, middle-of-the-order bats to the lineup, while regular starters in redshirt sophomore outfielder Gavin Brzozowski (.247/5/20) and fifth-year senior infielder Cole Posey (.279/3/17) are also back.

#### WELCOME HOME, COACH T

On June 15, 2022, Mitch Thompson was announced as Baylor University's 20th head baseball coach in program history.
Thompson, a former Baylor assistant for nearly two decades, returned to the green and gold after nine seasons as the head man at McLennan Community College in Waco.

• Since 2014, Thompson led the Highlanders to four NJCAA College World Series appearances, including back-toback trips in 2021, where MCC won the national title, and 2022.

• While at MCC, Thompson compiled a 372-138-1 (.728) record with postseason appearances in all nine seasons. He also produced 16 MLB Draft picks, including the top junior-college selection in three of the last four years, and sent 108 players on to play at four-year universities, including 18 at the Division I level.

• During his previous 18-year tenure as an assistant at BU, Thompson helped lead the Bears to three Big 12 Conference titles, 12 NCAA Regional appearances, three NCAA Super Regional appearances and the 2005 College World Series during the most prolific stretch in program history from 1995 to 2012.

• The Bears won 40 games 10 different times while Thompson was previously on staff, and set offensive records in virtually every hitting category, including batting average, hits, runs, doubles, home runs, RBIs, total bases, stolen bases and slugging percentage.

#### THE DREAM TEAM

Thompson wasted no time in assembling an all-star cast of assistant coaches and support staff members, bringing home former Baylor greats Zach Dillon and Jim Blair, as well as familiar faces in James Leverton, Darin Thomas and Brian Furlong.
Dillon, a 2005 Baylor graduate, was hired as Thompson's hitting coach and recruiting coordinator. The starting catcher on the Bears' '05 College World Series team, Dillon later served as the volunteer assistant coach for BU in 2012. As a player, he was an integral part of three NCAA Tournament squads, two NCAA Super Regionals, and the CWS berth in 2005. He was a two-time All-Big 12 selection and was named the 2006 Big 12 Player of the Year, as well as a semifinalist for the Johnny Bench Award.

• Blair, a member of Thompson's first recruiting class at Baylor, is a 2000 Baylor graduate who owns the program's longest hitting streak, a 31-game stretch that lasted over parts of two seasons.

• Leverton, the team's pitching coach, worked with Thompson for six seasons at McLennan CC where he was part of three conference championships, a pair of NJCAA World Series trips and the 2021 national title squad. Coach Lev played his collegiate baseball at Texas Tech before a seven-year minor league career.

• Thomas, the director of baseball operations, served as the head coach at UT Arlington for the last 15 years before joining his longtime friend, Mitch Thompson, in Waco. He won over 400 games as the Mavericks' head man.

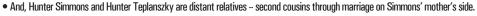
• Furlong, the director of player development, is a longtime friend of Zach Dillon and teamed up with the Bears after four seasons as the pitching coach at Xavier.

#### FAMILIAR FACES AT THE NEXT LEVEL

• Five players on the current roster had previously played for Mitch Thompson at McLennan CC -- Daniel Altman, Ty Johnson, Mason Greer, Jared Matheson and Will Glatch.

• Senior Hunter Simmons, redshirt junior Kade Fletcher and redshirt sophomore Gavin Brzozowski played together at Mansfield HS.

- Juniors Ty Johnson, Wesley Jordan and Hunter Teplanszky played together at Marcus HS.
- Fifth-year senior Cole Posey and sophomore Zach Mazoch each played at Georgetown HS.
- Juniors Will Pendergrass (Ridge Point HS) and Grant Golomb (Southlake Carroll HS) faced each other in the 2020 state title game.





PERSONAL Hometown: Goodland, Kan.

**College:** Fort Hays State, 1988; Mississippi State, 1991 **Family:** Wife - Amber; Daughters - Mary Conley, Caroline

#### **COACHING EXPERIENCE**

1990 - Mississippi State, graduate assistant 1991 - Radford, assistant coach 1992-1993 - Mississippi State, assistant coach 1994 - Auburn, assistant coach 1995-2009 - Baylor, assistant coach 2010-2012 - Baylor, assistant head coach 2014-2022 - McLennan CC, head coach 2023-present - Baylor, head coach

#### **BY THE NUMBERS**

POSTSEASON EXPERIENCE

- 17 · NCAA Regionals
- 3 NCAA Super Regionals
- 3 College World Series Appearances
- 8 NJCAA Region Tournaments
- 2 NJCAA Super Regionals
- 4 NJCAA World Series Appearances
- 1 · NJCAA World Series Championship (2021)
- WHILE AT BAYLOR
- 3 Big 12 Championships
- 12 NCAA Regional Appearances
- 3 NCAA Super Regional Appearances
- 1 NCAA College World Series (2005)
- 10 40-Win Seasons
- 98 All-Conference Honorees
- 16 · All-Americans
- 13 Freshman All-Americans
- 72 · MLB Draftees/Signees

#### THE THOMPSON WORKSHEET

YEAR	SCHOOL	OVERALL	CONF.
2014	McLennan CC	32-27	17-15
2015	McLennan CC	41-20	19-13
2016	McLennan CC	45-12	25-7
2017	McLennan CC	52-13	26-6
2018	McLennan CC	44-15	25-7
2019	McLennan CC	42-17	24-8
2020	McLennan CC	19-5	5-1
2021	McLennan CC	47-16	27-7
2022	McLennan CC	50-13-1	28-4
2023	Baylor	20-35	6-18
2024	Baylor	4-7	0-0
TOTALS			
CAREER	11 Seasons	396-180-1	202-86
JUCO	9 Seasons	372-138-1	196-68
Div. I	2nd Season	24-42	6-18
Baylor	2nd Season	24-42	6-18

**TEAM HONORS** No. 11 in Preseason Big 12 Coaches Poll

## INDIVIDUAL SEASON HONORS

#### MASON MARRIOTT, RHP

Feb. 19 - Big 12 Pitcher of the Week

### ROSTER BREAKDOWN

#### **BY YEAR**

Senior (9) - Daniel Altman, Kobe Andrade, Harrison Caley, Mason Greer, Grant Golomb, Jared Matheson, Cole Posey, Hunter Simmons, Cole Stasio Junior (15) - Enzo Apodaca, Cortlan Castle, Gabe Craig, Sam Crain, Kade Fletcher, Will Glatch, Patrick Hail, Ty Johnson, Wesley Jordan, Tyriq Kemp, Drew Leach, Mason Marriott, Will Pendergrass, Andrew Petrowski, Hunter Teplanszky Sophomore (7) · Caleb Bergman, Gavin Brzozowski,

Ethan Calder, Jack Johnson, Jack Little, Ryan Martinez, Zach Mazoch Freshman (10) - Brayden Buchanan, Jackson Elizondo,

Tanner Duke, Mason Green, Collin McKinney, RJ Ruais, Stephen Sepulveda, Jackson Wilkerson, Chase Womack, John Youens

#### **BY EXPERIENCE AT BAYLOR**

4th Year (2) - Grant Golomb, Cole Stasio 3rd Year (6) - Kobe Andrade, Harrison Caley, Cortlan Castle, Jack Johnson, Drew Leach, Mason Marriott 2nd Year (14) - Daniel Altman, Caleb Bergman, Gavin Brzozowski, Ethan Calder, Gabe Craig, Tanner Duke, Jared Matheson, Zach Mazoch, Collin McKinney, Will Pendergrass, Andrew Petrowski, Cole Posey, Hunter Simmons, Hunter Teplanszky 1st Year (19) - Enzo Apodaca, Brayden Buchanan, Sam Crain, Jackson Elizondo, Kade Fletcher, Will Glatch, Mason Green, Mason Greer, Patrick Hail, Ty Johnson, Wesley Jordan, Tyrig Kemp, Jack Little, Ryan Martinez, RJ Ruais, Stephen Sepulveda, Jackson Wilkerson, Chase Womack, John Youens

#### BY HOMETOWN

Texas (35) - Daniel Altman, Kobe Andrade, Caleb Bergman, Gavin Brzozowski, Brayden Buchanan, Ethan Calder, Harrison Caley, Cortlan Castle, Gabe Craig, Sam Crain, Jackson Elizondo, Kade Fletcher, Will Glatch, Grant Golomb, Mason Green, Mason Greer, Patrick Hail, Ty Johnson, Wesley Jordan, Drew Leach, Jack Little, Mason Marriott, Jared Matheson, Zach Mazoch, Collin McKinney, Will Pendergrass, Andrew Petrowski, Cole Posey, RJ Ruais, Stephen Sepulveda, Hunter Simmons, Hunter Teplanszky, Jackson Wilkerson, Chase Womack, John Youens

California (2) - Tanner Duke, Jack Johnson

Arizona (1) - Enzo Apodaca

Florida (1) - Cole Stasio

Maryland (1) - Ryan Martinez

The Netherlands (1) - Tyriq Kemp

#### **COACHING DUTIES**

DUGOUT - Head Coach Mitch Thompson **3RD BASE** - Assistant Coach Jim Blair **1ST BASE** - Assistant Coach Zach Dillon PITCHING COACH - Assistant Coach James Leverton

### **2024 NUMERICAL ROSTER**

		RUSIER					
No.	Name	Pos.	B/T	Ht.	Wt.	YR-Exp at BU.	Hometown/Previous School
0	Ryan Martinez	INF	R/R	5-10	180	R-SO-1st Year	Towson, Md./Gillman School/San Francisco
1	Hunter Teplanszky	INF	S/R	6-3	198	JR-2nd Year	Flower Mound, Texas/Marcus HS/TCU
2	Gavin Brzozowski	OF	L/L	6-1	199	R-SO-2nd Year	Mansfield, Texas/Mansfield HS/Northeast Texas (
3	Enzo Apodaca	OF	L/L	5-9	188	R-JR-1st Year	Scottsdale, Ariz./Chaparral HS/Gonzaga
4	Kobe Andrade	LHP	L/L	6-1	183	SR-3rd Year	Corpus Christi, Texas/Veterans Memorial HS/Texas A&A
5	Daniel Altman	INF	L/R	6-1	196	SR-2nd Year	College Station, Texas/A&M Consolidated/McLennan (
6	Cole Posey	INF	R/R	5-10	190	SR-2nd Year	Georgetown, Texas/Georgetown HS/New Mexico
8	Harrison Caley	C	R/R	6-2	186	SR-3rd Year	The Woodlands, Texas/The Woodlands HS/Abilene Christia
9	Hunter Simmons	OF	R/R	5-11	220	SR-2nd Year	Mansfield, Texas/Mansfield HS/Howard College
11	Will Pendergrass	INF	R/R	6-2	216	R-JR-2nd Year	Missouri City, Texas/Ridge Point HS/Cisco CC
12	Mason Green	LHP	R/L	6-2	221	FR-1st Year	Cypress, Texas/Cy Woods HS
13	Tyriq Kemp	INF	L/R	5-7	151	JR-1st Year	Rotterdam, The Netherlands/Western Oklahoma C
14	Stephen Sepulveda	RHP	R/R	5-11	195	FR-1st Year	El Paso, Texas/Americas HS
15	Brayden Buchanan	С	R/R	6-1	218	FR-1st Year	Austin, Texas/Vandegrift HS
16	Zach Mazoch	С	L/R	5-11	218	SO-2nd Year	Georgetown, Texas/Georgetown HS
18	Andrew Petrowski	RHP	R/R	6-1	221	R-JR-2nd Year	San Antonio, Texas/Clark HS/San Jacinto CC
19	Cortlan Castle	С	R/R	5-11	191	JR-3rd Year	Woodway, Texas/Midway HS
20	Chase Womack	INF	S/R	6-0	217	FR-1st Year	Frisco, Texas/Lone Star HS
22	Jack Little	INF	R/R	6-1	210	SO-1st Year	Katy, Texas/Obra D. Tompkins HS/Wichita State
23	Ty Johnson	OF	L/R	6-0	189	JR-1st Year	Flower Mound, Texas/Marcus HS/McLennan CC
24	Mason Marriott	RHP	L/R	6-0	198	JR-3rd Year	Tomball, Texas/Tomball HS
26	Mason Greer	INF	S/R	6-0	224	SR-1st Year	Colleyville, Texas/Colleyville Heritage HS/Missouri Stat
27	Jared Matheson	RHP	R/R	6-1	177	SR-2nd Year	Montgomery, Texas/Lake Creek HS/McLennan C
28	Jackson Elizondo	LHP	R/L	5-10	211	FR-1st Year	San Antonio, Texas/Smithson Valley HS
30	Gabe Craig	RHP	R/R	6-5	214	R-JR-2nd Year	Tyler, Texas/Grace Community HS/Tyler JC
31	Sam Crain	LHP	R/L	6-2	221	R-JR-1st Year	Melissa, Texas/Melissa HS/Blinn College
32	Caleb Bergman	OF	R/R	5-9	174	SO-2nd Year	Parker, Texas/Plano East HS
33	Wesley Jordan	OF	R/R	6-3	230	JR-1st Year	Highland Village, Texas/Marcus HS/Navarro Colleg
34	Jackson Wilkerson	LHP	L/L	5-10	196	FR-1st Year	Montgomery, Texas/Lake Creek HS
35	Collin McKinney	RHP	R/R	6-5	224	R-FR-2nd Year	Nassau Bay, Texas/Clear Creek HS
36	Ethan Calder	LHP	L/L	5-11	194	SO-2nd Year	Austin, Texas/Lake Travis HS
41	Jack Johnson	INF	R/R	6-0	202	R-SO-3rd Year	Thousand Oaks, Calif./Westlake HS
44	Will Glatch	RHP	R/R	6-2	221	JR-1st Year	Frisco, Texas/Liberty HS/McLennan CC
45	John Youens	1B/0F	L/L	6-2	210	FR-1st Year	Waco, Texas/Bosqueville HS
49	Grant Golomb	RHP	R/R	6-1	198	SR-4th Year	Southlake, Texas/Southlake Carroll HS
50	Patrick Hail	RHP	R/R	6-6	250	R-JR-1st Year	Arlington, Texas/Arlington Martin HS/Lamar
51	Cole Stasio	RHP	R/R	6-5	220	SR-4th Year	Davie, Fla./American Heritage HS
52	Kade Fletcher	OF	R/R	6-1	205	R-JR-1st Year	Mansfield, Texas/Mansfield HS/Oklahoma
54	Drew Leach	RHP	R/R	6-3	223	R-JR-3rd Year	Houston, Texas/Strake Jesuit College Prep/Alvin (
	Tanner Duke	RHP	R/R	6-2	162	R-FR-2nd Year	Ladera Ranch, Calif./San Juan Hills HS
55	i anner duke	11111	11/11	02	102	11-111-2110 1601	

#### **COACHING STAFF:**

Head Coach:	25 Mitch Thompson (Fort Hays State, 1988; 2nd Season)
Hitting Coach:	21 Zach Dillon (Baylor, 2005; 2nd Season)
Pitching Coach:	10 James Leverton (Texas Tech, 2016; 2nd Season)
Assistant Coach:	40 Jim Blair (Baylor, 2000; 2nd Season)
Dir. of Operations:	Darin Thomas (Oklahoma Christian, 1989; 2nd Season)
Dir. of Player Development:	Brian Furlong (Iowa, 2007; 2nd Season)
Assoc. Dir. of Ath. Performance	: Bo Hollan (Northern Iowa, 2014; 2nd Season)
Athletic Trainer:	Josh Barnhill (Texas State, 2017; 4th Season)

Ann-DRAH-dee

#### REGANDER COATIONS:

Enzo APODACA	AH-poh-DAH-cuh	Andrew PETROWSKI	Puh-TROW-skee
Gavin BRZOZOWSKI	Briz-AH-skee	RJ <b>RUAIS</b>	ROO-ay
Ethan CALDER	CALL-der	Stephen SEPULVEDA	Suh-PULL-vuh-duh
Jackson ELIZONDO	Ell-uh-ZON-doh	Cole STASIO	STAZ-ee-oh
Grant GOLOMB	GOAL-um	Hunter TEPLANSZKY	Tuh-PLAN-ski
TYRIQ Kemp	Ty-REEK	John YOUENS	YOU-ens

Zach MAZOCH

MAY-zock

BAYLOR'S REC	ORD WH	IEN	
SITUATION	2024	2023	
Overall	4.7	20-35	-
Conference	0-0	6-18	
Non-conference	4-7	14-17	
Home games	4-4	17-19	
Road games	0-0	3-16	
Neutral site	0-3	0-0	
Day games	3-5	9-18	
Night games	1-2	11-17	
vs. LHSP	0-2	5-10	
vs. RHSP	4-5	15-25	
1-run games	0-0	5-7	
2-run games	0-1	4-5	
5 + run games	3-3	7-17	
Extra innings	0-0	2-3	
Shutouts	0-0	1-1	
Cooring 0.2 runs	0.2	0.12	
Scoring 0-2 runs Scoring 3-5 runs	0-2 0-5	0-12 3-16	
Scoring 6-9 runs	1.0	9-7	
Scoring 10+ runs	3-0	9-7 8-0	
	- •		IL
Opponent scoring 0-2 runs	1-0	4-1	
Opponent scoring 3-5 runs	2-1	9-6	
Opponent scoring 6-9 runs	1-4	7-12	
Opponent scoring 10+ runs	0-2	0-16	
Scored in 1st inning	2-2	10-6	Г
Opponent scores in 1st inning	1-4	8-17	
Scores first	2-2	8-8	
Opponent scores first	2-5	12-27	
Leading after 6	4-0 0.6	15-2	
Trailing after 6	0-6	2-26	
Tied after 6	0-1	3-7	
Leading after 7	4-0	16-3	
Trailing after 7	0-6	3-28	
Tied after 7	0-1	1-3	
	4.0	17.0	
Leading after 8 Trailing after 8	4-0 0-5	17-2 2-31	
Tied after 8	0-5 0-1	1.1	
			IL
Hit O homers	0-5	11-18	
Hit 1 homer	2-2	4-13	
Hit 2+ homers	2-0	5-4	
Opponent hits O homers	2-2	16-14	
Opponent hits 1 homer	1-2	3-5	
Opponent hits 2+ homers	1-3	1-16	
Made 0 errors	1-1	8-8	
Made 1 error	3-1 0 5	4-11 8-16	
Made 2 + errors	0-5	0-10	
Opponent made O errors	0-2	7-22	
Opponent made 1 error	1-4	4-8	
Opponent made 2+ errors	3-1	9-5	
			ľ
Out hit opponent	4-1	13-4	
Out-hit by opponent	0-5	6-29	l
Hits are tied	0-1	1-2	ľ
2024 SCORE BY INNINGS			
1 2 3 4	567	89X	
			Ш
Baylor 9 7 11 8	1 14 7	9 0 66	Ш.

Ethan Calder       3       1         Gabe Craig       5       3         Tanner Duke       3       3         Jackson Elizondo       3       1         Will Glatch       2       2         Grant Golomb       2       2         Mason Green       3       0         Patrick Hail       3       2         Drew Leach       10       3         Andrew Petrowski       3       0         RJ Ruais       2       0         Stephen Sepulveda       6       3         Jackson Wilkerson       3       3         TOTALS       51       23	Kobe Andrade30Ethan Calder31Gabe Craig53Tanner Duke33Jackson Elizondo31Will Glatch22Grant Golomb22Mason Green30Patrick Hail32Drew Leach103Andrew Petrowski30RJ Ruais20Stephen Sepulveda63Jackson Wilkerson33TOTALS5123	INHERI	IED KUNNEI	
Ethan Calder       3       1         Gabe Craig       5       3         Tanner Duke       3       3         Jackson Elizondo       3       1         Will Glatch       2       2         Grant Golomb       2       2         Mason Green       3       0         Patrick Hail       3       2         Drew Leach       10       3         Andrew Petrowski       3       0         RJ Ruais       2       0         Stephen Sepulveda       6       3         Jackson Wilkerson       3       3         TOTALS       51       23	Ethan Calder       3       1         Gabe Craig       5       3         Tanner Duke       3       3         Jackson Elizondo       3       1         Will Glatch       2       2         Grant Golomb       2       2         Mason Green       3       0         Patrick Hail       3       2         Drew Leach       10       3         Andrew Petrowski       3       0         RJ Ruais       2       0         Stephen Sepulveda       6       3         Jackson Wilkerson       3       3         TOTALS       51       23	PITCHER	INHERITED	SCORED
Gabe Craig53Tanner Duke33Jackson Elizondo31Will Glatch22Grant Golomb22Mason Green30Patrick Hail32Drew Leach103Andrew Petrowski30RJ Ruais20Stephen Sepulveda63Jackson Wilkerson33TOTALS5123	Gabe Craig53Tanner Duke33Jackson Elizondo31Will Glatch22Grant Golomb22Mason Green30Patrick Hail32Drew Leach103Andrew Petrowski30RJ Ruais20Stephen Sepulveda63Jackson Wilkerson33TOTALS5123PITCHER (No.)vs.VS.IP (H, R-ER, BB, S)	Kobe Andrade	3	0
Tanner Duke33Jackson Elizondo31Will Glatch22Grant Golomb22Mason Green30Patrick Hail32Drew Leach103Andrew Petrowski30RJ Ruais20Stephen Sepulveda63Jackson Wilkerson33TOTALS5123PITCHER (No.)vs.IP (H, R-ER, BB, F)	Tanner Duke33Jackson Elizondo31Will Glatch22Grant Golomb22Mason Green30Patrick Hail32Drew Leach103Andrew Petrowski30RJ Ruais20Stephen Sepulveda63Jackson Wilkerson33TOTALS5123	Ethan Calder	3	1
Tanner Duke33Jackson Elizondo31Will Glatch22Grant Golomb22Mason Green30Patrick Hail32Drew Leach103Andrew Petrowski30RJ Ruais20Stephen Sepulveda63Jackson Wilkerson33TOTALS5123PITCHER (No.)vs.IP (H, R-ER, BB, F)	Tanner Duke33Jackson Elizondo31Will Glatch22Grant Golomb22Mason Green30Patrick Hail32Drew Leach103Andrew Petrowski30RJ Ruais20Stephen Sepulveda63Jackson Wilkerson33TOTALS5123	Gabe Crain		3
Jackson Elizondo 3 1 Will Glatch 2 2 Grant Golomb 2 2 Mason Green 3 0 Patrick Hail 3 2 Drew Leach 10 3 Andrew Petrowski 3 0 RJ Ruais 2 0 Stephen Sepulveda 6 3 Jackson Wilkerson 3 3 TOTALS 51 23 PITCHER (No.) vs. IP (H, R-ER, BB, F)	Jackson Elizondo 3 1 Will Glatch 2 2 Grant Golomb 2 2 Mason Green 3 0 Patrick Hail 3 2 Drew Leach 10 3 Andrew Petrowski 3 0 RJ Ruais 2 0 Stephen Sepulveda 6 3 Jackson Wilkerson 3 3 TOTALS 51 23 PITCHER (No.) vs. IP (H, R-ER, BB, S	0		
Will Glatch     2     2       Grant Golomb     2     2       Mason Green     3     0       Patrick Hail     3     2       Drew Leach     10     3       Andrew Petrowski     3     0       RJ Ruais     2     0       Stephen Sepulveda     6     3       Jackson Wilkerson     3     3 <b>EXAMPLE SAVES</b> PITCHER (No.)     vs.     IP (H, R-ER, BB, F)	Will Glatch     2     2       Grant Golomb     2     2       Mason Green     3     0       Patrick Hail     3     2       Drew Leach     10     3       Andrew Petrowski     3     0       RJ Ruais     2     0       Stephen Sepulveda     6     3       Jackson Wilkerson     3     3 <b>2024 SAVES</b>			
Grant Golomb 2 2 Mason Green 3 0 Patrick Hail 3 2 Drew Leach 10 3 Andrew Petrowski 3 0 RJ Ruais 2 0 Stephen Sepulveda 6 3 Jackson Wilkerson 3 3 TOTALS 51 23	Grant Golomb 2 2 Mason Green 3 0 Patrick Hail 3 2 Drew Leach 10 3 Andrew Petrowski 3 0 RJ Ruais 2 0 Stephen Sepulveda 6 3 Jackson Wilkerson 3 3 TOTALS 51 23 EQ24 SAVES PITCHER (No.) vs. IP (H, R-ER, BB, S			
Mason Green 3 0 Patrick Hail 3 2 Drew Leach 10 3 Andrew Petrowski 3 0 RJ Ruais 2 0 Stephen Sepulveda 6 3 Jackson Wilkerson 3 3 TOTALS 51 23 PITCHER (No.) vs. IP (H, R-ER, BB, 1	Mason Green 3 0 Patrick Hail 3 2 Drew Leach 10 3 Andrew Petrowski 3 0 RJ Ruais 2 0 Stephen Sepulveda 6 3 Jackson Wilkerson 3 3 TOTALS 51 23			
Patrick Hail 3 2 Drew Leach 10 3 Andrew Petrowski 3 0 RJ Ruais 2 0 Stephen Sepulveda 6 3 Jackson Wilkerson 3 3 TOTALS 51 23 PITCHER (No.) vs. IP (H, R-ER, BB, 1	Patrick Hail 3 2 Drew Leach 10 3 Andrew Petrowski 3 0 RJ Ruais 2 0 Stephen Sepulveda 6 3 Jackson Wilkerson 3 3 TOTALS 51 23 PITCHER (No.) vs. IP (H, R-ER, BB, S			
Drew Leach 10 3 Andrew Petrowski 3 0 RJ Ruais 2 0 Stephen Sepulveda 6 3 Jackson Wilkerson 3 3 TOTALS 51 23 2024 SAVES PITCHER (No.) vs. IP (H, R-ER, BB, 1	Drew Leach 10 3 Andrew Petrowski 3 0 RJ Ruais 2 0 Stephen Sepulveda 6 3 Jackson Wilkerson 3 3 TOTALS 51 23 2024 SAVES PITCHER (No.) vs. IP (H, R-ER, BB, 5			-
Andrew Petrowski 3 O RJ Ruais 2 O Stephen Sepulveda 6 3 Jackson Wilkerson 3 3 TOTALS 51 23 2024 SAVES PITCHER (No.) vs. IP (H, R-ER, BB, 1)	Andrew Petrowski 3 0 RJ Ruais 2 0 Stephen Sepulveda 6 3 Jackson Wilkerson 3 3 TOTALS 51 23 2024 SAVES PITCHER (No.) vs. IP (H, R-ER, BB, S			
RJ Ruais 2 O Stephen Sepulveda 6 3 Jackson Wilkerson 3 3 TOTALS 51 23 2024 SAVES PITCHER (No.) vs. IP (H, R-ER, BB, 1	RJ Ruais 2 O Stephen Sepulveda 6 3 Jackson Wilkerson 3 3 TOTALS 51 23 2024 SAVES PITCHER (No.) vs. IP (H, R-ER, BB, 5)			-
Stephen Sepulveda 6 3 Jackson Wilkerson 3 3 TOTALS 51 23 2024 SAVES PITCHER (No.) vs. IP (H, R-ER, BB, 1	Stephen Sepulveda 6 3 Jackson Wilkerson 3 3 TOTALS 51 23 2024 SAVES PITCHER (No.) vs. IP (H, R-ER, BB, 5			•
Jackson Wilkerson 3 3 TOTALS 51 23 2024 SAVES PITCHER (No.) vs. IP (H, R-ER, BB,	Jackson Wilkerson         3         3           TOTALS         51         23           2024 SAVES           PITCHER (No.)         vs.         IP (H, R-ER, BB,	RJ Ruais	2	-
TOTALS 51 23 2024 SAVES PITCHER (No.) vs. IP (H, R-ER, BB,	TOTALS 51 23 2024 SAVES PITCHER (No.) vs. IP (H, R-ER, BB,	Stephen Sepulveda	6	3
2024 SAVES PITCHER (No.) vs. IP (H, R-ER, BB,	2024 SAVES PITCHER (No.) vs. IP (H, R-ER, BB,	• •		3
PITCHER (No.) vs. IP (H, R·ER, BB,	PITCHER (No.) vs. IP (H, R·ER, BB,	TOTALS	51	23
		PITCHER (No.)	vs. IP	
		PITCHER (No.)	vs. IP	
MISCELLANEOUS STATISTICS	MISCELLANEOUS STATISTICS	PITCHER (No.) Ethan Calder (1) Ora	vs. IP al Roberts (3/2)	4.0 (3, 0-0, 0, 4
	MISCELLANEOUS STATISTICS	PITCHER (No.) Ethan Calder (1) Ora	vs. IP al Roberts (3/2)	4.0 (3, 0-0, 0, 4 TICS
rrent Streak Won		PITCHER (No.) Ethan Calder (1) Ora MISCELLANEO	vs. IP al Roberts (3/2)	4.0 (3, 0-0, 0, 4 4.0 (3, 0-0, 0, 4 ГІСЅ 
rrent Streak Wor rrent Home Streak Wor	urrent Streak Wor	PITCHER (No.) Ethan Calder (1) Ora United Streak St	vs. IP al Roberts (3/2)	4.0 (3, 0-0, 0, 4 4.0 (3, 0-0, 0, 4 1.0 (3, 0-0, 0, 4 4.0 (3, 0-0, 0, 1)))))))))))))))))))))))))))))))))
rrrent Streak Wor rrrent Home Streak Wor rrrent Road/Neutral Streak Los rrrent Nonconference Streak Wor	ırrent Streak Wor ırrent Home Streak Wor ırrent Road/Neutral Streak Los ırrent Nonconference Streak Wor	PITCHER (No.) Than Calder (1) Ora Than Calder (1) Ora USCELLANEO USCELLANEO UTTENT Streak UTTENT Streak UTTENT Road/Neutral Stre UTTENT Nonconference St	vs. IP al Roberts (3/2) US STATIS ak	4.0 (3, 0-0, 0, 4 4.0 (3, 0-0, 0, 4 ГІСЅ 
rrrent Streak	ırrent Streak Wor ırrent Home Streak Wor ırrent Road/Neutral Streak Los ırrent Nonconference Streak Wor ırrent Conference Streak Los	PITCHER (No.) Than Calder (1) Ora Than Calder (1) Ora Oracle Streak Streak Streak Irrent Streak Streak Streak Irrent Nonconference Streak	vs. IP al Roberts (3/2) US STATIS ak	4.0 (3, 0-0, 0, 4 4.0 (3, 0-0, 0, 4 ГІСЅ ШСУ Кор Сор Сор Сор Сор Сор Сор Сор Сор Сор С
rrrent Streak Wor rrrent Home Streak Wor rrrent Road/Neutral Streak Los rrrent Nonconference Streak Wor rrrent Conference Streak Los st Win March 3, 2024 vs. Oral Roberts (11	ırrent Streak Wor ırrent Home Streak Wor ırrent Road/Neutral Streak Los ırrent Nonconference Streak Wor ırrent Conference Streak Los ıst Win March 3, 2024 vs. Oral Roberts (11	PITCHER (No.) Than Calder (1) Ora Than Calder (1) Ora USCELLANEO USCELLANEO UTTENT Streak UTTENT Streak UTTENT Nonconference Streak UTTENT Conference Streak UTTENT Conference Streak St Win	vs. IP al Roberts (3/2) US STATIS ak	4.0 (3, 0-0, 0, 4 4.0 (3, 0-0, 0, 4 4.0 (3, 0-0, 0, 4 5 5 5 5 5 5 5 6 6 7 6 7 8 7 8 7 8 7 8 7 8 7 8 7 8 7 8
rrrent Streak	irrent Streak	PITCHER (No.) Than Calder (1) Ora Than Calder (1) Ora Oracle Streak S	vs. IP al Roberts (3/2) US STATIS ak	Los: TICS Wor Los: ral Roberts (11 Same as abo
rrrent Streak	ırrent Streak	PITCHER (No.) Than Calder (1) Ora Than Calder (1) Ora WISCELLANEOU Irrent Streak Irrent Home Streak Irrent Road/Neutral Stre Irrent Road/Neutral Streak Irrent Conference Streak Ist Win Ma Last Home Win	vs. IP al Roberts (3/2) US STATIS ak	LICS Wor 
rrrent Streak	ırrent Streak	PITCHER (No.) Than Calder (1) Ora Than Calder (1) Ora USCELLANEO USCELLANEO Irrent Streak Irrent Home Streak Irrent Nonconference Streak Irrent Nonconference Streak Irrent Conference Streak Ist Win	vs. IP al Roberts (3/2) US STATIS ak arch 3, 2024 vs. Ou May 16, 2023 28, 2024 vs. Abile	LICS TICS Wor Los ral Roberts (11 Same as abc t Tarleton (4 ne Christian (4

HITTING ST	'REAKS	
Player	Longest	Current
Enzo Apodaca	10	10
Will Pendergrass	6	6
Cortlan Castle	4	4
Mason Greer	4	4
Hunter Simmons	4	4
Wesley Jordan	3	3
Hunter Teplanszky	4	3
Caleb Bergman	2	2
Daniel Altman	3	1
Gavin Brzozowski	1	3*
Brayden Buchanan	1	1
Kade Fletcher	3	1
Ty Johnson	4	1
Tyriq Kemp	2	1
Zach Mazoch	1	1
Harrison Caley	1	
Cole Posey	1	

#### \*Dates back to 2023 season

<b>REACHED B</b>	<b>ASE STREA</b>	KS
Player	Longest	Current
Enzo Apodaca	10	10
Cortlan Castle	8	8
Mason Greer	7	7
Will Pendergrass	7	7
Hunter Simmons	4	7*
Gavin Brzozowski	1	6*
Daniel Altman	5	5
Kade Fletcher	5	5
Caleb Bergman	3	3
Wesley Jordan	3	3
Zach Mazoch	3	3
Hunter Teplanszky	7	3
Brayden Buchanan	2	2
Harrison Caley	2	2
Ty Johnson	4	2
Chase Womack	2	2
Jack Johnson	1	1
Tyriq Kemp	2	1
Ryan Martinez	1	1
Cole Posey	1	1

*Dates back to 202	3 seas	on				
MULTI-HIT	GAN	ЛES				
Player	2	3	4	5+	Total	
Enzo Apodaca	4		1		5	
Hunter Teplanszky	4	1			5	
Will Pendergrass	2	1			3	
Daniel Altman	1	1			2	
Cortlan Castle	1	1			2	
Ty Johnson	1	1			2	
Hunter Simmons	2				2	
Caleb Bergman	1				1	
Kade Fletcher	1				1	
Mason Greer	1				1	
Wesley Jordan	1				1	
Tyriq Kemp	1				1	
Zach Mazoch	1				1	

MULTI-RBI GAMES	
Player 2 3 4 5+	Total
Enzo Apodaca 1 1	2
Kade Fletcher 1	1
Ty Johnson 1	1
Wesley Jordan 1	1
Zach Mazoch 1	1
Will Pendergrass 1	1
Hunter Simmons 1	1
Hunter Teplanszky 1	1

	TING LINEUP BY										
TE 3	OPPONENT	Р	C	1B	2B	3B	SS	LF	CF	RF	DH
	vs. NEBRASKA	MARRIOTT	CALEY	PENDERGRASS	GREER	TEPLANSZKY	KEMP	JORDAN	JOHNSON, T.	APODACA	SIMMONS
	vs. OREGON	McKINNEY	CASTLE	PENDERGRASS	GREER	TEPLANSZKY	KEMP	BRZOZOWSKI	JOHNSON, T.	APODACA	SIMMONS
	vs. TENNESSEE	MATHESON	CALEY	BUCHANAN	GREER	TEPLANSZKY	KEMP	JORDAN	JOHNSON, T.	APODACA	SIMMONS
	LAMAR	DUKE	CASTLE	PENDERGRASS	GREER	TEPLANSZKY	KEMP	SIMMONS	JOHNSON, T.	APODACA	JORDAN
	INDIANA	MARRIOTT	CALEY	PENDERGRASS	GREER	TEPLANSZKY	KEMP	SIMMONS	JOHNSON, T.	APODACA	JORDAN
	INDIANA	McKINNEY	CASTLE	PENDERGRASS	GREER	TEPLANSZKY	KEMP	JORDAN	JOHNSON, T.	APODACA	MAZOCH
	INDIANA	MATHESON	MAZOCH	GREER	ALTMAN	TEPLANSZKY	KEMP	FLETCHER	JOHNSON, T.	APODACA	BUCHANAN
	ABILENE CHRISTIAN	RUAIS	CASTLE	GREER	POSEY	TEPLANSZKY	KEMP	FLETCHER	BERGMAN	APODACA	BUCHANAN
	ORAL ROBERTS	MARRIOTT	CASTLE	PENDERGRASS	ALTMAN	GREER	TEPLANSZKY	FLETCHER	BERGMAN	APODACA	JORDAN
	ORAL ROBERTS	McKINNEY	CASTLE	PENDERGRASS	ALTMAN	ALTMAN	TEPLANSZKY	FLETCHER	BERGMAN	APODACA	JORDAN
	ORAL ROBERTS	STASIO	CASTLE	PENDERGRASS	WOMACK	TEPLANSZKY	KEMP	FLETCHER	ALTMAN	APODACA	MAZOCH
	DALLAS BAPTIST	UTADIO	UNDILL	TENDENGIAGO	WOMAUK		KEWI	TELTONEN	ALIMAN	AI ODAOA	MAZOON
	at HOUSTON										
	at HOUSTON										
	at HOUSTON										
	STEPHEN F. AUSTIN										
	TEXAS TECH										
	TEXAS TECH										
	TEXAS TECH										
	at SAM HOUSTON										
	at TEXAS										
	at TEXAS										
	at TEXAS										
	UTSA										
	CINCINNATI										
	CINCINNATI										
	CINCINNATI										
	HCU										
	INCARNATE WORD										
	INCARNATE WORD										
	INCARNATE WORD										
	at DALLAS BAPTIST										
	at BYU										
	at BYU										
	at BYU										
	at UT ARLINGTON										
	KANSAS										
	KANSAS										
	KANSAS										
	SAM HOUSTON										
	at WEST VIRGINIA										
	at WEST VIRGINIA										
	at WEST VIRGINIA										
	UT ARLINGTON										
	TCU										
	TCU										
	TCU										
	TARLETON										
	at OKLAHOMA										
	at OKLAHOMA										
	at OKLAHOMA										
	at TCU										
	UCF										
	UCF										
	UCF										

#### 2024 BAYLOR BASEBALL GAME NOTES Starting Lineup by Batting Order

GAME 12 - DALLAS BAPTIST

	TING LINEUP BY			2	4	F	G	7	0	0
			2	3 CIMMONS		5	<b>6</b>		8 KEMD	<b>9</b>
2/16	vs. NEBRASKA	APODACA	Johnson, T.	SIMMONS	TEPLANSZKY	JORDAN	GREER	PENDERGRASS	KEMP	CALEY
2/17	vs. OREGON	APODACA	JOHNSON, T.	TEPLANSZKY	SIMMONS	BRZOZOWSKI	GREER	PENDERGRASS	KEMP	CASTLE
2/18	vs. TENNESSEE	APODACA	SIMMONS	TEPLANSZKY	JORDAN	GREER	JOHNSON, T.	BUCHANAN	KEMP	CALEY
2/20	LAMAR	APODACA	TEPLANSZKY	JOHNSON, T.	SIMMONS	GREER	JORDAN	PENDERGRASS	KEMP	CASTLE
2/23	INDIANA	APODACA	TEPLANSZKY	JOHNSON, T.	SIMMONS	GREER	JORDAN	PENDERGRASS	KEMP	CALEY
2/24	INDIANA	APODACA	TEPLANSZKY	JOHNSON, T.	JORDAN	GREER	MAZOCH	PENDERGRASS	KEMP	CASTLE
2/25	INDIANA	JOHNSON, T.	TEPLANSZKY	APODACA	MAZOCH	GREER	BUCHANAN	ALTMAN	KEMP	FLETCHER
2/28	ABILENE CHRISTIAN	POSEY	TEPLANSZKY	APODACA	GREER	BUCHANAN	FLETCHER	CASTLE	KEMP	BERGMAN
3/1	ORAL ROBERTS	APODACA	TEPLANSZKY	PENDERGRASS	GREER	JORDAN	ALTMAN	FLETCHER	CASTLE	BERGMAN
3/2	ORAL ROBERTS	APODACA	TEPLANSZKY	PENDERGRASS	GREER	JORDAN	ALTMAN	FLETCHER	CASTLE	BERGMAN
3/3	ORAL ROBERTS	APODACA	TEPLANSZKY	PENDERGRASS	MAZOCH	ALTMAN	WOMACK	FLETCHER	KEMP	CASTLE
3/5	DALLAS BAPTIST									
3/8	at HOUSTON									
3/9	at HOUSTON									
3/10	at HOUSTON									
3/12	STEPHEN F. AUSTIN									
3/15	TEXAS TECH									
3/16	TEXAS TECH									
3/17	TEXAS TECH									
3/19	at SAM HOUSTON									
3/22	at TEXAS									
3/23	at TEXAS									
3/24	at TEXAS									
3/26	UTSA									
3/28	CINCINNATI									
3/29	CINCINNATI									
3/30	CINCINNATI									
4/2	HCU									
4/5	INCARNATE WORD									
4/6	INCARNATE WORD									
4/7	INCARNATE WORD									
4/9	at DALLAS BAPTIST									
4/11	at BYU									
4/12	at BYU									
4/13	at BYU									
4/16	at UT ARLINGTON									
4/19	KANSAS									
4/20	KANSAS									
4/21	KANSAS									
4/23	SAM HOUSTON									
4/26	at WEST VIRGINIA									
4/27	at WEST VIRGINIA									
4/28	at WEST VIRGINIA									
4/30	UT ARLINGTON									
5/3	TCU									
5/4	TCU									
5/5	TCU									
5/7	TARLETON									
5/10	at OKLAHOMA									
5/10 5/11	at OKLAHOMA									
5/12 5/14	at OKLAHOMA									
5/14 5/16	at TCU UCF									
5/16										
5/17	UCF									
5/18	UCF									

# GAME 12 · DALLAS BAPTIST LAST TIME A BAYLOR PLAYER...

•	Jared McKenzie (vs. ETSU, April 1, 202
lit a pinch-hit home run:	Walker Polk (vs. Oklahoma, April 6, 202
lit a grand slam:	Hunter Simmons (vs. Lamar, Feb. 20, 202
	Gavin Brzozowski (at Tarleton, May 16, 202
	Cole Tremain (vs Texas, April 14, 202
	Shea Langeliers (vs. Omaha, June 1, 201
	Beamer Weems (at Kansas, April 15, 200
lomered in consecutive innings:	Jared McKenzie (vs Oklahoma State, May 19, 2022) (6th-71
-	Wesley Jordan (vs. Oral Roberts, March 2·3, 202
	Kyle Nevin (vs. Kansas, April 15·16, vs. Lamar, April 18, 202
	Josh Ludy (vs. KSU, vs. Oklahoma, vs. Oral Robert
	vs. UT Arlington; May 25 - June 2, 2012) ( Antonio Valdez (at Kansas, April 17, 202
-	
	Josh Ford (at Texas Tech, May 23, 200
	Hunter Teplanszky (2·RBI single in 9th vs. Texas, April 14, 202 Antonio Valdez (vs. Oklahoma State, May 19, 202
leached in six straight plate appearances (one game):	
	Kyle Nevin (vs. Texas Tech, April 30-May 1, 2022) (
leached safely in 30 or more consecutive games:	Davis Wendzel (March 10-May 13, 2018) (3
cored five or more runs in a game:	Tre Richardson (at Oklahoma, March 27, 2022) (
lad eight or more consecutive hits:	Darryn Sheppard (Feb. 26-27, 2016) (
ład six or more hits in a game:	*Michael Griffin (at Arizona, Feb. 9, 2003) (
lad four or more RBI in a game:	Hunter Simmons (vs. Lamar, Feb. 20, 2024) (
-	
-	Kolby Branch (vs. HCU, Feb. 21, 2023) (
-	Josh Ludy (at Kansas State, April 15, 2012) (
-	Shea Langeliers (vs. Omaha, June 1, 2019) (1
-	
-	
lit two extra-base hits in an inning:	Jared McKenzie (vs. Kansas State, May 9, 2021; 5th inn.) (2B, 2
-	Jack Pineda (vs. Tennessee, March 5, 2022) (
-	
	Caleb Bergman (vs Abilene Christian, Feb. 28, 2024) ( 
-	
	Kyle Hill (Feb. 16, 2019 - May 31, 2019) (25.
	Kyle Hill (Feb, 16, 2019 · May 31, 2019) (25. Kyle Hill (Feb. 16, 2019 · May 31, 2019) (25.
'hrew a nine-inning no-hitter:	Kyle Evans (vs. Iowa State, April 15, 200
	Cody Bradford (vs. TCU, April 20, 201
Struck out four batters in an inning:	Adam Muirhead (at Sam Houston, April 18, 202
	Blake Helton (vs. Youngstown State, March 3, 2023) (1
-	
	Logan Verrett (vs. Louisiana Tech, March 11, 2011) (1
-	** Aaron Miller (vs. Missouri, April 11, 2009) (1 
	Cody Bradford (vs. TCU, April 20, 201
	Jason Jennings (at Iowa State, May 14, 199
Pitched back-to-back complete game shutouts:	

Bold indicates 2024 season

lad seven or more doubles in a game:	June 1, 2019 (vs. Omaha
lad 10 or more doubles in a game: lad two or more triples in an inning:	
lad three or more triples in a game:	
lad back-to-back home runs: Feb.	
lit two or more home runs in an inning: it three or more home runs in an inning:	
it four or more home runs in an inning:	
it three or more home runs in game:	Feb. 20, 2024 (vs. Lamar
it four or more home runs in game:	
it five or more home runs in game: it eight or more home runs in game:	
omered in 10 consecutive games:	*April 5, 2009 · May 2, 2009
cored 15 or more runs in a game:	
cored 20 or more runs in a game: cored 25 or more runs in a game:	
cored 7 or more runs in an inning:	
cored 8 or more runs in an inning:	
cored 9 or more runs in an inning:	
cored 10 or more runs in an inning: cored 12 or more runs in an inning:	
cored 12 or more runs in an inning:	
vercame a deficit of four or more runs in a win:	April 15, 2023 (vs. Texas) (4) (5-9, 1
vercame a deficit of five or more runs in a win:	
vercame a deficit of six or more runs in a win: vercame a deficit of seven or more runs in a win:	
vercame a deficit of seven or more runs in a win: vercame a deficit of eight or more runs in a win:	
vercame a deficit of nine or more runs in a win:	May 19, 2017 (vs. KSU) (9) (12-3, 21
vercame a deficit of three or more runs in the 9th to win at home:	
vercame a deficit of three or more runs in the 9th to win on the road: /alked 10 or more times in a game:	
/alked 15 or more times in a game:	March 23, 1996 (vs. Texas Tech)
atted around in back-to-back innings:	March, 6, 2021 (vs. Memphis, 5th-6th
atted around in three consecutive innings:	
atted around twice in one inning: ad five or more consecutive hits:	
ad six or more consecutive hits:	March 1, 2024 (vs. Oral Roberts, 6th inning
ad seven or more consecutive hits:	
ad seven or more consecutive batters reach base safely:ad eight or more consecutive batters reach base safely:	
ad nine or more consecutive batters reach base safely:	
ad four or more consecutive extra-base hits:	March 12, 2005 (at Vanderbilt, 5th inn.
ad six or more extra base hits in an inning:	
lad 10 or more extra-base hits in a game: lad all nine starters record multiple-hit games:	
lad all nine starters hit safely in a game:	
lad all nine starters score a run in a game:	
lad all nine starters hit safely and score a run in a game:	
lad 10 or more batters hit safely in a game: lad two players score five runs each in a game:	
lad four consecutive pinch hits:	
tole seven or more bases in a game:	
tole eight or more bases in a game:	
tole nine or more bases in a game:	* Feb. 11, 1992 (vs. St. Mary's
tole 15 or more consecutive bases without being caught: Vas shut out:	
Vas shut out	April 23, 2023 (10:0 vs. No. 17 West Virgi
/as shut out in three consecutive games:	March 13, 16, 17, 1
lo-hit the opposition:Feb. 15, lo-hit the opposition, nine innings:	
Vas no-hit:	
ne-hit the opposition, nine innings:	April 20, 2018 (6-0 vs. T
hut out an opponent (7-inning game):	
hut out an opponent (9-inning game): hut out a top-10 opponent (9-inning game):	
hut out a ranked opponent (9-inning game):	
hut out two consecutive opponents:	
urned a triple play:	
it into a triple play: /alked 15 or more batters:	
truck out 5 or more consecutive batters:	May 14, 2022 (at Kansas State
truck out 6 or more consecutive batters:	
truck out 12 or more batters (9-inn):	
truck out 13 or more batters (9-inn): truck out 14 or more batters (9-inn):	
truck out 15 or more batters (9-inn):	
truck out 16 or more batters (9-inn):	March 10, 2023 (vs. Mercer)
ad consecutive starters with 10 or more strikeouts:	
wept a three-game series:	
wept a four-game series:	April 1-3, 2021 (vs. NC A
wept back-to-back three-game series:	
wept three straight three-game series:	
wept tour or more three-game series:	
wept a three-game home series:	
wept a three-game home Big 12 series:	March 22-24, 2019 (vs. West Virgi
wept a three-game road series:	
wept a three-game road Big 12 series: Vas swept in a three-game series:	
vas swept in a three-game series: Vas swept in a three-game home series (non-split series):	
Vas swept in a three-game home Big 12 series (non-split series):	April 28-30, 2023 (vs. No. 17 West Virgi
Vas swept in a three-game road Big 12 series (non-split series):	
wept a conference home doubleheader: wept a conference road doubleheader:	
איכףג מ כטווופופווכפ וטמע עטעטופוופמעפו	
wept a non-conference home doubleheader:	March 6, 2021 (vs. Memr

\* - school record \*\* - ties school record † - ties Big 12 record **Bold** indicates 2024 season



#### 2024 Baylor Bears Baseball Overall Statistics for Baylor (as of Mar 04, 2024) (All games Sorted by Batting avg)



Record: 4-7 Home: 4-4 Away: 0-0 Neutral: 0-3 Big 12: 0-0

Player	avg	gp-gs	ab	r	h	2b	3b	hr	rbi	tb	slg%	bb	hp	so g	jdp	ob%	sf	sh	sb-att	ро	а	e fld%	6
3 Apodaca, Enzo	.395	11-11	43	12	17	3	1	2	10	28	.651	2	4	4	0	.442	3	0	1-1	15	0	2.88	2
1 Teplanszky, Hunter	.326	11-11	46	8	15	2	0	1	8	20	.435	4	1	16	1	.385	1	0	0-0	8	24	2.94	1
11 Pendergrass, Will	.306	10-8	36	4	11	4	0	1	7	18	.500	1	2	9	1	.359	0	0	0-0	52	6	1 .983	3
33 Jordan, Wesley	.214	9-7	28	6	6	1	0	2	4	13	.464	3	1	10	1	.313	0	0	0-0	4	0	0 1.00	0
26 Greer, Mason	.179	10-10	39	3	7	1	0	1	5	11	.282	3	1	10	0	.256	0	0	0-0	29	15	2.95	7
13 Kemp, Tyriq	.179	11-9	28	1	5	0	0	0	0	5	.179	2	0	4	1	.233	0	0	0-2	13	17	2.93	8
2 Brzozowski, Gavin	.500	1-1	2	0	1	0	0	0	1	1	.500	1	0	0	0	.667	0	0	0-0	1	0	1 .50	0
5 Altman, Daniel	.467	5-4	15	4	7	1	0	0	3	8	.533	1	0	3	0	.500	0	1	0-0	10	6	1 .94	1
32 Bergman, Caleb	.375	8-3	8	3	3	0	0	0	0	3	.375	3	0	0	0	.545	0	1	2-2	5	0	0 1.00	0
9 Simmons, Hunter	.353	5-5	17	3	6	2	1	1	6	13	.765	2	0	5	0	.421	0	0	0-0	4	0	1 .800	0
19 Castle, Cortlan	.348	8-7	23	9	8	0	0	0	2	8	.348	2	2	4	0	.444	0	1	2-2	64	8	0 1.00	0
52 Fletcher, Kade	.294	7-5	17	2	5	1	0	0	4	6	.353	4	1	6	1	.435	1	0	0-1	8	0	0 1.00	0
16 Mazoch, Zach	.286	5-3	7	1	2	0	0	0	3	2	.286	2	1	2	1	.500	0	0	0-1	4	1	0 1.00	0
23 Johnson, Ty	.267	7-7	30	4	8	1	1	0	3	11	.367	1	0	9	0	.290	0	0	0-0	19	0	0 1.00	0
15 Buchanan, Brayden	.154	6-3	13	2	2	0	0	0	0	2	.154	4	0	6	0	.353	0	0	1-1	12	1	0 1.00	0
8 Caley, Harrison	.143	3-3	7	3	1	0	0	1	1	4	.571	2	0	3	0	.333	0	0	0-0	28	4	0 1.00	0
6 Posey, Cole	.100	6-1	10	0	1	0	0	0	1	1	.100	1	1	2	0	.250	0	0	0-0	7	1	1 .889	9
20 Womack, Chase	.000	2-1	4	0	0	0	0	0	1	0	.000	2	0	0	0	.333	0	0	0-0	2	3	0 1.00	0
41 Johnson, Jack	.000	4-0	1	0	0	0	0	0	0	0	.000	1	0	1	0	.500	0	0	0-0	0	2	0 1.00	0
0 Martinez, Ryan	.000	1-0	0	1	0	0	0	0	0	0	.000	1	0	0	0	1.000	0	0	0-0	0	0	0 .00	0
Totals	.281	11	374	66	105	16	3	9	59	154	.412	42	14	94	6	.370	5	3	6-10	291	92	16 .96	0
Opponents	.280	11	386	74	108	21	2	14	66	175	.453	56	10	109	9	.382	3	2	5-9	282	88	16 .959	9

LOB - Team (90), Opp (92). DPs turned - Team (13), Opp (10). Picked off - Kemp 1.


### (All games Sorted by Earned run avg)

Player	era	w-l	app gs	cg	sho	sv	ip	h	r	er	bb	so	2b	3b	hr	b/avg	wp	hp	bk s	fa s	sha
24 Marriott, Mason	5.27	0-1	3 3	0	0/0	0	13.2	12	9	8	8	20	5	0	1	.231	1	0	0	2	0
35 McKinney, Collin	6.08	1-1	3 3	0	0/0	0	13.1	14	9	9	5	12	1	0	3	.264	0	1	0	0	0
34 Wilkerson, Jackson	0.00	0-0	1 0	0	0/0	0	1.0	1	0	0	0	0	0	0	0	.250	0	0	0	0	0
50 Hail, Patrick	1.50	1-0	3 0	0	0/0	0	6.0	7	1	1	2	9	2	0	1	.269	0	0	0	0	0
36 Calder, Ethan	1.86	0-1	50	0	0/0	1	9.2	10	4	2	0	10	2	1	0	.278	0	1	0	0	1
89 Ruais, RJ	2.57	0-0	4 1	0	0/0	0	7.0	8	3	2	4	7	2	0	0	.308	1	0	0	0	1
14 Sepulveda, Stephen	3.12	1-0	50	0	0/0	0	8.2	5	3	3	6	6	1	0	1	.161	2	0	0	0	0
54 Leach, Drew	3.24	1-0	50	0	0/0	0	8.1	3	3	3	4	11	0	0	0	.115	1	2	0	0	0
12 Green, Mason	5.19	0-0	4 0	0	0/0	0	8.2	10	5	5	5	9	1	0	0	.294	2	0	0	0	0
49 Golomb, Grant	5.40	0-0	2 0	0	0/0	0	1.2	3	1	1	1	1	1	0	0	.375	0	1	0	0	0
55 Duke, Tanner	7.71	0-0	21	0	0/0	0	2.1	4	2	2	4	3	0	0	2	.400	0	1	0	0	0
18 Petrowski, Andrew	9.00	0-0	4 0	0	0/0	0	4.0	3	4	4	6	3	0	0	0	.188	0	0	0	0	0
4 Andrade, Kobe	10.80	0-2	4 0	0	0/0	0	3.1	6	6	4	1	4	2	1	0	.375	1	0	0	1	0
30 Craig, Gabe	11.57	0-0	4 0	0	0/0	0	2.1	2	4	3	3	6	0	0	0	.222	1	1	0	0	0
27 Matheson, Jared	15.00	0-1	22	0	0/0	0	3.0	3	6	5	4	3	0	0	2	.250	1	0	0	0	0
51 Stasio, Cole	18.00	0-0	1 1	0	0/0	0	1.0	3	2	2	0	0	0	0	0	.600	0	1	0	0	0
28 Elizondo, Jackson	20.25	0-1	30	0	0/0	0	2.2	8	7	6	1	4	3	0	2	.533	0	1	0	0	0
44 Glatch, Will	99.00	0-0	2 0	0	0/0	0	0.1	6	5	5	2	1	1	0	2	.857	0	1	0	0	0
Totals	5.57	4-7	11 11	0	0/0	1	97.0	108	74	60	56	109	21	2	14	.280	10	10	0	3	2
Opponents	5.65	7-4	11 11	0	0/0	4	94.0	105	66	59	42	94	16	3	9	.281	9	14	4	5	3

PB - Team (2), Castle 2, Opp (2). Pickoffs - Team (1), Calder 1, Opp (1). SBA/ATT - Castle (3-5), Caley, H. (2-3), Sepulveda (1-2), McKinney (1-2), Duke (0-1), Golomb (1-1), Green (1-1), Matheson (1-1), Calder (0-1).

<ul> <li>34 Wilkerson, Jackson</li> <li>50 Hail, Patrick</li> <li>36 Calder, Ethan</li> <li>89 Ruais, RJ</li> <li>14 Sepulveda, Stephen</li> <li>54 Leach, Drew</li> <li>12 Green, Mason</li> <li>49 Golomb, Grant</li> <li>55 Duke, Tanner</li> <li>18 Petrowski, Andrew</li> <li>4 Andrade, Kobe</li> <li>30 Craig, Gabe</li> <li>27 Matheson, Jared</li> <li>51 Stasio, Cole</li> <li>28 Elizondo, Jackson</li> <li>44 Glatch, Will</li> <li>Totals</li> </ul>	Player 24 Marriott, Mason 35 McKinney, Collin	2 Brzozowski, Gavin 5 Altman, Daniel 32 Bergman, Caleb 9 Simmons, Hunter 19 Castle, Cortlan 52 Fletcher, Kade 16 Mazoch, Zach 23 Johnson, Ty 15 Buchanan, Brayden 8 Caley, Harrison 6 Posey, Cole 20 Womack, Chase 41 Johnson, Jack 0 Martinez, Ryan Totals Opponents	<b>Player</b> 3 Apodaca, Enzo 1 Teplanszky, Hunter 11 Pendergrass, Will 33 Jordan, Wesley 26 Greer, Mason 13 Kemp, Tyriq	
$ \begin{array}{cccccccccccccccccccccccccccccccccccc$	(All games Sorted by Earned run avg)       CAREER         ERA W-L App GS CG Sho Sv       P       H       ER BB SO       ERA W-L App GS CG Sho Sv         5.27       0-1       3       3       0       0       13.2       12       9       8       8       20       6.80       3-11       35       18       0       0       5       12         6.08       1-1       3       3       0       0       13.1       14       9       9       5       12       6.08       1-1       3       3       0       0       0       1		Avg         G-GS         AB         R         H         2B         3B         HR         RBI         BB Hbp         SO         Sb-Att         Avg         G-GS         AB         R         H         2B         3B         HR         RBI         BB Hbp         SO         Sb-Att         Avg         G-GS         AB         R         H         2B         3B         HR         RBI         BB Hbp         SO         Sb-Att         Avg         G-GS         AB         R         H         2B         3B         HR         RBI         BB Hbp         SO         Sb-Att         Avg         G-GS         AB         R         H         2B         3           .395         11-11         43         12         17         3         2         10         2         4         1-1         .395         11-11         43         12         17         3           .306         11-11         46         8         15         2         0         1         7         1         2         9         0-0         .312         58-57         218         42         1         3           .214         9-7         28         6         6         <	2024 Baylor Bears Baseball on/Career Summary for Baylor (as of Mar 04, 2 (All games Sorted by Batting avg)
$\begin{array}{cccccccccccccccccccccccccccccccccccc$	ER IP H R ER BB SO 98.0 107 83 74 74 92 13.1 14 9 9 5 12	$\begin{array}{cccccccccccccccccccccccccccccccccccc$	BER         RBI         BB Hbp         SO         Sb-Att           1         2         10         2         4         1-1           2         7         42         24         12         55         3-5           0         2         13         5         3         19         0-0           0         2         4         3         1         10         0-0           0         1         5         3         1         10         0-0           0         1         5         3         1         11         0-0           0         0         0         2         0         4         0-2	

10



### 2024 Baylor Bears Baseball Game Results for Baylor (as of Mar 04, 2024) (All games)



Date	Opponent		Score	Inns	Overall	Big 12	Pitcher of record	Attend	Time
Feb 16, 2024	vs Nebraska	L	1-4	9	0-1-0	0-0-0	Calder (L 0-1)	10992	2L40
Feb 17, 2024	vs Oregon	L	4-7	9	0-2-0	0-0-0	Elizondo (L 0-1)	13991	2:59
Feb 18, 2024	vs Tennessee	L	5-11	9	0-3-0	0-0-0	Andrade (L 0-1)	10977	3:17
Feb 20, 2024	LAMAR	w	11-5	9	1-3-0	0-0-0	Leach (W 1-0)	1575	2:58
Feb 23, 2024	#22 INDIANA	L	4-8	9	1-4-0	0-0-0	Marriott (L 0-1)	1996	3:15
Feb 24, 2024	#22 INDIANA	L	1-6	9	1-5-0	0-0-0	McKinney (L 0-1)	2098	2:54
Feb 25, 2024	#22 INDIANA	L	5-15	8	1-6-0	0-0-0	Matheson (L 0-1)	1780	3:37
Feb 28, 2024	ABILENE CHRISTIAN	L	4-6	9	1-7-0	0-0-0	Andrade (L 0-2)	1402	3:21
Mar 01, 2024	ORAL ROBERTS	w	11-2	9	2-7-0	0-0-0	Hail (W 1-0)	1609	2:43
Mar 02, 2024	ORAL ROBERTS	w	9-3	9	3-7-0	0-0-0	McKinney (W 1-1)	1568	2:27
Mar 03, 2024	ORAL ROBERTS	w	11-7	9	4-7-0	0-0-0	Sepulveda (W 1-0)	1620	2:55

() extra inning game

### 2024 Baylor Bears Baseball Team Game-by-Game for Baylor (as of Mar 04, 2024) Batting (All games)

Date	Opponent	ab	r	h	rbi	2b	3b	hr	tb	bb	ibb	sb	CS	hbp	sac	sf	gdp	k	ро	а	е	lob	avg
Feb 16	vs Nebraska	34	1	7	1	1	0	0	8	0	0	0	0	0	0	0	1	9	27	9	0	6	.206
Feb 17	vs Oregon	35	4	7	4	0	2	1	14	3	0	0	0	4	0	0	0	11	24	8	2	11	.203
Feb 18	vs Tennessee	32	5	8	5	1	1	1	14	7	0	1	1	0	0	0	1	9	27	7	2	7	.218
Feb 20	LAMAR	34	11	10	11	0	0	3	19	5	0	0	0	3	0	0	1	9	27	6	1	7	.237
Feb 23	INDIANA	34	4	8	4	3	0	0	11	5	0	0	0	0	0	0	0	10	27	8	3	8	.237
Feb 24	INDIANA	31	1	4	1	0	0	0	4	4	0	1	0	0	0	0	0	10	27	9	1	7	.220
Feb 25	INDIANA	33	5	11	4	1	0	0	12	5	0	0	0	1	0	2	0	8	24	10	3	12	.236
Feb 28	ABILENE CHRISTIAN	34	4	8	3	1	0	0	9	6	0	2	0	1	0	1	1	10	27	8	2	11	.236
Mar 01	ORAL ROBERTS	39	11	15	9	4	0	1	22	0	0	2	1	1	0	0	0	9	27	5	1	5	.255
Mar 02	ORAL ROBERTS	31	9	11	7	2	0	1	16	5	0	0	0	2	2	2	1	4	27	11	0	9	.264
Mar 03	ORAL ROBERTS	37	11	16	10	3	0	2	25	2	0	0	2	2	1	0	1	5	27	11	1	7	.281
Totals		374	66	105	59	16	3	9	154	42	0	6	4	14	3	5	6	94	291	92	16	90	.281

#### 2024 Baylor Bears Baseball Team Game-by-Game for Baylor (as of Mar 04, 2024) Pitching (All games)

Date	Opponent	ір	h	r	er	bb	so	2b	3b	hr	wp	bk	hbp	dp	ibb	score	w-l	sv	era
Feb 16	vs Nebraska	9.0	5	4	4	5	14	2	0	1	3	0	1	1	0	1-4	0-1	0	4.00
Feb 17	vs Oregon	8.0	11	7	6	3	10	3	0	0	0	0	0	1	0	4-7	0-2	0	5.29
Feb 18	vs Tennessee	9.0	12	11	9	9	10	2	1	2	1	0	0	1	0	5-11	0-3	0	6.58
Feb 20	LAMAR	9.0	7	5	5	8	13	1	0	3	0	0	1	2	0	11-5	1-3	0	6.17
Feb 23	INDIANA	9.0	13	8	8	5	8	5	0	1	1	0	0	2	0	4-8	1-4	0	6.55
Feb 24	INDIANA	9.0	12	6	6	3	7	2	0	2	0	0	2	1	0	1-6	1-5	0	6.45
Feb 25	INDIANA	8.0	14	15	.7	4	8	1	1	4	2	0	3	1	0	5-15	1-6	0	6.64
Feb 28	ABILENE CHRISTIAN	9.0	8	6	4	8	11	1	0	0	2	0	1	1	0	4-6	1-7	0	6.30
Mar 01	ORAL ROBERTS	9.0	8	2	1	4	13	3	0	0	0	0	0	0	0	11-2	2-7	0	5.70
Mar 02	ORAL ROBERTS	9.0	8	3	3	2	8	1	0	1	0	0	0	1	0	9-3	3-7	1	5.42
Mar 03	ORAL ROBERTS	9.0	10	7	7	5	7	0	0	0	1	0	2	2	0	11-7	4-7	1	5.57
Totals		97.0	108	74	60	56	109	21	2	14	10	0	10	13	0	66-74	4-7	1	5.57

Г

BASEBALL

### 2024 Baylor Bears Baseball Games Summary for Baylor (as of Mar 04, 2024) (All games)



<b>Score by innings</b> Baylor Opponents	<b>1</b> 9 7	<b>2</b> 7 6	<b>3</b> 11 14	<b>4</b> 8 7	<b>5</b> 1 10	<b>6</b> 14 5	<b>7</b> 7 15	<b>8</b> 9 5	<b>9</b> 0 5	<b>Total</b> 66 74	
Confer Non-Confer Home g Away g Neutra Day g Night g vs Left st	verall rence rence ames ames ames ames carter		4-7 0-0 4-7 4-4 0-0 0-3 3-5 1-2 0-2					After	6 lead trai t 7 lead trai 8 lead trai t	ling tied ling tied ling ling	4-0 0-6 0-1 4-0 0-6 0-1 4-0 0-5 0-1
vs Right st 1-Run g 2-Run g 5+Run g Extra in	ames ames ames		4-5 0-0 0-1 3-3 0-0					1	iome r home iome r	run	0-5 2-2 2-0
Shu Scoring 0-2 3-5 6-9	runs		0-0 0-2 0-5 1-0			Ор		1 	iome r home 2+ ł e 0 err	run HRs	2-2 1-2 1-3 1-1
0 9 10+ Opponent 0-2	runs		3-0 1-0						1 ei 2+ err	rror	3-1 0-5
3-5 3-5 6-9 10+	runs runs		2-1 1-4 0-2						e 0 err 1 er 2+ err	rror	0-2 1-4 3-1
Scored in 1st in Opp. scored i Scores Opp. scores	n 1st s first		2-2 1-4 2-2 2-5					hit by	oppon oppon s are t	ent	4-1 0-5 0-1
Record when team scorRuns012W-L0-00-20-0		3 0-0	4 0-3		5 0-2		5 -0	7 0-0	8 0-0	9 1-0	10+ 3-0
Record when opponent           Runs         0         1         2           W-L         0-0         0-0         1-0		<b>es:</b> 3 1-0	4 0-1		5 1-0		5 -2	7 1-1	8 0-1	9 0-0	10+ 0-2
Record when leading atInn.123W-L2-12-12-1		4 2-1	5 2-0		6 4-0	-	7 -0	8 4-0			
Record when trailing afInn.123W-L1-42-40-1		4 1-5	5 1-5		6 0-6		7 -6	8 0-5			
Record when tied after           Inn.         1         2         3           W-L         1-2         0-2         2-1		4 1-1	5 1-2		6 0-1		7 -1	8 0-1			
Current winning streak: 3 Longest winning streak: 3 Longest losing streak: 4											
Home attendance : 1364 Away attendance : 35960 Total attendance: 49608	8(8) (3 (11	3 da 6 dai dat	tes av tes avg es avg	g = g = =	17 119 450	06) 86) 9)					



### 3 - ENZO APODACA OF • L/L • 5-9 • 188 • R-JR. • 1ST YEAR AT BU

OF • L/L • 5·9 • 188 • R-JR. • 1ST YEAR AT BU Scottsdale, Ariz. (Gonzaga)

### **2024 SEASON HIGHS**

Hits: 4, vs. Lamar (2/20/24) Runs: 3, 2x, last vs. Oral Roberts (3/2/24) Doubles: 1, 3x, last vs. Oral Roberts (3/3/24) Triples: 1, vs. Oregon (2/17/24) Homers: 1, 2x, last vs. Oral Roberts (3/1/24) RBI: 3, vs. Lamar (2/20/24) Walks: 1, 2x, last vs. Abilene Christian (2/28/24) Steals: 1, vs. Indiana (2/24/24) Hitting Streak: 10 games, 2/17/24-present On-Base Streak: 10 games, 2/17/24-present

### CAREER HIGHS \*AT GONZAGA

Hits: 4, 3x, last vs. Lamar (2/20/24) Runs: 4, at Grand Canyon (2/25/23)\* Doubles: 2, 6x, last vs. Washington State (3/21/23)\* Triples: 1, 6x, last vs. Oregon (2/17/24) Homers: 1, 8x, last vs. Oral Roberts (3/1/24) RBI: 4, 2x, last at Grand Canyon (2/25/23)\* Walks: 2, 7x, last at Oregon (4/25/23)\* Steals: 2, 2x, last at Minnesota (3/15/23)\* Hitting Streak: 11 games, 4/21/23-5/6/23\* On-Base Streak: 15 games, 3/18/22-4/14/22\*

**2024 BAYLOR BASEBALL GAME NOTES** 

#### 2024 Baylor Bears Baseball Individual Game-by-Game for Baylor (as of Mar 04, 2024)

#3 Apodaca, Enzo - 11 games (All games)


11gs 43 12 17 10 3 1 2 2 1 0 4 0 3 0 4 15 0 2 .395	6 7 8 0 3 4 5 8 1 2 3	Opponent vs Vebraska vs Oregon vs Tennessee LAMAR INDIANA INDIANA ABILENE CHRISTIAN ORAL ROBERTS ORAL ROBERTS ORAL ROBERTS	Pos *of *of *of *of *of *of *of *of *of	<b>AB</b> 4 3 4 5 5 4 3 3 4 3 5 5 4 3 5	R01130000232	H 0 1 2 4 2 1 1 1 2 2	<b>RBI</b> 0 1 0 3 2 0 1 1 1 1 0	2B 0 0 0 1 0 0 0 0 0 1 1	3B 0 1 0 0 0 0 0 0 0 0 0 0	HR 0 0 1 0 0 0 0 1 0 0	BB 0 1 0 0 0 0 0 1 0 0 0	SB 0 0 0 0 0 1 0 0 0 0 0 0	CS 0 0 0 0 0 0 0 0 0 0 0 0 0	HBP 0 1 0 0 0 1 0 1 0	SAC 0 0 0 0 0 0 0 0 0 0 0 0 0	SF 0 0 0 0 0 0 0 1 1 0	GDP 0 0 0 0 0 0 0 0 0 0 0 0 0	<b>K</b> 1001000010101	PO 1 1 3 1 2 0 2 2 2 0	A 0 0 0 0 0 0 0 0 0 0 0 0 0	E 0 1 0 0 0 0 0 0 0 0	Avg .000 .143 .273 .438 .429 .400 .393 .387 .371 .395 .395
11gs 43 12 17 10 3 1 2 2 1 0 4 0 3 0 4 15 0 2 .395	3	ORAL ROBERTS			2	2	0	1	0	0	0	0	0	0	0	0	0	1	0	0	0	.395
			11gs	43	12	17	10	3	1	2	2	1	0	4	0	3	0	4	15	0	2	.395

On base pct. .442 • Slugging pct. .651

Date Feb 16 Feb 17 Feb 18 Feb 20 Feb 23

Feb 23 Feb 24 Feb 25 Feb 28 Mar 01 Mar 02 Mar 03 Totals

APODA	CA'S C	AREER	STAT	S	*A	T GONZ	AGA															
Season	AVG.	GP·GS	AB	R	Н	2B	3B	HR	RBI	SLG%	BB	HBP	SO	GDP	<b>0B%</b>	SF	SH	SB	PO	Α	Ε	FLD%
2021*		DID	NOT PL	AY																		
2022*	.279	56-55	240	47	67	19	2	3	45	.412	21	10	46	3	.358	3	1	8	116	1	1	.992
2023*	.281	52-52	199	39	56	13	3	3	23	.422	23	10	33	5	.382	1	1	6	124	3	2	.984
2024	.395	11-11	43	12	17	3	1	2	10	.651	2	4	4	0	.442	3	0	1	15	0	2	.882
TOTAL	.290	119-118	482	98	140	35	6	8	78	.438	46	24	83	8	.376	7	2	15	255	4	5	.981



36 - ETHAN CALDER LHP • L/L • 5-11 • 194 • SO. • 2ND YEAR AT BU AUSTIN, TEXAS (LAKE TRAVIS HS)

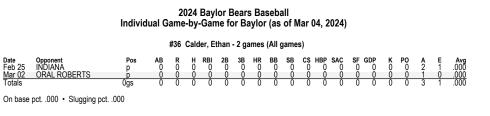
### **2024 SEASON HIGHS**

Starter Innings: N/A Relief Innings: 4.0, vs. Oral Roberts (3/2/24) Strikeouts: 4, vs. Oral Roberts (3/2/24) Scoreless Appearance Streak: 2 games, 2/28/24-present

### **CAREER HIGHS**


Starter Innings: N/A Relief Innings: 4.1, vs. Texas (4/15/23) Strikeouts: 5, vs. Texas (4/15/23) Scoreless Appearance Streak: 3 games, 5/2/23-5/12/23

### 2024 GAME-BY-GAME



#### #36 Calder, Ethan - 5 appearances (All games) Date Feb 16 Feb 18 Feb 25 Feb 28 Mar 02 Opponent vs Nebraska vs Tennessee INDIANA ABILENE CHRISTIAN ORAL ROBERTS **BB** 0 0 **SO** 2 1 2 2B 0 3B 0 0 HR 0 0 **WP** 0 0 HBP 1 0 0 IBB 0 0 0 Score 1-4 5-11 5-15 4-6 GS ER 1 BK 0 0 0 IP 1.1 0.2 3.0 0.2 H0340 R W-I 0-1 0-1 NP 18 20 43 5 40 6.75 9.00 3.60 3.18 100

CALDER	'S CARI	ER S	TATS																			
Season	ERA	W·L	APP-GS	CG	SHO	SV	IP	Н	R	ER	BB	SO	2B	3B	HR	BF	B/AVG	WP	HBP	BK	SFA	SHA
2023	6.89	3-0	22-0	0	0-0	0	32.2	49	26	25	11	30	10	0	6	154	.360	3	2	1	1	4
2024	1.86	0-1	5-0	0	0-0	1	9.2	10	4	2	0	10	2	1	0	38	.278	0	1	0	0	1
TOTAL	5.74	3-1	27-0	0	0-0	1	42.1	59	30	27	11	40	12	1	6	192	.343	3	3	1	1	5



### 8 - HARRISON CALEY

C • R/R • 6·2 • 186 • SR. • 3RD YEAR AT BU THE WOODLANDS, TEXAS (ABILENE CHRISTIAN)

### 2024 SEASON HIGHS

Hits: 1, vs. Tennessee (2)18/24) Runs: 2, vs. Indiana (2/23/24) Doubles: N/A Triples: N/A Homers: 1, vs. Tennessee (2/18/24) RBI: 1, vs. Tennessee (2/18/24) Walks: 2, vs. Indiana (2)23/24) Steals: N/A Hitting Streak: N/A On-Base Streak: N/A

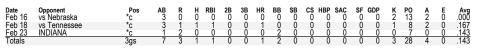
### CAREER HIGHS \*AT ABILENE CHRISTIAN

Hits: 3, 2x, last vs. Kansas (4/15/22) Runs: 3, 2x, last vs. Kansas (4/15/22) Doubles: 2, vs. ETSU (4/1/22) Triples: 1, vs. SFA (5/21/21)\* Homers: 1, vs. Tennessee (2/18/24) RBI: 3, at Oklahoma (3/27/22) Walks: 3, vs. TCU (3/19/22) Steals: 1, vs. Texas (4/15/23) Hitting Streak: 6 games, 2x, (last: 4/15-4/24) On-Base Streak: 9 games, (3/5-3/25)

2024		


#### 2024 Baylor Bears Baseball Individual Game-by-Game for Baylor (as of Mar 04, 2024)

#8 Caley, Harrison - 3 games (All games)



On base pct. .333 • Slugging pct. .571

CALEY'S	S CARE	ER ST/	TS		*AT AE	BILENE	CHRIST	IAN														
Season	AVG.	<b>GP</b> · <b>GS</b>	AB	R	H	2B	3B	HR	RBI	SLG%	BB	HBP	SO	GDP	<b>0B%</b>	SF	SH	SB	PO	Α	E	FLD%
2021*	.235	24-17	51	7	12	0	1	0	6	.275	13	0	19	0	.385	1	5	0	96	15	7	.941
2022	.276	42-42	134	18	37	3	0	0	14	.299	20	2	31	2	.378	0	5	0	264	30	4	.987
2023	.164	23-18	55	3	9	0	0	0	5	.164	10	0	8	2	.292	0	3	1	173	13	0	1.000
2024	.143	3-3	7	3	1	0	0	1	1	.571	2	0	3	0	.333	0	0	0	28	4	0	1.000
TOTAL	.239	92-80	247	31	59	3	1	1	26	.271	45	2	61	4	.359	1	13	1	561	62	11	.983



### **19 · CORTLAN CASTLE**

C • R/R • 5-11 • 191 • JR. • 3RD YEAR AT BU Woodway, Texas (Midway HS)

### 2024 SEASON HIGHS

Hits: 3, vs. Abilene Christian (2/28/24) Runs: 2, 3x, last vs. Oral Roberts (3/3/24) Doubles: N/A Triples: N/A Homers: N/A RBI: 1, 2x, last vs. Oral Roberts (3/3/24) Walks: 1, 2x, last vs. Oral Roberts (3/3/24) Steals: 1, 2x, last vs. Oral Roberts (3/1/24) Hitting Streak: 4 games, 2/28/24-present On-Base Streak: 8 games, 2/17/24-present

### **CAREER HIGHS**

Hits: 3, 2x, last vs. Abilene Christian (2/28/24) Runs: 2, 9x, last vs. Oral Roberts (3/3/24) Doubles: 1, 7x, last vs. CSU Bakersfield (5/18/23) Triples: 1, 2x, last vs. Texas A&M-Corpus Christi (5/3/23) Homers: 1, at Oklahoma State (3/25/23) RBI: 3, vs. Texas A&M-Corpus Christi (5/3/23) Walks: 2, 2x, last vs. Grand Canyon (5/9/23) Steals: 1, 4x, last vs. Oral Roberts (3/1/24) Hitting Streak: 9 games, 4/8/23-5/9/23 On-Base Streak: 15 games, 4/1/23-5/14/23

### 2024 GAME-BY-GAME


#### **GAME 12 · DALLAS BAPTIST**

#### 2024 Baylor Bears Baseball Individual Game-by-Game for Baylor (as of Mar 04, 2024)

#19 Castle, Cortlan - 8 games (All games)

10tais /gs 25 9 6 2 0 0 0 2 2 0 2 1 0 0 4 64 6 0 .34	Date Feb 17 Feb 20 Feb 24 Feb 25 Feb 28 Mar 01 Mar 02 Mar 03 Tetala	Opponent vs Oregon LAMAR INDIANA INDIANA ABILENE CHRISTIAN ORAL ROBERTS ORAL ROBERTS ORAL ROBERTS	Pos *C *C *C *C *C *C *C *C *C *C	AB 3 3 1 4 4 4 2	R 1 1 0 2 2 2	H 0 1 0 3 2 1	<b>RBI</b> 0 0 0 1 0 0 1	2B 0 0 0 0 0 0 0 0	3B 0 0 0 0 0 0 0 0	HR 0 0 0 0 0 0 0 0	BB 1 0 1 0 0 0 0	<b>SB</b> 0 0 0 1 1 0 0	<b>cs</b> 0 0 0 0 0 0 0 0	HBP 0 1 0 0 0 0 0 1	SAC 0 0 0 0 0 0 0	SF 0 0 0 0 0 0 0 0 0	GDP 0 0 0 0 0 0 0 0	<b>K</b> 1 0 0 0 2 1 0	PO 9 7 3 10 13 8 7	A 2 1 0 2 0 1 0	E 0 0 0 0 0 0 0 0	Avg .000 .125 .111 .308 .353 .333 .348
Totals 7gs 23 9 8 2 0 0 0 2 2 0 2 1 0 0 4 64 8 0 .34	Mar 03		J.C	ż	2 2	1	0 1	0	0	0	0	0	0	0	0	0	0	1	8 7	1 0	0	.348
On base pct. 444 • Slugging pct. 348			-	23	9	8	2	0	0	0	2	2	0	2	1	0	0	4	64	8	0	.348

CASTLE	'S CAR	EER ST	ATS																			
Season	AVG.	GP·GS	AB	R	H	2 <b>B</b>	3B	HR	RBI	SLG%	BB	HBP	SO	GDP	<b>0B%</b>	SF	SH	SB	PO	Α	E	FLD%
2022	.262	16-12	42	8	11	2	1	0	6	.357	3	3	6	1	.354	0	0	0	114	7	4	.968
2023	.299	40-30	117	23	35	5	1	1	13	.385	9	3	16	2	.364	0	0	2	240	28	6	.978
2024	.348	8-7	23	9	8	0	0	0	2	.348	2	2	4	0	.444	0	1	2	64	8	0	1.000
TOTAL	.297	64-49	182	40	54	7	2	1	21	.374	14	8	26	3	.373	0	1	4	418	43	10	.979



## <u>30 – GABE CRAIG</u>

 $\label{eq:RHP} \begin{array}{l} \textbf{R} + \textbf{R} \bullet \textbf{G} \cdot \textbf{5} \bullet \textbf{214} \bullet \textbf{R} \cdot \textbf{JR} \bullet \textbf{2ND} \ \textbf{YEAR} \ \textbf{AT} \ \textbf{BU} \\ \textbf{TYLER}, \ \textbf{TEXAS} \ \textbf{(TYLER} \ \textbf{JC}) \end{array}$ 

### **2024 SEASON HIGHS**

Starter Innings: N/A Relief Innings: 1.0, vs. Lamar (2/20/24) Strikeouts: 3, vs. Lamar (2/20/24) Scoreless Appearance Streak: 2 games, 2/18/24-2/20/24

### **CAREER HIGHS**

Starter Innings: N/A Relief Innings: 2.1, at Kansas (3/31/23) Strikeouts: 3, 2x, last vs. Lamar (2/20/24) Scoreless Appearance Streak: 6 games, 3/5/23-3/31/23


### 2024 GAME-BY-GAME

#### 2024 Baylor Bears Baseball Individual Game-by-Game for Baylor (as of Mar 04, 2024)

#30 Craig, Gabe - 4 appearances (All games)

Date Feb 18	Opponent vs Tennessee	GS	<b>IР</b> 0.2	H 0	R 0	er 0	<b>вв</b> 1	<b>so</b> 2	<b>2B</b> 0	<b>зв</b> 0	hr 0	WP 0	<b>вк</b> 0	<b>нвр</b> 0	<b>івв</b> 0	Score 5-11	<b>W-L</b> 0-0	Sv 0	<b>ERA</b> 0.00	NP 18
Feb 20	LAMAR		1.0	0	0	0	0	3	0	0	0	0	0	0	0	11-5	0-0	0	0.00	19
Feb 25	INDIANA		0.2	1	3	3	1	1	0	0	0	0	0	1	0	5-15	0-0	0	11.57	27
Feb 28	ABILENE CHRISTIAN		0.0	1	1	0	1	0	0	0	0	1	0	0	0	4-6	0-0	0	11.57	11
Totals		0	2.1	2	4	3	3	6	0	0	0	1	0	1	0	25-37	0-0	0	11.57	-

CRAIG'S	20       TYLER JUNIOR COLLEGE         21*       7.71       0-0       4-0       0       0-2.1       1       2       2       4       1       1       0       12       .125       0       0       0       0         22       TYLER JUNIOR COLLEGE       TYLER JUNIOR COLLEGE																					
Season	ERA	W·L	APP-GS	CG	SHO	SV	IP	Η	R	ER	BB	SO	2B	3B	HR	BF	B/AVG	WP	HBP	BK	SFA	SHA
2020			TYLE	R JUN	IIOR COL	LEGE																
2021*	7.71	0-0	4-0	0	0-0	0	2.1	1	2	2	4	1	1	0	0	12	.125	0	0	0	0	0
2022	* 7.71 0-0 4-0 0 0-0 0 2.1 1 2 2 4 1 1 0 0 12 .125 0 0 0 0 0 ? Tyler junior college																					
2023	6.75	0-0	18-0	0	0-1	2	13.1	13	11	10	7	17	2	0	1	65	.245	3	5	0	0	0
2024	11.57	0-0	4-0	0	0-0	0	2.1	2	4	3	3	6	0	0	0	13	.222	1	1	0	0	0
TOTAL	7.50	0-0	26-0	0	0.1	2	18.0	16	17	15	14	24	3	0	1	90	.229	4	6	0	0	0



### 55 – TANNER DUKE

 $\label{eq:rhp} \begin{array}{l} \mathsf{RHP} \bullet \mathsf{R}/\mathsf{R} \bullet \mathsf{6}{\cdot}2 \bullet \mathsf{162} \bullet \mathsf{R}{\cdot}\mathsf{FR} \bullet \mathsf{2ND} \ \mathsf{YEAR} \ \mathsf{AT} \ \mathsf{BU} \\ \mathsf{LADERA} \ \mathsf{RANCH}, \ \mathsf{CALIF}. \ \mathsf{(SAN JUAN HILLS HS)} \end{array}$ 


### 2024 SEASON HIGHS

Starter Innings: 2.1, vs. Lamar (2/20/24) Relief Innings: N/A Strikeouts: 3, vs. Lamar (2/20/24) Scoreless Appearance Streak: N/A


### **CAREER HIGHS**

Starter Innings: 2.1, vs. Lamar (2/20/24) Relief Innings: N/A Strikeouts: 3, vs. Lamar (2/20/24) Scoreless Appearance Streak: N/A

### 2024 Baylor Bears Baseball Individual Game-by-Game for Baylor (as of Mar 04, 2024)



CAREE	R ST <i>i</i>	ATS																			
ERA	W·L	APP-GS	CG	SHO	SV	IP	H	R	ER	BB	SO	2B	3B	HR	BF	B/AVG	WP	HBP	BK	SFA	SHA
			DIC	) NOT PL	AY																
7.71	0-0	2-1	0	0-0	0	2.1	4	2	2	4	3	0	0	2	15	.400	0	1	0	0	0
7.71	0.0	2.1	0	0-0	0	2.1	4	2	2	4	3	0	0	2	15	.400	0	1	0	0	0
	<b>ERA</b> 7.71	<b>ERA W-L</b> 7.71 0-0	7.71 0.0 2.1	ERA         W-L         APP-GS         CG           010         0.0         2.1         0	ERA         W-L         APP-GS         CG         SHO           DID         NOT         PL         DID         NOT         PL           7.71         0-0         2-1         0         0-0         0-0	ERA         W-L         APP-GS         CG         SHO         SV           DID NOT PLAY           7.71         0-0         2-1         0         0-0         0	ERA         W·L         APP·GS         CG         SHO         SV         IP           DID         DID         NOT         PLAY         7.71         0-0         2-1         0         0-0         0         2.1	ERA         W·L         APP-GS         CG         SHO         SV         IP         H           DID         DID         NOT         PLAY         VIIII         VIIIIIIIIIIIIIIIIIIIIIIIIIIIIIIIIIIII	ERA         W·L         APP-GS         CG         SHO         SV         IP         H         R           DID NOT PLAY         DID NOT PLAY	ERA         W·L         APP·GS         CG         SHO         SV         IP         H         R         ER           DID NOT PLAY         DID NOT PLAY <td< td=""><td>ERA         W-L         APP-GS         CG         SHO         SV         IP         H         R         ER         BB           DID NOT PLAY           7.71         0-0         2-1         0         0-0         0         2.1         4         2         2         4</td><td>ERA         W-L         APP-GS         CG         SH0         SV         IP         H         R         ER         BB         SO           DID NOT PLAY         DID 0.0         0.2.1         4         2         2         4         3</td><td>ERA         W-L         APP-GS         CG         SHO         SV         IP         H         R         ER         BB         SO         2B           DID NOT PLAY           7.71         0-0         2-1         0         0-0         0         2.1         4         2         2         4         3         0</td><td>ERA         W-L         APP-GS         CG         SHO         SV         IP         H         R         ER         BB         SO         2B         3B           DID NOT PLAY           7.71         0-0         2-1         0         0-0         0         2.1         4         2         2         4         3         0         0</td><td>ERA         W-L         APP-GS         CG         SHO         SV         IP         H         R         ER         BB         SO         2B         3B         HR           DID NOT PLAY         DID NOT PLAY         7.71         0-0         2-1         0         0-0         2.1         4         2         2         4         3         0         0         2</td><td>ERA         W-L         APP-GS         CG         SHO         SV         IP         H         R         ER         BB         SO         2B         3B         HR         BF           DID NOT PLAY         DID NOT PLAY         V         V         V         V         V         V         V         V         V         V         V         V         V         V         V         V         V         V         V         V         V         V         V         V         V         V         V         V         V         V         V         V         V         V         V         V         V         V         V         V         V         V         V         V         V         V         V         V         V         V         V         V         V         V         V         V         V         V         V         V         V         V         V         V         V         V         V         V         V         V         V         V         V         V         V         V         V         V         V         V         V         V         V         V         V         V<td>ERA         W-L         APP-GS         CG         SHO         SV         IP         H         R         ER         BB         SO         2B         3B         HR         BF         B/AVG           DID NOT PLAY         DID NOT PLAY         V         V         V         V         V         V         V         V         V         V         V         V         V         V         V         V         V         V         V         V         V         V         V         V         V         V         V         V         V         V         V         V         V         V         V         V         V         V         V         V         V         V         V         V         V         V         V         V         V         V         V         V         V         V         V         V         V         V         V         V         V         V         V         V         V         V         V         V         V         V         V         V         V         V         V         V         V         V         V         V         V         V         V         V</td><td>ERA         W-L         APP-GS         CG         SHO         SV         IP         H         R         ER         BB         SO         2B         3B         HR         BF         B/AVG         WP           DID NOT PLAY         DID NOT PLAY         7.71         0-0         2·1         0         0.0         2.1         4         2         2         4         3         0         0         2         15         .400         0</td><td>ERA         W-L         APP-GS         CG         SHO         SV         IP         H         R         ER         BB         SO         2B         3B         HR         BF         B/AVG         WP         HBP           DID         NOT PLAY         7.71         0-0         2-1         0         0-0         2         1.1         4         2         2         4         3         0         0         2         15         .400         0         1</td><td>ERA         W-L         APP-GS         CG         SHO         SV         IP         H         R         ER         BB         SO         2B         3B         HR         BF         B/AVG         WP         HBP         BK           DID NOT PLAY           7.71         0-0         2·1         0         0.0         2.1         4         2         2         4         3         0         0         2         15         .400         0         1         0</td><td>ERA         W-L         APP-GS         CG         SHO         SV         IP         H         R         ER         BB         SO         2B         3B         HR         BF         B/AVG         WP         HBP         BK         SFA           DID NOT PLAY         DID NOT PLAY         VIII         0         0         2         15         .400         0         1         0         0</td></td></td<>	ERA         W-L         APP-GS         CG         SHO         SV         IP         H         R         ER         BB           DID NOT PLAY           7.71         0-0         2-1         0         0-0         0         2.1         4         2         2         4	ERA         W-L         APP-GS         CG         SH0         SV         IP         H         R         ER         BB         SO           DID NOT PLAY         DID 0.0         0.2.1         4         2         2         4         3	ERA         W-L         APP-GS         CG         SHO         SV         IP         H         R         ER         BB         SO         2B           DID NOT PLAY           7.71         0-0         2-1         0         0-0         0         2.1         4         2         2         4         3         0	ERA         W-L         APP-GS         CG         SHO         SV         IP         H         R         ER         BB         SO         2B         3B           DID NOT PLAY           7.71         0-0         2-1         0         0-0         0         2.1         4         2         2         4         3         0         0	ERA         W-L         APP-GS         CG         SHO         SV         IP         H         R         ER         BB         SO         2B         3B         HR           DID NOT PLAY         DID NOT PLAY         7.71         0-0         2-1         0         0-0         2.1         4         2         2         4         3         0         0         2	ERA         W-L         APP-GS         CG         SHO         SV         IP         H         R         ER         BB         SO         2B         3B         HR         BF           DID NOT PLAY         DID NOT PLAY         V         V         V         V         V         V         V         V         V         V         V         V         V         V         V         V         V         V         V         V         V         V         V         V         V         V         V         V         V         V         V         V         V         V         V         V         V         V         V         V         V         V         V         V         V         V         V         V         V         V         V         V         V         V         V         V         V         V         V         V         V         V         V         V         V         V         V         V         V         V         V         V         V         V         V         V         V         V         V         V         V         V         V         V         V         V <td>ERA         W-L         APP-GS         CG         SHO         SV         IP         H         R         ER         BB         SO         2B         3B         HR         BF         B/AVG           DID NOT PLAY         DID NOT PLAY         V         V         V         V         V         V         V         V         V         V         V         V         V         V         V         V         V         V         V         V         V         V         V         V         V         V         V         V         V         V         V         V         V         V         V         V         V         V         V         V         V         V         V         V         V         V         V         V         V         V         V         V         V         V         V         V         V         V         V         V         V         V         V         V         V         V         V         V         V         V         V         V         V         V         V         V         V         V         V         V         V         V         V         V</td> <td>ERA         W-L         APP-GS         CG         SHO         SV         IP         H         R         ER         BB         SO         2B         3B         HR         BF         B/AVG         WP           DID NOT PLAY         DID NOT PLAY         7.71         0-0         2·1         0         0.0         2.1         4         2         2         4         3         0         0         2         15         .400         0</td> <td>ERA         W-L         APP-GS         CG         SHO         SV         IP         H         R         ER         BB         SO         2B         3B         HR         BF         B/AVG         WP         HBP           DID         NOT PLAY         7.71         0-0         2-1         0         0-0         2         1.1         4         2         2         4         3         0         0         2         15         .400         0         1</td> <td>ERA         W-L         APP-GS         CG         SHO         SV         IP         H         R         ER         BB         SO         2B         3B         HR         BF         B/AVG         WP         HBP         BK           DID NOT PLAY           7.71         0-0         2·1         0         0.0         2.1         4         2         2         4         3         0         0         2         15         .400         0         1         0</td> <td>ERA         W-L         APP-GS         CG         SHO         SV         IP         H         R         ER         BB         SO         2B         3B         HR         BF         B/AVG         WP         HBP         BK         SFA           DID NOT PLAY         DID NOT PLAY         VIII         0         0         2         15         .400         0         1         0         0</td>	ERA         W-L         APP-GS         CG         SHO         SV         IP         H         R         ER         BB         SO         2B         3B         HR         BF         B/AVG           DID NOT PLAY         DID NOT PLAY         V         V         V         V         V         V         V         V         V         V         V         V         V         V         V         V         V         V         V         V         V         V         V         V         V         V         V         V         V         V         V         V         V         V         V         V         V         V         V         V         V         V         V         V         V         V         V         V         V         V         V         V         V         V         V         V         V         V         V         V         V         V         V         V         V         V         V         V         V         V         V         V         V         V         V         V         V         V         V         V         V         V         V         V	ERA         W-L         APP-GS         CG         SHO         SV         IP         H         R         ER         BB         SO         2B         3B         HR         BF         B/AVG         WP           DID NOT PLAY         DID NOT PLAY         7.71         0-0         2·1         0         0.0         2.1         4         2         2         4         3         0         0         2         15         .400         0	ERA         W-L         APP-GS         CG         SHO         SV         IP         H         R         ER         BB         SO         2B         3B         HR         BF         B/AVG         WP         HBP           DID         NOT PLAY         7.71         0-0         2-1         0         0-0         2         1.1         4         2         2         4         3         0         0         2         15         .400         0         1	ERA         W-L         APP-GS         CG         SHO         SV         IP         H         R         ER         BB         SO         2B         3B         HR         BF         B/AVG         WP         HBP         BK           DID NOT PLAY           7.71         0-0         2·1         0         0.0         2.1         4         2         2         4         3         0         0         2         15         .400         0         1         0	ERA         W-L         APP-GS         CG         SHO         SV         IP         H         R         ER         BB         SO         2B         3B         HR         BF         B/AVG         WP         HBP         BK         SFA           DID NOT PLAY         DID NOT PLAY         VIII         0         0         2         15         .400         0         1         0         0



## <u>49 – GRANT GOLOMB</u>

RHP • R/R • 6-1 • 198 • SR. • 4TH YEAR AT BU SOUTHLAKE, TEXAS (SOUTHLAKE CARROLL HS)

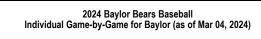
### **2024 SEASON HIGHS**

Starter Innings: N/A Relief Innings: 1.0, vs. Indiana (2/24/24) Strikeouts: 1, vs. Oregon (2/17/24) Scoreless Appearance Streak: 1 game, 2/24/24-present

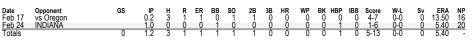
### **CAREER HIGHS**

Starter Innings: 4.2, vs. Oklahoma State (5/20/22) Relief Innings: 5.0, vs. CSU Bakersfield (5/18/23) Strikeouts: 5, 4x, last vs. CSU Bakersfield (5/18/23) Scoreless Appearance Streak: 3 games, 3/5/23-3/11/23


### 2024 GAME-BY-GAME



#49 Golomb, Grant - 2 appearances (All games)



GOLOME	B'S CAR	EER	STATS																			
Season	ERA	W·L	APP-GS	CG	SHO	SV	IP	H	R	ER	BB	SO	2B	3B	HR	BF	B/AVG	WP	HBP	BK	SFA	SHA
2021	4.50	0-0	3-0	0	0-0	0	4.0	3	2	2	2	2	0	0	0	17	.214	1	1	0	0	0
2022	4.76	0-1	12-1	0	0-1	0	22.2	27	15	12	8	25	7	0	1	99	.303	2	0	0	1	1
2023	4.34	3-3	19-0	0	0-0	1	37.1	27	24	18	20	42	9	1	3	169	.199	2	10	0	0	3
2024	5.40	0-0	2-0	0	0-0	0	1.2	3	1	1	1	1	1	0	0	10	.375	0	1	0	0	0
TOTAL	4.52	3-4	36-1	0	0.1	1	65.2	60	42	33	31	70	17	1	4	295	.243	5	12	0	1	4



### 26 – MASON GREER

INF • S/R • 6-0 • 224 • SR. • 1ST YEAR AT BU Colleyville, Texas (Missouri State)

### **2024 SEASON HIGHS**

Hits: 2, vs. Nebraska (2/16/24) Runs: 1, 3x, last vs. Oral Roberts (3/1/24) Doubles: 1, vs. Abilene Christian (2/28/24) Triples: N/A Homers: 1, vs. Oregon (2/17/24) RBI: 1, 5x, last vs. Oral Roberts (3/2/24) Walks: 1, 3x, last vs. Indiana (2/24/24) Steals: N/A Hitting Streak: 4 games, last 2/25/24-present On-Base Streak: 7 games, last 2/20/24-present

### CAREER HIGHS

Hits: 4, vs. Southeast Missouri State (3/20/22)\* Runs: 3, at Samford (4/3/22)\* Doubles: 3, at Valparaiso (4/23/22)\* Triples: 1, 2x, last vs. Evansville (5/26/23)\* Homers: 1, 13x, last vs. Oregon (2/17/24) RBI: 4, 2x, last at Valparaiso (4/23/22)\* Walks: 2, 4x, last vs. SIUE (3/10/23)\* Steals: 1,vs. Southeast Missouri State (3/20/22)\* Hitting Streak: 8 games, 3/4/22-3/19/22\* On-Base Streak: 12 games, 3/20/22-4/15/22\*

\*AT MISSOURI STATE

### 2024 GAME-BY-GAME

#### 2024 Baylor Bears Baseball Individual Game-by-Game for Baylor (as of Mar 04, 2024)

#26 Greer, Mason - 10 games (All games)

Date Feb 16 Feb 17 Feb 18 Feb 20 Feb 23 Feb 24 Feb 25 Feb 28 Mar 01 <u>Mar 01</u>	Opponent vs Nebraska vs Oregon vs Tennessee LAMAR INDIANA INDIANA INDIANA ABILENE CHRISTIAN ORAL ROBERTS	Pos *2b *2b/1b *2b/1b *2b *2b *1b/2b *1b/2b *3b/2b	AB 4 4 4 3 2 3 5 5 5 5 5 5 5 5 5 6	R 0 0 0 0 0 0 1 1 0	H21000011111	<b>RBI</b> 0 1 1 0 0 0 0 1 1	2B 0 0 0 0 0 0 0 0 0 0 0	3B 0 0 0 0 0 0 0 0 0 0	HR 0 1 0 0 0 0 0 0 0 0	BB 0 0 1 1 1 0 0 0 0	SB 0 0 0 0 0 0 0 0 0 0	<b>CS</b> 0 0 0 0 0 0 0 0 0 0 0	HBP 0 1 0 0 0 0 0 0 0 0	SAC 0 0 0 0 0 0 0 0 0 0 0 0	SF 0 0 0 0 0 0 0 0 0 0 0 0	GDP 0 0 0 0 0 0 0 0 0 0 0 0	<b>K</b> 1 1 1 1 2 1 1 1 0	PO 20322587000	A 1 3 1 1 3 2 1 2 0 1	E 0 0 0 1 0 0 0 1 0	Avg .500 .375 .250 .188 .158 .143 .167 .172 .176 .179	
Mar 02 Totals	ORAL ROBERTS	- <u>3b</u> 10gs	<u> </u>	3	1	<u>1</u> 5	1	0	1	3	0	0	1	0	0	0	10	29	15	2	.179 .179	

On base pct. .256 • Slugging pct. .282

<b>GREER'S</b>	S CARE	ER ST <i>A</i>	ATS		*AT AU	IBURN;	**AT N	nissou	IRI ST <i>i</i>	<b>TE</b>												
Season	AVG.	GP-GS	AB	R	H	2B	3B	HR	RBI	SLG%	BB	HBP	SO	GDP	<b>0B</b> %	SF	SH	SB	PO	Α	E	FLD%
2020*	.300	7-0	10	2	3	2	0	0	4	.500	1	0	0	0	.364	0	0	0	2	1	1	.750
2021			Mc	LENNA	N CC																	
2022**	.312	59-58	231	49	72	21	1	10	53	.541	25	0	63	4	.377	1	0	1	253	53	14	.956
2023**	.235	38-26	102	13	24	8	1	2	13	.392	13	0	29	1	.319	1	0	0	183	11	1	.995
2024	.179	10-10	39	3	7	1	0	1	5	.282	3	1	10	0	.256	0	0	0	29	15	2	.957
TOTAL	.277	114-94	382	67	106	32	2	13	75	.474	42	1	102	6	.349	2	0	1	467	80	18	.968



## 50 – PATRICK HAIL

RHP • R/R • 6-6 • 250 • R-JR. • 1ST YEAR AT BU Arlington, Texas (Lamar)

### 2024 SEASON HIGHS

Starter Innings: N/A


Relief Innings: 3.1, vs. Oral Roberts (3/1/24) Strikeouts: 5, vs. Oral Roberts (3/1/24) Scoreless Appearance Streak: N/A

### CAREER HIGHS \*AT LAMAR

Starter Innings: 5.2, at Southeastern Louisiana (4/30/23)\* Relief Innings: 4.0, at TCU (4/18/23)\* Strikeouts: 6, at TCU (4/18/23)\* Scoreless Appearance Streak: 6 games, 2/26/23-3/21/23\*


#### 2024 Baylor Bears Baseball Individual Game-by-Game for Baylor (as of Mar 04, 2024)

#50 Hail, Patrick - 1 game (All games)



				#30	naii,	Pau	ICK -	s app	earand	es (	All ga	mes)								
Date	Opponent	GS	IP	н	R	ER	BB	SO	2B	3B	HR	WP	вк	HBP	IBB	Score	W-L	Sv	ERA	NP
Feb 16	vs Nebraska		0.2	1	0	0	1	1	1	0	0	0	0	0	0	1-4	0-0	0	0.00	16
Feb 25	INDIANA		2.0	2	1	1	0	3	0	0	1	0	0	0	0	5-15	0-0	0	3.38	39
Mar 01	ORAL ROBERTS		3.1	4	0	0	1	5	1	0	0	0	0	0	0	11-2	1-0	0	1.50	60
Totals		0	6.0	7	1	1	2	9	2	0	1	0	0	0	0	17-21	1-0	0	1.50	-

HAIL'S C	CAREER	STA	٢S	*	AT LAM <i>i</i>	AR																
Season	ERA	W·L	APP-GS	CG	SHO	SV	IP	H	R	ER	BB	SO	2B	3B	HR	BF	B/AVG	WP	HBP	BK	SFA	SHA
2020			BLIN	N COL	LEGE																	
2021			BLIN	N COL	LEGE																	
2022*			DID	NOT P	LAY																	
2023*	3.38	3-0	21-4	0	0-0	0	42.2	34	17	16	23	38	7	2	4	182	.222	1	0	0	1	0
2024	1.50	1-0	3-0	0	0-0	0	6.0	7	1	1	2	9	2	0	1	28	.269	0	0	0	0	0
TOTAL	3.14	4-0	24-4	0	0-0	0	48.2	42	18	17	25	47	9	2	5	210	.228	1	0	0	1	0



### 23 – TY JOHNSON

OF • L/R • 6-0 • 189 • JR. • 1ST YEAR AT BU FLOWER MOUND, TEXAS (MCLENNAN CC)

### **2024 SEASON HIGHS**

Hits: 3, vs. Indiana (2/25/24) Runs: 2, vs. Lamar (2/20/24) Doubles: 1, vs. Indiana (2/25/24) Triples: 1, vs. Tennessee (2/18/24) Homers: N/A RBI: 2, vs. Tennessee (2/18/24) Walks: 1, vs. Indiana (2/24/24) Steals: N/A Hitting Streak: 4 games, 2/16/24-2/20/24 On-Base Streak: 4 games, 2/16/24-2/20/24

### **CAREER HIGHS**

Hits: 3, vs. Indiana (2/25/24) Runs: 2, vs. Lamar (2/20/24) Doubles: 1, vs. Indiana (2/25/24) Triples: 1, vs. Tennessee (2/18/24) Homers: N/A RBI: 2, vs. Tennessee (2/18/24) Walks: 1, vs. Indiana (2/24/24) Steals: N/A Hitting Streak: 4 games, 2/16/24-2/20/24 On-Base Streak: 4 games, 2/16/24-2/20/24

### 2024 GAME-BY-GAME

#### 2024 Baylor Bears Baseball Individual Game-by-Game for Baylor (as of Mar 04, 2024)

#23 Johnson, Ty - 7 games (All games)

Date Feb 16 Feb 17 Feb 18 Feb 20 Feb 23 Feb 24 Feb 25	Opponent vs Nebraska vs Oregon vs Tennessee LAMAR INDIANA INDIANA INDIANA	Pos *of *of *of *of *of *of	AB 4 5 4 5 5 3	<b>R</b> 1 0 2 0 1	H2111003	<b>RBI</b> 0 2 1 0 0	2B 0 0 0 0 0 0	3B 0 1 0 0 0	HR 000000000000000000000000000000000000	<b>BB</b> 0 0 0 0 0	SB 0 0 0 0 0 0	<b>CS</b> 0 0 0 0 0 0 0	HBP 0 0 0 0 0	SAC 0 0 0 0 0 0	SF 0 0 0 0 0 0	GDP 0 0 0 0 0 0	<b>K</b> 2111310	PO 2 6 1 2 3	A 0 0 0 0 0 0 0 0 0	E00000000	Avg .500 .333 .308 .278 .217 .192 .267	
Totals	INDIANA	7gs	30	4	8	3	1	1	Ő	1	Ő	Ő	Ő	ŏ	0	Ŏ	9	19	Ő	0	.267	

On base pct. .290 • Slugging pct. .367

### GAME 12 - DALLAS BAPTIST

JOHNSO	)N'S C/	AREER	STAT	S																		
Season	AVG.	GP·GS	AB	R	Н	2 <b>B</b>	3B	HR	RBI	SLG%	BB	HBP	SO	GDP	<b>0B%</b>	SF	SH	SB	PO	Α	Ε	FLD%
2022			McL	ENNAN.																		
2023			McL	.ENNAN	I CC																	
2024	.267	7-7	30	4	8	1	1	0	3	.367	1	0	9	0	.290	0	0	0	19	0	0	1.000
TOTAL	.267	7.7	30	4	8	1	1	0	3	.367	1	0	9	0	.290	0	0	0	19	0	0	1.000



### 33 – WESLEY JORDAN

OF • R/R • 6-3 • 230 • JR. • 1ST YEAR AT BU HIGHLAND VILLAGE, TEXAS (NAVARRO COLLEGE)

### **2024 SEASON HIGHS**

Hits: 2, vs. Oral Roberts (3/3/24) Runs: 2, vs. Oral Roberts (3/3/24) Doubles: 1, vs. Indiana (2/23/24) Triples: N/A Homers: 1, 2x, last vs. Oral Roberts (3/3/24) RBI: 2, vs. Oral Roberts (3/3/24) Walks: 2, vs. Tennessee (2/18/24) Steals: N/A Hitting Streak: 3 games, 3/1/24-present On-Base Streak: 3 games, 3/1/24-present

### **CAREER HIGHS**

Hits: 2, vs. Oral Roberts (3/3/24) Runs: 2, vs. Oral Roberts (3/3/24) Doubles: 1, vs. Indiana (2/23/24) Triples: N/A Homers: 1, 2x, last vs. Oral Roberts (3/3/24) RBI: 2, vs. Oral Roberts (3/3/24) Walks: 2, vs. Tennessee (2/18/24) Steals: N/A Hitting Streak: 3 games, 3/1/24-present On-Base Streak: 3 games, 3/1/24-present

### 2024 GAME-BY-GAME

#### **2024 BAYLOR BASEBALL GAME NOTES**

#### 2024 Baylor Bears Baseball Individual Game-by-Game for Baylor (as of Mar 04, 2024)


#33 Jordan, Wesley - 9 games (All games)

16 17 18 20 23 24 01 02 03	Opponent vs Nebraska vs Oregon vs Tennessee LAMAR INDIANA INDIANA ORAL ROBERTS ORAL ROBERTS ORAL ROBERTS	Pos *of of/ph *of *dh *dh *of *dh *dh ph/dh	AB 4 1 2 3 4 4 4 4 4 2	<b>R</b> 0 1 0 1 0 1 2	H 0 1 0 1 0 1 2	<b>RBI</b> 0 0 1 0 0 0 1 2	2B 0 0 1 0 0 0 0 0	3B 0 0 0 0 0 0 0 0	HR 0 0 0 0 0 0 0 1	BB 0 2 0 0 0 0 0 1 0	SB 0 0 0 0 0 0 0 0 0	CS 0 0 0 0 0 0 0 0 0 0 0	HBP 0 1 0 0 0 0 0 0	SAC 0 0 0 0 0 0 0 0 0 0 0	SF 0 0 0 0 0 0 0 0 0 0	GDP 0 0 0 0 0 0 0 0 0	<b>K</b> 1 0 1 3 2 1 1 0	PO 2 0 0 0 2 0 0 0	A 0 0 0 0 0 0 0 0 0	E 0 0 0 0 0 0 0 0 0	Avg .000 .143 .100 .143 .111 .136 .154 .214
als		7gs	28	6	6	4	1	0	2	3	0	0	1	0	0	1	10	4	0	0	.214

On base pct. .312 • Slugging pct. .464

Date Feb Feb Feb Feb Mar ( Mar ( Mar ( Total

JORDAN	I'S CAF	REER S	TATS																			
Season	AVG.	<b>GP</b> ·GS	AB	R	Η	2B	3B	HR	RBI	SLG%	BB	HBP	SO	GDP	<b>0B</b> %	SF	SH	SB	PO	Α	E	FLD%
2022			NAV	ARRO C	OLLEGE																	
2023			NAV	ARRO C	OLLEGE																	
2024	.214	9-7	28	6	6	1	0	2	4	.464	3	1	10	1	.313	0	0	0	4	0	0	1.000
TOTAL	.214	9·7	28	6	6	1	0	2	4	.464	3	1	10	1	.313	0	0	0	4	0	0	1.000



### 13 – TYRIQ KEMP

INF • L/R • 5-7 • 151 • JR. • 1ST YEAR AT BU Rotterdam, the netherlands (Western Oklahoma CC)

### **2024 SEASON HIGHS**

Hits: 2, vs. Oral Roberts (3/3/24) Runs: 1, vs. Lamar (2/20/24) Doubles: N/A Triples: N/A Homers: N/A RBI: N/A Walks: 1, 2x, last vs. Lamar (2/24/24) Steals: N/A Hitting Streak: 2 games, 2/18/24-2/20/24 On-Base Streak: 2 games, 2/24/24-2/25/24

### **CAREER HIGHS**

Hits: 2, vs. Oral Roberts (3/3/24) Runs: 1, vs. Lamar (2/20/24) Doubles: N/A Triples: N/A Homers: N/A RBI: N/A Walks: 1, 2x, last vs. Lamar (2/24/24) Steals: N/A Hitting Streak: 2 games, 2/18/24-2/20/24 On-Base Streak: 2 games, 2/24/24-2/25/24

KEMP'S	CAREE	R STA	TS																			
Season	AVG.	GP·GS	AB	R	Н	2B	3B	HR	RBI	SLG%	BB	HBP	SO	GDP	<b>0B%</b>	SF	SH	SB	PO	Α	Ε	FLD%
2022			WES	STERN (	OKLAHO	MA CC																
2023			WES	STERN (	OKLAHO	MA CC																
2024	.179	11-9	28	1	5	0	0	0	0	.179	2	0	4	1	.233	0	0	0	13	17	2	.938
TOTAL	.179	11-9	28	1	5	0	0	0	0	.179	2	0	4	1	.233	0	0	0	13	17	2	.938

### 2024 GAME-BY-GAME

#### 2024 Baylor Bears Baseball Individual Game-by-Game for Baylor (as of Mar 04, 2024)

#13 Kemp, Tyriq - 11 games (All games)

Opponent vs Nebraska vs Oregon vs Tennessee LAMAR INDIANA INDIANA INDIANA ABILENE CHRISTIAN ORAL ROBERTS ORAL ROBERTS ORAL ROBERTS	Pos *SS *SS *SS *SS *SS *SS *SS *SS *SS SS	AB 3 3 3 3 2 3 4 0 0 4 28	R 0 0 1 0 0 0 0 0 0 0	H001100025	<b>RBI</b> 0 0 0 0 0 0 0 0 0 0 0 0 0	2B 0 0 0 0 0 0 0 0 0 0 0 0 0 0 0	3B 0 0 0 0 0 0 0 0 0 0 0 0 0 0	HR 0 0 0 0 0 0 0 0 0 0 0 0 0 0 0	BB 0 0 1 0 1 0 0 0 0 0 0 0 2	SB 0 0 0 0 0 0 0 0 0 0 0 0 0 0	CS 0 1 0 0 0 0 0 0 0 0 0 0 1 2	HBP 0 0 0 0 0 0 0 0 0 0 0 0 0	SAC 0 0 0 0 0 0 0 0 0 0 0 0 0	SF 000000000000000000000000000000000000	GDP 0 0 0 0 0 0 0 0 0 0 0 0 1 1 0 0 0 1	<b>K</b> 10110000004	PO 1 3 1 0 1 1 2 1 0 2 13	A 1 2 0 1 2 1 2 1 0 1 6 17	E 0 1 0 0 0 0 0 1 0 0 0 2	Avg .000 .111 .167 .133 .118 .150 .125 .125 .125 .125 .125 .179
	090	20	•	•	•	v	•	v	-	v	-	v	•	•					-	

On base pct. .233 • Slugging pct. .179

Date Feb 16 Feb 17 Feb 18 Feb 20 Feb 23 Feb 24 Feb 25 Feb 28 Mar 01 Mar 02

Mar 03 Totals



### 24 - MASON MARRIOTT

RHP • L/R • 6-0 • 198 • JR. • 3RD YEAR AT BU Tomball, Texas (Tomball HS)

### **2024 SEASON HIGHS**

Starter Innings: 5.2, 2x, last vs. Oral Roberts (3/1/24) Relief Innings: N/A Strikeouts: 10, vs. Nebraska (2/16/24) Scoreless Appearance Streak: N/A

### **CAREER HIGHS**

Starter Innings: 6.0, 2x, last vs. Kansas State (3/18/23) Relief Innings: 2.2, 2x, last vs. Oklahoma State (5/20/22) Strikeouts: 10, vs. Nebraska (2/16/24) Scoreless Appearance Streak: 3 games, 2x, (last: 3/9/22-3/13/22)

### 2024 GAME-BY-GAME

#### 2024 Baylor Bears Baseball Individual Game-by-Game for Baylor (as of Mar 04, 2024)

#24 Marriott, Mason - 1 game (All games)

Date Opponent Feb 16 vs Nebraska Totals	Pos *p 1gs	<b>AB</b> 0	<b>R</b> 0	н 0 0	<b>RBI</b> 0	<b>2B</b> 0	<b>3В</b> 0	<b>н</b> 0	<b>вв</b> 0	<b>SB</b> 0	<b>cs</b> 0	нвр 0 0	<b>SAC</b> 0	<b>SF</b> 0	GDP 0	к 0 0	<b>РО</b> 1	<b>A</b> 0	Е 0	Avg .000 .000
On base pct000 • Slugging pct.	.000																			

#### #24 Marriott, Mason - 3 appearances (All games)

Date Feb 16 Feb 23 Mar 01	Opponent vs Nebraska INDIANA ORAL ROBERTS	GS * *	IP 5.2 2.1 5.2	н 1 7 4	R 1 6 2	<b>ER</b> 1 6	BB 2 3 3	<b>so</b> 10 2 8	2B 0 3 2	3B 0 0 0	HR 0 1 0	<b>WP</b> 1 0	вк 0 0	HBP 0 0 0	IBB 0 0 0	Score 1-4 4-8 11-2	<b>W-L</b> 0-0 0-1 0-1	Sv 0 0	ERA 1.59 7.88 5.27	NP 82 64 96
Totals		3	13.2	12	9	8	8	20	5	0	1	1	0	0	0	16-14	0-1	0	5.27	-

MARRIO	TT'S C	AREE	R STAT	S																		
Season	ERA	W·L	APP-GS	CG	SHO	SV	IP	Н	R	ER	BB	SO	2B	3B	HR	BF	B/AVG	WP	HBP	BK	SFA	SHA
2022	5.96	2-3	18-1	0	0-1	5	25.2	23	18	17	26	22	6	0	3	126	.240	9	3	0	0	1
2023	7.52	1.7	14-14	0	0-0	0	58.2	72	56	49	40	50	16	2	7	290	.306	9	10	1	1	4
2024	5.27	0-1	3-3	0	0-0	0	13.2	12	9	8	8	20	5	0	1	62	.231	1	0	0	2	0
TOTAL	6.80	3-11	35-18	0	0·1	5	98.0	107	83	74	74	92	27	2	11	478	.279	19	13	1	3	5



## <u> 27 – JARED MATHESON</u>

RHP • R/R • 6-1 • 177 • SR. • 2ND YEAR AT BU MONTGOMERY, TEXAS (MCLENNAN CC)

### **2024 SEASON HIGHS**

Starter Innings: 2.0, vs. Tennessee (2/18/24) Relief Innings: N/A Strikeouts: 2, vs. Tennessee (2/18/24) Scoreless Appearance Streak: N/A


### **CAREER HIGHS**

Starter Innings: 7.0, at Tarleton (5/16/23) Relief Innings: 3.1, vs. Youngstown State (3/4/23) Strikeouts: 6, vs. Lamar (5/10/23) Scoreless Appearance Streak: N/A

### 2024 GAME-BY-GAME

#### 2024 Baylor Bears Baseball Individual Game-by-Game for Baylor (as of Mar 04, 2024)

#27 Matheson, Jared - 1 game (All games)



			#2	27 Ma	athe	son,	Jared	- 2 a	ppear	ances	s (All	game	s)							
Date	Opponent	GS	IP	н	R	ER	BB	SO	2B	3B	HR	WP	BK	HBP	IBB	Score	W-L	Sv	ERA	NP
Feb 18	vs Tennessee	*	2.0	1	3	3	3	2	0	0	1	0	0	0	0	5-11	0-0	0	13.50	39
Feb 25	INDIANA	*	1.0	2	3	2	1	1	0	0	1	1	0	0	0	5-15	0-1	0	15.00	28
Totals		2	3.0	3	6	5	4	3	0	0	2	1	0	0	0	10-26	0-1	0	15.00	-

MATHES	SON'S C	ARE	ER STA	TS																		
Season	ERA	W·L	APP-GS	CG	SHO	SV	IP	Н	R	ER	BB	SO	2B	3B	HR	BF	B/AVG	WP	HBP	BK	SFA	SHA
2021					MCI	ENNA	NCC															
2022					MCI	.ENNAI	NCC															
2023	3.89	1-1	15-8	0	0-0	0	39.1	40	20	17	24	41	7	1	0	184	.267	7	6	0	3	1
2024	15.00	0-1	2-2	0	0-0	0	3.0	3	6	5	4	3	0	0	2	16	.250	1	0	0	0	0
TOTAL	4.68	1.2	17.10	0	0-0	0	42.1	43	26	22	28	44	7	1	2	200	.265	8	6	0	3	1



### 35 — COLLIN MCKINNEY RHP • R/R • 6-5 • 224 • R-FR. • 2ND YEAR AT BU NASSAU BAY, TEXAS (CLEAR CREEK HS)

### **2024 SEASON HIGHS**

Starter Innings: 5.0, vs. Oral Roberts (3/2/24) Relief Innings: N/A Strikeouts: 5, vs. Oregon (2/17/24) Scoreless Appearance Streak: N/A


### **CAREER HIGHS**

Starter Innings: 5.0, vs. Oral Roberts (3/2/24) Relief Innings: N/A Strikeouts: 5, vs. Oregon (2/17/24) Scoreless Appearance Streak: N/A


### 2024 GAME-BY-GAME

#### 2024 Baylor Bears Baseball Individual Game-by-Game for Baylor (as of Mar 04, 2024)

#35 McKinney, Collin - 3 appearances (All games)



McKINN	EY'S C/	AREE	R STAT	S																		
Season	ERA	W·L	APP-GS	CG	SHO	SV	IP	Η	R	ER	BB	SO	2B	3B	HR	BF	B/AVG	WP	HBP	BK	SFA	SHA
2023				DI	D NOT PL	AY.																
2024	6.08	1-1	3-3	0	0-0	0	13.1	14	9	9	5	12	1	0	3	59	.264	0	1	0	0	0
TOTAL	6.08	1.1	3.3	0	0-0	0	13.1	14	9	9	5	12	1	0	3	59	.264	0	1	0	0	0



### **11 – WILL PENDERGRASS**

INF • R/R • 6·2 • 216 • R·JR. • 2ND YEAR AT BU MISSOURI CITY, TEXAS (CISCO CC)

### **2024 SEASON HIGHS**

Hits: 3, vs. Oral Roberts (3/2/24) Runs: 1, 4x, last vs. Oral Roberts (3/3/24) Doubles: 2, vs. Oral Roberts (3/1/24) Triples: N/A Homers: 1, vs. Oral Roberts (3/3/24) RBI: 3, vs. Oral Roberts (3/2/24) Walks: 1, vs. Lamar (2/20/24) Steals: N/A Hitting Streak: 6 games, 2/23/24-present On-Base Streak: 7 games, 2/20/24-present

### CAREER HIGHS \*AT HOUSTON

Hits: 3, 2x, last vs. Oral Roberts (3/2/24) Runs: 2, 7x, last vs. Youngstown State (3/4/23) Doubles: 2, 2x, last vs. Oral Roberts (3/1/24) Triples: 1, vs. Texas (3/6/21)\* Homers: 2, at Texas A&M-CC (2/27/21)\* RBI: 4, vs. USF (4/24/21)\* Walks: 1, 11x, last vs. Lamar (2/20/24) Steals: 1, at Texas State (3/12/21)\* Hitting Streak: 8 games, 3/20/21-4/2/21\* On-Base Streak: 11 games, 314/21-4/2/21\*

### 2024 GAME-BY-GAME


#### 2024 Baylor Bears Baseball Individual Game-by-Game for Baylor (as of Mar 04, 2024)

#11 Pendergrass, Will - 10 games (All games)

Date           Feb 16           Feb 17           Feb 18           Feb 20           Feb 23           Feb 24           Feb 25           Mar 01           Mar 03           Totals	Opponent vs Oregon vs Oregon LAMAR INDIANA INDIANA INDIANA ORAL ROBERTS ORAL ROBERTS ORAL ROBERTS	Pos *1b *1b ph *1b *1b ph/1b *1b *1b *1b *1b 8gs	AB 4 1 2 4 4 3 5 5 4 36	R 0 0 1 1 0 0 1 0	H 100021 1231 11	<b>RBI</b> 0 0 1 1 1 3 1 7	<b>2B</b> 0 0 1 0 2 1 0 4	3B 0 0 0 0 0 0 0 0 0 0 0 0	HR 0 0 0 0 0 0 0 0 0 1	BB 0 0 1 0 0 0 0 0 0 0	SB 0 0 0 0 0 0 0 0 0 0 0 0 0	CS 0 0 0 0 0 0 0 0 0 0 0 0 0 0 0 0	HBP 0 0 1 0 0 0 0 0 0 0 1 2	SAC 0 0 0 0 0 0 0 0 0 0 0 0	SF 0 0 0 0 0 0 0 0 0 0 0 0 0	GDP 1 0 0 0 0 0 0 0 0 0 0 1	<b>K</b> 02020121019	PO 4 8 0 6 7 7 1 6 7 52	A 20000110116	E 0 0 0 0 0 0 0 0 0 0	Avg .250 .125 .111 .200 .211 .227 .259 .312 .306 .306
lotais		ags	30	4		1	4	U	1		U	U	2	U	U	1	9	52	ю	1	.300

On base pct. .359 • Slugging pct. .500

PENDER	GRASS	S' CARE	ER S	TATS		*AT H	IOUSTO	DN														
Season	AVG.	GP·GS	AB	R	H	2B	3B	HR	RBI	SLG%	BB	HBP	SO	GDP	<b>0B%</b>	SF	SH	SB	PO	Α	E	FLD%
2021*	.237	52-49	177	25	42	4	1	6	21	.373	6	9	49	3	.295	1	1	1	120	59	11	.942
2022					(	CISCO CO	;															
2023	.250	15-10	44	7	11	3	0	1	6	.386	4	1	10	0	.327	0	2	0	27	9	0	1.000
2024	.306	10-8	36	4	11	4	0	1	7	.500	1	2	9	1	.359	0	0	0	52	6	1	.983
TOTAL	.249	77.67	257	36	64	11	1	8	34	.393	11	12	68	4	.310	1	3	1	199	74	12	.958



89 – RJ RUAIS LHP/OF • L/L • 6-2 • 207 • FR. • 1ST YEAR AT BU **CELINA, TEXAS (CELINA HS)** 

### 2024 SEASON HIGHS

Starter Innings: 1.2, vs. Abilene Christian (2/28/24) Relief Innings: 3.0, vs. Indiana (2/23/24) Strikeouts: 3, 2x, last vs. Abilene Christian (2/28/24) Scoreless Appearance Streak: N/A

### **CAREER HIGHS**

Starter Innings: 1.2, vs. Abilene Christian (2/28/24) Relief Innings: 3.0, vs. Indiana (2/23/24) Strikeouts: 3, 2x, last vs. Abilene Christian (2/28/24) Scoreless Appearance Streak: N/A

### 2024 GAME-BY-GAME

# 2024 Baylor Bears Baseball Individual Game-by-Game for Baylor (as of Mar 04, 2024)

#89 Ruais, RJ - 1 game (All games)

Date Feb 23	Opponent INDIANA	Pos p	<b>AB</b> 0	<b>R</b> 0	н 0	<b>RBI</b> 0	<b>2B</b> 0	<b>зв</b> 0	hr 0	<b>вв</b> 0	<b>SB</b> 0	cs 0	<b>нвр</b> 0	sac 0	SF 0	GDP 0	<b>к</b> 0	<b>РО</b> 1	<b>A</b> 0	E 0	Avg .000
Totals		0gs	0	0	0	0	0	0	0	0	0	0	0	0	0	0	0	1	0	0	.000
On base r	net 000 • Slugging net 1	000																			

### On base pct. .000 • Slugging pct. .000

#### #89 Ruais, RJ - 4 appearances (All games)

Date Feb 18	Opponent	GS	1P	H	R	ER	BB	SO 1	2B	3B	HR	WP	BK	HBP	IBB	Score	<b>W-L</b> 0-0	Sv	<b>ERA</b> 0.00	<b>NР</b> 29
	VS TEIIIIESSEE		1.1	ų	ų	Ų	4		U	Ŭ,	U U	U U	U U	U U	U U	0-11		U U		
Feb 23	INDIANA		3.0	4	1	1	1	3	- 2	0	0	0	0	0	0	4-8	0-0	0	2.08	48
Feb 28	ABILENE CHRISTIAN	*	1.2	4	2	1	1	3	0	0	0	1	0	0	0	4-6	0-0	0	3.00	38
Mar 03	ORAL ROBERTS		1.0	0	0	0	0	0	0	0	0	0	0	0	0	11-7	0-0	0	2.57	8
Totals		1	7.0	8	3	2	4	7	2	0	0	1	0	0	0	24-32	0-0	0	2.57	-

RUAIS' (	CAREER	STA	TS																			
Season	ERA	W-L	APP-GS	CG	SHO	SV	IP	Н	R	ER	BB	SO	2B	3B	HR	BF	B/AVG	WP	HBP	BK	SFA	SHA
2024	2.57	0-0	4-1	0	0-0	0	7.0	8	3	2	4	7	2	0	0	31	.308	1	0	0	0	1
TOTAL	2.57	0-0	4-1	0	0-0	0	7.0	8	3	2	4	7	2	0	0	31	.308	1	0	0	0	1



### <u>14 – STEPHEN SEPULVEDA</u>

RHP • R/R • 5-11 • 195 • FR. • 1ST YEAR AT BU EL PASO, TEXAS (AMERICAS HS)

### **2024 SEASON HIGHS**

Starter Innings: N/A Relief Innings: 2.2, vs. Indiana (2/23/24) Strikeouts: 2, vs. Lamar (2/20/24) Scoreless Appearance Streak: 3 games, 2/20/24-2/28/24

### **CAREER HIGHS**

Starter Innings: N/A Relief Innings: 2.2, vs. Indiana (2/23/24) Strikeouts: 2, vs. Lamar (2/20/24) Scoreless Appearance Streak: 3 games, 2/20/24-2/28/24

### 2024 GAME-BY-GAME

#### 2024 Baylor Bears Baseball Individual Game-by-Game for Baylor (as of Mar 04, 2024)

#14 Sepulveda, Stephen - 1 game (All games)

Date	Opponent	Pos	<b>АВ</b>	<b>R</b>	н	<b>RBI</b>	<b>2B</b>	3B	hr	<b>BB</b>	<b>SB</b>	cs	<b>нвр</b>	sac	SF	GDP	<b>к</b>	<b>РО</b>	<b>A</b>	Е	Avg
Feb 23	INDIANA	p	0	0	0	0	0	0	0	0	0	0	0	0	0	0	0	0	0	1	.000
Totals		Ogs	0	0	0	0	0	0	0	0	0	0	0	0	0	0	0	0	0	1	.000

### On base pct. .000 • Slugging pct. .000

#### #14 Sepulveda, Stephen - 5 appearances (All games)

Date	Opponent	GS	IP	н	R	ER	BB	SO	2B	3B	HR	WP	BK	HBP	IBB	Score	W-L	Sv	ERA	NP
Feb 16	vs Nebraska		1.1	3	2	2	2	1	1	0	1	2	0	0	0	1-4	0-0	0	13.50	35
Feb 20	LAMAR		1.1	0	0	0	0	2	0	0	0	0	0	0	0	11-5	0-0	0	6.75	16
Feb 23	INDIANA		2.2	0	0	0	1	1	0	0	0	0	0	0	0	4-8	0-0	0	3.38	28
Feb 28	ABILENE CHRISTIAN		1.2	0	0	0	1	1	0	0	0	0	0	0	0	4-6	0-0	0	2.57	32
Mar 03	ORAL ROBERTS		1.2	2	1	1	2	1	0	0	0	0	0	0	0	11-7	1-0	0	3.12	46
Totals		0	8.2	5	3	3	6	6	1	0	1	2	0	0	0	31-30	1-0	0	3.12	-

SEPULV	EDA'S (	CARE	ER STA	TS																		
Season	ERA	W-L	APP-GS	CG	SHO	SV	IP	Н	R	ER	BB	SO	2B	3B	HR	BF	B/AVG	WP	HBP	BK	SFA	SHA
2024	3.12	1.0	5-0	0	0-0	0	8.2	5	3	3	6	6	1	0	1	37	.161	2	0	0	0	0
TOTAL	3.12	1.0	5.0	0	0-0	0	8.2	5	3	3	6	6	1	0	1	37	.161	2	0	0	0	0



### 1 – HUNTER TEPLANSZKY

INF • S/R • 6-3 • 198 • JR. • 2ND YEAR AT BU FLOWER MOUND, TEXAS (TCU)

### **2024 SEASON HIGHS**

Hits: 3, vs. Oral Roberts (3/1/24) Runs: 2, 2x, last vs. Oral Roberts (3/2/24) Doubles: 1, 2x, last vs. Oral Roberts (3/3/24) Triples: N/A Homers: 1, vs. Lamar (2/20/24) RBI: 3, vs. Oral Roberts (3/1/24) Walks: 2, vs. Tennessee (2/18/24) Steals: N/A Hitting Streak: 4 games, 2/20/24-2/25/24 On-Base Streak: 7 games, 2/16/24-2/25/24

### **CAREER HIGHS**

Hits: 4, vs. Abilene Christian (3/28/23) Runs: 3, 2x, last vs. CSU Bakersfield (5/19/23) Doubles: 2, vs. Texas (4/14/23) Triples: 1, 2x, last vs. Sam Houston (3/21/23) Homers: 2, at Oklahoma State (3/25/23) RBI: 3, 3x, last vs. Oral Roberts (3/1/24) Walks: 2, 3x, last vs. Tennessee (2/18/24) Steals: 1, 3x, last at Oklahoma State (3/25/23) Hitting Streak: 13 games, 3/28/23-4/18/23 On-Base Streak: 25 games, 3/4/23-4/18/23

### 2024 GAME-BY-GAME

#### 2024 Baylor Bears Baseball Individual Game-by-Game for Baylor (as of Mar 04, 2024)

#1 Teplanszky, Hunter - 11 games (All games)

Date Feb 16 Feb 17 Feb 20 Feb 23 Feb 24 Feb 25 Feb 28 Mar 01 Mar 02 Mar 03 Totals	Opponent vs Nebraska vs Oregon vs Tennessee LAMAR INDIANA INDIANA INDIANA ABILENE CHRISTIAN ORAL ROBERTS ORAL ROBERTS ORAL ROBERTS	Pos *3b *3b/ss *3b/ss *3b *3b *3b *3b *3b *ss/3b *3b *3b *3b	AB 4 5 3 4 4 4 5 5 3 5 46	R 0 1 2 0 1 0 1 2 1 8	H 1 0 2 2 1 2 0 3 2 1 5	<b>RBI</b> 0 1 0 1 0 0 3 1 1 8	2B 0 0 0 0 0 0 0 0 0 1 0 1 2	3B 0 0 0 0 0 0 0 0 0 0 0 0 0	HR 0 0 1 0 0 0 0 0 0 0	BB 0 2 0 1 0 0 0 0 0 1 0 4	SB 0 0 0 0 0 0 0 0 0 0 0 0 0	CS 0 0 0 0 0 0 0 0 0 0 0 0 0 0 0	HBP 0 0 1 0 0 0 0 0 0 0 0	SAC 0 0 0 0 0 0 0 0 0 0 0 0 0 0	SF 0 0 0 0 0 0 0 0 0 1 0	GDP 0 1 0 0 0 0 0 0 0 0 0 0 0	к 1211 1205 102 16	PO 0 1 0 2 0 0 1 0 1 3 8	A 31 21 24 12 41 22 42 24	E00000100012	Avg .250 .222 .167 .300 .292 .321 .273 .316 .341 .326 .326
lotals		11gs	46	8	15	8	2	0	1	4	0	0	1	0	1	1	16	8	24	2	.326

On base pct. .385 • Slugging pct. .435

TEPLAN	SZKY'	S CARE	ER ST	TATS		*AT T	CU															
Season	AVG.	GP·GS	AB	R	H	2B	3B	HR	RBI	SLG%	BB	HBP	SO	GDP	<b>0B%</b>	SF	SH	SB	PO	Α	E	FLD%
2022*	.167	14-4	18	1	3	1	0	0	2	.222	2	1	7	1	.286	0	0	0	6	7	0	1.000
2023	.308	47-46	172	34	53	10	2	6	34	.500	20	11	39	6	.406	4	3	3	20	67	13	.870
2024	.326	11-11	46	8	15	2	0	1	8	.435	4	1	16	1	.385	1	0	0	8	24	2	.941
TOTAL	.301	72-61	236	43	71	13	2	7	44	.462	26	13	62	8	.393	5	3	3	34	98	15	.898

### #5 Altman, Daniel - 5 games (All games)

Date Feb 25 Feb 28 Mar 01 Mar 02	Opponent INDIANA ABILENE CHRISTIAN ORAL ROBERTS ORAL ROBERTS	Pos *2b ph/2b *2b *2b/of	<b>AB</b> 2 1 4 3	<b>R</b> 0 1	H 1 2 0	<b>RBI</b> 1 1 0	<b>2B</b> 0 1	<b>3B</b> 0 0 0 0	HR 0 0 0	<b>BB</b> 0 0 1	<b>SB</b> 0 0 0	<b>cs</b> 0 0 0	HBP 0 0 0	<b>SAC</b> 0 0	<b>SF</b> 0 0 0	<b>GDP</b> 0 0 0	<b>K</b> 1 1 1	<b>PO</b> 1 0 0	A 2 0 3 0	E 1 0 0	Avg .500 .667 .571 .400
Mar 03	ORAL ROBERTS	*of	5	2	- 3	0	0	0	0	0	0	0	0	0	0	0	0	3	1	0	.467
Totals		4gs	15	4	7	3	1	0	0	1	0	Ó	0	1	Ó	Ő	3	10	6	1	.467

On base pct. .500 • Slugging pct. .533

### #4 Andrade, Kobe - 1 game (All games)

Date	Opponent	Pos	AB	R	н	RBI	2B	3B	HR	BB	SB	cs	HBP	SAC	SF	GDP	к	PO	Α	Е	Avg
Feb 28	ABILENE CHRISTIAN	р	0	0	0	0	0	0	0	0	0	0	0	0	0	0	0	1	0	0	.00Ō
Totals		0gs	0	0	0	0	0	0	0	0	0	0	0	0	0	0	0	1	0	0	.000

On base pct. .000 • Slugging pct. .000

### #4 Andrade, Kobe - 4 appearances (All games)

Date	Opponent	GS	IP	н	R	ER	BB	SO	2B	3B	HR	WP	BK	HBP	IBB	Score	W-L	Sv	ERA	NP
Feb 18	vs Tennessee		1.2	3	5	3	1	2	0	1	0	0	0	0	0	5-11	0-1	0	16.20	36
Feb 24	INDIANA		0.2	1	0	0	0	1	1	0	0	0	0	0	0	1-6	0-1	0	11.57	18
Feb 25	INDIANA		0.1	1	0	0	0	1	0	0	0	1	0	0	0	5-15	0-1	0	10.12	11
Feb 28	ABILENE CHRISTIAN		0.2	1	1	1	0	0	1	0	0	0	0	0	0	4-6	0-2	0	10.80	11
Totals		Ō	3.1	6	6	4	1	4	2	1	0	1	0	0	0	15-38	0-2	0	10.80	-

### #32 Bergman, Caleb - 8 games (All games)

Date Feb 17	<b>Opponent</b> vs Oregon	Pos Of	<b>AB</b> 0	<b>R</b> 0	н 0	rbi 0	<b>2B</b> 0	<b>3B</b> 0	hr 0	<b>вв</b> 0	<b>SB</b> 0	<b>cs</b> 0	<b>нвр</b> 0	sac 0	SF 0	GDP 0	<b>K</b> 0	<b>РО</b> 0	<b>A</b> 0	Е 0	<b>Avg</b> .000
Feb 18	vs Tennessee	pr/of	0	0	0	0	0	0	0	0	0	0	0	0	0	0	0	0	0	0	.000
Feb 20	LAMAR	pr/of	0	0	0	0	0	0	0	0	0	0	0	0	0	0	0	0	0	0	.000
Feb 24	INDIANA	of	0	0	0	0	0	0	0	0	0	0	0	0	0	0	0	0	0	0	.000
Feb 25	INDIANA	of	1	0	0	0	0	0	0	0	0	0	0	0	0	0	0	0	0	0	.000
Feb 28	ABILENE CHRISTIAN	*of	1	1	0	0	0	0	0	3	1	0	0	0	0	0	0	1	0	0	.000
Mar 01	ORAL ROBERTS	*of	4	2	2	0	0	0	0	0	1	0	0	0	0	0	0	2	0	0	.333
Mar 02	ORAL ROBERTS	*of	2	0	1	0	0	0	0	0	0	0	0	1	0	0	0	2	0	0	.375
Totals		3gs	8	3	3	0	0	0	0	3	2	0	0	1	0	0	0	5	0	0	.375

On base pct. .545 • Slugging pct. .375

### #2 Brzozowski, Gavin - 1 game (All games)

<b>Date</b>	<b>Opponent</b>	Pos	<b>АВ</b>	<b>R</b>	н	<b>RBI</b>	<b>2B</b>	<b>3В</b>	hr	<b>вв</b>	<b>SB</b>	cs	<b>нвр</b>	sac	SF	GDP	<b>K</b>	<b>РО</b>	<b>A</b>	Е	<b>Avg</b>
Feb 17	vs Oregon	*0f	2	0	1	1	0	0	0	1	0	0	0	0	0	0	0	1	0	1	.500
Totals		1gs	2	0	1	1	0	0	0	1	0	0	0	0	0	0	0	1	0	1	.500

On base pct. .667 • Slugging pct. .500

### #15 Buchanan, Brayden - 6 games (All games)

Date	Opponent	Pos	AB	R	H	RBI	2B	3B	HR	BB	SB	CS	HBP	SAC	SF	GDP	K	PO	Α	E	Avg
Feb 18	vs Tennessee	*1b/c	- 3	0	1	0	0	0	0	1	1	0	0	0	0	0	2	5	0	0	.333
Feb 20	LAMAR	С	0	0	0	0	0	0	0	1	0	0	0	0	0	0	0	5	1	0	.333
Feb 23	INDIANA	ph/c	1	0	0	0	0	0	0	0	0	0	0	0	0	0	1	2	0	0	.250
Feb 24	INDIANA	ph/dh	2	0	0	0	0	0	0	0	0	0	0	0	0	0	0	0	0	0	.167
Feb 25	INDIANA	*ḋh	3	1	0	0	0	0	0	1	0	0	0	0	0	0	1	0	0	0	.111
Feb 28	ABILENE CHRISTIAN	*dh	4	1	1	0	0	0	0	1	0	0	0	0	0	0	2	0	0	0	.154
Totals		3gs	13	2	2	0	0	0	0	4	1	0	0	0	0	0	6	12	1	0	.154

On base pct. .353 • Slugging pct. .154

#### #28 Elizondo, Jackson - 3 appearances (All games)

Date Feb 17 Feb 20 <u>Feb 25</u> Totals	Opponent vs Oregon LAMAR INDIANA	<b>GS</b>	IP 2.0 0.2 0.0 2.2	H 5 3 0 8	R 3 1 7	<b>ER</b> 2 3 1 6	<b>BB</b> 0 1 0	<b>so</b> 3 1 0 4	2B 2 1 0 3	3B 0 0 0	HR 0 2 0 2	WP 0 0 0	вк 0 0 0	HBP 0 1 1	IBB 0 0 0	Score 4-7 11-5 5-15 20-27		<b>V-L</b> )-1 )-1 )-1	Sv 0 0 0	ERA 9.00 16.88 20.25 20.25	NP 30 27 3 -
				#52	Flet	cher,	, Kac	le - 7 g	Jame	s (Al	game	es)									
Date Feb 18 Feb 24 Feb 25 Feb 28 Mar 01 Mar 02 <u>Mar 03</u> Totals	Opponent vs Tennessee INDIANA INDIANA ABILENE CHRISTIAN ORAL ROBERTS ORAL ROBERTS ORAL ROBERTS	Pos ph ph *of *of *of 5gs 353	AB 0 1 3 4 4 2 3 17	R 0 0 1 0 1 2	н 0 1 1 0 2 5	RBI 0 1 0 2 0 1 4		3B         3B           0         0           0         0           0         0           0         0           0         0           0         0           0         0           0         0           0         0           1         0	HR 0 0 0 0 0 0 0	BB 1 0 1 0 1 1 4	<b>SB</b> 0 0 0 0 0 0 0	<b>cs</b> 0 0 0 1 0 1 0	HBP 0 0 0 0 1 0 1	<b>SAC</b> 0 0 0 0 0 0 0 0	SF 0 1 0 0 0 1	GDP 0 0 0 0 0 0 1 1	<b>K</b> 0 1 2 1 1 0 6	<b>PO</b> 0 1 0 3 1 3 8	A 0 0 0 0 0 0 0	E 0 0 0 0 0 0 0	Avg .000 .250 .250 .250 .214 .294 .294

On base pct. .435 • Slugging pct. .353

#### #44 Glatch, Will - 2 appearances (All games)

Date	Opponent	GS	IP	н	R	ER	BB	SO	2B	3B	HR	WP	BK	HBP	IBB	Score	W-L	Sv	ERA	NP
Feb 18	vs Tennessee		0.1	4	1	1	1	1	1	0	1	0	0	0	0	5-11	0-0	0	27.00	18
Feb 25	INDIANA		0.0	2	4	4	1	0	0	0	1	0	0	1	0	5-15	0-0	0 '	135.00	22
Totals		0	0.1	6	5	5	2	1	1	0	2	0	0	1	0	10-26	0-0	0	135.00	-

### #12 Green, Mason - 4 appearances (All games)

Date	Opponent	GS	IP	н	R	ER	BB	SO	2B	3B	HR	WP	BK	HBP	IBB	Score	W-L	Sv	ERA	NP
Feb 18	vs Tennessee		2.0	1	1	1	1	1	1	0	0	1	0	0	0	5-11	0-0	0	4.50	27
Feb 24	INDIANA		1.2	4	2	2	1	2	0	0	0	0	0	0	0	1-6	0-0	0	7.36	27
Feb 28	ABILENE CHRISTIAN		2.0	0	0	0	2	3	0	0	0	0	0	0	0	4-6	0-0	0	4.76	31
Mar 03	ORAL ROBERTS		3.0	5	2	2	1	3	0	0	0	1	0	0	0	11-7	0-0	0	5.19	50
Totals		0	82	10	5	5	5	9	1	0	0	2	0	0	0	21-30	0-0	0	5 19	-

### #41 Johnson, Jack - 4 games (All games)

Date	Opponent	Pos	AB	R	н	RBI	2B	3B	HR	BB	SB	CS	HBP	SAC	SF	GDP	к	PO	Α	Е	Avg
Feb 17	vs Oregon	3b	0	0	0	0	0	0	0	0	0	0	0	0	0	0	0	0	0	0	.00Ō
Feb 18	vs Tennessee	3b	0	0	0	0	0	0	0	0	0	0	0	0	0	0	0	0	2	0	.000
Feb 23	INDIANA	3b	1	0	0	0	0	0	0	0	0	0	0	0	0	0	1	0	0	0	.000
Feb 25	INDIANA	ph	0	0	0	0	0	0	0	1	0	0	0	0	0	0	0	0	0	0	.000
Totals		0ġs	1	0	0	0	0	0	0	1	0	0	0	0	0	0	1	0	2	0	.000

On base pct. .500 • Slugging pct. .000

#### #54 Leach, Drew - 2 games (All games)

Date	Opponent	Pos	AB	R	н	RBI	2B	3B	HR	BB	SB	CS	HBP	SAC	SF	GDP	к	РО	Α	Е	Avg
Feb 23	INDIANA	р	0	0	0	0	0	0	0	0	0	0	0	0	0	0	0	0	1	0	.00Ō
<u>Mar 03</u>	ORAL ROBERTS	p	0	0	0	0	0	0	0	0	0	0	0	0	0	0	0	1	0	0	.000
Totals		0ġs	0	0	0	0	0	0	0	0	0	0	0	0	0	0	0	1	1	0	.000

On base pct. .000 • Slugging pct. .000

#### #54 Leach, Drew - 5 appearances (All games)

Date Feb 18	<b>Opponent</b> vs Tennessee	GS	<b>IР</b> 0.1	н 0	<b>R</b> 0	er 0	<b>BB</b> 0	<b>so</b> 0	<b>2B</b> 0	<b>3В</b> 0	hr 0	<b>WP</b> 0	<b>вк</b> 0	HBP 0	<b>івв</b> 0	<b>Score</b> 5-11	<b>W-L</b> 0-0	<b>Sv</b> 0	<b>ERA</b> 0.00	NP 2
Feb 20	LAMAR		2.2	0	0	0	1	3	0	0	0	0	0	0	0	11-5	1-0	0	0.00	27
Feb 23	INDIANA		1.0	2	1	1	0	2	0	0	0	1	0	0	0	4-8	1-0	0	2.25	25
Feb 28	ABILENE CHRISTIAN		2.0	1	0	0	1	3	0	0	0	0	0	1	0	4-6	1-0	0	1.50	32
<u>Mar 03</u>	ORAL ROBERTS		2.1	0	2	2	2	3	0	0	0	0	0	1	0	11-7	1-0	0	3.24	34
Totals		0	8.1	3	3	3	4	11	0	0	0	1	0	2	0	35-37	1-0	0	3.24	-

### #0 Martinez, Ryan - 1 game (All games)

Date	Opponent	Pos	AB	R	Н	RBI	2B	3B	HR	BB	SB	CS	HBP	SAC	SF	GDP	κ	PO	Α	Е	Avg
Feb 25	INDIANA	ph	0	1	0	0	0	0	0	1	0	0	0	0	0	0	0	0	0	0	.00Ŏ
Totals		0gs	0	1	0	0	0	0	0	1	0	0	0	0	0	0	0	0	0	0	.000

On base pct. 1.000 • Slugging pct. .000

#### #16 Mazoch, Zach - 5 games (All games)

Date Feb 17	<b>Opponent</b> vs Oregon	Pos ph	<b>AB</b> 0	<b>R</b> 0	Н 0	RBI 0	<b>2B</b>	3B 0	HR 0	<b>BB</b> ()	SB 0	cs 0	HBP 1	SAC	SF 0	GDP 0	<b>K</b> 0	<b>PO</b> 0	<b>A</b> 0	Е 0	<b>Avg</b> .000
Feb 20	LAMAR	ph/dh	Ž	Ŏ	Ŏ	Ŏ	Ŏ	Ŏ	Ŏ	Ŏ	Ŏ	Ŏ	Ó	Ŏ	Ŏ	Ĭ	Ŏ	Ŏ	Ŏ	Ŏ	.000
Feb 24	INDIANA	*ḋh	1	0	0	0	0	0	0	1	0	0	0	0	0	0	0	0	0	0	.000
Feb 25	INDIANA	*с	1	1	0	0	0	0	0	1	0	0	0	0	0	0	1	4	1	0	.000
Mar 03	ORAL ROBERTS	*dh	3	0	2	3	0	0	0	0	0	1	0	0	0	0	1	0	0	0	.286
Totals		3gs	7	1	2	3	0	0	0	2	0	1	1	0	0	1	2	4	1	0	.286

On base pct. .500 • Slugging pct. .286

#### #18 Petrowski, Andrew - 4 appearances (All games)

Date	Opponent	GS	IP	н	R	ER	BB	SO	2B	3B	HR	WP	BK	HBP	IBB	Score	W-L	Sv	ERA	NP
Feb 17	vs Oregon		1.0	0	0	0	0	1	0	0	0	0	0	0	0	4-7	0-0	0	0.00	13
Feb 20	LAMAŘ		1.0	1	1	1	3	1	0	0	0	0	0	0	0	11-5	0-0	0	4.50	33
Feb 24	INDIANA		1.2	1	1	1	1	1	0	0	0	0	0	0	0	1-6	0-0	0	4.91	27
Feb 28	ABILENE CHRISTIAN		0.1	1	2	2	2	0	0	0	0	0	0	0	0	4-6	0-0	0	9.00	20
Totals		0	4.0	3	4	4	6	3	0	0	0	0	0	0	0	20-24	0-0	0	9.00	-

### #6 Posey, Cole - 6 games (All games)

Date Feb 17	<b>Opponent</b> vs Oregon	Pos ph	<b>AB</b> 0	<b>R</b> 0	н 0	<b>RBI</b> 0	<b>2B</b> 0	<b>3В</b> 0	hr 0	<b>вв</b> 0	<b>SB</b> 0	<b>cs</b> 0	<b>нвр</b> 0	sac 0	SF 0	GDP 0	<b>к</b> 0	<b>РО</b> 0	<b>A</b> 0	Е 0	<b>Avg</b> .000
Feb 18	vs Tennessee	2b	1	Ó	0	Ó	Ó	Ó	0	Ó	Ó	Ó	Ó	Ó	Ó	Ó	1	2	Ó	0	.000
Feb 23	INDIANA	of	3	0	1	1	0	0	0	1	0	0	0	0	0	0	0	1	0	0	.250
Feb 24	INDIANA	2b	1	0	0	0	0	0	0	0	0	0	0	0	0	0	0	0	0	0	.200
Feb 25	INDIANA	ph/2b	2	0	0	0	0	0	0	0	0	0	0	0	0	0	1	1	Q	0	.143
Feb 28	ABILENE CHRISTIAN	*2b	3	0	0	0	0	0	0	0	0	0	1	0	0	0	0	3	1	1	.100
Totals		1gs	10	0	1	1	0	0	0	1	0	0	1	0	0	0	2	7	1	1	.100

On base pct. .250 • Slugging pct. .100

#### #9 Simmons, Hunter - 5 games (All games)

Date Feb 16	<b>Opponent</b> vs Nebraska	Pos *dh	<b>AB</b>	<b>R</b> 0	н 1	RBI 1	<b>2B</b> 1	<b>3В</b> 0	hr 0	<b>BB</b> 0	<b>SB</b> 0	<b>cs</b> 0	<b>нвр</b> 0	sac 0	SF 0	GDP 0	<b>к</b> 0	<b>PO</b> 0	<b>A</b> 0	Е 0	<b>Avg</b> .250
Feb 17 Feb 18	vs Oregon	*dh	5	1	2	0	0	1	0	0	0	0	0	0	0	0	3	0	0	0	.333
Feb 18 Feb 20	vs Tennessee LAMAR	*dh *of	4	1	2	4	0	0	1	1	0	0	Ő	0	0	0	1	3	0	1	.308 .353
Feb 23	INDIANA	*of	Ö	Ò	ō	Ö	Ŏ	Ŏ	Ò	Ò	Ŏ	Ŏ	Ŏ	Ŏ	Ŏ	Ŏ	Ò	1	Ŏ	Ò	.353
Totals		5gs	17	3	6	6	2	1	1	2	0	0	0	0	0	0	5	4	0	1	.353

On base pct. .421 • Slugging pct. .765

### #51 Stasio, Cole - 1 appearance (All games)

Date <u>Mar 03</u> Totals	Opponent ORAL ROBERTS	<b>GS</b> 1	<b>IР</b> 1.0 1.0	н 3 3	<b>R</b> E 2 2	E <b>R BB</b> 2020	<b>so</b> 0 0	<b>2B</b> 0	3B 0 0	<b>HR</b> 0	<b>WP</b> 0	<b>вк</b> 0 0	нвр 1 1	<b>IBB</b> 0	Score 11-7 11-7	<b>W-L</b> 0-0 0-0	<b>Sv</b> 0 0	<b>ERA</b> 18.00 18.00	<b>NP</b> 19 -
			#	#34 V	Vilker	son, Ja	ickson	- 1 ga	me (/	All ga	mes)								
Date <u>Feb 25</u> Totals	Opponent INDIANA	Pos p Ogs	<b>AB</b> 0 0	<b>R</b> 0	н 0 0	<b>RBI</b> 0	2B 3B 0 0 0 0	0	<b>BB</b> 0	<b>SB</b> 0	<b>cs</b> 0	нвр 0 0	<b>SAC</b> 0	<b>SF</b> 0	<b>GDP</b> 0	к ро 0 1 0 1	<b>A</b> 0	Е 0 0	<b>Avg</b> .000 .000
On base	pct000 • Slugging pct.	.000																	
			#34	Wilk	erson	, Jacks	son - 1	appea	aranc	e (All	gam	es)							
Date <u>Feb 25</u> Totals	Opponent INDIANA	<b>GS</b> 0	<b>IР</b> 1.0 1.0	H 1 1	<b>R</b> E 0	<b>R BB</b> 0 0 0 0	<b>so</b> 0 0	<b>2B</b> 0	3B 0 0	HR 0 0	<b>WP</b> 0	<b>вк</b> 0 0	<b>нвр</b> 0 0	<b>IBB</b> 0	Score 5-15 5-15	<b>W-L</b> 0-0 0-0	<b>Sv</b> 0	ERA 0.00 0.00	NP 14 -
				#20	Woma	ack, Cł	nase - 2	game	es (A	ll garr	nes)								
Date Mar 02 Mar 03	Opponent ORAL ROBERTS ORAL ROBERTS	Pos 2b *2b	<b>AB</b> 0		н 0	RBI 0	2B 3E	HR 0	<b>вв</b> 1	<b>SB</b> 0	<b>cs</b> 0	<b>нвр</b> 0	sac 0	SF 0	GDP 0	к ро 0 0	<b>A</b> 2	Е 0	Avg .000 .000

On base pct. .333 • Slugging pct. .000

# 2024 BAYLOR BASEBALL GAME NOTES BROADCAST ROSTER



**#5 Daniel Altman** INF • Sr. (2nd Year at BU) L/R • 6-1 • 196 College Station, Texas (McLennan CC)



#4 Kobe Andrade LHP • Sr. (3rd Year at BU) L/L • 6-1 • 183 Corpus Christi, Texas (Texas A&M)



**#3 Enzo Apodaca** OF • R-Jr. (1st Year at BU) L/L • 5-7 • 188 Scottsdale, Ariz. (Gonzaga)



#32 Caleb Bergman OF ● So. (2nd Year at BU) R/R ● 5-9 ● 174 Parker, Texas (Plano East HS)



 #2 Gavin Brzozowski

 OF • R-So. (2nd Year at BU)


 L/L • 6-1 • 199

 Mansfield, Texas


 (Northeast Texas CC)



#15 Brayden Buchanan C • Fr. (1st Year at BU) R/R • 6-1 • 218 Austin, Texas (Vandegrift HS)




**#36 Ethan Calder** LHP • So. (2nd Year at BU) L/L • 5-11 • 194 Austin, Texas (Lake Travis HS)



**#8 Harrison Caley** C • Sr. (3rd Year at BU) R/R • 6-2 • 186 The Woodlands, Texas (Abilene Christian)




**#19 Cortlan Castle** C • Jr. (3rd Year at BU) R/R • 5-11 • 191 Woodway, Texas (Midway HS)




RHP • R-Jr. (2nd Year at BU) R/R • 6-5 • 214 Tyler, Texas (Tyler JC)



**#31 Sam Crain** LHP • R-Jr. (1st Year at BU) R/L • 6-2 • 221 Melissa, Texas (Blinn College)



**#55 Tanner Duke** RHP • R-Fr. (2nd Year at BU) R/R • 6-2• 162 Ladera Ranch, Calif. (San Juan Hills HS)



**#28 Jackson Elizondo** LHP • Fr. (1st Year at BU) R/L • 5-10 • 211 San Antonio, Texas (Smithson Valley HS)



**#52 Kade Fletcher** OF • R-Jr. (1st Year at BU) R/R • 6-1 • 205 Mansfield, Texas (Oklahoma)



#44 Will Glatch RHP • Jr. (1st Year at BU) R/R • 6-2 • 221 Frisco, Texas (McLennan CC)



#49 Grant Golomb RHP • Sr. (4th Year at BU) R/R • 6-1 • 198 Southlake, Texas (Southlake Carroll HS)



#12 Mason Green LHP • Fr. (1st Year at BU) R/L • 6-2 • 221 Cypress, Texas (Cy Woods HS)



**#26 Mason Greer** INF • Sr. (1st Year at BU) S/R • 6-0 • 224 Colleyville, Texas (Missouri State)



#50 Patrick Hail RHP • R-Jr. (1st Year at BU) R/R • 6-6 • 250 Arlington, Texas (Lamar)




**#41 Jack Johnson** INF • R-So. (3rd Year at BU) R/R • 6-0 • 202 Thousand Oaks, Calif. (Westlake HS)





**#33 Wesley Jordan** OF • Jr. (1st Year at BU) R/R • 6-3 • 230 Highland Village, Texas (Navarro College)



#13 Tyriq Kemp INF • Jr. (1st Year at BU) L/R • 5-7 • 151 Rotterdam, The Netherlands (Western Oklahoma CC)



**#54 Drew Leach** RHP • R-Jr. (3rd Year at BU) R/R • 6-3 • 223 Houston, Texas (Alvin CC)

### GAME 12 - DALLAS BAPTIST BROADCAST ROSTER



#22 Jack Little INF • So. (1st Year at BU) R/R • 6-1 • 210 Katy, Texas (Wichita State)



<mark>#24 Mason Marriott</mark> RHP ● Jr. (3rd Year at BU) L/R ● 6-0 ● 198 Tomball, Texas (Tomball HS)



**#0 Ryan Martinez** INF ● R-So. (1st Year at BU) R/R ● 5-10 ● 180 Towson, Md. (San Francisco)



#27 Jared Matheson RHP • Sr. (2nd Year at BU) R/R • 6-1 • 177 Montgomery, Texas (McLennan CC)



**#16 Zach Mazoch** C • So. (2nd Year at BU) L/R • 5-11 • 218 Georgetown, Texas (Georgetown HS)



#35 Collin McKinney RHP • R-Fr. (2nd Year at BU) R/R • 6-5 • 224 Nassau Bay, Texas (Clear Creek HS)



#11 Will Pendergrass INF • R-Jr. (2nd Year at BU) R/R • 6-2 • 216 Missouri City, Texas (Cisco CC)



**#18 Andrew Petrowski** RHP • R-Jr. (2nd Year at BU) R/R • 6-1 • 221 San Antonio, Texas (San Jacinto CC)



#6 Cole Posey INF • Sr. (2nd Year at BU) R/R • 5-10 • 190 Georgetown, Texas (New Mexico)




**#89 RJ Ruais** LHP/OF • Fr. (1st Year at BU) L/L • 6-2 • 207 Celina, Texas (Celina HS)



#14 Stephen Sepulveda RHP • Fr. (1st Year at BU) R/R • 5-11 • 195 El Paso, Texas (Americas HS)



**#9 Hunter Simmons** OF • Sr. (2nd Year at BU) R/R • 5-11 • 220 Mansfield, Texas (Howard College)



**#51 Cole Stasio** RHP • Sr. (4th Year at BU) R/R • 6-5 • 220 Davie, Fla. (American Heritage HS)



#1 Hunter Teplanszky INF • Jr. (2nd Year at BU) S/R • 6·3 • 198 Flower Mound, Texas (TCU)



**#34 Jackson Wilkerson** LHP • Fr. (1st Year at BU) L/L • 5-10 • 196 Montgomery, Texas (Lake Creek HS)



**#20 Chase Womack** INF • Fr. (1st Year at BU) S/R • 6-0 • 217 Frisco, Texas (Lone Star HS)



**#45 John Youens** 1B/OF • Fr. (1st Year at BU) L/L • 6-2 • 210 Waco, Texas (Bosqueville HS)



**#25 Mitch Thompson** Head Coach Fort Hays State, 1988 2nd Season



**#21 Zach Dillon** Assistant Coach Baylor, 2005 2nd Season



**#10 James Leverton** Assistant Coach Texas Tech, 2016 2nd Season



**#40 Jim Blair** Assistant Coach Baylor, 2000 2nd Season



Darin Thomas Director of Operations Oklahoma Christian, 1989 2nd Season



Brian Furlong Director of Player Development Iowa, 2007 2nd Season