

2024 BASEBALL GAME NOTES



Follow Baylor Baseball on Twitter, Instagram and Facebook: @BaylorBaseball

GAME 8

NR BAYLOR (1-6, 0-0 Big 12) • NR ABILENE CHRISTIAN (6-3, 0-0 WAC)



Wed. Feb. 28 • 4:00 p.m. CT • Watch: Big 12 Now on ESPN+ • Listen: ESPN Central Texas 1660 AM/92.3 FM • Stats: BaylorStats.com • Waco, Texas • Baylor Ballpark (5,000) • Social Media: @BaylorBaseball | #SicEm

BAYLOR BEARS 1-6, 0-0 Big 12

Rankings: <u>BA D1 NCBWA COACHES PG</u> NR NR NR NR NR NR NR NR

Head Coach Career Record Baylor Record NR NR NR Mitch Thompson (Fort Hays St, 1988) 21-41 (2nd season) 21-41 (2nd season)

ABILENE CHRISTIAN WILDCATS 6-3, 0-0 WAC

| Rankings: | BA | D1 | NCBWA | COACHES | PG |
|------------|-------|----|----------|--------------|---------------|
| • | NR | NR | NR | NR | NR |
| Head Coach | | | Rick McC | Carty (Murra | ay St., 2003) |
| Career R | ecord | | 140-111 | (6th seaso | n) |
| ACU Rec | ord | | 140-111 | (6th seaso | n) |

2024 SCHEDULE/RESULTS

| 2024 301 | IEDOLE/NESOLIS | |
|---------------|------------------------------|------------------|
| | Dpponent | Time/Result |
| Feb. 16 | vs. Nebraska # | L, 1-4 |
| Feb. 17 | vs. Oregon # | L, 4-7 |
| Feb. 18 | vs. #5 Tennessee # | L, 5-11 |
| Feb. 20 | Lamar | W, 11-5 |
| Feb. 23 | #22 Indiana | L, 4-8 |
| Feb. 24 | #22 Indiana | L, 1-6 |
| Feb. 25 | #22 Indiana | L, 5-15 (8 inn.) |
| Feb. 28 | Abilene Christian | 4 p.m. |
| March 1 | Oral Roberts | 6:30 p.m. |
| March 2 | Oral Roberts | 2 p.m. |
| March 3 | Oral Roberts | 2 p.m. 1 p.m. |
| March 5 | | |
| | Dallas Baptist | 6:30 p.m. |
| March 8 | at Houston* | 6:30 p.m. |
| March 9 | at Houston* | 6:30 p.m. |
| March 10 | at Houston* | 1 p.m. |
| March 12 | Stephen F. Austin | 6:30 p.m. |
| March 15 | Texas Tech* | 6:30 p.m. |
| March 16 | Texas Tech* | 2 p.m. |
| March 17 | Texas Tech* | 1 p.m. |
| March 19 | at Sam Houston | 6:30 p.m. |
| March 22 | at Texas* | 6:30 p.m. |
| March 23 | at Texas* | 2:30 p.m. |
| March 24 | at Texas* | 1 p.m. |
| March 26 | UTSA | 6:30 p.m. |
| March 28 | Cincinnati* | 6:30 p.m. |
| March 29 | Cincinnati* | 6:30 p.m. |
| March 30 | Cincinnati* | 1 p.m. |
| April 2 | HCU | 6:30 p.m. |
| April 5 | Incarnate Word | 6:30 p.m. |
| | Incarnate Word | |
| April 6 | Incarnate Word | 2 p.m. |
| April 7 | | 1 p.m. |
| April 9 | at Dallas Baptist | 6:30 p.m. |
| April 11 | at BYU* | 7 p.m. |
| April 12 | at BYU* | 7 p.m. |
| April 13 | at BYU* | 2 p.m. |
| April 16 | at UT Arlington | 6 p.m. |
| April 19 | Kansas* | 6:30 p.m. |
| April 20 | Kansas* | 2 p.m. |
| April 21 | Kansas* | 1 p.m. |
| April 23 | Sam Houston | 6:30 p.m. |
| April 26 | at West Virginia* | 5:30 p.m. |
| April 27 | at West Virginia* | 3 p.m. |
| April 28 | at West Virginia* | 10 a.m. |
| April 30 | UT Arlington | 6:30 p.m. |
| May 3 | TCU* | 6:30 p.m. |
| May 4 | TCU* | 2 p.m. |
| May 5 | TCU* | 1 p.m. |
| May 7 | Tarleton | 6:30 p.m. |
| May 10 | at Oklahoma* | 6:30 p.m. |
| May 11 | at Oklahoma* | 4 p.m. |
| May 12 | at Oklahoma* | 2 p.m. |
| May 14 | at TCU | 2 p.m. 6 p.m. |
| May 16 | UCF* | 6:30 p.m. |
| May 17 | UCF* | 6:30 p.m. |
| | UCF* | |
| May 18 | | 1 p.m. |
| May 21-25 | Big 12 Championship ! | TBD |
| May 31-June 2 | NCAA Regionals \$ | TBD |
| June 7-10 | NCAA Super Regionals \$ | TBD |
| June 14-24 | NCAA College World Series \$ | TBD |
| All Courses | | |

All times CT and subject to change | Home games in **bold**

* Big 12 Conference game # Shriners Children's College Showdown (Arlington, Texas)

Shriners Children's Conege Showdown (Arington, Texa) ! Big 12 Championship (Arlington, Texas)

\$ NČAA Championships (Campus Sites | Omaha, Neb.)

STORYLINES

LEADING OFF

• Baylor Baseball continues its season-long, nine-game homestand this week with four more home games at Baylor Ballpark, including a midweek matchup against Abilene Christian and a weekend series against Oral Roberts.

- BU is facing the nation's toughest schedule statistically through March 14, according to Pro Baseball Radar, based on 2023's RPI and win percentage.
- Baylor plays 26 games against the RPI top-50 this season, the most in the Big 12.

• Three of BU's first five opponents in 2024 have been ranked or received votes in any of the five major polls (Oregon, Tennessee, Indiana).

• 55% of Baylor's offense (30 of 55 hits) has been produced by underclassmen or players in their first season at Baylor.

• True or redshirt freshmen have accounted for 44% of innings pitched on the mound this season.

• Seventeen Bears have made their Baylor debuts so far in 2024, including 12 players making their Division I debut and eight freshmen making their collegiate debuts.

• The Bears have eclipsed double digits in strikeouts in four of their seven games so far in 2024, increasing the total to 24 games in the Thompson era in which BU has fanned at least 10 opponents.

• Baylor's top three trio of Enzo Apodaca, Ty Johnson and Hunter Teplanszky have combined for 28 hits, 13 runs, two home runs and 13 RBIs through BU's first seven games.

WEEK TWO IN REVIEW

• Baylor is coming off a 1-3 week in which the Bears collected their first win of 2024 over Lamar on Tuesday, but were swept by No. 22 Indiana over the weekend.

• Redshirt junior OF Enzo Apodaca led the Bears at the plate, hitting .471 (8-for-17) on the week with a double, a home run and six RBIs.

• Apodaca match his career high with four hits and drove in three, including hitting a two-run home run, on Tuesday against the Cardinals.

• Apodaca moved from the leadoff spot to the three-hole for Sunday's series finale against IU and went 1-for-3 with an RBI.

• On Tuesday, Apodaca and junior INF Hunter Teplanszky hit back-to-back homers, Baylor's first since April 6, 2023.

• Baylor scored three or more runs in each of the first three innings on Tuesday, marking the first time since Feb.

21, 2021, vs. UTRGV that the Bears had scored 3+ in three-straight frames.

• Freshman RHP Stephen Sepulveda pitched twice on the week and totaled four hitless innings across his two outings.

• Redshirt junior RHP Drew Leach earned his first-career win on Tuesday; redshirt junior OF Kade Fletcher picked

up his first-career hit and RBI on Sunday; redshirt freshman RHP Tanner Duke and freshman LHP Jackson Wilkerson each made their collegiate debuts on the week.

BY THE NUMBERS

- Baylor leads the all-time series over Abilene Christian, 14-4.
- The Wildcats took both of 2023's two meetings with a 5-2 win in Waco in 11 innings and a 9-8 win in Abilene.

• Baylor is 18-22 at home under second year head coach Mitch Thompson, including a 1-3 mark in 2024.

- The Bears are 10-13 in the Thompson era against in-state opponents, including a 1-0 mark in 2024.
- BU is 9-7 in midweek games under Coach Thompson, including a 1-0 mark in 2024.

PROBABLE STARTERS

• Wed., Feb. 28 • 4:00 p.m. • LHP RJ Ruais (0-0, 2.08) vs. TBD

BROADCAST INFORMATION

• Wednesday's game will be televised on Big 12 Now on ESPN+, with the Voice of the Bears John Morris and former Baylor left-handed pitcher Pat Combs on the call.

• Fans can also tune in to the Baylor radio broadcast on ESPN Central Texas 1660 AM/92.3 FM, featuring Derek Smith and Tom Barfield calling the action.

YOU GO, WE GO, 'ZO!

• Of the 14 times that redshirt junior OF Enzo Apodaca has reached base, he has either scored a run or driven in a run eight times (57%).

• In the 18 innings that Baylor has scored at least one run, Apodaca has reached base in 11 of them (61%).

GAME 8 - ABILENE CHRISTIAN 2024 QUICK FACTS

UNIVERSITY

| • • • • • • • • • • • | | |
|---------------------------|-----------------|---------------------------|
| Location: | | Waco, Texas |
| Chartered: | 1845, l | y Republic of Texas |
| Enrollment: | | 20,824 |
| Conference: | | Big 12 |
| Colors: G | ireen (PMS 560) | & Gold (PMS 1235) |
| Nickname: | | Bears |
| Mascot: | Indy & B | elle (live Black Bear) |
| President: | Dr. | Linda A. Livingstone |
| Faculty Represent | ative: | Carson Mencken |
| Director of Athlet | ics: | Mack Rhoades |
| Sport Administrat | or: | Chad Jackson |
| Athletic Departme | ent Phone: | 254.710.1234 |
| Ticket Information | n Phone: | 254.710.1000 |
| Stadium (capacity |): Baylor E | Ballpark at Ferrell Field |
| | | (5,000) |
| Largest Crowd: | 5,911 (4/21 | /12 vs. Texas A&M) |
| Dimensions: | | 330-400-330 |
| Press Box Phone: | | 254.754.5546 |

| BASEBALL HISTORY | |
|----------------------------------|----------------------------|
| First Season: | 1902 |
| All-Time Record: | 2,415-1,799-12 (.573) |
| All-Time Big 12 Record: | 359-331 (.520) |
| Overall Postseason Record | : 45-45 (.500) |
| NCAA Regional Appearance | |
| NCAA Super Regional Appe | |
| CWS Appearances: | 3 (1977, 1978, 2005) |
| Last NCAA Appearance: 2 | |
| Conference Titles: 5 (19 | |
| Conf. Tournament Titles: | 4 (1977, 1978, 1993, 2018) |

2023 **REVIEW**

| 2023 Overall Record: | 21-35 |
|------------------------------|----------------|
| 2023 Big 12 Record (Finish): | 6-18 (9th) |
| 2023 Final Rankings: | NR/NR/NR/NR/NR |
| 2023 Postseason: | N/A |

2024 PREVIEW

| Returning/Lost: | 21/17 |
|-----------------------------------|-------|
| Position Starters Returning/Lost: | 5/4 |
| Starting Pitchers Returning/Lost: | 1/2 |
| Newcomers: | 20 |

COACHING STAFF

| Head Coach: Mitch Thompson | (Fort Hays State, 1988) |
|--------------------------------|-------------------------|
| Record at Baylor: | 21-41 (2nd season) |
| Division I Career Record: | 21-41 (2nd season) |
| Overall Career Record: | 393-179-1 (11th season) |
| Assistant Coaches: | |
| Zach Dillon (2nd season; Baylo | or, 2005) |
| James Leverton (2nd season; | Texas Tech, 2016) |
| Jim Blair (2nd season; Baylor, | 2000) |
| Director of Operations: | Darin Thomas |
| Director of Player Developme | nt: Brian Furlong |
| Associate Director of Ath. Pe | rformance: Bo Hollan |
| Athletics Trainer: | Josh Barnhill |
| Team Chaplains: Bob Jo | hns; Byron Weathersbee |
| Baseball Office Phone: | 254.710.3029 |
| | 201.710.0020 |

ATHLETICS COMMUNICATIONS

| Baseball Contact: | Max Calderone |
|--------------------|------------------------------|
| Cell Phone: | 254-265-1639 |
| E-mail: | Max Calderone@Baylor.edu |
| BAC Office: | 1500 S. University Parks Dr. |
| | Waco, TX 76706 |
| Athletics Website: | www.BaylorBears.com |
| Social Media: | @BaylorBaseball |

ADD IT TO THE K-COUNTER

- The Bears have eclipsed double digit strikeouts on the mound 24 times in the Thompson era, including all 4 games in 2024.
- Tuesday's 13 punchouts against Lamar marked the 12th time under Thompson that BU has fanned at least 13 opposing batters.
- Furthermore, Baylor racked up 15 or more K's in four games last season, including a program record in a Big 12 game with 18 at Oklahoma State on March 24.
- Baylor racked up a total of 492 strikeouts in 2023, good for the fifth-most in a single season in program history.

SCORING EARLY IN '24

- 26 of BU's 31 runs so far this season have been scored in the first four innings.
- Baylor has out-scored its opponents 13-8 in the first two innings and 20-19 in the first three frames.
- The Bears have been led by their top four spots in the batting order -- Enzo Apodaca, Ty Johnson, Hunter Teplanszky and Hunter Simmons -- who have combined to rack up 34 of Baylor's 55 hits so far this season and driven in 19 of the 30 runs.

NEW BEARS ON THE BLOCK

 Seventeen Bears have made their Baylor debut so far in 2024, including 12 players making their Division I debut and eight freshmen making their collegiate debuts.

- Nearly half of BU's 2024 roster is comprised of newcomers, as 20 new Bears join the fold this spring.
- The newcomers include eight freshmen, six junior college transfers and six additions from the transfer portal.
- Two newcomers -- Ty Johnson and Mason Greer -- have previous experience playing for Coach Thompson at MCC.
- After having only one scholarship left-handed pitcher on the roster in 2023, the Bears now have seven LHP at their disposal.

FRESH FACES AT THE DISH

- 55% of Baylor's offense (30 of 55 hits) has been produced by underclassmen or players in their first season at Baylor.
- Gonzaga transfer Enzo Apodaca leads the way offensively with a .393 batting average and 11 hits, the only Bear in double figures so far in 2024.

YOUNG ARMS TAKING THE MOUND

• True or redshirt freshmen have accounted for 44% of innings pitched on the mound this season.

 Right-handed reliever Stephen Sepulveda and southpaw Jackson Elizondo are two of only seven Bears to have appeared three times out of the bullpen so far in 2024.

BITTEN BY THE INJURY BUG

· Baylor lost senior OF Hunter Simmons to a season-ending ankle fracture after he crashed into the left-field wall in Friday's series opener against Indiana.

• The Bears were already without redshirt sophomore OF Gavin Brzozowski, sophomore INF Jack Little and freshman 1B/OF John Youens, as their improved depth is already being tested.

NO MORE ROOM AT HOTEL MARRIOTT

- Junior RHP Mason Marriott was fantastic as Baylor's Opening Day starter against Nebraska.
- The native of Tomball, Texas went 5.2 innings and allowed just one run on one hit with two walks and a career-high 10 strikeouts.
- He took a no-hitter into the sixth inning and ultimately took a no-decision after exiting in a tied 0-0 ballgame.
- Marriott's 10 strikeouts were the most by a Baylor starter on Opening Day since Shawn Tolleson fanned 11 against Duke on Feb. 19, 2010.
- Marriott cruised through the Nebraska lineup early, retiring the side in order in four of his first five frames.
- Marriott's award marks the second in the Thompson era and 44th Big 12 Pitcher of the Week accolade in program history.

WHO'S THAT NEW GUY?

• Redshirt junior outfielder Enzo Apodaca joins the Bears after two seasons at Gonzaga, where he was a 2022 Freshman All-American. He recently picked up 2023 Cape Cod League All-Star honors this past summer.

 Junior infielder Tyriq Kemp, a flashy undersized sparkplug from The Netherlands, figures to start at shortstop for BU this season.

. Junior outfielder Ty Johnson heads across town to join back up with his former head coach at McLennan CC and provides a potential top-of-the-order bat in the lineup as well as ability to cover a lot of ground in center field.

 Fifth-year senior Mason Greer also teams back up with Coach Thompson after winning the 2021 JUCO World Series as a McLennan Highlander. Greer spent his last two seasons at Missouri State, where has was the 2022 Missouri Valley Conference Tournament MVP.

• Junior outfielder Wesley Jordan puts on the green & gold after coming from Navarro College, where he hit 16 home runs as a sophomore. Coach Thompson says he has as good of raw power from the right-hand side as anyone he's coached at Baylor.

 Redshirt junior RHP Patrick Hail comes to BU after two seasons at Lamar. He struck out the side in Waco last season in an inning against the Bears.

2024 RECORD BY DAY OF THE WEEK

- Tuesday 1-0 • Friday - 0-2
 - Saturday 0-2 • Wednesday - 0-0
 - Sunday 0-2 • Thursday - 0-0

2024 SCHEDULE AT A GLANCE

 33 of Baylor's 55 regular-season games in 2024 will be played at home at Baylor Ballpark, including conference series against Texas Tech, Cincinnati, Kansas, TCU and UCF.

• BU will play 28 games against 11 NCAA Tournament teams from a year ago and face off against seven teams who were conference champions in 2023.

- The 2024 slate includes 17 games against 30-game winners in 2023 and nine games against 40-game winners.
- Baylor plays 26 games against the RPI top-50 from last season, the most in the Big 12, and plays just nine games against the bottom-150, tied for the fewest in the Big 12.

• New this season is a fourth non-conference game against TCU. The two sides have agreed to play a midweek game at the opposite location of where the weekend series is held as part of the schedule for years to come.

2023 IN REVIEW

Baylor is coming off a 20-35 season in which it finished ninth in the Big 12 after a 6-18 conference record.

 As a result, BU was picked to finish 11th in the Big 12 this season in a preseason vote by the league's head coaches. Junior catcher Cortlan Castle (.299/1/13) is the only returning Bear who earned 2023 All-Big 12 recognition as an honorable mention selection.

• Junior infielder Hunter Teplanszky (.308/6/34) and senior outfielder Hunter Simmons (.297/4/34) return productive, middle-of-the-order bats to the lineup, while regular starters in redshirt sophomore outfielder Gavin Brzozowski (.247/5/20) and fifth-year senior infielder Cole Posey (.279/3/17) are also back.

WELCOME HOME, COACH T

• On June 15, 2022, Mitch Thompson was announced as Baylor University's 20th head baseball coach in program history. • Thompson, a former Baylor assistant for nearly two decades, returned to the green and gold after nine seasons as the head man at McLennan Community College in Waco.

 Since 2014, Thompson led the Highlanders to four NJCAA College World Series appearances, including back-toback trips in 2021, where MCC won the national title, and 2022.

• While at MCC, Thompson compiled a 372-138-1 (.728) record with postseason appearances in all nine seasons. He also produced 16 MLB Draft picks, including the top junior-college selection in three of the last four years, and sent 108 players on to play at four-year universities, including 18 at the Division I level.

 During his previous 18-year tenure as an assistant at BU, Thompson helped lead the Bears to three Big 12 Conference titles, 12 NCAA Regional appearances, three NCAA Super Regional appearances and the 2005 College World Series during the most prolific stretch in program history from 1995 to 2012.

• The Bears won 40 games 10 different times while Thompson was previously on staff, and set offensive records in virtually every hitting category, including batting average, hits, runs, doubles, home runs, RBIs, total bases, stolen bases and slugging percentage.

THE DREAM TEAM

 Thompson wasted no time in assembling an all-star cast of assistant coaches and support staff members, bringing home former Baylor greats Zach Dillon and Jim Blair, as well as familiar faces in James Leverton, Darin Thomas and Brian Furlong. Dillon, a 2005 Baylor graduate, was hired as Thompson's hitting coach and recruiting coordinator. The starting catcher on the Bears' '05 College World Series team, Dillon later served as the volunteer assistant coach for BU in 2012. As a player, he was an integral part of three NCAA Tournament squads, two NCAA Super Regionals, and the CWS berth in 2005. He was a two-time All-Big 12 selection and was named the 2006 Big 12 Player of the Year, as well as a semifinalist for the Johnny Bench Award.

 Blair, a member of Thompson's first recruiting class at Baylor, is a 2000 Baylor graduate who owns the program's longest hitting streak, a 31-game stretch that lasted over parts of two seasons.

• Leverton, the team's pitching coach, worked with Thompson for six seasons at McLennan CC where he was part of three conference championships, a pair of NJCAA World Series trips and the 2021 national title squad. Coach Lev played his collegiate baseball at Texas Tech before a seven-year minor league career.

 Thomas, the director of baseball operations, served as the head coach at UT Arlington for the last 15 years before joining his longtime friend, Mitch Thompson, in Waco. He won over 400 games as the Mavericks' head man.

• Furlong, the director of player development, is a longtime friend of Zach Dillon and teamed up with the Bears after four seasons as the pitching coach at Xavier.

FAMILIAR FACES AT THE NEXT LEVEL

• Five players on the current roster had previously played for Mitch Thompson at McLennan CC -- Daniel Altman, Ty Johnson, Mason Greer, Jared Matheson and Will Glatch.

Senior Hunter Simmons, redshirt junior Kade Fletcher and redshirt sophomore Gavin Brzozowski played together at Mansfield HS.

- Juniors Ty Johnson, Wesley Jordan and Hunter Teplanszky played together at Marcus HS.
- Fifth-year senior Cole Posey and sophomore Zach Mazoch each played at Georgetown HS.
- Juniors Will Pendergrass (Ridge Point HS) and Grant Golomb (Southlake Carroll HS) faced each other in the 2020 state title game.
- And, Hunter Simmons and Hunter Teplanszky are distant relatives second cousins through marriage on Simmons' mother's side.

2024 RECORD BY UNIFORM

• Green - 0-2

- White 0-2
- White Pinstripes 1-1
- - Gold 0-0
- Gray Pinstripes 0-1



мітсн THOMPSON HEAD COACH 2nd SEASON (2nd at Baylor) ₿,

THE THOMPSON FILE PERSONAL

Hometown: Goodland, Kan. College: Fort Hays State, 1988; Mississippi State, 1991 Family: Wife - Amber; Daughters - Mary Conley, Caroline

COACHING EXPERIENCE

1990 - Mississippi State, graduate assistant 1991 - Radford, assistant coach 1992-1993 - Mississippi State, assistant coach 1994 - Auburn, assistant coach 1995-2009 - Baylor, assistant coach 2010-2012 - Baylor, assistant head coach 2014-2022 - McLennan CC, head coach 2023-present - Baylor, head coach

BY THE NUMBERS

POSTSEASON EXPERIENCE

- 17 · NCAA Regionals
- 3 NCAA Super Regionals
- 3 College World Series Appearances
- 8 NJCAA Region Tournaments
- 2 NJCAA Super Regionals
- 4 NJCAA World Series Appearances
- 1 NJCAA World Series Championship (2021)
- WHILE AT BAYLOR
- 3 Big 12 Championships
- 12 NCAA Regional Appearances
- 3 NCAA Super Regional Appearances
- 1 NCAA College World Series (2005)
- 10 40-Win Seasons
- 98 All-Conference Honorees
- 16 All-Americans
- 13 Freshman All-Americans
- 72 MLB Draftees/Signees

THE THOMPSON WORKSHEET

| YEAR | SCHOOL | OVERALL | CONF. |
|-------------|-------------|-----------|--------|
| 2014 | McLennan CC | 32-27 | 17-15 |
| 2015 | McLennan CC | 41-20 | 19-13 |
| 2016 | McLennan CC | 45-12 | 25-7 |
| 2017 | McLennan CC | 52-13 | 26-6 |
| 2018 | McLennan CC | 44-15 | 25-7 |
| 2019 | McLennan CC | 42-17 | 24-8 |
| 2020 | McLennan CC | 19-5 | 5-1 |
| 2021 | McLennan CC | 47-16 | 27-7 |
| 2022 | McLennan CC | 50-13-1 | 28-4 |
| 2023 | Baylor | 20-35 | 6-18 |
| 2024 Baylor | | 1-6 | 0-0 |
| TOTALS | | | |
| CAREER | 11 Seasons | 393-179-1 | 202-86 |
| JUCO | 9 Seasons | 372-138-1 | 196-68 |
| Div. I | 2nd Season | 21-41 | 6-18 |
| Baylor | 2nd Season | 21-41 | 6-18 |

GAME 8 - ABILENE CHRISTIAN

TEAM HONORS

No. 11 in Preseason Big 12 Coaches Poll

INDIVIDUAL SEASON HONORS

MASON MARRIOTT, RHP

Feb. 19 - Big 12 Pitcher of the Week

ROSTER BREAKDOWN

BY YEAR

Senior (9) - Daniel Altman, Kobe Andrade, Harrison Caley, Mason Greer, Grant Golomb, Jared Matheson, Cole Posey, Hunter Simmons, Cole Stasio Junior (15) - Enzo Apodaca, Cortlan Castle, Gabe Craig, Sam Crain, Kade Fletcher, Will Glatch, Patrick Hail, Ty Johnson, Wesley Jordan, Tyriq Kemp, Drew Leach, Mason Marriott, Will Pendergrass, Andrew Petrowski, Hunter Teplanszky Sophomore (7) - Caleb Bergman, Gavin Brzozowski,

Ethan Calder, Jack Johnson, Jack Little, Ryan Martinez, Zach Mazoch

Freshman (10) - Brayden Buchanan, Jackson Elizondo, Tanner Duke, Mason Green, Collin McKinney, RJ Ruais, Stephen Sepulveda, Jackson Wilkerson, Chase Womack, John Youens

BY EXPERIENCE AT BAYLOR

4th Year (2) - Grant Golomb, Cole Stasio 3rd Year (6) - Kobe Andrade, Harrison Caley, Cortlan Castle, Jack Johnson, Drew Leach, Mason Marriott 2nd Year (14) - Daniel Altman, Caleb Bergman, Gavin Brzozowski, Ethan Calder, Gabe Craig, Tanner Duke, Jared Matheson, Zach Mazoch, Collin McKinney, Will Pendergrass, Andrew Petrowski, Cole Posey, Hunter Simmons, Hunter Teplanszky 1st Year (19) - Enzo Apodaca, Brayden Buchanan, Sam Crain, Jackson Elizondo, Kade Fletcher, Will Glatch, Mason Green, Mason Greer, Patrick Hail, Ty Johnson, Wesley Jordan, Tyrig Kemp, Jack Little, Ryan Martinez, RJ Ruais, Stephen Sepulveda, Jackson Wilkerson, Chase Womack, John Youens

BY HOMETOWN

Texas (35) - Daniel Altman, Kobe Andrade, Caleb Bergman, Gavin Brzozowski, Brayden Buchanan, Ethan Calder, Harrison Caley, Cortlan Castle, Gabe Craig, Sam Crain, Jackson Elizondo, Kade Fletcher, Will Glatch, Grant Golomb, Mason Green, Mason Greer, Patrick Hail, Ty Johnson, Wesley Jordan, Drew Leach, Jack Little, Mason Marriott, Jared Matheson, Zach Mazoch, Collin McKinney, Will Pendergrass, Andrew Petrowski, Cole Posey, RJ Ruais, Stephen Sepulveda, Hunter Simmons, Hunter Teplanszky, Jackson Wilkerson, Chase Womack, John Youens

California (2) - Tanner Duke, Jack Johnson

Arizona (1) - Enzo Apodaca

Florida (1) - Cole Stasio

Maryland (1) - Ryan Martinez

The Netherlands (1) - Tyriq Kemp

COACHING DUTIES

DUGOUT - Head Coach Mitch Thompson **3RD BASE** - Assistant Coach Jim Blair 1ST BASE - Assistant Coach Zach Dillon PITCHING COACH - Assistant Coach James Leverton

2024 NUMERICAL ROSTER

| 20 | 24 NUMERICAL | RUSTER | | | | | |
|-----|-------------------|--------|------|------|-----|---------------|---|
| No. | Name | Pos. | B/T | Ht. | Wt. | YR-Exp at BU. | Hometown/Previous School |
| 0 | Ryan Martinez | INF | R/R | 5-10 | 180 | R-SO-1st Year | Towson, Md./Gillman School/San Francisco |
| 1 | Hunter Teplanszky | INF | S/R | 6-3 | 198 | JR-2nd Year | Flower Mound, Texas/Marcus HS/TCU |
| 2 | Gavin Brzozowski | OF | L/L | 6-1 | 199 | R-SO-2nd Year | Mansfield, Texas/Mansfield HS/Northeast Texas CC |
| 3 | Enzo Apodaca | OF | L/L | 5-9 | 188 | R-JR-1st Year | Scottsdale, Ariz./Chaparral HS/Gonzaga |
| 4 | Kobe Andrade | LHP | L/L | 6-1 | 183 | SR-3rd Year | Corpus Christi, Texas/Veterans Memorial HS/Texas A&M |
| 5 | Daniel Altman | INF | L/R | 6-1 | 196 | SR-2nd Year | College Station, Texas/A&M Consolidated/McLennan CC |
| 6 | Cole Posey | INF | R/R | 5-10 | 190 | SR-2nd Year | Georgetown, Texas/Georgetown HS/New Mexico |
| 8 | Harrison Caley | C | R/R | 6-2 | 186 | SR-3rd Year | The Woodlands, Texas/The Woodlands HS/Abilene Christian |
| 9 | Hunter Simmons | OF | R/R | 5-11 | 220 | SR-2nd Year | Mansfield, Texas/Mansfield HS/Howard College |
| 11 | Will Pendergrass | INF | R/R | 6-2 | 216 | R-JR-2nd Year | Missouri City, Texas/Ridge Point HS/Cisco CC |
| 12 | Mason Green | LHP | R/L | 6-2 | 221 | FR-1st Year | Cypress, Texas/Cy Woods HS |
| 13 | Tyriq Kemp | INF | L/R | 5-7 | 151 | JR-1st Year | Rotterdam, The Netherlands/Western Oklahoma CC |
| 14 | Stephen Sepulveda | RHP | R/R | 5-11 | 195 | FR-1st Year | El Paso, Texas/Americas HS |
| 15 | Brayden Buchanan | С | R/R | 6-1 | 218 | FR-1st Year | Austin, Texas/Vandegrift HS |
| 16 | Zach Mazoch | С | L/R | 5-11 | 218 | SO-2nd Year | Georgetown, Texas/Georgetown HS |
| 18 | Andrew Petrowski | RHP | R/R | 6-1 | 221 | R-JR-2nd Year | San Antonio, Texas/Clark HS/San Jacinto CC |
| 19 | Cortlan Castle | С | R/R | 5-11 | 191 | JR-3rd Year | Woodway, Texas/Midway HS |
| 20 | Chase Womack | INF | S/R | 6-0 | 217 | FR-1st Year | Frisco, Texas/Lone Star HS |
| 22 | Jack Little | INF | R/R | 6-1 | 210 | SO-1st Year | Katy, Texas/Obra D. Tompkins HS/Wichita State |
| 23 | Ty Johnson | OF | L/R | 6-0 | 189 | JR-1st Year | Flower Mound, Texas/Marcus HS/McLennan CC |
| 24 | Mason Marriott | RHP | L/R | 6-0 | 198 | JR-3rd Year | Tomball, Texas/Tomball HS |
| 26 | Mason Greer | INF | S/R | 6-0 | 224 | SR-1st Year | Colleyville, Texas/Colleyville Heritage HS/Missouri State |
| 27 | Jared Matheson | RHP | R/R | 6-1 | 177 | SR-2nd Year | Montgomery, Texas/Lake Creek HS/McLennan CC |
| 28 | Jackson Elizondo | LHP | R/L | 5-10 | 211 | FR-1st Year | San Antonio, Texas/Smithson Valley HS |
| 30 | Gabe Craig | RHP | R/R | 6-5 | 214 | R-JR-2nd Year | Tyler, Texas/Grace Community HS/Tyler JC |
| 31 | Sam Crain | LHP | R/L | 6-2 | 221 | R-JR-1st Year | Melissa, Texas/Melissa HS/Blinn College |
| 32 | Caleb Bergman | OF | R/R | 5-9 | 174 | SO-2nd Year | Parker, Texas/Plano East HS |
| 33 | Wesley Jordan | OF | R/R | 6-3 | 230 | JR-1st Year | Highland Village, Texas/Marcus HS/Navarro College |
| 34 | Jackson Wilkerson | LHP | L/L | 5-10 | 196 | FR-1st Year | Montgomery, Texas/Lake Creek HS |
| 35 | Collin McKinney | RHP | R/R | 6-5 | 224 | R-FR-2nd Year | Nassau Bay, Texas/Clear Creek HS |
| 36 | Ethan Calder | LHP | L/L | 5-11 | 194 | SO-2nd Year | Austin, Texas/Lake Travis HS |
| 41 | Jack Johnson | INF | R/R | 6-0 | 202 | R-SO-3rd Year | Thousand Oaks, Calif./Westlake HS |
| 44 | Will Glatch | RHP | R/R | 6-2 | 221 | JR-1st Year | Frisco, Texas/Liberty HS/McLennan CC |
| 45 | John Youens | 1B/0F | L/L | 6-2 | 210 | FR-1st Year | Waco, Texas/Bosqueville HS |
| 49 | Grant Golomb | RHP | R/R | 6-1 | 198 | SR-4th Year | Southlake, Texas/Southlake Carroll HS |
| 50 | Patrick Hail | RHP | R/R | 6-6 | 250 | R-JR-1st Year | Arlington, Texas/Arlington Martin HS/Lamar |
| 51 | Cole Stasio | RHP | R/R | 6-5 | 220 | SR-4th Year | Davie, Fla./American Heritage HS |
| | Kade Fletcher | OF | R/R | 6-1 | 205 | R-JR-1st Year | Mansfield, Texas/Mansfield HS/Oklahoma |
| 54 | | RHP | R/R | 6-3 | 223 | R-JR-3rd Year | Houston, Texas/Strake Jesuit College Prep/Alvin CC |
| 55 | Tanner Duke | RHP | R/R | 6-2 | 162 | R-FR-2nd Year | Ladera Ranch, Calif./San Juan Hills HS |
| 89 | RJ Ruais | LHP/OF | L/L | 6-2 | 207 | FR-1st Year | Celina, Texas/Celina HS |
| | | | -, - | | | | , |

COACHING STAFF:

| Head Coach: | 25 Mitch Thompson (Fort Hays State, 1988; 2nd Season) |
|---------------------------------|---|
| Hitting Coach: | 21 Zach Dillon (Baylor, 2005; 2nd Season) |
| Pitching Coach: | 10 James Leverton (Texas Tech, 2016; 2nd Season) |
| Assistant Coach: | 40 Jim Blair (Baylor, 2000; 2nd Season) |
| Dir. of Operations: | Darin Thomas (Oklahoma Christian, 1989; 2nd Season) |
| Dir. of Player Development: | Brian Furlong (Iowa, 2007; 2nd Season) |
| Assoc. Dir. of Ath. Performance | : Bo Hollan (Northern Iowa, 2014; 2nd Season) |
| Athletic Trainer: | Josh Barnhill (Texas State, 2017; 4th Season) |

PRONUNCIATIONS:

| Kobe ANDRADE | Ann-DRAH-dee | Zach MAZOCH | MAY-zock |
|------------------|----------------|-------------------|------------------|
| Enzo APODACA | AH-poh-DAH-cuh | Andrew PETROWSKI | Puh-TROW-skee |
| Gavin BRZOZOWSKI | Briz-AH-skee | RJ RUAIS | ROO-ay |
| Ethan CALDER | CALL-der | Stephen SEPULVEDA | Suh-PULL-vuh-duh |
| Jackson ELIZONDO | Ell-uh-ZON-doh | Cole STASIO | STAZ-ee-oh |
| Grant GOLOMB | GOAL-um | Hunter TEPLANSZKY | Tuh-PLAN-ski |
| TYRIQ Kemp | Ty-REEK | John YOUENS | YOU-ens |

| ar | Scottsdale, Ariz./Chaparral HS/Gonzaga |
|----|---|
| | Corpus Christi, Texas/Veterans Memorial HS/Texas A&M |
| | College Station, Texas/A&M Consolidated/McLennan CC |
| | Georgetown, Texas/Georgetown HS/New Mexico |
| | The Woodlands, Texas/The Woodlands HS/Abilene Christian |
| | Mansfield, Texas/Mansfield HS/Howard College |
| ar | Missouri City, Texas/Ridge Point HS/Cisco CC |
| | Cypress, Texas/Cy Woods HS |
| | Rotterdam, The Netherlands/Western Oklahoma CC |
| | El Paso, Texas/Americas HS |
| | Austin, Texas/Vandegrift HS |
| | Georgetown, Texas/Georgetown HS |
| ar | San Antonio, Texas/Clark HS/San Jacinto CC |
| | Woodway, Texas/Midway HS |
| | Frisco, Texas/Lone Star HS |
| | Katy, Texas/Obra D. Tompkins HS/Wichita State |
| | Flower Mound, Texas/Marcus HS/McLennan CC |
| | Tomball, Texas/Tomball HS |
| | Colleyville, Texas/Colleyville Heritage HS/Missouri State |
| | Montgomery, Texas/Lake Creek HS/McLennan CC |
| | San Antonio, Texas/Smithson Valley HS |
| ar | Tyler, Texas/Grace Community HS/Tyler JC |
| ar | Melissa, Texas/Melissa HS/Blinn College |
| | Parker, Texas/Plano East HS |
| | Highland Village, Texas/Marcus HS/Navarro College |
| | Montgomery, Texas/Lake Creek HS |
| ar | Nassau Bay, Texas/Clear Creek HS |
| | Austin, Texas/Lake Travis HS |
| ar | Thousand Oaks, Calif./Westlake HS |
| | Frisco, Texas/Liberty HS/McLennan CC |
| | Waco, Texas/Bosqueville HS |
| | Southlake, Texas/Southlake Carroll HS |
| ar | Arlington, Texas/Arlington Martin HS/Lamar |
| | Davie, Fla./American Heritage HS |
| ar | Mansfield, Texas/Mansfield HS/Oklahoma |
| ar | Houston, Texas/Strake Jesuit College Prep/Alvin CC |
| ar | Ladera Ranch, Calif./San Juan Hills HS |
| | Celina, Texas/Celina HS |

| BAYLOR'S RECORD WHEN | | | | | | | | | | |
|---------------------------|--------------------|---------------|---|--|--|--|--|--|--|--|
| SITUATION | 2024 | 2023 | | | | | | | | |
| Overall | 1-6 | 20-35 | | | | | | | | |
| Conference | 0-0 | 6-18 | | | | | | | | |
| Non-conference | 1-6 | 14-17 | | | | | | | | |
| Home games | 1-3 | 17-19 | | | | | | | | |
| Road games | 0-0 | 3-16 | | | | | | | | |
| Neutral site | 0-3 | 0-0 | | | | | | | | |
| Day games | 1-4 0-2 | 9-18 | | | | | | | | |
| Night games vs. LHSP | 0-2 | 11-17 5-10 | | | | | | | | |
| vs. RHSP | 1-5 | 15-25 | | | | | | | | |
| v3. 11101 | 1-5 | 15-25 | | | | | | | | |
| 1-run games | 0-0 | 5-7 | | | | | | | | |
| 2-run games | 0-0 | 4-5 | | | | | | | | |
| 5+ run games | 1-3 | 7-17 | | | | | | | | |
| Extra innings | 0-0 | 2-3 | | | | | | | | |
| Shutouts | 0-0 | 1-1 | | | | | | | | |
| | | | | | | | | | | |
| Scoring 0-2 runs | 0-2 | 0-12 | | | | | | | | |
| Scoring 3-5 runs | 0-4 | 3-16 | | | | | | | | |
| Scoring 6-9 runs | 0-0 | 9-7 | | | | | | | | |
| Scoring 10+ runs | 1-0 | 8-0 | | | | | | | | |
| Opponent scoring 0-2 ru | ns 0-0 | 4-1 | | | | | | | | |
| Opponent scoring 3-5 ru | | 9-6 | | | | | | | | |
| Opponent scoring 6-9 ru | | 7-12 | | | | | | | | |
| Opponent scoring 10+ r | | 0-16 | | | | | | | | |
| | | | | | | | | | | |
| Scored in 1st inning | 1-2 | 10-6 | | | | | | | | |
| Opponent scores in 1st i | nning 0-3 | 8-17 | | | | | | | | |
| Scores first | 1-2 | 8-8 | | | | | | | | |
| Opponent scores first | 0-4 | 12-27 | | | | | | | | |
| | | 45.0 | | | | | | | | |
| Leading after 6 | 1-0 | 15-2 | | | | | | | | |
| Trailing after 6 | 0-5 | 2-26 | | | | | | | | |
| Tied after 6 | 0-1 | 3-7 | | | | | | | | |
| Leading after 7 | 1-0 | 16-3 | | | | | | | | |
| Trailing after 7 | 0-5 | 3-28 | | | | | | | | |
| Tied after 7 | 0-1 | 1-3 | | | | | | | | |
| | | | | | | | | | | |
| Leading after 8 | 1-0 | 17-2 | | | | | | | | |
| Trailing after 8 | 0-5 | 2-31 | | | | | | | | |
| Tied after 8 | 0-0 | 1.1 | | | | | | | | |
| | | | | | | | | | | |
| Hit O homers | 0-4 | 11-18 | | | | | | | | |
| Hit 1 homer | 0-2 | 4-13 | | | | | | | | |
| Hit 2+ homers | 1-0 | 5-4 | | | | | | | | |
| Opponent hits O homers | 0.1 | 16-14 | | | | | | | | |
| Opponent hits 1 homer | 0-1 | 3-5 | | | | | | | | |
| Opponent hits 2+ home | | 1-16 | | | | | | | | |
| | | | | | | | | | | |
| Made O errors | 0-1 | 8-8 | | | | | | | | |
| Made 1 error | 1-1 | 4-11 | | | | | | | | |
| Made 2+ errors | 0-4 | 8-16 | | | | | | | | |
| | | | | | | | | | | |
| Opponent made O errors | | 7-22 | | | | | | | | |
| Opponent made 1 error | 1-4 | 4-8 | | | | | | | | |
| Opponent made 2+ erro | rs 0-0 | 9-5 | | | | | | | | |
| Out-hit opponent | 1.1 | 13-4 | | | | | | | | |
| Out-hit by opponent | 0-5 | 6-29 | | | | | | | | |
| Hits are tied | 0-0 | 1-2 | | | | | | | | |
| | | | | | | | | | | |
| | | | | | | | | | | |
| 2024 SCORE BY INNI 1 2 | IGS 3456 | 3789X | , | | | | | | | |
| | 3450 7601 | | | | | | | | | |
| - 1 - | | 5 12 5 3 5 | | | | | | | | |
| ····· | | | - | | | | | | | |

| | 2024 SCOI | RE BY | (INN | IING | S | | | | | | |
|---|-----------------|-------|-------|------|---|---|---|----|---|---|----|
| | | 1 | 2 | 3 | 4 | 5 | 6 | 7 | 8 | 9 | Х |
| | Baylor | 7 | 6 | 7 | 6 | 0 | 1 | 2 | 2 | 0 | 31 |
| | Opponent | 4 | 4 | 11 | 6 | 6 | 5 | 12 | 5 | 3 | 56 |
| | | | | | | | | | | | |
| (| @BAYLORBASEBALL | | | | | | | | | | |

| PITCHER | INHERITED | SCORED |
|-------------------|-----------|--------|
| Kobe Andrade | 1 | 0 |
| Ethan Calder | 1 | 0 |
| Gabe Craig | 4 | 2 |
| Tanner Duke | 3 | 3 |
| Jackson Elizondo | 3 | 1 |
| Will Glatch | 2 | 2 |
| Grant Golomb | 2 | 2 |
| Mason Green | 3 | 0 |
| Patrick Hail | 2 | 2 |
| Drew Leach | 5 | 0 |
| Andrew Petrowski | 2 | 0 |
| RJ Ruais | 1 | 0 |
| Stephen Sepulveda | 4 | 1 |
| Jackson Wilkerson | 3 | 3 |
| TOTALS | 36 | 16 |

2023 SAVES

| PITCHER (No.) | vs. I | P (H, R-ER, BB, SO) |
|----------------------|-----------------------|---------------------|
| Grant Golomb (1) | YSU (3/5) | 1.0 (0, 0-0, 1, 2) |
| Cole Stasio (1) | K-State (3/18) | 1.2 (1, 0-0, 0, 2) |
| Hambleton Oliver (1) | K-State (3/19) | 3.0 (1, 0-0, 0, 2) |
| Gabe Craig (1) | Sam Houston (3/21) | 0.1 (0, 0-0, 0, 0) |
| Hambleton Oliver (2) | Oklahoma (4/6) | 1.2 (0, 0-0, 0, 2) |
| Hambleton Oliver (3) | Oklahoma (4/8) | 1.0 (1, 0-0, 0, 0) |
| Gabe Craig (2) | at Texas Tech (4/22) | 1.1 (1, 0-0, 0, 2) |
| Hambleton Oliver (4) | at Tarleton (5/16) | 2.0 (1, 0-0, 0, 2) |
| Hambleton Oliver (5) | CSU Bakersfield (5/20 | 2.2 (2, 0-0, 2, 0) |
| | | |

| MISCELLANEOUS | STATISTICS |
|------------------------------|---------------------------------|
| Current Streak | Lost 3 |
| Current Home Streak | Lost 3 |
| Current Road/Neutral Streak | Lost 3 |
| Current Nonconference Streak | Lost 3 |
| Current Conference Streak | Lost 6 |
| Last Win | Feb. 20, 2024 vs. Lamar (11-5) |
| Last Home Win | Same as above |
| Last Away Win | May 16, 2023 at Tarleton (4-2) |
| Last Loss F | eb. 25, 2024 vs. Indiana (5-15) |
| Last Home Loss | Same as above |
| Last Away Loss | May 14, 2023 at TCU (4-10) |
| | |

GAME 8 - ABILENE CHRISTIAN

| HITTING ST | REAKS | |
|-------------------|---------|---------|
| Player | Longest | Current |
| Enzo Apodaca | 6 | 6 |
| Hunter Simmons | 4 | 4 |
| Hunter Teplanszky | 4 | 4 |
| Gavin Brzozowski | 1 | 3* |
| Will Pendergrass | 3 | 3 |
| Daniel Altman | 1 | 1 |
| Kade Fletcher | 1 | 1 |
| Mason Greer | 2 | 1 |
| Ty Johnson | 4 | 1 |
| Tyriq Kemp | 2 | 1 |
| Brayden Buchanan | 1 | |
| Harrison Caley | 1 | |
| Cortlan Castle | 1 | |
| Cole Posey | 1 | |
| Wesley Jordan | 1 | |
| | | |

*Dates back to 2023 season

| REACHED B | ASE STREA | KS |
|-------------------|-----------|---------|
| Player | Longest | Current |
| Hunter Teplanszky | 7 | 13* |
| Hunter Simmons | 4 | 7* |
| Enzo Apodaca | 6 | 6 |
| Gavin Brzozowski | 1 | 6* |
| Cortlan Castle | 4 | 4 |
| Mason Greer | 4 | 4 |
| Will Pendergrass | 4 | 4 |
| Harrison Caley | 2 | 2 |
| Ty Johnson | 4 | 2 |
| Tyriq Kemp | 2 | 2 |
| Zach Mazoch | 2 | 2 |
| Daniel Altman | 1 | 1 |
| Brayden Buchanan | 2 | 1 |
| Kade Fletcher | 1 | 1 |
| Jack Johnson | 1 | 1 |
| Ryan Martinez | 1 | 1 |
| Wesley Jordan | 2 | |
| Cole Posey | 1 | |

*Dates back to 2023 season

| MULTI-HIT GAMES | | | | | | | | | |
|-------------------|---|---|---|----|-------|--|--|--|--|
| Player | 2 | 3 | 4 | 5+ | Total | | | | |
| Enzo Apodaca | 2 | | 1 | | 3 | | | | |
| Hunter Teplanszky | 3 | | | | 3 | | | | |
| Ty Johnson | 1 | 1 | | | 2 | | | | |
| Hunter Simmons | 2 | | | | 2 | | | | |
| Mason Greer | 1 | | | | 1 | | | | |
| Will Pendergrass | 1 | | | | 1 | | | | |

| MULTI-RBI GAMES | | | | | | | | |
|-----------------|---|---|---|----|-------|--|--|--|
| Player | 2 | 3 | 4 | 5+ | Total | | | |
| Enzo Apodaca | 1 | 1 | | | 2 | | | |
| Ty Johnson | 1 | | | | 1 | | | |
| Hunter Simmons | | | 1 | | 1 | | | |

5

| | FING LINEUP BY | | | | | | | | | | |
|----|-----------------------|----------|--------|-------------|--------|------------|------|------------|-------------|---------|----------|
| TE | OPPONENT | Р | C | 1B | 2B | 3B | SS | LF | CF | RF | DH |
| 6 | vs. NEBRASKA | MARRIOTT | CALEY | PENDERGRASS | GREER | TEPLANSZKY | KEMP | JORDAN | JOHNSON, T. | APODACA | SIMMONS |
| 1 | vs. OREGON | McKINNEY | CASTLE | PENDERGRASS | GREER | TEPLANSZKY | KEMP | BRZOZOWSKI | JOHNSON, T. | APODACA | SIMMONS |
| } | vs. TENNESSEE | MATHESON | CALEY | BUCHANAN | GREER | TEPLANSZKY | KEMP | JORDAN | JOHNSON, T. | APODACA | SIMMONS |
|) | LAMAR | DUKE | CASTLE | PENDERGRASS | GREER | TEPLANSZKY | KEMP | SIMMONS | JOHNSON, T. | APODACA | JORDAN |
| } | INDIANA | MARRIOTT | CALEY | PENDERGRASS | GREER | TEPLANSZKY | KEMP | SIMMONS | JOHNSON, T. | APODACA | JORDAN |
| ļ | INDIANA | McKINNEY | CASTLE | PENDERGRASS | GREER | TEPLANSZKY | KEMP | JORDAN | JOHNSON, T. | APODACA | MAZOCH |
| 5 | INDIANA | MATHESON | MAZOCH | GREER | ALTMAN | TEPLANSZKY | KEMP | FLETCHER | JOHNSON, T. | APODACA | BUCHANAN |
| } | ABILENE CHRISTIAN | | | | | | | | | | 20011111 |
| , | ORAL ROBERTS | | | | | | | | | | |
| | ORAL ROBERTS | | | | | | | | | | |
| | ORAL ROBERTS | | | | | | | | | | |
| | DALLAS BAPTIST | | | | | | | | | | |
| | | | | | | | | | | | |
| | at HOUSTON | | | | | | | | | | |
| | at HOUSTON | | | | | | | | | | |
|) | at HOUSTON | | | | | | | | | | |
| - | STEPHEN F. AUSTIN | | | | | | | | | | |
| ō | TEXAS TECH | | | | | | | | | | |
| 6 | TEXAS TECH | | | | | | | | | | |
| 7 | TEXAS TECH | | | | | | | | | | |
|) | at SAM HOUSTON | | | | | | | | | | |
| 2 | at TEXAS | | | | | | | | | | |
| 3 | at TEXAS | | | | | | | | | | |
| 4 | at TEXAS | | | | | | | | | | |
| 6 | UTSA | | | | | | | | | | |
| 8 | CINCINNATI | | | | | | | | | | |
| 9 | CINCINNATI | | | | | | | | | | |
| 0 | CINCINNATI | | | | | | | | | | |
| | | | | | | | | | | | |
| | HCU INCARNATE WORD | | | | | | | | | | |
| | INCARNATE WORD | | | | | | | | | | |
| | INCARNATE WORD | | | | | | | | | | |
| | INCARNATE WORD | | | | | | | | | | |
| | at DALLAS BAPTIST | | | | | | | | | | |
| 1 | at BYU | | | | | | | | | | |
| 2 | at BYU | | | | | | | | | | |
| } | at BYU | | | | | | | | | | |
| 6 | at UT ARLINGTON | | | | | | | | | | |
| 9 | KANSAS | | | | | | | | | | |
|) | KANSAS | | | | | | | | | | |
| 1 | KANSAS | | | | | | | | | | |
| } | SAM HOUSTON | | | | | | | | | | |
| 5 | at WEST VIRGINIA | | | | | | | | | | |
| 7 | at WEST VIRGINIA | | | | | | | | | | |
| } | at WEST VIRGINIA | | | | | | | | | | |
| | | | | | | | | | | | |
|) | UT ARLINGTON | | | | | | | | | | |
| | TCU | | | | | | | | | | |
| | TCU | | | | | | | | | | |
| | TCU | | | | | | | | | | |
| | TARLETON | | | | | | | | | | |
|) | at OKLAHOMA | | | | | | | | | | |
| | at OKLAHOMA | | | | | | | | | | |
| | at OKLAHOMA | | | | | | | | | | |
| | at TCU | | | | | | | | | | |
| | UCF | | | | | | | | | | |
| | UCF | | | | | | | | | | |
| | | | | | | | | | | | |

| | AYLOR BASEBALL GA | | DED | | | | | G | AME 8 - AB | SILENE CHRISTIAN |
|------------|----------------------------------|-------------|-------------|-------------|------------|------------|-------------|-------------|------------|------------------|
| | TING LINEUP BY | | | 2 | 4 | F | C | 7 | 0 | 0 |
| DATE | | | 2 | 3 | 4 | 5 | 6 | 7 | 8 | 9 |
| 2/16 | vs. NEBRASKA | APODACA | Johnson, T. | SIMMONS | TEPLANSZKY | JORDAN | GREER | PENDERGRASS | KEMP | CALEY |
| 2/17 | vs. OREGON | APODACA | JOHNSON, T. | TEPLANSZKY | SIMMONS | BRZOZOWSKI | GREER | PENDERGRASS | KEMP | CASTLE |
| 2/18 | vs. TENNESSEE | APODACA | SIMMONS | TEPLANSZKY | JORDAN | GREER | JOHNSON, T. | BUCHANAN | KEMP | CALEY |
| 2/20 | LAMAR | APODACA | TEPLANSZKY | JOHNSON, T. | SIMMONS | GREER | JORDAN | PENDERGRASS | KEMP | CASTLE |
| 2/23 | INDIANA | APODACA | TEPLANSZKY | JOHNSON, T. | SIMMONS | GREER | JORDAN | PENDERGRASS | KEMP | CALEY |
| 2/24 | INDIANA | APODACA | TEPLANSZKY | JOHNSON, T. | JORDAN | GREER | MAZOCH | PENDERGRASS | KEMP | CASTLE |
| 2/25 | INDIANA | JOHNSON, T. | TEPLANSZKY | APODACA | MAZOCH | GREER | BUCHANAN | ALTMAN | KEMP | FLETCHER |
| 2/28 | ABILENE CHRISTIAN | | | | | | | | | |
| 3/1 | ORAL ROBERTS | | | | | | | | | |
| 3/2 | ORAL ROBERTS | | | | | | | | | |
| 3/3 | ORAL ROBERTS | | | | | | | | | |
| 3/5 | DALLAS BAPTIST | | | | | | | | | |
| 3/8 | at HOUSTON | | | | | | | | | |
| 3/9 | at HOUSTON | | | | | | | | | |
| 3/10 | at HOUSTON | | | | | | | | | |
| 3/12 | STEPHEN F. AUSTIN | | | | | | | | | |
| 3/15 | TEXAS TECH | | | | | | | | | |
| 3/16 | TEXAS TECH | | | | | | | | | |
| 3/17 | TEXAS TECH | | | | | | | | | |
| 3/19 | at SAM HOUSTON | | | | | | | | | |
| 3/22 | at TEXAS | | | | | | | | | |
| 3/23 | at TEXAS | | | | | | | | | |
| 3/24 | at TEXAS | | | | | | | | | |
| 3/26 | UTSA | | | | | | | | | |
| 3/28 | CINCINNATI | | | | | | | | | |
| 3/29 | CINCINNATI | | | | | | | | | |
| 3/30 | CINCINNATI | | | | | | | | | |
| 4/2 | HCU | | | | | | | | | |
| 4/5 4/6 | INCARNATE WORD | | | | | | | | | |
| 4/6 4/7 | INCARNATE WORD INCARNATE WORD | | | | | | | | | |
| 4/9 | at DALLAS BAPTIST | | | | | | | | | |
| 4/11 | at BYU | | | | | | | | | |
| 4/12 | at BYU | | | | | | | | | |
| 4/13 | at BYU | | | | | | | | | |
| 4/16 | at UT ARLINGTON | | | | | | | | | |
| 4/19 | KANSAS | | | | | | | | | |
| 4/20 | KANSAS | | | | | | | | | |
| 4/21 | KANSAS | | | | | | | | | |
| 4/23 | SAM HOUSTON | | | | | | | | | |
| 4/26 | at WEST VIRGINIA | | | | | | | | | |
| 4/27 | at WEST VIRGINIA | | | | | | | | | |
| 4/28 | at WEST VIRGINIA | | | | | | | | | |
| 4/30 | UT ARLINGTON | | | | | | | | | |
| 5/3 | TCU | | | | | | | | | |
| 5/4 | TCU | | | | | | | | | |
| 5/5 | TCU | | | | | | | | | |
| 5/7 | TARLETON | | | | | | | | | |
| 5/10 | at OKLAHOMA | | | | | | | | | |
| 5/11 | at OKLAHOMA | | | | | | | | | |
| 5/12 | at OKLAHOMA | | | | | | | | | |
| 5/14 | at TCU | | | | | | | | | |
| 5/16 | UCF | | | | | | | | | |
| 5/17 | UCF | | | | | | | | | |
| 5/18 | UCF | | | | | | | | | |
| | | | | | | | | | | |

GAME 8 - ABILENE CHRISTIAN

GAME 8 - ABILENE CHRISTIAN LAST TIME A BAYLOR PLAYER...

| and a shared in the sector of | - | Jack Pineda (vs Oklahoma State, May 20, 202 Jared McKenzie (vs. ETSU, April 1, 202 |
|--|---|---|
| it is grant solimpine mer | | |
| it a game avining home nat | • | |
| lit voo hom runs: | - | |
| ik these hore runs: | | |
| innered from both oldes of the plote | | |
| Jared Wicksnois for Otkihomes State, May 19, 2022 (16):7. Jamened in these straight games: | | • • • • |
| Hunter Simons (at DBU; vs. Toras April 114, 202 innered in from straight games: | | |
| Artenio Videz (s. Stara, Agril 15-18, vz. Sama, Agril 15-18, vz. Stara, Agril 17, 202 momend in both games of a doublebader | - | |
| Jonered in four straight games: | - | |
| | | |
| anered in both games of a doubleheader | lomered in four straight games: | Josh Ludy (vs. KSU, vs. Oklahoma, vs. Oral Robert |
| it for the cycle: | | |
| lad a walk off hit (non-HR): | lomered in both games of a doubleheader: | Antonio Valdez (at Kansas, April 17, 202 |
| ad a walk off home run: | lit for the cycle: | Josh Ford (at Texas Tech, May 23, 200 |
| leached in six straight plate appearances (one game): | ład a walk-off hit (non-HR): | Hunter Teplanszky (2-RBI single in 9th vs. Texas, April 14, 202 |
| eached in six or more straight plate appearances: | lad a walk-off home run: | Antonio Valdez (vs. Oklahoma State, May 19, 202 |
| eached in six or more straight plate appearances: | Reached in six straight plate annearances (one name): | |
| cored five or more runs in a game: | | |
| lad eight or more consecutive hits: | leached safely in 30 or more consecutive games: | Davis Wendzel (March 10-May 13, 2018) (3 |
| lad eight or more consecutive hits: | cored five or more runs in a game: | Tre Richardson (at Oklahoma, March 27. 2022) (|
| ad six or more hits in a game: | - | |
| lad four or more RBI in a game: Hunter Simmons (vs. Lamar, Feb. 20, 2024) [lad five or more RBI in a game: Josh Ludy Branch (vs. HCU, Feb. 21, 2023) [lad six or more RBI in a game: Josh Ludy Iat Kanasa State, April 15, 2012) [lad six or more RBI in a game: Josh Ludy (at Kanasa State, April 15, 2012) [lad sight or more RBI in a game: Josh Ludy (at Kanasa State, April 16, 2012) [list three or more doubles in a game Andy Thomas (March 17, 2019 vs. Cal Poly) [list two or more triples in a game: | - | |
| lad five or more RBI in a game: Kolby Branch (vs. HCU, Feb. 21, 2023) [dad sive or more RBI in a game: Kolby Branch (vs. HCU, Feb. 21, 2023) [dad sig seven or more RBI in a game: Shea Langeliers (vs. Omaha, June 1, 2019) (1 if three or more doubles in a game: Kyle Nevin (vs. Texas Tech, May 1 2022) [if tour or more doubles in a game: Kyle Nevin (vs. Texas Tech, May 1 2022) [if tour or more doubles in a game: Kyle Nevin (vs. Texas Southern, March 20, 2007) [if two or more triples in a game: Lit two or more triples in a game: Lit two or more triples in a game: Lit two axtra-base hits in an inning: Lit two axtra-base hits in an inning: Lit two axtra-base hits in a game: Lit two bases in a game: Lit the borne: Lit two armore times in a game: Lit two armore batters in a game: Lit | - | |
| lad six or more RBI in a game: | | |
| lad seven or more RBI in a game: | lad five or more RBI in a game: | Kolby Branch (vs. HCU, Feb. 21, 2023) (|
| lad eight or more RBI in a game: | lad six or more RBI in a game: | Kolby Branch (vs. HCU, Feb. 21, 2023) (|
| lad eight or more RBI in a game: | - | |
| it three or more doubles in a game | - | |
| iit four or more doubles in a game | | - |
| it two or more triples in a game: | - | |
| it two extra-base hits in an inning: | nt rour or more doubles in a game | Andy Thomas (March 17, 2019 vs. Cal Poly) |
| tole three bases in a game: | lit two or more triples in a game: | *** Beamer Weems (vs. Texas Southern, March 20, 2007) |
| tole four bases in a game: | lit two extra-base hits in an inning: | Jared McKenzie (vs. Kansas State, May 9, 2021; 5th inn.) (2B, 2 |
| tole four bases in a game: | Stole three bases in a game: | Jack Pineda (vs. Tennessee, March 5, 2022) (|
| tole home: | Stole four bases in a name: | |
| Valked four or more times in a game: | | |
| Valked four or more times in a game: | | |
| lad a scoreless streak of at least 20 innings: | Valked three or more times in a game: | |
| lad a scoreless streak of at least 20 innings: | 0 | |
| lad a scoreless streak of at least 25 innings: | 0 | |
| lad a scoreless streak of at least 25 innings: | Valked four or more times in a game: | Gavin Brzozowski (vs Youngstown State, March 3, 2023) (|
| lad a streak of at least 20 innings without an earned run: | Valked four or more times in a game: | Gavin Brzozowski (vs Youngstown State, March 3, 2023) (|
| hrew a nine-inning one-hitter: | Valked four or more times in a game: lad 10 or more consecutive scoreless outings: lad a scoreless streak of at least 20 innings: | |
| Adam Muirhead (at Sam Houston, April 18, 202 truck out 10 or more batters in a game: Mason Marriott (vs. Nebraska, Feb. 16, 2024) (1 truck out 11 or more batters in a game: Blake Helton (vs. Youngstown State, March 3, 2023) (1 truck out 12 or more batters in a game: Paul Dickens (vs. Kansas, March 30, 2019) (1 truck out 13 or more batters in a game: Logan Verrett (vs. Louisiana Tech, March 11, 2011) (1 truck out 14 or more batters in a game: Logan Verrett (vs. Louisiana Tech, March 11, 2011) (1 truck out 14 or more batters in a game in relief: Jacob Ashkinos (at DBU, March 20, 2018) truck out 10 or more batters in a game in relief: Jacob Ashkinos (at DBU, March 20, 2018) truck out 10 or more batters in a game in relief: Jacob Ashkinos (vs. NC A&T, April 1, 2009) (1 titched a 9-inning complete game shutout: Tyler Thomas (vs. NC A&T, April 1, 2029) (1 titched back-to-back complete games: Cody Bradford (vs. TCU, April 20, 201 (at Kansas State, April 27, 201 Jason Jennings (at Iowa State, May 14, 196 titched back-to-back complete game shutouts: *Cody Bradford (vs. TCU, April 20, 201 (at Kansas State, April 27, 201 (at Kansas State, April 27, 201 | Valked four or more times in a game: lad 10 or more consecutive scoreless outings: lad a scoreless streak of at least 20 innings: | |
| Struck out 10 or more batters in a game: Mason Marriott (vs. Nebraska, Feb. 16, 2024) (1 Struck out 11 or more batters in a game: Blake Helton (vs. Youngstown State, March 3, 2029) (1 Struck out 12 or more batters in a game: Paul Dickens (vs. Kansas, March 30, 2019) (1 Struck out 13 or more batters in a game: Logan Verrett (vs. Louisiana Tech, March 11, 2011) (1 Struck out 14 or more batters in a game: Logan Verrett (vs. Louisiana Tech, March 11, 2011) (1 Struck out 14 or more batters in a game: Logan Verrett (vs. Louisiana Tech, March 11, 2011) (1 Struck out eight or more batters in a game in relief: Jacob Ashkinos (at DBU, March 20, 2018) (1 Struck out 10 or more batters in a game in relief: Jacob Ashkinos (at DBU, March 20, 2018) (1 Struck out 10 or more batters in a game in relief: Tyler Thomas (vs. NC A&T, April 1, 2029) (1 Struck out 10 or more batters games: Cody Bradford (vs. TCU, April 20, 201 Struck out 10 or more batters games: Cody Bradford (vs. TCU, April 20, 201 Struck out 10 or more batters game shutout: Jason Jennings (at Iowa State, May 14, 198 Struck out 10 or more batter game shutouts: *Cody Bradford (vs. TCU, April 20, 201 Struck out 10 or more batter game shutouts: *Cody Bradford (vs. TCU, April 20, 201 Struck out 10 or more batter game shutouts: *Cody Bradford (vs. TCU, A | Valked four or more times in a game: Add 10 or more consecutive scoreless outings: Iad a scoreless streak of at least 20 innings: Iad a scoreless streak of at least 25 innings: Iad a streak of at least 20 innings without an earned run: . | |
| Struck out 10 or more batters in a game: Mason Marriott (vs. Nebraska, Feb. 16, 2024) (1 Struck out 11 or more batters in a game: Blake Helton (vs. Youngstown State, March 3, 2029) (1 Struck out 12 or more batters in a game: Paul Dickens (vs. Kansas, March 30, 2019) (1 Struck out 13 or more batters in a game: Logan Verrett (vs. Louisiana Tech, March 11, 2011) (1 Struck out 14 or more batters in a game: Logan Verrett (vs. Louisiana Tech, March 11, 2011) (1 Struck out 14 or more batters in a game: Logan Verrett (vs. Louisiana Tech, March 11, 2011) (1 Struck out eight or more batters in a game in relief: Jacob Ashkinos (at DBU, March 20, 2018) (1 Struck out 10 or more batters in a game in relief: Jacob Ashkinos (at DBU, March 20, 2018) (1 Struck out 10 or more batters in a game in relief: Tyler Thomas (vs. NC A&T, April 1, 2029) (1 Struck out 10 or more batters games: Cody Bradford (vs. TCU, April 20, 201 Struck out 10 or more batters games: Cody Bradford (vs. TCU, April 20, 201 Struck out 10 or more batters game shutout: Jason Jennings (at Iowa State, May 14, 198 Struck out 10 or more batter game shutouts: *Cody Bradford (vs. TCU, April 20, 201 Struck out 10 or more batter game shutouts: *Cody Bradford (vs. TCU, April 20, 201 Struck out 10 or more batter game shutouts: *Cody Bradford (vs. TCU, A | Valked four or more times in a game: lad 10 or more consecutive scoreless outings: lad a scoreless streak of at least 20 innings: lad a scoreless streak of at least 25 innings: lad a streak of at least 20 innings without an earned run: . 'hrew a nine-inning no-hitter: | |
| truck out 11 or more batters in a game: | Valked four or more times in a game: lad 10 or more consecutive scoreless outings: lad a scoreless streak of at least 20 innings: lad a scoreless streak of at least 25 innings: lad a streak of at least 20 innings without an earned run: 'hrew a nine-inning no-hitter: | |
| truck out 12 or more batters in a game: | Valked four or more times in a game: | |
| truck out 13 or more batters in a game: | Valked four or more times in a game: | |
| truck out 14 or more batters in a game:Logan Verrett (vs. Louisiana Tech, March 11, 2011) (1 truck out light or more batters in a game in relief:Jacob Ashkinos (at DBU, March 20, 2018) (1 truck out 10 or more batters in a game in relief: | Valked four or more times in a game: | |
| truck out eight or more batters in a game in relief: | Valked four or more times in a game: | |
| truck out 10 or more batters in a game in relief: | Valked four or more times in a game: | |
| itched a 9-inning complete game shutout: | Valked four or more times in a game: | |
| itched back-to-back complete games:Cody Bradford (vs. TCU, April 20, 201 | Valked four or more times in a game: | |
| (at Kansas State, April 27, 201 Jason Jennings (at Iowa State, May 14, 195 (vs. Missouri, May 19, 195 itched back-to-back complete game shutouts: (at Kansas State, April 20, 201 (at Kansas State, April 27, 201 | Jalked four or more times in a game: ad 10 or more consecutive scoreless outings: ad a scoreless streak of at least 20 innings: ad a scoreless streak of at least 20 innings: ad a scoreless streak of at least 25 innings: ad a streak of at least 20 innings without an earned run: hrew a nine-inning no-hitter: hrew a nine-inning no-hitter: truck out four batters in an inning: truck out 10 or more batters in a game: truck out 11 or more batters in a game: truck out 12 or more batters in a game: truck out 13 or more batters in a game: truck out 14 or more batters in a game: truck out 14 or more batters in a game: | |
| Jason Jennings (at Iowa State, May 14, 199 | Valked four or more times in a game: | |
| itched back-to-back complete game shutouts: | Valked four or more times in a game: | Gavin Brzozowski (vs Youngstown State, March 3, 2023) |
| itched back-to-back complete game shutouts: | Valked four or more times in a game: | Gavin Brzozowski (vs Youngstown State, March 3, 2023) (|
| | Valked four or more times in a game: | Gavin Brzozowski (vs Youngstown State, March 3, 2023) (|
| | Walked four or more times in a game: 4ad 10 or more consecutive scoreless outings: 4ad a scoreless streak of at least 20 innings: 4ad a scoreless streak of at least 25 innings: 4ad a scoreless streak of at least 25 innings: 4ad a scoreless streak of at least 25 innings: 4ad a scoreless streak of at least 25 innings: 4ad a streak of at least 20 innings without an earned run: Fhrew a nine-inning no-hitter: Struck out four batters in an inning: Struck out 10 or more batters in a game: Struck out 11 or more batters in a game: Struck out 12 or more batters in a game: Struck out 13 or more batters in a game: Struck out 14 or more batters in a game in relief: Struck out 10 or more batters in a game in relief: Struck out 10 or more batters in a game in relief: Struck out 10 or more batters in a game in relief: Struck out 10 or more batters in a game in relief: Struck out 10 or more batters in a game in relief: Struck out 10 or more batters in a game in relief: Struck out 10 or more batters in a game in relief: Struck out 10 or more batters in a game in relief: Struck out 10 or more batters in a game in relief: Struck out 10 or more batters in a game in relief: | Gavin Brzozowski (vs Youngstown State, March 3, 2023) (|
| ao an unassisted triple play:Scott Morrison (at Rice, April 27, 195 | Walked four or more times in a game: Ida 10 or more consecutive scoreless outings: Ida a scoreless streak of at least 20 innings: Ida a scoreless streak of at least 25 innings: Ida a scoreless streak of at least 25 innings: Ida a streak of at least 20 innings without an earned run: Ida a streak of at least 20 innings without an earned run: If rew a nine-inning no-hitter: Frew a nine-inning no-hitter: Struck out four batters in an inning: Struck out 10 or more batters in a game: Struck out 11 or more batters in a game: Struck out 12 or more batters in a game: Struck out 13 or more batters in a game: Struck out 14 or more batters in a game in relief: Struck out 10 or more batters in a game in relief: Struck out 10 or more batters in a game in relief: Struck out 10 or more batters in a game in relief: Struck out 10 or more batters in a game in relief: Struck out 10 or more batters in a game in relief: Struck out 10 or more batters in a game in relief: Struck out 10 or more batters in a game in relief: Struck out 10 or more batters in a game in relief: Struck out 10 or more batters in a game in relief: Struck out 10 or more batters in a game in relief: <t< td=""><td>Gavin Brzozowski (vs Youngstown State, March 3, 2023) (</td></t<> | Gavin Brzozowski (vs Youngstown State, March 3, 2023) (|
| | Walked four or more times in a game: dad 10 or more consecutive scoreless outings: lad a scoreless streak of at least 20 innings: lad a scoreless streak of at least 20 innings: lad a scoreless streak of at least 20 innings: lad a scoreless streak of at least 20 innings: lad a scoreless streak of at least 20 innings without an earned run: . Threw a nine-inning no-hitter: Struck out four batters in an inning: Struck out 10 or more batters in a game: Struck out 12 or more batters in a game: Struck out 13 or more batters in a game: Struck out 13 or more batters in a game: Struck out 14 or more batters in a game: Struck out 14 or more batters in a game: Struck out 10 or more batters in a game: Struck out 10 or more batters in a game in relief: Struck out 10 or more batters in a game in relief: Pitched a S-inning complete game shutout: Pitched back-to-back complete games: | Gavin Brzozowski (vs Youngstown State, March 3, 2023) |
| | falked four or more times in a game: ad 10 or more consecutive scoreless outings: ad a scoreless streak of at least 20 innings: ad a scoreless streak of at least 25 innings: ad a scoreless streak of at least 25 innings: ad a streak of at least 20 innings: ad a streak of at least 20 innings without an earned run: hrew a nine-inning no-hitter: hrew a nine-inning one-hitter: truck out four batters in an inning: truck out 10 or more batters in a game: truck out 11 or more batters in a game: truck out 12 or more batters in a game: truck out 13 or more batters in a game: truck out 14 or more batters in a game in relief: truck out 10 or more batters in a game in relief: truck out 10 or more batters in a game in relief: truck out 10 or more batters in a game in relief: itched a 9-inning complete game shutout: itched back-to-back complete games: itched back-to-back complete game shutouts: ad an unassisted triple play: | Gavin Brzozowski (vs Youngstown State, March 3, 2023) |
| | Valked four or more times in a game: | Gavin Brzozowski (vs Youngstown State, March 3, 2023) |

Bold indicates 2024 season

| LAST TIME A BAYLOR TEAM lad five or more doubles in an inning: | |
|---|--|
| ład seven or more doubles in a game: ład 10 or more doubles in a game: | |
| ład two or more triples in an inning: | |
| lad three or more triples in a game: | March 24, 2018 (vs. Kansas) |
| lad back-to-back home runs: | |
| lit three or more home runs in an inning: | April 5, 2009 (at Kansas, 7th inn.) |
| lit four or more home runs in an inning: lit three or more home runs in game: | |
| lit four or more home runs in game: | |
| lit five or more home runs in game: | |
| lit eight or more home runs in game: lomered in 10 consecutive games: | |
| cored 15 or more runs in a game: | April 15, 2022 (vs. Kansas) |
| cored 20 or more runs in a game: | |
| cored 25 or more runs in a game: cored 7 or more runs in an inning: | |
| cored 8 or more runs in an inning: | March 19, 2023 (vs. Kansas State, 6th inn.) |
| cored 9 or more runs in an inning: cored 10 or more runs in an inning: | |
| cored 12 or more runs in an inning: | |
| cored 13 or more runs in an inning: | |
| Overcame a deficit of four or more runs in a win: Overcame a deficit of five or more runs in a win: | |
| lvercame a deficit of six or more runs in a win: | |
| Overcame a deficit of seven or more runs in a win: | May 19, 2022 (vs. Oklahoma State) (8) (3-11, 13- |
| Overcame a deficit of eight or more runs in a win: Overcame a deficit of nine or more runs in a win: | |
| Overcame a deficit of three or more runs in the 9th to win at home: | May 21, 2010 (vs. Oklahoma State) (3) (5-2, |
| Overcame a deficit of three or more runs in the 9th to win on the road: | |
| Valked 10 or more times in a game: Valked 15 or more times in a game: | |
| Batted around in back-to-back innings: | |
| Batted around in three consecutive innings: Batted around twice in one inning: | |
| lad five or more consecutive hits: | |
| lad six or more consecutive hits: | |
| lad seven or more consecutive hits: lad seven or more consecutive batters reach base safely: | |
| lad eight or more consecutive batters reach base safely: | March 29, 2022 (vs UT Arlington, 2nd inn.) |
| lad nine or more consecutive batters reach base safely: lad four or more consecutive extra-base hits: | |
| ład six or more extra-base hits in an inning: | |
| lad 10 or more extra-base hits in a game: | |
| lad all nine starters record multiple-hit games: lad all nine starters hit safely in a game: | |
| ład all nine starters score a run in a game: | |
| lad all nine starters hit safely and score a run in a game: lad 10 or more batters hit safely in a game: | |
| lad two players score five runs each in a game: | |
| | (Brooks Kimmey & Jon Ringenb |
| ład four consecutive pinch hits: | |
| Stole seven or more bases in a game: | March 5, 2022 (vs. Tennessee) |
| Stole eight or more bases in a game: Stole nine or more bases in a game: | |
| Stole 15 or more consecutive bases without being caught: | |
| Vas shut out: | April 29, 2023 (10-0 vs. No. 17 West Virgi |
| Vas shut out in consecutive games: Vas shut out in three consecutive games: | |
| | |
| No-hit the opposition:Feb. 15, 2 | |
| lo-hit the opposition, nine innings: Vas no-hit: | |
| Dne-hit the opposition, nine innings: | April 20, 2018 (6-0 vs. T |
| Shut out an opponent (7-inning game): Shut out an opponent (9-inning game): | |
| Shut out a top-10 opponent (9-inning game): | |
| Shut out a ranked opponent (9·inning game): | March 16, 2018 (2-0 vs. No. 8 Texas Te |
| Shut out two consecutive opponents: | |
| Turned a triple play: lit into a triple play: | |
| Valked 15 or more batters: | * March 23, 1996 (vs. Texas Tech) |
| itruck out 5 or more consecutive batters: itruck out 6 or more consecutive batters: | |
| Struck out 12 or more batters (9-inn): | |
| Struck out 13 or more batters (9-inn): | |
| Struck out 14 or more batters (9-inn): Struck out 15 or more batters (9-inn): | |
| truck out 16 or more batters (9-inn): | March 10, 2023 (vs. Mercer) |
| ad consecutive starters with 10 or more strikeouts: | |
| wept a three-game series: | |
| wept a four-game series: | April 1-3, 2021 (vs. NC A |
| wept back-to-back three-game series: | |
| wept three straight three-game series: wept four or more three-game series: | |
| • | at Kansas State, Texas A& |
| Swept a three-game home series: Swept a three-game home Big 12 series: | |
| Swept a three-game home Big 12 series: Swept a three-game road series: | |
| wept a three-game road Big 12 series: | April 26-28, 2019 (at T |
| Vas swept in a three game series: | |
| Nas swept in a three-game home series (non-split series): Vas swept in a three-game home Big 12 series (non-split series): | |
| | |
| Vas swept in a three-game road Big 12 series (non-split series): | |
| Vas swept in a three-game road Big 12 series (non-split series): Swept a conference home doubleheader: | April 11, 2009 (vs. Misso |
| Vas swept in a three-game road Big 12 series (non-split series): | April 11, 2009 (vs. Misso |

* - school record ** - ties school record † - ties Big 12 record **Bold** indicates 2024 season



2024 Baylor Bears Baseball Overall Statistics for Baylor (as of Feb 26, 2024) (All games Sorted by Batting avg)



Record: 1-6 Home: 1-3 Away: 0-0 Neutral: 0-3 Big 12: 0-0

| Player | avg | gp-gs | ab | r | h | 2b 3 | 3b | hr | rbi | tb | slg% | bb | hp | so g | Jdp | ob% | sf | sh | sb-att | ро | а | e fld% |
|--------------------|------|-------|-----|----|----|------|----|----|-----|-----|------|----|----|------|-----|-------|----|----|--------|-----|----|---------|
| Apodaca, Enzo | .393 | 7-7 | 28 | 5 | 11 | 1 | 1 | 1 | 7 | 17 | .607 | 1 | 2 | 2 | 0 | .438 | 1 | 0 | 1-1 | 9 | 0 | 2 .818 |
| Teplanszky, Hunter | .321 | 7-7 | 28 | 4 | 9 | 0 | 0 | 1 | 3 | 12 | .429 | 3 | 1 | 8 | 1 | .406 | 0 | 0 | 0-0 | 3 | 14 | 1 .944 |
| Johnson, Ty | .267 | 7-7 | 30 | 4 | 8 | 1 | 1 | 0 | 3 | 11 | .367 | 1 | 0 | 9 | 0 | .290 | 0 | 0 | 0-0 | 19 | 0 | 0 1.000 |
| Pendergrass, Will | .227 | 7-5 | 22 | 2 | 5 | 1 | 0 | 0 | 2 | 6 | .273 | 1 | 1 | 7 | 1 | .292 | 0 | 0 | 0-0 | 33 | 4 | 1 .974 |
| Greer, Mason | .167 | 7-7 | 24 | 1 | 4 | 0 | 0 | 1 | 3 | 7 | .292 | 3 | 1 | 8 | 0 | .286 | 0 | 0 | 0-0 | 22 | 12 | 1 .971 |
| Kemp, Tyriq | .150 | 7-7 | 20 | 1 | 3 | 0 | 0 | 0 | 0 | 3 | .150 | 2 | 0 | 4 | 0 | .227 | 0 | 0 | 0-1 | 8 | 9 | 1 .944 |
| Jordan, Wesley | .111 | 6-5 | 18 | 2 | 2 | 1 | 0 | 0 | 1 | 3 | .167 | 2 | 1 | 8 | 0 | .238 | 0 | 0 | 0-0 | 4 | 0 | 0 1.000 |
| | | | | | | | | | | | | | | | | | | | | | | |
| Altman, Daniel | .500 | 1-1 | 2 | 0 | 1 | 0 | 0 | 0 | 1 | 1 | .500 | 0 | 0 | 1 | 0 | .500 | 0 | 0 | 0-0 | 1 | 2 | 1 .750 |
| Brzozowski, Gavin | .500 | 1-1 | 2 | 0 | 1 | 0 | 0 | 0 | 1 | 1 | .500 | 1 | 0 | 0 | 0 | .667 | 0 | 0 | 0-0 | 1 | 0 | 1 .500 |
| Simmons, Hunter | .353 | 5-5 | 17 | 3 | 6 | 2 | 1 | 1 | 6 | 13 | .765 | 2 | 0 | 5 | 0 | .421 | 0 | 0 | 0-0 | 4 | 0 | 1 .800 |
| Fletcher, Kade | .250 | 3-1 | 4 | 0 | 1 | 0 | 0 | 0 | 1 | 1 | .250 | 1 | 0 | 2 | 0 | .333 | 1 | 0 | 0-0 | 1 | 0 | 0 1.000 |
| Posey, Cole | .143 | 5-0 | 7 | 0 | 1 | 0 | 0 | 0 | 1 | 1 | .143 | 1 | 0 | 2 | 0 | .250 | 0 | 0 | 0-0 | 4 | 0 | 0 1.000 |
| Caley, Harrison | .143 | 3-3 | 7 | 3 | 1 | 0 | 0 | 1 | 1 | 4 | .571 | 2 | 0 | 3 | 0 | .333 | 0 | 0 | 0-0 | 28 | 4 | 0 1.000 |
| Buchanan, Brayden | .111 | 5-2 | 9 | 1 | 1 | 0 | 0 | 0 | 0 | 1 | .111 | 3 | 0 | 4 | 0 | .333 | 0 | 0 | 1-1 | 12 | 1 | 0 1.000 |
| Castle, Cortlan | .111 | 4-3 | 9 | 3 | 1 | 0 | 0 | 0 | 0 | 1 | .111 | 2 | 1 | 1 | 0 | .333 | 0 | 0 | 0-0 | 26 | 5 | 0 1.000 |
| Mazoch, Zach | .000 | 4-2 | 4 | 1 | 0 | 0 | 0 | 0 | 0 | 0 | .000 | 2 | 1 | 1 | 1 | .429 | 0 | 0 | 0-0 | 4 | 1 | 0 1.000 |
| Johnson, Jack | .000 | 4-0 | 1 | 0 | 0 | 0 | 0 | 0 | 0 | 0 | .000 | 1 | 0 | 1 | 0 | .500 | 0 | 0 | 0-0 | 0 | 2 | 0 1.000 |
| Bergman, Caleb | .000 | 5-0 | 1 | 0 | 0 | 0 | 0 | 0 | 0 | 0 | .000 | 0 | 0 | 0 | 0 | .000 | 0 | 0 | 0-0 | 0 | 0 | 0.000 |
| Martinez, Ryan | .000 | 1-0 | 0 | 1 | 0 | 0 | 0 | 0 | 0 | 0 | .000 | 1 | 0 | 0 | 0 | 1.000 | 0 | 0 | 0-0 | 0 | 0 | 0.000 |
| Totals | .236 | 7 | 233 | 31 | 55 | 6 | 3 | 5 | 30 | 82 | .352 | 29 | 8 | 66 | 3 | .338 | 2 | 0 | 2-3 | 183 | 57 | 12 .952 |
| Opponents | .298 | 7 | 248 | 56 | 74 | 16 | 2 | 13 | 50 | 133 | .536 | 37 | 7 | 70 | 5 | .400 | 3 | 1 | 5-7 | 183 | 52 | 5 .979 |

LOB - Team (58), Opp (57). DPs turned - Team (9), Opp (6).

(All games Sorted by Earned run avg)

| Player | era | w-l | app g | 5 (| cg | sho | sv | ip | h | r | er | bb | so | 2b | 3b | hr l | b/avg | wp | hp | bk s | sfa | sha |
|--------------------|-------|-----|-------|-----|----|-----|----|------|----|----|----|----|----|----|----|------|-------|----|----|------|-----|-----|
| McKinney, Collin | 6.48 | 0-1 | 2 | 2 | 0 | 0/0 | 0 | 8.1 | 9 | 6 | 6 | 3 | 8 | 1 | 0 | 2 | .265 | 0 | 1 | 0 | 0 | 0 |
| Marriott, Mason | 7.88 | 0-1 | 2 | 2 | 0 | 0/0 | 0 | 8.0 | 8 | 7 | 7 | 5 | 12 | 3 | 0 | 1 | .267 | 1 | 0 | 0 | 2 | 0 |
| Wilkerson, Jackson | 0.00 | 0-0 | 1 |) | 0 | 0/0 | 0 | 1.0 | 1 | 0 | 0 | 0 | 0 | 0 | 0 | 0 | .250 | 0 | 0 | 0 | 0 | 0 |
| Ruais, RJ | 2.08 | 0-0 | 2 |) | 0 | 0/0 | 0 | 4.1 | 4 | 1 | 1 | 3 | 4 | 2 | 0 | 0 | .250 | 0 | 0 | 0 | 0 | 0 |
| Leach, Drew | 2.25 | 1-0 | 3 |) | 0 | 0/0 | 0 | 4.0 | 2 | 1 | 1 | 1 | 5 | 0 | 0 | 0 | .154 | 1 | 0 | 0 | 0 | 0 |
| Sepulveda, Stephen | 3.38 | 0-0 | 3 |) | 0 | 0/0 | 0 | 5.1 | 3 | 2 | 2 | 3 | 4 | 1 | 0 | 1 | .176 | 2 | 0 | 0 | 0 | 0 |
| Hail, Patrick | 3.38 | 0-0 | 2 |) | 0 | 0/0 | 0 | 2.2 | 3 | 1 | 1 | 1 | 4 | 1 | 0 | 1 | .250 | 0 | 0 | 0 | 0 | 0 |
| Calder, Ethan | 3.60 | 0-1 | 3 |) | 0 | 0/0 | 0 | 5.0 | 7 | 4 | 2 | 0 | 5 | 1 | 1 | 0 | .333 | 0 | 1 | 0 | 0 | 1 |
| Petrowski, Andrew | 4.91 | 0-0 | 3 |) | 0 | 0/0 | 0 | 3.2 | 2 | 2 | 2 | 4 | 3 | 0 | 0 | 0 | .143 | 0 | 0 | 0 | 0 | 0 |
| Golomb, Grant | 5.40 | 0-0 | 2 |) | 0 | 0/0 | 0 | 1.2 | 3 | 1 | 1 | 1 | 1 | 1 | 0 | 0 | .375 | 0 | 1 | 0 | 0 | 0 |
| Green, Mason | 7.36 | 0-0 | 2 |) | 0 | 0/0 | 0 | 3.2 | 5 | 3 | 3 | 2 | 3 | 1 | 0 | 0 | .357 | 1 | 0 | 0 | 0 | 0 |
| Duke, Tanner | 7.71 | 0-0 | 2 | 1 | 0 | 0/0 | 0 | 2.1 | 4 | 2 | 2 | 4 | 3 | 0 | 0 | 2 | .400 | 0 | 1 | 0 | 0 | 0 |
| Andrade, Kobe | 10.12 | 0-1 | 3 |) | 0 | 0/0 | 0 | 2.2 | 5 | 5 | 3 | 1 | 4 | 1 | 1 | 0 | .385 | 1 | 0 | 0 | 1 | 0 |
| Craig, Gabe | 11.57 | 0-0 | 3 |) | 0 | 0/0 | 0 | 2.1 | 1 | 3 | 3 | 2 | 6 | 0 | 0 | 0 | .125 | 0 | 1 | 0 | 0 | 0 |
| Matheson, Jared | 15.00 | 0-1 | 2 | 2 | 0 | 0/0 | 0 | 3.0 | 3 | 6 | 5 | 4 | 3 | 0 | 0 | 2 | .250 | 1 | 0 | 0 | 0 | 0 |
| Elizondo, Jackson | 20.25 | 0-1 | 3 |) | 0 | 0/0 | 0 | 2.2 | 8 | 7 | 6 | 1 | 4 | 3 | 0 | 2 | .533 | 0 | 1 | 0 | 0 | 0 |
| Glatch, Will | 99.00 | 0-0 | 2 |) | 0 | 0/0 | 0 | 0.1 | 6 | 5 | 5 | 2 | 1 | 1 | 0 | 2 | .857 | 0 | 1 | 0 | 0 | 0 |
| Totals | 6.64 | 1-6 | 7 | 7 | 0 | 0/0 | 0 | 61.0 | 74 | 56 | 45 | 37 | 70 | 16 | 2 | 13 | .298 | 7 | 7 | 0 | 3 | 1 |
| Opponents | 4.28 | 6-1 | 7 | 7 | 0 | 0/0 | 4 | 61.0 | 55 | 31 | 29 | 29 | 66 | 6 | 3 | 5 | .236 | 3 | 8 | 1 | 2 | 0 |

PB - Team (0), Opp (1). SBA/ATT - Castle (3-4), Caley, H. (2-3), Sepulveda (1-2), Duke (0-1), Golomb (1-1), Matheson (1-1), Green (1-1), McKinney (1-1).


| 34 Wilkerson, Jackson 89 Ruais, RJ 54 Leach, Drew 14 Sepulveda, Stephen 50 Hail, Patrick 36 Calder, Ethan 18 Petrowski, Andrew 49 Golomb, Grant 12 Green, Mason 55 Duke, Tanner 4 Andrade, Kobe 30 Craig, Gabe 27 Matheson, Jared 28 Elizondo, Jackson 44 Glatch, Will Totals Opponents | Player 35 McKinney, Collin 24 Marriott, Mason | Player 3 Apodaca, Enzo 1 Teplanszky, Hunter 23 Johnson, Ty 11 Pendergrass, Will 26 Greer, Mason 13 Kemp, Tyriq 33 Jordan, Wesley | لت ل |
|---|---|---|---|
| | (All games Sorted by Earned run avg) CAREER ERA W-L App GS CG Sho Sv IP H R ER BB SO ERA W-L App GS CG Sho Sv IP H R I 6.48 0-1 2 2 0 0 8.1 9 6 6 3 8 6.48 0-1 2 2 0 0 8.1 9 6 3 8 6.48 0-1 2 2 0 0 8.1 9 6 7.88 0-1 2 2 0 0 8.0 8 7 7 5 12 7.12 3-11 34 17 0 0 5 92.1 103 81 | Arg G-GS AB R H 2B stason 2B stason Stason 227 Stason 77 2B stason 2B stason Stason 2B stason Stason 2B stason Stason 2B stason Avg G-GS AB R 2B stason 2B stason Stann Stann <th>2024 Baylor Bears Baseball Individual Season/Career Summary for Baylor (as of Feb 27, 2024) (All games Sorted by Batting avg)</th> | 2024 Baylor Bears Baseball Individual Season/Career Summary for Baylor (as of Feb 27, 2024) (All games Sorted by Batting avg) |
| 22 28 28 28 28 28 28 28 28 28 28 28 28 2 | ER BB SO 6 3 8 73 71 84 | SO Sb-Att 47 2 4-1 47 47 4-7 47 4-7 47 4-7 47 4-7 47 4-7 47 4-7 47 4-7 47 0-0 4 4-7 47 0-0 4 40 2-3 40 0-1 40 2-3 440 2-4 40 2-3 40 2-4 40 2-4 40 40 2-4 40 40 2-4 40 40 2-4 40 40 40 40 40 40 40 40 40 40 40 40 40 | Ð |

10



BAYLORBEARS.COM





2024 Baylor Bears Baseball Game Results for Baylor (as of Feb 27, 2024) (All games)



| Date | Opponent | | Score | Inns | Overall | Big 12 | Pitcher of record | Attend | Time |
|--------------|--------------|---|-------|------|---------|--------|-------------------|--------|------|
| Feb 16, 2024 | vs Nebraska | L | 1-4 | 9 | 0-1-0 | 0-0-0 | Calder (L 0-1) | 10992 | 2L40 |
| Feb 17, 2024 | vs Oregon | L | 4-7 | 9 | 0-2-0 | 0-0-0 | Elizondo (L 0-1) | 13991 | 2:59 |
| Feb 18, 2024 | vs Tennessee | L | 5-11 | 9 | 0-3-0 | 0-0-0 | Andrade (L 0-1) | 10977 | 3:17 |
| Feb 20, 2024 | LAMAR | W | 11-5 | 9 | 1-3-0 | 0-0-0 | Leach (W 1-0) | 1575 | 2:58 |
| Feb 23, 2024 | #22 INDIANA | L | 4-8 | 9 | 1-4-0 | 0-0-0 | Marriott (L 0-1) | 1996 | 3:15 |
| Feb 24, 2024 | #22 INDIANA | L | 1-6 | 9 | 1-5-0 | 0-0-0 | McKinney (L 0-1) | 2098 | 2:54 |
| Feb 25, 2024 | #22 INDIANA | L | 5-15 | 8 | 1-6-0 | 0-0-0 | Matheson (L 0-1) | 1780 | 3:37 |

() extra inning game

2024 Baylor Bears Baseball Team Game-by-Game for Baylor (as of Feb 27, 2024) Batting (All games)

| Date | Opponent | ab | r | h | rbi | 2b | 3b | hr | tb | bb | ibb | sb | cs | hbp | sac | sf | gdp | k | ро | а | е | lob | avg |
|--------|--------------|-----|----|----|-----|----|----|----|----|----|-----|----|----|-----|-----|----|-----|----|-----|----|----|-----|------|
| Feb 16 | vs Nebraska | 34 | 1 | 7 | 1 | 1 | 0 | 0 | 8 | 0 | 0 | 0 | 0 | 0 | 0 | 0 | 1 | 9 | 27 | 9 | 0 | 6 | .206 |
| Feb 17 | vs Oregon | 35 | 4 | 7 | 4 | 0 | 2 | 1 | 14 | 3 | 0 | 0 | 0 | 4 | 0 | 0 | 0 | 11 | 24 | 8 | 2 | 11 | .203 |
| Feb 18 | vs Tennessee | 32 | 5 | 8 | 5 | 1 | 1 | 1 | 14 | 7 | 0 | 1 | 1 | 0 | 0 | 0 | 1 | 9 | 27 | 7 | 2 | 7 | .218 |
| Feb 20 | LAMAR | 34 | 11 | 10 | 11 | 0 | 0 | 3 | 19 | 5 | 0 | 0 | 0 | 3 | 0 | 0 | 1 | 9 | 27 | 6 | 1 | 7 | .237 |
| Feb 23 | INDIANA | 34 | 4 | 8 | 4 | 3 | 0 | 0 | 11 | 5 | 0 | 0 | 0 | 0 | 0 | 0 | 0 | 10 | 27 | 8 | 3 | 8 | .237 |
| Feb 24 | INDIANA | 31 | 1 | 4 | 1 | 0 | 0 | 0 | 4 | 4 | 0 | 1 | 0 | 0 | 0 | 0 | 0 | 10 | 27 | 9 | 1 | 7 | .220 |
| Feb 25 | INDIANA | 33 | 5 | 11 | 4 | 1 | 0 | 0 | 12 | 5 | 0 | 0 | 0 | 1 | 0 | 2 | 0 | 8 | 24 | 10 | 3 | 12 | .236 |
| Totals | | 233 | 31 | 55 | 30 | 6 | 3 | 5 | 82 | 29 | 0 | 2 | 1 | 8 | 0 | 2 | 3 | 66 | 183 | 57 | 12 | 58 | .236 |

2024 Baylor Bears Baseball Team Game-by-Game for Baylor (as of Feb 27, 2024) Pitching (All games)

| Date | Opponent | ip | h | r | er | bb | SO | 2b | 3b | hr | wp | bk | hbp | dp | ibb | score | w-l | sv | era |
|--------|--------------|------|----|----|----|----|----|----|----|----|----|----|-----|----|-----|-------|-----|----|------|
| Feb 16 | vs Nebraska | 9.0 | 5 | 4 | 4 | 5 | 14 | 2 | 0 | 1 | 3 | 0 | 1 | 1 | 0 | 1-4 | 0-1 | 0 | 4.00 |
| Feb 17 | vs Oregon | 8.0 | 11 | 7 | 6 | 3 | 10 | 3 | 0 | 0 | 0 | 0 | 0 | 1 | 0 | 4-7 | 0-2 | 0 | 5.29 |
| Feb 18 | vs Tennessee | 9.0 | 12 | 11 | 9 | 9 | 10 | 2 | 1 | 2 | 1 | 0 | 0 | 1 | 0 | 5-11 | 0-3 | 0 | 6.58 |
| Feb 20 | LAMAR | 9.0 | 7 | 5 | 5 | 8 | 13 | 1 | 0 | 3 | 0 | 0 | 1 | 2 | 0 | 11-5 | 1-3 | 0 | 6.17 |
| Feb 23 | INDIANA | 9.0 | 13 | 8 | 8 | 5 | 8 | 5 | 0 | 1 | 1 | 0 | 0 | 2 | 0 | 4-8 | 1-4 | 0 | 6.55 |
| Feb 24 | INDIANA | 9.0 | 12 | 6 | 6 | 3 | 7 | 2 | 0 | 2 | 0 | 0 | 2 | 1 | 0 | 1-6 | 1-5 | 0 | 6.45 |
| Feb 25 | INDIANA | 8.0 | 14 | 15 | .7 | 4 | 8 | 1 | 1 | 4 | 2 | 0 | 3 | 1 | 0 | 5-15 | 1-6 | 0 | 6.64 |
| Totals | | 61.0 | 74 | 56 | 45 | 37 | 70 | 16 | 2 | 13 | 7 | 0 | 7 | 9 | 0 | 31-56 | 1-6 | 0 | 6.64 |

L

BASEBALL

2024 Baylor Bears Baseball Games Summary for Baylor (as of Feb 26, 2024) (All games)



| Score l Baylor Oppone | - | ngs | 1 7 4 | 2 6 4 | 3 7 11 | 4 6 6 | 5 0 6 | 6 1 5 | 7 2 12 | 8 2 5 | 9 0 3 | Total 31 56 | |
|------------------------------------|---------------------------|---|---|---|--|--------------------|--------------------|--------------------|---------------------|--------------------------|---|--|---|
| | | lecord | whon | | | | | | | | | | |
| | | Cc Non-Cc Hom Awa Ne Da Nigl vs Le | Overa onferen | all ce ce es es te es es es es | 1-6 0-0 1-6 1-3 0-0 0-3 1-4 0-2 0-1 1-5 | | | | | After After | 6 lead trail t 7 lead trail t 8 lead trail | ling ling ling ling ling ling | 1-0 0-5 0-1 1-0 0-5 0-1 1-0 0-5 0-0 |
| | | 1-Rัเ 2-Rเ 5+Rเ | in game in game in game a inning | es es es | 0-0 0-0 1-3 0-0 | | | | | Hit 0 h 1 2+ h | home | run | 0-4 0-2 1-0 |
| | 9 | Scoring | Shutou | ts 1s | 0-0 0-2 0-4 | | | Ор | | ent 0 h 1 | | run | 0-1 0-2 1-3 |
| | 0.7 | | 6-9 rui 10+ rui | າຣ າຣ | 0-0 1-0 | | | | | | e 0 err 1 er 2+ err | ror | 0-1 1-1 0-4 |
| | Οp | | 0-2 rui 3-5 rui 6-9 rui 10+ rui | າຣ າຣ | 0-0 1-1 0-3 0-2 | | | | | o. mad | 1 er | ror | 0-2 1-4 0-0 |
| | O | red in 1 op. scor Sc Opp. sc | ed in 1 ores fir | st st | 1-2 0-3 1-2 0-4 | | | | |)ut-hit hit by Hit | | ent | 1-1 0-5 0-0 |
| Record Runs W-L | l when 0 0-0 | team s 1 0-2 | 2 0-0 | 3 0-0 | 4 0-2 | | 5 0-2 | 6 0- | | 7 0-0 | 8 0-0 | 9 0-0 | 10+ 1-0 |
| Record Runs W-L | i when 0 0-0 | oppon 1 0-0 | ent sc 2 0-0 | ores: 3 0-0 | 4 0-1 | | 5 1-0 | 6 0- | | 7 0-1 | 8 0-1 | 9 0-0 | 10+ 0-2 |
| Record Inn. W-L | 1 when 1 1-1 | leadin 2 1-1 | g afte r 3 1-1 | : 4 1-1 | 5 1-0 | | 6 1-0 | 7 1- | | 8 1-0 | | | |
| Record Inn. W-L | 1 when 1 0-3 | trailin 2 0-3 | g after 3 0-4 | • 4 0-4 | 5 0-4 | | 6 0-5 | 7 0- | | 8 0-5 | | | |
| Record Inn. W-L | 1 when 1 0-2 | tied af 2 0-2 | ter: 3 0-1 | 4 0-1 | 5 0-2 | | 6 0-1 | 7 0- | | 8 0-0 | | | |
| Current Longest Longest | t winnin | ig strea | k: 1 | | | | | | | | | | |
| Home a Away a Total at | ttendan | ce: 35 | 5960 (| 3 da | ites avo | j = | 1198 | 86) | | | | | |



3 - ENZO APODACA

OF • L/L • 5·9 • 188 • R·JR. • 1ST YEAR AT BU Scottsdale, Ariz. (gonzaga)

2024 SEASON HIGHS

Hits: 4, vs. Lamar (2/20/24) Runs: 3, vs. Lamar (2/20/24) Doubles: 1, vs. Indiana (2/23/24) Triples: 1, vs. Oregon (2/17/24) Homers: 1, vs. Lamar (2/20/24) RBI: 3, vs. Lamar (2/20/24) Walks: 1, vs. Oregon (2/17/24) Steals: 1, vs. Indiana (2/24/24) Hitting Streak: 6 games, 2/17/24-present On-Base Streak: 6 games, 2/17/24-present

CAREER HIGHS *AT GONZAGA

Hits: 4, 3x, last vs. Lamar (2/20/24) Runs: 4, at Grand Canyon (2/25/23)* Doubles: 2, 6x, last vs. Washington State (3/21/23)* Triples: 1, 6x, last vs. Oregon (2/17/24) Homers: 1, 7x, last vs. Lamar (2/20/24) RBI: 4, 2x, last at Grand Canyon (2/25/23)* Walks: 2, 7x, last at Oregon (4/25/23)* Steals: 2, 2x, last at Minnesota (3/15/23)* Hitting Streak: 11 games, 4/21/23-5/6/23* On-Base Streak: 15 games, 3/18/22-4/14/22*

| 2024 GAME-BY-GAME | |
|-------------------|--|


2024 Baylor Bears Baseball Individual Game-by-Game for Baylor (as of Feb 26, 2024)

#3 Apodaca, Enzo - 7 games (All games)

| Date Feb 16 | Opponent vs Nebraska | Pos *of | АВ 4 | R 0 | н 0 | RBI 0 | 2B 0 | 3B 0 | hr 0 | BB 0 | SB 0 | cs 0 | нвр 0 | sac 0 | SF 0 | GDP 0 | к 1 | РО 1 | A 0 | E 0 | Avg .000 |
|----------------|-------------------------|------------|----------------|---------------|--------|-----------------|----------------|---------|---------|----------------|----------------|---------|-----------------|----------|---------|----------|---------------|----------------|---------------|--------|-------------|
| Feb 17 | vs Oregon | *of | 3 | 1 | 1 | 1 | 0 | 1 | 0 | 1 | 0 | 0 | 1 | 0 | 0 | 0 | 0 | 1 | 0 | 0 | .143 |
| Feb 18 | vs Tennessee | *of | 4 | 1 | 2 | 0 | 0 | 0 | 0 | 0 | 0 | 0 | 0 | 0 | 0 | 0 | 0 | 1 | 0 | 1 | .273 |
| Feb 20 | LAMAR | *of | 5 | 3 | 4 | 3 | 0 | 0 | 1 | 0 | 0 | 0 | 0 | 0 | 0 | 0 | 1 | 3 | 0 | 0 | .438 |
| Feb 23 | INDIANA | *of | 5 | 0 | 2 | 2 | 1 | 0 | 0 | 0 | 0 | 0 | 0 | 0 | 0 | 0 | 0 | 1 | 0 | 1 | .429 |
| Feb 24 | INDIANA | *of | 4 | 0 | 1 | 0 | 0 | 0 | 0 | 0 | 1 | 0 | 0 | 0 | 0 | 0 | 0 | 2 | 0 | 0 | .400 |
| Feb 25 | INDIANA | *of | 3 | 0 | 1 | 1 | 0 | 0 | 0 | 0 | 0 | 0 | 1 | 0 | 1 | 0 | 0 | 0 | 0 | 0 | .393 |
| Totals | | 7gs | 28 | 5 | 11 | 7 | 1 | 1 | 1 | 1 | 1 | 0 | 2 | 0 | 1 | 0 | 2 | 9 | 0 | 2 | .393 |

On base pct. .438 • Slugging pct. .607

| APODA | CA'S C | AREER | STAT | S | *A | T GONZ | AGA | | | | | | | | | | | | | | | |
|--------|--------|---------------|--------|-----|-----|--------|-----|----|-----|------|----|-----|----|-----|-------------|----|----|----|-----|---|---|------|
| Season | AVG. | GP ·GS | AB | R | Η | 2B | 3B | HR | RBI | SLG% | BB | HBP | SO | GDP | 0B % | SF | SH | SB | PO | Α | E | FLD% |
| 2021* | | DID | NOT PL | AY. | | | | | | | | | | | | | | | | | | |
| 2022* | .279 | 56-55 | 240 | 47 | 67 | 19 | 2 | 3 | 45 | .412 | 21 | 10 | 46 | 3 | .358 | 3 | 1 | 8 | 116 | 1 | 1 | .992 |
| 2023* | 281 | 52-52 | 199 | 39 | 56 | 13 | 3 | 3 | 23 | .422 | 23 | 10 | 33 | 5 | .382 | 1 | 1 | 6 | 124 | 3 | 2 | .984 |
| 2024 | .393 | 7-7 | 28 | 5 | 11 | 1 | 1 | 1 | 7 | .607 | 1 | 2 | 2 | 0 | .438 | 1 | 0 | 1 | 9 | 0 | 2 | .818 |
| TOTAL | .287 | 115-114 | 467 | 91 | 134 | 33 | 6 | 7 | 75 | .428 | 45 | 22 | 81 | 8 | .373 | 5 | 2 | 15 | 249 | 4 | 5 | .981 |



36 - ETHAN CALDER LHP • L/L • 5-11 • 194 • SO. • 2ND YEAR AT BU AUSTIN, TEXAS (LAKE TRAVIS HS)

2024 SEASON HIGHS

Starter Innings: N/A Relief Innings: 3.0, vs. Indiana (2/25/24) Strikeouts: 2, 2x, last vs. Indiana (2/25/24) Scoreless Appearance Streak: N/A

CAREER HIGHS

Starter Innings: N/A Relief Innings: 4.1, vs. Texas (4/15/23) Strikeouts: 5, vs. Texas (4/15/23) Scoreless Appearance Streak: 3 games, 5/2/23-5/12/23

2024 GAME-BY-GAME


2024 Baylor Bears Baseball Individual Game-by-Game for Baylor (as of Feb 26, 2024)

#36 Calder, Ethan - 1 game (All games)

| Date Opponent Feb 25 INDIANA Totals | Pos p Ogs | АВ 0 0 | R 0 | н 0 0 | RBI 0 | 2B 0 | 3B 0 | н к 0 | ВВ 0 | SB 0 | cs 0 | нвр 0 0 | SAC 0 | SF 0 | GDP 0 | к 0 0 | PO 0 | A 2 2 | Е 1 1 | Avg .000 .000 |
|---|-----------------|---------------------|---------------|-------------|----------|---------|---------|-----------------|----------------|----------------|----------------|---------------|----------|----------------|----------|-------------|----------------|-------------|-------------|---------------------|
| On base pct000 • Slugging p | oct000 | | | | | | | | | | | | | | | | | | | |
| | | #36 | 6 Ca | lder, | Etha | n - 3 | appe | arand | ces (/ | All ga | mes) | | | | | | | | | |

| | | | | 700 1 | Juiu | , _, | nun - | o app | Jearai | 1003 | (All B | unicaj | | | | | | | | |
|--------|--------------|----|-----|-------|------|------|-------|-------|--------|------|--------|--------|----|-----|-----|-------|-----|----|------|----|
| Date | Opponent | GS | IP | H | R | ER | BB | SO | 2B | 3B | HŖ | WP | BK | HBP | IBB | Score | W-L | Sv | ERA | NP |
| Feb 16 | vs Nebraska | | 1.1 | 0 | 1 | 1 | 0 | 2 | 0 | 0 | 0 | 0 | 0 | 1 | 0 | 1-4 | 0-1 | 0 | 6.75 | 18 |
| Feb 18 | vs Tennessee | | 0.2 | 3 | 1 | 1 | 0 | 1 | 0 | 0 | 0 | 0 | 0 | 0 | 0 | 5-11 | 0-1 | 0 | 9.00 | 20 |
| Feb 25 | INDIANA | | 3.0 | 4 | 2 | 0 | 0 | 2 | 1 | 1 | 0 | 0 | 0 | 0 | 0 | 5-15 | 0-1 | 0 | 3.60 | 43 |
| Totals | | 0 | 5.0 | 7 | 4 | 2 | 0 | 5 | 1 | 1 | 0 | 0 | 0 | 1 | 0 | 11-30 | 0-1 | 0 | 3.60 | - |

| CALDER | 'S CARI | EER S | TATS | | | | | | | | | | | | | | | | | | | |
|--------|---------|-------|--------|----|-----|----|------|----|----|----|----|----|----|----|----|-----|-------|----|-----|----|-----|-----|
| Season | ERA | W·L | APP-GS | CG | SHO | SV | IP | Η | R | ER | BB | SO | 2B | 3B | HR | BF | B/AVG | WP | HBP | BK | SFA | SHA |
| 2023 | 6.89 | 3-0 | 22-0 | 0 | 0-0 | 0 | 32.2 | 49 | 26 | 25 | 11 | 30 | 10 | 0 | 6 | 154 | .360 | 3 | 2 | 1 | 1 | 4 |
| 2024 | 3.60 | 0-1 | 3-0 | 0 | 0-0 | 0 | 5.0 | 7 | 4 | 2 | 0 | 5 | 1 | 1 | 0 | 23 | .333 | 0 | 1 | 0 | 0 | 1 |
| TOTAL | 6.45 | 3.1 | 25-0 | 0 | 0-0 | 0 | 37.2 | 56 | 30 | 27 | 11 | 35 | 11 | 1 | 6 | 177 | .357 | 3 | 3 | 1 | 1 | 5 |



8 - HARRISON CALEY

C • R/R • 6·2 • 186 • SR. • 3RD YEAR AT BU The woodlands, texas (Abilene Christian)

2024 SEASON HIGHS

Hits: 1, vs. Tennessee (2/18/24) Runs: 2, vs. Indiana (2/23/24) Doubles: N/A Triples: N/A Homers: 1, vs. Tennessee (2/18/24) RBI: 1, vs. Tennessee (2/18/24) Walks: 2, vs. Indiana (2/23/24) Steals: N/A Hitting Streak: 1 game, 2/18/24 On-Base Streak: 1 game, 2/18/24


CAREER HIGHS *AT ABILENE CHRISTIAN

Hits: 3, 2x, last vs. Kansas (4/15/22) Runs: 3, 2x, last vs. Kansas (4/15/22) Doubles: 2, vs. ETSU (4/1/22) Triples: 1, vs. SFA (5/21/21)* Homers: 1, vs. Tennessee (2/18/24) RBI: 3, at Oklahoma (3/27/22) Walks: 3, vs. TCU (3/19/22) Steals: 1, vs. Texas (4/15/23) Hitting Streak: 6 games, 2x, (last: 4/15-4/24) On-Base Streak: 9 games, (3/5-3/25)

2024 GAME-BY-GAME

2024 Baylor Bears Baseball Individual Game-by-Game for Baylor (as of Feb 26, 2024)

#8 Caley, Harrison - 3 games (All games)



On base pct. .333 • Slugging pct. .571

| CALEY'S | S CARE | ER ST <i>i</i> | TS | | *AT AB | BILENE | CHRIST | IAN | | | | | | | | | | | | | | |
|---------|--------|-----------------------|-----|----|--------|--------|--------|-----|-----|------|----|-----|----|-----|------------|----|----|----|-----|----|----|-------|
| Season | AVG. | GP · GS | AB | R | Н | 2B | 3B | HR | RBI | SLG% | BB | HBP | SO | GDP | 0B% | SF | SH | SB | PO | Α | E | FLD% |
| 2021* | .235 | 24-17 | 51 | 7 | 12 | 0 | 1 | 0 | 6 | .275 | 13 | 0 | 19 | 0 | .385 | 1 | 5 | 0 | 96 | 15 | 7 | .941 |
| 2022 | .276 | 42-42 | 134 | 18 | 37 | 3 | 0 | 0 | 14 | .299 | 20 | 2 | 31 | 2 | .378 | 0 | 5 | 0 | 264 | 30 | 4 | .987 |
| 2023 | .164 | 23-18 | 55 | 3 | 9 | 0 | 0 | 0 | 5 | .164 | 10 | 0 | 8 | 2 | .292 | 0 | 3 | 1 | 173 | 13 | 0 | 1.000 |
| 2024 | .143 | 3-3 | 7 | 3 | 1 | 0 | 0 | 1 | 1 | .571 | 2 | 0 | 3 | 0 | .333 | 0 | 0 | 0 | 28 | 4 | 0 | 1.000 |
| TOTAL | .239 | 92-80 | 247 | 31 | 59 | 3 | 1 | 1 | 26 | .271 | 45 | 2 | 61 | 4 | .359 | 1 | 13 | 1 | 561 | 62 | 11 | .983 |



19 - CORTLAN CASTLE

C • R/R • 5-11 • 191 • JR. • 3RD YEAR AT BU Woodway, Texas (Midway HS)

2024 SEASON HIGHS

Hits: 1, vs. Indiana (2/24/24) Runs: 1, 3x, last vs. Indiana (2/24/24) Doubles: N/A Triples: N/A Homers: N/A RBI: N/A Walks: 1, 2x, last vs. Indiana (2/25/24) Steals: N/A Hitting Streak: 1 game, 2/24/24 On-Base Streak: 4 games, 2/17/24-present

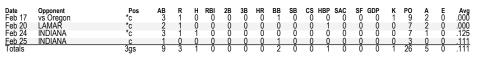
CAREER HIGHS

Hits: 3, vs. Kansas State (3/18/23) Runs: 2, 6x, last vs. Texas A&M-Corpus Christi (5/3/23) Doubles: 1, 7x, last vs. CSU Bakersfield (5/18/23) Triples: 1, 2x, last vs. Texas A&M-Corpus Christi (5/3/23) Homers: 1, at Oklahoma State (3/25/23) RBI: 3, vs. Texas A&M-Corpus Christi (5/3/23) Walks: 2, 2x, last vs. Grand Canyon (5/9/23) Steals: 1, 2x, last at Abilene Christian (5/2/23) Hitting Streak: 9 games, 4/8/23-5/9/23 On-Base Streak: 15 games, 4/1/23-5/14/23

2024 GAME-BY-GAME

2024 Baylor Bears Baseball Individual Game-by-Game for Baylor (as of Feb 26, 2024)

#19 Castle, Cortlan - 4 games (All games)



On base pct. .333 • Slugging pct. .111

| CASTLE | 'S CAR | EER ST | TATS | | | | | | | | | | | | | | | | | | | |
|--------|--------|---------------|------|----|----|----|----|----|-----|------|----|-----|----|-----|------------|----|----|----|-----|----|----|-------|
| Season | AVG. | GP ·GS | AB | R | H | 2B | 3B | HR | RBI | SLG% | BB | HBP | SO | GDP | 0B% | SF | SH | SB | PO | Α | E | FLD% |
| 2022 | .262 | 16-12 | 42 | 8 | 11 | 2 | 1 | 0 | 6 | .357 | 3 | 3 | 6 | 1 | .354 | 0 | 0 | 0 | 114 | 7 | 4 | .968 |
| 2023 | .299 | 40-30 | 117 | 23 | 35 | 5 | 1 | 1 | 13 | .385 | 9 | 3 | 16 | 2 | .364 | 0 | 0 | 2 | 240 | 28 | 6 | .978 |
| 2024 | .111 | 4-3 | 9 | 3 | 1 | 0 | 0 | 0 | 0 | .111 | 2 | 1 | 1 | 0 | .333 | 0 | 0 | 0 | 26 | 5 | 0 | 1.000 |
| TOTAL | .280 | 60-45 | 168 | 34 | 47 | 7 | 2 | 1 | 19 | .363 | 14 | 7 | 23 | 3 | .360 | 0 | 0 | 2 | 380 | 40 | 10 | .977 |



<u>30 – GABE CRAIG</u>

 $\label{eq:RHP} \begin{array}{l} \textbf{R} \mbox{/} \textbf{R} \bullet \mbox{/} \textbf{G} \cdot \textbf{5} \bullet \mbox{/} \textbf{214} \bullet \mbox{/} \textbf{R} \cdot \textbf{JR} . \bullet \mbox{/} \textbf{2ND} \mbox{/} \textbf{YEAR} \mbox{/} \textbf{AT} \mbox{/} \textbf{BU} \\ \textbf{TYLER}, \mbox{/} \textbf{TEXAS} \mbox{(TYLER} \mbox{/} \textbf{C}) \end{array}$

2024 SEASON HIGHS

Starter Innings: N/A Relief Innings: 1.0, vs. Lamar (2/20/24) Strikeouts: 3, vs. Lamar (2/20/24) Scoreless Appearance Streak: 2 games, 2/18/24-2/20/24

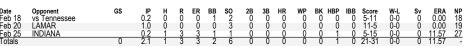
CAREER HIGHS

Starter Innings: N/A Relief Innings: 2.1, at Kansas (3/31/23) Strikeouts: 3, 2x, last vs. Lamar (2/20/24) Scoreless Appearance Streak: 6 games, 3/5/23-3/31/23


2024 GAME-BY-GAME

2024 Baylor Bears Baseball Individual Game-by-Game for Baylor (as of Feb 26, 2024)

#30 Craig, Gabe - 3 appearances (All games)



| CRAIG'S | CAREE | R ST | ATS | | *AT TE) | (AS A8 | δΜ. | | | | | | | | | | | | | | | |
|---------|-------|---|--------|-------|----------|--------|------|----|----|----|----|----|----|----|----|----|-------|----|-----|----|-----|-----|
| Season | ERA | W·L | APP.GS | CG | SHO | SV | IP | H | R | ER | BB | SO | 2B | 3B | HR | BF | B/AVG | WP | HBP | BK | SFA | SHA |
| 2020 | | | TYLE | r jun | IIOR COL | LEGE | | | | | | | | | | | | | | | | |
| 2021* | 7.71 | 0-0 | 4-0 | 0 | 0-0 | 0 | 2.1 | 1 | 2 | 2 | 4 | 1 | 1 | 0 | 0 | 12 | .125 | 0 | 0 | 0 | 0 | 0 |
| 2022 | | TYLER JUNIOR COLLEGE 7.71 0.0 4.0 0 0.0 0 2.1 1 2 4 1 1 0 12 .125 0 0 0 0 0 TYLER JUNIOR COLLEGE TYLER JUNIOR COLLEGE | | | | | | | | | | | | | | | | | | | | |
| 2023 | 6.75 | 0-0 | 18-0 | 0 | 0-1 | 2 | 13.1 | 13 | 11 | 10 | 7 | 17 | 2 | 0 | 1 | 65 | .245 | 3 | 5 | 0 | 0 | 0 |
| 2024 | 11.57 | 0-0 | 3-0 | 0 | 0-0 | 0 | 2.1 | 1 | 3 | 3 | 2 | 6 | 0 | 0 | 0 | 11 | .125 | 0 | 1 | 0 | 0 | 0 |
| TOTAL | 7.50 | 0.0 | 25-0 | 0 | 0.1 | 2 | 18.0 | 15 | 16 | 15 | 13 | 24 | 3 | 0 | 1 | 88 | .217 | 3 | 6 | 0 | 0 | 0 |



55 – TANNER DUKE

 $\label{eq:rhp} \begin{array}{l} \mathsf{RHP} \bullet \mathsf{R}/\mathsf{R} \bullet \mathsf{6}{\cdot}2 \bullet \mathsf{162} \bullet \mathsf{R}{\cdot}\mathsf{FR} \bullet \mathsf{2ND} \ \mathsf{YEAR} \ \mathsf{AT} \ \mathsf{BU} \\ \mathsf{LADERA} \ \mathsf{RANCH}, \ \mathsf{CALIF}. \ \mathsf{(SAN JUAN HILLS HS)} \end{array}$

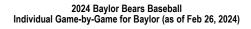
2024 SEASON HIGHS

Starter Innings: 2.1, vs. Lamar (2/20/24) Relief Innings: N/A Strikeouts: 3, vs. Lamar (2/20/24) Scoreless Appearance Streak: N/A


CAREER HIGHS

Starter Innings: 2.1, vs. Lamar (2/20/24) Relief Innings: N/A Strikeouts: 3, vs. Lamar (2/20/24) Scoreless Appearance Streak: N/A


2024 GAME-BY-GAME



#55 Duke, Tanner - 2 appearances (All games)



| DUKE'S | CAREEI | R ST/ | ATS | | | | | | | | | | | | | | | | | | | |
|--------|--------|-------|--------|-----|----------|----|-----|---|---|----|----|----|----|----|----|----|-------|----|-----|----|-----|-----|
| Season | ERA | W·L | APP-GS | CG | SHO | SV | IP | H | R | ER | BB | SO | 2B | 3B | HR | BF | B/AVG | WP | HBP | BK | SFA | SHA |
| 2023 | | | | DIE |) NOT PL | AY | | | | | | | | | | | | | | | | |
| 2024 | 7.71 | 0-0 | 2-1 | 0 | 0-0 | 0 | 2.1 | 4 | 2 | 2 | 4 | 3 | 0 | 0 | 2 | 15 | .400 | 0 | 1 | 0 | 0 | 0 |
| TOTAL | 7.71 | 0.0 | 2.1 | 0 | 0-0 | 0 | 2.1 | 4 | 2 | 2 | 4 | 3 | 0 | 0 | 2 | 15 | .400 | 0 | 1 | 0 | 0 | 0 |



<u>49 – GRANT GOLOMB</u>

RHP • R/R • 6-1 • 198 • SR. • 4TH YEAR AT BU SOUTHLAKE, TEXAS (SOUTHLAKE CARROLL HS)

2024 SEASON HIGHS

Starter Innings: N/A Relief Innings: 1.0, vs. Indiana (2/24/24) Strikeouts: 1, vs. Oregon (2/17/24) Scoreless Appearance Streak: 1 game, 2/24/24-present

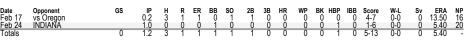
CAREER HIGHS

Starter Innings: 4.2, vs. Oklahoma State (5/20/22) Relief Innings: 5.0, vs. CSU Bakersfield (5/18/23) Strikeouts: 5, 4x, last vs. CSU Bakersfield (5/18/23) Scoreless Appearance Streak: 3 games, 3/5/23-3/11/23


2024 GAME-BY-GAME



#49 Golomb, Grant - 2 appearances (All games)



| GOLOME | B'S CAR | EER | STATS | | | | | | | | | | | | | | | | | | | |
|--------|---------|-----|--------|----|-----|----|------|----|----|----|----|----|----|----|----|-----|-------|----|-----|----|-----|-----|
| Season | ERA | W-L | APP-GS | CG | SHO | SV | IP | H | R | ER | BB | SO | 2B | 3B | HR | BF | B/AVG | WP | HBP | BK | SFA | SHA |
| 2021 | 4.50 | 0-0 | 3-0 | 0 | 0-0 | 0 | 4.0 | 3 | 2 | 2 | 2 | 2 | 0 | 0 | 0 | 17 | .214 | 1 | 1 | 0 | 0 | 0 |
| 2022 | 4.76 | 0-1 | 12-1 | 0 | 0-1 | 0 | 22.2 | 27 | 15 | 12 | 8 | 25 | 7 | 0 | 1 | 99 | .303 | 2 | 0 | 0 | 1 | 1 |
| 2023 | 4.34 | 3-3 | 19-0 | 0 | 0-0 | 1 | 37.1 | 27 | 24 | 18 | 20 | 42 | 9 | 1 | 3 | 169 | .199 | 2 | 10 | 0 | 0 | 3 |
| 2024 | 5.40 | 0-0 | 2-0 | 0 | 0-0 | 0 | 1.2 | 3 | 1 | 1 | 1 | 1 | 1 | 0 | 0 | 10 | .375 | 0 | 1 | 0 | 0 | 0 |
| TOTAL | 4.52 | 3-4 | 36-1 | 0 | 0·1 | 1 | 65.2 | 60 | 42 | 33 | 31 | 70 | 17 | 1 | 4 | 295 | .243 | 5 | 12 | 0 | 1 | 4 |



26 – MASON GREER

INF • S/R • 6-0 • 224 • SR. • 1ST YEAR AT BU Colleyville, Texas (Missouri State)

2024 SEASON HIGHS

Hits: 2, vs. Nebraska (2/16/24) Runs: 1, vs. Oregon (2/17/24) Doubles: N/A Triples: N/A Homers: 1, vs. Oregon (2/17/24) RBI: 1, 3x, last vs. Lamar (2/20/24) Walks: 1, 3x, last vs. Indiana (2/24/24) Steals: N/A Hitting Streak: 2 games, 2/16/24-2/17/24 On-Base Streak: 2 games, 2/16/24-2/17/24

CAREER HIGHS

Hits: 4, vs. Southeast Missouri State (3/20/22)* Runs: 3, at Samford (4/3/22)* Doubles: 3, at Valparaiso (4/23/22)* Triples: 1, 2x, last vs. Evansville (5/26/23)* Homers: 1, 13x, last vs. Oregon (2/17/24) RBI: 4, 2x, last at Valparaiso (4/23/22)* Walks: 2, 4x, last vs. SIUE (3/10/23)* Steals: 1,vs. Southeast Missouri State (3/20/22)* Hitting Streak: 8 games, 3/4/22-3/19/22* On-Base Streak: 12 games, 3/20/22-4/15/22*

*AT MISSOURI STATE

2024 GAME-BY-GAME

2024 Baylor Bears Baseball Individual Game-by-Game for Baylor (as of Feb 26, 2024)

#26 Greer, Mason - 7 games (All games)

| Date Feb 16 Feb 17 Feb 18 Feb 20 Feb 23 Feb 24 | Opponent vs Nebraska vs Oregon vs Tennessee LAMAR INDIANA INDIANA | Pos *2b *2b/1b *2b/1b *2b *2b *2b *2b | AB 4 4 4 3 2 | R 0 1 0 0 0 | H 2 1 0 0 0 | RBI 0 1 1 0 0 | 2B 0 0 0 0 0 | 3B 0 0 0 0 0 | HR 0 1 0 0 0 | BB 0 0 1 | SB 0 0 0 0 0 | CS 0 0 0 0 0 | HBP 0 1 0 0 0 | SAC 0 0 0 0 0 | SF 0 0 0 0 0 | GDP 0 0 0 0 0 | K 1 1 1 1 2 | PO 2 0 3 2 2 5 | A 1 3 1 1 3 2 | E000010 | Avg .500 .375 .250 .188 .158 .143 | |
|--|---|--|-----------------------------|----------------------------|----------------------------|-------------------------------------|-----------------------------|-----------------------------|-----------------------------|--------------------------|-----------------------------|------------------------------------|------------------------------|------------------------------|-----------------------------|------------------------------|-----------------------------------|----------------------------------|---------------------------------|---------|---|--|
| Feb 25 Totals | INDIANA | * <u>1b/2b</u> 7gs | 3 | 0 | 1 | 0 3 | 0 | 0 | 0 | 0 | 0 | 0 0 | 0 | 0 | 0 0 | 0 | 1 | 8 22 | 1 | 0 | .167 | |

On base pct. .286 • Slugging pct. .292

| GREER ' | S CARE | ER ST/ | NTS | | *AT AU | IBURN; | **AT N | ліssou | IRI STA | TE | | | | | | | | | | | | |
|----------------|--------|-------------|------------|----|--------|--------|--------|--------|---------|------|----|-----|-----|-----|-------------|----|----|----|-----|----|----|------|
| Season | AVG. | GP·GS | AB | R | H | 2B | 3B | HR | RBI | SLG% | BB | HBP | SO | GDP | 0B % | SF | SH | SB | PO | Α | E | FLD% |
| 2020* | .300 | 7-0 | 10 | 2 | 3 | 2 | 0 | 0 | 4 | .500 | 1 | 0 | 0 | 0 | .364 | 0 | 0 | 0 | 2 | 1 | 1 | .750 |
| 2021 | | McLENNAN CC | | | | | | | | | | | | | | | | | | | | |
| 2022** | .312 | 59-58 | 231 | 49 | 72 | 21 | 1 | 10 | 53 | .541 | 25 | 0 | 63 | 4 | .377 | 1 | 0 | 1 | 253 | 53 | 14 | .956 |
| 2023** | .235 | 38-26 | 102 | 13 | 24 | 8 | 1 | 2 | 13 | .392 | 13 | 0 | 29 | 1 | .319 | 1 | 0 | 0 | 183 | 11 | 1 | .995 |
| 2024 | .167 | 7.7 | 24 | 1 | 4 | 0 | 0 | 1 | 3 | .292 | 3 | 1 | 8 | 0 | .286 | 0 | 0 | 0 | 22 | 12 | 1 | .971 |
| TOTAL | .281 | 111-91 | 367 | 65 | 103 | 31 | 2 | 13 | 73 | .482 | 42 | 1 | 100 | 6 | .354 | 2 | 0 | 1 | 460 | 77 | 17 | .969 |



50 – PATRICK HAIL

RHP • R/R • 6-6 • 250 • R-JR. • 1ST YEAR AT BU **ARLINGTON, TEXAS (LAMAR)**

2024 SEASON HIGHS


Starter Innings: N/A Relief Innings: 2.0, vs. Indiana (2/25/24) Strikeouts: 3, vs. Indiana (2/25/24) Scoreless Appearance Streak: 1 game, 2/16/24

CAREER HIGHS *AT LAMAR

Starter Innings: 5.2, at Southeastern Louisiana (4/30/23)* Relief Innings: 4.0, at TCU (4/18/23)* Strikeouts: 6, at TCU (4/18/23)* Scoreless Appearance Streak: 6 games, 2/26/23-3/21/23*

2024 Baylor Bears Baseball Individual Game-by-Game for Baylor (as of Feb 26, 2024)

#50 Hail, Patrick - 1 game (All games)



| Opponent vs Nebraska | GS | IР 0.2 | н 1 | R 0 | er 0 | вв 1 | so 1 | 2B 1 | 3В 0 | hr 0 | WP 0 | вк нв 0 (|) IBB | Score 1-4 | W-L 0-0 | Sv 0 | ERA 0.00 | NР 16 |
|-------------------------|----|------------------|--------|---------------|---------|----------------|----------------|----------------|----------------|---------|----------------|--------------|-------|--------------|-------------------|---------|--------------------|-----------------|
| INDIANA | | 2.0 | 2 | 1 | 1 | 0 | 3 | 0 | 0 | 1 | 0 | 0 (|) () | 5-15 | 0-0 | 0 | 3.38 | 39 |
| | 0 | 2.2 | 3 | 1 | 1 | 1 | 4 | 1 | 0 | 1 | 0 | 0 (|) 0 | 6-19 | 0-0 | 0 | 3.38 | - |

| HAIL'S (| CAREER | STA | TS | * | AT LAM/ | AR | | | | | | | | | | | | | | | | |
|----------|--------|-----|--------|-------|---------|----|------|----|----|----|----|----|----|----|----|-----|-------|----|-----|----|-----|-----|
| Season | ERA | W·L | APP-GS | CG | SHO | SV | IP | H | R | ER | BB | SO | 2B | 3B | HR | BF | B/AVG | WP | HBP | BK | SFA | SHA |
| 2020 | | | BLIN | N COL | LEGE | | | | | | | | | | | | | | | | | |
| 2021 | | | BLIN | N COL | LEGE | | | | | | | | | | | | | | | | | |
| 2022* | | | DID | NOT P | LAY | | | | | | | | | | | | | | | | | |
| 2023* | 3.38 | 3-0 | 21-4 | 0 | 0-0 | 0 | 42.2 | 34 | 17 | 16 | 23 | 38 | 7 | 2 | 4 | 182 | .222 | 1 | 0 | 0 | 1 | 0 |
| 2024 | 3.37 | 0-0 | 2-0 | 0 | 0-0 | 0 | 2.2 | 3 | 1 | 1 | 1 | 4 | 1 | 0 | 1 | 13 | .250 | 0 | 0 | 0 | 0 | 0 |
| TOTAL | 3.38 | 3-0 | 23-4 | 0 | 0-0 | 0 | 45.1 | 38 | 18 | 17 | 24 | 42 | 8 | 2 | 5 | 195 | .224 | 1 | 0 | 0 | 1 | 0 |



23 – TY JOHNSON

OF • L/R • 6-0 • 189 • JR. • 1ST YEAR AT BU FLOWER MOUND, TEXAS (MCLENNAN CC)

2024 SEASON HIGHS

Hits: 3, vs. Indiana (2/25/24) Runs: 2, vs. Lamar (2/20/24) Doubles: 1, vs. Indiana (2/25/24) Triples: 1, vs. Tennessee (2/18/24) Homers: N/A RBI: 2, vs. Tennessee (2/18/24) Walks: 1, vs. Indiana (2/24/24) Steals: N/A Hitting Streak: 4 games, 2/16/24-2/20/24 On-Base Streak: 4 games, 2/16/24-2/20/24

CAREER HIGHS

Hits: 3, vs. Indiana (2/25/24) Runs: 2, vs. Lamar (2/20/24) Doubles: 1, vs. Indiana (2/25/24) Triples: 1, vs. Tennessee (2/18/24) Homers: N/A RBI: 2, vs. Tennessee (2/18/24) Walks: 1, vs. Indiana (2/24/24) Steals: N/A Hitting Streak: 4 games, 2/16/24-2/20/24 On-Base Streak: 4 games, 2/16/24-2/20/24

2024 GAME-BY-GAME

2024 Baylor Bears Baseball Individual Game-by-Game for Baylor (as of Feb 26, 2024)

#23 Johnson, Ty - 7 games (All games)

On base pct. .290 • Slugging pct. .367

GAME 8 - ABILENE CHRISTIAN

| JOHNSO | IN'S C <i>i</i> | AREER | STAT | S | | | | | | | | | | | | | | | | | | |
|--------|-----------------|-------|------|--------|---|----|----|----|-----|------|----|-----|----|-----|------------|----|----|----|----|---|---|-------|
| Season | AVG. | GP·GS | AB | R | Н | 2B | 3B | HR | RBI | SLG% | BB | HBP | SO | GDP | 0B% | SF | SH | SB | PO | Α | E | FLD% |
| 2022 | | | McL | ENNAN. | | | | | | | | | | | | | | | | | | |
| 2023 | | | McL | .ENNAN | | | | | | | | | | | | | | | | | | |
| 2024 | .267 | 7-7 | 30 | 4 | 8 | 1 | 1 | 0 | 3 | .367 | 1 | 0 | 9 | 0 | .290 | 0 | 0 | 0 | 19 | 0 | 0 | 1.000 |
| TOTAL | .267 | 7.7 | 30 | 4 | 8 | 1 | 1 | 0 | 3 | .367 | 1 | 0 | 9 | 0 | .290 | 0 | 0 | 0 | 19 | 0 | 0 | 1.000 |



<u>33 – WESLEY JORDAN</u>

OF • R/R • 6-3 • 230 • JR. • 1ST YEAR AT BU HIGHLAND VILLAGE, TEXAS (NAVARRO COLLEGE)

2024 SEASON HIGHS

Hits: 1, 2x, last vs. Indiana (2/23/24) Runs: 1, 2x, last vs vs. Indiana (2/23/24) Doubles: 1, vs. Indiana (2/23/24) Triples: N/A Homers: N/A RBI: 1, vs. Lamar (2/20/24) Walks: 2, vs. Tennessee (2/18/24) Steals: N/A Hitting Streak: 1 game, last 2/23/24 On-Base Streak: 1 game, last 2/23/24

CAREER HIGHS

Hits: 1, 2x, last vs. Indiana (2/23/24) Runs: 1, 2x, last vs vs. Indiana (2/23/24) Doubles: 1, vs. Indiana (2/23/24) Triples: N/A Homers: N/A RBI: 1, vs. Lamar (2/20/24) Walks: 2, vs. Tennessee (2/18/24) Steals: N/A Hitting Streak: 1 game, last 2/23/24 On-Base Streak: 1 game, last 2/23/24

2024 GAME-BY-GAME


2024 Baylor Bears Baseball Individual Game-by-Game for Baylor (as of Feb 26, 2024)

#33 Jordan, Wesley - 6 games (All games)

| Feb 16 vs Feb 17 vs Feb 18 vs Feb 20 LA Feb 23 IN Feb 24 IN | Oregon Tennessee MAR DIANA DIANA | Pos *of of/ph *of *dh *dh *of | AB 4 2 3 4 4 | R 0 1 0 1 0 | H F 0 1 0 1 0 2 | RBI 0 0 1 0 0 | 2B 0 0 0 1 0 | 3B 0 0 0 0 0 0 | HR 0 0 0 0 0 0 | BB 0 2 0 0 0 0 | SB 0 0 0 0 0 0 | CS F 0 0 0 0 0 | 1 0 0 0 0 0 | SAC 0 0 0 0 0 | SF 0 0 0 0 0 0 | GDP 0 0 0 0 0 0 | к 1 1 1 3 2 8 | PO 2 0 0 0 0 2 | A 0 0 0 0 0 | E 0 0 0 0 0 | Avg .000 .000 .143 .100 .143 .111 |
|--|--|---|-----------------------------|----------------------------|-----------------------------------|------------------------------|-----------------------------|----------------------------------|----------------------------------|----------------------------------|---|-------------------------------|----------------------------|------------------------------|----------------------------------|-----------------------------------|---------------------------------|----------------------------------|----------------------------|----------------------------|---|
| Totals | | 5gs | 18 | 2 | 2 | 1 | 1 | 0 | 0 | 2 | 0 | 0 | 1 | 0 | 0 | 0 | 8 | 4 | 0 | 0 | .111 |

On base pct. .238 • Slugging pct. .167

| JORDAN | I'S CAF | REER S | TATS | | | | | | | | | | | | | | | | | | | |
|--------|---------|---------------|------|--------|---------|----|----|----|-----|------|----|-----|----|-----|-------------|----|----|----|----|---|---|-------|
| Season | AVG. | GP ·GS | AB | R | H | 2B | 3B | HR | RBI | SLG% | BB | HBP | SO | GDP | 0B % | SF | SH | SB | PO | Α | E | FLD% |
| 2022 | | | NAV | ARRO (| COLLEGE | | | | | | | | | | | | | | | | | |
| 2023 | | | NAV | ARRO (| COLLEGE | | | | | | | | | | | | | | | | | |
| 2024 | .111 | 6-5 | 18 | 2 | 2 | 1 | 0 | 0 | 1 | .167 | 2 | 1 | 8 | 0 | .238 | 0 | 0 | 0 | 4 | 0 | 0 | 1.000 |
| TOTAL | .111 | 6-5 | 18 | 2 | 2 | 1 | 0 | 0 | 1 | .167 | 2 | 1 | 8 | 0 | .238 | 0 | 0 | 0 | 4 | 0 | 0 | 1.000 |



13 – TYRIQ KEMP

INF • L/R • 5-7 • 151 • JR. • 1ST YEAR AT BU Rotterdam, the Netherlands (Western Oklahoma CC)

2024 SEASON HIGHS

Hits: 1, 3x, last vs. Indiana (2/25/24) Runs: 1, vs. Lamar (2/20/24) Doubles: N/A Triples: N/A Homers: N/A RBI: N/A Walks: 1, 2x, last vs. Lamar (2/24/24) Steals: N/A Hitting Streak: 2 games, 2/18/24-2/20/24 On-Base Streak: 2 games, 2/24/24-2/25/24

CAREER HIGHS

Hits: 1, 3x, last vs. Indiana (2/25/24) Runs: 1, vs. Lamar (2/20/24) Doubles: N/A Triples: N/A Homers: N/A RBI: N/A Walks: 1, 2x, last vs. Lamar (2/24/24) Steals: N/A Hitting Streak: 2 games, 2/18/24-2/20/24 On-Base Streak: 2 games, 2/24/24-2/25/24

| KEMP'S | CAREE | R STA | TS | | | | | | | | | | | | | | | | | | | |
|--------|-------|-------|-----|---------|--------|-------|----|----|-----|------|----|-----|----|-----|------------|----|----|----|----|---|---|------|
| Season | AVG. | GP-GS | AB | R | Η | 2B | 3B | HR | RBI | SLG% | BB | HBP | SO | GDP | 0B% | SF | SH | SB | PO | Α | E | FLD% |
| 2022 | | | WES | GTERN (| OKLAHO | MA CC | | | | | | | | | | | | | | | | |
| 2023 | | | WES | STERN (| OKLAHO | MA CC | | | | | | | | | | | | | | | | |
| 2024 | .150 | 7-7 | 20 | 1 | 3 | 0 | 0 | 0 | 0 | .150 | 2 | 0 | 4 | 0 | .227 | 0 | 0 | 0 | 8 | 9 | 1 | .944 |
| TOTAL | .150 | 7.7 | 20 | 1 | 3 | 0 | 0 | 0 | 0 | .150 | 2 | 0 | 4 | 0 | .227 | 0 | 0 | 0 | 8 | 9 | 1 | .944 |

GAME 8 - ABILENE CHRISTIAN

2024 Baylor Bears Baseball Individual Game-by-Game for Baylor (as of Feb 26, 2024)

#13 Kemp, Tyriq - 7 games (All games)

| Feb 16 Feb 17 Feb 18 Feb 20 Feb 23 Feb 24 | Opponent vs Nebraska vs Oregon vs Tennessee LAMAR INDIANA INDIANA | Pos *SS *SS *SS *SS *SS *SS *SS | AB 33 33 33 22 | R 0 0 1 0 0 | H 0 1 1 0 | RBI 0 0 0 0 0 | 2B 0 0 0 0 0 | 3B 0 0 0 0 0 | HR 0 0 0 0 0 0 | BB 0 0 1 0 | SB 0 0 0 0 0 | cs 0 1 0 0 | HBP 0 0 0 0 0 | SAC 0 0 0 0 0 | SF 0 0 0 0 0 | GDP 0 0 0 0 0 | K 1 1 1 0 | PO 1 3 1 0 1 | A 1 2 0 1 2 1 | E001000 | Avg .000 .111 .167 .133 .118 |
|--|---|--|----------------------------|-----------------------------------|-----------------------|-------------------------------------|-----------------------------|-----------------------------|----------------------------------|-------------------------------|------------------------------------|-------------------------------|------------------------------|------------------------------|-----------------------------|------------------------------|------------------------------|------------------------------------|---------------------------------|---------|---|
| Feb 25 Totals | INDIANA | <u>*ss</u> 7gs | 3 20 | 0 | 1 | 0 | 0 | 0 | 0 | 0 | 0 | 0 | 0 | 0 | 0 | 0 | 0 | 1 | 2 | 0 | . <u>150</u> .150 |

On base pct. .227 • Slugging pct. .150

2024 GAME-BY-GAME



24 - MASON MARRIOTT

RHP • L/R • 6-0 • 198 • JR. • 3RD YEAR AT BU TOMBALL, TEXAS (TOMBALL HS)

2024 SEASON HIGHS

Starter Innings: 5.2, vs. Nebraska (2/16/24) Relief Innings: N/A Strikeouts: 10, vs. Nebraska (2/16/24) Scoreless Appearance Streak: N/A


CAREER HIGHS

Starter Innings: 6.0, 2x, last vs. Kansas State (3/18/23) Relief Innings: 2.2, 2x, last vs. Oklahoma State (5/20/22) Strikeouts: 10, vs. Nebraska (2/16/24) Scoreless Appearance Streak: 3 games, 2x, (last: 3/9/22-3/13/22)

2024 GAME-BY-GAME


2024 Baylor Bears Baseball Individual Game-by-Game for Baylor (as of Feb 26, 2024)

#24 Marriott, Mason - 1 game (All games)



| | | | # | 24 M | arric | ott, M | ason | - 2 ap | opeara | nces | i (All g | games | 5) | | | | | | | |
|------------------|------------------------|----|------------|------|-------|--------|------|---------|--------|------|----------|-------|----|-----|-----|------------|------------|----|--------------|----------|
| Date | Opponent | GŞ | IP | H | R | ER | BB | SO | 2B | 3B | HR | WP | BK | HBP | IBB | Score | W-L | Sv | ERA | NP |
| Feb 16 Feb 23 | vs Nebraska INDIANA | * | 5.2 2.1 | 7 | 6 | 6 | 3 | 10 2 | 3 | 0 | 1 | Ó | 0 | 0 | 0 | 1-4 4-8 | 0-0 0-1 | 0 | 1.59 7.88 | 82 64 |
| Totals | | 2 | 8.0 | 8 | 7 | 7 | 5 | 12 | 3 | 0 | 1 | 1 | 0 | 0 | 0 | 5-12 | 0-1 | 0 | 7.88 | - |

| MARRIO | TT'S C | AREE | R STAT | S | | | | | | | | | | | | | | | | | | |
|--------|--------|------|--------|----|-----|----|------|-----|----|----|----|----|----|----|----|-----|-------|----|-----|----|-----|-----|
| Season | ERA | W·L | APP-GS | CG | SHO | SV | IP | н | R | ER | BB | SO | 2B | 3B | HR | BF | B/AVG | WP | HBP | BK | SFA | SHA |
| 2022 | 5.96 | 2-3 | 18-1 | 0 | 0-1 | 5 | 25.2 | 23 | 18 | 17 | 26 | 22 | 6 | 0 | 3 | 126 | .240 | 9 | 3 | 0 | 0 | 1 |
| 2023 | 7.52 | 1.7 | 14-14 | 0 | 0-0 | 0 | 58.2 | 72 | 56 | 49 | 40 | 50 | 16 | 2 | 7 | 290 | .306 | 9 | 10 | 1 | 1 | 4 |
| 2024 | 7.88 | 0-1 | 2-2 | 0 | 0-0 | 0 | 8.0 | 8 | 7 | 7 | 5 | 12 | 3 | 0 | 1 | 37 | .267 | 1 | 0 | 0 | 2 | 0 |
| TOTAL | 7.12 | 3-11 | 34-17 | 0 | 0-1 | 5 | 92.1 | 103 | 81 | 73 | 71 | 84 | 25 | 2 | 11 | 453 | .285 | 19 | 13 | 1 | 3 | 5 |



<u> 27 – JARED MATHESON</u>

RHP • R/R • 6-1 • 177 • SR. • 2ND YEAR AT BU MONTGOMERY, TEXAS (MCLENNAN CC)

2024 SEASON HIGHS

Starter Innings: 2.0, vs. Tennessee (2/18/24) Relief Innings: N/A Strikeouts: 2, vs. Tennessee (2/18/24) Scoreless Appearance Streak: N/A


CAREER HIGHS

Starter Innings: 7.0, at Tarleton (5/16/23) Relief Innings: 3.1, vs. Youngstown State (3/4/23) Strikeouts: 6, vs. Lamar (5/10/23) Scoreless Appearance Streak: N/A

2024 GAME-BY-GAME

2024 Baylor Bears Baseball Individual Game-by-Game for Baylor (as of Feb 26, 2024)

#27 Matheson, Jared - 1 game (All games)



| | | | #2 | 27 Ma | athe | son, | Jared | I - 2 a | ppeara | ances | s (All | game | 5) | | | | | | | |
|--------|--------------|----|-----|-------|------|------|-------|---------|--------|-------|--------|------|----|-----|-----|-------|-----|----|-------|----|
| Date | Opponent | GS | IP | н | R | ER | BB | SO | 2B | 3B | HR | WP | BK | HBP | IBB | Score | W-L | Sv | ERA | NP |
| Feb 18 | vs Tennessee | * | 2.0 | 1 | 3 | 3 | 3 | 2 | 0 | 0 | 1 | 0 | 0 | 0 | 0 | 5-11 | 0-0 | 0 | 13.50 | 39 |
| Feb 25 | INDIANA | * | 1.0 | 2 | 3 | 2 | 1 | 1 | 0 | 0 | 1 | 1 | 0 | 0 | 0 | 5-15 | 0-1 | 0 | 15.00 | 28 |
| Totals | | 2 | 3.0 | 3 | 6 | 5 | 4 | 3 | 0 | 0 | 2 | 1 | 0 | 0 | 0 | 10-26 | 0-1 | 0 | 15.00 | - |

| MATHES | SON'S C | ARE | ER STA | TS | | | | | | | | | | | | | | | | | | |
|--------|---------|-----|--------|----|-----|-------|------|----|----|----|----|----|----|----|----|-----|-------|----|-----|----|-----|-----|
| Season | ERA | W·L | APP-GS | CG | SHO | SV | IP | Η | R | ER | BB | SO | 2B | 3B | HR | BF | B/AVG | WP | HBP | BK | SFA | SHA |
| 2021 | | | | | MCL | ENNA! | | | | | | | | | | | | | | | | |
| 2022 | | | | | MCL | ENNA | | | | | | | | | | | | | | | | |
| 2023 | 3.89 | 1.1 | 15-8 | 0 | 0-0 | 0 | 39.1 | 40 | 20 | 17 | 24 | 41 | 7 | 1 | 0 | 184 | .267 | 7 | 6 | 0 | 3 | 1 |
| 2024 | 15.00 | 0-1 | 2-2 | 0 | 0-0 | 0 | 3.0 | 3 | 6 | 5 | 4 | 3 | 0 | 0 | 2 | 16 | .250 | 1 | 0 | 0 | 0 | 0 |
| TOTAL | 4.68 | 1.2 | 17-10 | 0 | 0-0 | 0 | 42.1 | 43 | 26 | 22 | 28 | 44 | 7 | 1 | 2 | 200 | .265 | 8 | 6 | 0 | 3 | 1 |



35 — COLLIN MCKINNEY RHP • R/R • 6-5 • 224 • R-FR. • 2ND YEAR AT BU NASSAU BAY, TEXAS (CLEAR CREEK HS)

2024 SEASON HIGHS


Starter Innings: 4.1, vs. Oregon (2/17/24) Relief Innings: N/A Strikeouts: 5, vs. Oregon (2/17/24) Scoreless Appearance Streak: N/A

CAREER HIGHS


Starter Innings: 4.1, vs. Oregon (2/17/24) Relief Innings: N/A Strikeouts: 5, vs. Oregon (2/17/24) Scoreless Appearance Streak: N/A

2024 Baylor Bears Baseball Individual Game-by-Game for Baylor (as of Feb 26, 2024)

#35 McKinney, Collin - 2 appearances (All games)



| McKINN | EY'S C/ | AREE | R STAT | S | | | | | | | | | | | | | | | | | | |
|--------|---------|------|--------|-----|----------|----|-----|---|---|----|----|----|----|----|----|----|-------|----|-----|----|-----|-----|
| Season | ERA | W·L | APP-GS | CG | SHO | SV | IP | H | R | ER | BB | SO | 2B | 3B | HR | BF | B/AVG | WP | HBP | BK | SFA | SHA |
| 2023 | | | | DIE |) NOT PL | AY | | | | | | | | | | | | | | | | |
| 2024 | 6.48 | 0-1 | 2-2 | 0 | 0-0 | 0 | 8.1 | 9 | 6 | 6 | 3 | 8 | 1 | 0 | 2 | 38 | .265 | 0 | 1 | 0 | 0 | 0 |
| TOTAL | 6.48 | 0.1 | 2.2 | 0 | 0-0 | 0 | 8.1 | 9 | 6 | 6 | 3 | 8 | 1 | 0 | 2 | 38 | .265 | 0 | 1 | 0 | 0 | 0 |



11 – WILL PENDERGRASS

INF • R/R • 6·2 • 216 • R·JR. • 2ND YEAR AT BU MISSOURI CITY, TEXAS (CISCO CC)

2024 SEASON HIGHS

Hits: 2, vs. Indiana (2/23/24) Runs: 1, 2x, last vs. Indiana (2/23/24) Doubles: 1, vs. Indiana (2/23/24) Triples: N/A Homers: N/A RBI: 1, 2x, last vs. Indiana (2/25/24) Walks: 1, vs. Lamar (2/20/24) Steals: N/A Hitting Streak: 3 games, 2/23/24-present On-Base Streak: 4 games, 2/20/24-present

CAREER HIGHS *AT HOUSTON

Hits: 3, vs. Texas (3/6/21)* Runs: 2, 7x, last vs. Youngstown State (3/4/23) Doubles: 2, vs. Mercer (3/11/23) Triples: 1, vs. Texas (3/6/21)* Homers: 2, at Texas A&M-CC (2/27/21)* RBI: 4, vs. USF (4/24/21)* Walks: 1, 11x, last vs. Lamar (2/20/24) Steals: 1, at Texas State (3/12/21)* Hitting Streak: 8 games, 3/20/21-4/2/21* On-Base Streak: 11 games, 314/21-4/2/21*

2024 GAME-BY-GAME

2024 Baylor Bears Baseball Individual Game-by-Game for Baylor (as of Feb 26, 2024)

#11 Pendergrass, Will - 7 games (All games)

| Date Feb 16 Feb 17 Feb 18 | Opponent vs Nebraska vs Oregon vs Tennessee | Pos *1b *1b ph | AB 4 4 | R 0 0 | H 1 0 | RBI 0 0 | 2B 0 0 | 3B 0 0 | HR 0 0 | BB 0 0 | SB 0 0 | cs 0 0 | HBP 0 0 | SAC 0 0 | SF 0 0 | GDP 1 0 | к 0 2 | PO 4 8 | A 2 0 | E 0 1 | Avg .250 .125 111 |
|------------------------------------|--|-------------------------|--------------|--------------------|-------------|----------------------|--------------|--------------|--------------|---------------------|---------------------|---------------------|---------------|----------------------|--------------|----------------------|-------------|--------------|-------------|-------------|----------------------------|
| Feb 20 Feb 23 | LAMAR INDIANA | *1b *1b | 2 4 | 1 | 0 2 | 0 1 | 0 1 | Ŏ | Ŏ | 1 0 | 0 0 | Ŏ | 1 | Ö | Ő | Ö | 20 | 6 7 | 0 0 | Ŏ | .091 |
| Feb 24 Feb 25 Totals | INDIANA INDIANA | *1b | 4 3 22 | 0 | 1 | 0 | 0 | 0 | 0 | 0 | 0 | 0 | 0 | 0 | 0 | 0 | 1 2 7 | 7 | 1 | 0 | .211 .227 .227 |

On base pct. .292 • Slugging pct. .273

| PENDER | GRASS | S' CARE | ER S | TATS | | *AT I | HOUST | DN | | | | | | | | | | | | | | |
|--------|-------|---------|------|------|----|--------|-------|----|-----|------|----|-----|----|-----|-------------|----|----|----|-----|----|----|-------|
| Season | AVG. | GP·GS | AB | R | H | 2B | 3B | HR | RBI | SLG% | BB | HBP | SO | GDP | 0B % | SF | SH | SB | PO | Α | E | FLD% |
| 2021* | .237 | 52-49 | 177 | 25 | 42 | 4 | 1 | 6 | 21 | .373 | 6 | 9 | 49 | 3 | .295 | 1 | 1 | 1 | 120 | 59 | 11 | .942 |
| 2022 | | | | | C | ISCO C | C | | | | | | | | | | | | | | | |
| 2023 | .250 | 15-10 | 44 | 7 | 11 | 3 | 0 | 1 | 6 | .386 | 4 | 1 | 10 | 0 | .327 | 0 | 2 | 0 | 27 | 9 | 0 | 1.000 |
| 2024 | .227 | 7-5 | 22 | 2 | 5 | 1 | 0 | 0 | 2 | .273 | 1 | 1 | 7 | 1 | .292 | 0 | 0 | 0 | 33 | 4 | 1 | .974 |
| TOTAL | .239 | 71.62 | 243 | 34 | 58 | 8 | 1 | 7 | 29 | .366 | 11 | 11 | 66 | 4 | .301 | 1 | 3 | 1 | 180 | 72 | 12 | .955 |



89 – RJ RUAIS LHP/OF • L/L • 6-2 • 207 • FR. • 1ST YEAR AT BU CELINA, TEXAS (CELINA HS)

2024 SEASON HIGHS

Starter Innings: N/A Relief Innings: 3.0, vs. Indiana (2/23/24) Strikeouts: 3, vs. Indiana (2/23/24) Scoreless Appearance Streak: 1 game, 2/18/24


CAREER HIGHS

Starter Innings: N/A Relief Innings: 3.0, vs. Indiana (2/23/24) Strikeouts: 3, vs. Indiana (2/23/24) Scoreless Appearance Streak: 1 game, 2/18/24

2024 GAME-BY-GAME

2024 Baylor Bears Baseball Individual Game-by-Game for Baylor (as of Feb 26, 2024)

#89 Ruais, RJ - 1 game (All games)



| | | | | #89 | Ru | ais, F | l - 2 | appe | arance | es (A | II gan | nes) | | | | | | | | |
|--------------------------|-------------------------------------|----|-----------|--------|---------------|----------------|---------|----------------|--------|---------|---------|-----------|----------------|-----------------|----------|----------------------|--------------------------|----------------|---------------------|----------------|
| Date Feb 18 Feb 23 | Opponent vs Tennessee INDIANA | GS | IP 1.1 | H 0 | R 0 | ER 0 | BB 2 | SO 1 | 2B | 3B 0 | HR 0 | WP | вк 0 | НВР 0 | IBB 0 | Score 5-11 4-8 | W-L 0-0 0-0 | Sv 0 | ERA 0.00 2.08 | NP 29 48 |
| Totals | INDIANA | 0 | 4.1 | 4 | 1 | 1 | 3 | 4 | 2 | Ŏ | Ŏ | Ŏ | Ő | Ő | Ő | 9-19 | 0-0 | Ö | 2.08 | - |

| RUAIS' | CAREER | STA | TS | | | | | | | | | | | | | | | | | | | |
|--------|--------|-----|--------|----|-----|----|-----|---|---|----|----|----|----|----|----|----|-------|----|-----|----|-----|-----|
| Season | ERA | W·L | APP-GS | CG | SHO | SV | IP | Н | R | ER | BB | SO | 2B | 3B | HR | BF | B/AVG | WP | HBP | BK | SFA | SHA |
| 2024 | 2.08 | 0-0 | 2-0 | 0 | 0-0 | 0 | 4.1 | 4 | 1 | 1 | 3 | 4 | 2 | 0 | 0 | 19 | .250 | 0 | 0 | 0 | 0 | 0 |
| TOTAL | 2.08 | 0.0 | 2.0 | 0 | 0.0 | 0 | 4.1 | 4 | 1 | 1 | 3 | 4 | 2 | 0 | 0 | 19 | .250 | 0 | 0 | 0 | 0 | 0 |



14 – STEPHEN SEPULVEDA

RHP • R/R • 5-11 • 195 • FR. • 1ST YEAR AT BU EL PASO, TEXAS (AMERICAS HS)

2024 SEASON HIGHS


Starter Innings: N/A Relief Innings: 2.2, vs. Indiana (2/23/24) Strikeouts: 2, vs. Lamar (2/20/24) Scoreless Appearance Streak: 2 games, 2/20/24-present

CAREER HIGHS

Starter Innings: N/A Relief Innings: 2.2, vs. Indiana (2/23/24) Strikeouts: 2, vs. Lamar (2/20/24) Scoreless Appearance Streak: 2 games, 2/20/24-present 2024 GAME-BY-GAME

2024 Baylor Bears Baseball Individual Game-by-Game for Baylor (as of Feb 26, 2024)

#14 Sepulveda, Stephen - 1 game (All games)



#14 Sepulveda, Stephen - 3 appearances (All games)

| Date Oppon Feb 16 vs Ne Feb 20 LAMA Feb 23 INDIA | oraska R | IP 1.1 1.1 2.2 | н 3 0 | R 2 0 | ER 2 0 | BB 2 0 | SO 1 2 | 2B 1 0 | 3B 0 0 | HR 1 0 | WP 2 0 | ВК 0 0 | НВР 0 0 | IBB 0 0 | Score 1-4 11-5 4-8 | W-L 0-0 0-0 | Sv 0 0 | ERA 13.50 6.75 | NP 35 16 28 |
|---|-------------|-------------------------|-------------|--------------------|---------------------|---------------------|---------------------|--------------|--------------|--------------|--------------|---------------------|----------------------|----------------------|-----------------------------|--------------------------|---------------------|----------------------|----------------------|
| Totals | 0 | 5.1 | 3 | 2 | 2 | 3 | 4 | 1 | 0 | 1 | 2 | 0 | 0 | 0 | 16-17 | 0-0 | 0 | 3.38 | - 20 |

| SEPULV | EDA'S (| CARE | ER STA | TS | | | | | | | | | | | | | | | | | | |
|--------|---------|------|--------|----|-----|----|-----|---|---|----|----|----|----|----|----|----|-------|----|-----|----|-----|-----|
| Season | ERA | W-L | APP-GS | CG | SHO | SV | IP | Н | R | ER | BB | SO | 2B | 3B | HR | BF | B/AVG | WP | HBP | BK | SFA | SHA |
| 2024 | 3.38 | 0-0 | 3-0 | 0 | 0-0 | 0 | 5.1 | 3 | 2 | 2 | 3 | 4 | 1 | 0 | 1 | 20 | .176 | 2 | 0 | 0 | 0 | 0 |
| TOTAL | 3.38 | 0-0 | 3.0 | 0 | 0-0 | 0 | 5.1 | 3 | 2 | 2 | 3 | 4 | 1 | 0 | 1 | 20 | .176 | 2 | 0 | 0 | 0 | 0 |



1 – HUNTER TEPLANSZKY

INF • S/R • 6-3 • 198 • JR. • 2ND YEAR AT BU FLOWER MOUND, TEXAS (TCU)

2024 SEASON HIGHS

Hits: 2, 3x, last vs. Indiana (2/25/24) Runs: 2, vs. Lamar (2/20/24) Doubles: N/A Triples: N/A Homers: 1, vs. Lamar (2/20/24) RBI: 1, 3x, last vs. Indiana (2/24/24) Walks: 2, vs. Tennessee (2/18/24) Steals: N/A Hitting Streak: 4 games, 2/20/24-present On-Base Streak: 7 games, 2/16/24-present

CAREER HIGHS

Hits: 4, vs. Abilene Christian (3/28/23) Runs: 3, 2x, last vs. CSU Bakersfield (5/19/23) Doubles: 2, vs. Texas (4/14/23) Triples: 1, 2x, last vs. Sam Houston (3/21/23) Homers: 2, at Oklahoma State (3/25/23) RBI: 3, 2x, last at Sam Houston (4/18/23) Walks: 2, 3x, last vs. Tennessee (2/18/24) Steals: 1, 3x, last at Oklahoma State (3/25/23) Hitting Streak: 13 games, 3/28/23-4/18/23 On-Base Streak: 25 games, 3/4/23-4/18/23

2024 GAME-BY-GAME

2024 BAYLOR BASEBALL GAME NOTES

2024 Baylor Bears Baseball Individual Game-by-Game for Baylor (as of Feb 26, 2024)

#1 Teplanszky, Hunter - 7 games (All games)

| Date | Opponent | Pos | AB | R | н | RBI | 2B | 3B | HR | BB | SB | cs | HBP | SAC | SF | GDP | к | PO | Α | Е | Avg |
|--------|--------------|--------|----|---|---|-----|----|----|----|----|----|----|-----|-----|----|-----|---|----|----|---|------|
| Feb 16 | vs Nebraska | *3b | 4 | 0 | 1 | 0 | 0 | 0 | 0 | 0 | 0 | 0 | 0 | 0 | 0 | 0 | 1 | 0 | 3 | 0 | .25Ō |
| Feb 17 | vs Oregon | *3b/ss | 5 | 0 | 1 | 1 | 0 | 0 | 0 | 0 | 0 | 0 | 0 | 0 | 0 | 0 | 2 | 0 | 1 | 0 | .222 |
| Feb 18 | vs Tennessee | *3b/ss | 3 | 1 | 0 | 0 | 0 | 0 | 0 | 2 | 0 | 0 | 0 | 0 | 0 | 1 | 1 | 1 | 2 | 0 | .167 |
| Feb 20 | LAMAR | *3b | 4 | 2 | 2 | 1 | 0 | 0 | 1 | 0 | 0 | 0 | 1 | 0 | 0 | 0 | 1 | 0 | 1 | 0 | .250 |
| Feb 23 | INDIANA | *3b/ss | 4 | 0 | 2 | 0 | 0 | 0 | 0 | 1 | 0 | 0 | 0 | 0 | 0 | 0 | 1 | 2 | 2 | 0 | .300 |
| Feb 24 | INDIANA | *3b | 4 | 0 | 1 | 1 | 0 | 0 | 0 | 0 | 0 | 0 | 0 | 0 | 0 | 0 | 2 | 0 | 4 | 1 | .292 |
| Feb 25 | INDIANA | *3b | 4 | 1 | 2 | 0 | 0 | 0 | 0 | 0 | 0 | 0 | 0 | 0 | 0 | 0 | 0 | 0 | 1 | 0 | .321 |
| Totals | | 7gs | 28 | 4 | 9 | 3 | 0 | 0 | 1 | 3 | 0 | 0 | 1 | 0 | 0 | 1 | 8 | 3 | 14 | 1 | .321 |

On base pct. .406 • Slugging pct. .429

| TEPLAN | SZKY'S | S CARE | ER S | TATS | | *AT T | CU | | | | | | | | | | | | | | | |
|--------|--------|---------------|------|------|----|------------|----|----|-----|------|----|-----|----|-----|-------------|----|----|----|----|----|----|-------|
| Season | AVG. | GP ·GS | AB | R | Н | 2 B | 3B | HR | RBI | SLG% | BB | HBP | SO | GDP | 0B % | SF | SH | SB | PO | Α | E | FLD% |
| 2022* | .167 | 14-4 | 18 | 1 | 3 | 1 | 0 | 0 | 2 | .222 | 2 | 1 | 7 | 1 | .286 | 0 | 0 | 0 | 6 | 7 | 0 | 1.000 |
| 2023 | .308 | 47-46 | 172 | 34 | 53 | 10 | 2 | 6 | 34 | .500 | 20 | 11 | 39 | 6 | .406 | 4 | 3 | 3 | 20 | 67 | 13 | .870 |
| 2024 | .321 | 7.7 | 28 | 4 | 9 | 0 | 0 | 1 | 3 | .429 | 3 | 1 | 8 | 1 | .406 | 0 | 0 | 0 | 3 | 14 | 1 | .944 |
| TOTAL | .298 | 68-57 | 218 | 39 | 65 | 11 | 2 | 7 | 39 | .463 | 25 | 13 | 54 | 8 | .396 | 4 | 3 | 3 | 29 | 88 | 14 | .893 |

2024 Baylor Bears Baseball Individual Game-by-Game for Baylor (as of Feb 26, 2024)

#5 Altman, Daniel - 1 game (All games)

| Date | Opponent | Pos | AB | R | н | RBI | 2B | 3B | HR | BB | SB | CS | HBP | SAC | SF | GDP | κ | PO | Α | Е | Avg |
|---------------|----------|-----|----|---|---|-----|----|----|----|----|----|----|-----|-----|----|-----|---|----|---|---|--------------|
| <u>Feb 25</u> | INDIANA | *2b | 2 | 0 | 1 | 1 | 0 | 0 | 0 | 0 | 0 | 0 | 0 | 0 | 0 | 0 | 1 | 1 | 2 | 1 | .50 <u>0</u> |
| Totals | | 1gs | 2 | 0 | 1 | 1 | 0 | 0 | 0 | 0 | 0 | 0 | 0 | 0 | 0 | 0 | 1 | 1 | 2 | 1 | .500 |

On base pct. .500 • Slugging pct. .500

#4 Andrade, Kobe - 3 appearances (All games)

| Date Feb 18 | Opponent vs Tennessee | GS | IР 1.2 | н 3 | R 5 | er 3 | вв 1 | so 2 | 2B 0 | 3B 1 | hr 0 | WP 0 | вк 0 | нвр 0 | івв 0 | Score 5-11 | W-L 0-1 | Sv 0 | ERA 16.20 | NР 36 |
|----------------|---------------------------------|----|------------------|--------|---------------|---------|----------------|----------------|----------------|---------|---------|----------------|----------------|-----------------|-----------------|----------------------|-------------------|---------|---------------------|-----------------|
| Feb 24 | INDIANA | | 0.2 | 1 | 0 | 0 | 0 | 1 | 1 | 0 | 0 | 0 | 0 | 0 | 0 | 1-6 | 0-1 | 0 | 11.57 | 18 |
| Feb 25 | INDIANA | | 0.1 | 1 | 0 | 0 | 0 | 1 | 0 | 0 | 0 | 1 | 0 | 0 | 0 | 5-15 | 0-1 | 0 | 10.12 | 11 |
| Totals | | 0 | 2.2 | 5 | 5 | 3 | 1 | 4 | 1 | 1 | 0 | 1 | 0 | 0 | 0 | 11-32 | 0-1 | 0 | 10.12 | - |

#32 Bergman, Caleb - 5 games (All games)

| Date | Opponent | Pos | AB | R | н | RBI | 2B | 3B | HR | BB | SB | CS | HBP | SAC | SF | GDP | κ | PO | Α | Е | Avg |
|--------|--------------|-------|----|---|---|-----|----|----|----|----|----|----|-----|-----|----|-----|---|----|---|---|------|
| Feb 17 | vs Oregon | of | 0 | 0 | 0 | 0 | 0 | 0 | 0 | 0 | 0 | 0 | 0 | 0 | 0 | 0 | 0 | 0 | 0 | 0 | .00Ō |
| Feb 18 | vs Tennessee | pr/of | 0 | 0 | 0 | 0 | 0 | 0 | 0 | 0 | 0 | 0 | 0 | 0 | 0 | 0 | 0 | 0 | 0 | 0 | .000 |
| Feb 20 | LAMAR | pr/of | 0 | 0 | 0 | 0 | 0 | 0 | 0 | 0 | 0 | 0 | 0 | 0 | 0 | 0 | 0 | 0 | 0 | 0 | .000 |
| Feb 24 | INDIANA | of | 0 | 0 | 0 | 0 | 0 | 0 | 0 | 0 | 0 | 0 | 0 | 0 | 0 | 0 | 0 | 0 | 0 | 0 | .000 |
| Feb 25 | INDIANA | of | 1 | 0 | 0 | 0 | 0 | 0 | 0 | 0 | 0 | 0 | 0 | 0 | 0 | 0 | 0 | 0 | 0 | 0 | .000 |
| Totals | | 0as | 1 | 0 | 0 | 0 | 0 | 0 | 0 | 0 | 0 | 0 | 0 | 0 | 0 | 0 | 0 | 0 | 0 | 0 | .000 |

On base pct. .000 • Slugging pct. .000

#2 Brzozowski, Gavin - 1 game (All games)

| Date | Opponent | Pos | AB | R | н | RBI | 2B | 3B | HR | BB | SB | CS | HBP | SAC | SF | GDP | κ | PO | Α | Е | Avg |
|--------|-----------|-----|----|---|---|-----|----|----|----|----|----|----|-----|-----|----|-----|---|----|---|---|-------------|
| Feb 17 | vs Oregon | *of | 2 | 0 | 1 | 1 | 0 | 0 | 0 | 1 | 0 | 0 | 0 | 0 | 0 | 0 | 0 | 1 | 0 | 1 | <u>.500</u> |
| Totals | | 1gs | 2 | 0 | 1 | 1 | 0 | 0 | 0 | 1 | 0 | 0 | 0 | 0 | 0 | 0 | 0 | 1 | 0 | 1 | .500 |

On base pct. .667 • Slugging pct. .500

#15 Buchanan, Brayden - 5 games (All games)

| Date | Opponent | Pos | AB | R | Н | RBI | 2B | 3B | HR | BB | SB | CS | HBP | SAC | SF | GDP | κ | PO | Α | Е | Avg |
|--------|--------------|-------|----|---|---|-----|----|----|----|----|----|----|-----|-----|----|-----|---|----|---|---|------|
| Feb 18 | vs Tennessee | *1b/c | 3 | 0 | 1 | 0 | 0 | 0 | 0 | 1 | 1 | 0 | 0 | 0 | 0 | 0 | 2 | 5 | 0 | 0 | .333 |
| Feb 20 | LAMAR | С | 0 | 0 | 0 | 0 | 0 | 0 | 0 | 1 | 0 | 0 | 0 | 0 | 0 | 0 | 0 | 5 | 1 | 0 | .333 |
| Feb 23 | INDIANA | ph/c | 1 | 0 | 0 | 0 | 0 | 0 | 0 | 0 | 0 | 0 | 0 | 0 | 0 | 0 | 1 | 2 | 0 | 0 | .250 |
| Feb 24 | INDIANA | ph/dh | 2 | 0 | 0 | 0 | 0 | 0 | 0 | 0 | 0 | 0 | 0 | 0 | 0 | 0 | 0 | 0 | 0 | 0 | .167 |
| Feb 25 | INDIANA | *ḋh | 3 | 1 | 0 | 0 | 0 | 0 | 0 | 1 | 0 | 0 | 0 | 0 | 0 | 0 | 1 | 0 | 0 | 0 | .111 |
| Totals | | 2gs | 9 | 1 | 1 | 0 | 0 | 0 | 0 | 3 | 1 | 0 | 0 | 0 | 0 | 0 | 4 | 12 | 1 | 0 | .111 |

On base pct. .333 • Slugging pct. .111

#28 Elizondo, Jackson - 3 appearances (All games)

| Date Feb 17 | Opponent vs Oregon | GS | IР 2.0 | н 5 | R 3 | er 2 | вв 0 | so 3 | 2B 2 | 3В 0 | hr 0 | WP 0 | вк 0 | нвр 0 | івв 0 | Score 4-7 | w-L 0-1 | Sv 0 | ERA 9.00 | NP 30 |
|----------------|------------------------------|----|------------------|--------|---------------|---------|----------------|----------------|----------------|----------------|---------|----------------|----------------|-----------------|-----------------|--------------|-------------------|---------|--------------------|-----------------|
| Feb 20 | LAMAŘ | | 0.2 | 3 | 3 | 3 | 1 | 1 | 1 | 0 | 2 | 0 | 0 | 0 | 0 | 11-5 | 0-1 | 0 | 16.88 | 27 |
| Feb 25 | INDIANA | | 0.0 | 0 | 1 | 1 | 0 | 0 | 0 | 0 | 0 | 0 | 0 | 1 | 0 | 5-15 | 0-1 | 0 | 20.25 | 3 |
| Totals | | 0 | 2.2 | 8 | 7 | 6 | 1 | 4 | 3 | 0 | 2 | 0 | 0 | 1 | 0 | 20-27 | 0-1 | 0 | 20.25 | - |

#52 Fletcher, Kade - 3 games (All games)

| Date Feb 18 Feb 24 | Opponent vs Tennessee INDIANA | Pos ph ph | AB 0 | R 0 | н 0 0 | RBI 0 | 2B 0 | 3B 0 0 | HR 0 0 | BB 1 | SB 0 | cs 0 | НВР 0 | SAC 0 | SF 0 | GDP 0 | K 0 1 | PO 0 | A 0 | Е 0 0 | Avg .000 .000 |
|--------------------------|-------------------------------------|-----------------|----------------|---------------|-------------|-----------------|----------------|--------------|--------------|----------------|----------------|----------------|-----------------|-----------------|----------------|----------|--------------------|----------------|---------------|-------------|----------------------------|
| Feb 25 | INDIANA | *of | 3 | 0 | 1 | 1 | 0 | 0 | 0 | 0 | 0 | 0 | 0 | 0 | 1 | 0 | 1 | 1 | 0 | 0 | .250 |
| Totals | | 1gs | 4 | 0 | 1 | 1 | 0 | 0 | 0 | 1 | 0 | 0 | 0 | 0 | 1 | 0 | 2 | 1 | 0 | 0 | .250 |

On base pct. .333 • Slugging pct. .250

2024 Baylor Bears Baseball Individual Game-by-Game for Baylor (as of Feb 26, 2024)

#44 Glatch, Will - 2 appearances (All games)

| Date Feb 18 <u>Feb 25</u> Totals | Opponent vs Tennessee INDIANA | GS | IP 0.1 0.0 0.1 | 4 | • | R BB 1 1 <u>4 1</u> 5 2 | so 1 0 1 | 2B 1 0 | 3B 0 0 0 | HR 1 1 2 | WP 0 0 | вк 0 0 | НВР 0 1 | IBB 0 0 | Score 5-11 <u>5-15</u> 10-26 | W-L 0-0 <u>0-0</u> 0-0 | Sv 0 0 | ERA 27.00 <u>135.00</u> 135.00 | NP 18 22 |
|---|---|------------------------------------|--------------------------------|--------------------|-----------------------|--|---|---------------------|-------------------------------|-------------------------------|-------------------------------|--------------------------------|--------------------------------|-------------------------------|--|--|----------------------------|---|---|
| #12 Green, Mason - 2 appearances (All games) | | | | | | | | | | | | | | | | | | | |
| Date Feb 18 <u>Feb 24</u> Totals | Opponent vs Tennessee INDIANA | GS | IP 2.0 <u>1.2</u> 3.2 | 1 | | R BB 1 1 <u>2 1</u> 3 2 | so 1 2 3 | 2B 1 0 | 3B 0 0 0 | HR 0 0 0 | WP 1 0 | вк 0 0 | НВР 0 0 0 | IBB 0 0 | Score 5-11 <u>1-6</u> 6-17 | W-L 0-0 0-0 0-0 | Sv 0 0 | ERA 4.50 7.36 7.36 | NP 27 27 - |
| #41 Johnson, Jack - 4 games (All games) | | | | | | | | | | | | | | | | | | | |
| Date Feb 17 Feb 18 Feb 23 Feb 25 Totals | Opponent vs Oregon vs Tennessee INDIANA INDIANA | Pos 3b 3b 3b ph 0gs | AB 0 1 0 1 | 0 | H 0 0 0 0 | RBI 0 0 0 0 | 2B 3B 0 0 0 0 0 0 0 0 0 0 | 0 0 0 | BB 0 0 1 | SB 0 0 0 0 | cs 0 0 0 0 | НВР 0 0 0 0 | SAC 0 0 0 0 | SF 0 0 0 0 | GDP 0 0 0 0 | K PO 0 0 1 0 0 0 1 0 1 0 | A 0 2 0 0 2 | E 0 0 0 0 | Avg .000 .000 .000 .000 .000 |
| On base pct500 • Slugging pct000 | | | | | | | | | | | | | | | | | | | |
| #54 Leach, Drew - 1 game (All games) | | | | | | | | | | | | | | | | | | | |
| Date <u>Feb 23</u> Totals | Opponent INDIANA | Pos p Ogs | AB 0 0 | R 0 0 | н 0 0 | RBI 0 | 2B 3B 0 0 0 0 | 0 | вв 0 0 | SB 0 0 | cs 0 0 | НВР 0 0 | SAC 0 0 | SF 0 0 | GDP 0 0 | к ро 0 0 0 0 | A 1 1 | Е 0 0 | Avg .000 .000 |
| On base pct000 • Slugging pct000 | | | | | | | | | | | | | | | | | | | |
| #54 Leach, Drew - 3 appearances (All games) | | | | | | | | | | | | | | | | | | | |
| Date Feb 18 Feb 20 <u>Feb 23</u> Totals | Opponent vs Tennessee LAMAR INDIANA | GS 0 | IP 0.1 2.2 1.0 4.0 | 0 | 0 | R BB 0 0 1 0 1 1 | so 0 3 2 5 | 2B 0 0 0 | 3B 0 0 0 | HR 0 0 0 | WP 0 1 1 | вк 0 0 0 | нвр 0 0 0 | IBB 0 0 0 | Score 5-11 11-5 <u>4-8</u> 20-24 | W-L 0-0 1-0 1-0 1-0 | Sv 0 0 0 | ERA 0.00 0.00 2.25 2.25 | 2 |
| | | | | #0 | Marti | nez, Ry | /an - 1 | game | (All g | james | 5) | | | | | | | | |
| Date <u>Feb 25</u> Totals | Opponent INDIANA | Pos ph Ogs | AB 0 0 | R 1 1 | н 0 0 | RBI 0 | 2 B 3B 0 0 0 0 | | BB 1 1 | SB 0 | cs 0 0 | нвр 0 0 | SAC 0 | SF 0 | GDP 0 0 | К РО 0 0 0 0 | A 0 0 | Е 0 0 | Avg .000 .000 |
| On base | pct. 1.000 • Slugging pct | 000 | | | | | | | | | | | | | | | | | |
| | | | | #16 | Mazo | och, Za | ch - 4 ថ្ | games | s (All | game | s) | | | | | | | | |
| Date Feb 17 Feb 20 Feb 24 <u>Feb 25</u> Totals | Opponent vs Oregon LAMAR INDIANA INDIANA | Pos ph ph/d *dh 2gs | AB 0 h 2 1 1 4 | 0 | H 0 0 0 0 | RBI 0 0 0 0 | 2B 3B 0 0 0 0 0 0 0 0 0 0 0 0 0 0 | 0 0 0 | BB 0 1 1 2 | SB 0 0 0 0 | cs 0 0 0 0 | HBP 1 0 0 1 | SAC 0 0 0 0 | SF 0 0 0 0 | GDP 0 1 0 0 | K PO 0 0 0 0 0 0 1 4 | A 0 0 1 | E 0 0 0 0 | Avg .000 .000 .000 .000 .000 |

On base pct. .429 • Slugging pct. .000

2024 Baylor Bears Baseball Individual Game-by-Game for Baylor (as of Feb 26, 2024)

#18 Petrowski, Andrew - 3 appearances (All games)

| Feb 18 vs Tennessee 2b 1 0 | NP 13 33 27 | | | | | | | | | | | | | |
|---|---|--|--|--|--|--|--|--|--|--|--|--|--|--|
| Feb 17vs Oregonph000 | | | | | | | | | | | | | | |
| | Avg 000 250 200 143 143 | | | | | | | | | | | | | |
| On base pct250 • Slugging pct143 | | | | | | | | | | | | | | |
| #9 Simmons, Hunter - 5 games (All games) | | | | | | | | | | | | | | |
| Date Opponent Pos AB R H RBI 2B 3B HR BB SB CS HBP SAC SF GDP K PO A E Feb 16 vs Nebraska *dh 4 0 1 1 1 0 | Avg 250 333 308 353 353 353 | | | | | | | | | | | | | |
| On base pct421 • Slugging pct765 | | | | | | | | | | | | | | |
| #34 Wilkerson, Jackson - 1 game (All games) | | | | | | | | | | | | | | |
| Date Opponent Pos AB R H RBI 2B 3B HR BB SB CS HBP SAC SF GDP K PO A E Feb 25 INDIANA p 0 | Avg 000 000 | | | | | | | | | | | | | |

On base pct. .000 • Slugging pct. .000

#34 Wilkerson, Jackson - 1 appearance (All games)

| Date | Opponent | GS | іР | н | R | er | BB | so | 2B | 3B | HR | WP | вк | нвр | івв | Score | W-L | Sv | ERA | NР |
|--------|----------|----|-----------|---|----------|----|-----------|-----------|-----------|-----------|----|-----------|-----------|------------|------------|--------------|------------|-----------|------------|-----------|
| Feb 25 | INDIANA | | 1.0 | 1 | 0 | 0 | 0 | 0 | 0 | 0 | 0 | 0 | 0 | 0 | 0 | 5-15 | 0-0 | 0 | 0.00 | 14 |
| Totals | | 0 | 1.0 | 1 | 0 | 0 | 0 | 0 | 0 | 0 | 0 | 0 | 0 | 0 | 0 | 5-15 | 0-0 | 0 | 0.00 | - |

GAME 8 - ABILENE CHRISTIAN BROADCAST ROSTER



#5 Daniel Altman INF • Sr. (2nd Year at BU) L/R • 6-1 • 196 College Station, Texas (McLennan CC)



#4 Kobe Andrade LHP • Sr. (3rd Year at BU) L/L • 6-1 • 183 Corpus Christi, Texas (Texas A&M)



#3 Enzo Apodaca OF • R-Jr. (1st Year at BU) L/L • 5-7 • 188 Scottsdale, Ariz. (Gonzaga)



 $\begin{array}{l} \#32 \text{ Caleb Bergman} \\ \hline OF \bullet So. (2nd Year at BU) \\ R/R \bullet 5.9 \bullet 174 \\ Parker, Texas \\ (Plano East HS) \end{array}$



 #2 Gavin Brzozowski

 OF • R-So. (2nd Year at BU)

 L/L • 6-1 • 199

 Mansfield, Texas

 (Northeast Texas CC)



#15 Brayden Buchanan C • Fr. (1st Year at BU) R/R • 6-1 • 218 Austin, Texas (Vandegrift HS)



#36 Ethan Calder LHP • So. (2nd Year at BU) L/L • 5-11 • 194 Austin, Texas (Lake Travis HS)



#8 Harrison Caley C • Sr. (3rd Year at BU) R/R • 6-2 • 186 The Woodlands, Texas (Abilene Christian)




#19 Cortlan Castle C • Jr. (3rd Year at BU) R/R • 5-11 • 191 Woodway, Texas (Midway HS)



RHP • R-Jr. (2nd Year at BU) R/R • 6-5 • 214 Tyler, Texas (Tyler JC)



#31 Sam Crain LHP • R-Jr. (1st Year at BU) R/L • 6-2 • 221 Melissa, Texas (Blinn College)



#55 Tanner Duke RHP • R-Fr. (2nd Year at BU) R/R • 6-2• 162 Ladera Ranch, Calif. (San Juan Hills HS)



#28 Jackson Elizondo LHP • Fr. (1st Year at BU) R/L • 5-10 • 211 San Antonio, Texas (Smithson Valley HS)



#52 Kade Fletcher OF • R-Jr. (1st Year at BU) R/R • 6-1 • 205 Mansfield, Texas (Oklahoma)



#44 Will Glatch RHP • Jr. (1st Year at BU) R/R • 6-2 • 221 Frisco, Texas (McLennan CC)



 #49 Grant Golomb

 RHP ● Sr. (4th Year at BU)

 R/R ● 6·1 ● 198

 Southlake, Texas

 (Southlake Carroll HS)



#12 Mason Green LHP • Fr. (1st Year at BU) R/L • 6-2 • 221 Cypress, Texas (Cy Woods HS)



#26 Mason Greer INF • Sr. (1st Year at BU) S/R • 6-0 • 224 Colleyville, Texas (Missouri State)



#50 Patrick Hail RHP • R-Jr. (1st Year at BU) R/R • 6-6 • 250 Arlington, Texas (Lamar)



#41 Jack Johnson INF ● R-So. (3rd Year at BU) R/R ● 6-0 ● 202 Thousand Oaks, Calif. (Westlake HS)



 #23 Ty Johnson

 OF • Jr. (1st Year at BU)

 L/R • 6-0 • 189

 Flower Mound, Texas

 (McLennan CC)



#33 Wesley Jordan OF • Jr. (1st Year at BU) R/R • 6·3 • 230 Highland Village, Texas (Navarro College)



#13 Tyriq Kemp INF • Jr. (1st Year at BU) L/R • 5-7 • 151 Rotterdam, The Netherlands (Western Oklahoma CC)



#54 Drew Leach RHP • R-Jr. (3rd Year at BU) R/R • 6-3 • 223 Houston, Texas (Alvin CC)

2024 BAYLOR BASEBALL GAME NOTES **BROADCAST ROSTER**



#22 Jack Little INF • So. (1st Year at BU) R/R • 6-1 • 210 Katy, Texas (Wichita State)



#24 Mason Marriott RHP ● Jr. (3rd Year at BU) L/R ● 6-0 ● 198 Tomball, Texas (Tomball HS)



#0 Ryan Martinez INF ● R-So. (1st Year at BU) R/R ● 5-10 ● 180 Towson, Md. (San Francisco)



#27 Jared Matheson RHP • Sr. (2nd Year at BU) R/R • 6-1 • 177 Montgomery, Texas (McLennan CC)



#16 Zach Mazoch C • So. (2nd Year at BU) L/R • 5-11 • 218 Georgetown, Texas (Georgetown HS)



#35 Collin McKinney RHP • R-Fr. (2nd Year at BU) R/R • 6-5 • 224 Nassau Bay, Texas (Clear Creek HS)



#11 Will Pendergrass INF • R-Jr. (2nd Year at BU) R/R • 6-2 • 216 Missouri City, Texas (Cisco CC)



#18 Andrew Petrowski RHP • R-Jr. (2nd Year at BU) R/R • 6-1 • 221 San Antonio, Texas (San Jacinto CC)



#6 Cole Posey INF • Sr. (2nd Year at BU) R/R • 5-10 • 190 Georgetown, Texas (New Mexico)




#89 HJ RuaisLHP/OF \bullet Fr. (1st Year at BU)L/L \bullet 6-2 \bullet 207Celina, Texas(Celina HS)



#14 Stephen Sepulveda RHP • Fr. (1st Year at BU) R/R • 5-11 • 195 El Paso, Texas (Americas HS)



#9 Hunter Simmons OF • Sr. (2nd Year at BU) R/R • 5-11 • 220 Mansfield, Texas (Howard College)



#51 Cole Stasio RHP • Sr. (4th Year at BU) R/R • 6-5 • 220 Davie, Fla. (American Heritage HS)



#1 Hunter Teplanszky INF • Jr. (2nd Year at BU) S/R • 6-3 • 198 Flower Mound, Texas (TCU)



#34 Jackson Wilkerson LHP • Fr. (1st Year at BU) L/L • 5-10 • 196 Montgomery, Texas (Lake Creek HS)



#20 Chase Womack INF • Fr. (1st Year at BU) S/R • 6-0 • 217 Frisco, Texas (Lone Star HS)



#45 John Youens 1B/OF • Fr. (1st Year at BU) L/L • 6-2 • 210 Waco, Texas (Bosqueville HS)



#25 Mitch Thompson Head Coach Fort Hays State, 1988 2nd Season



#21 Zach Dillon Assistant Coach Baylor, 2005 2nd Season



#10 James Leverton Assistant Coach Texas Tech, 2016 2nd Season



#40 Jim Blair Assistant Coach Baylor, 2000 2nd Season



Darin Thomas Director of Operations Oklahoma Christian, 1989 2nd Season



Brian Furlong Director of Player Development Iowa, 2007 2nd Season