

# BAYLOR MEN'S BASKETBALL BIG 12 CONFERENCE



## rv/rv TCU (14-5, 3-3 Big 12) vs. No. 15/14 BAYLOR (14-4, 3-2 Big 12)

Jan. 27, 2024 • 3:00 p.m. CT • Watch: ESPN2 and ESPN App • Listen: Baylor Sports Media Network via ESPN Central Texas Waco, Texas • Foster Pavilion (7,500) • Social Media: @BaylorMBB | #SicEm | #CultureofJOY

### **MEDIA INFORMATION**

TV: ESPN2 and the ESPN App

Talent: Rich Hollenberg (pxp) Sean Farnham (analyst) BU Radio: Baylor Sports Media Network via ESPN Central Texas 1660 AM & 92.3 FM

Talent: John Morris (pxp), David Kaye (analyst) Satellite Radio: Sirius 199 and on the SXM App Social Media: @BaylorMBB | #SicEm | #CultureofJOY All-Time Series Baylor is 106-86

| All-Time Series | Dayiui 15 100.00                      |
|-----------------|---------------------------------------|
| Drew Era        | Baylor is 17-5                        |
| Waco            | Baylor is 57-39                       |
| Fort Worth      | Baylor is 44-43                       |
| Neutral         | Baylor is 5-3                         |
| Last Meeting    | Baylor Won 72-68 @ TCU, Feb. 11, 2023 |

### 2023-24 SCHEDULE & RESULTS

| 2023-24 SPUEDOLE & VESOLIS |       |       |                                      |            |                        |  |
|----------------------------|-------|-------|--------------------------------------|------------|------------------------|--|
| DATE                       |       | OPP   | OPPONENT                             | τν τι      | ME/SCORE               |  |
| N7                         | 20/17 | rv/rv | vs. Auburn <sup>1</sup>              | ESPN       | W, 88-82               |  |
| N9                         | 20/17 | _     | JOHN BROWN                           | ESPN+      | W, 96-70               |  |
| N12                        | 20/17 | _     | GARDNER-WEBB                         | ESPN+      | W, 77-62               |  |
| N14                        | 15/13 | _     | KANSAS CITY                          | ESPN+      | W, 99-61               |  |
| N22                        | 13/12 | _     | vs. Oregon State <sup>2</sup>        | ESPN2      | W, 88-72               |  |
| N24                        | 13/12 | nr/rv | vs. Florida <sup>2</sup>             | ESPN       | W, 95-91               |  |
| N28                        | 9/9   | -     | NICHOLLS                             | ESPN+      | W,108-70               |  |
| D2                         | 9/9   | _     | NORTHWESTERN STAT                    | E ESPN+    | W, 91-40               |  |
| D5                         | 6/6   | _     | SETON HALL <sup>3</sup>              | ESPN2      | W, 78-60               |  |
| D16                        | 6/6   | _     | vs. Michigan State <sup>4</sup>      | FOX        | L, 64-88               |  |
| D20                        |       | 21/19 |                                      | ESPN       | L, 70-78               |  |
| D20                        | 10/10 |       | MISSISSIPPI VALLEY                   | ESPN+      | W. 107-48              |  |
| DZZ                        | 10/10 |       | WIGOIOOIITTVALLLT                    | LOINT      | W, 107-40              |  |
| J2                         | 18/18 | _     | CORNELL                              | ESPN+      | W, 98-79               |  |
| J6                         | 18/18 | _     | at Oklahoma State                    | ESPN+      | W, 75-70 <sup>07</sup> |  |
| J9                         | 14/14 | 18/17 | • BYU                                | ESPN+      | W, 81-72               |  |
| J13                        | 14/14 | rv/rv | CINCINNATI                           | ESPN       | W, 62-59               |  |
| J16                        | 9/9   | _     | <ul> <li>at Kansas State</li> </ul>  | ESPN+      | L, 64-68 <sup>or</sup> |  |
| J20                        | 9/9   | rv/rv | <ul> <li>at Texas</li> </ul>         | ESPN       | L. 73-75               |  |
| J27                        | 15/14 | rv/rv | • TCU                                | ESPN2      | 3 pm                   |  |
| J31                        | _     | _     | <ul> <li>at UCF</li> </ul>           | ESPN+      | 6 pm                   |  |
|                            |       |       |                                      |            | -                      |  |
| F3                         | -     | -     | <ul> <li>IOWA STATE</li> </ul>       | ESPN2      | 7 pm                   |  |
| F6                         | —     | _     | <ul> <li>TEXAS TECH</li> </ul>       | ESPN/ESPN2 |                        |  |
| F10                        | -     | _     | <ul> <li>at Kansas</li> </ul>        | ESPN       | 5 pm                   |  |
| F13                        | -     | -     | <ul> <li>OKLAHOMA</li> </ul>         | ESPN2/U    | 8 pm                   |  |
| F17                        | -     | -     | <ul> <li>at West Virginia</li> </ul> | ESPN2      | 5 pm                   |  |
| F20                        | _     | -     | <ul> <li>at BYU</li> </ul>           | ESPN/ESPN2 |                        |  |
| F24                        | -     | -     | <ul> <li>HOUSTON</li> </ul>          | CBS        | 11 am                  |  |
| F26                        | -     | -     | <ul> <li>at TCU</li> </ul>           | ESPN       | 8 pm                   |  |
| M2                         | _     | _     | • KANSAS                             | ABC        | 12 pm                  |  |
| M4                         | _     | _     | TEXAS                                | ESPN       | 8 pm                   |  |
| M9                         | _     | _     | <ul> <li>at Texas Tech</li> </ul>    | ESPN2      | 5 pm                   |  |
| M13-                       | 16 —  | _     | Big 12 Championships <sup>6</sup>    | ESPN/2/U   | TBD                    |  |
| 60 MG                      |       | EV    |                                      |            |                        |  |

#### SCHEDULE KEY

- 1 Sioux Falls, S.D. (Sanford Pentagon)
- 2 NIT Season Tip-off (Brooklyn, N.Y.)
- 3 Big East-Big 12 Battle; Waco, Texas (Ferrell Center) 4 – Continental Tire Motor City Invitational; Detroit, Mich. (Little Caesars Arena)
- Gondnental The Motor City Invitational, Detroit, Mich. (Little Caesars
   The Garden Classic, New York, NY (Madison Square Garden)

6 – Big 12 Championship; Kansas City, Kansas City, Mo.

Rankings: AP/Coaches at time of game; All times Central

### BAYLOR ATHLETICS COMMUNICATIONS MATT ROBERTS Associate Director

254-227-2280 • WM\_Roberts@baylor.edu

### **STORY LINES**

- No. 15/14 Baylor hosts TCU for the 193rd time on ESPN2, in a series that dates back to 1908.
- Saturday The Bears will honor the "Immortal 10", ten Baylor players who lost their lives in a bus accident in Georgetown, Texas on Jan. 22, 1927.
- Instead of their own names on the back of their jerseys, current BU players will wear jersey's with the names of the 10 players lost on that January day.
- BU will also welcome 13-year old cancer survivor PJ Trojanowski and her family in support of American Cancer Society's 'Coaches vs. Cancer'.
- The Bears are third in the nation in 3-point FG% (40.9), rank fifth in nation in offensive efficiency (122.4) and second in the Big 12 in points per game (84.1).
- Baylor enters this match-up with a 17-5 record against TCU under Scott Drew.
- BU has won six of the last eight meetings between the two teams, including 8 of the last 10 meetings in Waco.
- In the last meeting, **Adam Flagler** scored 16-straight second-half points to lift BU to a 72-68 win at No. 17 TCU.
- BU trailed by 10 with 8:44 to play, overcoming a 10-point deficit 2nd-half deficit on the road for the first time in over three years (1/18/20, at OSU).
- Baylor is 81-23 against in-state opponents since the start of the 2011-12 season, and the Bears have
- advanced deeper into postseason play than any of Texas' 23 Division I teams in five of the last ten seasons.
- Baylor's 309-121 record since 2011-12 trails only Kansas (349-89) among Big 12 teams.
- The Bears have now been ranked in the top-10 for a fifth-straight year, one of just four programs (Duke, Gonzaga and Kansas) to accomplish that feat.
- Ranked in the AP Top-25 for 21-straight weeks, BU is riding the nation's eighth-longest active streak and the third-longest in the Big 12 (Houston 76, Kansas 55).
- Last time out, Texas' Tyrese Hunter hit a shot at the buzzer to beat the Bears 75-73, handing BU consecutive losses in Austin for the first time since 2014 and 15.
- Ja'Kobe Walter had game highs in points (22) and rebounds (7), while recording his sixth 20-point game of the season.
- After Texas started the game 9-for-11 from three in the first half, Baylor held Texas to 0-for-8 from deep in the second half.
- Langston Love scored in double figures for the fifth-straight time, after leading the Bears in scoring in each of the previous two contests.
- Love is averaging 14.2 points per game in Big 12 play, most in the league among players who do not start.
- BU has had six players win Big 12 Sixth-Man of the Year, no other conference school has more than two.
- **RayJ Dennis** ranks second in the Big 12 in assists per game (6.4), with the Bears getting 15.2 points per game from **Walter** to lead the offense, the most among Big 12 Conference Freshmen.

#### • Four different players have led the Bears in scoring in five Big 12 games. (Dennis, Walter, Love and Bridges).

| TEAM INFORMATION         |  |     |      | BAYLOR 20                | <b>)2</b> 3 | ·24 S   | TAT     | ſS        |       |
|--------------------------|--|-----|------|--------------------------|-------------|---------|---------|-----------|-------|
| BAYLOR (14-4,            | 3-2 Bin 12)                                      | #   | Ρ    | NAME                     | YR          | PPG     | RPG     | APG       | MPG   |
| Ranking                  | 15 – AP, 14 – Coaches                            | 4   | G    | Ja'Kobe Walter           | Fr.         | 15.2    | 4.6     | 1.4       | 29.4  |
| Head Coach               | Scott Drew (Butler, 1993)                        | 10  | G    | RayJ Dennis+             | Sr.         | 12.7    | 3.8     | 6.4       | 30.7  |
| Career Record            | 454-248 (22nd season)                            | 13  | G    | Langston Love            | So.         | 11.6    | 2.1     | 1.2       | 24.3  |
| BU Record                | 434-237 (21st season)                            | 11  | F    | Jalen Bridges            | Sr.         | 10.7    | 4.6     | 0.8*      | 28.2  |
| vs. TCU                  | 17-5   | 2   | G    | Jayden Nunn%             | Jr.         | 9.8     | 2.5     | 2.3       | 25.6  |
| <b>TCU</b> (14-5, 3-3 Bi | ~ 12)  | 21  | C    | Yves Missi               | Fr.         | 9.5     | 6.1     | 1.6*      | 20.5  |
|                          | -  | 15  | F    | Josh Ojianwuna           | So.         | 5.3     | 3.6     | 0.2*      | 16.6  |
| Ranking<br>Head Coach    | RV — AP, RV — Coaches<br>Jamie Dixon (TCU, 1987) | 1   | G    | Miro Little              | Fr.         | 2.7     | 1.2     | 0.7       | 8.0   |
| TCU Record               | 153-102 (8th season)                             | 33  | F    | Caleb Lohner             | Jr.         | 2.6     | 2.4     | 0.4       | 10.2  |
| Career Record            | 481-115 (21st season)                            | 23  | FJ   | . Tchamvva Tchatchoua    | Gr.         | 2.3     | 2.0     | 0.3*      | 8.4   |
| vs. Baylor               | 5-8  | 20  | F    | Austin Sacks             | Jr.         | 1.8     | 0.3     | 0.1       | 1.8   |
| SID                      | Steven Schoon – S.SCHOON@tcu.edu                 | * - | oloc | ks per game, +- Transfer | from        | Toledo, | %- Trai | nsfer fro | m VCU |

#### GAME 19 - TCU

| PRONUNCIATIONS              |                  |  |  |  |  |
|-----------------------------|------------------|--|--|--|--|
| Omar ADEGBOLA               | AH-deg-bowl-uh   |  |  |  |  |
| RAYJ Dennis                 | RAY-jay          |  |  |  |  |
| John <b>JAKUS</b>           | JAYK-us          |  |  |  |  |
| MIRO Little                 | MEER-oh          |  |  |  |  |
| YVES MISSI                  | EVE MEE-see      |  |  |  |  |
| YANIS NDJONGA               | YAW-ness JOHN-go |  |  |  |  |
| Caleb LOHNER                | LOH-ner          |  |  |  |  |
| Josh OJIANWUNA              | Oh-JON-wuh-nuh   |  |  |  |  |
| Jonathan TCHAMWA TCHATCHOUA |                  |  |  |  |  |
|                             |                  |  |  |  |  |

CHOM-wuh CHAA-chew-wuh JA'KOBE Walter

### **BAVIOR IN THE BANKINGS**

Juh-COBY

| DAILU      | n IIV |            | นอ         |
|------------|-------|------------|------------|
| WEEK       | W/L   | AP         | COACHES    |
| Preseason  | 0-0   | 20th (431) | 17th (258) |
| Nov. 13    | 3-0   | 15th (578) | 13th (344) |
| Nov. 20    | 4-0   | 13th (774) | 12th (435) |
| Nov. 27    | 6-0   | 9th (1030) | 9th (537)  |
| Dec. 4     | 8-0   | 6th (1234) | 6th (630)  |
| Dec. 11    | 9-0   | 6th (1239) | 6th (642)  |
| Dec. 18    | 9-1   | 10th (896) | 10th (431) |
| Dec. 25/26 | 10-2  | 17th (532) | 19th (251) |
| Jan. 1/2   | 10-2  | 18th (589) | 18th (265) |
| Jan. 8     | 12-2  | 14th (787) | 14th (378) |
| Jan. 15    | 14-2  | 9th (1055) | 9th (523)  |
| Jan. 22    | 14-4  | 15th (645) | 14th (362) |

### ACTIVE STREAKS

#### **CONSECUTIVE STARTS** 104 Jalen Bridges (52 at BU)

- RayJ Dennis (18 at BU) 87
- 80 Javden Nunn (18 at BU)
- 18 Ja'Kobe Walter
- 6 Yves Missi

#### **CONSECUTIVE GAMES PLAYED**

- RayJ Dennis (18 at BU) 147
- 114 Caleb Lohner (52 at BU) 113 Jalen Bridges (52 at BU)
- 73 Jayden Nunn (18 at BU)
- 20 Josh Ojianwuna
- 18 Langston Love
- 18 Ja'Kobe Walter

#### **CONSECUTIVE GAMES WITH 3-POINTER**

- Langston Love
- 2 Jalen Bridges

#### **CONSECUTIVE GAMES WITH 10+ POINTS**

- Langston Love 5 2 Jalen Bridges

#### **QUICK HITS**

- With back-to-back Big 12 titles in 2020-21 & 2021-22, BU became one of just three Big 12 teams to win back-toback conference titles
- Selected 16th overall by the Utah Jazz in June's NBA Draft, Keyonte George gave BU three-straight top-16 picks for the first time in program history (Jeremy Sochan 9th overall to San Antonio in 2022 Davion Mitchell 9th overall to Sacramento in 2021).
- The Bears have had 11 picks in the last 11 drafts, which is the most in the state of Texas and second-most in the Big 12 since 2012
- Baylor is one of two schools to have three-straight top-20 picks in the NBA Draft (Duke).
- The Bears have now been ranked in the top-10 for a fifth-straight year, one of just four programs (Duke, Gonzaga and Kansas) to accomplish that feat.
- Baylor is on a school-record streak of 11-consecutive postseason appearances, the nations fifth-longest active streak
- The Bears have gone to nine NCAA Tournaments and two National Invitation Tournaments since 2012.
- BU is 63-6 in home games over the last five seasons.
- Baylor played its final games at the famed Ferrell Center this season, before opening up brand new Foster Pavilion in January.
- The Ferrell Center was home to Baylor basketball from 1988-2023
- Baylor finished with a 401-169 record with over 3.2 million men's basketball fans coming through the turnstyles in the building's 35-year history.
- Baylor has reached the 25-win milestone in three of the last four seasons and in 7 of the last 14 years. Prior to that, BU reached 25 wins just once in the program's first 103 years (25-5 in 1945-46).
- Baylor is 28-12 against ranked teams over the last four seasons, including a 16-5 mark away from home.
- Baylor's 57-20 Big 12 record over the last five seasons is the second best record of any Power-5 team.
- Head coach Scott Drew is in his 21st season at Baylor with a school-record 434 career victories.
- Drew is tied for the eighth longest tenured head coach in Division I men's college basketball.
- Baylor is playing its 671st game of the 21-year Drew era more than half (366) have been as a ranked team.
- Over the last 4 seasons, Baylor is 91-10 when leading at the half and 113-16 when taking a 2nd-half lead.
- Baylor spent a school-record 54-straight weeks ranked in the top-10 of the AP Poll, from Dec. 16, 2019-Dec 5, 2022.
- BU set a school-record streak of 65-straight weeks ranked in the AP Top 25 (previous record was 25). The streak lasted from Nov. 5, 2019 to Jan 9, 2023 (1,161 Days).
- Baylor has been ranked in all 25 spots in the AP Top 25 at some point in the last 8 years.
- Baylor has been No. 1 ranked in 4 of the last 7 seasons (Gonzaga, Duke and Kansas are only others).
- Baylor and Kansas are the only Power-6 schools to win 18+ games every year since 2008.
- BU has built double-digit leads in 106 of 140 games over the last four seasons (101-5).
- Baylor has won 89% of its games when leading at the half since 2011-12 (240-28).
- Entering 2023-24, Baylor is 296-117 over the last 12 seasons, averaging 24.5 wins per season since 2011-12.
- Baylor's 309 wins since 2011-12 are second-most in the Big 12 behind only Kansas (347).
- Baylor is 400-168 since 2007-08, the first year Drew's staff had a full allotment of scholarships.
- Twelve of Baylor's 13 starting point guards under Drew have earned All-Big recognition (17 of last 18 seasons).
- Baylor is 118-28 over the last five seasons, the nation's second-best winning percentage among Power-6 teams in that span (.808%).

#### 2023-24 BAYLOR BASKETBALL ROSTER

| NO | . NAME  | POS. | HT.  | WT. | CL.               | EXP. | HOMETOWN/HIGH SCHOOL (PREVIOUS COLLEGE)   |  |
|----|---|------|------|-----|-------------------|------|---|--|
| 1  | Miro Little   | G    | 6-4  | 185 | Fr.               | HS   | Tampere, Finland/Sunrise Christian  |  |
| 2  | Jayden Nunn   | G    | 6-4  | 190 | Jr.               | TR   | Flint, Mich./ Dream City Christian School (VCU)                                 |  |
| 4  | Ja'Kobe Walter  | G    | 6-5  | 195 | Fr.               | HS   | McKinney, Texas/ Link Academy   |  |
| 10 | RayJ Dennis   | G    | 6-2  | 185 | RSr.              | TR   | Plainfield, III./ Oswego East (Toledo)  |  |
| 11 | Jalen Bridges   | F    | 6-9  | 225 | Sr.               | 1L   | Fairmont, W.Va./Fairmont Senior HS (West Virginia)                              |  |
| 13 | Langston Love   | G    | 6-5  | 210 | RSo.^             | 1L   | Universal City, Texas/Montverde Academy   |  |
| 15 | Josh Ojianwuna  | F    | 6-10 | 230 | So.               | 1L   | Asaba, Nigeria/NBA Global Academy   |  |
| 20 | Austin Sacks  | F    | 6-7  | 200 | Sr.               | SQ   | Encino, Calif./Oakwood HS (Santa Clara)   |  |
| 21 | Yves Missi  | С    | 7-0  | 235 | Fr.               | HS   | Yaounde, Cameroon/Prolific Prep   |  |
| 23 | Jonathan Tchamwa Tchatchoua   | a F  | 6-8  | 250 | RSr. <sup>%</sup> | 3L   | Douala, Cameroon/NBA Global Academy - Australia (UNLV)                          |  |
| 25 | Omar Adegbola   | G    | 6-4  | 205 | Fr.               | HS   | Houston, Texas/Montverde Academy  |  |
| 33 | Caleb Lohner  | F    | 6-8  | 235 | Sr.               | TR   | Flower Mound, Texas/Watsatch Academy (BYU)                                      |  |
| 41 | Yanis Ndjonga   | F    | 6-7  | 210 | Jr.               | TR   | Yaounde, Cameroon/ College François Xavier Vogt (New Mexico Military Institute) |  |
| %  | % - sat out 2019-20 season as redshirt ^- sat out 2021-22 as redshirt |      |      |     |                   |      |   |  |

- % sat out 2019-20 season as redshirt
- **COACHING STAFF**

Head Coach: Scott Drew (Butler, 1993), 21st season at Baylor (22nd season as Division I head coach) Associate Head Coach: Alvin Brooks III (Idaho State, 2002), eighth season at Baylor Associate Head Coach: John Jakus (Trinity International, 1999), seventh season at Baylor Assistant Coach: Jared Nuness (Valparaiso, 2001), 14th season at Baylor Special Assistant to the Head Coach: Bill Peterson (Eckerd, 1979), seventh season at Baylor Director of Basketball Operations: Luke Simons (Purdue, 2000), second season at Baylor Director of Video Operations: Ty Beard (Baylor, 2009), seventh season at Baylor Director of Player Development: Tweety Carter (Baylor, 2010) second season at Baylor Director of Recruiting Operations: Jason Smith (Baylor, 2011), third season at Baylor

### ONE OF THE GREATEST REBUILDS IN NCAA HISTORY

- Scott Drew became Baylor's head coach in 2003, starting of one of the greatest rebuilds in NCAA history.
- Drew is one of 10 active men's Division I coaches with at least 400 wins at their current school.
- Drew is one of 2 active coaches to have won an NCAA Title and an NIT Title. He is the only active coach to have won both at the same school (John Calipari NCAA: Kentucky, NIT: Memphis).
- Drew was named 2020 NBC Sports National Coach of the Year and 2017 Basketball Times National COY.
- Drew is now in his 21st season at Baylor and is the school's all-time wins leader (434).

• Baylor has a .704 winning percentage (400-168) since Drew's first year with no scholarship restrictions in 2007-08 and a .719 winning percentage (309-121) over the last 12 seasons since 2011-12.

- Drew (52) is the second-youngest active collegiate head coach to win a National Championship.
- In Drew's first 20 seasons at Baylor, 54 players have gone on to professional careers.
- Was announced as a member of the Texas Sports Hall of Fame Class of 2023.
- He is the 23rd BU player or coach to be inducted into the Texas Sports Hall of Fame

### NATION'S-BEST 28-12 VS. RANKED TEAMS OVER LAST FIVE SEASONS

- Baylor is a nation's best 28-12 against AP Top-25 ranked teams since 2019-2020.
- BU is 12-3 at home vs. ranked teams in the last five seasons wins vs. #12 Arizona (Dec. 2019), #18 Butler (Dec. 2019), #14 West Virginia (Feb. 2020), #9 Kansas (Jan. 2021), #17 Oklahoma State (March 2021), #18 Texas Tech (March 2021), #6 Villanova (Dec. 2021), #20 Texas (Feb. 2022), #5 Kansas (Feb. 2022), #9 Kansas (Feb. 2023), #8 Texas (Feb. 2023) and #18 BYU), and losses by 3 points to #3 Kansas (Feb. 2020) and #19 Texas Tech (Jan. 2022).
- The record includes 16-7 away from home, with neutral wins vs. #17 Villanova (Nov. 2019), vs. #5 Illinois (Nov. 2020), vs. #18 Villanova (March 2021), vs. #10 Arkansas (March 2021), vs. #6 Houston (April 2021), #1 Gonzaga (April 2021), #8 UCLA and #14 Gonzaga, with road wins at #22 Texas Tech (Jan. 2020), at #4 Kansas (Jan. 2020), at #15 Texas Tech (Jan. 2021), at #6 Texas (Feb. 2021), at #6 West Virginia (March 2021), at #8 Iowa State (January 2022), at #21 Texas (Feb. 2022) and at #17 TCU (Feb. 2023).

### FEELIN' FROGGY

- With 193 all-time meetings, the Frogs are BU's third-most played rivalry, with BU holding a 106-86 series lead.
- The Bears have won six of the last eight in the series.
- BU owns the longest winning streak in the series, 14-straight from 1934-1942.
- The first-ever meeting between these two came on Dec. 18, 1908, a 37-6 BU win in Waco.

#### **FEELING FINE AT FOSTER**

- Baylor and the City of Waco have partnered on a \$700 million riverfront development project, headlined by the \$212 million Foster Pavilion, the home of Baylor's national champion basketball programs.
- Foster Pavilion (capacity 7,500) is located along the Brazos River on the opposite side of I-35 from McLane Stadium.
- BU MBB beat Cornell 98-79 in the first game at Foster Pavilion, while the BU women's team beat TCU 71-50 the following night in their first game in the new building.
- Development Centers for both basketball programs are included in the 245k square foot Foster Pavilion project and is expected to be completed in the summer of 2024.

### **FAREWELL TO FERRELL**

- BU played in the Ferrell Center from 1988-2023, and holds a 401-169 record all-time in the building.
- In the final game at Ferrell BU set a program record shooting .762% and hitting 19 three-pointers, the most by a BU team in Ferrell Center History
- LaceDarius Dunn holds the individual scoring record at the Ferrell Center when he scored 43 against Morgan State on 1/4/2011.
- The team record is 118 points by BU against Savannah State on 12/17/2017. The Bears got within one point of that in a 117-52 win over MVSU in the season opener last season (11/7/22).
- Three of the top six crowds in Ferrell Center history have come in the last four seasons (10,628 vs. KU 2/26/22, 10,627 vs. Arkansas 1/28/23 and 10,627 vs. Kansas 2/22/20)

### **MILESTONE WATCH**

- With 15 points against Auburn, **RayJ Dennis** eclipsed the 1,500 point mark for his career (1,715), and dished out his 500th-career assist (594) against Kansas City. He is just 6 assists away from 600 for his career.
- Dennis ranks in the top-14 among active players in career games played (147), and his 594 career assists are top-10 among active players.
- Jalen Bridges has 533 rebounds in his career and is 15 points away from 1,000 for his career (985).
- Bridges played his 100th career game on against Oregon State, and started his 100th straight game against OSU.
- Caleb Lohner played in his 100th-career game against Kansas City (11/14/23) (114-straight games)
- Jonathan Tchamwa Tchatchoua played in his 100th career game against Kansas City after making his careerfirst start at BU in the season-opener against Auburn.
- Tchatchoua is 21 points away from 500 in his Baylor career (479).



### THE DREW FILE

PERSONAL Birthdate: Oct. 23, 1970 Birthplace: Kansas City, Mo. Family: Wife, Kelly; daughter Mackenzie, sons Peyton and Brody

#### EDUCATION

College: Butler, 1993; Valparaiso, 1994 (Master's)

#### **COACHING EXPERIENCE**

| 2003-pres. | Baylor (head coach)               |
|------------|-----------------------------------|
| 2002-03    | Valparaiso (head coach)           |
| 2001-02    | Valparaiso (associate head coach) |
| 1993-01    | Valparaiso (assistant coach)      |

### THE DREW WORKSHEET

| THE DHE  | w womsin            |         |         |
|----------|---------------------|---------|---------|
| YEAR     | SCHOOL              | OVERALL | CONF.   |
| 2002-03  | Valparaiso          | 20-11   | 12-2    |
| 2003-04  | Baylor              | 8-21    | 3-13    |
| 2004-05  | Baylor              | 9-19    | 1-15    |
| 2005-06‡ | Baylor              | 4-13    | 4-12    |
| 2006-07  | Baylor              | 15-16   | 4-12    |
| 2007-08  | Baylor <sup>1</sup> | 21-11   | 9-7     |
| 2008-09  | Baylor <sup>2</sup> | 24-15   | 5-11    |
| 2009-10  | Baylor <sup>1</sup> | 28-8    | 11-5    |
| 2010-11  | Baylor              | 18-13   | 7-9     |
| 2011-12  | Baylor <sup>1</sup> | 30-8    | 12-6    |
| 2012-13* | Baylor <sup>2</sup> | 23-14   | 9-9     |
| 2013-14  | Baylor <sup>1</sup> | 26-12   | 9-9     |
| 2014-15  | Baylor <sup>1</sup> | 24-10   | 11-7    |
| 2015-16  | Baylor <sup>1</sup> | 22-12   | 10-8    |
| 2016-17  | Baylor <sup>1</sup> | 27-8    | 12-6    |
| 2017-18  | Baylor <sup>2</sup> | 19-15   | 8-10    |
| 2018-19  | Baylor <sup>1</sup> | 20-14   | 10-8    |
| 2019-20  | Baylor <sup>3</sup> | 26-4    | 15-3    |
| 2020-21  | Baylor <sup>1</sup> | 28-2    | 13-1    |
| 2021-22  | Baylor <sup>1</sup> | 27-7    | 14-4    |
| 2022-23  | Baylor <sup>1</sup> | 23-11   | 11-7    |
| 2023-24  | Baylor <sup>1</sup> | 14-4    | 3-2     |
| TOTAL    | 22nd season         | 454-248 | 191-166 |
| RAVIOR   | 21st sasson         | 434.237 | 179.164 |

BAYLOR 21st season 434-237 179-164

+ Baylor played no non-conference schedule due to NCAA sanctions.

\* Two of Baylor's wins were credited to interim head coach Jerome Tang. <sup>1</sup> NCAA Tournament Appearances | <sup>2</sup> NIT Appearances | <sup>3</sup> COVID-19 pandemic

### DREW VS. 2023-24 OPPONENTS

| OPPONENT           | CAREER  |
|--------------------|---------|
| Auburn             | 3-0     |
| BYU                | 4-0     |
| Cincinnati         | 1-1     |
| Cornell            | 1-0     |
| Duke               | 0-2     |
| Florida            | 2-1     |
| Gardner-Webb       | 2-0     |
| Houston            | 1-0     |
| lowa State         | 20-16   |
| John Brown         | 2-0     |
| Kansas             | 8-28    |
| Kansas City        | 2-1     |
| Kansas State       | 18-19   |
| Michigan State     | 2-1     |
| Mississippi Valley | 3-0     |
| Nicholls           |         |
| Northwestern State | 5-0     |
| Oklahoma           | 19-23   |
| Oklahoma State     | 26-18   |
| Oregon State       | 1-0     |
| Seton Hall         |         |
| Texas              | 21-23   |
| TCU                | 17-5    |
| Texas Tech         | 24-15   |
| UCF                |         |
| West Virginia      | 16-8    |
| CAREER W-L TOTAL   | 454-248 |

### GAME 19 – TCU

### MISCELLANEOUS STATISTICS

| Current Streak         | Lost 2                         |
|------------------------|--------------------------------|
| Current Home Streak    | Won 6                          |
| Current Neutral Streak | Lost 2                         |
| Current Road Streak    | Lost 2                         |
| Last Win               | Jan. 13 vs. Cincinnati (62-59) |
| Last Home Win          | Jan. 13 vs. Cincinnati (62-59) |
| Last Neutral Win       | Nov. 25 vs. Florida (95-91)    |
| Last Road Win          | Jan. 6 vs. Ok. State (75-70)   |
| Last Loss              | Jan. 20 at Texas. (75-73)      |
| Last Home Loss         | March 4 vs. Iowa State (58-73) |
| Last Neutral Loss      | Dec. 20 vs. Duke (78-70)       |
| Last Road Loss         | Jan. 20 at Texas (75-73)       |
|                        |                                |

#### 2023-24 RECORD BY STARTING LINEUP

Dennis (g), Nunn (g), Walter (g), Bridges (f), Missi (c) ......11-4 Dennis (g), Nunn (g), Walter (g), Bridges (f), Tchamwa Tchatchoua (f)....2-0 Dennis (g), Nunn (g), Walter (g), Bridges (f), Ojianwuna (c) ...1-0

### **RECORD WHEN...**

|                                    | 202  | 3-24 | DREW    |
|------------------------------------|------|------|---------|
|                                    | ALL  | B12  | ERA     |
| Leading or tied at halftime        | 12-1 | 2-1  | 353-57  |
| Trailing at halftime               | 2-3  | 0-1  | 83-180  |
| Shoot 50 percent or higher         | 8-0  | 0-0  | 196-12  |
| Shoot lower than 50 percent        | 6-4  | 3-2  | 239-226 |
| Shoot higher pct than opponent     | 11-0 | 1-0  | 366-29  |
| Shoot lower percentage than opp    | 3-4  | 2-4  | 70-208  |
| Opp. shoot lower than 50 percent   | 14-2 | 3-1  | 405-126 |
| Opp. shoot 50 percent or higher    | 0-2  | 0-1  | 31-111  |
| Score fewer than 60 points         | 0-0  | 0-0  | 18-54   |
| Score 60-plus points               | 14-4 | 3-2  | 418-184 |
| Score 70-plus points               | 13-2 | 2-1  | 360-81  |
| Score 80-plus points               | 10-0 | 1-0  | 189-15  |
| Score 90-plus points               | 7-0  | 0-0  | 79-4    |
| Score 100-plus points              | 2-0  | 0-0  | 29-0    |
| Opp. score fewer than 50 points    | 2-0  | -    | 46-1    |
| Opp. score fewer than 60 points    | 3-0  | 1-0  | 157-9   |
| Opp. score fewer than 70 points    | 6-1  | 1-1  | 309-58  |
| Opp. score fewer than 80 points    | 12-3 | 3-3  | 410-156 |
| Opp. score 80-plus points          | 2-1  | 0-0  | 23-81   |
| Opp. score 90-plus points          | 1-0  | 0-0  | 4-22    |
| More rebounds than opponent        | 10-1 | 1-1  | 322-91  |
| Equal/fewer rebounds than opp.     | 4-3  | 2-1  | 114-146 |
| Fewer turnovers than opp.          | 7-1  | 2-1  | 239-79  |
| Equal/more turnovers than opp.     | 7-3  | 1.1  | 197-158 |
| Games decided by 5 or fewer pts    | 3-2  | 2-2  | 86-70   |
| OT games                           | 1-1  | 1-1  | 22-8    |
| Games as a ranked team             | 14-4 | 3-2  | 270-91  |
| Games vs. AP ranked opponents      | 1-1  | 1-0  | 69-111  |
| Games following a win              | 12-2 | 3-1  | 308-134 |
| Games following a loss             | 2-2  | 0-1  | 127-103 |
| More points in paint than opp.     | 7-1  | 1-1  | 296-93  |
| Equal/fewer pts in paint than opp. | 7-2  | 2-1  | 140-144 |
| More points off TO than opp.       | 10-1 | 1-1  | 280-81  |
| Equal/fewer pts off TO than opp.   | 4-2  | 2-1  | 156-156 |
| More bench points than opp.        | 10-2 | 2-1  | 263-118 |
| Equal/fewer bench points than opp. | 4-2  | 1-1  | 173-119 |
| More 2nd chance points than opp.   | 11-2 | 2-1  | 267-127 |
| Equal/fewer 2nd-ch. pts than opp.  | 3-2  | 1-2  | 169-110 |
| Playing in November                | 7-0  | _    | 98-18   |
| Playing in December                | 3-2  | _    | 98-22   |
| Playing in January                 | 4-2  | 3-2  | 101-71  |
| Playing in February                | 0-0  | 0-0  | 81-75   |
| Playing in March                   | 0-0  | 0-0  | 55-51   |
| Playing in April                   | -    | -    | 4-1     |

#### **NOTABLE STREAKS**

- BU has won 89-straight when shooting a higher percentage than its opponent (last loss March 2, 2019 at K-State).
- Baylor has won 52-straight games when shooting 50% or higher (last loss March 18, 2018 vs. Mississippi State).
- BU has appeared in 21-straight AP Polls, the 8th-longest active streak in the nation, and the third-longest in the Big 12 and the fourth-longest in program history.

#### WALKED THE WALK, NOW TALKING THE TALK

- Former BU Player Pat Nunley (1978-81) is entering his 43rd season as a radio analyst for Baylor men's basketball.
- Nunley was named to the Baylor Hall of Fame class of 2023, enshrined on Nov. 3, 2023.
- Playing alongside Southwest Conference Hall of Famer Terry Teagle and first-round pick Vinnie Johnson, Nunley averaged a career-best 12.3 points per game as a junior in 1979-80.
- Nunley started for four years with the Bears, and was named the Bill Henderson SWC Sportsman of the year in 1981.
- His fellow 2023 inductees include J.D. Walton (Football), Ken Quesenberry (football), Max Muncy (baseball), Denes Lukacs (tennis), Stan Curry (track and field), Sandy Forsythe Massey (track and field) and Tiffany Townsend (track and field).

#### DOWNED BY TEXAS AT THE HORN

- Texas' Tyrese Hunter hit a shot at the buzzer to beat the Bears 75-73, handing BU consecutive losses in Austin for the first time since 2014 and 15.
- Ja'Kobe Walter had game highs in points (22) and rebounds (7), while recording his sixth 20-point game of the season.
- After Texas started the game 9-for-11 from three in the first half, Baylor held Texas to 0-for-8 from deep in the second half.
- Baylor shot .800 from the free throw line, tied for it's second best free throw percentage of the season.

### FIRST BIG 12 LOSS OF THE SEASON AT KANSAS STATE

- Kansas State closed the game on a 9-0 run in overtime to hand BU its first Big 12 loss of the season and its thirdstraight against the WIIdcats.
- The Bears shot season-lows from the field (.329) and the free throw line (.563).
- BU pulled down a season-high 32 offensive rebounds.
- 47 total rebounds were BU's most since grabbing a season-high 51 against Northwestern State (12/2/23).

#### **BEARS PULL OUT A TIGHT ONE AGAINST CINCY**

- Despite their season-low scoring output, the Bears held off a late comeback attempt by Cincinnati 62-59 to remain unbeaten in the league.
- The Bears and Bearcats were tied 27-27 at the half, improving to 12-0 on the season when tied or leading at the half.
- Baylor improved to 3-0 in conference play for the fourth time in the last five years.
- Langston Love led the way with 11 first-half points, while Ja'Kobe Walter scored all 14 of his points in the second half.

#### **BIG 12 BATTLE BETWEEN BYU AND BAYLOR GOES TO THE BEARS**

- BU overcame a nine-point second-half deficit to win its fourth conference home-opener in the last five years.
- Baylor shot 43.1 percent in the game but was 14-of-27 in the second half for a 51.9 percent.
- Jalen Bridges had a game-high and season-best 25 points on 7-of-14 shooting, with five rebounds and two
  assists in 36 minutes.
- Ja'Kobe Walter had 16 points with two rebounds in 30 minutes. He has scored in double figures in 11 of his 15 collegiate games.

#### SURVIVED IN STILLWATER

- BU outlasted a fiesty Oklahoma State squad 75-70 in overtime for its ninth-straight win at Gallagher-Iba Arena.
- Despite only hitting two three-pointers, the nation's leading 3-point shooting team out-rebounded the Pokes on the offensive glass 16-5, giving them a 12-6 advantage in second-chance points.
- The win was Baylor's first overtime victory since it won 66-64 in Stillwater on Feb 21, 2022.
- Yves Missi recorded his fourth double-double of the season, the most by a BU player since Freddie Gillespie had 10 in 2019-20.

#### **HOME SWEET HOME**

- BU opened Foster Pavilion with a 58-point first half, the most points in a half for BU since scoring 61 in the first half against Mississippi Valley in the season opener last year.
- Ja'Kobe Walter had a game-high 23 points, his second-straight 20-point outing of the season (5th overall). BU improved to 5-0 when he scores 20 + .
- Yves Missi scored a career-high 16 points on a perfect 8-of-8 shooting night, becoming he first BU player since Flo Thamba in 2021 to shoot 1.000 taking at least eight shots.

### SHOOTING THE LIGHTS OUT

- Baylor started the game on a 20-0 run its longest run since a 24-0 spurt against MVSU in the season opener last year.
- BU set a new program record for field-goal percentage in a game (.672).
- The Bears 59-point win tied for the fifth-largest in program history and was its largest since a 64-point win against Mississippi Valley last season.
- 19 three-pointers are the second-most in program history and the most BU has ever made in a game at the Ferrell Center. The program record is 20 three-pointers set 2/14/1995 at TCU.
- Ja'Kobe Walter had a team-high 26 points with a career-high 5 assists.

### **DOWNED BY THE BLUE DEVILS**

- Baylor dropped to 9.2 on the season and 3.3 in Madison Square Garden
- Baylor's 12-0 run in the first half was its second longest of the year and its longest since a 13-0 run against John Brown on Nov. 11.
- With 11 points and 10 rebounds, Yves Missi recorded his third double-double of the season, the most in a singleseason by a Baylor player since James Akinjo had 3 in 2021-22.
- With his team-high 17 points, Dennis scored in double figures for the 58th time in his last 60 games. Dennis pulled down a season-high 7 rebounds.

### **STUMBLE VS. SPARTY**

- BU allowed Michigan State to shoot .633, Baylor's highest opponent FG % allowed since Oklahoma shot .661 from the field on Feb. 26, 2005.
- Baylor failed to take the lead at any point in the game for the first time since Dec. 2, 2018 at Kansas State, snapping a 164 game streak.
- The Bears scored just 17 points in the first half, its fewest since it scored 15 against Wichita State on 12/1/2018.
- RayJ Dennis scored in double figures for the eighth time at Baylor and the 57th time in the last 60 games.

#### **400 WINS AT FERRELL**

- With a 78-60 win over Seton Hall in the Big East-Big 12 Battle BU recorded its 400th- all-time win at the famed Ferrell Center.
- BU Improved to a league-best 14-4 in Conference Challenges, and 3-1 in the Big East-Big 12 Battle.
- Baylor is second in the nation and improved to 26-3 when faced with a rest disadvantage.
- RayJ Dennis had a team-high 17 points, with seven assists and five rebounds in 36 minutes.

#### LOCKED DOWN THE DEMONS

- BU limited Northwestern State to just 14 first-half points, the second-fewest allowed in a half by BU in the Big 12 era (1996-97).
- 40 points were Baylor's fewest allowed since holding No. 6 Villanova to 36 on 12/12/21.
- BU's 51-point win tied for the 12th widest margin of victory in program history and the largest since beating Mississippi Valley by 64 in the season opener last season.
- BU improved to 45-1 under Drew when holding teams under 50 points.
- Yves Missi recorded his second career double-double with 13 points and 10 rebounds, Baylor's third double-double this season.

#### **CRUSHED THE COLONELS**

- BU's 108 points were its most since scoring 117 in the season opener against MVSU last year in the season opener.
- Baylor allowed zero second-chance points for the first time since Jan. 4, 2022 when they held Oklahoma scoreless
- in that category.
  BU's 25 assists were its most since it had 26 against Texas Tech last season (2/4/23).
- Baylor finished the month of November with an undefeated record for the third time in the last four seasons.
- The Bears won seven games in November for the third time in school history (2021 & 2016).

### **GIVING THANKS FOR ANOTHER REGULAR-SEASON TOURNEY TITLE**

- With a win over Florida, BU won it's fifth regular-season tournament title in it's last six opportunities.
- BU improved to 20-11 against SEC opponents during the Drew era, including 15-7 since 2012-13, and six of the last seven games.
- RayJ Dennis took home tournament MVP Honors highlighted by his 24 points and 8 assists against the Gators.
- Jalen Bridges hit five threes and averaged 18.5 points in two games to join **Dennis** and **Ja'Kobe Walter** on the all-tournament team.
- Walter averaged 17.5 points per game, including 11 against the Gators in the championship game.

### **BEARS BEAT THE BEAVERS AT BARCLAYS**

- $\bullet$  BU improved to 5-0 to start a season for the fourth time in the last six years.
- Ja'Kobe Walter has the most points by a freshman through five games in the Scott Drew Era (96).
- Yves Missi recorded his career-first double-double, BU's first since Flo Thamba had 12 points and 12 rebounds against Texas last season (2/25/23).
- Missi's 14 rebounds are the most by a Baylor player since Mark Vital had 15 vs. Oklahoma State on March 12, 2021.

### 2023-24 HONORS

### JALEN BRIDGES

Preseason All-Big 12 (Honorable Mention) Julius Erving Preseason Top-20 NIT Season Tip-Off All-Tournament Team

#### **RAYJ DENNIS**

Preseason All-Big 12 (Honorable Mention) NIT Season Tip-Off Tournament MVP Big 12 co-Newcomer of the Week (11/27)

### **JA'KOBE WALTER**

Preseason Big 12 Freshman of the Year Jerry West Award Preseason Top-20 Big 12 Player of the Week (11/13) NABC Player of the Week (11/14) Wooden Award Preseason Top-50 NIT Season Tip-Off All-Tournament Team Wooden Award Midseason Top-25

| ADJ. POINTS PE           | BAYLOR | OPPONENT |
|--------------------------|--------|----------|
| vs. Auburn               | 1.14   | 1.06     |
| John Brown               | 1.33   | 0.97     |
| Gardner-Webb             | 1.04   | 0.84     |
| Kansas City              | 1.50   | 0.92     |
| vs. Oregon State         | 1.22   | 1.00     |
| vs. Florida              | 1.28   | 1.23     |
| Nicholls                 | 1.48   | 0.96     |
| Northwestern State       | 1.34   | 0.59     |
| Seton Hall               | 1.26   | 0.97     |
| vs. Michigan State       | 0.90   | 1.24     |
| vs. Duke                 | 1.06   | 1.18     |
| Mississippi Valley State | 1.60   | 0.72     |
| Cornell                  | 1.34   | 1.08     |
| at Oklahoma State        | 1.07   | 1.00     |
| BYU                      | 1.19   | 1.09     |
| Cincinnati               | 0.98   | 0.94     |
| at Kansas State          | 0.88   | 0.93     |
| at Texas                 | 1.27   | 1.24     |
| TCU                      | -      | -        |
| at UCF                   | -      | -        |
| lowa State               | _      | _        |
| Texas Tech               | -      | -        |
| at Kansas                | -      | _        |
| Oklahoma                 | _      | _        |
| at West Virginia         | -      | -        |
| at BYU                   | _      | _        |
| Houston                  | -      | -        |
| at TCU                   | -      | -        |
| Kansas                   | _      | _        |
| Texas                    | _      | -        |
| at Texas Tech            | _      | _        |

| KENPOM RANKINGS (2023-24 SEASON) |          |               |  |  |  |  |  |  |
|----------------------------------|----------|---------------|--|--|--|--|--|--|
| CATEGORY                         | NATIONAL | <b>BIG 12</b> |  |  |  |  |  |  |
| Team Rankings – +21.61           | 14th     | 4th           |  |  |  |  |  |  |
| Adj. Offensive Eff. – 122.4      | 5th      | 1st           |  |  |  |  |  |  |
| Adj. Defensive Eff. — 100.8      | 63rd     | 11th          |  |  |  |  |  |  |

#### GAME 19 – TCU TARGEST FADS & DEFIGITS

| LANUESI          | LLADU            |     |       |         |         |
|------------------|------------------|-----|-------|---------|---------|
|                  | W/L              | HAL | FTIME | LARGEST | LARGEST |
|                  | SCORE            | MA  | RGIN  | LEAD    | DEFICIT |
| vs. Auburn       | <b>W</b> , 88-82 | -9  | 34-43 | +6      | -9      |
| JOHN BROWN       | <b>W</b> , 96-70 | +13 | 47-34 | +31     | -3      |
| GARDNER-WEBB     | W, 77-62         | +6  | 40-34 | +16     | -3      |
| KANSAS CITY      | W, 99-61         | +18 | 51-34 | + 39    | -1      |
| vs. Oregon State | W, 88-72         | +18 | 44-26 | +19     | _       |
|                  |                  |     |       |         |         |
| vs. Florida      | W, 95-91         | 0   | 41-41 | +11     | -7      |
| NICHOLLS         | W, 108-70        | +25 | 50-25 | +41     | -       |
| NORTHWESTERN ST  | . W, 91-40       | +26 | 40-14 | +51     | -       |
| SETON HALL       | W, 78-60         | +10 | 42-32 | +18     | -2      |
| vs. Michigan St. | L, 88-64         | -28 | 17-45 | _       | -30     |
|                  |                  |     |       |         |         |
| vs. Duke         | L, 70-78         | -2  | 32-34 | +6      | -13     |
| MISS. VALLEY     | W, 107-48        | +30 | 50-20 | + 59    | -       |
| CORNELL          | W, 98-79         | +16 | 58-42 | +19     | -1      |
| at Ok. State     | W, 75-70         | +4  | 31-27 | +6      | -4      |
| BYU              | W, 81-72         | -6  | 33-39 | +11     | -9      |
|                  |                  |     |       |         |         |
| CINCINNATI       | W, 62-59         | 0   | 27-27 | +9      | -7      |
| at Kansas State  | L, 68-64         | +5  | 31-26 | + 8     | -4      |
| at Texas         | L, 73-75         | -1  | 41-42 | +6      | -8      |
| TCU              | -                | -   |       | -       | -       |
| at UCF           | -                | -   |       | -       | -       |
|                  |                  |     |       |         |         |
| IOWA STATE       | -                | -   |       | -       | -       |
| TEXAS TECH       | -                | -   |       | -       | -       |
| at Kansas        | -                | -   |       | -       | -       |
| OKLAHOMA         | -                | -   |       | -       | -       |
| at West Virginia | -                | -   |       | -       | -       |
|                  |                  |     |       |         |         |
| at BYU           | -                | -   |       | -       | -       |
| HOUSTON          | -                | -   |       | -       | -       |
| at TCU           | -                | -   |       | -       | -       |
| KANSAS           | -                | -   |       | -       | -       |
| TEXAS            | -                | -   |       | -       | -       |
|                  |                  |     |       |         |         |
| at Texas Tech    | -                | -   |       | -       | -       |

### **GAME TRENDS**

|                  | W/L       | TIME              | TIME              | TIME            |
|------------------|-----------|-------------------|-------------------|-----------------|
|                  | SCORE     |                   | TRAILING          | TIED            |
| vs. Auburn       | W, 88-82  | 11:08             | 25:20             | 3:32            |
| JOHN BROWN       | W, 96-70  | 37:09             | 2:40              | 0:11            |
| GARDNER-WEBB     | W, 77-62  | 32:31             | 5:34              | 1:55            |
| KANSAS CITY      | W, 99-61  | 39:31             | 0:09              | 0:20            |
| vs. Oregon State | W, 88-72  | 39:21             | 0:00              | 0:39            |
| vs. Florida      | W, 95-91  | 30:39             | 6:31              | 2:50            |
| NICHOLLS         | W, 108-70 | 39:39             | 0:00              | 0:21            |
| NWST             | W, 91-40  | 39:27             | 0:00              | 0:33            |
| SETON HALL       | W, 78-60  | 38:10             | 0:54              | 0:56            |
| vs. Michigan St. | L, 64-88  | 0:00              | 39:18             | 0:42            |
| vs. Duke         | L, 70-78  | 8:45              | 27:21             | 3:54            |
| MISS. VALLEY     | W, 107-48 | 39:14             | 0:00              | 0:46            |
| CORNELL          | W, 98-79  | 38:26             | 0:46              | 0:12            |
| at Oklahoma Stat |           | 23:37             | 11:02             | 5:21            |
| BYU              | W, 81-72  | 18:28             | 18:56             | 2:36            |
| CINCINNATI       | W, 62-59  | 17:16             | 17:34             | 5:10            |
| at Kansas State  | L, 68-64  | 36:29             | 4:09              | 4:23            |
| at Texas         | L, 73-75  | 14:22             | 19:09             | 6:29            |
| TCU              | -         | -                 | -                 | -               |
| at UCF           | -         | -                 | -                 | -               |
| IOWA STATE       | -         | -                 | -                 | -               |
| TEXAS TECH       | -         | -                 | -                 | -               |
| at Kansas        | -         | -                 | -                 | -               |
| OKLAHOMA         | -         | _                 | -                 | -               |
| at West Virginia | -         | -                 | -                 | -               |
| at BYU           | -         | -                 | -                 | -               |
| HOUSTON          | -         | -                 | -                 | -               |
| at TCU<br>KANSAS | -         | -                 | -                 | -               |
| TEXAS            | _         | _                 | _                 | -               |
| IEXAS            | -         | -                 | -                 | _               |
| at Texas Tech    | -         | -                 | -                 | -               |
| TOTAL            |           | 504:12<br>(69.1%) | 178:23<br>(24.4%) | 38:50<br>(5.3%) |

### **CRUISING PAST THE 'ROOS**

- Jayden Nunn scored 14-straight first-half points en route to a season-high 25 to lead the Bears past Kansas City
- Ja'Kobe Walter poured in 23 for his second 20-point game of the season.
- It marked the first game with two 20-point scorers for BU since Adam Flagler and Keyonte George did it at Kansas 2/18/23
- RayJ Dennis scored 11 points and dished out 8 assists to reach 500 career assists.
- Baylor improved to 4-0 for the fourth time in the last six seasons.

#### FINDING OTHER WAYS TO WIN

- Despite snapping a streak of 1,032 straight games with at least one 3-pointer, the Bears found a way to win a 77-62 contest against Gardner-Webb.
- Baylor also snapped a streak of 181-straight games of making 2-plus three-pointers.
- Ja'Kobe Walter had a team-high 14-points to lead the Bears for a second time in three games.
- Yves Missi established a career high in points (11), blocks (5) and rebounds (8).

#### HOLDING OFF JOHN BROWN

- BU improved to 19-2 in home openers under Scott Drew (five straight)
- Baylor shot .563 from the field it's highest shooting percentage, since it shot .567 from the field against McNeese last season (11/23/22).
- The Bears pulled down 21 offensive rebounds, the most since they secured 22 in the season opener against Mississippi Valley last season
- Langston Love matched a career high with 20 points on a career high eight field goals.
- With 15 points, Jayden Nunn scored in double figures for the 26th time in his career and the first time at Baylor.

#### **CAUGHT THE TIGERS BY THE TAIL**

- Trailing by 9 at the half and 6 with 6-minutes to play, BU used a 13-2 run over the next five minutes to take control of the game and open the season with a win against a power conference opponent for the first time since Colorado in 2013.
- BU improved to 19-2 in season openers under **Scott Drew** (five-straight wins).
- Five star freshman Ja'Kobe Walter burst out of the gates with 28-points, the most by a freshman in a debut in program history.
- Walter is one of four freshman in Big 12 history to score at least 28 points in his debut, and the only one to do it against a power conference opponent.
- Walter went a perfect 10-for-10 from the free throw line making him the ninth different player in program history to shoot 1.000 percent from the line [min. 10 attempts]

#### **ELEVEN CONSECUTIVE POSTSEASON BERTHS**

- Baylor is on a school-record streak of 11-consecutive postseason berths and has appeared in 14 of the last 15
  postseasons. BU made seven postseason appearances in the program's 97 seasons prior to the Scott Drew era.
- Baylor is 1 of 8 teams to appear in every postseason since 2012, joining Gonzaga, Iona, Kansas, Michigan State, Oregon, Saint Mary's and Virginia.
- BU earned NCAA bids in 2012, 2014, 2015, 2016, 2017, 2019, 2021, 2022, and 2023 and NIT bids in 2013 and 2018.
- Baylor has appeared in 13 of 14 postseasons since 2008. Prior to that, Baylor's only postseason berths were in 1946 (NCAA), 1948 (NCAA), 1950 (NCAA), 1987 (NIT), 1988 (NCAA), 1990 (NIT) and 2001 (NIT).

#### **THREE-STRAIGHT TOP-THREE SEEDS**

- Last season, Baylor earned its third-straight top-three seed for a third-straight NCAA Tournament joining Kansas, Gonzaga and Purdue as the only four teams to accomplish that.
- 2023 marked the fourth time BU has earned a No. 3 seed after also doing it in 2010, 2012, 2015 and 2017.
- Baylor has earned a top-3 seed in 7 of the last 13 NCAA Tournaments.
- BU is 17-6 in NCAAT games as the higher seed, but 2021 was the first time as a higher seed after the Sweet 16.
- BU is 3-5 in NCAAT games as the lower/same seed, though four of those five losses were to top-2 seeds.

#### A TOP-25 STAPLE

- BU has now been ranked in 83 of the last 84 AP Polls.
- Ranked in the AP Top-25 for 20-straight weeks, Baylor has the eighth-longest active streak in the country and the third-longest in the Big 12 Conference. (Houston 75, Kansas 55).
- Ranked as high as No. 6 this year, The Bears have now been ranked in the top-10 for a fifth-straight year, one of
  just four programs (Duke, Gonzaga and Kansas) to accomplish that feat.
- BU spent a school-record 54 weeks in the AP Top-10 from Dec. 16, 2019-Dec. 5, 2022.
- Baylor set a school-record streak of 65-straight weeks ranked in the AP Top 25 (previous record was 25). The streak lasted from Nov. 5, 2019 to Jan 9, 2023 (1,161 Days).

#### THE BIG 12'S MOST WINS IN CONFERENCE CHALLENGES

Baylor is 14-4 in conference challenges – 8-2 in Big 12/SEC Challenge, 3-1 in Big 12/Pac-12, 3-1 in Big 12/Big East.
Baylor's 14-4 record in conference challenges (Big 12-Big East, Big 12/SEC, Big 12/Pac-12) is best in the Big 12, followed by Kansas at 12-7, OSU at 11-8, Iowa State at 10-8, Texas Tech at 10-9, OU at 10-9, Texas at 8-9, TCU at 7-7, K-State at 7-11 and WVU at 5-10.

#### SUCCESS IN TOURNAMENTS

- Baylor is 42-13 in regular-season tournaments during the Drew era, including titles in 4 of the last 5 tournaments.
- BU is 29-5 in its eight regular-season tournaments since 2013-14, going 3-1, 3-1, 3-1, 4-0, 4-0, 3-1, 3-0, 3-0, 1-1 and 2-0.
- BU advanced to championship games in the 2007 Paradise Jam (won), 2008 76 Classic (lost), 2011 Las Vegas Classic (won), 2013 Maui Invitational (lost), 2014 Las Vegas Invitational (lost), 2016 Battle 4 Atlantis (won), 2017 Hall of Fame Classic (won), 2019 Myrtle Beach Invitational (won) and 2021 Battle 4 Atlantis (won).
- Baylor has won seven regular-season tournament titles under Drew 2023 NIT Season Tip-Off, 2021 Battle 4 Atlantis, 2019 Myrtle Beach Invitational, 2017 Hall of Fame Classic, 2016 Battle 4 Atlantis, 2011 Las Vegas Classic and 2007 Paradise Jam.

#### **RANKED IN EVERY AP TOP 25 SPOT IN LAST 8 YEARS**

- Baylor has been ranked in every AP Top 25 spot at some point in the last 8 years (since March 2, 2015).
- The Bears were ranked in every AP Top 10 spot at some point over the last three seasons (since Dec. 6, 2021).

| KANK·LASI IIME          | KANK · LAST TIME       |
|-------------------------|------------------------|
| No. 1 – Jan. 10, 2022   | No. 14 – Jan. 8, 2024  |
| No. 2 – Dec. 6, 2021    | No. 15 – Jan. 22, 2024 |
| No. 3 – March 7, 2022   | No. 16 – Oct. 21, 2019 |
| No. 4 – March 14, 2022  | No. 17 – Dec. 25, 2023 |
| No. 5 – Nov. 14, 2022   | No. 18 – Jan. 1, 2024  |
| No. 6 – Dec. 11, 2023   | No. 19 – Nov. 29, 2019 |
| No. 7 – Feb. 27, 2023   | No. 20 – Oct. 16, 2023 |
| No. 8 – Jan. 31, 2022   | No. 21 – Jan. 16, 2023 |
| No. 9 – Jan. 15, 2024   | No. 22 – Nov. 20, 2017 |
| No. 10 – Dec. 19, 2023  | No. 23 – Dec. 4, 2017  |
| No. 11 – March 13, 2023 | No. 24 – Nov. 18, 2019 |
| No. 12 – Nov. 20, 2023  | No. 25 – Nov. 13, 2017 |
| No. 13 – Jan. 18, 2016  |                        |
|                         |                        |

#### SCOTT DREW COACHING TREE

- Four current Division I head coaches took their first DI head coaching jobs after stints on Scott Drew's BU staff.
- Jerome Tang is in his second year as head coach at Kansas State. He was a member of Drew's original Baylor staff in 2003-04 and spent 19 years with Drew.
- Grant McCasland is in his first season as head coach at Texas Tech. He spent five years as a Baylor assistant before taking over as Arkansas State head coach for one season in 2016-17.
- Matthew Driscoll is in his 15th season as head coach at North Florida after six seasons as a Baylor assistant.
- Paul Mills is in his first season as head coach at Wichita State. He was a member of Drew's original Baylor staff in 2003-04 and spent 14 years with Drew, the final eight as an assistant coach.
- All four former assistants have led their teams to NCAA Tournaments Driscoll led UNF to the 2015 NCAA Tournament, while McCasland took UNT to the 2021 Second Round and Mills took ORU to the 2021 Sweet 16.
- Additionally, McCasland led North Texas to the NIT Championship in 2023, prior to leaving for Texas Tech.
- Drew is 0-2 all time when facing a former assistant as a head coach.

#### **PROTECTING HALFTIME LEADS**

- Baylor is 123-12 when leading at halftime since the start of 2017-18.
- Baylor has won 89% of its games (242-29) when leading at the half in the last 10 + seasons ... 11-0 in 2023-24. 19.5 in 2022-23 20-3 in 2021-22, 24-0 in 2020-21, 21-2 in 2019-20, 15-3 in 2018-19, 15-0 in 2017-18, 18-3 in 2016-17, 18-2 in 2015-16, 21-7 in 2014-15, 18-2 in 2013-14, 17-1 in 2012-13 and 26-1 in 2011-12.
- BU has won 42% of games in which it's been tied or trailing at the half since 2011-12, going 64-88 in those.

#### SECOND-MOST WINS AMONG BIG 12 TEAMS IN LAST 11 YEARS

- Baylor's 309-121 record since 2011-12 trails only Kansas (348-89) among Big 12 teams.
- Houston (301-120) is third, Cincinnati (295-125) is fourth, BYU (290-136) is fifth, Texas (254-169) is sixth, lowa State (252-166) is seventh, Oklahoma (244-165) is eighth, West Virginia (251-173) is ninth, Kansas State (246-173) is 10th. Texas Tech (235-177) is 11th. Oklahoma St. (225-187) is 12th UCF (222-169) is 13th and TCU (221-196) is 14th.
- Baylor has averaged 24.6 wins per season over the last 11 seasons since 2011-12.

#### **NON-CONFERENCE HIGHLIGHTS**

- Baylor is 14-3 against the Big East during the Drew era.
- The Bears are 20-11 against the SEC during the Drew era, including 15-7 since 2012-13.
- Baylor is 5-0 against Big Ten teams since 2016 with two wins over Michigan State and Wisconsin, along with a win over Illinois.
- The Bears are 11-1 against their last 12 Pac 12 opponents, with wins in each of their last 6 meetings against teams from out west.
- Drew is 6-6 against the ACC since BU's first year without scholarship restrictions in 2007-08.

|                       |       | GAME 19 – TCU |
|-----------------------|-------|---------------|
| <b>DOUBLE-FIGUR</b>   | E GAM | ES            |
| POINTS                | 23-24 | CAREER        |
| RayJ Dennis           | 13    | 90 (13 at BU) |
| Jalen Bridges         | 10    | 44 (29 at BU) |
| Jayden Nunn           | 8     | 33 (8 at BU)  |
| J. Tchamwa Tchatchoua | 1     | 20 (19 at BU) |
| Caleb Lohner          | 1     | 19 (3 at BU)  |
| Langston Love         | 12    | 22            |
| Yves Missi            | 10    | 10            |
| Ja'Kobe Walter        | 12    | 12            |
| Josh Ojianwuna        | 2     | 4             |
|                       |       |               |
| REBOUNDS              | 23-24 | CAREER        |
| Caleb Lohner          | 0     | 11 (1 at BU)  |
| J. Tchamwa Tchatchoua | 0     | 11 (9 at BU)  |
| Jalen Bridges         | 0     | 5 (1 at BU)   |
| Yves Missi            | 5     | 5             |
| RayJ Dennis           | 0     | 4 (0 at BU)   |
| Josh Ojianwuna        | 1     | 2             |
|                       |       |               |
| ASSISTS               | 23-24 | CAREER        |
| RayJ Dennis           | 1     | 3 (1 at BU)   |
|                       |       |               |
| DOUBLE-DOUBLES        | 23-24 | CAREER        |
| RayJ Dennis           | 1     | 6 (1 at BU)   |
| J. Tchamwa Tchatchoua | 0     | 5 (4 at BU)   |
| Yves Missi            | 4     | 4             |
| Jalen Bridges         | 0     | 3 (1 at BU)   |
| Caleb Lohner          | 0     | 2 (0 at BU)   |
| Josh Ojianwuna        | 0     | 1             |
|                       |       |               |

| -                     |       |              |  |
|-----------------------|-------|--------------|--|
| 20+ POINTS            | 23-24 | CAREER       |  |
| RayJ Dennis           | 1     | 22 (1 at BU) |  |
| Jalen Bridges         | 2     | 6 (4 at BU)  |  |
| Ja'Kobe Walter        | 6     | 6            |  |
| Jayden Nunn           | -     | 4 (0 at BU)  |  |
| Langston Love         | 2     | 3            |  |
| Caleb Lohner          | -     | 1 (0 at BU)  |  |
| J. Tchamwa Tchatchoua | -     | 1 (1 at BU)  |  |

### PARTICIPATION

### **CAREER STARTS**

- 127 RayJ Dennis (18 at BU)
- 104 Jalen Bridges (52 at BU)
- 82 Jayden Nunn (18 at BU)
- 44 Caleb Lohner (0 at BU)
- 13 Jonathan Tchamwa Tchatchoua (2 at BU)
- 18 Ja'Kobe Walter
- 15 Yves Missi
- 2 Langston Love
- 1 Josh Ojianwuna

#### **CAREER GAMES PLAYED (NCAA)**

- 147 RayJ Dennis (18 at BU)
- 114 Caleb Lohner (52 at BU)
- 113 Jalen Bridges (52 at BU)
- 107 Jonathan Tchamwa Tchatchoua (76 at BU)
- Jayden Nunn (18 at BU) 84
- 48 Langston Love
- 47 Josh Ojianwuna
- 18 Ja'Kobe Walter
- 17 Miro Little
- 17 Yves Missi
- 15 Austin Sacks

#### GAME 19 - TCU SPECIALTY STATISTICS

|--|

| [                  | (BAYLOR-C | <b>DPPONEN</b> | T]    | 2. 20.00. |
|--------------------|-----------|----------------|-------|-----------|
| OPPONENT           | PP        | POT            | 2ND   | BP        |
| vs. Auburn         | 32-34     | 18-16          | 17-12 | 25-39     |
| John Brown         | 66-28     | 25-16          | 18-16 | 52-15     |
| Gardner-Webb       | 48-34     | 13-11          | 14-4  | 29-19     |
| Kansas City        | 30-36     | 14-19          | 7-11  | 26-20     |
| vs. Oregon State   | 52-38     | 25-7           | 9-2   | 21-24     |
| vs. Florida        | 26-38     | 13-21          | 14-16 | 26-14     |
| Nicholls           | 42-28     | 15-2           | 11-0  | 62-27     |
| Northwestern State | 36-18     | 32-6           | 17-3  | 29-13     |
| Seton Hall         | 28-34     | 17-14          | 16-7  | 19-9      |
| vs. Michigan State | 28-42     | 22-29          | 6-15  | 19-35     |
| vs. Duke           | 32-36     | 12-13          | 15-7  | 13-4      |
| Mississippi Valley | 40-20     | 28-6           | 13-4  | 49-18     |
| Cornell            | 40-40     | 12-14          | 15-6  | 23-42     |
| at Oklahoma State  | 50-36     | 10-11          | 12-6  | 23-6      |
| BYU                | 22-34     | 18-4           | 6-5   | 19-26     |
| Cincinnati         | 26-32     | 11-11          | 9-14  | 25-9      |
| at Kansas State    | 38-28     | 14-11          | 18-9  | 22-14     |
| at Texas           | 20-28     | 7-8            | 7-12  | 10-12     |
| TCU                | _         | -              | -     | -         |
| at UCF             | -         | -              | -     | -         |
| lowa State         | _         | _              | _     | _         |
| Texas Tech         | -         | -              | -     | -         |
| at Kansas          | -         | -              | -     | -         |
| Oklahoma           | -         | -              | -     | -         |
| at West Virginia   | -         | -              | -     | -         |
| at BYU             | -         | -              | -     | -         |
| Houston            | -         | -              | -     | -         |
| at TCU             | -         | -              | -     | -         |
| Kansas             | -         | -              | -     | -         |
| Texas              | -         | -              | -     | -         |
| at Texas Tech      | -         | -              | -     | -         |
| BAYLOR TOTAL       | 656       | 306            | 224   | 492       |
| Baylor Average     | 37.4      | 17.0           | 12.4  | 27.3      |
| OPP TOTAL          | 544       | 219            | 149   | 346       |
| Opp Average        | 30.2      | 12.2           | 8.3   | 19.2      |
|                    |           |                |       |           |

| RUN TRACKER        |        |          |
|--------------------|--------|----------|
| GAME               | BAYLOR | OPPONENT |
| vs. Auburn         | 11-0   | 7-0      |
| John Brown         | 13-0   | 6-0      |
| Gardner-Webb       | 8-0    | 7-0      |
| Kansas City        | 11-0   | 5-0      |
| vs. Oregon State   | 8-0    | 6-0      |
| vs. Florida        | 10-0   | 7-0      |
| Nicholls           | 9-0    | 5-0      |
| Northwestern State | 11-0   | 5-0      |
| Seton Hall         | 10-0   | 7-0      |
| vs. Michigan State | 9-0    | 13-0     |
| vs. Duke           | 12-0   | 9-0      |
| Mississippi Valley | 20-0   | 5-0      |
| Cornell            | 13-0   | 15-0     |
| Oklahoma State     | 6-0    | 7-0      |
| BYU                | 10-0   | 6-0      |
| Cincinnati         | 13-0   | 7-0      |
| at Kansas State    | 9-0    | 9-0      |
| at Texas           | 6-0    | 8-0      |
| TCU                |        |          |
| at UCF             |        |          |

lowa State Texas Tech at Kansas Oklahoma at West Virginia

at BYU Houston at TCU Kansas Texas

at Texas Tech

#### **POINT GUARDS THRIVE IN DREW'S SYSTEM**

- Twelve of Baylor's 13 starting point guards during the Scott Drew era have earned All-Big 12 recognition.
  - Baylor's starting point guard has earned All-Big 12 recognition in 17 of 18 seasons since 2004-05.
  - Adam Flagler (2023), James Akinjo (2022), Jared Butler (2019, 2020, 2021), Davion Mitchell (2020, 2021), Makai Mason (2019), Manu Lecomte (2017, 2018), Lester Medford (2016), Kenny Chery (2014, 2015), Pierre Jackson (2012, 2013), Tweety Carter (2010), Curtis Jerrells (2007, 2008, 2009) and Aaron Bruce (2005, 2006, 2007) have earned All-Big 12 recognition.

#### **54 PRO PLAYERS IN DREW ERA**

- In Scott Drew's 20 years at Baylor, 54 of his players have gone on to professional careers.
- Eight Bears are currently on NBA rosters Kendall Brown (Pacers), Jared Butler (Wizards), Keyonte George (Jazz), Davion Mitchell (Kings), Royce O'Neale (Nets), Taurean Prince (Lakers), Jeremy Sochan (Spurs) and Ishmail Wainright (Trail Blazers).
- In addition to the eight current NBA players, eight more of Drew's former players have played in the NBA (most recent team) – Quincy Acy (Raptors), Freddie Gillespie (Raptors), Pierre Jackson (Mavs), Cory Jefferson (Suns), Perry Jones III (Thunder), Quincy Miller (Kings), Johnathan Motley (Clippers) and Ekpe Udoh (Jazz).
- With his selection to the rookie team in the Rising Stars Challenge in 2023, **Jeremy Sochan** became the first player in program history to be a participant in the NBA's All-Star Weekend.

#### **HISTORY OF DEVELOPMENT WITH REDSHIRTS**

- Baylor has a track record of success when redshirting players. Adam Flagler, Davion Mitchell, MaCio Teague, Freddie Gillespie, Mark Vital, Ekpe Udoh, Johnathan Motley, Cory Jefferson, Brady Heslip, Jo Lual-Acuil Jr., Manu Lecomte have all gone on to professional careers after redshirting.
- Jonathan Tchamwa Tchatchoua redshirted in 2019-20 while sitting out to satisfy NCAA transfer rules, Langston Love redshirted during the 2021-22 season and freshman Omar Adegbola has elected to use a redshirt year in 2023-24.

### **BAYLOR BASKETBALL ON THE RADIO**

 Baylor basketball is aired live via the Baylor Sports Media Network from Playfly on ESPN Central Texas and Flagship station 1660AM/92.3 FM ESPN Radio (KRZI) in Waco and worldwide on Sirius/XM Radio.

- Games are broadcast by the "Voice of the Bears" John Morris, who was named NSMA 2019 Texas co-Sportscaster of the Year on Jan. 13, 2020, and Baylor Hall of Famer Pat Nunley.
- Morris is in his 40th year doing BU broadcasts (29th full-time), and Nunley is in his 43rd season as analyst.
- At 29 years together, Morris and Nunley rank in the top-5 of the longest radio duo's in men's college basketball
- All of Baylor's games can be heard live on the Internet at https://www.centexsportsfan.com.

### **OFFENSIVE REBOUNDING A BAYLOR STAPLE**

- BU is 4th in the conference (23rd in the nation) in offensive rebound % (36.1%) according to KenPom.
- Baylor has ranked top-13 nationally in offensive rebounding percentage in nine of the last 10 seasons since 2013-14, including six times ranked in the nation's top-5. The Bears only cracked the top-20 once in Drew's first 10 years.
- Baylor finished ranked No. 13 nationally in 2021-22, No. 5 nationally in 2020-21, No. 8 in 2019-20, No. 2 in 2018-19, No. 9 in 2017-18, No. 3 in 2016-17, No. 4 in 2015-16, No. 1 in 2014-15 and No. 3 in 2013-14. Prior to that top-10 streak, BU's best rank was No. 16 in 2011-12.

### **BREAKTHROUGH IN BIG 12**

- BU is 164-107 in Big 12 play in 14 seasons since 2010 after going 59-149 in the league's first 13 seasons.
- BU is 181-127 in Big 12 play in 16 seasons since 2008 after going 45-131 in the league's first 11 seasons.
- Baylor is 68-51 in Big 12 road games since 2012, second-best in the league behind only Kansas (74-46).
- BU has won 8+ Big 12 games in 12-straight seasons after winning 8+ just 3 times in the league's first 15 years.
- BU has double-digit Big 12 wins in five-straight seasons, 8 of the last 9 years and 10 of the last 14 seasons. BU didn't reach double-digit Big 12 wins in any of its first 13 years in the league before reaching 10+ for the first time in 2010.

### DREW IS THIRD BIG 12 COACH TO REACH 150 CONFERENCE WINS

- Scott Drew joined Rick Barnes and Bill Self as the only coaches to reach 150 Big 12 wins on March 4, 2021 vs. OSU.
- Drew needed 136 games over 2,940 days for his first 50 Big 12 wins (50-86), 88 games over 1,821 days for his next 50 Big 12 wins (50-38) and only 77 games over 1,493 days for his next 50 Big 12 wins (50-27).

#### **IMPRESSIVE NON-CONFERENCE NUMBERS AT HOME**

- Baylor is 88-4 in its last 91 non-conference home games dating back to Dec. 12, 2012.
- Baylor is 152-16 in non-conference home games in the Drew era, including 123-8 since 2007-08.
- Baylor is 67-8 in home games against unranked opponents (including Big 12 play) since 2016-17.

#### **GRADUATING 91 PERCENT OF SENIORS**

- Since Scott Drew took over the Baylor Basketball program in 2003, 40 of 44 scholarship players who have played their final years of collegiate eligibility under Drew have graduated from Baylor.
- Players recruited by Drew to graduate at Baylor: Tim Bush, Patrick Fields, Aaron Bruce, Mamadou Diene, Delbert Simpson, Curtis Jerrells, Henry Dugat, Kevin Rogers, Tweety Carter, Josh Lomers, Ekpe Udoh, Fred Ellis, Quincy Acy, Anthony Jones, J'mison Morgan, A.J. Walton, Cory Jefferson, Brady Heslip, Gary Franklin, Kenny Chery, Royce O'Neale, Lester Medford, Rico Gathers, Taurean Prince, Al Freeman, Johnathan Motley, Ishmail Wainright, Manu Lecomte, Jo Lual-Acuil Jr., Nuni Omot, Jake Lindsey, King McClure, Freddie Gillespie, Devonte Bandoo, MaCio Teague, Jared Butler, Mark Vital, Flo Thamba, Matthew Mayer and Adam Flagler.

#### **BEST IN TEXAS**

• Baylor is 81-23 against in-state opponents since the start of the 2011-12 season, and the Bears have advanced deeper into postseason play than any of Texas' 23 Division I teams in five of the last ten seasons.

• BU is a combined 93-26 against Lone Star State teams over the last 14 seasons after going 10-27 against in-state teams in Scott Drew's first six seasons at Baylor (0-1 in 2023-24, 5-2 in 2022-23, 5-2 in 2021-22, 6-0 in 2020-21, 6-1 in 2019-20, 4-5 in 2018-19, 6-3 in 2017-18, 7-1 in 2016-17, 9-3 in 2015-16, 10-1 in 2014-15, 6-3 in 2013-14, 7-1 in 2012-13, 10-0 in 2011-12, 5-3 in 2010-11 and 9-1 in 2009-10).

• Additionally, 10 of the 30 NBA Draft picks from Texas colleges since 2012 have come from Baylor. Texas (seven), SMU (three), Texas Tech (three), Texas A&M (two), Houston (two), North Texas (one), TCU (one) and UT Arlington (one) have also had players selected in the last 10 NBA Drafts.

#### **BIG 12 BOASTS SOME OF THE BEST**

- The Big 12 has won two of the last three NCAA men's basketball national championships, played in three of the last four national championship games and appeared in four of the last five Final Fours.
- It's the only conference to have a representative in the title game in three of the last four seasons.
- in 2021 and 2022, The Big 12 becamse the first conference to win back-to-back national championships since the ACC in 2009 and 2010.
- 57% percent of the current Big 12 institutions have advanced to the Final Four since 2002, the highest percentage among conferences.
- The Big 12 finished first in conference NET average last season and has led the nation in NET/RPI ratings six of the last nine seasons. The Big 12 also led all leagues in strength of schedule.

#### GAME 19 - TCU

#### **BAYLOR 60, OPPONENT 41**

31 Yves Missi

DUNKS

- 13 Josh Ojianwuna
- 7 Caleb Lohner
- 5 Jalen Bridges
- 4 Ja'Kobe Walter
- 3 RayJ Dennis
  - Dantwan Grimes
  - Miro Little
  - Langston Love

#### GAME 19 - TCU



### 11 – JALEN BRIDGES

F • 6-9 • 225 • SR. • 1L FAIRMONT, W. VA. (FAIRMONT SENIOR HS / WEST VIRGINIA)

### SEASON HIGHS

Points: 25 vs. BYU (1/9/24) FG: 7, vs. BYU (1/9/24) FGA: 14 at Oklahoma State (11/6/24), vs. BYU (1/9/24) 3FG: 5 vs. Florida (11/24/23), at Texas (1/20/24) 3FGA: 9 at Texas (1/20/24) FT: 8 vs. BYU (1/9/24) FTA: 9 vs. BYU (1/9/24) Rebounds: 8, three times Assists: 5 vs. Florida (11/24/23), vs. Cornell (1/2/24) Turnovers: 2 vs. John Brown (11/9/23), vs. Seton Hall (12/5/23) Blocks: 3 vs. Seton Hall (12/5/23) Steals: 3 vs. MVSU (12/22/23) Minutes Played: 38 at Kansas State (1/16/24)

### **CAREER HIGHS**

Points: - 28 vs. lowa State (3/9/23) FG: - 10 vs. Iowa State (3/9/23) FGA: - 14, three times 3FG: - 7 vs. Iowa State (3/9/23) 3FGA: - 9 vs. Texas (1/20/24) FT: - 10 vs. Oklahoma State (1/11/22) FTA: - 10 vs. Oklahoma State (1/11/22) Rebounds: - 12 vs. TCU (3/4/21) Assists: - 5 vs. Florida (11/24/23), vs. Cornell (1/2/24) Turnovers: - 3, vs. Syracuse (3/21/21) Blocks: - 5 vs. Pittsburgh (11/12/21) Steals: - 3, six times Minutes Played: - 48 vs. Oklahoma (2/13/21)

### MISCELLANEOUS

|                           | 23-24 | BU RECOR |
|---------------------------|-------|----------|
| Double-Figure Points:     | 10    | 23-5     |
| 20+ Points:               | 2     | 3-1      |
| 5+ Assists:               | 2     | 2-0      |
| Led team in Points:       | 3     | 6-1      |
| Led team in Rebounds:     | 4     | 12-5     |
| Led team in Assists:      | -     | 2-0      |
| Led team in Blocks:       | 6     | 20-5     |
| Led team in Bench Points: | -     | -        |
|                           |       |          |

### BRIDGES NOTEBOOK

- Fransfer from West Virginia, has started 92-straight games dating back to his time at West Virginia
- Found a rythm with 25 points on 7-of 14 shooting against BYU, while also leading the Bears in rebounds (5) and blocks (1) (1/9/24)
  - Buried a team high 16 points on 4-of-8 shooting from beyond the arc against Northwestern State (12/2/23)
- Named to the NIT Season Tip-Off All-Tournament team on the heels of a 23-point, 5 assist and 3 rebound performance against Florida (11/24/23)
  - Poured in a then season high 14 points against Oregon State (11/22/23)
  - Had a team high eight rebounds to go along with 13 points in season opening win over Auburn (11/7/23)
  - BU's lone returning starter from last year's team, and only returning player who averaged more than 20-minutes per game.
  - Named to the Julius Erving Preseason Top-20
  - Preseason All-Big 12 Honorable Mention

at West Virginia at BYU

HOUSTON

at TCU

TEXAS

KANSAS

at Texas Tech

- One of two players to start all 34 games for the Bears in 2022-23 (Flo Thamba)
- Led the team in rebounds (192) and blocks (35) in 2022-23
- Set a career high with 28 points on 10 of 11 shooting setting a Big 12 Tournament Record for 3 pt FG % (7-8, .875)
- Notched a team-high 18 points and pulled down 8 rebounds to lead BU past No. 8 Texas (2/25/23)
- Capped a nine-game double-figure scoring streak with a team-high 18 points against Texas Tech (2/4/23)
- Notched a double double (10 points & 11 rebs) in return to WVU (1/11/23)
- Was BU's third-leading scorer in Canada Basketball's inaugural GLOBL JAM Tournament (9.8 PPG) in 2022
- Was the only player to start all 33 games for the Mountaineers in 2021-22
- Finished second on the team in rebounds per game (4.6) and fourth in points per game (8.4)
- Notched 11 double figure scoring games with WVU in 2021-22
- Named to the 2020-21 All-Big 12 Freshman Team after averaging 5.9 points and 3.6 rebounds
- Shot 46.9 percent from the field and 40.9 percent from three-point range as a freshman
- Improved his free throw percentage from .714 in 2020-21 to .823 in 2021-22
- Scored 19 points and grabbed two steals in his first-career start at Oklahoma (1/2/21)
- Set career highs with 22 points and 12 rebounds in his first career double double vs. TCU (3/4/21)
- . Led Fairmont Senior High School to four-straight state championship games, winning two
- Captain of the Class AA Boys All State Basketball First Team by the West Virginia Sports Writers Association
- . Won the Bill Evans Award in 2019, given annually to the state player of the year in West Virginia

| 2023-24 GAME-      | BY-G/ | ME |     |      |     |     |          |    |   |   |   |   |     |
|--------------------|-------|----|-----|------|-----|-----|----------|----|---|---|---|---|-----|
| OPPONENT           | DATE  | GS | MIN | FG   | 3FG | FT  | OR·DR·TR | PF | Α | Т | В | S | PTS |
| vs. Auburn         | 11/7  | *  | 31  | 4/10 | 2/6 | 3/5 | 1-7-8    | 1  | 2 | 0 | 1 | 2 | 13  |
| JOHN BROWN         | 11/9  | *  | 22  | 2/4  | 0/2 | 0/0 | 2-0-2    | 1  | 2 | 2 | 1 | 2 | 4   |
| GARDNER-WEBB       | 11/12 | *  | 23  | 1/4  | 0/0 | 0/0 | 3-2-5    | 2  | 0 | 0 | 1 | 1 | 2   |
| KANSAS CITY        | 11/14 | *  | 18  | 3/6  | 2/3 | 4/4 | 2-24     | 2  | 1 | 0 | 2 | 0 | 12  |
| vs. Oregon State   | 11/22 | *  | 25  | 6/11 | 2/4 | 0/0 | 0-2-2    | 1  | 1 | 0 | 0 | 0 | 14  |
| vs. Florida        | 11/24 | *  | 33  | 6/9  | 5/7 | 6/6 | 1-2-3    | 2  | 5 | 1 | 1 | 0 | 23  |
| NICHOLLS           | 11/28 | *  | 19  | 4/7  | 0/2 | 0/0 | 1-3-4    | 1  | 0 | 0 | 0 | 0 | 8   |
| NORTHWESTERN STATE | 12/2  | *  | 23  | 6/12 | 4/8 | 0/0 | 3-5-8    | 0  | 0 | 1 | 2 | 0 | 16  |
| SETON HALL         | 12/5  | *  | 32  | 3/9  | 2/6 | 0/0 | 2-1-3    | 1  | 0 | 2 | 3 | 1 | 8   |
| vs. Michigan State | 12/16 | *  | 25  | 2/5  | 1/3 | 0/0 | 1-2-3    | 2  | 0 | 1 | 0 | 1 | 5   |
| vs. Duke           | 12/20 | *  | 31  | 4/6  | 2/3 | 0/0 | 1-4-5    | 2  | 1 | 0 | 0 | 0 | 10  |
| MISSISSIPPI VALLEY | 12/22 | *  | 22  | 1/4  | 1/4 | 0/0 | 0-1-1    | 2  | 2 | 1 | 1 | 3 | 3   |
| CORNELL            | 1/2   | *  | 28  | 3/7  | 2/6 | 0/0 | 1-4-5    | 3  | 5 | 0 | 1 | 0 | 8   |
| at Oklahoma State  | 1/6   | *  | 37  | 4/14 | 0/5 | 2-2 | 5-2-7    | 2  | 1 | 2 | 0 | 1 | 10  |
| BYU                | 1/9   | *  | 36  | 7/14 | 3/6 | 8/9 | 1-4-5    | 2  | 2 | 0 | 1 | 1 | 25  |
| CINCINNATI         | 1/13  | *  | 34  | 1/6  | 0/5 | 2/2 | 3-5-8    | 1  | 2 | 1 | 1 | 1 | 4   |
| at Kansas State    | 1/16  | *  | 38  | 5/13 | 1/6 | 0/0 | 3-2-5    | 1  | 2 | 0 | 0 | 1 | 11  |
| at Texas           | 1/20  | *  | 31  | 5/9  | 5/9 | 2/2 | 2-3-5    | 0  | 0 | 1 | 0 | 0 | 17  |
| TCU                | 1/27  |    |     |      |     |     |          |    |   |   |   |   |     |
| at UCF             | 1/31  |    |     |      |     |     |          |    |   |   |   |   |     |
| IOWA STATE         | 2/3   |    |     |      |     |     |          |    |   |   |   |   |     |
| TEXAS TECH         | 2/6   |    |     |      |     |     |          |    |   |   |   |   |     |
| at Kansas          | 2/10  |    |     |      |     |     |          |    |   |   |   |   |     |
| OKLAHOMA           | 2/13  |    |     |      |     |     |          |    |   |   |   |   |     |

| BRIDGES  | 5, Jaler | 1       |           |         |      |          |      |         |      |     |      |      |     |       |    |    |     |     |     |      |
|----------|----------|---------|-----------|---------|------|----------|------|---------|------|-----|------|------|-----|-------|----|----|-----|-----|-----|------|
|          |          |         |           | Field G | bals | 3-Poir   | nt   | F-Thro  | ws   |     | Rebo | unds |     |       |    |    |     |     | Sco | ring |
| SEASON   | TEAM     | GP-GS   | MIN/AVG   | FG-FGA  | FG%  | 3FG-3FGA | 3FG% | FT-FTA  | FT%  | OFF | DEF  | тот  | AVG | PF-FO | Α  | то | BLK | STL | PTS | AVG  |
| 2020-21  | WVU      | 28-19   | 508/18.1  | 59-119  | .496 | 27-66    | .409 | 20-28   | .714 | 49  | 52   | 101  | 3.6 | 46-0  | 9  | 14 | 12  | 14  | 165 | 5.9  |
| 2021-22  | WVU      | 33-33   | 885/26.8  | 95-222  | .428 | 37-114   | .325 | 51-62   | .823 | 66  | 91   | 157  | 4.8 | 65-1  | 26 | 24 | 22  | 32  | 278 | 8.4  |
| 2022-23  | Baylor   | 34-34   | 927/27.3  | 125-247 | .506 | 36-111   | .324 | 63-81   | .778 | 81  | 111  | 192  | 5.6 | 77-1  | 35 | 36 | 35  | 30  | 349 | 10.3 |
| 2023-24  | Baylor   | 18-18   | 508/28.2  | 67-150  | .447 | 32-85    | .376 | 27-30   | .900 | 32  | 51   | 83   | 4.6 | 26-0  | 26 | 12 | 15  | 14  | 193 | 10.7 |
| TOTAL FO | R Baylor | 52-52   | 1434/27.6 | 192-397 | .484 | 68-196   | .347 | 90-111  | .811 | 113 | 162  | 275  | 5.3 | 103-1 | 61 | 48 | 50  | 44  | 542 | 10.4 |
| тот      | AL       | 113-104 | 2827/25.0 | 346-738 | .469 | 132-376  | .351 | 161-201 | .801 | 228 | 305  | 533  | 4.7 | 214-2 | 96 | 86 | 84  | 90  | 985 | 8.7  |

2/17

2/20


2/24

2/26

3/2

3/4

3/9



### **10 – RAYJ DENNIS**

G • 6-2 • 185 • RSR. • TR PLAINFIELD, ILL. (OSWEGO EAST HS / TOLEDO)

### SEASON HIGHS

Points: 24 vs. Florida (11/24/23) FG: 10 vs. Florida (11/24/23) FGA: 20 at Oklahoma State (1/6/24) 3FG: 4, vs. Seton Hall (12/5/23) 3FGA: 6 at Kansas State (1/16/24) FT: 4, vs. Seton Hall (12/5/23), vs. Cornell (1/2/24) FTA: 6, vs. Duke (12/20/23) Rebounds: 9 at Kansas State (1/16/24) Assists: 10 vs. Nicholls (11/28/23) Turnovers: 7 vs. Auburn (11/7/23) Blocks: 1 vs. Oregon State (11/22/23) Steals: 6 vs. John Brown (11/9/23) Minutes Played: 42 at Kansas State (1/16/24)

### **CAREER HIGHS**

| Points: - 32 at Ball State (3/3/23)                               |
|---|
| FG: – 10; Five Times  |
| FGA: – 20 at Oklahoma State (1/6/24)                              |
| 3FG: - 4 vs. Utah State (1/18/20), vs. Seton Hall (12/5/23)       |
| 3FGA: - 10 vs. Kansas City (11/21/22)                             |
| FT: - 15 vs. Canisius (12/10/22)                                  |
| FTA: - 20 vs. Canisius (12/10/22)                                 |
| Rebounds: – 10; Four Times  |
| Assists: – 12 vs. Oakland (11/16/22)                              |
| Turnovers: - 7, twice; vs. Ohio (2/8/22) and vs. Auburn (11/7/23) |
| Blocks: – 2 vs. Ohio (1/17/23)                                    |
| Steals: — 6 vs. John Brown (11/9/23)                              |
| Minutes Played: – 42 at Kansas State (1/16/24)                    |
|   |

### MISCELLANEOUS

|                           | 23-24 | BU RECORD |
|---------------------------|-------|-----------|
| Double-Figure Points:     | 13    | 11-2      |
| 20+ Points:               | 1     | 1-0       |
| 5+ Assists:               | 13    | 10-3      |
| Led team in Points:       | 4     | 3-1       |
| Led team in Rebounds:     | _     | _         |
| Led team in Assists:      | 16    | 12-4      |
| Led team in Blocks:       | _     | _         |
| Led team in Steals:       | 4     | 4-0       |
| Led team in Bench Points: | _     | _         |

### DENNIS NOTEBOOK

- Redshirt senior transfer from Toldeo
- Had a team-high 18 points including the final six of regulation and four more in OT to help BU get a road win at OSU (1/6/24).
- Netted 18 points and a game high six assists to lead BU past Cornell in the first game at Foster Pavilion (1/2/24).
- Had a team high 17 points and a season high seven rebounds against Duke (12/20/23).
- Led the team in points (17) and assists (7) against Seton Hall in the Big East Big 12 Battle (12/5/23).
- Stuffed the stat sheet with 14 points, 6 assists and 4 rebounds against Northwetsern State (12/2/23).
- Notched his first double double (sixth of his career) at Baylor with 14 points and 10 assists against Nicholls (11/28/23)
- · Recorded season highs with 24 points and eight assists en route to NIT Season Tip-Off Honors
- Preseason All-Big 12 Honorable Mention, tied for the eighth longest-tenured active player (141 career games)
- Scored in double figures in 62 of the last 67 games (13 at Baylor)
- Scored a BU-career high 16 poinst against and set a new career high with 6 steals against John Brown (11/9/23)
- Scored nine of his 15 points in the second half, including a big three-pointer to tie the game at 77, part of an 11-0 run vs. Auburn (11/7/23)
- . Unanimous MAC Player of the year in 2022-23 (Avg. 19.5 points (2nd in the MAC), 5.8 Asst. & 1.5 steals per game)
- His 683 points in 2022-23 tied for the second-most in Toledo history
- 10th nationally in assist-turnover ratio in 2022-23 (3.0)
- Lute Olson Player of the Year and Lou Henson Mid Major Player of the Year finalist in 2022-23
- MAC All-Tournament Team honoree in 2022-23
- Helped the Rockets tie a school record with 27 wins en route to a third-straight outright MAC Championship
- Has appeared in every possible game in four seasons with Boise State (2019-21) and Toledo (2021-23) (129-straight games)
- Ranked third in the MAC with a 1.83 assist turnover ratio in 2021-22
- Led Boise State in steals (34) and assists per game (2.9) in 2020-21
- Started 15 of 34 games as a true freshman at Boise State in 2019-20
- Three-star recruit out of high school, McDonald's All-America nominee
- · RayJ is an avid golfer

HOUSTON

at TCU

KANSAS

at Texas Tech

TEXAS

His dad, Ray, played college baseball at TCU

| 2023-24 GAME-      | BY-G/ | ١ME |     |       |     |     |          |    |    |   |   |   |     |
|--------------------|-------|-----|-----|-------|-----|-----|----------|----|----|---|---|---|-----|
| OPPONENT           | DATE  | GS  | MIN | FG    | 3FG | FT  | OR-DR-TR | PF | Α  | Т | В | S | PTS |
| vs. Auburn         | 11/7  | *   | 29  | 6/10  | 1/1 | 2/2 | 0-4-4    | 4  | 2  | 7 | 2 | 2 | 15  |
| JOHN BROWN         | 11/9  | *   | 25  | 8/12  | 0/2 | 0/0 | 0-3-3    | 1  | 8  | 4 | 0 | 6 | 16  |
| GARDNER-WEBB       | 11/12 | *   | 29  | 4/12  | 0/2 | 1/2 | 1-4-5    | 2  | 4  | 4 | 0 | 0 | 9   |
| KANSAS CITY        | 11/14 | *   | 24  | 5/7   | 1/3 | 0/0 | 0-3-3    | 2  | 8  | 2 | 0 | 0 | 11  |
| vs. Oregon State   | 11/22 | *   | 28  | 4/9   | 0/2 | 0/0 | 0-3-3    | 3  | 6  | 1 | 1 | 1 | 8   |
| vs. Florida        | 11/24 | *   | 38  | 10/17 | 2/3 | 2/3 | 1-3-4    | 1  | 8  | 5 | 0 | 3 | 24  |
| NICHOLLS           | 11/28 | *   | 24  | 5/8   | 2/3 | 2/2 | 0-5-5    | 3  | 10 | 2 | 0 | 0 | 14  |
| NORTHWESTERN STATE | 12/2  | *   | 24  | 5/10  | 2/3 | 2/2 | 1-3-4    | 3  | 6  | 3 | 0 | 0 | 14  |
| SETON HALL         | 12/5  | *   | 36  | 5/11  | 3/6 | 4/4 | 1-4-5    | 1  | 7  | 4 | 0 | 1 | 17  |
| vs. Michigan State | 12/16 | *   | 34  | 5/9   | 1/3 | 0/1 | 1-0-1    | 3  | 7  | 6 | 0 | 1 | 11  |
| vs. Duke           | 12/20 | *   | 32  | 7/15  | 1/3 | 2/6 | 0-7-7    | 3  | 4  | 5 | 0 | 0 | 17  |
| MISSISSIPPI VALLEY | 12/22 | *   | 19  | 3/5   | 1/3 | 0/0 | 1-2-3    | 1  | 7  | 1 | 0 | 1 | 7   |
| CORNELL            | 1/2   | *   | 30  | 6/7   | 2/3 | 4/4 | 0-2-2    | 1  | 6  | 2 | 0 | 0 | 18  |
| at Oklahoma State  | 1/6   | *   | 38  | 8/20  | 1/3 | 1/1 | 0-5-5    | 5  | 4  | 2 | 0 | 2 | 18  |
| BYU                | 1/9   | *   | 30  | 4/11  | 0/2 | 2/3 | 0-2-2    | 2  | 4  | 2 | 0 | 2 | 10  |
| CINCINNATI         | 1/13  | *   | 38  | 5/7   | 1/2 | 0/0 | 0-3-3    | 1  | 9  | 2 | 0 | 2 | 11  |
| at Kansas State    | 1/16  | *   | 42  | 2/15  | 1/6 | 2/4 | 2-7-9    | 2  | 8  | 2 | 0 | 0 | 7   |
| at Texas           | 1/20  | *   | 35  | 1/2   | 0/0 | 0/0 | 0-1-1    | 3  | 8  | 2 | 0 | 0 | 2   |
| TCU                | 1/27  |     |     |       |     |     |          |    |    |   |   |   |     |
| at UCF             | 1/31  |     |     |       |     |     |          |    |    |   |   |   |     |
| IOWA STATE         | 2/3   |     |     |       |     |     |          |    |    |   |   |   |     |
| TEXAS TECH         | 2/6   |     |     |       |     |     |          |    |    |   |   |   |     |
| at Kansas          | 2/10  |     |     |       |     |     |          |    |    |   |   |   |     |
| OKLAHOMA           | 2/13  |     |     |       |     |     |          |    |    |   |   |   |     |
| at West Virginia   | 2/17  |     |     |       |     |     |          |    |    |   |   |   |     |
| at BYU             | 2/20  |     |     |       |     |     |          |    |    |   |   |   |     |

| DENNIS   | , Rayj   |         |           |          |      |          |         |         |          |     |          |     |     |       |     |     |     |     |      |      |
|----------|----------|---------|-----------|----------|------|----------|---------|---------|----------|-----|----------|-----|-----|-------|-----|-----|-----|-----|------|------|
|          |          |         |           | Field Go | als  | 3-Poi    | 3-Point |         | F-Throws |     | Rebounds |     |     |       |     |     |     |     | Sco  | ring |
| SEASON   | TEAM     | GP-GS   | MIN/AVG   | FG-FGA   | FG%  | 3FG-3FGA | 3FG%    | FT-FTA  | FT%      | OFF | DEF      | тот | AVG | PF-FO | Α   | то  | BLK | STL | PTS  | AVG  |
| 2019-20  | Boise    | 32-15   | 559/17.5  | 42-117   | .359 | 20-77    | .260    | 28-35   | .800     | 4   | 52       | 56  | 1.8 | 36-0  | 57  | 30  | 2   | 13  | 132  | 4.1  |
| 2020-21  | Boise    | 28-25   | 762/27.2  | 92-208   | .442 | 23-79    | .291    | 33-48   | .688     | 6   | 77       | 83  | 3.0 | 58-1  | 80  | 40  | 5   | 34  | 240  | 8.6  |
| 2021-22  | UT       | 34-34   | 1145/33.7 | 173-344  | .503 | 27-84    | .321    | 58-81   | .716     | 36  | 156      | 192 | 5.6 | 68-0  | 139 | 76  | 2   | 29  | 431  | 12.7 |
| 2022-23  | UT       | 35-35   | 1184/33.8 | 265-547  | .484 | 53-145   | .366    | 100-130 | .769     | 28  | 124      | 152 | 4.3 | 68-0  | 202 | 68  | 6   | 52  | 683  | 19.5 |
| 2023-24  | Baylor   | 18-18   | 552/30.7  | 93-188   | .495 | 19-50    | .380    | 24-34   | .706     | 8   | 61       | 69  | 3.8 | 41-1  | 116 | 56  | 1   | 21  | 229  | 12.7 |
| TOTAL FO | R Baylor | 18-18   | 552/30.7  | 93-188   | .495 | 19-50    | .380    | 24-34   | .706     | 8   | 61       | 69  | 3.8 | 41-1  | 116 | 56  | 1   | 21  | 229  | 12.7 |
| тот      | AL       | 147-127 | 4202/28.6 | 665-1404 | .474 | 142-435  | .326    | 243-328 | .741     | 82  | 470      | 552 | 3.8 | 271-2 | 594 | 270 | 16  | 149 | 1715 | 11.7 |

2/24

2/26

3/2

3/4

3/9

#### GAME 19 - TCU



### **1 – MIRO LITTLE**

| G • 6-4 • 185 • FR. • HS    |
|-----------------------------|
| TAMPERE, FINLAND            |
| (SUNRISE CHRISTIAN ACADEMY) |

### **SEASON/CAREER HIGHS**

| -   |
|---|
| Points: 9 vs. MVSU (12/22/23)                       |
| FG: 3 vs. MVSU (12/22/23)                           |
| FGA: 5 vs. MVSU (12/22/23)                          |
| 3FG: 3 vs. MVSU (12/22/23)                          |
| 3FGA: 5 MVSU (12/22/23)                             |
| FT: 4 vs. Nicholls (11/28/23)                       |
| FTA: 5 vs. Nicholls (11/28/23)                      |
| Rebounds: 4 vs. Nicholls (11/28/23)                 |
| Assists: 3 vs. MVSU (12/22/23) vs. Cornell (1/2/24) |
| Turnovers: 2, three times                           |
| Blocks: –   |
| Steals: 1, twice                                    |
| Minutes Played: 18 MVSU (12/22/23)                  |

### MISCELLANEOUS

|                           | 23-24 | BU RECORD |
|---------------------------|-------|-----------|
| Double-Figure Points:     | _     | _         |
| Double-Figure Assists:    | _     | _         |
| Double-Doubles:           | _     | _         |
| 20+ Points:               | _     | _         |
| 5+ Assists:               | _     | _         |
| Led team in Points:       | _     | _         |
| Led team in Rebounds:     | _     | _         |
| Led team in Assists:      | _     | _         |
| Led team in Blocks:       | _     | _         |
| Led team in Bench Points: | 1     | 1-0       |
|                           |       |           |

### LITTLE NOTEBOOK

• Freshman from Tampere, Finland

- Scored a career-high nine points, includiong the final points in the history of the Ferrell Center (12/22/23).
- Played five games with the Finnish National team at the 2023 FIBA World Cup
- The youngest player to ever compete for the Finnish National Team
- Averaged 5.0 points and 4.6 assists in 17.5 minutes per game
- Tallied 9 assists in the classification round against Venezuela, and 10 points in the classification round against Cape Verde
- Participated in the 2022 FIBA U18 European Championships, averaging 15.6 points, 4.0 assists and 9.4 rebounds
- Played with the senior team in the 2022 FIBA EuroBasket Championships, helping them to a quarterfinal berth against Spain
- Participated in the 2022 Adidas Next Generation Tournament in Patras, Greece, where he averaged 23 points, 8.3 rebounds and 4.3 assists in four games
- In 2021 at the U18 Nordic Championship, Little averaged 17.8 points, 7.3 rebounds and 4.8 assists.
- A four-star point guard, was one of the most highly regarded internmational prospects in his class
- The third player to sign with Baylor via Sunrise Christian in the last five years, joining Jordan Turner (2019) and 2021 Big 12 Preseason Freshman of the Year Kendall Brown (2021).

| 2023-24 GAME-BY-GAME |       |    |     |     |     |     |          |    |   |   |   |   |     |
|----------------------|-------|----|-----|-----|-----|-----|----------|----|---|---|---|---|-----|
| OPPONENT             | DATE  | GS | MIN | FG  | 3FG | FT  | OR·DR·TR | PF | Α | Т | В | S | PTS |
| vs. Auburn           | 11/7  |    | 2   | 1/1 | 0/0 | 0/0 | 0-1-1    | 2  | 0 | 2 | 0 | 0 | 2   |
| JOHN BROWN           | 11/9  |    | 15  | 2/3 | 0/1 | 1/2 | 1-0-1    | 2  | 1 | 1 | 0 | 0 | 5   |
| GARDNER-WEBB         | 11/12 |    | 4   | 0/1 | 0/1 | 0/0 | 0-1-1    | 0  | 0 | 0 | 0 | 0 | 0   |
| KANSAS CITY          | 11/14 |    | 9   | 2/3 | 1/2 | 3/4 | 1-2-3    | 1  | 0 | 2 | 0 | 0 | 8   |
| vs. Oregon State     | 11/22 |    | 11  | 1/2 | 0/1 | 0/0 | 0-0-0    | 1  | 1 | 0 | 0 | 0 | 2   |
| vs. Florida          | 11/24 |    | 2   | 0/0 | 0/0 | 0/0 | 0-1-1    | 0  | 0 | 0 | 0 | 0 | 0   |
| NICHOLLS             | 11/28 |    | 17  | 1/3 | 1/1 | 4/5 | 0-4-4    | 1  | 2 | 0 | 0 | 0 | 7   |
| NORTHWESTERN STATE   | 12/2  |    | 15  | 1/2 | 0/1 | 0/0 | 1-2-3    | 2  | 1 | 2 | 0 | 0 | 2   |
| SETON HALL           | 12/5  |    | 2   | 0/0 | 0/0 | 0/0 | 0-0-0    | 0  | 1 | 0 | 0 | 0 | 0   |
| vs. Michigan State   | 12/16 |    | 9   | 1/1 | 1/1 | 2/2 | 0-0-0    | 0  | 0 | 0 | 0 | 1 | 5   |
| vs. Duke             | 12/20 |    |     |     |     |     | DNP      |    |   |   |   |   |     |
| MISSISSIPPI VALLEY   | 12/22 |    | 18  | 3/5 | 3/4 | 0/0 | 0-1-1    | 3  | 3 | 1 | 0 | 0 | 9   |
| CORNELL              | 1/2   |    | 15  | 2/3 | 2/3 | 0/0 | 0-2-2    | 2  | 3 | 1 | 0 | 0 | 6   |
| at Oklahoma State    | 1/6   |    | 7   | 0/0 | 0/0 | 0/0 | 0-3-3    | 0  | 0 | 0 | 0 | 0 | 0   |
| BYU                  | 1/9   |    | 3   | 0/0 | 0/0 | 0/0 | 0-0-0    | 0  | 0 | 0 | 0 | 0 | 0   |
| CINCINNATI           | 1/13  |    | 2   | 0/0 | 0/0 | 0/0 | 0-0-0    | 0  | 0 | 0 | 0 | 0 | 0   |
| at Kansas State      | 1/16  |    | 4   | 0/1 | 0/0 | 0/0 | 1-0-1    | 1  | 0 | 1 | 0 | 0 | 0   |
| at Texas             | 1/20  |    | 2   | 0/0 | 0/0 | 0/0 | 0-0-0    | 1  | 0 | 1 | 0 | 0 | 0   |
| TCU                  | 1/27  |    |     |     |     |     |          |    |   |   |   |   |     |
| at UCF               | 1/31  |    |     |     |     |     |          |    |   |   |   |   |     |
| IOWA STATE           | 2/3   |    |     |     |     |     |          |    |   |   |   |   |     |
| TEXAS TECH           | 2/6   |    |     |     |     |     |          |    |   |   |   |   |     |
| at Kansas            | 2/10  |    |     |     |     |     |          |    |   |   |   |   |     |
| OKLAHOMA             | 2/13  |    |     |     |     |     |          |    |   |   |   |   |     |
| at West Virginia     | 2/17  |    |     |     |     |     |          |    |   |   |   |   |     |
| at BYU               | 2/20  |    |     |     |     |     |          |    |   |   |   |   |     |
| HOUSTON              | 2/24  |    |     |     |     |     |          |    |   |   |   |   |     |
| at TCU               | 2/26  |    |     |     |     |     |          |    |   |   |   |   |     |

| LITTLE, Miro |        |       |         |         |       |          |      |        |      |     |      |      |     |       |    |    |     |     |     |      |
|--------------|--------|-------|---------|---------|-------|----------|------|--------|------|-----|------|------|-----|-------|----|----|-----|-----|-----|------|
|              |        |       |         | Field G | ioals | 3-Poii   | nt   | F-Thr  | ows  | I   | Rebo | unds | 5   |       |    |    |     |     | Sco | ring |
| SEASON       | TEAM   | GP-GS | MIN/AVG | FG-FGA  | FG%   | 3FG-3FGA | 3FG% | FT-FTA | FT%  | OFF | DEF  | тот  | AVG | PF-FO | Α  | то | BLK | STL | PTS | AVG  |
| 2023-24      | Baylor | 17-0  | 136/8.0 | 14-26   | .538  | 8-16     | .500 | 10-13  | .769 | 4   | 17   | 21   | 1.2 | 16-0  | 12 | 11 | 0   | 2   | 46  | 2.7  |
| тот          | AL     | 17-0  | 136/8.0 | 14-26   | .538  | 8-16     | .500 | 10-13  | .769 | 4   | 17   | 21   | 1.2 | 16-0  | 12 | 11 | 0   | 2   | 46  | 2.7  |

3/2

3/4

3/9

KANSAS

at Texas Tech

TEXAS



### <u> 33 – CALEB LOHNER</u>

F • 6-8 • 235 • SR. • 1L FLOWER MOUND, TEXAS (WASATCH ACADEMY / BYU)

### SEASON HIGHS

Points: 12 vs. Nicholls (11/28/23) FG: 5 vs. Nicholls (11/28/23) FGA: 6 vs. Nicholls (11/28/23) 3FGA: 2 vs. Nicholls (11/28/23) 3FGA: 2 vs. Nicholls (11/28/23) 3FGA: 2 vs. Nicholls (11/28/23) FTA: 3 vs. Northwestern St. (12/2/23), vs. Michigan State (12/16/23) FTA: 3 vs. Northwestern St. (12/2/23), vs. MVSU (12/23/23) Assists: 2 vs. Oregon State (11/22/23), vs. MVSU (12/23/23) Assists: 2 vs. Oregon State (11/22/23), vs. Nicholls (11/28/23) Turnovers: 1, three times Blocks: 1 vs. Gardner-Webb (11/12/23) Minutes Played: 21 vs. Nicholls (11/28/23) CAREER HIGHS Points: - 20 vs. Long Beach State (3/16/22) E: - 0 vs. Long Beach State (3/16/22)

| FG: - 9 vs. Long Beach State (3/16/22)                                       |
|--|
| FGA: — 12 vs. San Diego State (11/12/21)                                     |
| 3FG: - 5, at Pacific (2/18/21)   |
| 3FGA: - 6 at Pacific (2/18/21)   |
| FT: - 4 at Pepperdine (1/27/21), at LMU (2/20/21), at Missouri St. (12/4/21) |
| FTA: - 7, at LMU (2/20/21)   |
| Rebounds: – 14 vs. South Florida (12/22/21)                                  |
| Assists: - 6 vs. Portland (1/21/22)  |
| Turnovers: - 5 vs. Utah (12/12/20)   |
| Blocks: – 2 vs. UNI (3/19/22)  |
| Steals: - 4 vs. Westminster (UT) (11/25/20)                                  |
| Minutes Played: - 35 at Pepperdine (2/12/22) vs. UCLA (3/20/21); vs.         |
| Pepperdine (3/8/21)  |
|  |

| MISCELLANEOUS             |       |           |
|---------------------------|-------|-----------|
|                           | 23-24 | BU RECORD |
| Double-Figure Points:     | 1     | 2-1       |
| 2+ Blocks:                | -     | _         |
| Led team in Points:       | -     | _         |
| Led team in Rebounds:     | 1     | 2-0       |
| Led team in Blocks:       | _     | 1-0       |
| Led team in Bench Points: | -     | 3-2       |

### LOHNER NOTEBOOK

- 6-foot-8 athletic transfer forward from BYU; played in 62 games with 44 starts over two seasons in Provo.
- One of three Bears to appear in all 34 games last season
- Notched a season-high 12 points including a pair of highlight-reel dunks against Nicholls (11/28/23)
- Scored a season-high 13 points to help lead Baylor past UCSB in the opening round of the NCAA Tournament (3/17/23)
  - Notched his first double-digit scoring effort at BU with 11 points against No. 16 Virginia (11/18/22)
  - Set a Baylor career high with 10 rebounds against Northern Colorado (11/14/22)
  - Led the Bears with 6.6 rebounds per game in five games at Canada Basketball's GLOBL JAM in July of 2022
  - Helped BYU to a 44-18 record during his two years
- Averaged 7.0 points and 6.7 rebounds in two seasons with the Cougars
- Played in 35 games with 31 starts in 2021-22, finishing second on the team with 6.4 rebounds and 7.0 points per game
- Recorded nine double-figure scoring efforts in 2021-22
- Had nine points and season highs in rebounds (11) and assists (5) in a 77-58 NIT quarterfinal loss to Washington State
- Scored a career-high 20 against Long Beach State in the opening round of the NIT
- Led the team in rebounding 13 times in 2021-22, including six of his seven double-digit rebounding performances
- Pulled down a career high 14 rebounds against South Florida (12/22/21)
- Played in 27 games with 13 starts as a freshman in 2020-21
- Averaged 7.0 points, 7.1 rebounds and 1.2 blocks per game in 2020-21
- Shot a career-best 33 percent from three-point-range in 23.8 minutes per game
- Scored six points and grabbed a team-leading 10 rebounds in the NCAA First Round against UCLA (3/20/21)
- Played at Wasatch Academy in Utah from 2018-20
- Helped lead the Tigers to a 27-2 record, averaging 14.5 points, 5.8 rebounds, 1.7 assists and 1.3 steals as a senior
- Helped Wasatch to a 26-3 record with a bid to the GEICO High School Nationals
- Played his freshman and sophomore seasons for Flower Mound High School in Flower Mound, Texas

| 2023-24 GAME-BY-GAME |       |    |     |     |     |     |          |    |   |   |   |   |     |  |
|----------------------|-------|----|-----|-----|-----|-----|----------|----|---|---|---|---|-----|--|
| OPPONENT             | DATE  | GS | MIN | FG  | 3FG | FT  | OR-DR-TR | PF | Α | Т | В | S | PTS |  |
| vs. Auburn           | 11/7  |    | 12  | 0/0 | 0/0 | 0/0 | 1-1-2    | 0  | 1 | 0 | 0 | 0 | 0   |  |
| JOHN BROWN           | 11/9  |    | 12  | 2/3 | 0/0 | 0/0 | 3-2-5    | 0  | 1 | 0 | 1 | 0 | 4   |  |
| GARDNER-WEBB         | 11/12 |    | 14  | 1/2 | 0/0 | 2/2 | 2-2-4    | 0  | 0 | 0 | 0 | 1 | 4   |  |
| KANSAS CITY          | 11/14 |    | 16  | 1/3 | 0/0 | 1/2 | 3-3-6    | 2  | 0 | 1 | 1 | 0 | 3   |  |
| vs. Oregon State     | 11/22 |    | 15  | 1/1 | 0/0 | 0/0 | 1-1-2    | 1  | 2 | 0 | 0 | 0 | 2   |  |
| vs. Florida          | 11/24 |    | 7   | 0/3 | 0/1 | 0/0 | 0-0-0    | 0  | 0 | 0 | 0 | 1 | 0   |  |
| NICHOLLS             | 11/28 |    | 21  | 5/6 | 2/2 | 0/0 | 0-4-4    | 1  | 2 | 1 | 0 | 0 | 12  |  |
| NORTHWESTERN STATE   | 12/2  |    | 17  | 2/2 | 0/0 | 2/3 | 2-5-7    | 0  | 0 | 1 | 0 | 0 | 6   |  |
| SETON HALL           | 12/5  |    | 8   | 2/2 | 0/0 | 0/0 | 1-0-1    | 2  | 0 | 0 | 0 | 0 | 4   |  |
| vs. Michigan State   | 12/16 |    | 11  | 0/2 | 0/1 | 2/2 | 0-2-2    | 1  | 0 | 0 | 0 | 0 | 2   |  |
| vs. Duke             | 12/20 |    | 9   | 1/2 | 0/1 | 0/0 | 0-0-0    | 1  | 0 | 0 | 0 | 0 | 2   |  |
| MISSISSIPPI VALLEY   | 12/22 |    | 18  | 4/4 | 0/0 | 0-0 | 0-7-7    | 1  | 1 | 0 | 0 | 0 | 8   |  |
| CORNELL              | 1/2   |    | 7   | 0/2 | 0/0 | 0/0 | 0-1-1    | 2  | 0 | 1 | 0 | 0 | 0   |  |
| at Oklahoma State    | 1/6   |    | 3   | 0/0 | 0/0 | 0/0 | 0-0-0    | 0  | 0 | 0 | 0 | 0 | 0   |  |
| BYU                  | 1/9   |    | 3   | 0/1 | 0/1 | 0/0 | 0-0-0    | 0  | 0 | 0 | 0 | 0 | 0   |  |
| CINCINNATI           | 1/13  |    | 4   | 0/0 | 0/0 | 0/0 | 0-2-2    | 1  | 1 | 1 | 0 | 0 | 0   |  |
| at Kansas State      | 1/16  |    | 4   | 0/0 | 0/0 | 0/0 | 1-0-1    | 0  | 0 | 0 | 0 | 0 | 0   |  |
| at Texas             | 1/20  |    | 3   | 0/1 | 0/0 | 0/0 | 0-0-0    | 0  | 0 | 1 | 0 | 0 | 0   |  |
| TCU                  | 1/27  |    |     |     |     |     |          |    |   |   |   |   |     |  |
| at UCF               | 1/31  |    |     |     |     |     |          |    |   |   |   |   |     |  |
| IOWA STATE           | 2/3   |    |     |     |     |     |          |    |   |   |   |   |     |  |
| TEXAS TECH           | 2/6   |    |     |     |     |     |          |    |   |   |   |   |     |  |
| at Kansas            | 2/10  |    |     |     |     |     |          |    |   |   |   |   |     |  |
| OKLAHOMA             | 2/13  |    |     |     |     |     |          |    |   |   |   |   |     |  |
| at West Virginia     | 2/17  |    |     |     |     |     |          |    |   |   |   |   |     |  |
| at BYU               | 2/20  |    |     |     |     |     |          |    |   |   |   |   |     |  |

| LOHNER   | , Caleb  | )      |           |         |      |          |      |        |      |     |      |      |     |       |    |     |     |     |     |      |
|----------|----------|--------|-----------|---------|------|----------|------|--------|------|-----|------|------|-----|-------|----|-----|-----|-----|-----|------|
|          |          |        |           | Field G | oals | 3-Poi    | nt   | F-Thre | ows  |     | Rebo | unds |     |       |    |     |     |     | Sco | ring |
| SEASON   | TEAM     | GP-GS  | MIN/AVG   | FG-FGA  | FG%  | 3FG-3FGA | 3FG% | FT-FTA | FT%  | OFF | DEF  | тот  | AVG | PF-FO | Α  | то  | BLK | STL | PTS | AVG  |
| 2020-21  | BYU      | 27-13  | 643/23.8  | 67-143  | .469 | 19-57    | .333 | 36-54  | .667 | 49  | 144  | 193  | 7.1 | 69-4  | 32 | 43  | 2   | 19  | 189 | 7.0  |
| 2021-22  | BYU      | 35-31  | 811/23.2  | 100-237 | .422 | 13-61    | .213 | 31-56  | .554 | 64  | 159  | 223  | 6.4 | 98-2  | 39 | 59  | 7   | 15  | 244 | 7.0  |
| 2022-23  | Baylor   | 34-0   | 416/12.2  | 41-75   | .547 | 4-16     | .250 | 23-36  | .639 | 38  | 81   | 119  | 3.5 | 64-1  | 10 | 30  | 1   | 19  | 109 | 3.2  |
| 2023-24  | Baylor   | 18-0   | 183/10.2  | 19-34   | .559 | 2-6      | .333 | 7-10   | .700 | 14  | 30   | 44   | 2.4 | 12-0  | 8  | 6   | 2   | 2   | 47  | 2.6  |
| TOTAL FO | R Baylor | 52-0   | 599/11.5  | 60-109  | .550 | 6-22     | .273 | 30-46  | .652 | 52  | 111  | 163  | 3.1 | 76-1  | 18 | 36  | 3   | 21  | 156 | 3.0  |
| тот      | AL       | 114-44 | 2054/18.0 | 227-489 | .464 | 38-140   | .271 | 97-156 | .622 | 165 | 414  | 579  | 5.1 | 243-7 | 89 | 138 | 12  | 55  | 589 | 5.2  |

2/24

2/26

3/2

3/4 3/9

HOUSTON

at TCU

TEXAS

KANSAS

at Texas Tech



### **13 – LANGSTON LOVE**

G • 6-5 • 210 • RSO. • 1L **UNIVERSAL CITY, TEXAS** (MONTVERDE ACADEMY)

### SEASON HIGHS

Points: 23 vs. Nicholls (11/28/23) FG: 8 vs. John Brown (11/9/23), vs. Nicholls (11/28/23) FGA: 14 vs. John Brown (11/9/23), at Kansas State (1/16/24) 3FG: 5 vs. Nicholls (11/28/23) 3FGA: 7 vs. Nicholls (11/28/23), at Kansas State (1/16/24) FT: 7 vs. Gardner-Webb (11/12/23) FTA: 8 vs. Gardner-Webb (11/12/23) Rebounds: 5 at Kansas State (1/16/24) Assists: 3, at Texas (1/20/24) Turnovers: 4 vs. Cincinnati (1/14/24) Blocks: 1, four times Steals: 1. six times Minutes Played: 34 at Oklahoma State (1/6/24)

### CAREER HIGHS

Points: 23 vs. Nicholls (11/28/23) FG: 8 vs. John Brown (11/9/23), vs. Nicholls (11/28/23) FGA: 15 vs. Tarleton (12/6/22) 3FG: 5 vs. Nicholls (11/28/23) 3FGA: 7 vs. Nicholls (11/28/23) FT: 7 vs. Gardner-Webb (11/12/23) FTA: 8 vs. Gardner-Webb (11/12/23) Rebounds: 8 vs. MVSU (11/7/22) Assists: 4 vs. Texas Tech (2/4/23), vs. WVU (2/13/23) Turnovers: 3 vs. Tarleton (12/6/22) vs. Iowa State (12/31/22) Blocks: 1, three times Steals: 2, three times Minutes Played: 35 vs. Tarleton (12/6/22)

### MISCELLANEOUS

|                           | 2023-24 | BU RECOR |
|---------------------------|---------|----------|
| Double-Figure Points:     | 12      | 17-5     |
| 20+ Points:               | 2       | 3-0      |
| 5+ Assists:               | -       | -        |
| Led team in Points:       | 3       | 2-1      |
| Led team in Rebounds:     | -       | -        |
| Led team in Assists:      | -       | -        |
| Led team in Bench Points: | 13      | 18-3     |
|                           |         |          |

### LOVE NOTEBOOK

OKLAHOMA

HOUSTON

at TCU

TEXAS

KANSAS

at Texas Tech

at West Virginia at BYU

- Redshirt sophomore guard from Universal City, Texas
- Led the team for a second-straight game with 15 points to go along with a season-high five rebounds at Kansas State (1/16/24).
  - Scored 11 first-half points en route to a team-high 14 against Cincinnati (1/13/24).
  - Notched his second-straight game game of 15 + points with 15 against BYU in the conference home opener (1/9/24).
  - Came up with 17 big points off the bench for the Bears in an overtime win at Oklahoma State (1/6/24)
  - Enjoyed a career night with 23 points on 8-of-10 shooting (5-of-7 from three) as the Bears routed Nicholls (11/28/23)
  - Finished with 16 points and a plus-minus rating of + 18, helping Baylor win the NIT Season Tip-Off against Florida (11/25/23)
  - Tallied double-figures in back-to-back games matching a career-high with 20 points against John Brown (11/9/23)
  - Tallied 11 points on 4-of-7 shooting (.571) in a home win over No. 8 Texas
  - Scored 19 points on .778 shooting, including a pair of threes, helping the Bears beat Oklahoma (2/8/23)
  - Led the team in bench points for a sixth time with 11 points to help lift BU to a win over Kansas (1/23/23)
  - Went 5-of-6 with 17 points to help the short-handed Bears past Nicholls (12/28/22)
  - Had a career night in his first career start, scoring 20 points with 6 rebs., 2 assists and 2 steals to lift the short-handed Bears past Tarleton (12/6)
  - Notched his third-career game in double figures, scoring 10 points to help lift the Bears over No. 14 Gonzaga (12/2/22)
  - Scored 13 points against MVSU (11/7/22), which are the most in a BU debut since LJ Cryer had 17 against UL on 11/28/2020
- Became the first player with 10+ points and 8+ rebounds in his BU debut since MaCio Teague against Central Arkansas (11/5/19)
- Suffered a torn ACL in a private scrimmage prior to 2021-22 and missed the full season
- Four-star guard ranked No. 28 in 2021 recruiting class (ESPN100)
- Attended Montverde Academy in Florida, signed with Baylor in Nov. 2020 as part of highest-ranked recruiting class in program history (No. 4 by ESPN)
- Helped Montverde Academy to a 24-1 record and MaxPreps National Championship as a senior in 2020-21
- Participated in 2021 USA Basketball Men's U19 World Cup Team Training Camp
- Played in 2019 USA Basketball Men's Junior National Team minicamps
- Played first two high school seasons at Cibolo Steele High School before transferring to Montverde
- Averaged 23.1 points and 7.8 rebounds to help Steele to Class 6A state semifinals as a sophomore in 2018-19

| 2023-24 GAME-      | BY-G/ | ME |     |      |     |     |          |    |   |   |   |   |     |
|--------------------|-------|----|-----|------|-----|-----|----------|----|---|---|---|---|-----|
| OPPONENT           | DATE  | GS | MIN | FG   | 3FG | FT  | OR·DR·TR | PF | Α | Т | В | S | PTS |
| vs. Auburn         | 11/7  |    | 20  | 3/9  | 2/4 | 2/3 | 1-1-2    | 1  | 1 | 0 | 0 | 1 | 10  |
| JOHN BROWN         | 11/9  |    | 20  | 8/14 | 2/4 | 2/2 | 2-1-3    | 0  | 1 | 2 | 0 | 1 | 20  |
| GARDNER-WEBB       | 11/12 |    | 28  | 2/9  | 0/1 | 7/8 | 0-2-2    | 3  | 0 | 1 | 1 | 0 | 11  |
| KANSAS CITY        | 11/14 |    | 25  | 2/6  | 0/2 | 2/2 | 0-3-3    | 3  | 1 | 1 | 0 | 0 | 6   |
| vs. Oregon State   | 11/22 |    | 19  | 3/6  | 1/1 | 0/0 | 0-1-1    | 3  | 1 | 1 | 0 | 1 | 7   |
| vs. Florida        | 11/24 |    | 29  | 4/7  | 3/5 | 5/6 | 0-1-1    | 3  | 2 | 1 | 1 | 0 | 16  |
| NICHOLLS           | 11/28 |    | 22  | 8/10 | 5/7 | 2/2 | 0-1-1    | 1  | 1 | 0 | 0 | 0 | 23  |
| NORTHWESTERN STATE | 12/2  |    | 19  | 1/5  | 0/4 | 2/4 | 1-2-3    | 0  | 2 | 0 | 0 | 0 | 4   |
| SETON HALL         | 12/5  |    | 28  | 4/6  | 1/2 | 2/2 | 0-2-2    | 3  | 2 | 2 | 0 | 0 | 11  |
| vs. Michigan State | 12/16 |    | 18  | 0/4  | 0/4 | 0/0 | 0-0-0    | 2  | 0 | 2 | 0 | 0 | 0   |
| vs. 21 Duke        | 12/20 |    | 25  | 3/7  | 1/1 | 1/1 | 1-2-3    | 3  | 2 | 0 | 0 | 1 | 8   |
| MISSISSIPPI VALLEY | 12/22 |    | 20  | 6/7  | 3/3 | 0/0 | 0-0-0    | 2  | 3 | 1 | 0 | 1 | 15  |
| CORNELL            | 1/2   |    | 15  | 1/5  | 1/3 | 3/4 | 0-2-2    | 3  | 0 | 0 | 0 | 0 | 6   |
| at Oklahoma State  | 1/6   |    | 34  | 6/11 | 0/1 | 5/6 | 0-2-2    | 3  | 0 | 0 | 0 | 1 | 17  |
| BYU                | 1/9   |    | 30  | 4/8  | 3/4 | 4/4 | 0-4-4    | 2  | 1 | 1 | 0 | 0 | 15  |
| CINCINNATI         | 1/13  |    | 30  | 4/10 | 3/6 | 3/4 | 0-2-2    | 0  | 0 | 4 | 1 | 0 | 14  |
| at Kansas State    | 1/16  |    | 32  | 6/14 | 3/7 | 1/2 | 0-5-5    | 2  | 1 | 2 | 1 | 0 | 15  |
| at Texas           | 1/20  |    | 25  | 4/10 | 1/2 | 1/2 | 1-0-1    | 1  | 3 | 0 | 0 | 0 | 10  |
| TCU                | 1/27  |    |     |      |     |     |          |    |   |   |   |   |     |
| at UCF             | 1/31  |    |     |      |     |     |          |    |   |   |   |   |     |
| IOWA STATE         | 2/3   |    |     |      |     |     |          |    |   |   |   |   |     |
| TEXAS TECH         | 2/6   |    |     |      |     |     |          |    |   |   |   |   |     |
| at Kansas          | 2/10  |    |     |      |     |     |          |    |   |   |   |   |     |

| LOVE, I | angs   | ton   |          |         |      |          |      |        |      |     |      |       |     |       |    |    |     |     |     |      |
|---------|--------|-------|----------|---------|------|----------|------|--------|------|-----|------|-------|-----|-------|----|----|-----|-----|-----|------|
|         |        |       |          | Field G | oals | 3-Poi    | nt   | F-Thro | ows  |     | Rebo | ounds | 5   |       |    |    |     |     | Sco | ring |
| SEASON  | TEAM   | GP-GS | MIN/AVG  | FG-FGA  | FG%  | 3FG-3FGA | 3FG% | FT-FTA | FT%  | OFF | DEF  | тот   | AVG | PF-FO | Α  | то | BLK | STL | PTS | AVG  |
| 2022-23 | Baylor | 30-2  | 501/16.7 | 64-148  | .432 | 24-66    | .364 | 38-55  | .691 | 27  | 39   | 66    | 2.2 | 46-0  | 24 | 21 | 4   | 12  | 190 | 6.3  |
| 2023-24 | Baylor | 18-0  | 437/24.3 | 69-148  | .466 | 29-61    | .475 | 41-50  | .820 | 6   | 31   | 37    | 2.1 | 33-0  | 21 | 18 | 5   | 6   | 208 | 11.6 |
| тот     | AL     | 48-2  | 937/19.5 | 133-296 | .449 | 53-127   | .417 | 79-105 | .752 | 33  | 70   | 103   | 2.1 | 79-0  | 45 | 39 | 9   | 18  | 398 | 8.3  |

2/13 2/17

2/20


2/24

2/26

312

3/4

3/9



#### 21 – YVES MISSI F • 7-0 • 235 • FR. • HS

**YAOUNDE, CAMEROON** (PROLIFIC PREP)

#### SEASON/CAREER HIGHS

Points: 16 vs. Cornell (1/2/24) FG: 8 vs. Cornell (1/2/24) FGA: 9 vs.Oregon State (11/22/23), vs. Seton Hall (12/5/23) 3FG: --3FGA: -FT: 5 vs. Nicholls (11/28/23) FTA: 8, three times Rebounds: 14 vs.Oregon State (11/22/23) Assists: 1, three times Turnovers: 2, four times Blocks: 5 vs. Gardner-Webb (11/12/23), vs. Duke (12/20/23) Steals: 3 at Oklahoma State (1/6/24) Minutes Played: 30 Oklahoma State (1/6/24)

#### MISCELLANEOUS

|                           | 2023-24 | BU RECORD |
|---------------------------|---------|-----------|
| Double-Figure Points:     | 10      | 8-2       |
| Double-Figure Rebounds:   | 5       | 3-2       |
| 20+ Points:               | -       | _         |
| 5+ Assists:               | -       | _         |
| Led team in Points:       | 1       | 0-1       |
| Led team in Rebounds:     | 9       | 6-3       |
| Led team in Assists:      | -       | _         |
| Led team in Bench Points: | 1       | 1-0       |

### MISSI NOTEBOOK

- Athletic 7 foot center from Yaounde, Cameroon by way of Prolific Prep in California
- Recorded his fourth-career double-double with 13 points and 10 rebounds in a road win at Oklahoma State (1/6/23).
  - · Returned to the line-up with a career-high 16 points on 8-of-8 shooting
  - Recorded his third-career double-double with 11 points and 10 rebounds against Duke (12/20/23).
  - Scored one-point shy of his career high (13) and pulled down a team-high 8 rebounds, leading BU passed Seton Hall (12/5/23).
    - Recorded second-career double double with 13 points and 10 rebounds against Northwestern State (12/2/23).
    - . Notched his career-first double-double with 14 points and 14 rebounds against Oregon State. His 14 rebounds were the most by
    - a Baylor player since Mark Vital had 15 vs. Oklahoma State on March 12, 2021. (11/22/23)
    - Established career highs in blocks (5), points (11) and rebounds (8) helping BU to a win over Gardner-Webb.
    - Tallied 10 points, 2 steals and 2 blocks in his collegiate debut against Auburn (11/7/23)
    - Averaged 9.3 points, 8.7 rebounds and 1.3 blocks per game at Prolific Prep
    - The No. 2 prospect in the state of California according to ESPN
    - Participated in the 2023 Nike Hoop Summit, where he played with fellow signee Miro Little on the World Select Team
    - . Missi and Little played against Ja'Kobe Walter and Team USA, with Team USA getting the 90-84 win
    - · Helped his team win The Grind Session World Championship, earning a spot in the GEICO High School Nationals tournament
    - In December, he also helped Prolific Prep win the 2022 John Wall Holiday Invitational


 His brother, Steve Moundou-Missi, was a three-time All-lvy League selection at Harvard, in addition to being the 2015 lvy League Defensive Player of the Year

### 2023-24 GAME-BY-GAME

| OPPONENT           | DATE  | GS | MIN | FG  | 3FG | FT  | OR·DR·TR   | PF | Α | T | В | S | PTS |
|--------------------|-------|----|-----|-----|-----|-----|------------|----|---|---|---|---|-----|
| vs. Auburn         | 11/7  |    | 18  | 3/5 | 0/0 | 4/6 | 0-0-0      | 4  | 0 | 1 | 2 | 2 | 10  |
| JOHN BROWN         | 11/9  |    | 21  | 4/6 | 0/0 | 2/4 | 4-2-6      | 1  | 0 | 0 | 3 | 2 | 10  |
| GARDNER-WEBB       | 11/12 | *  | 23  | 5/8 | 0/0 | 1/2 | 4-4-8      | 2  | 0 | 1 | 5 | 1 | 11  |
| KANSAS CITY        | 11/14 | *  | 17  | 1/4 | 0/0 | 0/5 | 3-2-5      | 2  | 1 | 0 | 1 | 1 | 2   |
| vs. Oregon State   | 11/22 | *  | 25  | 5/9 | 0/0 | 4/8 | 6-8-14     | 4  | 1 | 1 | 2 | 0 | 14  |
| vs. Florida        | 11/24 | *  | 12  | 3/3 | 0/0 | 2/2 | 0-0-0      | 4  | 1 | 2 | 0 | 1 | 8   |
| NICHOLLS           | 11/28 | *  | 12  | 2/4 | 0/0 | 5/8 | 3-4-7      | 0  | 0 | 0 | 2 | 0 | 9   |
| NORTHWESTERN STATE | 12/2  | *  | 18  | 4/5 | 0/0 | 4/8 | 2-8-10     | 0  | 0 | 0 | 4 | 0 | 13  |
| SETON HALL         | 12/5  | *  | 26  | 6/9 | 0/0 | 1/4 | 5-3-8      | 2  | 0 | 1 | 1 | 1 | 13  |
| vs. Michigan State | 12/16 | *  | 19  | 5/6 | 0/0 | 1/4 | 1-2-3      | 4  | 0 | 2 | 0 | 1 | 11  |
| vs. Duke           | 12/20 | *  | 26  | 4/7 | 0/0 | 3/3 | 8-2-10     | 4  | 0 | 2 | 5 | 1 | 11  |
| MISSISSIPPI VALLEY | 12/22 |    |     |     |     |     | DNP (Back) |    |   |   |   |   |     |
| CORNELL            | 1/2   | *  | 21  | 8/8 | 0/0 | 0/0 | 3-2-5      | 3  | 0 | 2 | 0 | 1 | 16  |
| at Oklahoma State  | 1/6   | *  | 30  | 6/9 | 0/0 | 1/3 | 6-4-10     | 2  | 1 | 0 | 0 | 3 | 13  |
| BYU                | 1/9   | *  | 25  | 0/2 | 0/0 | 0/0 | 0-1-1      | 3  | 0 | 1 | 0 | 0 | 0   |
| CINCINNATI         | 1/13  | *  | 12  | 2/4 | 0/0 | 0/2 | 1-1-2      | 3  | 0 | 0 | 0 | 0 | 4   |
| at Kansas State    | 1/16  | *  | 24  | 3/8 | 0/0 | 3/7 | 7-4-11     | 2  | 0 | 1 | 1 | 0 | 9   |
| at Texas           | 1/20  | *  | 21  | 3/4 | 0/0 | 1/2 | 1-1-2      | 4  | 0 | 1 | 1 | 0 | 7   |
| TCU                | 1/27  |    |     |     |     |     |            |    |   |   |   |   |     |
| at UCF             | 1/31  |    |     |     |     |     |            |    |   |   |   |   |     |
| IOWA STATE         | 2/3   |    |     |     |     |     |            |    |   |   |   |   |     |
| TEXAS TECH         | 2/6   |    |     |     |     |     |            |    |   |   |   |   |     |
| at Kansas          | 2/10  |    |     |     |     |     |            |    |   |   |   |   |     |
| OKLAHOMA           | 2/13  |    |     |     |     |     |            |    |   |   |   |   |     |
| at West Virginia   | 2/17  |    |     |     |     |     |            |    |   |   |   |   |     |
| at BYU             | 2/20  |    |     |     |     |     |            |    |   |   |   |   |     |
| HOUSTON            | 2/24  |    |     |     |     |     |            |    |   |   |   |   |     |
| at TCU             | 2/26  |    |     |     |     |     |            |    |   |   |   |   |     |
| KANSAS             | 3/2   |    |     |     |     |     |            |    |   |   |   |   |     |
| TEXAS              | 3/4   |    |     |     |     |     |            |    |   |   |   |   |     |
| at Texas Tech      | 3/9   |    |     |     |     |     |            |    |   |   |   |   |     |

| MISSI, Yves    |       |          |         |      |          |      |        |      |     |      |       |     |       |   |    |     |     |     |      |
|----------------|-------|----------|---------|------|----------|------|--------|------|-----|------|-------|-----|-------|---|----|-----|-----|-----|------|
|                |       |          | Field G | oals | 3-Poir   | nt   | F-Thr  | ows  |     | Rebo | ounds | 5   |       |   |    |     |     | Sco | ring |
| SEASON TEAM    | GP-GS | MIN/AVG  | FG-FGA  | FG%  | 3FG-3FGA | 3FG% | FT-FTA | FT%  | OFF | DEF  | тот   | AVG | PF-FO | A | то | BLK | STL | PTS | AVG  |
| 2023-24 Baylor | 17-15 | 348/20.5 | 64-101  | .634 | 0-0      | .000 | 33-68  | .485 | 54  | 49   | 103   | 6.1 | 43-0  | 3 | 15 | 27  | 14  | 161 | 9.5  |
| TOTAL          | 17-15 | 348/20.5 | 64-101  | .634 | 0-0      | .000 | 33-68  | .485 | 54  | 49   | 103   | 6.1 | 43-0  | 3 | 15 | 27  | 14  | 161 | 9.5  |

#### GAME 19 - TCU



### 2 – JAYDEN NUNN

G • 6-4 • 190 • JR. • TR FLINT, MICH (DREAM CITY CHRISTIAN SCHOOL/ VCU)

### SEASON HIGHS

### CAREER HIGHS

| Points: – 31 at Saint Joes (2/21/23)                                     |
|--|
| FG: — 12 at Saint Joes (2/21/23)   |
| FGA: - 14 vs. UCONN (11/26/21)   |
| <b>3FG:</b> — 7 at Saint Joes (2/21/23)                                  |
| 3FGA: – 10 at Wake Forest (3/19/22)                                      |
| FT: - 8; twice, vs. Kennesaw St. (11/26/22), vs. Saint Louis (2/28/23)   |
| FTA: - 12 vs. Kennesaw St. (11/26/22)                                    |
| Rebounds: - 8 vs. UCONN (11/26/21)                                       |
| Assists: – 5; four times   |
| Turnovers: - 6 vs. Saint Peters (11/9/21), vs. Michigan State (12/16/23) |
| Blocks: - 3 vs. Saint Louis (3/11/23)                                    |
| Steals: - 4; six times   |
| Minutes Played: - 37; (three times)                                      |
|  |

### MISCELLANEOUS

|                           | 2023-24 | BU RECORD |
|---------------------------|---------|-----------|
| Double-Figure Points:     | 7       | 6-1       |
| 20+ Points:               | 1       | 1-0       |
| 5+ Assists:               | _       | _         |
| Led team in Points:       | 1       | 1-0       |
| Led team in Rebounds:     | _       | _         |
| Led team in Assists:      | 1       | 1.0       |
| Led team in Steals:       | 5       | 4-1       |
| Led team in Bench Points: | _       | _         |

| NUNN,                    | Jayden      |                       |                            |         |      |                    |    |        |    |     |      |      |           |   |    |     |     |            |      |
|--------------------------|-------------|-----------------------|----------------------------|---------|------|--------------------|----|--------|----|-----|------|------|-----------|---|----|-----|-----|------------|------|
|                          | -           |                       |                            |         |      |                    |    |        |    |     |      |      |           |   |    |     |     |            |      |
|                          |             |                       |                            | Field G | oals | 3-Poir             | nt | F-Thro | ws |     | Rebo | unds |           |   |    |     |     | Sco        | ring |
| SEASON                   | TEAM        | GP-GS                 | MIN/AVG                    |         |      | 3-Poir<br>3FG-3FGA |    |        |    |     |      |      | <br>PF-FO | Α | то | BLK | STL | Sco<br>PTS |      |
| <b>SEASON</b><br>2021-22 | TEAM<br>VCU | <b>GP-GS</b><br>31-29 | <b>MIN/AVG</b><br>898/29.0 |         |      |                    |    |        |    | OFF | DEF  | тот  |           |   |    |     | -   | PTS        |      |

.420

.420

41-59

41-59

.391 170-237 .717

.695

.695

5 40 45 2.5

5 40 32-0

32-0

45 2.5

30 180 210 2.5 153-1 151 118

42 26 7 23 176 9.8

42 26 7 23 176 9.8

2/3

2/6

2/10

2/13

2/17

2/20

2/24

2/26

3/2

3/4

3/9

### NUNN NOTEBOOK

IOWA STATE

TEXAS TECH

at Kansas

at BYU

at TCU

TEXAS

KANSAS

at Texas Tech

HOUSTON

**OKLAHOMA** 

at West Virginia

- A 6-foot-4 190-pound transfer guard
- Had game-high three steals and hit a couple of big three-pointers in route to 11 points in a win over BYU (1/9/24)
  - Tallied 15 points, including 4-of 4 from deep in a win over MVSU (12/22/23).
- Notched a season-high 25 points including a 5-plus minute stretch in the first half where he scored 14-straight points against Kansas City (11/14/23).
- Scored a Baylor career high with 15 points and tied a career high with four Steals against John Brown (11/9/23)
- Brings the experience of 66 games and 64 starts over the last two seasons for the VCU Rams
- With VCU, he averaged 9.0 points and 1.7 assists while shooting 42% from the floor and 38.3% from long distance
- Finished fourth in the conference in three-point field goal percentage (.404), and ninth in steals per game (1.5) in 2022-23
- 2021-22 Atlantic 10 All-Rookie team, averaging 8.6 points, 2.5 rebounds and 1.8 assists in 29.1 minutes per game
- Became just the third true freshman since 2009 to start the season opener for the Rams

• Father, Tim, played basketball at Wisconsin-Green Bay after winning a Michigan State High School Championship alongside future NBA star Glen Rice and future NFL star Andre Rison

| 2023-24 GAME-      | BY-G/ | <b>ME</b> |     |      |     |     |          |    |   |   |   |   |     |
|--------------------|-------|-----------|-----|------|-----|-----|----------|----|---|---|---|---|-----|
| OPPONENT           | DATE  | GS        | MIN | FG   | 3FG | FT  | OR-DR-TR | PF | Α | Т | В | S | PTS |
| vs. Auburn         | 11/7  | *         | 29  | 1/8  | 0/1 | 5/6 | 2-4-6    | 3  | 3 | 0 | 0 | 3 | 7   |
| JOHN BROWN         | 11/9  | *         | 25  | 6/10 | 2/4 | 1/3 | 0-2-2    | 1  | 3 | 0 | 0 | 4 | 15  |
| GARDNER-WEBB       | 11/12 | *         | 21  | 3/5  | 0/1 | 1/2 | 0-1-1    | 4  | 1 | 4 | 0 | 0 | 11  |
| KANSAS CITY        | 11/14 | *         | 27  | 8/9  | 4/5 | 5/5 | 0-1-1    | 1  | 4 | 3 | 0 | 0 | 25  |
| vs. Oregon State   | 11/22 | *         | 27  | 2/8  | 0/2 | 3/5 | 0-2-2    | 1  | 4 | 2 | 0 | 2 | 7   |
| vs. Florida        | 11/24 | *         | 33  | 1/8  | 1/4 | 0/0 | 0-4-4    | 1  | 4 | 0 | 1 | 1 | 3   |
| NICHOLLS           | 11/28 | *         | 21  | 4/8  | 2/3 | 3/4 | 1-1-2    | 0  | 3 | 1 | 1 | 0 | 13  |
| NORTHWESTERN STATE | 12/2  | *         | 24  | 3/4  | 0/1 | 3/4 | 0-2-2    | 2  | 1 | 0 | 1 | 0 | 9   |
| SETON HALL         | 12/5  | *         | 26  | 2/6  | 0/1 | 2/2 | 0-3-3    | 0  | 3 | 3 | 1 | 1 | 6   |
| vs. Michigan State | 12/16 | *         | 23  | 3/6  | 2/3 | 1/3 | 0-0-0    | 4  | 2 | 6 | 0 | 2 | 9   |
| vs. Duke           | 12/20 | *         | 25  | 0/5  | 0/2 | 4/4 | 0-0-0    | 1  | 2 | 1 | 1 | 0 | 4   |
| MISSISSIPPI VALLEY | 12/22 | *         | 21  | 5/7  | 4/4 | 1/2 | 0-3-3    | 0  | 2 | 1 | 0 | 4 | 15  |
| CORNELL            | 1/2   | *         | 29  | 3/8  | 2/5 | 2/4 | 1-4-5    | 2  | 4 | 0 | 0 | 0 | 10  |
| at Oklahoma State  | 1/6   | *         | 23  | 2/5  | 0/1 | 0/0 | 0-2-2    | 4  | 1 | 0 | 0 | 1 | 4   |
| BYU                | 1/9   | *         | 28  | 4/9  | 2/4 | 1/3 | 1-3-4    | 0  | 3 | 1 | 0 | 3 | 11  |
| CINCINNATI         | 1/13  | *         | 15  | 2/4  | 0/1 | 0/0 | 0-1-1    | 3  | 0 | 0 | 0 | 0 | 4   |
| at Kansas State    | 1/16  | *         | 35  | 3/10 | 0/4 | 1/4 | 0-2-2    | 4  | 1 | 3 | 0 | 0 | 7   |
| at Texas           | 1/20  | *         | 30  | 5/10 | 2/4 | 3/3 | 0-5-5    | 1  | 1 | 0 | 0 | 1 | 15  |
| TCU                | 1/27  |           |     |      |     |     |          |    |   |   |   |   |     |
| at UCF             | 1/31  |           |     |      |     |     |          |    |   |   |   |   |     |

35 120 767 9.1

2023-24

TOTAL FOR Baylor

TOTAL

Baylor

18-18

18-18

461/25.6

461/25.6

84-82 2355/28.0 252-596 .423

57-130

57-130

.438

.438

21-50

21-50

93-238





### **15 – JOSH OJIANWUNA** F • 6-10 • 230 • S0. • 1L

ASABA, NIGERIA (NBA GLOBAL ACADEMY)

### **SEASON HIGHS**

Points: 11 vs. Cincinnati (1/13/24) FG: 4 vs. Gardner-Webb (11/12/23), vs. Cincinnati (1/13/24) FGA: 5 vs. Nicholls (11/28/23), vs. Cincinnati (1/13/24) 3FG: -3FGA: -FT: 4 vs. BYU (1/9/24) FTA: 4 vs.Oregon State (11/22/23), vs. BYU (1/9/24) vs. Cincinnati (1/13/24) Rebounds: 10 vs. John Brown (11/9/23) Assists: 1, three times Turnovers: 2 vs. Auburn (11/7/23) vs. John Brown (11/9/23) Blocks: 1 vs. Northwestern St. (12/2/23), vs. Cornell (1/2/24) Steals: 2, three times Minutes Played: 21 vs. MVSU (12/23/23)

### **CAREER HIGHS**

| Points: 11 vs. Nicholls (12/28/22), vs. TCU (1/4/23), vs. Cincinnati (1/13/24) |
|--|
| FG: 4, six times   |
| FGA: 7 vs. Tarleton (12/6/22), vs. Nicholls (12/28/22)                         |
| 3FG: —   |
| 3FGA: —  |
| FT: 4, vs. BYU (1/9/24)  |
| FTA: 6 vs. Norfolk State (11/11/22), at Oklahoma (1/21/23)                     |
| Rebounds: 11 vs. Nicholls (12/28/22)   |
| Assists: 2 vs. Nicholls (12/28/22), at Texas Tech (1/17/23)                    |
| Turnovers: 2, three times  |
| Blocks: 3 vs. Nicholls (12/28/22)  |
| Steals: 2, four times  |
| Minutes Played: 22 vs. Tarleton (12/6/22), at WVU (1/11/23)                    |
|  |

### MISCELLANEOUS

|                           | 23-24 | BU RECORI |
|---------------------------|-------|-----------|
| Double-Figure Points:     | 1     | 3-0       |
| Double-Figure Rebounds:   | _     | 1-0       |
| Double-Doubles:           | _     | 1-0       |
| 2+ Blocks:                | _     | 2-0       |
| Led team in Points:       | _     | _         |
| Led team in Rebounds:     | 3     | 7-0       |
| Led team in Blocks:       | 2     | 4-1       |
| Led team in Bench Points: | 2     | 7-1       |

### OJIANWUNA NOTEBOOK


- 6-foot-10 sophomore from Asaba, Nigeria, who played at the NBA Global Academy
- Tied a career high with 11 points including three rim-rocking dunks to help lead Bu past Cincinnati (1/13/24).
- Notched a double-figure scoring effort for the third time in his career with 10 against Gardner-Webb (11/12/23)
- Tallied his second-career double-figure rebounding game with 10 boards against John Brown (11/9/23)
- Recorded his career first double double with 11 points and 11 rebounds against Nicholls (12/28/22)
- Made his debut with the Bears as they represented Team USA in the inaugural GLOBL JAM in Toronto in July of 2021
- He arrived just hours before BU's game against Team Canada, but played 14 minutes, scoring 6 points and grabbing 4 rebounds
- $\bullet$  Finished second on the team with 5.5 rebounds per game in four contests
- Attended NBA Academy Africa in 2017, before transitioning to NBA Global Academy in 2019
- Participated in the NCAA's Next Generation Sunday event at the 2019 Men's Final Four
- Competed for The NBA Academy Africa at the 2019 NBA Academy Games in Atlanta
- Participated in Basketball Without Borders Africa 2019 in Senegal
- Helped his team to a third-place finish in the 2018 NBA Academy Games for NBA Academy Africa

• Competed alongside top prospects from the league's academies in a series of exhibition games at the NBA G League Winter Showcase in Las Vegas in December of 2018

| 2023-24 GAME-      | ·BY-G/ | AME |     |     |     |     |          |    |   |   |   |   |     |
|--------------------|--------|-----|-----|-----|-----|-----|----------|----|---|---|---|---|-----|
| OPPONENT           | DATE   |     | MIN | FG  | 3FG | FT  | OR-DR-TR | PF | Α | Т | В | S | PTS |
| vs. Auburn         | 11/7   |     | 16  | 1/2 | 0/0 | 1/2 | 3-2-5    | 4  | 1 | 2 | 0 | 0 | 3   |
| JOHN BROWN         | 11/9   |     | 12  | 3/4 | 0/0 | 1/3 | 8-2-10   | 0  | 0 | 2 | 0 | 0 | 7   |
| GARDNER-WEBB       | 11/12  |     | 17  | 4/4 | 0/0 | 2/2 | 3-5-8    | 3  | 0 | 1 | 0 | 1 | 10  |
| KANSAS CITY        | 11/14  |     | 14  | 0/0 | 0/0 | 0/0 | 1-1-1    | 2  | 0 | 1 | 0 | 2 | 0   |
| vs. Oregon State   | 11/22  |     | 15  | 3/3 | 0/0 | 1/4 | 1-2-3    | 4  | 0 | 2 | 0 | 1 | 7   |
| vs. Florida        | 11/24  |     | 19  | 2/2 | 0/0 | 3/4 | 2-3-5    | 4  | 0 | 0 | 0 | 0 | 7   |
| NICHOLLS           | 11/28  |     | 13  | 2/5 | 0/0 | 0/0 | 2-2-4    | 1  | 0 | 1 | 0 | 0 | 4   |
| NORTHWESTERN STATE | 12/2   |     | 14  | 2/2 | 0/0 | 1/2 | 2-2-4    | 2  | 1 | 0 | 1 | 0 | 5   |
| SETON HALL         | 12/5   |     | 14  | 2/2 | 0/0 | 0/0 | 1-0-1    | 2  | 1 | 0 | 0 | 2 | 4   |
| vs. Michigan State | 12/16  |     | 20  | 3/3 | 0/0 | 0/0 | 1-2-3    | 3  | 0 | 1 | 0 | 1 | 6   |
| vs. Duke           | 12/20  |     | 11  | 0/0 | 0/0 | 0/0 | 0-0-0    | 0  | 0 | 0 | 0 | 0 | 0   |
| MISSISSIPPI VALLEY | 12/22  | *   | 21  | 3/4 | 0/0 | 1/1 | 0-3-3    | 3  | 1 | 1 | 0 | 0 | 7   |
| CORNELL            | 1/2    |     | 16  | 3/4 | 0/0 | 1/2 | 0-1-1    | 2  | 0 | 0 | 1 | 2 | 7   |
| at Oklahoma State  | 1/6    |     | 15  | 3/3 | 0/0 | 0/0 | 2-2-4    | 2  | 0 | 2 | 0 | 0 | 6   |
| BYU                | 1/9    |     | 16  | 0/1 | 0/0 | 4/4 | 1-2-3    | 2  | 0 | 0 | 0 | 1 | 4   |
| CINCINNATI         | 1/13   |     | 25  | 4/5 | 0/0 | 3/4 | 2-2-4    | 0  | 0 | 1 | 0 | 0 | 11  |
| at Kansas State    | 1/16   |     | 21  | 3/4 | 0/0 | 1/2 | 3-1-4    | 3  | 0 | 1 | 0 | 1 | 7   |
| at Texas           | 1/20   |     | 19  | 0/0 | 0/0 | 0/0 | 1-0-1    | 3  | 0 | 1 | 1 | 0 | 0   |
| TCU                | 1/27   |     |     |     |     |     |          |    |   |   |   |   |     |
| at UCF             | 1/31   |     |     |     |     |     |          |    |   |   |   |   |     |
| IOWA STATE         | 2/3    |     |     |     |     |     |          |    |   |   |   |   |     |
| TEXAS TECH         | 2/6    |     |     |     |     |     |          |    |   |   |   |   |     |
| at Kansas          | 2/10   |     |     |     |     |     |          |    |   |   |   |   |     |
| OKLAHOMA           | 2/13   |     |     |     |     |     |          |    |   |   |   |   |     |
| at West Virginia   | 2/17   |     |     |     |     |     |          |    |   |   |   |   |     |
| at BYU             | 2/20   |     |     |     |     |     |          |    |   |   |   |   |     |
| HOUSTON            | 2/24   |     |     |     |     |     |          |    |   |   |   |   |     |
| at TCU             | 2/26   |     |     |     |     |     |          |    |   |   |   |   |     |
| KANSAS             | 3/2    |     |     |     |     |     |          |    |   |   |   |   |     |
| TEXAS              | 3/4    |     |     |     |     |     |          |    |   |   |   |   |     |
| at Texas Tech      | 3/9    |     |     |     |     |     |          |    |   |   |   |   |     |
|                    |        |     |     |     |     |     |          |    |   |   |   |   |     |
|                    |        |     |     |     |     |     |          |    |   |   |   |   |     |
|                    |        |     |     |     |     |     |          |    |   |   |   |   |     |

| OJIANW  | /UNA,  | Josh  |          |         |      |          |      |        |      |     |      |       |     |       |    |    |     |     |     |      |
|---------|--------|-------|----------|---------|------|----------|------|--------|------|-----|------|-------|-----|-------|----|----|-----|-----|-----|------|
|         |        |       |          | Field G | oals | 3-Poir   | nt   | F-Thr  | ows  |     | Rebo | ounds | 5   |       |    |    |     |     | Sco | ring |
| SEASON  | TEAM   | GP-GS | MIN/AVG  | FG-FGA  | FG%  | 3FG-3FGA | 3FG% | FT-FTA | FT%  | OFF | DEF  | тот   | AVG | PF-FO | Α  | то | BLK | STL | PTS | AVG  |
| 2022-23 | Baylor | 29-0  | 381/13.1 | 46-78   | .590 | 0-0      | .000 | 29-44  | .659 | 46  | 55   | 101   | 3.5 | 55-0  | 7  | 19 | 11  | 11  | 121 | 4.2  |
| 2023-24 | Baylor | 18-1  | 298/16.6 | 38-48   | .792 | 0-0      | .000 | 19-30  | .633 | 32  | 32   | 64    | 3.6 | 50-0  | 4  | 16 | 3   | 8   | 95  | 5.3  |
| тот     | AL     | 47-1  | 679/14.5 | 84-126  | .667 | 0-0      | .000 | 48-74  | .649 | 78  | 87   | 165   | 3.5 | 105-0 | 11 | 35 | 14  | 19  | 216 | 4.6  |

#### GAME 19 - TCU



### 23 – JONATHAN **TCHAMWA TCHATCHOUA**

F • 6-8 • 250 • SR. • 2L **DOUALA, CAMEROON** (NBA GLOBAL ACADEMY - AUSTRALIA / UNLV)

### SEASON HIGHS

Points:10 vs. MVSU (12/22/23) FG: 5 vs. MVSU (12/22/23) FGA: 8 vs. MVSU (12/22/23) 3FG: 1 three times 3FGA: 2 vs. Northwetsern St. (12/2/23) FT: --FTA: -Rebounds: 7 vs. Nicholls (11/28/23) Assists: 2 vs. Nicholls (11/28/23) Turnovers: 2 vs. Nicholls (11/28/23), vs. MVSU (12/2 Blocks: 1, three times Steals: 1 vs. Nicholls (11/28/23) Minutes Played: 19 vs. MVSU (12/22/23)

### **CAREER HIGHS**

| Points: – 21 at Kansas State (2/9/22)   |
|---|
| FG: - 9 at Kansas State (2/9/22)        |
| FGA: – 10, three times                  |
| <b>3FG:</b> – 2, three times            |
| 3FGA: – 5 vs. Oklahoma (2/8/23)         |
| FT: - 9 vs. Colorado State (1/2/19)     |
| FTA: - 10 vs. Colorado State (1/2/19)   |
| Rebounds: - 13 vs. UAPB (12/4/21)       |
| Assists: – 2, six times                 |
| Turnovers: – 4, four times              |
| Blocks: – 4 at Oklahoma State (1/23/21) |
| Steals: - 2, 12 times                   |
| Minutes Played: - 40 vs. BYU (12/15/18) |

### MISCELLANEOUS

|                           | 23-24 | <b>BU CAREER</b> | BU RECORD | K |
|---------------------------|-------|------------------|-----------|---|
| Double-Figure Points:     | _     | 19               | 17-2      | Т |
| Double-Figure Rebounds:   | _     | 9                | 7-2       | а |
| Double-Doubles:           | _     | 4                | 3-1       |   |
| 20+ Points:               | _     | 1                | 1-0       |   |
| 2+ Blocks:                | _     | 5                | 5-0       |   |
| Led team in Points:       | -     | 2                | 2-0       |   |
| Led team in Rebounds:     | 1     | 26               | 21-5      |   |
| Led team in Blocks:       | -     | 16               | 13-3      |   |
| Led team in Bench Points: | _     | 21               | 17-4      |   |

### ΤCHAMWA ΤCHATCHOUA

|          |          |        |           | Field G | bals | 3-Poi    | nt   | F-Thro  | ws   |     | Rebo | unds |     |       |    |    |     |     | Sco | ring |
|----------|----------|--------|-----------|---------|------|----------|------|---------|------|-----|------|------|-----|-------|----|----|-----|-----|-----|------|
| SEASON   | TEAM     | GP-GS  | MIN/AVG   | FG-FGA  | FG%  | 3FG-3FGA | 3FG% | FT-FTA  | FT%  | OFF | DEF  | тот  | AVG | PF-FO | Α  | то | BLK | STL | PTS | AVG  |
| 2018-19  | UNLV     | 31-11  | 410/13.2  | 38-80   | .475 | 0-3      | .000 | 30-44   | .682 | 57  | 50   | 107  | 3.5 | 68-0  | 6  | 25 | 21  | 7   | 106 | 3.4  |
| 2020-21  | Baylor   | 29-0   | 556/19.2  | 76-132  | .576 | 0-0      | .000 | 34-44   | .773 | 57  | 87   | 144  | 5.0 | 63-0  | 13 | 27 | 19  | 15  | 186 | 6.4  |
| 2021-22  | Baylor   | 25-0   | 523/20.9  | 88-130  | .677 | 6-13     | .462 | 27-35   | .771 | 54  | 116  | 170  | 6.8 | 57-2  | 17 | 29 | 9   | 17  | 209 | 8.4  |
| 2022-23  | Baylor   | 12-0   | 222/18.5  | 22-46   | .478 | 6-14     | .429 | 11-13   | .846 | 16  | 41   | 57   | 4.8 | 23-0  | 6  | 12 | 4   | 4   | 61  | 5.1  |
| 2023-24  | Baylor   | 10-2   | 84/8.4    | 10-20   | .500 | 3-7      | .429 | 0-0     | .000 | 5   | 15   | 20   | 2.0 | 6-0   | 4  | 6  | 3   | 1   | 23  | 2.3  |
| TOTAL FO | R Baylor | 76-2   | 1384/18.2 | 196-328 | .598 | 15-34    | .441 | 72-92   | .783 | 132 | 259  | 391  | 5.1 | 149-2 | 40 | 74 | 35  | 37  | 479 | 6.3  |
| тот      | AL       | 107-13 | 1795/16.8 | 234-408 | .574 | 15-37    | .405 | 102-136 | .750 | 189 | 309  | 498  | 4.7 | 217-2 | 46 | 99 | 56  | 44  | 585 | 5.5  |

### TCHAMWA TCHATCHOUA NOTEBOOK

- Sixth-year senior big man with tremendous athleticism, extremely coachable
- Made his career first start at Baylor against Auburn (11/7/23)
- Lost 20 pounds this offseason to improve mobility

2023-24 GAME-BY-GAME

OPPONENT

vs. Auburn

- Recorded his first double double in over a year with 11 points and 12 rebounds at Kansas State (2/21/23)
- Scored in double-figures (11) for the first time since Feb. 9, 2022, against WVU (2/13/23).
- Made his return to the court 357 days after a devastating knee injury and scored 8 points on a career-high two threes vs. Tech (2/4/23)
- Suffered season ending injury in win over Texas (2/12/22)
- Had a 4 1/2 hour surgery on 2/13 to repair multiple ligaments in left knee
- Had a second surgery to repair nerve damage in his knee on July 1st

DATE GS MIN

11/7

- Honored as 2022 Big 12 Defensive Player of the Year and named to Big 12 All-Defensive Team
- Coaches refer to him as "Everyday Jon," because they know he's going to be the same energy giving person every day
- Transferred to Baylor after playing one year at UNLV, sat out 2019-20 season and participated on BU practice squad
- Scored in double-figures off bench in 10 of final 20 games in 2021-22; did so in 7 of previous 65 collegiate games
- Has 19 career double-figure scoring games (18 at BU; Bears are 17-1), 11 career double-figure rebounding games (9 at BU)
- Had 11 points and 6 rebounds in 21 minutes of Final Four win vs. Houston (4/3/21), highest-scoring game since Dec. 29, 2020
- Played 31 games (11 starts) as freshman at UNLV, averaging 3.4 PPG, 3.5 RPG, 0.7 BPG in 13.3 MPG
- Recorded career first double double with 13 points and 12 rebounds in 16 minutes vs. Colorado State (1/2/19) while at UNLV

3FG

0/0

FT

0/0

OR-DR-TR

1-0-1

PF

1

A т В S

0 0 0 0 PTS

0

Played 40 minutes in overtime win in first collegiate start vs. BYU (12/15/18) while at UNLV

7

• Born in Cameroon, moved to Australia and played at NBA Global Academy for final two high school seasons

FG

0/0

|          |           | s. Auburr  |              | 11/7 | ^  |      |      |    | U/U  | U/U  | 1-0 |       | I | U   | U   | U   |     |      |
|----------|-----------|------------|--------------|------|----|------|------|----|------|------|-----|-------|---|-----|-----|-----|-----|------|
|          |           | OHN BRO    |              | 11/9 | *  |      | 71   | /2 | 0/1  | 0/0  | 0-3 |       | 0 | 1   | 0   | 1   | 0   | :    |
|          |           | ARDNER     |              | 11/1 |    |      |      |    |      |      | DN  |       |   |     |     |     |     |      |
|          |           | ANSAS (    |              | 11/1 |    | (    | 90   | /1 | 0/0  | 0/0  | 0-1 |       | 0 | 0   | 1   | 0   | 0   | (    |
|          | VS        | s. Oregor  | n State      | 11/2 |    |      |      |    |      |      | DN  | IP    |   |     |     |     |     |      |
|          |           | s. Florida |              | 11/2 |    |      |      |    | 1/1  | 0/0  | 1-3 |       | 1 | 0   | 1   | 0   | 0   |      |
|          | Ν         | ICHOLLS    | ;            | 11/2 | 8  | 1    | 5 2  | /3 | 1/1  | 0/0  | 2-5 | -7    | 2 | 2   | 2   | 0   | 1   | !    |
|          | N         | ORTHWE     | ESTERN STATE | 12/2 |    | (    | 91   | 2  | 1/2  | 0/0  | 0-1 | -1    | 1 | 0   | 0   | 1   | 0   | ;    |
|          | S         | ETON HA    | ALL          | 12/5 |    |      |      |    |      |      | DN  | IP    |   |     |     |     |     |      |
| (22/23)  | VS        | s. Michig  | an State     | 12/1 | 6  |      |      |    |      |      | DN  | IP    |   |     |     |     |     |      |
| 122/20)  | VS        | s. Duke    |              | 12/2 | 0  | ;    | 30   | /1 | 0/0  | 0/0  | 0-0 | -0    | 1 | 0   | 0   | 0   | 0   | I    |
|          | M         | ISSISSI    | PPI VALLEY   | 12/2 | 2  | 1    | 95   | /8 | 0/1  | 0/0  | 1-1 | -2    | 0 | 1   | 2   | 1   | 0   | 10   |
|          | C         | ORNELL     |              | 1/2  |    | ;    | 30   | /1 | 0/1  | 0/0  | 0-0 | -0    | 0 | 0   | 0   | 0   | 0   | I    |
| _        | at        | Oklahor    | na State     | 1/6  |    |      |      |    |      |      | DN  | IP    |   |     |     |     |     |      |
|          | B         | YU         |              | 1/9  |    |      |      |    |      |      | DN  | IP    |   |     |     |     |     |      |
|          | CI        | INCINNA    | TI           | 1/13 |    | :    | 20   | /1 | 0/0  | 0/0  | 0-1 | -1    | 0 | 0   | 0   | 0   | 0   | I    |
|          | at        | Kansas     | State        | 1/16 |    |      |      |    |      |      | DN  | IP    |   |     |     |     |     |      |
|          | at        | Texas      |              | 1/20 |    |      |      |    |      |      | DN  | IP    |   |     |     |     |     |      |
|          | T         | CU         |              | 1/27 |    |      |      |    |      |      |     |       |   |     |     |     |     |      |
|          | at        | UCF        |              | 1/31 |    |      |      |    |      |      |     |       |   |     |     |     |     |      |
|          | 10        | WA STA     | ATE .        | 2/3  |    |      |      |    |      |      |     |       |   |     |     |     |     |      |
|          | TI        | EXAS TE    | CH           | 2/6  |    |      |      |    |      |      |     |       |   |     |     |     |     |      |
|          | at        | Kansas     |              | 2/10 |    |      |      |    |      |      |     |       |   |     |     |     |     |      |
|          | 0         | KLAHON     | 1A           | 2/13 |    |      |      |    |      |      |     |       |   |     |     |     |     |      |
|          | at        | t West Vi  | irginia      | 2/17 |    |      |      |    |      |      |     |       |   |     |     |     |     |      |
|          | at        | BYU        | 0            | 2/20 |    |      |      |    |      |      |     |       |   |     |     |     |     |      |
|          |           | OUSTON     | I            | 2/24 |    |      |      |    |      |      |     |       |   |     |     |     |     |      |
|          | at        | TCU        |              | 2/26 |    |      |      |    |      |      |     |       |   |     |     |     |     |      |
| EER BURE |           | ANSAS      |              | 3/2  |    |      |      |    |      |      |     |       |   |     |     |     |     |      |
| 17       |           | EXAS       |              | 3/4  |    |      |      |    |      |      |     |       |   |     |     |     |     |      |
| 7-       |           | Texas 1    | Fech         | 3/9  |    |      |      |    |      |      |     |       |   |     |     |     |     |      |
| 3-       |           |            |              | -,-  |    |      |      |    |      |      |     |       |   |     |     |     |     |      |
| 1.       |           |            |              |      |    |      |      |    |      |      |     |       |   |     |     |     |     |      |
| 5-       |           |            |              |      |    |      |      |    |      |      |     |       |   |     |     |     |     |      |
| 2.       |           |            |              |      |    |      |      |    |      |      |     |       |   |     |     |     |     |      |
| 21       | -5<br> -3 |            |              |      |    |      |      |    |      |      |     |       |   |     |     |     |     |      |
| 13       |           |            |              |      |    |      |      |    |      |      |     |       |   |     |     |     |     |      |
|          |           |            |              |      |    |      |      |    |      |      |     | _     |   |     |     |     |     |      |
| A, Jon   | athan     |            |              |      |    |      |      |    |      |      |     |       |   |     |     |     |     |      |
|          | Field G   | oals       | 3-Poin       | t    | F  | Thro | ws   |    | Rebo | unds |     |       |   | _   |     |     | Sco | ring |
| N/AVG    |           |            | 3FG-3FGA     |      |    | FTA  | FT%  |    |      |      | AVG | PF-FO | A | то  | BLK | STL |     | AVG  |
| 10/13.2  | 38-80     | .475       | 0-3          | .000 |    | -44  | .682 | 57 | ÷    | 107  |     | 68-0  |   | 25  | 21  | 7   | 106 | 3.4  |
| 56/19.2  | 76-132    | .475       | 0-0          | .000 |    | -44  | .773 | 57 | 1    | 144  | 5.0 | 63-0  |   |     | 19  | 15  | 186 | 6.4  |
|          |           | 1          |              |      |    |      | 1    |    |      |      |     |       |   | 1 1 |     |     |     |      |
| 523/20.9 | 88-130    | .677       | 6-13         | .462 |    | -35  | .771 | 54 | 116  | 170  | 6.8 | 57-2  |   |     | 9   | 17  | 209 | 8.4  |
| 22/18.5  | 22-46     | .478       | 6-14         | .429 | 11 | -13  | .846 | 16 | 41   | 57   | 4.8 | 23-0  | 6 | 12  | 4   | 4   | 61  | 5.1  |



4 – JA'KOBE WALTER G • 6 5 • 195 • FR. • HS **MCKINNEY, TEXAS** 

(LINK ACADEMY)

#### SEASON/CAREER HIGHS

Points: 28 vs. Auburn (11/7/23) FG: 7 vs. Auburn (11/7/23), vs. Oregon State (11/22/23) FGA: 13 vs. Auburn (11/7/23), vs. Oregon State (11/22/23) 3FG: 4 vs. Auburn (11/7/23), vs. Oregon State (11/22/23) 3FGA: 8 vs. Oregon State (11/22/23) FT: 10 vs. Auburn (11/7/23) FTA: 11 at Texas (1/20/24) Rebounds: 9 vs. Cornell (1/2/24) Assists: 3 vs. Oregon State (11/22/23), vs. Seton Hall (12/5/23) Turnovers: 2 three times Blocks: 1 vs. Florida (11/24/23), vs. Seton Hall (12/5/23) Steals: 4 vs. Oregon State (11/22/23), vs. Northwestern St. (12/2/23) Minutes Played: 38 at Oklahoma State (1/6/24)

### MISCELLANEOUS

|                           | 2023-24 | BU RECORD |
|---------------------------|---------|-----------|
| Double-Figure Points:     | 13      | 11-2      |
| 20+ Points:               | 6       | 5-1       |
| 5+ Assists:               | _       | _         |
| Led team in Points:       | 6       | 5-1       |
| Led team in Rebounds:     | 4       | 3-1       |
| Led team in Assists:      | _       | _         |
| Led team in Bench Points: | -       | _         |

### WALTER NOTEBOOK

- Highly-touted freshman from McKninney, Texas, by way of Link Academy in Branson, Mo.
- •Was the KenPom game MVP with a game-highs in points (22) and rebounds (7) at Texas (1/20/24).
- Scored all 14 of his points in the second half on 4-of-8 shooting to lead the Bears past Cincinnati (1/13/24).
- Netted his second-straight 20-point game with 23 points and a career-high 9 rebounds in the first game at Foster Pavilion (1/2/24).
- Shot 4-of-7 from three-point range en route to 15 points and five rebounds against Seton Hall (12/5/23)
- Named to the NIT Season Tip-Off All-Tournament Team after averaging 17.5 points, 5 rebounds and 2 steals in the event (11/24/23)
- Stuffed the stat sheet with 24 points, 5 rebounds, 3 assists and 4 steals in win over Oregon State (11/22/23)
- Named Big 12 Player of the Week on Nov. 13, becoming the first BU Freshman to win the award.
- scored a team-leading 14 points and pulled down a career-high 8 rebounds against Gardner-Webb (11/12/23)
- Set a program record for the most points by a freshman in his debut with 28, and became just the 4th freshman in Big 12 with
- at least 28 points in his debut, and the only one to do it against a power-conference opponent (11/7/23) • Went 10-for-10 from the free throw line, making him the ninth different player in program history to shoot 1.000 percent from
- the line [minimum 10 attempts] (11/7/23)
- Sixth McDonald's All-American in program history
- · Poured in 10 points of 4-of-6 shooting in 14 minutes for the West squad in the 2023 McDonald's All-American Game
- Baylor's third-straight Preseason Big 12 Freshman of the Year, following Keyonte George (2022) and Kendall Brown (2021)
- Preseason All-Big 12 Honorable Mention selection
- Jerry West Award (Top Shooting Guard) Preseason Top-20 selection
- ESPN's No. 17-rated player

**TEXAS TECH** 

at Kansas

at BYU

at TCU

KANSAS

TEXAS

at Texas Tech

HOUSTON

OKLAHOMA

at West Virginia

- Led McKinney to its first-ever state championship game, where he scored a team-high 23 points against Duncanville
- 2021-22 Texas Association of Basketball Coaches All-State Team and the 6A All-State Tournament Team
  - Averaged 23.3 points and 7.6 rebounds en route to 5-6A Offensive Plaver of the Year honors.
  - · First name is a combination of Michael Jordan and Kobe Bryant

| 2023-24 GAME-      | BY-GA | ME |     |      |     |       |          |    |   |   |   |   |     |
|--------------------|-------|----|-----|------|-----|-------|----------|----|---|---|---|---|-----|
| OPPONENT           | DATE  | GS | MIN | FG   | 3FG | FT    | OR-DR-TR | PF | Α | Т | В | S | PTS |
| vs. Auburn         | 11/7  | *  | 33  | 7/13 | 4/6 | 10/10 | 3-3-6    | 2  | 0 | 2 | 0 | 0 | 28  |
| JOHN BROWN         | 11/9  | *  | 24  | 3/9  | 1/6 | 0/0   | 0-1-1    | 0  | 1 | 1 | 0 | 1 | 7   |
| GARDNER-WEBB       | 11/12 | *  | 33  | 4/11 | 0/4 | 6/9   | 2-6-8    | 0  | 0 | 2 | 0 | 2 | 14  |
| KANSAS CITY        | 11/14 | *  | 26  | 6/11 | 4/6 | 7 7   | 3-1-4    | 0  | 0 | 1 | 0 | 0 | 23  |
| vs. Oregon State   | 11/22 | *  | 30  | 7/13 | 4/8 | 6/6   | 2-3-5    | 2  | 3 | 0 | 0 | 4 | 24  |
| vs. Florida        | 11/24 | *  | 17  | 3/7  | 2/4 | 3/4   | 1-4-5    | 4  | 0 | 2 | 1 | 0 | 11  |
| NICHOLLS           | 11/28 | *  | 28  | 1/8  | 0/3 | 0/0   | 1-1-2    | 1  | 1 | 1 | 0 | 1 | 2   |
| NORTHWESTERN STATE | 12/2  | *  | 25  | 4/11 | 0/5 | 2/3   | 0-1-1    | 0  | 2 | 0 | 0 | 4 | 10  |
| SETON HALL         | 12/5  | *  | 29  | 4/10 | 4/7 | 3/3   | 1-4-5    | 2  | 3 | 0 | 1 | 0 | 15  |
| vs. Michigan State | 12/16 | *  | 33  | 3/9  | 0/1 | 3/3   | 0-2-2    | 3  | 2 | 0 | 0 | 1 | 9   |
| vs. Duke           | 12/20 | *  | 31  | 5/11 | 3/6 | 2-2   | 1-3-4    | 4  | 1 | 4 | 0 | 1 | 15  |
| MISSISSIPPI VALLEY | 12/22 | *  | 23  | 9/14 | 5/9 | 3/4   | 1-3-4    | 0  | 5 | 0 | 0 | 2 | 26  |
| CORNELL            | 1/2   | *  | 30  | 9/19 | 4/9 | 1/2   | 4-5-9    | 1  | 3 | 1 | 0 | 1 | 23  |
| at Oklahoma State  | 1/6   | *  | 38  | 2/11 | 1/5 | 2/2   | 2-4-6    | 2  | 1 | 0 | 1 | 1 | 7   |
| BYU                | 1/9   | *  | 30  | 6/11 | 2/5 | 2/4   | 1-1-2    | 2  | 0 | 0 | 0 | 0 | 16  |
| CINCINNATI         | 1/13  | *  | 37  | 4/11 | 1/6 | 0/0   | 0-7-7    | 1  | 1 | 3 | 0 | 1 | 14  |
| at Kansas State    | 1/16  | *  | 26  | 3/11 | 0/5 | 2/2   | 3-2-5    | 4  | 2 | 1 | 1 | 0 | 7   |
| at Texas           | 1/20  | *  | 36  | 5/12 | 3/7 | 9/11  | 1-6-7    | 2  | 1 | 0 | 0 | 2 | 22  |
| TCU                | 1/27  |    |     |      |     |       |          |    |   |   |   |   |     |
| at UCF             | 1/31  |    |     |      |     |       |          |    |   |   |   |   |     |
| IOWA STATE         | 2/3   |    |     |      |     |       |          |    |   |   |   |   |     |

| WALTER, Ja'k   | obe   |          |         |      |          |      |        |      |     |      |      |     |       |    |    |     |     |     |      |
|----------------|-------|----------|---------|------|----------|------|--------|------|-----|------|------|-----|-------|----|----|-----|-----|-----|------|
|                |       |          | Field G | oals | 3-Poir   | nt   | F-Thr  | ows  | F   | Rebo | unds | 5   |       |    |    |     |     | Sco | ring |
| SEASON TEAM    | GP-GS | MIN/AVG  | FG-FGA  | FG%  | 3FG-3FGA | 3FG% | FT-FTA | FT%  | OFF | DEF  | тот  | AVG | PF-FO | Α  | то | BLK | STL | PTS | AVG  |
| 2023-24 Baylor | 18-18 | 530/29.4 | 85-202  | .421 | 38-103   | .369 | 66-78  | .846 | 26  | 56   | 82   | 4.6 | 30-0  | 26 | 18 | 4   | 21  | 274 | 15.2 |
| TOTAL          | 18-18 | 530/29.4 | 85-202  | .421 | 38-103   | .369 | 66-78  | .846 | 26  | 56   | 82   | 4.6 | 30-0  | 26 | 18 | 4   | 21  | 274 | 15.2 |

2/6

2/10

2/13

2/17

2/20

2/24

2/26

3/2

3/4

3/9

### 2023-24 SEASON STATISTICS



### 2023-24 Baylor Men's Basketball Combined Team Statistics All games

### Page 1/1 as of Jan 20, 2024

| Game Records   |         |      |      |         | Score by Periods |     |     |    |      |
|----------------|---------|------|------|---------|------------------|-----|-----|----|------|
| Record         | Overall | Home | Away | Neutral | Team             | 1st | 2nd | от | тот  |
| ALL GAMES      | 14-4    | 10-0 | 1-2  | 3-2     | Bavlor           | 709 | -   | 25 | 1514 |
| CONFERENCE     | 3-2     | 2-0  | 1-2  | 0-0     |                  |     |     |    |      |
| NON-CONFERENCE | 11-2    | 8-0  | 0-0  | 3-2     | Opponents        | 584 | 637 | 24 | 1245 |

| Tea | m Box Score                  |       |        |      |          |      |          |      |         |      |     |      |       |      |     |    |     |     |     |     |      |      |
|-----|------------------------------|-------|--------|------|----------|------|----------|------|---------|------|-----|------|-------|------|-----|----|-----|-----|-----|-----|------|------|
| No  | Player                       |       |        |      | Tota     | I    | 3-Poir   | nt   | F-Thre  | ow   |     | Rebo | ounds | ;    |     |    |     |     |     |     |      |      |
| NO. | Flayer                       | GP-GS | MIN    | AVG  | FG-FGA   | FG%  | 3FG-3FGA | 3FG% | FT-FTA  | FT%  | OFF | DEF  | тот   | AVG  | PF  | DQ | Α   | то  | BLK | STL | PTS  | AVG  |
| 4   | WALTER, Ja'Kobe              | 18-18 | 529:52 | 29.4 | 85-202   | .421 | 38-103   | .369 | 66-78   | .846 | 26  | 56   | 82    | 4.6  | 30  | 0  | 26  | 18  | 4   | 21  | 274  | 15.2 |
| 10  | DENNIS, RayJ                 | 18-18 | 551:55 | 30.7 | 93-188   | .495 | 19-50    | .380 | 24-34   | .706 | 8   | 61   | 69    | 3.8  | 41  | 1  | 116 | 56  | 1   | 21  | 229  | 12.7 |
| 13  | LOVE, Langston               | 18-0  | 436:32 | 24.3 | 69-148   | .466 | 29-61    | .475 | 41-50   | .820 | 6   | 31   | 37    | 2.1  | 33  | 0  | 21  | 18  | 5   | 6   | 208  | 11.6 |
| 11  | BRIDGES, Jalen               | 18-18 | 507:37 | 28.2 | 67-150   | .447 | 32-85    | .376 | 27-30   | .900 | 32  | 51   | 83    | 4.6  | 26  | 0  | 26  | 12  | 15  | 14  | 193  | 10.7 |
| 2   | NUNN, Jayden                 | 18-18 | 461:09 | 25.6 | 57-130   | .438 | 21-50    | .420 | 41-59   | .695 | 5   | 40   | 45    | 2.5  | 32  | 0  | 42  | 26  | 7   | 23  | 176  | 9.8  |
| 21  | MISSI, Yves                  | 17-15 | 348:30 | 20.5 | 64-101   | .634 | 0-0      | .000 | 33-68   | .485 | 54  | 49   | 103   | 6.1  | 43  | 0  | 3   | 15  | 27  | 14  | 161  | 9.5  |
| 15  | OJIANWUNA, Josh              | 18-1  | 298:01 | 16.6 | 38-48    | .792 | 0-0      | .000 | 19-30   | .633 | 32  | 32   | 64    | 3.6  | 50  | 0  | 4   | 16  | 3   | 8   | 95   | 5.3  |
| 12  | GRIMES, Dantwan              | 12-0  | 100:32 | 8.4  | 18-30    | .600 | 8-12     | .667 | 12-15   | .800 | 3   | 12   | 15    | 1.3  | 8   | 0  | 16  | 3   | 0   | 8   | 56   | 4.7  |
| 1   | LITTLE, Miro                 | 17-0  | 135:59 | 8.0  | 14-26    | .538 | 8-16     | .500 | 10-13   | .769 | 4   | 17   | 21    | 1.2  | 16  | 0  | 12  | 11  | 0   | 2   | 46   | 2.7  |
| 33  | LOHNER, Caleb                | 18-0  | 183:17 | 10.2 | 19-34    | .559 | 2-6      | .333 | 7-10    | .700 | 14  | 30   | 44    | 2.4  | 12  | 0  | 8   | 6   | 2   | 2   | 47   | 2.6  |
| 23  | TCHAMWA TCHATCHOUA, Jonathan | 10-2  | 83:44  | 8.4  | 10-20    | .500 | 3-7      | .429 | 0-0     | .000 | 5   | 15   | 20    | 2.0  | 6   | 0  | 4   | 6   | 3   | 1   | 23   | 2.3  |
| 20  | SACKS, Austin                | 7-0   | 12:53  | 1.8  | 2-6      | .333 | 2-6      | .333 | 0-0     | .000 | 1   | 1    | 2     | 0.3  | 2   | 0  | 1   | 4   | 0   | 0   | 6    | 0.9  |
| Tea | im                           |       |        |      |          |      |          |      |         |      | 29  | 32   | 61    |      |     |    |     | 13  |     |     |      |      |
| Tot | al                           | 18    | 3650   |      | 536-1083 | .495 | 162-396  | .409 | 280-387 | .724 | 219 | 427  | 646   | 35.9 | 299 | 1  | 279 | 204 | 67  | 120 | 1514 | 84.1 |
| Op  | ponents                      | 18    | 3650   |      | 455-1031 | .441 | 111-355  | .313 | 224-305 | .734 | 170 | 364  | 534   | 29.7 | 346 | 8  | 229 | 234 | 62  | 111 | 1245 | 69.2 |

### **Team Statistics**

|                        | BAYLOR   | OPP      |
|------------------------|----------|----------|
| Scoring                | 1514     | 1245     |
| Points per game        | 84.1     | 69.2     |
| Scoring margin         | +14.9    | -        |
| Field goals-att        | 536-1083 | 455-1031 |
| Field goal pct         | .495     | .441     |
| 3 point fg-att         | 162-396  | 111-355  |
| 3-point FG pct         | .409     | .313     |
| 3-pt FG made per game  | 9.0      | 6.2      |
| Free throws-att        | 280-387  | 224-305  |
| Free throw pct         | .724     | .734     |
| F-Throws made per game | 15.6     | 12.4     |
| Rebounds               | 646      | 534      |
| Rebounds per game      | 35.9     | 29.7     |
| Rebounding margin      | +6.2     | -        |
| Assists                | 279      | 229      |
| Assists per game       | 15.5     | 12.7     |
| Turnovers              | 204      | 234      |
| Turnovers per game     | 11.3     | 13.0     |
| Turnover margin        | +1.7     | -        |
| Assist/turnover ratio  | 1.4      | 1.0      |
| Steals                 | 120      | 111      |
| Steals per game        | 6.7      | 6.2      |
| Blocks                 | 67       | 62       |
| Blocks per game        | 3.7      | 3.4      |
| Winning streak         | 0        | -        |
| Home win streak        | 10       | -        |
| Attendance             | 80515    | 27731    |
| Home games-Avg/Game    | 10-8052  | 3-9244   |
| Neutral site-Avg/Game  |          | 5-7662   |

| Team Results | Opponent         |     | Score  | Att.  |
|--------------|------------------|-----|--------|-------|
|              |                  |     |        |       |
| 11/07/2023   | vs Auburn        | W   | 88-82  | 3028  |
| 11/09/2023   | John Brown       | w   | 96-70  | 9414  |
| 11/12/2023   | Gardner-Webb     | w   | 77-62  | 8037  |
| 11/14/2023   | Kansas City      | w   | 99-61  | 7903  |
| 11/22/2023   | vs Oregon St.    | W   | 88-72  | 1873  |
| 11/24/2023   | vs Florida       | W   | 95-91  | 1620  |
| 11/28/2023   | Nicholls         | W   | 108-70 | 7166  |
| 12/02/2023   | Northwestern St. | w   | 91-40  | 8432  |
| 12/05/2023   | Seton Hall       | W   | 78-60  | 8269  |
| 12/16/2023   | vs Michigan St.  | L   | 64-88  | 13277 |
| 12/20/2023   | vs Duke          | L   | 70-78  | 18512 |
| 12/22/2023   | Mississippi Val. | w   | 107-48 | 8794  |
| 01/02/2024   | Cornell          | W   | 98-79  | 7500  |
| 01/06/2024   | at Oklahoma St.  | Wot | 75-70  | 6513  |
| 01/09/2024   | BYU              | W   | 81-72  | 7500  |
| 01/13/2024   | Cincinnati       | W   | 62-59  | 7500  |
| 01/16/2024   | at Kansas St.    | Lot | 64-68  | 10055 |
| 01/20/2024   | at Texas         | L   | 73-75  | 11163 |

### 2023-24 CONFERENCE STATISTICS



# 2023-24 Baylor Men's Basketball Combined Team Statistics In Conference games

### GAME 19 - TCU

# Page 1/1 as of Jan 20, 2024

| Game Records   |         |      |      |         | Score by Periods |     |     |    |     |
|----------------|---------|------|------|---------|------------------|-----|-----|----|-----|
| Record         | Overall | Home | Away | Neutral | Team             | 1st | 2nd | от | тот |
| ALL GAMES      | 3-2     | 2-0  | 1-2  | 0-0     |                  | 163 | 167 | 25 |     |
| CONFERENCE     | 3-2     | 2-0  | 1-2  | 0-0     | Baylor           |     | -   | 25 | 355 |
| NON-CONFERENCE | 0-0     | 0-0  | 0-0  | 0-0     | Opponents        | 161 | 159 | 24 | 344 |

#### **Team Box Score**

| Na  | Player                       |       |        |      | Tota    | l I  | 3-Poir   | nt   | F-Th   | ʻow  |     | Rebo | ounds | 5    |    |    |    |    |     |     |     |      |
|-----|------------------------------|-------|--------|------|---------|------|----------|------|--------|------|-----|------|-------|------|----|----|----|----|-----|-----|-----|------|
| NO. | Player                       | GP-GS | MIN    | AVG  | FG-FGA  | FG%  | 3FG-3FGA | 3FG% | FT-FTA | FT%  | OFF | DEF  | тот   | AVG  | PF | DQ | Α  | то | BLK | STL | PTS | AVG  |
| 13  | LOVE, Langston               | 5-0   | 150:50 | 30.2 | 24-53   | .453 | 10-20    | .500 | 13-16  | .813 | 1   | 13   | 14    | 2.8  | 8  | 0  | 5  | 7  | 2   | 1   | 71  | 14.2 |
| 4   | WALTER, Ja'Kobe              | 5-5   | 166:46 | 33.4 | 20-56   | .357 | 7-28     | .250 | 20-25  | .800 | 7   | 20   | 27    | 5.4  | 11 | 0  | 5  | 4  | 2   | 4   | 67  | 13.4 |
| 11  | BRIDGES, Jalen               | 5-5   | 175:20 | 35.1 | 22-56   | .393 | 9-31     | .290 | 14-15  | .933 | 14  | 16   | 30    | 6.0  | 6  | 0  | 7  | 4  | 2   | 4   | 67  | 13.4 |
| 10  | DENNIS, RayJ                 | 5-5   | 182:38 | 36.5 | 20-55   | .364 | 3-13     | .231 | 5-8    | .625 | 2   | 18   | 20    | 4.0  | 13 | 1  | 33 | 10 | 0   | 6   | 48  | 9.6  |
| 2   | NUNN, Jayden                 | 5-5   | 130:44 | 26.1 | 16-38   | .421 | 4-14     | .286 | 5-10   | .500 | 1   | 13   | 14    | 2.8  | 12 | 0  | 6  | 5  | 0   | 6   | 41  | 8.2  |
| 21  | MISSI, Yves                  | 5-5   | 111:01 | 22.2 | 14-27   | .519 | 0-0      | .000 | 5-14   | .357 | 15  | 11   | 26    | 5.2  | 14 | 0  | 1  | 3  | 2   | 3   | 33  | 6.6  |
| 15  | OJIANWUNA, Josh              | 5-0   | 96:44  | 19.3 | 10-13   | .769 | 0-0      | .000 | 8-10   | .800 | 9   | 7    | 16    | 3.2  | 16 | 0  | 0  | 5  | 1   | 2   | 28  | 5.6  |
| 1   | LITTLE, Miro                 | 5-0   | 18:27  | 3.7  | 0-2     | .000 | 0-1      | .000 | 0-0    | .000 | 1   | 3    | 4     | 0.8  | 2  | 0  | 0  | 2  | 0   | 1   | 0   | 0.0  |
| 23  | TCHAMWA TCHATCHOUA, Jonathan | 1-0   | 02:14  | 2.2  | 0-1     | .000 | 0-0      | .000 | 0-0    | .000 | 0   | 1    | 1     | 1.0  | 0  | 0  | 0  | 0  | 0   | 0   | 0   | 0.0  |
| 33  | LOHNER, Caleb                | 5-0   | 15:16  | 3.1  | 0-2     | .000 | 0-1      | .000 | 0-1    | .000 | 1   | 2    | 3     | 0.6  | 1  | 0  | 1  | 2  | 0   | 0   | 0   | 0.0  |
| Теа | im                           |       |        |      |         |      |          |      |        |      | 11  | 7    | 18    |      |    |    |    | 3  |     |     |     |      |
| Tot | al                           | 5     | 1050   |      | 126-303 | .416 | 33-108   | .306 | 70-99  | .707 | 62  | 111  | 173   | 34.6 | 83 | 1  | 58 | 45 | 9   | 27  | 355 | 71.0 |
| Op  | ponents                      | 5     | 1050   |      | 124-273 | .454 | 33-107   | .308 | 63-85  | .741 | 41  | 120  | 161   | 32.2 | 86 | 3  | 63 | 60 | 15  | 23  | 344 | 68.8 |

|                        | BAYLOR  | OPP     |
|------------------------|---------|---------|
| Scoring                | 355     | 344     |
| Points per game        | 71.0    | 68.8    |
| Scoring margin         | +2.2    | -       |
| Field goals-att        | 126-303 | 124-273 |
| Field goal pct         | .416    | .454    |
| 3 point fg-att         | 33-108  | 33-107  |
| 3-point FG pct         | .306    | .308    |
| 3-pt FG made per game  | 6.6     | 6.6     |
| Free throws-att        | 70-99   | 63-85   |
| Free throw pct         | .707    | .741    |
| F-Throws made per game | 14.0    | 12.6    |
| Rebounds               | 173     | 161     |
| Rebounds per game      | 34.6    | 32.2    |
| Rebounding margin      | +2.4    | -       |
| Assists                | 58      | 63      |
| Assists per game       | 11.6    | 12.6    |
| Turnovers              | 45      | 60      |
| Turnovers per game     | 9.0     | 12.0    |
| Turnover margin        | +3.0    | -       |
| Assist/turnover ratio  | 1.3     | 1.1     |
| Steals                 | 27      | 23      |
| Steals per game        | 5.4     | 4.6     |
| Blocks                 | 9       | 15      |
| Blocks per game        | 1.8     | 3.0     |
| Winning streak         | 0       | -       |
| Home win streak        | 2       | -       |
| Attendance             | 15000   | 27731   |
| Home games-Avg/Game    | 2-7500  | 3-9244  |
| Neutral site-Avg/Game  | -       | 0-0     |

### **Team Results**

| Date       | Opponent        |     | Score | Att.  |
|------------|-----------------|-----|-------|-------|
| 01/06/2024 | at Oklahoma St. | Wot | 75-70 | 6513  |
| 01/09/2024 | BYU             | W   | 81-72 | 7500  |
| 01/13/2024 | Cincinnati      | W   | 62-59 | 7500  |
| 01/16/2024 | at Kansas St.   | Lot | 64-68 | 10055 |
| 01/20/2024 | at Texas        | L   | 73-75 | 11163 |

### GAME 19 - TCU 2023-24 BAYLOR GAME-BY-GAME STATISTICS



### 2023-24 Baylor Men's Basketball Team Game-by-Game All games

### Page 1/1 as of Jan 20, 2024

|                  |            |        |     | Total    |      | 3-Point  | orc  | Free th |      |     | Doh | ounds |      |     |     |     |     |     |      |      |
|------------------|------------|--------|-----|----------|------|----------|------|---------|------|-----|-----|-------|------|-----|-----|-----|-----|-----|------|------|
| •                |            | -      |     |          |      |          |      |         |      |     |     |       |      |     | _   |     |     |     |      |      |
| Opponent         | Date       | Score  |     | FG-FGA   | РСТ  | 3FG-3FGA | РСТ  | FT-FTA  | РСТ  | OFF | DEF | тот   | AVG  | PF  | Α   | то  | BLK | STL | PTS  | AVG  |
| vs Auburn        | 11/07/2023 | 88-82  | W   | 26-60    | .433 | 9-19     | .474 | 27-34   | .794 | 14  | 24  | 38    | 38.0 | 22  | 10  | 15  | 4   | 10  | 88   | 88.0 |
| John Brown       | 11/09/2023 | 96-70  | W   | 41-73    | .562 | 5-23     | .217 | 9-16    | .563 | 21  | 22  | 43    | 40.5 | 8   | 20  | 13  | 6   | 18  | 96   | 92.0 |
| Gardner-Webb     | 11/12/2023 | 77-62  | W   | 26-58    | .448 | 0-9      | .000 | 25-32   | .781 | 15  | 32  | 47    | 42.7 | 16  | 7   | 14  | 7   | 6   | 77   | 87.0 |
| Kansas City      | 11/14/2023 | 99-61  | W   | 31-54    | .574 | 13-23    | .565 | 24-31   | .774 | 14  | 23  | 37    | 41.3 | 15  | 17  | 13  | 4   | 3   | 99   | 90.0 |
| vs Oregon St.    | 11/22/2023 | 88-72  | W   | 33-63    | .524 | 7-18     | .389 | 15-25   | .600 | 10  | 24  | 34    | 39.8 | 20  | 20  | 7   | 3   | 9   | 88   | 89.6 |
| vs Florida       | 11/24/2023 | 95-91  | W   | 30-58    | .517 | 14-25    | .560 | 21-25   | .840 | 11  | 22  | 33    | 38.7 | 21  | 20  | 14  | 4   | 6   | 95   | 90.5 |
| Nicholls         | 11/28/2023 | 108-70 | W   | 38-67    | .567 | 14-23    | .609 | 18-23   | .783 | 14  | 32  | 46    | 39.7 | 11  | 25  | 9   | 3   | 5   | 108  | 93.0 |
| Northwestern St. | 12/02/2023 | 91-40  | W   | 32-60    | .533 | 10-28    | .357 | 17-26   | .654 | 14  | 37  | 51    | 41.1 | 13  | 14  | 9   | 9   | 4   | 91   | 92.8 |
| Seton Hall       | 12/05/2023 | 78-60  | W   | 28-55    | .509 | 10-22    | .455 | 12-15   | .800 | 11  | 20  | 31    | 40.0 | 13  | 17  | 12  | 6   | 5   | 78   | 91.1 |
| vs Michigan St.  | 12/16/2023 | 64-88  | L   | 23-48    | .479 | 6-19     | .316 | 12-19   | .632 | 6   | 14  | 20    | 38.0 | 24  | 13  | 21  | 0   | 8   | 64   | 88.4 |
| vs Duke          | 12/20/2023 | 70-78  | L   | 25-58    | .431 | 8-18     | .444 | 12-16   | .750 | 11  | 19  | 30    | 37.3 | 20  | 10  | 13  | 7   | 3   | 70   | 86.7 |
| Mississippi Val. | 12/22/2023 | 107-48 | W   | 41-61    | .672 | 19-30    | .633 | 6-8     | .750 | 6   | 22  | 28    | 36.5 | 12  | 27  | 9   | 3   | 12  | 107  | 88.4 |
| Cornell          | 01/02/2024 | 98-79  | W   | 36-65    | .554 | 14-31    | .452 | 12-18   | .667 | 10  | 25  | 35    | 36.4 | 21  | 21  | 10  | 2   | 4   | 98   | 89.2 |
| at Oklahoma St.  | 01/06/2024 | 75-70  | Wot | 31-73    | .425 | 2-15     | .133 | 11-14   | .786 | 16  | 24  | 40    | 36.6 | 20  | 8   | 7   | 1   | 9   | 75   | 88.1 |
| BYU              | 01/09/2024 | 81-72  | W   | 25-58    | .431 | 10-23    | .435 | 21-28   | .750 | 8   | 20  | 28    | 36.1 | 15  | 10  | 5   | 1   | 7   | 81   | 87.7 |
| Cincinnati       | 01/13/2024 | 62-59  | W   | 22-48    | .458 | 5-20     | .250 | 13-18   | .722 | 7   | 25  | 32    | 35.8 | 14  | 13  | 12  | 2   | 4   | 62   | 86.1 |
| at Kansas St.    | 01/16/2024 | 64-68  | Lot | 25-76    | .329 | 5-28     | .179 | 9-19    | .474 | 23  | 24  | 47    | 36.5 | 19  | 14  | 11  | 3   | 4   | 64   | 84.8 |
| at Texas         | 01/20/2024 | 73-75  | L   | 23-48    | .479 | 11-22    | .500 | 16-20   | .800 | 8   | 18  | 26    | 35.9 | 15  | 13  | 10  | 2   | 3   | 73   | 84.1 |
| Total            |            | 1514   |     | 536-1083 | .495 | 162-396  | .409 | 280-387 | .724 | 219 | 427 | 646   | 35.9 | 299 | 279 | 204 | 67  | 120 | 1514 | 84.1 |
| Opponents        |            | 1245   |     | 455-1031 | .441 | 111-355  | .313 | 224-305 | .734 | 170 | 364 | 534   | 29.7 | 346 | 229 | 234 | 62  | 111 | 1245 | 69.2 |

### **Baylor Averages**

| Games<br>Played | Points/<br>game | FG Pct | 3FG<br>Pct | FT Pct | Rebounds/<br>game | Assists/<br>game | Turnovers/<br>game | Assist/Turnover<br>ratio | Steals/<br>game | Blocks/<br>game |
|-----------------|-----------------|--------|------------|--------|-------------------|------------------|--------------------|--------------------------|-----------------|-----------------|
| 18              | 84.1            | 49.5   | 40.9       | 72.4   | 35.9              | 15.5             | 11.3               | 1.4                      | 6.7             | 3.7             |

### 2023-24 CATEGORY LEADERS



### 2023-24 Baylor Men's Basketball Category Leaders All games

### Page 1/2 as of Jan 20, 2024

| Poir | nts                          |    |     |       |
|------|------------------------------|----|-----|-------|
| ##   | Player                       | G  | Pts | Pts/G |
| 4    | Walter, Ja'Kobe              | 18 | 274 | 15.2  |
| 10   | Dennis, RayJ                 | 18 | 229 | 12.7  |
| 13   | Love, Langston               | 18 | 208 | 11.6  |
| 11   | Bridges, Jalen               | 18 | 193 | 10.7  |
| 2    | Nunn, Jayden                 | 18 | 176 | 9.8   |
| 21   | Missi, Yves                  | 17 | 161 | 9.5   |
| 15   | Ojianwuna, Josh              | 18 | 95  | 5.3   |
| 12   | Grimes, Dantwan              | 12 | 56  | 4.7   |
| 33   | Lohner, Caleb                | 18 | 47  | 2.6   |
| 1    | Little, Miro                 | 17 | 46  | 2.7   |
| 23   | Tchamwa Tchatchoua, Jonathan | 10 | 23  | 2.3   |
| 20   | Sacks, Austin                | 7  | 6   | 0.9   |

#### **Field Goal Percentage**

| ## | Player                       | FG | Att | Pct  |
|----|------------------------------|----|-----|------|
| 15 | Ojianwuna, Josh              | 38 | 48  | .792 |
| 21 | Missi, Yves                  | 64 | 101 | .634 |
| 12 | Grimes, Dantwan              | 18 | 30  | .600 |
| 33 | Lohner, Caleb                | 19 | 34  | .559 |
| 1  | Little, Miro                 | 14 | 26  | .538 |
| 23 | Tchamwa Tchatchoua, Jonathan | 10 | 20  | .500 |
| 10 | Dennis, RayJ                 | 93 | 188 | .495 |
| 13 | Love, Langston               | 69 | 148 | .466 |
| 11 | Bridges, Jalen               | 67 | 150 | .447 |
| 2  | Nunn, Jayden                 | 57 | 130 | .438 |
| 4  | Walter, Ja'Kobe              | 85 | 202 | .421 |
| 20 | Sacks, Austin                | 2  | 6   | .333 |

#### **3-Point FG Percentage**

| ## | Player                       | 3FG | Att | Pct  |
|----|------------------------------|-----|-----|------|
| 12 | Grimes, Dantwan              | 8   | 12  | .667 |
| 1  | Little, Miro                 | 8   | 16  | .500 |
| 13 | Love, Langston               | 29  | 61  | .475 |
| 23 | Tchamwa Tchatchoua, Jonathan | 3   | 7   | .429 |
| 2  | Nunn, Jayden                 | 21  | 50  | .420 |
| 10 | Dennis, RayJ                 | 19  | 50  | .380 |
| 11 | Bridges, Jalen               | 32  | 85  | .376 |
| 4  | Walter, Ja'Kobe              | 38  | 103 | .369 |
| 33 | Lohner, Caleb                | 2   | 6   | .333 |
| 20 | Sacks, Austin                | 2   | 6   | .333 |

| Free | e Throw Percentage |      |     |      |
|------|--------------------|------|-----|------|
| ##   | Player             | Made | Att | Pct  |
| 11   | Bridges, Jalen     | 27   | 30  | .900 |
| 4    | Walter, Ja'Kobe    | 66   | 78  | .846 |
| 13   | Love, Langston     | 41   | 50  | .820 |
| 12   | Grimes, Dantwan    | 12   | 15  | .800 |
| 1    | Little, Miro       | 10   | 13  | .769 |
| 10   | Dennis, RayJ       | 24   | 34  | .706 |
| 33   | Lohner, Caleb      | 7    | 10  | .700 |
| 2    | Nunn, Jayden       | 41   | 59  | .695 |
| 15   | Ojianwuna, Josh    | 19   | 30  | .633 |
| 21   | Missi, Yves        | 33   | 68  | .485 |

| Sco | ring Average                 |    |     |       |
|-----|------------------------------|----|-----|-------|
| ##  | Player                       | G  | Pts | Pts/G |
| 4   | Walter, Ja'Kobe              | 18 | 274 | 15.2  |
| 10  | Dennis, RayJ                 | 18 | 229 | 12.7  |
| 13  | Love, Langston               | 18 | 208 | 11.6  |
| 11  | Bridges, Jalen               | 18 | 193 | 10.7  |
| 2   | Nunn, Jayden                 | 18 | 176 | 9.8   |
| 21  | Missi, Yves                  | 17 | 161 | 9.5   |
| 15  | Ojianwuna, Josh              | 18 | 95  | 5.3   |
| 12  | Grimes, Dantwan              | 12 | 56  | 4.7   |
| 1   | Little, Miro                 | 17 | 46  | 2.7   |
| 33  | Lohner, Caleb                | 18 | 47  | 2.6   |
| 23  | Tchamwa Tchatchoua, Jonathan | 10 | 23  | 2.3   |
| 20  | Sacks, Austin                | 7  | 6   | 0.9   |

#### **Field Goal Attempts**

| ## | Player          | G  | Att | Att/G |
|----|-----------------|----|-----|-------|
| 4  | Walter, Ja'Kobe | 18 | 202 | 11.2  |
| 10 | Dennis, RayJ    | 18 | 188 | 10.4  |
| 11 | Bridges, Jalen  | 18 | 150 | 8.3   |
| 13 | Love, Langston  | 18 | 148 | 8.2   |
| 2  | Nunn, Jayden    | 18 | 130 | 7.2   |

#### **Field Goals Made**

| ## | Player          | G  | Made | Made/G |
|----|-----------------|----|------|--------|
| 10 | Dennis, RayJ    | 18 | 93   | 5.2    |
| 4  | Walter, Ja'Kobe | 18 | 85   | 4.7    |
| 13 | Love, Langston  | 18 | 69   | 3.8    |
| 11 | Bridges, Jalen  | 18 | 67   | 3.7    |
| 21 | Missi, Yves     | 17 | 64   | 3.8    |

#### **3-Point FG Attempts**

| ## | Player          | G  | Att | Att/G |
|----|-----------------|----|-----|-------|
| 4  | Walter, Ja'Kobe | 18 | 103 | 5.7   |
| 11 | Bridges, Jalen  | 18 | 85  | 4.7   |
| 13 | Love, Langston  | 18 | 61  | 3.4   |
| 10 | Dennis, RayJ    | 18 | 50  | 2.8   |
| 2  | Nunn, Jayden    | 18 | 50  | 2.8   |

#### 3-Point FG Made

| ## | Player          | G  | Made | Made/G |
|----|-----------------|----|------|--------|
| 4  | Walter, Ja'Kobe | 18 | 38   | 2.1    |
| 11 | Bridges, Jalen  | 18 | 32   | 1.8    |
| 13 | Love, Langston  | 18 | 29   | 1.6    |
| 2  | Nunn, Jayden    | 18 | 21   | 1.2    |
| 10 | Dennis, RayJ    | 18 | 19   | 1.1    |

#### Free Throw Attempts

| ## | Player          | G  | Att | Att/G |
|----|-----------------|----|-----|-------|
| 4  | Walter, Ja'Kobe | 18 | 78  | 4.3   |
| 21 | Missi, Yves     | 17 | 68  | 4.0   |
| 2  | Nunn, Jayden    | 18 | 59  | 3.3   |
| 13 | Love, Langston  | 18 | 50  | 2.8   |
| 10 | Dennis, RayJ    | 18 | 34  | 1.9   |

### Free Throws Made

| ## | Player          | G  | Made | Made/G |
|----|-----------------|----|------|--------|
| 4  | Walter, Ja'Kobe | 18 | 66   | 3.7    |
| 13 | Love, Langston  | 18 | 41   | 2.3    |
| 2  | Nunn, Jayden    | 18 | 41   | 2.3    |
| 21 | Missi, Yves     | 17 | 33   | 1.9    |
| 11 | Bridges, Jalen  | 18 | 27   | 1.5    |

### GAME 19 - TCU

### THE LAST TIME ...

| THE LAST | TIME A | BAYLOR | TEAM |
|----------|--------|--------|------|
|----------|--------|--------|------|

| Shot 60 pct from floor<br>Shot loss than 20 pct from floor   |  |
|--|--|
| Shot less than 30 pct from floor<br>Shot 65 pct from 3FG   |  |
| Shot 65 pet from 3FG   |  |
| Shot less than 15 pct from 3FG   |  |
| Shot less than 10 pct from 3FG   |  |
| Nade 15 3-point field goals  |  |
| ailed to make a 3FG  |  |
| Shot 95 pct from FT line   |  |
| Shot 90 pct from FT line   |  |
| Shot less than 40 pct from FT line   |  |
| lad 60 Rebounds  |  |
| lad 55 Rebounds  |  |
| lad 50 Rebounds  |  |
| lad 25 Offensive Rebounds  |  |
| lad 20 Offensive Rebounds  |  |
| lad 40 Defensive Rebounds<br>lad 30 Assists  |  |
| lad 25 Assists   |  |
| lad 25 Assists   |  |
| lad 20 Turnovers   |  |
| lad fewer than 7 Turnovers   |  |
| lad fewer than 6 Turnovers   |  |
| lad fewer than 4 Turnovers   |  |
| lad O Live-Ball Turnovers  |  |
| lad 17 Steals  |  |
| lad 15 Steals  |  |
| lad 12 Blocked Shots   |  |
| lad 10 Blocked Shots   |  |
| lad no Blocked Shots   |  |
| lad two 20-point scorersRayJ D   |  |
| lad two 25-point scorers Jo Lual-Acuil Jr. (31),   |  |
| lad seven double-figure scorers  | -  |
| lad six double-figure scorers  |  |
| lad all five starters score in double figures<br>lad all five starters score 15+ points  |  |
| lad three reserves score in double figures   |  |
| lad no players score in double figures   |  |
| lad no starters score in double figures  |  |
| lad four players score 15+ points  |  |
| lad five players score 15+ points  |  |
| lad four players score 18+ points  | vs. Savannah State (12/17/1  |
| lad four players with 5+ assists   | vs. Savannah State (12/17/1  |
| Had two double-doublesAdam Flagler (21p/   |  |
| Had two double-figure rebounders Jeremy Sochar   |  |
| Scored 50-plus points in first half  |  |
| Scored 50-plus points in first half on road  |  |
| Scored 50-plus points in second half   |  |
| Scored 50-plus points in both halves   |  |
| Scored 60-plus points in first half<br>Scored 60-plus points in second half  |  |
| Scored fewer than 20 points in 1st half  |  |
|  |  |
|  |  |
| •  | vs MVSU (12/22/2)  |
| Never trailed in a game  |  |
| lever trailed in a game<br>Came back from a 20-point deficit   | arolina, trailed 67-42, forced OT at 80-80 (3/19/2   |
| Vever trailed in a game<br>Came back from a 20-point deficitvs. North Ca<br>Dvercame a 20-point deficit to win   | arolina, trailed 67-42, forced OT at 80-80 (3/19/2<br>. vs. Louisville, trailed 32-10, won 66-63 (11/25/1)   |
| lever trailed in a game<br>Came back from a 20-point deficitvs. North Ca<br>Dvercame a 20-point deficit to win<br>Dvercame a 15-pt deficit with less than 10 min left to win                                       | arolina, trailed 67-42, forced OT at 80-80 (3/19/2:<br>. vs. Louisville, trailed 32-10, won 66-63 (11/25/1)<br>  |
| lever trailed in a game<br>came back from a 20-point deficitvs. North Ca<br>lvercame a 20-point deficit to win<br>lvercame a 15-pt deficit with less than 10 min left to win<br>lvercame a 15-point deficit to win | arolina, trailed 67-42, forced OT at 80-80 (3/19/2<br>. vs. Louisville, trailed 32-10, won 66-63 (11/25/1<br>vs. Texas, trailed 55-36, won 84-83 (2/27/1<br>vs. Iowa State, trailed 32-15, won 77-72 (2/23/2 |
| lever trailed in a game<br>ame back from a 20-point deficit  | arolina, trailed 67-42, forced OT at 80-80 (3/19/2:<br>. vs. Louisville, trailed 32-10, won 66-63 (11/25/1)<br>  |
| lever trailed in a game<br>came back from a 20-point deficit   | arolina, trailed 67-42, forced OT at 80-80 (3/19/2:<br>. vs. Louisville, trailed 32-10, won 66-63 (11/25/1)<br>  |
| Vever trailed in a game  | arolina, trailed 67-42, forced OT at 80-80 (3/19/2:<br>. vs. Louisville, trailed 32-10, won 66-63 (11/25/1)<br>  |
| Vever trailed in a game<br>Came back from a 20-point deficit   | arolina, trailed 67-42, forced OT at 80-80 (3/19/2:<br>. vs. Louisville, trailed 32-10, won 66-63 (11/25/14<br>  |
| Never trailed in a game  | arolina, trailed 67-42, forced OT at 80-80 (3/19/2:<br>. vs. Louisville, trailed 32-10, won 66-63 (11/25/14<br>  |
| Vever trailed in a game  | arolina, trailed 67-42, forced OT at 80-80 (3/19/2:<br>. vs. Louisville, trailed 32-10, won 66-63 (11/25/11<br>  |
| Vever trailed in a game  | arolina, trailed 67-42, forced OT at 80-80 (3/19/2:<br>. vs. Louisville, trailed 32-10, won 66-63 (11/25/11<br>  |
| Never trailed in a game<br>Came back from a 20-point deficit   | arolina, trailed 67-42, forced OT at 80-80 (3/19/2:<br>. vs. Louisville, trailed 32-10, won 66-63 (11/25/1/<br>  |
| Never trailed in a game  | arolina, trailed 67-42, forced OT at 80-80 (3/19/2:<br>. vs. Louisville, trailed 32-10, won 66-63 (11/25/14<br>  |

### THE LAST TIME AN OPPOSING PLAYER

| Scored 35 Points    | Brandon Clarke (36) vs. Gonzaga (3/23/19)              |
|---------------------|--|
| Scored 30 Points    |  |
| Had 20 Rebounds     | Jamahl Mosley (20) vs. Colorado [Kansas City] (3/8/01) |
| Had 15 Rebounds     | Armando Bacott (16) vs. North Carolina (3/19/22)       |
| Had 10 Assists      | Marquis Nowell (14) vs. K-State (1/7/23)               |
| Had 8 Turnovers     | Trae Young (8) vs. Oklahoma (2/27/18)                  |
| Had 7 Turnovers     | Cam Carter (7) at Oklahoma (1/22/22)                   |
| Had 8 Blocked Shots |  |
| Had 7 Blocked Shots | doka Azubuike (7) at Kansas (1/11/20)                  |
| Had 5 Steals        |  |
| Had 6 Steals        |  |
|                     | •••••••••••••••••••••••••••••••••••••••                |

#### THE LAST TIME A BAYLOR PLAYER...

| THE LAST TIME A DATLON FLATEN.              | ••   |
|---|--|
| Recorded a Triple-Double (Pts/Reb/Ast)      |  |
|   | Ekpe Udoh (18/17/10) vs. Morgan State (1/6/10)                   |
| Recorded a Double-Double Before Halftime    | King McClure (12p/10r) vs. George Mason (11/24/18)               |
|   | Makai Mason (40) vs. TCU (2/2/19)                                |
|   | LJ Cryer (30) vs. Creighton (3/19/23)                            |
| Scored 30 Points in a Road Game             | Keyonte George (32) at WVU (1/11/23)                             |
| Scored 20 Points in a 1st Half              | King McClure (20) at Oklahoma State (1/14/19)                    |
| Scored 20 Points in a 2nd Half              | RayJ Dennis (22) vs. Florida (11/24/23)                          |
|   | Nuni Omot (30) at Kansas State (3/3/18)                          |
| Scored 25 Points off the Bench              | Terry Maston (26) vs. Mississippi State (3/18/18)                |
| Scored 20 Points off the Bench              | Langston Love (23) vs. Nicholls (11/28/23)                       |
| Made 5+ 3-pointers in a 1st Half            | LJ Cryer (5-7) vs. Kansas (1/23/23)                              |
| Made 6+ 3-pointers in a 1st Half            | King McClure (6-7) 1st half at Oklahoma State (1/14/19)          |
| Made 5+ 3-pointers in a 2nd Half            | Langston Love (5-6) vs. Nicholls (11/28/23)                      |
| Made 7+ 3-pointers in a 2nd Half            | MaCio Teague (7-8) vs. Texas Tech (3/7/21)                       |
| Had 20 Rebounds                             | Jo Lual-Acuil Jr. (20) vs. Savannah State (12/17/17)             |
| Had 15 Rebounds                             | Mark Vital (15) vs. Oklahoma State (3/12/21)                     |
| Had 8+ Offensive Rebounds                   | Mark Vital (8) vs. Gonzaga (4/5/21)                              |
|   |  |
|   | Johnathan Motley (14 in 2nd half) vs. Texas (1/17/17)            |
| Had 10 Rebounds in a Half                   | Mark Vital (11 in 2nd half) vs. Oklahoma State (3/12/21)         |
| Had 13+ Assists                             | Jared Butler (13) at Kansas State (12/19/20)                     |
| Had 12+ Assists                             | Dale Bonner (12) vs. McNeese (11/23/22)                          |
| Had 11+ Assists                             |  |
| Had 10+ Assists and 0 Turnovers Adar        | n Flagler (11 AST/0 TO) vs. Northwestern State (12/28/21)        |
| Had 6 Blocked Shots                         | Freddie Gillespie (6) vs. TCU (2/1/20)                           |
| Had 7 Blocked Shots                         | Jo Lual-Acuil Jr. (7) vs. Oklahoma (2/21/17)                     |
| Had 6 Steals                                | RayJ Dennis (6) vs. John Brown (11/12/23)                        |
| Had 7 Steals                                | Lester Medford (7) vs. Savannah State (11/23/15)                 |
|   | RayJ Dennis (42) at Kansas State (1/16/24)                       |
| Played 45+ Minutes Jo                       | Lual-Acuil Jr. (48) & Manu Lecomte (46) at Texas (2/12/18)       |
|   | James Akinjo (2FG) at Oklahoma State, 66-64 OT (2/21/22)         |
| Made a Game-Winning Shot in Final 10 Second | <b>Is</b> Jo Lual-Acuil Jr. (Dunk) at Texas, 74-73 207 (2/12/18) |
|   | Lester Medford (3FG) at Texas Tech, 63-60 (1/16/16)              |
| Made a Game-Winning FT in Final 10 Seconds. |  |
|   |  |

### THE LAST TIME A BAYLOR OPPONENT...

| Scored 100 Points  | 102 at Kansas (1/2/16)                          |
|--|---|
| Scored 90 Points   |   |
| Scored Fewer than 50 Points at Home                          |   |
| Scored Fewer than 50 Points on the Road                      |   |
| Scored Fewer than 40 Points                                  |   |
| Shot 65 pct from floor                                       |   |
| Shot 60 pct from floor                                       |   |
| Shot less than 25 pct from floor                             |   |
| Shot 55 pct from 3FG   |   |
| Shot less than 15 pct from 3FG                               |   |
| Made 15 3-point field goals                                  |   |
| Shot 95 pct from FT line (min. 10 FTs)                       |   |
| Shot less than 40 pct from FT line                           |   |
| Had 50 Rebounds  | 62 vs. Wake Forest [Anaheim] (11/30/08)         |
| Had fewer than 20 Rebounds                                   |   |
| Had 20 Offensive Rebounds                                    |   |
| Had 25 Assists   |   |
| Had 25 Turnovers   |   |
| Had fewer than 5 Turnovers                                   | 4 at Kansas (2/18/23)                           |
| Had 13 Steals  | 15 vs. Mich. State (12/16/23)                   |
| Had O Steals   | vs. Wisconsin (3/21/21)                         |
| Had 12+ Blocked Shots  |   |
| Had 10+ Blocked Shots  |   |
| Had no Blocked Shots   |   |
| Had two 20-point scorers Gradey Dic                          |   |
| Had three 20-point scorers Abdel Nader (26), Georges Niang ( | 24), Monte Morris (20) vs. Iowa State (2/16/16) |
| Had five double-figure scorers                               |   |
| Had four 15+ point scorers                                   |   |
| Had no double-figure scorers                                 |   |
| Had two double-figure rebounders David McCormack (           |   |
| Scored 50-plus points in 1st half                            |   |
| Scored 50-plus points in 2nd half                            |   |
| Scored 20 points or fewer in 1st half at home                |   |
| Scored 20 points or fewer in 1st half on road                |   |
| Scored 20 points or fewer in 2nd half                        |   |
| Failed to make a 3FG   |   |

### 2023-24 TEAM SUPERLATIVES



# 2023-24 Baylor Men's Basketball Team High/Low Analysis All games

Page 1/4 as of Jan 20, 2024

| Baylor - Game Highs   |      |         |                                  |
|-----------------------|------|---------|----------------------------------|
| POINTS                | 108  |         | Nicholls (11/28/2023)            |
|                       | 107  |         | Mississippi Val. (12/22/2023)    |
|                       | 99   |         | Kansas City (11/14/2023)         |
|                       | 98   |         | Cornell (01/02/2024)             |
|                       | 96   |         | John Brown (11/09/2023)          |
| FIELD GOALS MADE      | 41   |         | Mississippi Val. (12/22/2023)    |
|                       | 41   |         | John Brown (11/09/2023)          |
| FIELD GOAL ATTEMPTS   | 76   |         | at Kansas St. (01/16/2024)       |
|                       | 73   |         | at Oklahoma St. (01/06/2024)     |
|                       | 73   |         | John Brown (11/09/2023)          |
| FIELD GOAL PERCENTAGE | .672 | (41-61) | Mississippi Val. (12/22/2023)    |
|                       | .574 | (31-54) | Kansas City (11/14/2023)         |
| 3 PT FG MADE          | 19   |         | Mississippi Val. (12/22/2023)    |
|                       | 14   |         | Cornell (01/02/2024)             |
|                       | 14   |         | Nicholls (11/28/2023)            |
|                       | 14   |         | vs Florida (N) (11/24/2023)      |
| 3 PT FG ATTEMPTS      | 31   |         | Cornell (01/02/2024)             |
|                       | 30   |         | Mississippi Val. (12/22/2023)    |
| 3 PT FG PERCENTAGE    | .633 | ( )     | Mississippi Val. (12/22/2023)    |
|                       | .609 | (14-23) | Nicholls (11/28/2023)            |
| FREE THROWS MADE      | 27   |         | vs Auburn (N) (11/07/2023)       |
|                       | 25   |         | Gardner-Webb (11/12/2023)        |
| FREE THROW ATTEMPTS   | 34   |         | vs Auburn (N) (11/07/2023)       |
|                       | 32   |         | Gardner-Webb (11/12/2023)        |
| FREE THROW PERCENTAGE | :    |         | vs Florida (N) (11/24/2023)      |
|                       | .800 | (16-20) |                                  |
|                       | .800 | (12-15) | Seton Hall (12/05/2023)          |
| REBOUNDS              | 51   |         | Northwestern St. (12/02/2023)    |
|                       | 47   |         | at Kansas St. (01/16/2024)       |
|                       | 47   |         | Gardner-Webb (11/12/2023)        |
| ASSISTS               | 27   |         | Mississippi Val. (12/22/2023)    |
|                       | 25   |         | Nicholls (11/28/2023)            |
| STEALS                | 18   |         | John Brown (11/09/2023)          |
|                       | 12   |         | Mississippi Val. (12/22/2023)    |
| BLOCKED SHOTS         | 9    |         | Northwestern St. (12/02/2023)    |
|                       | 7    |         | vs Duke (N) (12/20/2023)         |
|                       | 7    |         | Gardner-Webb (11/12/2023)        |
| TURNOVERS             | 21   |         | vs Michigan St. (N) (12/16/2023) |
|                       | 15   |         | vs Auburn (N) (11/07/2023)       |
| FOULS                 | 24   |         | vs Michigan St. (N) (12/16/2023) |
|                       | 22   |         | vs Auburn (N) (11/07/2023)       |



### 2023-24 TEAM SUPERLATIVES



### 2023-24 Baylor Men's Basketball Team High/Low Analysis All games

Page 3/4 as of Jan 20, 2024

| Baylor - Game Lows    |      |         |                                  |
|-----------------------|------|---------|----------------------------------|
| POINTS                | 62   |         | Cincinnati (01/13/2024)          |
|                       | 64   |         | at Kansas St. (01/16/2024)       |
|                       | 64   |         | vs Michigan St. (N) (12/16/2023) |
|                       | 70   |         | vs Duke (N) (12/20/2023)         |
|                       | 73   |         | at Texas (01/20/2024)            |
| FIELD GOALS MADE      | 22   |         | Cincinnati (01/13/2024)          |
|                       | 23   |         | at Texas (01/20/2024)            |
|                       | 23   |         | vs Michigan St. (N) (12/16/2023) |
| FIELD GOAL ATTEMPTS   | 48   |         | at Texas (01/20/2024)            |
|                       | 48   |         | Cincinnati (01/13/2024)          |
|                       | 48   |         | vs Michigan St. (N) (12/16/2023) |
| FIELD GOAL PERCENTAGE | .329 | (25-76) | at Kansas St. (01/16/2024)       |
|                       | .425 | (31-73) | at Oklahoma St. (01/06/2024)     |
| 3 PT FG MADE          | 0    |         | Gardner-Webb (11/12/2023)        |
|                       | 2    |         | at Oklahoma St. (01/06/2024)     |
| 3 PT FG ATTEMPTS      | 9    |         | Gardner-Webb (11/12/2023)        |
|                       | 15   |         | at Oklahoma St. (01/06/2024)     |
| 3 PT FG PERCENTAGE    | .000 | (0-9)   | Gardner-Webb (11/12/2023)        |
|                       | .133 | (2-15)  | at Oklahoma St. (01/06/2024)     |
| FREE THROWS MADE      | 6    |         | Mississippi Val. (12/22/2023)    |
|                       | 9    |         | at Kansas St. (01/16/2024)       |
|                       | 9    |         | John Brown (11/09/2023)          |
| FREE THROW ATTEMPTS   | 8    |         | Mississippi Val. (12/22/2023)    |
|                       | 14   |         | at Oklahoma St. (01/06/2024)     |
| FREE THROW PERCENTAGE | .474 | (9-19)  | at Kansas St. (01/16/2024)       |
|                       | .563 | (9-16)  | John Brown (11/09/2023)          |
| REBOUNDS              | 20   |         | vs Michigan St. (N) (12/16/2023) |
|                       | 26   |         | at Texas (01/20/2024)            |
| ASSISTS               | 7    |         | Gardner-Webb (11/12/2023)        |
|                       | 8    |         | at Oklahoma St. (01/06/2024)     |
| STEALS                | 3    |         | at Texas (01/20/2024)            |
|                       | 3    |         | vs Duke (N) (12/20/2023)         |
|                       | 3    |         | Kansas City (11/14/2023)         |
| BLOCKED SHOTS         | 0    |         | vs Michigan St. (N) (12/16/2023) |
|                       | 1    |         | BYU (01/09/2024)                 |
|                       | 1    |         | at Oklahoma St. (01/06/2024)     |
| TURNOVERS             | 5    |         | BYU (01/09/2024)                 |
|                       | 7    |         | at Oklahoma St. (01/06/2024)     |
|                       | 7    |         | vs Oregon St. (N) (11/22/2023)   |
|                       |      |         | John Brown (11/09/2023)          |
| FOULS                 | 8    |         | John Brown (11/03/2023)          |



### 2023-24 OPPONENT SUPERLATIVES



### 2023-24 Baylor Men's Basketball Team High/Low Analysis All games

Page 2/4 as of Jan 20, 2024

| Opponent - Game Highs |       |         |                                  |
|-----------------------|-------|---------|----------------------------------|
| POINTS                | 91    |         | vs Florida (N) (11/24/2023)      |
|                       | 88    |         | vs Michigan St. (N) (12/16/2023) |
|                       | 82    |         | vs Auburn (N) (11/07/2023)       |
|                       | 79    |         | Cornell (01/02/2024)             |
|                       | 78    |         | vs Duke (N) (12/20/2023)         |
| FIELD GOALS MADE      | 31    |         | vs Michigan St. (N) (12/16/2023) |
|                       | 31    |         | vs Florida (N) (11/24/2023)      |
| FIELD GOAL ATTEMPTS   | 69    |         | vs Florida (N) (11/24/2023)      |
|                       | 67    |         | Gardner-Webb (11/12/2023)        |
| FIELD GOAL PERCENTAGE | .633  | (31-49) | vs Michigan St. (N) (12/16/2023) |
|                       | .519  | (27-52) | at Texas (01/20/2024)            |
| 3 PT FG MADE          | 10    |         | John Brown (11/09/2023)          |
|                       | 9     |         | at Texas (01/20/2024)            |
|                       | 9     |         | BYU (01/09/2024)                 |
|                       | 9     |         | vs Auburn (N) (11/07/2023)       |
| 3 PT FG ATTEMPTS      | 26    |         | vs Florida (N) (11/24/2023)      |
|                       | 26    |         | John Brown (11/09/2023)          |
| 3 PT FG PERCENTAGE    | .667  | (8-12)  | vs Michigan St. (N) (12/16/2023) |
|                       | .474  | (9-19)  | at Texas (01/20/2024)            |
|                       | .474  | (9-19)  | vs Auburn (N) (11/07/2023)       |
| FREE THROWS MADE      | 24    |         | vs Duke (N) (12/20/2023)         |
|                       | 21    |         | vs Florida (N) (11/24/2023)      |
| FREE THROW ATTEMPTS   | 29    |         | vs Duke (N) (12/20/2023)         |
|                       | 28    |         | vs Michigan St. (N) (12/16/2023) |
| FREE THROW PERCENTAGE | 1.000 | (2-2)   | John Brown (11/09/2023)          |
|                       | .933  | (14-15) | Nicholls (11/28/2023)            |
| REBOUNDS              | 40    |         | at Kansas St. (01/16/2024)       |
|                       | 38    |         | vs Florida (N) (11/24/2023)      |
|                       | 38    |         | vs Auburn (N) (11/07/2023)       |
| ASSISTS               | 18    |         | vs Michigan St. (N) (12/16/2023) |
|                       | 18    |         | vs Auburn (N) (11/07/2023)       |
| STEALS                | 15    |         | vs Michigan St. (N) (12/16/2023) |
|                       | 9     |         | vs Florida (N) (11/24/2023)      |
| BLOCKED SHOTS         | 10    |         | vs Auburn (N) (11/07/2023)       |
|                       | 6     |         | at Oklahoma St. (01/06/2024)     |
|                       | 6     |         | vs Michigan St. (N) (12/16/2023) |
|                       | 6     |         | vs Florida (N) (11/24/2023)      |
| TURNOVERS             | 20    |         | Mississippi Val. (12/22/2023)    |
|                       | 20    |         | John Brown (11/09/2023)          |
| FOULS                 | 32    |         | vs Auburn (N) (11/07/2023)       |
|                       | 25    |         | Kansas City (11/14/2023)         |



### 2023-24 OPPONENT SUPERLATIVES



### 2023-24 Baylor Men's Basketball Team High/Low Analysis All games

Page 4/4 as of Jan 20, 2024

| Opponent - Game Lows  |      |         |                                  |
|-----------------------|------|---------|----------------------------------|
| POINTS                | 40   |         | Northwestern St. (12/02/2023)    |
|                       | 48   |         | Mississippi Val. (12/22/2023)    |
|                       | 59   |         | Cincinnati (01/13/2024)          |
|                       | 60   |         | Seton Hall (12/05/2023)          |
|                       | 61   |         | Kansas City (11/14/2023)         |
| FIELD GOALS MADE      | 14   |         | Northwestern St. (12/02/2023)    |
|                       | 20   |         | Mississippi Val. (12/22/2023)    |
| FIELD GOAL ATTEMPTS   | 48   |         | Mississippi Val. (12/22/2023)    |
|                       | 49   |         | vs Michigan St. (N) (12/16/2023) |
| FIELD GOAL PERCENTAGE | .250 | (14-56) | Northwestern St. (12/02/2023)    |
|                       | .373 | (25-67) | Gardner-Webb (11/12/2023)        |
| 3 PT FG MADE          | 2    |         | Gardner-Webb (11/12/2023)        |
|                       | 4    |         | Cincinnati (01/13/2024)          |
|                       | 4    |         | at Oklahoma St. (01/06/2024)     |
|                       | 4    |         | Mississippi Val. (12/22/2023)    |
|                       | 4    |         | vs Duke (N) (12/20/2023)         |
|                       | 4    |         | Seton Hall (12/05/2023)          |
|                       | 4    |         | vs Oregon St. (N) (11/22/2023)   |
|                       | 4    |         | Kansas City (11/14/2023)         |
| 3 PT FG ATTEMPTS      | 12   |         | Mississippi Val. (12/22/2023)    |
|                       | 12   |         | vs Duke (N) (12/20/2023)         |
|                       | 12   |         | vs Michigan St. (N) (12/16/2023) |
| 3 PT FG PERCENTAGE    | .118 | (2-17)  | Gardner-Webb (11/12/2023)        |
|                       | .174 | (4-23)  | Kansas City (11/14/2023)         |
| FREE THROWS MADE      | 2    |         | John Brown (11/09/2023)          |
|                       | 4    |         | Mississippi Val. (12/22/2023)    |
| FREE THROW ATTEMPTS   | 2    |         | John Brown (11/09/2023)          |
|                       | 8    |         | Mississippi Val. (12/22/2023)    |
| FREE THROW PERCENTAGE | .500 | (4-8)   | Mississippi Val. (12/22/2023)    |
|                       | .583 | (7-12)  | Cincinnati (01/13/2024)          |
|                       | .583 | (7-12)  | Northwestern St. (12/02/2023)    |
| REBOUNDS              | 20   |         | Mississippi Val. (12/22/2023)    |
|                       | 22   |         | Northwestern St. (12/02/2023)    |
| ASSISTS               | 7    |         | Mississippi Val. (12/22/2023)    |
|                       | 7    |         | Nicholls (11/28/2023)            |
| STEALS                | 2    |         | at Oklahoma St. (01/06/2024)     |
|                       | 2    |         | vs Oregon St. (N) (11/22/2023)   |
| BLOCKED SHOTS         | 0    |         | Cornell (01/02/2024)             |
|                       | 0    |         | Mississippi Val. (12/22/2023)    |
|                       | 0    |         | vs Duke (N) (12/20/2023)         |
| TURNOVERS             | 7    |         | at Texas (01/20/2024)            |
|                       | 8    |         | vs Duke (N) (12/20/2023)         |
| FOULS                 | 11   |         | Mississippi Val. (12/22/2023)    |
|                       | 13   |         | vs Duke (N) (12/20/2023)         |



### 2023-24 BAYLOR INDIVIDUAL SUPERLATIVES



### 2023-24 Baylor Men's Basketball Player Highs Analysis All games

Page 1/4 as of Jan 20, 2024

| Baylor - Individual Game Highs     |   |   |  |
|------------------------------------|---|---|--|
| POINTS                             | 28  |   | Ja'Kobe Walter vs Auburn (N) (11/07/2023)  |
|                                    | 26  |   | Ja'Kobe Walter vs Mississippi Val. (12/22/2023)  |
|                                    | 25  |   | Jalen Bridges vs BYU (01/09/2024)  |
|                                    | 25  |   | Jayden Nunn vs Kansas City (11/14/2023)  |
|                                    | 24  |   | RayJ Dennis vs Florida (N) (11/24/2023)  |
|                                    | 24  |   | Ja'Kobe Walter vs Oregon St. (N) (11/22/2023)  |
| FIELD GOALS MADE                   | 10  |   | Ray] Dennis vs Florida (N) (11/24/2023)  |
|                                    | 9   |   | Ja'Kobe Walter vs Cornell (01/02/2024)   |
|                                    | 9   |   | Ja'Kobe Walter vs Mississippi Val. (12/22/2023)  |
| FIELD GOAL ATTEMPTS                | 20  |   | RayJ Dennis at Oklahoma St. (01/06/2024)   |
|                                    | 19  |   | Ja'Kobe Walter vs Cornell (01/02/2024)   |
| EIELD COAL DEDCENTACE (min 5 mode) | 1.000   | (0.0)   | Yves Missi vs Cornell (01/02/2024)   |
| FIELD GOAL PERCENTAGE (min 5 made) | .889  | (8-8)   | :  |
|                                    |   | (8-9)   | Jayden Nunn vs Kansas City (11/14/2023)  |
| 3 PT FG MADE                       | 5   |   | Jalen Bridges at Texas (01/20/2024)  |
|                                    | 5   |   | Ja'Kobe Walter vs Mississippi Val. (12/22/2023)  |
|                                    | 5   |   | Langston Love vs Nicholls (11/28/2023)   |
|                                    | 5   |   | Jalen Bridges vs Florida (N) (11/24/2023)  |
| 3 PT FG ATTEMPTS                   | 9   |   | Jalen Bridges at Texas (01/20/2024)  |
|                                    | 9   |   | Ja'Kobe Walter vs Cornell (01/02/2024)   |
|                                    | 9   |   | Ja'Kobe Walter vs Mississippi Val. (12/22/2023)  |
| 3 PT FG PERCENTAGE (min 2 made)    | 1.000   | (4-4)   | Jayden Nunn vs Mississippi Val. (12/22/2023)   |
|                                    | 1.000   | (3-3)   | Langston Love vs Mississippi Val. (12/22/2023)   |
|                                    | 1.000   | (3-3)   | Dantwan Grimes vs Northwestern St. (12/02/2023)  |
|                                    | 1.000   | (2-2)   | Dantwan Grimes vs Mississippi Val. (12/22/2023)  |
|                                    | 1.000   | (2-2)   | Caleb Lohner vs Nicholls (11/28/2023)  |
| FREE THROWS MADE                   | 10  |   | Ja'Kobe Walter vs Auburn (N) (11/07/2023)  |
|                                    | 9   |   | Ja'Kobe Walter at Texas (01/20/2024)   |
| FREE THROW ATTEMPTS                | 11  |   | Ja'Kobe Walter at Texas (01/20/2024)   |
|                                    | 10  |   | Ja'Kobe Walter vs Auburn (N) (11/07/2023)  |
| FREE THROW PERCENTAGE (min 3 made) | 1.000   | (10-10)   | Ja'Kobe Walter vs Auburn (N) (11/07/2023)  |
|                                    | 1.000   | (7-7)   | Ja'Kobe Walter vs Kansas City (11/14/2023)   |
|                                    | 1.000   | (6-6)   | Jalen Bridges vs Florida (N) (11/24/2023)  |
|                                    | 1.000   | (6-6)   | Ja'Kobe Walter vs Oregon St. (N) (11/22/2023)  |
|                                    | 1.000   | / \   |  |
|                                    | 1.000   | (5-5)   | Jayden Nunn vs Kansas City (11/14/2023)  |
|                                    |   | (5-5)<br>(4-4)  | Langston Love vs BYU (01/09/2024)  |
|                                    | 1.000   |   |  |
|                                    | 1.000<br>1.000  | (4-4)   | Langston Love vs BYU (01/09/2024)  |
|                                    | 1.000<br>1.000<br>1.000   | (4-4)<br>(4-4)  | Langston Love vs BYU (01/09/2024)<br>Josh Ojianwuna vs BYU (01/09/2024)  |
|                                    | 1.000<br>1.000<br>1.000<br>1.000  | (4-4)<br>(4-4)<br>(4-4)   | Langston Love vs BYU (01/09/2024)<br>Josh Ojianwuna vs BYU (01/09/2024)<br>RayJ Dennis vs Cornell (01/02/2024)   |
|                                    | 1.000<br>1.000<br>1.000<br>1.000<br>1.000   | (4-4)<br>(4-4)<br>(4-4)<br>(4-4)  | Langston Love vs BYU (01/09/2024)<br>Josh Ojianwuna vs BYU (01/09/2024)<br>RayJ Dennis vs Cornell (01/02/2024)<br>Jayden Nunn vs Duke (N) (12/20/2023)   |
|                                    | 1.000<br>1.000<br>1.000<br>1.000<br>1.000<br>1.000  | (4-4)<br>(4-4)<br>(4-4)<br>(4-4)<br>(4-4)                                     | Langston Love vs BYU (01/09/2024)<br>Josh Ojianwuna vs BYU (01/09/2024)<br>RayJ Dennis vs Cornell (01/02/2024)<br>Jayden Nunn vs Duke (N) (12/20/2023)<br>RayJ Dennis vs Seton Hall (12/05/2023)   |
|                                    | 1.000<br>1.000<br>1.000<br>1.000<br>1.000<br>1.000<br>1.000   | (4-4)<br>(4-4)<br>(4-4)<br>(4-4)<br>(4-4)<br>(4-4)                            | Langston Love vs BYU (01/09/2024)<br>Josh Ojianwuna vs BYU (01/09/2024)<br>RayJ Dennis vs Cornell (01/02/2024)<br>Jayden Nunn vs Duke (N) (12/20/2023)<br>RayJ Dennis vs Seton Hall (12/05/2023)<br>Jalen Bridges vs Kansas City (11/14/2023)  |
|                                    | 1.000<br>1.000<br>1.000<br>1.000<br>1.000<br>1.000<br>1.000   | (4-4)<br>(4-4)<br>(4-4)<br>(4-4)<br>(4-4)<br>(3-3)                            | Langston Love vs BYU (01/09/2024)<br>Josh Ojianwuna vs BYU (01/09/2024)<br>RayJ Dennis vs Cornell (01/02/2024)<br>Jayden Nunn vs Duke (N) (12/20/2023)<br>RayJ Dennis vs Seton Hall (12/05/2023)<br>Jalen Bridges vs Kansas City (11/14/2023)<br>Jayden Nunn at Texas (01/20/2024)   |
|                                    | 1.000<br>1.000<br>1.000<br>1.000<br>1.000<br>1.000<br>1.000<br>1.000  | (4-4)<br>(4-4)<br>(4-4)<br>(4-4)<br>(4-4)<br>(4-4)<br>(3-3)<br>(3-3)          | Langston Love vs BYU (01/09/2024)<br>Josh Ojianwuna vs BYU (01/09/2024)<br>RayJ Dennis vs Cornell (01/02/2024)<br>Jayden Nunn vs Duke (N) (12/20/2023)<br>RayJ Dennis vs Seton Hall (12/05/2023)<br>Jalen Bridges vs Kansas City (11/14/2023)<br>Jayden Nunn at Texas (01/20/2024)<br>Yves Missi vs Duke (N) (12/20/2023)  |
| REBOUNDS                           | 1.000<br>1.000<br>1.000<br>1.000<br>1.000<br>1.000<br>1.000<br>1.000<br>1.000   | (4-4)<br>(4-4)<br>(4-4)<br>(4-4)<br>(4-4)<br>(4-4)<br>(3-3)<br>(3-3)<br>(3-3) | Langston Love vs BYU (01/09/2024)<br>Josh Ojianwuna vs BYU (01/09/2024)<br>RayJ Dennis vs Cornell (01/02/2024)<br>Jayden Nunn vs Duke (N) (12/20/2023)<br>RayJ Dennis vs Seton Hall (12/05/2023)<br>Jalen Bridges vs Kansas City (11/14/2023)<br>Jayden Nunn at Texas (01/20/2024)<br>Yves Missi vs Duke (N) (12/20/2023)<br>Ja'Kobe Walter vs Michigan St. (N) (12/16/2023)   |
| REBOUNDS                           | 1.000<br>1.000<br>1.000<br>1.000<br>1.000<br>1.000<br>1.000<br>1.000<br>1.000<br>1.000  | (4-4)<br>(4-4)<br>(4-4)<br>(4-4)<br>(4-4)<br>(4-4)<br>(3-3)<br>(3-3)<br>(3-3) | Langston Love vs BYU (01/09/2024)<br>Josh Ojianwuna vs BYU (01/09/2024)<br>RayJ Dennis vs Cornell (01/02/2024)<br>Jayden Nunn vs Duke (N) (12/20/2023)<br>RayJ Dennis vs Seton Hall (12/05/2023)<br>Jalen Bridges vs Kansas City (11/14/2023)<br>Jayden Nunn at Texas (01/20/2024)<br>Yves Missi vs Duke (N) (12/20/2023)<br>Ja'Kobe Walter vs Michigan St. (N) (12/16/2023)<br>Ja'Kobe Walter vs Seton Hall (12/05/2023)  |
| REBOUNDS                           | 1.000<br>1.000<br>1.000<br>1.000<br>1.000<br>1.000<br>1.000<br>1.000<br>1.000<br>1.000<br>1.000   | (4-4)<br>(4-4)<br>(4-4)<br>(4-4)<br>(4-4)<br>(4-4)<br>(3-3)<br>(3-3)<br>(3-3) | Langston Love vs BYU (01/09/2024)<br>Josh Ojianwuna vs BYU (01/09/2024)<br>RayJ Dennis vs Cornell (01/02/2024)<br>Jayden Nunn vs Duke (N) (12/20/2023)<br>RayJ Dennis vs Seton Hall (12/05/2023)<br>Jalen Bridges vs Kansas City (11/14/2023)<br>Jayden Nunn at Texas (01/20/2024)<br>Yves Missi vs Duke (N) (12/20/2023)<br>Ja'Kobe Walter vs Michigan St. (N) (12/16/2023)<br>Ja'Kobe Walter vs Seton Hall (12/05/2023)<br>Yves Missi vs Oregon St. (N) (11/22/2023)   |
|                                    | 1.000<br>1.000<br>1.000<br>1.000<br>1.000<br>1.000<br>1.000<br>1.000<br>1.000<br>1.000<br>1.000   | (4-4)<br>(4-4)<br>(4-4)<br>(4-4)<br>(4-4)<br>(4-4)<br>(3-3)<br>(3-3)<br>(3-3) | Langston Love vs BYU (01/09/2024)<br>Josh Ojianwuna vs BYU (01/09/2024)<br>RayJ Dennis vs Cornell (01/02/2024)<br>Jayden Nunn vs Duke (N) (12/20/2023)<br>RayJ Dennis vs Seton Hall (12/05/2023)<br>Jalen Bridges vs Kansas City (11/14/2023)<br>Jayden Nunn at Texas (01/20/2024)<br>Yves Missi vs Duke (N) (12/20/2023)<br>Ja'Kobe Walter vs Michigan St. (N) (12/16/2023)<br>Ja'Kobe Walter vs Seton Hall (12/05/2023)<br>Yves Missi vs Oregon St. (N) (11/22/2023)<br>Yves Missi at Kansas St. (01/16/2024)  |
|                                    | 1.000<br>1.000<br>1.000<br>1.000<br>1.000<br>1.000<br>1.000<br>1.000<br>1.000<br>1.000<br>1.000<br>1.000  | (4-4)<br>(4-4)<br>(4-4)<br>(4-4)<br>(4-4)<br>(4-4)<br>(3-3)<br>(3-3)<br>(3-3) | Langston Love vs BYU (01/09/2024)<br>Josh Ojianwuna vs BYU (01/09/2024)<br>RayJ Dennis vs Cornell (01/02/2024)<br>Jayden Nunn vs Duke (N) (12/20/2023)<br>RayJ Dennis vs Seton Hall (12/05/2023)<br>Jalen Bridges vs Kansas City (11/14/2023)<br>Jayden Nunn at Texas (01/20/2024)<br>Yves Missi vs Duke (N) (12/20/2023)<br>Ja'Kobe Walter vs Michigan St. (N) (12/16/2023)<br>Ja'Kobe Walter vs Seton Hall (12/05/2023)<br>Yves Missi vs Oregon St. (N) (11/22/2023)<br>Yves Missi at Kansas St. (01/16/2024)<br>RayJ Dennis vs Nicholls (11/28/2023)  |
| ASSISTS                            | 1.000<br>1.000<br>1.000<br>1.000<br>1.000<br>1.000<br>1.000<br>1.000<br>1.000<br>1.000<br>1.000<br>1.000<br>9   | (4-4)<br>(4-4)<br>(4-4)<br>(4-4)<br>(4-4)<br>(4-4)<br>(3-3)<br>(3-3)<br>(3-3) | Langston Love vs BYU (01/09/2024)<br>Josh Ojianwuna vs BYU (01/09/2024)<br>RayJ Dennis vs Cornell (01/02/2024)<br>Jayden Nunn vs Duke (N) (12/20/2023)<br>RayJ Dennis vs Seton Hall (12/05/2023)<br>Jalen Bridges vs Kansas City (11/14/2023)<br>Jayden Nunn at Texas (01/20/2024)<br>Yves Missi vs Duke (N) (12/20/2023)<br>Ja'Kobe Walter vs Michigan St. (N) (12/16/2023)<br>Ja'Kobe Walter vs Seton Hall (12/05/2023)<br>Yves Missi vs Oregon St. (N) (11/22/2023)<br>Yves Missi at Kansas St. (01/16/2024)<br>RayJ Dennis vs Nicholls (11/28/2023)<br>RayJ Dennis vs Cincinnati (01/13/2024)  |
| ASSISTS                            | 1.000<br>1.000<br>1.000<br>1.000<br>1.000<br>1.000<br>1.000<br>1.000<br>1.000<br>1.000<br>1.000<br>1.000<br>1.000<br>1.000<br>1.000<br>6              | (4-4)<br>(4-4)<br>(4-4)<br>(4-4)<br>(4-4)<br>(4-4)<br>(3-3)<br>(3-3)<br>(3-3) | Langston Love vs BYU (01/09/2024)<br>Josh Ojianwuna vs BYU (01/09/2024)<br>RayJ Dennis vs Cornell (01/02/2024)<br>Jayden Nunn vs Duke (N) (12/20/2023)<br>RayJ Dennis vs Seton Hall (12/05/2023)<br>Jalen Bridges vs Kansas City (11/14/2023)<br>Jayden Nunn at Texas (01/20/2024)<br>Yves Missi vs Duke (N) (12/20/2023)<br>Ja'Kobe Walter vs Michigan St. (N) (12/16/2023)<br>Ja'Kobe Walter vs Seton Hall (12/05/2023)<br>Yves Missi vs Oregon St. (N) (11/22/2023)<br>Yves Missi at Kansas St. (01/16/2024)<br>RayJ Dennis vs Nicholls (11/28/2023)<br>RayJ Dennis vs Cincinnati (01/13/2024)<br>RayJ Dennis vs John Brown (11/09/2023)  |
| ASSISTS                            | 1.000<br>1.000<br>1.000<br>1.000<br>1.000<br>1.000<br>1.000<br>1.000<br>1.000<br>1.000<br>1.000<br>1.000<br>1.000<br>1.000<br>1.000<br>1.000          | (4-4)<br>(4-4)<br>(4-4)<br>(4-4)<br>(4-4)<br>(4-4)<br>(3-3)<br>(3-3)<br>(3-3) | Langston Love vs BYU (01/09/2024)<br>Josh Ojianwuna vs BYU (01/09/2024)<br>RayJ Dennis vs Cornell (01/02/2024)<br>Jayden Nunn vs Duke (N) (12/20/2023)<br>RayJ Dennis vs Seton Hall (12/05/2023)<br>Jalen Bridges vs Kansas City (11/14/2023)<br>Jayden Nunn at Texas (01/20/2024)<br>Yves Missi vs Duke (N) (12/20/2023)<br>Ja'Kobe Walter vs Michigan St. (N) (12/16/2023)<br>Ja'Kobe Walter vs Seton Hall (12/05/2023)<br>Yves Missi vs Oregon St. (N) (11/22/2023)<br>Yves Missi at Kansas St. (01/16/2024)<br>RayJ Dennis vs Nicholls (11/28/2023)<br>RayJ Dennis vs Cincinnati (01/13/2024)<br>RayJ Dennis vs John Brown (11/09/2023)<br>Jayden Nunn vs Mississippi Val. (12/22/2023)<br>Ja'Kobe Walter vs Northwestern St. (12/02/2023)   |
| ASSISTS                            | 1.000<br>1.000<br>1.000<br>1.000<br>1.000<br>1.000<br>1.000<br>1.000<br>1.000<br>1.000<br>1.000<br>1.000<br>1.000<br>1.000<br>1.000<br>1.000          | (4-4)<br>(4-4)<br>(4-4)<br>(4-4)<br>(4-4)<br>(4-4)<br>(3-3)<br>(3-3)<br>(3-3) | Langston Love vs BYU (01/09/2024)<br>Josh Ojianwuna vs BYU (01/09/2024)<br>RayJ Dennis vs Cornell (01/02/2024)<br>Jayden Nunn vs Duke (N) (12/20/2023)<br>RayJ Dennis vs Seton Hall (12/05/2023)<br>Jalen Bridges vs Kansas City (11/14/2023)<br>Jayden Nunn at Texas (01/20/2024)<br>Yves Missi vs Duke (N) (12/20/2023)<br>Ja'Kobe Walter vs Michigan St. (N) (12/16/2023)<br>Ja'Kobe Walter vs Seton Hall (12/05/2023)<br>Yves Missi vs Oregon St. (N) (11/22/2023)<br>Yves Missi at Kansas St. (01/16/2024)<br>RayJ Dennis vs Nicholls (11/28/2023)<br>RayJ Dennis vs Oregon St. (N) (11/3/2024)<br>RayJ Dennis vs John Brown (11/09/2023)<br>Jayden Nunn vs Mississippi Val. (12/22/2023)<br>Ja'Kobe Walter vs Oregon St. (N) (11/22/2023)<br>Ja'Kobe Walter vs Oregon St. (N) (11/22/2023)   |
| ASSISTS STEALS                     | 1.000<br>1.000<br>1.000<br>1.000<br>1.000<br>1.000<br>1.000<br>1.000<br>1.000<br>1.000<br>1.000<br>1.000<br>1.000<br>1.000<br>1.000<br>1.000<br>1.000 | (4-4)<br>(4-4)<br>(4-4)<br>(4-4)<br>(4-4)<br>(3-3)<br>(3-3)<br>(3-3)<br>(3-3) | Langston Love vs BYU (01/09/2024)<br>Josh Ojianwuna vs BYU (01/09/2024)<br>RayJ Dennis vs Cornell (01/02/2024)<br>Jayden Nunn vs Duke (N) (12/20/2023)<br>RayJ Dennis vs Seton Hall (12/05/2023)<br>Jalen Bridges vs Kansas City (11/14/2023)<br>Jayden Nunn at Texas (01/20/2024)<br>Yves Missi vs Duke (N) (12/20/2023)<br>Ja'Kobe Walter vs Michigan St. (N) (12/16/2023)<br>Ja'Kobe Walter vs Seton Hall (12/05/2023)<br>Yves Missi vs Oregon St. (N) (11/22/2023)<br>Yves Missi at Kansas St. (01/16/2024)<br>RayJ Dennis vs Nicholls (11/28/2023)<br>RayJ Dennis vs Oregon St. (N) (11/3/2024)<br>RayJ Dennis vs John Brown (11/09/2023)<br>Ja'Kobe Walter vs Oregon St. (N) (11/22/2023)<br>Ja'Kobe Walter vs Oregon St. (N) (11/22/2023)<br>Jayden Nunn vs Mississippi Val. (12/22/2023)<br>Ja'Kobe Walter vs Oregon St. (N) (11/22/2023)<br>Ja'Kobe Walter vs Oregon St. (N) (11/22/2023)<br>Ja'Kobe Walter vs Oregon St. (N) (11/22/2023)<br>Ja'Kobe Walter vs Oregon St. (N) (11/22/2023)<br>Jayden Nunn vs John Brown (11/09/2023) |
| ASSISTS                            | 1.000<br>1.000<br>1.000<br>1.000<br>1.000<br>1.000<br>1.000<br>1.000<br>1.000<br>1.000<br>1.000<br>1.000<br>1.000<br>1.000<br>1.000<br>1.000<br>1.000 | (4-4)<br>(4-4)<br>(4-4)<br>(4-4)<br>(4-4)<br>(3-3)<br>(3-3)<br>(3-3)<br>(3-3) | Langston Love vs BYU (01/09/2024)<br>Josh Ojianwuna vs BYU (01/09/2024)<br>RayJ Dennis vs Cornell (01/02/2024)<br>Jayden Nunn vs Duke (N) (12/20/2023)<br>RayJ Dennis vs Seton Hall (12/05/2023)<br>Jalen Bridges vs Kansas City (11/14/2023)<br>Jayden Nunn at Texas (01/20/2024)<br>Yves Missi vs Duke (N) (12/20/2023)<br>Ja'Kobe Walter vs Michigan St. (N) (12/16/2023)<br>Ja'Kobe Walter vs Seton Hall (12/05/2023)<br>Yves Missi vs Oregon St. (N) (11/22/2023)<br>Yves Missi at Kansas St. (01/16/2024)<br>RayJ Dennis vs Nicholls (11/28/2023)<br>RayJ Dennis vs Cincinnati (01/13/2024)<br>RayJ Dennis vs John Brown (11/09/2023)<br>Jayden Nunn vs Mississippi Val. (12/22/2023)<br>Ja'Kobe Walter vs Northwestern St. (12/02/2023)<br>Ja'Kobe Walter vs Oregon St. (N) (11/22/2023)  |



### 2023-24 BAYLOR OPPONENT INDIVIDUAL SUPERLATIVES



### 2023-24 Baylor Men's Basketball Player Highs Analysis All games

Page 3/4 as of Jan 20, 2024

| Opponent - Individual Game Highs       |       |       |  |
|--|-------|-------|--|
| POINTS                                 | 25    |       | Tyson Walker vs Michigan St. (N) (12/16/2023)      |
|  | 25    |       | Riley Kugel vs Florida (N) (11/24/2023)            |
|  | 24    |       | Dan Skillings Jr. vs Cincinnati (01/13/2024)       |
|  | 21    |       | Tyrese Hunter at Texas (01/20/2024)                |
|  | 21    |       | Jared McCain vs Duke (N) (12/20/2023)              |
| FIELD GOALS MADE                       | 10    |       | Riley Kugel vs Florida (N) (11/24/2023)            |
|  | 9     |       | Dan Skillings Jr. vs Cincinnati (01/13/2024)       |
|  | 9     |       | Tyson Walker vs Michigan St. (N) (12/16/2023)      |
| FIELD GOAL ATTEMPTS                    | 20    |       | Riley Kugel vs Florida (N) (11/24/2023)            |
| TILLD GOAL ATTEMPTS                    | 16    |       | Bryce Thompson at Oklahoma St. (01/06/2024)        |
|  | 16    |       | Rayquan Brown vs Mississippi Val. (12/22/2023)     |
|  | 16    |       |  |
| FIELD COAL DERCENTACE (min E mode)     |       | (77)  | Tyson Walker vs Michigan St. (N) (12/16/2023)      |
| FIELD GOAL PERCENTAGE (min 5 made)     | 1.000 | (7-7) | Brandon Garrison at Oklahoma St. (01/06/2024)      |
|  | 1.000 | (7-7) | Malachi Reeves vs John Brown (11/09/2023)          |
| 3 PT FG MADE                           | 5     |       | Drew Miller vs John Brown (11/09/2023)             |
|  | 4     |       | Tyrese Hunter at Texas (01/20/2024)                |
|  | 4     |       | Dan Skillings Jr. vs Cincinnati (01/13/2024)       |
|  | 4     |       | Tyson Walker vs Michigan St. (N) (12/16/2023)      |
|  | 4     |       | Riley Kugel vs Florida (N) (11/24/2023)            |
|  | 4     |       | Aden Holloway vs Auburn (N) (11/07/2023)           |
| 3 PT FG ATTEMPTS                       | 10    |       | Drew Miller vs John Brown (11/09/2023)             |
|  | 9     |       | Cliff Davis vs Northwestern St. (12/02/2023)       |
| 3 PT FG PERCENTAGE (min 2 made)        | 1.000 | (4-4) | Tyson Walker vs Michigan St. (N) (12/16/2023)      |
|  | 1.000 | (3-3) | Reginald Reynolds vs Mississippi Val. (12/22/2023) |
|  | 1.000 | (2-2) | DaJohn Craig vs Oregon St. (N) (11/22/2023)        |
|  | 1.000 | (2-2) | Malachi Reeves vs John Brown (11/09/2023)          |
| FREE THROWS MADE                       | 11    |       | Tylor Perry at Kansas St. (01/16/2024)             |
|  | 7     |       | Jeremy Roach vs Duke (N) (12/20/2023)              |
|  | 7     |       | Zyon Pullin vs Florida (N) (11/24/2023)            |
|  | 7     |       | Julien Soumaoro vs Gardner-Webb (11/12/2023)       |
| FREE THROW ATTEMPTS                    | 12    |       | Tylor Perry at Kansas St. (01/16/2024)             |
|  | 10    |       | Johni Broome vs Auburn (N) (11/07/2023)            |
| FREE THROW PERCENTAGE (min 3 made)     | 1.000 | (6-6) | Brandon Garrison at Oklahoma St. (01/06/2024)      |
| TREE THROW FERCENTAGE (IIIII 5 IIIdde) | 1.000 | (5-5) | Bryce Thompson at Oklahoma St. (01/06/2024)        |
|  | 1.000 | (4-4) | Kadin Shedrick at Texas (01/20/2024)               |
|  | 1.000 | (4-4) | Jared McCain vs Duke (N) (12/20/2023)              |
|  |       |       | Caleb Foster vs Duke (N) (12/20/2023)              |
|  | 1.000 | (4-4) |  |
|  | 1.000 | (4-4) | Rob Brown III vs Nicholls (11/28/2023)             |
|  | 1.000 | (3-3) | Day Day Thomas vs Cincinnati (01/13/2024)          |
|  | 1.000 | (3-3) | Jaxson Robinson vs BYU (01/09/2024)                |
|  | 1.000 | (3-3) | Cooper Noard vs Cornell (01/02/2024)               |
|  | 1.000 | (3-3) | Byron Ireland vs Nicholls (11/28/2023)             |
|  | 1.000 | (3-3) | Micah Thomas vs Nicholls (11/28/2023)              |
|  | 1.000 | (3-3) | Melvyn Ebonkoli vs Kansas City (11/14/2023)        |
|  | 1.000 | (3-3) | Chad Baker-Mazara vs Auburn (N) (11/07/2023)       |
| REBOUNDS                               | 11    |       | Johni Broome vs Auburn (N) (11/07/2023)            |
|  | 10    |       | Arthur Kaluma at Kansas St. (01/16/2024)           |
|  | 10    |       | Kyle Filipowski vs Duke (N) (12/20/2023)           |
| ASSISTS                                | 7     |       | Max Abmas at Texas (01/20/2024)                    |
|  | 6     |       | Aly Khalifa vs BYU (01/09/2024)                    |
|  | 6     |       | Kadary Richmond vs Seton Hall (12/05/2023)         |
|  | 6     |       | Aden Holloway vs Auburn (N) (11/07/2023)           |
|  |       |       |  |
| STEALS                                 | 5     |       | Tyson Walker vs Michigan St. (N) (12/16/2023)      |



|  | pere, Finland            | . • Tam               | 85 • Fr        | • 6-4 •          | (                                      |               |        | ohh) | MEER-o   | t <b>le</b> « | Litt       | iro        | M            |                      |     |       |
|--|--------------------------|-----------------------|----------------|------------------|--|---------------|--------|------|----------|---------------|------------|------------|--------------|----------------------|-----|-------|
| 202.32.44<br>H4.4<br>BIG 12<br>3.2<br>AP<br>15th<br>10202       1 <th></th> <th></th> <th></th> <th></th> <th></th> <th></th> <th></th> <th>3FG%</th> <th>FG%</th> <th>AST</th> <th>REB</th> <th>PTS</th> <th></th> <th></th> <th></th> <th></th>  |                          |                       |                |                  |  |               |        | 3FG% | FG%      | AST           | REB        | PTS        |              |                      |     |       |
| CAR         2.7         1.2         0.7         5.80         .00         7.69         8.0         40 assister than in the 2022 PIA kurdsket that the tarents from 100           2023.24A<br>14.4         1.4.4         1.4.4         1.51         0         0.58         PTS         REB         AST         STL         DLK         MIN           3.2         AP         1.51         0         0.58         9.5         2.3         4.3         3.1         3.3         1.53         1   |                          |                       |                |                  |  |               |        |      |          |               |            |            |              | 0000                 | 1   | シロト   |
| 2023 : 24<br>14-4<br>14-4       Itest GAME et TEXAS<br>PTS REB AST STI BLK MIN<br>13:<br>- Archer 15:<br>- Archer  |                          |                       |                | ebounds          | 4.0 assists and 9.4                    |               |        |      |          |               |            |            |              |                      |     |       |
| 144       PTS       REB       AST       ST       BLK       MIN       PTS       REB       AST       ST       MIN       PTS       REB       AST       S   | npionships, helping      | oBasket Chan          |                |                  |  |               |        |      |          |               |            |            |              |                      |     | 00.04 |
| $\frac{10}{10} \frac{10}{10} \frac{10}{10} \frac{10}{10} \frac{10}{10} \frac{10}{10} \frac{1136}{10} \frac{10}{10} \frac{1136}{10} \frac{10}{10} \frac{10}{10} \frac{1136}{10} \frac{10}{10} \frac{10}{10} \frac{10}{10} \frac{11}{10} \frac{10}{10} \frac{10}{10} \frac{10}{10} \frac{11}{10} \frac{10}{10} \frac{10}{10$   | 51.17                    | 0.71                  |                |                  |  |               |        |      |          |               |            | DTO        |              |                      |     | -     |
| $\frac{32}{34} \\ \frac{39}{150} \\ \frac{312}{340} \\ \frac{39}{160} \\ 3$  | BLK                      |                       | -              | _                | -                                      |               |        |      |          |               |            |            |              |                      |     |       |
| 5th<br>IXCHES       23       Victor IIIIIIIIIIIIIIIIIIIIIIIIIIIIIIIIIIII   | _                        |                       | 3              | 4                | 9                                      |               |        |      |          |               |            |            |              |                      |     | -     |
| $ \begin{array}{c} \begin{array}{c} \mbox{CHES} \\ \mbox{th} \\ \mb$  | int, Michigar            | Jr. ● Fl              | 190 •          |                  |  |               |        |      |          |               |            | -          | Ja           |                      |     |       |
| Hh<br>ET       Z       Jest 62<br>(AP)       2.2<br>(AP)       2.8<br>(AP)       1.2<br>(AP)       4.21<br>(AP)       2.86<br>(AP)       2.9<br>(AP)       2.9   | he Rams                  | seasons for t         | the last two   |                  |  |               |        |      |          |               |            |            | SEA          |                      |     |       |
| Carles of the second of the  |                          |                       |                |                  |  | 26.1          | .500   | .286 | .421     | 1.2           | 2.8        | 8.2        | B12          |                      |     | th    |
| $ \frac{1}{111}  \boxed{111} \qquad \boxed{111}$   | 1.8 secto in 20.1 mm     | nte 25 rah &          | avoraging 8 6  |                  | 1 0 1                                  |               |        |      |          |               |            |            |              |                      |     | r     |
| PTS         REB         AST         STL           15         5         1         0         2940         31*         8*         5*         4           AT F6% 316% FT% MIN<br>SEA         15         2.6         1.4         421         369         846         29.4         31*         8*         5*         4           PTS REB         AST F6% 376% FT% MIN<br>SEA         1.4         421         369         846         29.4  | 1.0 85515 11 20.1 11µy   |                       |                |                  |  | 2010          |        |      |          | 2022-23)      | 021-22, 2  |            |              | 6.                   |     | ו ו   |
| $10  \text{Frs} = \frac{13}{12}  \frac{1}{32}  \frac{1}{$  | BLK                      |                       |                |                  | PTS                                    |               | MIN    |      |          |               |            | PTS        |              |                      |     |       |
| $\begin{array}{c c c c c c c c c c c c c c c c c c c $   | 3*                       | 4                     | 5*             | 8*               | 31*                                    |               |        |      |          |               |            |            |              |                      |     |       |
| $\frac{110}{110} = \frac{112}{10} = $   | Cinnov Toyas             | r e Mel               | 105 • 5        | 6.65             | n 12 Freshman of The Year              | Preseason E   | Cobul  | r ,  | Itor     | Wa            | he         | o'Kr       | la           | 1000                 |     | 6101  |
| $10  \text{Fish}  \text{REB}  \text{AST}  \text{Fish}  \text$  | 1.                       |                       |                |                  |  |               |        |      |          |               |            |            | 00           | ALLAN ST             |     | -     |
| $\frac{110}{110} = \frac{113}{100} = \frac{113}{1000} = \frac{113}{10000} = \frac{113}{10000} = \frac{113}{10000} = \frac{113}{100000} = \frac{113}{1000000000000000000000000000000000$   |                          |                       |                |                  |  |               |        |      |          |               |            |            |              |                      |     |       |
| $\frac{110}{10}  \frac{111}{10}  1$  | ower-conference tms.     |                       |                |                  |  |               |        |      |          |               |            |            |              |                      |     |       |
| $ \begin{array}{c} 10 \\ \hline 11 \\ 11 \\ \hline 11 \\ \hline 11 \\ 11 \\ \hline 11 \\ \hline 11 \\ 11 \\ 11 \\ 11 \\ \hline 11 \\$   |                          |                       | 12 Freshma     | ght Preseason E  |  | 20.4          | .040   | .000 | .121     | 1.4           | 4.0        | 10.2       | UAII         | I.V                  |     | Ĩ     |
| $\frac{PTS}{22} \frac{REB}{7} \frac{AST}{1} \frac{STL}{2} \frac{BLK}{0} \frac{MIN}{28} \frac{1773}{28} \frac{RST}{28} \frac{STL}{28} \frac$   | BLK                      | сті                   |                |                  | рте                                    |               |        | XAS  | IE at TE | ST GAN        | LAS        |            |              |                      | -   |       |
| $\frac{12}{10} + \frac{1}{10} + \frac{1}{2} + \frac{1}{10} + \frac{1}{30} + \frac{1}{300} + \frac{1}{300}$   | 1                        | -                     | -              |                  | -                                      |               |        | BLK  | STL      | AST           | REB        |            |              |                      |     |       |
| $ \begin{array}{c c c c c c c c c c c c c c c c c c c $  |                          |                       |                |                  |  |               |        |      |          |               |            |            |              |                      |     |       |
| $10  \text{Fish}  \text{REB}  \text{AST}  \text{Fish}  \text$  | ainfield. Ohic           | Sr. ● Pl              | 185 • R        | G●6-2●           | Big 12 Honorable Mention               | Preseason Ali | P      |      | S        | nnis          | De         | Jv         | Ra           |                      |     |       |
| $ \begin{array}{c c c c c c c c c c c c c c c c c c c $  |                          |                       |                |                  |  |               |        | 3FG% |          |               |            | _          |              |                      |     |       |
| $ \begin{array}{ c c c c c c c c c c c c c c c c c c c$  |                          |                       |                |                  |  |               |        |      |          |               |            |            |              | 1001                 | 40  |       |
| $ \begin{array}{c c c c c c c c c c c c c c c c c c c $  | In career assists (594). |                       |                |                  | -                                      |               |        |      |          |               |            |            |              | S and B              |     |       |
| $111 \qquad \qquad$  | , 5.8 Asst. & 1.5 spg    |                       |                |                  |  | 28.6          |        |      |          |               |            |            |              | C                    | IU  |       |
| $111 \underbrace{111}_{1} 111$   |                          |                       | '              |                  | DTO                                    |               | 22-23) |      |          |               |            | 95 B3U (2  | - Include    |                      |     |       |
| $ \begin{array}{c c c c c c c c c c c c c c c c c c c $  | BLK<br>2*                |                       |                |                  | -                                      |               |        |      |          |               |            |            |              |                      |     |       |
| PTS       REB       BLK       FG%       3FG%       FT%       MIN         SEA       10.7       4.6       0.8       .447       .376       .900       28.2         B12       13.4       6.0       0.4       .393       .290       .933       35.1         BUCAR       10.4       5.3       1.0       .469       .351       .801       25.0         • Includes WVU (2020.21, 2021-22)       LAST GAME at TEXAS       MIN       .51       .801       25.0         PTS       REB       AST       STL       BLK       MIN       .801       25.0         PTS       REB       AST       STL       BLK       MIN       .801       25.0   |                          |                       |                |                  |  |               |        |      |          |               |            |            |              |                      |     |       |
| SEA       10.7       4.6       0.8       .447       .376       .900       28.2         B12       13.4       6.0       0.4       .393       .290       .933       .35.1         BUCAR       10.4       5.3       1.0       .469       .351       .801       25.0         CAR*       8.7       4.7       0.7       .469       .351       .801       25.0         LAST GAME at TEXAS       PTS       REB       AST       STL       BLK       MIN         PTS       REB       AST       STL       BLK       MIN       PTS       REB       AST       STL  |                          |                       | · · · ·        | M . M            | 0 1 1 1 1                              |               | FT0/   | 250% | es       | idg           | Br         | len        | Ja           |                      |     |       |
| $\begin{tabular}{ c c c c c c c c c c c c c c c c c c c$   |                          | tion's top sma        | n Top-20 (Na   | is Erving Presea | <ul> <li>Named to the Juli</li> </ul>  |               | .900   | .376 | .447     | 0.8           | 4.6        | 10.7       | SEA          |                      | 1 1 |       |
| $ \begin{array}{c c c c c c c c c c c c c c c c c c c $  |                          |                       |                |                  |  |               |        |      |          |               |            |            |              | 4                    |     |       |
| $133 \underbrace{\begin{array}{c} \begin{array}{c} \begin{array}{c} \begin{array}{c} \begin{array}{c} \begin{array}{c} \begin{array}{c} \begin{array}{c}$  |                          | s per game (2.3       | sive rebounds  | ence lead in off | <ul> <li>Tied for the confe</li> </ul> |               |        |      |          | 0.7           | 4.7        | 8.7        | CAR*         |                      |     |       |
| $133 \underbrace{\begin{array}{c} \begin{array}{c} \begin{array}{c} PTS \\ 17 \\ 5 \\ 0 \end{array}} \underbrace{\begin{array}{c} REB \\ 17 \\ 5 \\ 0 \end{array}} \underbrace{\begin{array}{c} AST \\ 5 \\ 0 \end{array}} \underbrace{\begin{array}{c} STL \\ 0 \\ 0 \end{array}} \underbrace{\begin{array}{c} BLK \\ MIN \\ 17 \\ 5 \end{array}} \underbrace{\begin{array}{c} PTS \\ 28 \\ 12 \end{array}} \underbrace{\begin{array}{c} REB \\ AST \\ 28 \\ 12 \end{array}} \underbrace{\begin{array}{c} STL \\ 28 \\ 12 \end{array}} \underbrace{\begin{array}{c} AST \\ 28 \\ 12 \end{array}} \underbrace{\begin{array}{c} STL \\ 28 \\ 28 \end{array}} \underbrace{\begin{array}{c} STL \\ 28 } \underbrace{\begin{array}{c} STL \\ 28 \end{array}} \underbrace{\begin{array}{c} STL \\ 28 \end{array}} \underbrace{\begin{array}{c} STL \\ 28 } \underbrace{\begin{array}{c} STL \\28 } \underbrace{\begin{array}{c} STL \\2$ | JINTS and 3.6 redounds   |                       |                |                  | <ul> <li>Named to the 202</li> </ul>   |               |        | VAC  | IE of TE |               |            | 5 WVU (20. | * - Includes | Million -            |     |       |
| $\begin{array}{c c c c c c c c c c c c c c c c c c c $   | BLK                      |                       |                |                  |  |               |        | BLK  | STL      | AST           | REB        |            |              |                      |     |       |
| $\begin{array}{c c c c c c c c c c c c c c c c c c c $   | 5*                       | 3                     | 5              | 12*              | 28                                     |               | 31:00  | 0    | 0        | 0             | 5          | 17         |              |                      |     |       |
| $\begin{array}{c ccccccccccccccccccccccccccccccccccc$  | l City, Texas            | Universa              | RSo. • I       | i ● 210 ●        | G ● 6-!                                |               |        |      | ve       | ı Lo          | stor       | ngs        | La           | STATE.               |     |       |
| $\begin{array}{c ccccccccccccccccccccccccccccccccccc$  | mer & eye injury that    | njury this sum        |                |                  |  |               |        |      | FG%      | AST           | REB        | PTS        |              | A COMPANY OF         |     | 1     |
| CAR       8.3       2.1       0.9       .449       .417       .752       19.5       • Scored in double figures in 11 of the first 17 games this seaso         • Scored in double figures in 11 of the first 17 games this seaso       • A49       .417       .752       19.5       • Scored in double figures in 11 of the first 17 games this seaso         • Horizon       • Scored in double figures in 11 of the first 17 games this seaso       • A49       .417       .752       19.5         • Horizon       • Scored in double figures in 11 of the first 17 games this seaso       • Astar, attended Montverde (Fla.) Academy, where he won 2021         • Trans       REB       AST       STL       BLK       MIN         • O       0       0       24:40       • Astar, attended Montverde (Fla.) Academy, where he won 2021         • Trans       REB       AST       STL       BLK       MIN       • Astar, attended Montverde (Fla.) Academy, where he won 2021         • Trans       REB       AST       STL       BLK       MIN       • Astar, attended Montverde (Fla.) Academy, where he won 2021         • Trans       REB       BLK       FG%       3FG%       FT%       MIN       • Appeared in 29 games and finished third on the team in blocks       • Appeared in 29 games and finished third on the team in blocks       • 6-foot-10 Freshman from Asaba, Nigeria, who played at th  | st among honch players   | n 12 Plav <i>(</i> Mo |                |                  |  |               |        |      |          |               |            |            |              | 11                   | 1 1 |       |
| $F \bullet 6.10 \bullet 230 \bullet S_0. \bullet A$ $F \bullet 6.10 \bullet 230 \bullet S_0. \bullet A$ $F \bullet 6.10 \bullet 230 \bullet S_0. \bullet A$ $F \bullet 6.10 \bullet 230 \bullet S_0. \bullet A$ $F \bullet 6.10 \bullet 230 \bullet S_0. \bullet A$ $F \bullet 6.10 \bullet 230 \bullet S_0. \bullet A$ $F \bullet 6.10 \bullet 230 \bullet S_0. \bullet A$ $F \bullet 6.10 \bullet 230 \bullet S_0. \bullet A$ $F \bullet 6.10 \bullet 230 \bullet S_0. \bullet A$ $F \bullet 6.10 \bullet 230 \bullet S_0. \bullet A$  |                          |                       |                |                  |  |               |        |      |          |               |            |            |              | 001                  |     |       |
| $\frac{LAST GAME at TEXAS}{PTS} \xrightarrow{REB} AST STL BLK MIN \\ 10 1 3 0 0 24:40 PTS 23 8 4 2$ $\frac{Josh Ojianwuna}{PTS} \xrightarrow{REB} BLK FG\% 3FG\% FT\% MIN \\ SEA 5.3 3.6 0.2 .792633 16.6 + Appeared in 29 games and finished third on the team in blocks + 6 foot -10 Freshman from Asaba, Nigeria, who played at the NU$   | national championship    | he won 2021           | ,              |                  | <ul> <li>4-star, attended N</li> </ul> |               |        |      |          |               |            |            |              | -                    |     |       |
| $\frac{10  1  3  0  0  24:40}{10  1  3  0  0  24:40} \qquad 23  8  4  2$ $\frac{10  1  3  0  0  24:40}{10  1  3  0  0  24:40} \qquad F \bullet 6.10 \bullet 230 \bullet S_0. \bullet A$ $\frac{10  1  3  0  0  24:40}{10  1  3  0  0  24:40} \qquad F \bullet 6.10 \bullet 230 \bullet S_0. \bullet A$   | BLK                      | STI                   |                |                  | ртс                                    |               |        |      |          |               | LAS        |            |              |                      |     |       |
| PTS         REB         BLK         FG%         3FG%         FT%         MIN         • Appeared in 29 games and finished third on the team in blocks           SEA         5.3         3.6         0.2         .792         —         .633         16.6         • 6-foot-10 Freshman from Asaba, Nigeria, who played at the NE   | 1                        |                       |                |                  |  |               |        |      |          |               |            |            |              |                      |     |       |
| PTS         REB         BLK         FG%         3FG%         FT%         MIN         • Appeared in 29 games and finished third on the team in blocks         • 6-foot-10 Freshman from Asaba, Nigeria, who played at the NE  |                          |                       |                |                  |  |               |        | _    |          |               | <b>•··</b> |            |              |                      |     |       |
| SEA 5.3 3.6 0.2 .792 – .633 16.6 • 6-foot-10 Freshman from Asaba, Nigeria, who played at the Ni  |                          |                       |                |                  |  |               |        |      |          |               | -          |            | JO           |                      |     |       |
|  |                          |                       |                |                  |  |               |        | 3FG% |          |               |            |            | SEA          | 1 SEL                |     | 1     |
|  | cholls last season       | is.) against Nic      | l pts., 11 reb | r double-double  | <ul> <li>Notched 1st caree</li> </ul>  | 19.4          | .800   | -    | .769     | 0.2           | 3.2        | 5.6        | B12          |                      | 1 [ |       |
| CAR 4.6 3.5 0.3 .667 – .649 14.5 • Finished 2nd on the team with 5.5 rebounds per game, in four • Attended NBA Academy Africa in 2017, before transitioning to NBA   |                          | -                     |                |                  |  | 14.5          | .649   | -    | .667     | 0.3           | 3.5        | 4.6        | CAR          |                      |     |       |
|  | Jioudi Acduerny III 2018 | IOTING LU NIBA L      |                |                  | - Attenueu INDA ACO                    |               |        |      |          |               |            |            |              | States of the second |     |       |
| LAST GAME at TEXAS PTS REB AST STL   | BLK                      | STL                   |                | REB              | PTS                                    |               |        |      |          |               |            | DTC        |              |                      |     |       |
| PTS REB AST STL BLK MIN<br>0 1 0 0 1 19:18 11 11 2 2   | 3                        |                       |                | 11               |  |               |        |      |          |               |            |            |              |                      |     |       |

|          | at the     | Α                 | usti              | in S              | Sack              | (S                 |              |              |                    | F •  | 6-7 •   | 200 • Sr.   | • Los A  | ngeles, Calif                              |
|----------|------------|-------------------|-------------------|-------------------|-------------------|--------------------|--------------|--------------|--------------------|--|---|---|--|--|
| 00       |            | SEA               | <b>PTS</b><br>0.9 | <b>REB</b><br>0.3 | <b>AST</b><br>0.1 | <b>FG%</b><br>.333 | 3FG%<br>.333 | FT%          | MIN<br>1.8         | <ul> <li>Senior walk-on, trans</li> <li>Scored his career-first</li> </ul>   |   |   |  | n at Santa Clara                           |
| 20       | 00         | B12               | _                 | _                 | _                 | _                  | _            | -            | -                  | <ul> <li>Made collegiate det</li> <li>Led Oakwood School</li> </ul>  | out in season                                   | opener vs. UIW (  | 11/12), had 1                                      |  |
| 20       |            | CAR               | 0.4               | 0.1               | 0.1               | .200               | .200         | -            | 1.8                | <ul> <li>All-Independent Leag</li> <li>First-team all-tourna</li> </ul>  | ue first-team                                   | honors, averaging   | 14.7 ppg, 11.0                                     | ) rpg, 4.5 apg as senic                    |
|          | 100        |                   | PTS               | LAS<br>REB        | T GAME<br>AST     | vs. COI<br>STL     | RNELL<br>BLK | MIN          |                    | PTS  | REB   | AST   | STL  | BLK  |
|          |            |                   | 0                 | 0                 | 0                 | 0                  | Ő            | 0:46         |                    | 3  | 1   | 1   | 1  | 0  |
|          |            | Y                 | ves               | Mi                | ssi               | (EVE M             | EE-see)      |              |                    | C •  | 7-0 • 2   | 235 • Fr. •   | • Yaoun  | de, Cameroo                                |
| 04       |            | SEA               | <b>PTS</b><br>9.5 | <b>REB</b><br>6.1 |                   |                    |              | FT%<br>.485  | MIN<br>20.5        | <ul> <li>Athletic 7-foot cen</li> <li>Top-5 in the Big 12</li> </ul>   |   |   | oy way of Pro                                      | lific Prep in Californi                    |
|          | 1001       | B12               | 6.6               | 5.2               | 0.4               | .519               | _            | .357         | 22.2               | <ul> <li>7'3" wingspan, The</li> </ul>   |   |   | of California a                                    | ccording to ESPN                           |
|          |            | CAR               | 9.5               | 6.1               | 1.6               | .634               | -            | .485         | 20.5               | <ul> <li>Participated in the<br/>World Select Team</li> </ul>  | 2023 Nike H                                     | oop Summit, wh  | ere he played                                      | with Miro Little on t                      |
|          | - Constant |                   |                   | 14                | ST GAN            | ME at TE           | XAS          |              |                    |  | ргр   | CAREER HIGHS  |  |  |
|          |            |                   | PTS<br>7          | REB<br>2          | AST               |                    | BLK          | MIN<br>20:42 |                    | PTS<br>16  | REB<br>14                                       | AST<br>1  | STL<br>2   | BLK<br>5                                   |
|          |            | .lo               | nath              | an Ti             | cham              | wa T               | chat         | chouz        |                    | uh CHAA-chew-wuh) F 🗨  | 6-8 •   | 250 ● 5th   | • Doua   | la Camero                                  |
| 00       | (P- 73)    |                   | PTS               | REB               | BLK               | FG%                | 3FG%         |              | MIN                | Lost about 20 pour   |   |   |  |  |
| 23       |            | SEA<br>B12        | 2.3<br>0.0        | 2.0<br>1.0        | 0.3<br>0.0        | .500<br>.000       | .429         | _            | 8.4<br>2.2         | <ul> <li>Made his career-first</li> <li>Made his return to</li> </ul>  |   |   |  | Toch (2/4/23) afte                         |
| ZJ       |            | BUCAR             |                   | 5.1               | 0.0               | .598               | .441         |              | 18.2               | suffering a season-end   | ing injury to le                                | eft knee (multiple l  | igaments) on F                                     | eb. 12, 2022 vs. Tex                       |
|          | NE/        | CAR*              | 5.5<br>bs UNLV (1 | 4.7<br>8-191      | 0.5               | .574               | .405         | .750         | 16.8               | <ul> <li>Notched his first do</li> <li>Had 4 1/2 hour surged</li> </ul>  |   |   |  |  |
|          |            | mende             |                   | LAST              |                   | vs. CINO           |              | MIN          |                    | <ul> <li>Had 4 1/2 hour surge</li> <li>PTS</li> </ul>  | REB   | AREER HIGHS   | STL  | BLK  |
|          |            |                   | PTS<br>0          | REB<br>O          | AST<br>0          | STL<br>O           | BLK<br>O     | MIN<br>2:14  |                    | 21   | 13  | 2   | 2  | 4  |
| 25       |            | SEA<br>B12<br>Car | _                 | _                 | –<br>–<br>Last g  | <br>               | _<br>_<br>a  | _            | _                  | <ul> <li>Averaged 24.6 poin</li> <li>Eclipsed the 30-point</li> <li>Led Montverde's Ce<br/>ship, where he was not</li> </ul>   | mark eight tir<br>enter for Bas<br>amed the tou | nes, including a se<br>ketball Developm<br>rnament's most v<br>CAREER HIGHS | ason-high 38 a<br>ent to the 202<br>valuable playe | gainst Palm Beach Pr<br>21-22 SIAA champio |
|          |            |                   | PTS<br>—          | REB<br>_          |                   | STL<br>_           | BLK          | MIN<br>_     |                    | PTS<br>21  | REB<br>13                                       | AST<br>2  | STL<br>2   | BLK<br>4                                   |
|          |            | C                 |                   |                   |                   | <b>er</b> (LC      |              |              |                    |  |   |   |  | Aound, Texa                                |
| <b>n</b> | faat       | SEA               | PTS<br>2.6        | <b>REB</b><br>2.4 | <b>BLK</b><br>0.1 | FG%<br>.559        | 3FG%<br>.333 | FT%<br>.700  | <b>MIN</b><br>10.2 | <ul> <li>Transfer forward fr</li> <li>One of three players</li> </ul>  |   |   |  |  |
|          |            | B12<br>Bucar      | 0.0               | 0.8<br>3.1        | 0.0<br>0.1        | .000<br>.550       | .000<br>.273 | .000<br>.652 | 3.1<br>11.5        | <ul> <li>Has appeared in 114</li> <li>Set BU's NCAAT FOR A Set BU'S A</li></ul> |   | -   |  |  |
| JJ       |            | CAR*              | 5.2               | 5.1               | 0.1               | .464               | .273         | .622         | 18.0               | <ul> <li>Played at Wasatch Ac</li> </ul>   |   |   |  |  |
|          |            | * - Includ        | les BYU (20       | LA                | ST GAN            | AE at TE           |              |              |                    | Mound HS   | CARE<br>REB                                     | ER HIGHS (*- at   |  |  |
|          |            |                   | PTS<br>O          | REB<br>O          | AST<br>O          | 0<br>0             | BLK<br>O     | 2:43         |                    | PTS<br>20*   | псь<br>14*                                      | AST<br>6*   | STL<br>4*  | BLK<br>2*                                  |
|          |            |                   |                   |                   |                   |                    |              |              |                    |  |   |   |  |  |
|          |            | Y                 | anis              | s No              | djor              | iga                | (YAWN-       | iss JOH      | IN-go)             | F●   | 6-7 • 2   | 10 • Fr. •  | Yaouno   | le, Cameroc                                |
|          |            | SEA               | PTS               | REB               | BLK               | FG%                | 3FG%         | FT%          | MIN                | <ul> <li>Suffered a torn ACL</li> <li>Played his freshman</li> </ul>   |   |   |  |  |
|          |            | B12               | -                 | -                 | _                 | -                  | -            | -            | -                  | points, 8.3 rebounds ar  | nd 1.2 blocks i                                 | n 26 games for th   | e Broncos.   | Ū  |
|          | And and    | CAR               | -                 | -                 | -                 | _                  | _            | -            | _                  | <ul> <li>In just under 11 minu</li> <li>Played in the FIBA A</li> </ul>  |   |   |  | oint attempts (.417%                       |
| 41       |            |                   |                   |                   | LAST (            | GAME n/            | a            |              |                    | 570  |   | AREER HIGHS   | 071  | D1 //                                      |
| 41       |            |                   |                   | DED               | ACT               | STL                | BLK          | MIN          |                    | PTS  | REB   | AST   | STL  | BLK  |
| 41       |            |                   | PTS<br>—          | REB<br>—          | AST<br>_          | _                  | -            | -            |                    | -  | -   | -   | -  | -  |
| 41       |            |                   | PTS<br>–          | HEB -             | -                 | -                  | -            | -            | -                  | -  | -   | -   | -  | -  |

Scott Drew Head Coach 21st season at BU

Alvin Brooks III Associate Head Coach 8th season at BU

John Jakus Associate Head Coach 7th season at BU

Jared Nuness Assistant Coach 14th season at BU

Bill Peterson Special Asst. to the Head Coach 7th season at BU

Luke Simons Director of Basketball Ops 2nd season at BU

Ту Beard Director of Video Ops 7th season at BU 2nd season at BU

Tweety Carter Director of Player Development

Jason Smith Director of **Recruiting Ops** 3rd season at BU

Dave Snyder Athletic Trainer 19th season at BU 7th season at BU

Charlie

Melton

Strength

Coach