

BAYLOR

MEN'S BASKETBALL



BIG 12 CONFERENCE



No. 10/10 **BAYLOR** (9-1, 0-0 Big 12) vs. No. 21/19 **DUKE** (7-3, 0-1 ACC)

Dec. 20, 2023 • 6:02 p.m. CT • Watch: ESPN and ESPN App • Listen: Baylor Sports Media Network via ESPN Central Texas New York, N.Y. • Madison Square Garden (19,736) • Social Media: @BaylorMBB | #SicEm | #CultureofJOY

MEDIA INFORMATION

TV: ESPN and the ESPN App

Talent: Karl Ravech (pxp) Jay Bilas (analyst)
BU Radio: Baylor Sports Media Network via ESPN
Central Texas 1660 AM & 92.3 FM

Talent: John Morris (pxp), Pat Nunley (analyst)
Satellite Radio: Sirius 199 and on the SXM App
Social Media: @BaylorMBB | #SicEm | #CultureofJOY
All-Time Series Duke leads 1-0

Drew Era Duke leads 1-0
Waco Never Met
Durham Never Met
Neutral Duke Leads 1-0

Last Meeting: Duke won 71-78 — March 28, 2010

2023-24 SCHEDIII F & RESIII TS

ZUZJ·Z4 JUNEDULE & NEJULIJ								
DATE	BU	OPP	OPPONENT	TV TIN	1E/SCORE			
N7	20/17	rv/rv	vs. Auburn ¹	ESPN	W, 88-82			
N9	20/17	_	JOHN BROWN	ESPN+	W, 96-70			
N12	20/17	_	GARDNER-WEBB	ESPN+	W, 77-62			
N14	15/13	_	KANSAS CITY	ESPN+	W, 99-61			
N22	13/12	_	vs. Oregon State ²	ESPN2	W. 88-72			
N24	13/12	nr/rv	vs. Florida ²	ESPN	W. 95-91			
N28	9/9	_	NICHOLLS	ESPN+	W,108-70			
D2	9/9	_	NORTHWESTERN STATE	ESPN+	W, 91-40			
D5	6/6	_	SETON HALL ³	ESPN2	W, 78-60			
D16	6/6	_	vs. Michigan State4	FOX	L, 88-64			
D20	10/10	21/19	vs. Duke ⁵	ESPN	6 pm			
D22	10/10	_	MISSISSIPPI VALLEY	ESPN+	6 pm			
J2	_	_	CORNELL	ESPN+	7 pm			
J6	_	_	at Oklahoma State	ESPN+	2 pm			
J9	_	_	• BYU	ESPN+	8 pm			
J13	_	_	CINCINNATI	ESPN	7 pm			
J16	_	_	at Kansas State	ESPN+	7 pm			
J20	_	_	at Texas	ABC/ESPN/2				
J27	_	_	• TCU	ESPN2	3 pm			
J31	_	_	at UCF	ESPN+	6 pm			
F3	_	_	• IOWA STATE	ESPN2	7 pm			
F6	_	_	TEXAS TECH	ESPN/ESPN2	8 pm			
F10	_	_	at Kansas	ESPN	5 pm			
F13	_	_	OKLAHOMA	ESPN2/U	8 pm			
F17	_	_	 at West Virginia 	ESPN2	5 pm			
F20	_	_	• at BYU	ESPN/ESPN2	8 pm			
F24	_	_	HOUSTON	CBS	11 am			
F26	_	_	• at TCU	ESPN	8 pm			
M2	_	_	• KANSAS	ABC	12 pm			
M4	_	_	TEXAS	ESPN	8 pm			
M9	_	_	at Texas Tech	ESPN2	5 pm			
M13-1	6 –	_	Big 12 Championships ⁶	ESPN/2/U	TBD			

SCHEDULE KEY

- 1 Sioux Falls, S.D. (Sanford Pentagon)
- 2 NIT Season Tip-off (Brooklyn, N.Y.)
- 3 Big East-Big 12 Battle; Waco, Texas (Ferrell Center)
- $4-Continental\ Tire\ Motor\ City\ Invitational;\ Detroit,\ Mich.\ (Little\ Caesars\ Arena)$
- 5 The Garden Classic, New York, NY (Madison Square Garden)
- 6 Big 12 Championship; Kansas City, Kansas City, Mo. Rankings: AP/Coaches at time of game; All times Central

BAYLOR ATHLETICS COMMUNICATIONS MATT ROBERTS Associate Director

254 227 2200 A WM Pohorto@hoular adu

254-227-2280 • WM_Roberts@baylor.edu

STORY LINES

- No. 10/10 Baylor faces No. 21/19 Duke in the Garden Classic at famed Madison Square Garden.
- Baylor will be making its sixth appearance at Madison Square Garden and its first since 2017 (3-2).
- The Bears won the '13 NIT Championship, and finished runners up in the '09 NIT at the iconic New York venue.
- The only previous meeting between these two teams came in the 2010 Elite Eight in Houston.
- Holding a two-point lead with under five minutes to play, the Blue Devils closed on a 15-3 run, to beat BU en route to the 2010 national championship.
- Reaching the top-10 again this season, BU and Duke are two of the four programs to reach the AP top-10 in each of the last five seasons. (Kansas & Gonzaga).
- BU and Duke are the only two programs to have three-straight top-20 NBA Draft picks, while BU is the only program to have three-straight top-16 selections.
- The matchup is one of eight on BU's schedule against an opponent that has played in the Final Four since 2019.
 Over one quarter of Baylor's regular-season games will be played against a Final Four team from the last six seasons.
- The Bears are a nations-best 27-11 vs. AP top-25 teams over the last four years, with 16 of those wins coming away from home.
- The Bears are 13-3 in the last 16 games against AP Top-10 teams, beating Nos. 5, 9, 6, 6, 10, 6, 1, 6, 8, 5, 8, 9 and 8.
- Entering on just three-days rest, Baylor is second in the nation with a 26-3 record when faced with a rest disadvantage since 2020-21.
- The Bears are 2nd in the nation in 3-point FG% (42.1), 4th in offensive efficiency (121.5) and rank eighth in points per game (88.4).
- The Bears are 126-101 following a loss under **Scott Drew**, and have won six of their last eight games (3-straight) when losing by 20+ points in the previous game.
- Last season BU lost at Marquette by 26-points, then beat No. 14 Gonzaga three days later 64-63, in Sioux Falls, S.D.
- BU is 2-1 in NBA venus so far this season (2-0 at Barclays Center, 0-1 at Little Caesars Arena).
- BU enters this contest winners of 15 of its last 17 regular-season neutral-site contests (3-1 this year).
- Baylor has posted a combined 195-38 record in November and December games during the Drew era, including a 121-16 mark in November and December games since 2013.
- The Bears opened the season 9-0 or better for the third time in the last four years.
- Last time out, BU dropped its first game of the season against Michigan State where the Bears never led, snapping a streak of 164 games where Baylor held a lead.
- Baylor improved to 14-3 against the Big East in the Scott Drew Era, including a 3-1 mark in the Big East-Big 12 Battle.
- RayJ Dennis ranks 11th in the nation in assists per game (6.6), with the Bears getting 14.3 points per game from Ja'Kobe Walter to lead the offense.
- Six Bears are averaging at least 10 points per game, including **Dennis** (14.3), **Langston Love** (10.8), **Jayden Nunn** (10.6), **Jalen Bridges** (10.5) and **Yves Missi** (10.1). Missi leads the team with 6.2 rebounds per game.

TEAM INFORMATION			BAYLOR 2023-24 STATS							
BAYLOR (9-1, 0	.0 Rig 12)	#	P		YR	PPG	RPG	APG	MPG	
Ranking Head Coach Career Record BU Record vs. Duke	10 – AP, 10 – Coaches Scott Drew (Butler, 1993) 449-245 (22nd season) 429-234 (21st season) 0-1	4 10 13 2 11	G G F	Ja'Kobe Walter RayJ Dennis+ Langston Love Jayden Nunn% Jalen Bridges Yves Missi	Fr. Sr. So. Jr. Sr. Fr.	14.3 13.9 10.8 10.6 10.5 10.1	3.8 3.7 1.8 2.3 4.2 6.2	1.2 6.6 1.1 2.8 1.1* 2.0*	27.9 28.9 22.6 25.5 25.1 19.0	
DUKE (7-3, 0-1 A Ranking Head Coach Career Record Duke Record vs. Baylor	CC) 21 — AP, 19 — Coaches Jon Scheyer (Duke, 2010) 34-12 (2nd season) 34-12 (2nd season) 0-0	15 12 33 1 23 20	F G F G FJ	Josh Ojianwuna Dantwan Grimes Caleb Lohner Miro Little I. Tchamwa Tchatchoua Austin Sacks	So. Jr. Jr. Fr. Gr. Jr.	5.3 4.7 3.7 3.1 2.2 1.2	4.4 1.3 3.3 1.4 2.8 0.4	0.1* 1.6 0.6 0.7 0.3* 0.1	15.3 7.7 13.4 8.5 9.4 2.1	
SID	Kyle Serba — kyle.serba@duke.edu	* -	bloc	ks per game, +- Transfer	from	Toledo,	%- Trai	isfer fro	m VCU	

PRONUNCIATIONS

Omar ADEGBOLA AH-deg-bowl-uh
RAYJ Dennis RAY-jay
DANTWAN Grimes DAN-twan
John JAKUS JAYK-us
MIRO Little MEER-oh
YVES MISSI EVE MEE-see
YANIS NDJONGA YAW-ness JOHN-go

Caleb **LOHNER** LOH-ner

Josh OJIANWUNA Oh-JON-wuh-nuh Jonathan TCHAMWA TCHATCHOUA

CHOM-wuh CHAA-chew-wuh

JA'KOBE Walter Juh-COBY

BAYLOR IN THE RANKINGS								
W/L	AP	COACHES						
0-0	20th (431)	17th (258)						
3-0	15th (578)	13th (344)						
4-0	13th (774)	12th (435)						
6-0	9th (1030)	9th (537)						
8-0	6th (1234)	6th (630)						
9-0	6th (1239)	6th (642)						
9-1	10th (896)	10th (431)						
	W/L 0·0 3·0 4·0 6·0 8·0 9·0	W/L AP 0-0 20th (431) 3-0 15th (578) 4-0 13th (774) 6-0 9th (1030) 8-0 6th (1234) 9-0 6th (1239)						

ACTIVE STREAKS

CONSECUTIVE STARTS

96 Jalen Bridges (44 at BU) 79 RayJ Dennis (10 at BU) 72 Jayden Nunn (10 at BU)

10 Ja'Kobe Walter

8 Yves Missi

CONSECUTIVE GAMES PLAYED

RayJ Dennis (10 at BU)
106 Caleb Lohner (44 at BU)
105 Jalen Bridges (44 at BU)
105 Jayden Nunn (10 at BU)
12 Josh Dijanyuna

12 Josh Ojianwuna

10 Miro Little

10 Langston Love

10 Yves Missi

10 Ja'Kobe Walter

CONSECUTIVE GAMES WITH 3-POINTER

5 RayJ Dennis3 Jalen Bridges

CONSECUTIVE GAMES WITH 10+ POINTS

5 RayJ Dennis3 Yves Missi

QUICK HITS

- With back-to-back Big 12 titles in 2020-21 & 2021-22, BU became one of just three Big 12 teams to win back-to-back conference titles
- Selected 16th overall by the Utah Jazz in June's NBA Draft, Keyonte George gave BU three-straight top-16 picks
 for the first time in program history (Jeremy Sochan 9th overall to San Antonio in 2022 Davion Mitchell 9th
 overall to Sacramento in 2021).
- The Bears have had 11 picks in the last 11 drafts, which is the most in the state of Texas and second-most in the Big 12 since 2012
- Baylor is one of two schools to have three-straight top-20 picks in the NBA Draft (Duke).
- The Bears have now been ranked in the top-10 for a fifth-straight year, one of just four programs (Duke, Gonzaga and Kansas) to accomplish that feat.
- Baylor is on a school-record streak of 11-consecutive postseason appearances, the nations fifth-longest active streak
- The Bears have gone to nine NCAA Tournaments and two National Invitation Tournaments since 2012.
- BU is 60-6 in home games over the last five seasons.
- Baylor will play its final games at the famed Ferrell Center this season, before opening up brand new Foster Pavilion in January.
- The Ferrell Center has been home to Baylor basketball since 1988-89
- Baylor holds 400-169 record with over 3.2 million men's basketball fans coming through the turnstyles in the building's 35-year history.
- Baylor has reached the 25-win milestone in three of the last four seasons and in 7 of the last 14 years. Prior to that, BU reached 25 wins just once in the program's first 103 years (25-5 in 1945-46).
- Baylor is 27-11 against ranked teams over the last four seasons, including a 16-5 mark away from home.
- Baylor's 54-14 Big 12 record over the last four seasons is the best record of any Power-5 team.
- Head coach Scott Drew is in his 21st season at Baylor with a school-record 429 career victories.
- Drew is tied for the eighth longest-tenured head coach in Division I men's college basketball.
- Baylor is playing its 664th game of the 21-year Drew era more than half (358) have been as a ranked team.
- Over the last 4 seasons, Baylor is 88-10 when leading at the half and 109-13 when taking a 2nd-half lead.
- Baylor spent a school-record 54-straight weeks ranked in the top-10 of the AP Poll, from Dec. 16, 2019-Dec 5, 2022.
- BU set a school-record streak of 65-straight weeks ranked in the AP Top 25 (previous record was 25). The streak lasted from Nov. 5, 2019 to Jan 9, 2023 (1,161 Days).
- Baylor has been ranked in all 25 spots in the AP Top 25 at some point in the last 8 years.
- Baylor has been No. 1 ranked in 4 of the last 7 seasons (Gonzaga, Duke and Kansas are only others).
- Baylor and Kansas are the only Power-5 schools to win 18+ games every year since 2008.
- BU has built double-digit leads in 103 of 133 games over the last four seasons (98-5).
- Baylor has won 89% of its games when leading at the half since 2011-12 (237-28).
- Entering 2023-24, Baylor is 295-117 over the last 12 seasons, averaging 24.5 wins per season since 2011-12.
- Baylor's 304 wins since 2011-12 are second-most in the Big 12 behind only Kansas (341).
- Baylor is 394-165 since 2007-08, the first year Drew's staff had a full allotment of scholarships.
- Twelve of Baylor's 13 starting point guards under Drew have earned All-Big recognition (17 of last 18 seasons).
- Baylor is 113-25 over the last five seasons, the nation's best winning percentage among Power-6 teams in that span (.824%).

20	2023-24 BAYLOR BASKETBALL ROSTER									
NO.	NAME	POS.	HT.	WT.	CL.	EXP.	HOMETOWN/HIGH SCHOOL (PREVIOUS COLLEGE)			
1	Miro Little	G	6-4	185	Fr.	HS	Tampere, Finland/Sunrise Christian			
2	Jayden Nunn	G	6-4	190	Jr.	TR	Flint, Mich./ Dream City Christian School (VCU)			
4	Ja'Kobe Walter	G	6-5	195	Fr.	HS	McKinney, Texas/ Link Academy			
10	RayJ Dennis	G	6-2	185	RSr.	TR	Plainfield, III./ Oswego East (Toledo)			
11	Jalen Bridges	F	6-9	225	Sr.	1L	Fairmont, W.Va./Fairmont Senior HS (West Virginia)			
12	Dantwan Grimes	G	6-2	190	RJr.#	RS	Ocala, Fla./PHS Academy (Kilgore)			
13	Langston Love	G	6-5	210	RSo.^	1L	Universal City, Texas/Montverde Academy			
15	Josh Ojianwuna	F	6-10	230	So.	1L	Asaba, Nigeria/NBA Global Academy			
20	Austin Sacks	F	6-7	200	Sr.	SQ	Encino, Calif./Oakwood HS (Santa Clara)			
21	Yves Missi	C	7-0	235	Fr.	HS	Yaounde, Cameroon/Prolific Prep			
23	Jonathan Tchamwa Tchatchou	a F	6-8	250	RSr. [%]	3L	Douala, Cameroon/NBA Global Academy - Australia (UNLV)			
25	Omar Adegbola	G	6-4	205	Fr.	HS	Houston, Texas/Montverde Academy			
33	Caleb Lohner	F	6-8	235	Sr.	TR	Flower Mound, Texas/Watsatch Academy (BYU)			
41	Yanis Ndjonga	F	6-7	210	Jr.	TR	Yaounde, Cameroon/College François-Xavier Vogt (New Mexico Military Institute)			

^- sat out 2021-22 as redshirt

- sat out 2022-23 as redshirt

COACHING STAFF

% - sat out 2019-20 season as redshirt

Head Coach: Scott Drew (Butler, 1993), 21st season at Baylor (22nd season as Division I head coach)

Associate Head Coach: Alvin Brooks III (Idaho State, 2002), eighth season at Baylor Associate Head Coach: John Jakus (Trinity International, 1999), seventh season at Baylor

Assistant Coach: Jared Nuness (Valparaiso, 2001), 14th season at Baylor

Special Assistant to the Head Coach: Bill Peterson (Eckerd, 1979), seventh season at Baylor Director of Basketball Operations: Luke Simons (Purdue, 2000), second season at Baylor

Director of Video Operations: Ty Beard (Baylor, 2009), seventh season at Baylor

Director of Player Development: Tweety Carter (Baylor, 2010) second season at Baylor Director of Recruiting Operations: Jason Smith (Baylor, 2011), third season at Baylor

ONE OF THE GREATEST REBUILDS IN NCAA HISTORY

- Scott Drew became Baylor's head coach in 2003, starting of one of the greatest rebuilds in NCAA history.
- Drew is one of 10 active men's Division I coaches with at least 400 wins at their current school.
- Drew is one of 2 active coaches to have won an NCAA Title and an NIT Title. He is the only active coach to have won both at the same school (John Calipari NCAA: Kentucky, NIT: Memphis).
- Drew was named 2020 NBC Sports National Coach of the Year and 2017 Basketball Times National COY.
- Drew is now in his 21st season at Baylor and is the school's all-time wins leader (429).
- Baylor has a .705 winning percentage (394-165) since Drew's first year with no scholarship restrictions in 2007-08 and a .720 winning percentage (304-118) over the last 12 seasons since 2011-12.
- Drew (52) is the second-youngest active collegiate head coach to win a National Championship.
- In Drew's first 20 seasons at Baylor, 54 players have gone on to professional careers.
- Was announced as a member of the Texas Sports Hall of Fame Class of 2023.
- He is the 23rd BU player or coach to be inducted into the Texas Sports Hall of Fame

NATION'S-BEST 27-11 VS. RANKED TEAMS OVER LAST FOUR SEASONS

- Baylor is a nation's-best 27-11 against AP Top-25 ranked teams since 2019-2020.
- BU is 11-3 at home vs. ranked teams in the last 3 seasons wins vs. #12 Arizona (Dec. 2019), #18 Butler (Dec. 2019), #14 West Virginia (Feb. 2020), #9 Kansas (Jan. 2021), #17 Oklahoma State (March 2021), #18 Texas Tech (March 2021), #6 Villanova (Dec. 2021), #20 Texas (Feb. 2022), #5 Kansas (Feb. 2022), #9 Kansas (Feb. 2023) and #8 Texas (Feb. 2023) and losses by 3 points to #3 Kansas (Feb. 2020) and #19 Texas Tech (Jan. 2022).
- The record includes 16-7 away from home, with neutral wins vs. #17 Villanova (Nov. 2019), vs. #5 Illinois (Nov. 2020), vs. #18 Villanova (March 2021), vs. #10 Arkansas (March 2021), vs. #6 Houston (April 2021), #1 Gonzaga (April 2021), #8 UCLA and #14 Gonzaga, with road wins at #22 Texas Tech (Jan. 2020), at #4 Kansas (Jan. 2020), at #15 Texas Tech (Jan. 2021), at #6 Texas (Feb. 2021), at #6 West Virginia (March 2021), at #8 Iowa State (January 2022), at #21 Texas (Feb. 2022) and at #17 TCU (Feb. 2023).

NEW BLOOD BLUE BLOODS

- The Bears and the Blue Devils are two of the four winningest power-conference programs over the last five seasons.
- This game will be one of eight on BU's schedule against an opponent that has played in the Final Four at least
 once since 2019. Over one-quarter of Baylor's regular-season games will be played against a Final Four team from
 the last six seasons.
- In its only other meeting with the Blue Devils, Baylor got a team-leading 22 points from LacDarius Dunn and held a
 two-point lead with under five minutes to play in the Elite Eight.
- With 4:39 to play in the game, Quincy Acy was called for an offensive foul, and from that point, Duke outscored the Bears 15:3, denving BU its first trip to the Final Four in the modern era with a 78-71 victory.
- In the win, current Duke head coach Jon Scheyer made five three-pointers en route to a 20-point night for the Blue Devils.

FAREWELL TO FERRELL

- BU has played in the Ferrell Center since 1988, and holds a 400-169 record all-time.
- LaceDarius Dunn holds the individual scoring record at the Ferrell Center when he scored 43 against Morgan State on 1/4/2011.
- The team record is 118 points by BU against Savannah State on 12/17/2017. The Bears got within one point of that in a 117-52 win over MVSU in the season opener last season (11/7/22).
- Three of the top six crowds in Ferrell Center history have come in the last four seasons (10,628 vs. KU 2/26/22, 10,627 vs. Arkansas 1/28/23 and 10,627 vs. Kansas 2/22/20)

BAYLOR PARTNERS WITH CITY OF WACO ON \$700 MILLION RIVERFRONT PROJECT

- Baylor and the City of Waco have partnered on a \$700 million riverfront development project, headlined by the \$212 million Foster Pavilion, the future home for Baylor's national champion basketball programs.
- Foster Pavilion (capacity 7,500) will be located along the Brazos River on the opposite side of I-35 from McLane Stadium.
- BU is set to begin playing games in the new Pavilion beginning on Jan. 2, 2024, as the Bears welcome in Cornell.
- Development Centers for both basketball programs are included in the 245k square foot Foster Pavilion project and is expected to be completed in the summer of 2024.

NOVEMBER AND DECEMBER SUCCESS

- Baylor has posted a combined 195-38 record in November and December games during the Drew era, including a 121-16 mark in November and December games since 2013.
- The Bears are 98-17 in November games and 97-21 in December contests during the Drew era.
- BU is 51-9 in November games since 2013, with the only losses to No. 8 Syracuse (2013), vs. Illinois (2014) in Las Vegas, at No. 25 Oregon (2015), at No. 21 Xavier (2017), vs. Texas Southern (2018), vs. Ole Miss (2018) in Florida, vs. Washington (2019), vs. No. 16 Virginia (2022) and Marquette (2022)
- BU is 55-6 in December games since 2013, with the only losses at No. 24 Texas A&M (2015), vs. No. 8 Wichita State (2017), at No. 22 Texas Tech (2017), at Wichita State (2018), vs. SFA (2018), at lowa State (2022) and vs. Michigan State (2023).



SCOTT DREW HEAD COACH 21ST SEASON AT BAYLOR

THE DREW FILE

PERSONAL

Birthdate: Oct. 23, 1970 Birthplace: Kansas City, Mo.

Family: Wife, Kelly; daughter Mackenzie, sons Peyton and Brody

EDUCATION

College: Butler, 1993; Valparaiso, 1994 (Master's)

COACHING EXPERIENCE

2003-pres.	Baylor (head coach)
2002-03	Valparaiso (head coach)
2001-02	Valparaiso (associate head coach)
1993-01	Valparaiso (assistant coach)

THE DREW WORKSHEET

YEAR	SCHOOL	OVERALL	CONF.
2002-03	Valparaiso	20-11	12-2
2003-04	Baylor	8-21	3-13
2004-05	Baylor	9-19	1-15
2005-06‡	Baylor	4-13	4-12
2006-07	Baylor	15-16	4-12
2007-08	Baylor ¹	21-11	9-7
2008-09	Baylor ²	24-15	5-11
2009-10	Baylor ¹	28-8	11-5
2010-11	Baylor	18-13	7-9
2011-12	Baylor ¹	30-8	12-6
2012-13*	Baylor ²	23-14	9-9
2013-14	Baylor ¹	26-12	9-9
2014-15	Baylor ¹	24-10	11-7
2015-16	Baylor ¹	22-12	10-8
2016-17	Baylor ¹	27-8	12-6
2017-18	Baylor ²	19-15	8-10
2018-19	Baylor ¹	20-14	10-8
2019-20	Baylor ³	26-4	15-3
2020-21	Baylor ¹	28-2	13-1
2021-22	Baylor ¹	27-7	14-4
2022-23	Baylor ¹	23-11	11-7
2023-24	Baylor ¹	9-1	0-0
TOTAL	22nd season	449-245	188-164
BAYLOR	21st season	429-234	176-162

- ‡ Baylor played no non-conference schedule due to NCAA sanctions.
- * Two of Baylor's wins were credited to interim head coach Jerome Tang.

 1 NCAA Tournament Appearances | 2 NIT Appearances | 3 COVID-19 pandemic

DDEW VC 2022 24 ODDONENTO

DREW VS. 2023-24 OPPONENTS	
OPPONENT	CAREER
Auburn	3-0
BYU	
Cincinnati	0-1
Cornell	
Duke	0-1
Florida	2-1
Gardner-Webb	
Houston	
Iowa State	20-16
John Brown	2-0
Kansas	8-28
Kansas City	2-1
Kansas State	18-18
Michigan State	2-1
Mississippi Valley	2-0
Nicholls	4-0
Northwestern State	5-0
Oklahoma	19-23
Oklahoma State	25-18
Oregon State	1-0
Seton Hall	
Texas	
TCU	
Texas Tech	
UCF	
West Virginia	16-8
CAREER W-L TOTAL	449-245

3

MISCELLANEOUS STATISTICS
Current Streak Lost 1
Current Home Streak
Current Neutral StreakLost 1
Current Road Streak
Last WinDec. 5 vs. Seton Hall (78-60)
Last Home Win Dec. 2 vs. Northwestern State (91-40)
Last Neutral WinNov. 25 vs. Florida (95-91)
Last Road WinFeb. 27 at Oklahoma State (74-68)
Last Loss Dec. 16 vs. Michigan State (88-64)
Last Home Loss March 4 vs. Iowa State (58-73)
Last Neutral Loss Dec. 16 vs. Michigan State (88-64)
Last Road Loss Feb. 21 at No. 14 Kansas State (65-75)

2023-24 RECORD BY STARTING LINEUP

Dennis (g), Nunn (g), Walter (g), Bridges (f), Missi (c)7-1 Dennis (g), Nunn (g), Walter (g), Bridges (f), Tchamwa Tchatchoua (f).... 2-0

DECORD WHEN			
RECORD WHEN	202	3-24	DREW
	ALL	3·24 B12	ERA
Leading or tied at halftime	7-0	0-0	348-56
Trailing at halftime	2-1	0-0	83-178
Shoot 50 percent or higher	6-0	0-0	194-12
Shoot lower than 50 percent	3-1	0-0	236-223
Shoot higher pct than opponent	8-0	0-0	363-29
Shoot lower percentage than opp	1-1	0-0	68-205
Opp. shoot lower than 50 percent	9-0	0-0	400-124
Opp. shoot 50 percent or higher	0-1	0-0	31-110
Score fewer than 60 points	0-0	0-0	18-54
Score 60-plus points	9-1	0-0	413-181
Score 70-plus points	9-0	0-0	356-79
Score 80-plus points	7-0	0-0	186-15
Score 90-plus points	5-0	0-0	77-4
Score 100-plus points	1-0	0-0	28-0
Opp. score fewer than 50 points	1-0	_	45-1
Opp. score fewer than 60 points Opp. score fewer than 70 points	1-0	-	155-9
	4-0	0-0	307-57
Opp. score fewer than 80 points	7-0	0-0	405-153
Opp. score 80-plus points Opp. score 90-plus points	2-1	0-0	23-81
	1-0	0-0	4-22
More rebounds than opponent	7-0	0-0	319-90
Equal/fewer rebounds than opp. Fewer turnovers than opp.	2-1	0-0	112-144
	3-0	0-0	235-78
Equal/more turnovers than opp.	6-1	0-0	196-156
Games decided by 5 or fewer pts	1-0	0-0	84-68
OT games	0-0	0-0	21-7
Games as a ranked team	9-1	0-0	265-88
Games vs. AP ranked opponents	0-0	0-0	68-110
Games following a win	8-1	0-0	304-133
Games following a loss	1-0	0-0	126-101
More points in paint than opp.	5-0	0-0	294-92
Equal/fewer pts in paint than opp.	4-1	0-0	137-142
More points off TO than opp.	7-0	0-0	277-80
Equal/fewer pts off TO than opp.	2-1	0-0	154-154
More bench points than opp.	7-0	0-0	260-116
Equal/fewer bench points than opp.	2-1	0-0	171-118
More 2nd-chance points than opp.	7-0	0-0	263-125
Equal/fewer 2nd-ch. pts than opp.	2-1	0-0	168-109
Playing in November	7-0	_	98-18
Playing in December	2-1		97-21
Playing in January	0-0	0-0	97-69
Playing in February	0-0	0-0	81-75
Playing in March		0-0	55-51
Playing in April	_	_	4-1

MILESTONE WATCH

- With 15 points against Auburn, **RayJ Dennis** eclipsed the 1,500 point mark for his career (1,614), and dished out his 500th career assist (544) against Kansas City.
- Dennis ranks in the top-11 among active players in career games played (139), and his 544 assists are the fifthmost among active Power Six players.
- Jalen Bridges has 492 rebounds in his career and is 103 points away from 1,000 for his career (897).
- Bridges played his 100th career game on against Oregon State. (11/22/23)
- Caleb Lohner played in his 100th-career game against Kansas City (11/14/23)
- Jonathan Tchamwa Tchatchoua played in his 100th career game against Kansas City after making his careerfirst start at BU in the season-opener against Auburn.
- Tchatchoua is 31 points away from 500 in his Baylor career (469).

NOTABLE STREAKS

- BU has won 86-straight when shooting a higher percentage than its opponent (last loss March 2, 2019 at K-State).
- Baylor has won 50-straight games when shooting 50% or higher (last loss March 18, 2018 vs. Mississippi State).
- BU has appeared in 17-straight AP Polls, the 11th-longest active streak in the nation, and the fourth-longest in the Big 12.

WALKED THE WALK, NOW TALKING THE TALK

- Former BU Player Pat Nunley (1978-81) is entering his 43rd season as a radio analyst for Baylor men's basketball.
- Nunley was named to the Baylor Hall of Fame class of 2023, enshrined on Nov. 3, 2023.
- Playing alongside Southwest Conference Hall of Famer Terry Teagle and first-round pick Vinnie Johnson, Nunley averaged a career-best 12.3 points per game as a junior in 1979-80.
- Nunley started for four years with the Bears, and was named the Bill Henderson SWC Sportsman of the year in 1981.
- His fellow 2023 inductees include J.D. Walton (Football), Ken Quesenberry (football), Max Muncy (baseball), Denes
 Lukacs (tennis), Stan Curry (track and field), Sandy Forsythe Massey (track and field) and Tiffany Townsend (track
 and field).

STUMBLE VS. SPARTY

- BU allowed Michigan State to shoot .633, Baylor's highest opponent FG % allowed since Oklahoma shot .661 from the field on Feb. 26, 2005.
- Baylor failed to take the lead at any point in the game for the first time since Dec. 2, 2018 at Kansas State, snapping a 164 game streak.
- The Bears scored just 17 points in the first half, its fewest since it scored 15 against Wichita State on 12/1/2018.
- RayJ Dennis scored in double figures for the eighth time at Baylor and the 57th time in the last 60 games.

400 WINS AT FERRELL

- With a 78-60 win over Seton Hall in the Big East-Big 12 Battle BU recorded its 400th- all-time win at the famed Ferrell Center.
- BU Improved to a league-best 14-4 in Conference Challenges, and 3-1 in the Big East-Big 12 Battle.
- Baylor is second in the nation and improved to 26-3 when faced with a rest disadvantage.
- RayJ Dennis had a team-high 17 points, with seven assists and five rebounds in 36 minutes.

LOCKED DOWN THE DEMONS

- BU limited Northwestern State to just 14 first-half points, the second-fewest allowed in a half by BU in the Big 12 era (1996-97).
- 40 points were Baylor's fewest allowed since holding No. 6 Villanova to 36 on 12/12/21.
- BU's 51-point win tied for the 12th widest margin of victory in program history and the largest since beating Mississippi Valley by 64 in the season opener last season.
- BU improved to 45-1 under Drew when holding teams under 50 points.
- Yves Missi recorded his second career double-double with 13 points and 10 rebounds, Baylor's third double-double this season.

CRUSHED THE COLONELS

- BU's 108 points were its most since scoring 117 in the season opener against MVSU last year in the season opener.
- Baylor allowed zero second-chance points for the first time since Jan. 4, 2022 when they held Oklahoma scoreless in that category.
- BU's 25 assists were its most since it had 26 against Texas Tech last season (2/4/23).
- Baylor finished the month of November with an undefeated record for the third time in the last four seasons.
- The Bears won seven games in November for the third time in school history (2021 & 2016).

GIVING THANKS FOR ANOTHER REGULAR-SEASON TOURNEY TITLE

- With a win over Florida, BU won it's fifth regular-season tournament title in it's last six opportunities.
- BU improved to 20-11 against SEC opponents during the Drew era, including 15-7 since 2012-13, and six of the last seven games.
- RayJ Dennis took home tournament MVP Honors highlighted by his 24 points and 8 assists against the Gators.
- Jalen Bridges hit five threes and averaged 18.5 points in two games to join Dennis and Ja'Kobe Walter on the all-tournament team.
- Walter averaged 17.5 points per game, including 11 against the Gators in the championship game.

BEARS BEAT THE BEAVERS AT BARCLAYS

- BU improved to 5-0 to start a season for the fourth time in the last six years.
- Ja'Kobe Walter has the most points by a freshman through five games in the Scott Drew Era (96).
- Yves Missi recorded his career-first double-double, BU's first since Flo Thamba had 12 points and 12 rebounds against Texas last season (2/25/23).
- Missi's 14 rebounds are the most by a Baylor player since Mark Vital had 15 vs. Oklahoma State on March 12, 2021.

CRUISING PAST THE 'ROOS

- Jayden Nunn scored 14-straight first-half points en route to a season-high 25 to lead the Bears past Kansas City
- Ja'Kobe Walter poured in 23 for his second 20-point game of the season.
- It marked the first game with two 20-point scorers for BU since Adam Flagler and Keyonte George did it at Kansas 2/18/23
- RayJ Dennis scored 11 points and dished out 8 assists to reach 500 career assists.
- Baylor improved to 4-0 for the fourth time in the last six seasons.

FINDING OTHER WAYS TO WIN

- Despite snapping a streak of 1,032 straight games with at least one 3-pointer, the Bears found a way to win a 77-62 contest against Gardner-Webb.
- Baylor also snapped a streak of 181-straight games of making 2-plus three-pointers.
- Ja'Kobe Walter had a team-high 14-points to lead the Bears for a second time in three games.
- Yves Missi established a career high in points (11), blocks (5) and rebounds (8).

HOLDING OFF JOHN BROWN

- BU improved to 19-2 in home openers under Scott Drew (five straight)
- Baylor shot .563 from the field it's highest shooting percentage, since it shot .567 from the field against McNeese last season (11/23/22).
- The Bears pulled down 21 offensive rebounds, the most since they secured 22 in the season opener against Mississippi Valley last season
- Langston Love matched a career high with 20 points on a career high eight field goals.
- With 15 points, Jayden Nunn scored in double figures for the 26th time in his career and the first time at Baylor.

CAUGHT THE TIGERS BY THE TAIL

- Trailing by 9 at the half and 6 with 6-minutes to play, BU used a 13-2 run over the next five minutes to take control of
 the game and open the season with a win against a power conference opponent for the first time since Colorado in 2013.
- BU improved to 19-2 in season openers under Scott Drew (five-straight wins).
- Five-star freshman Ja'Kobe Walter burst out of the gates with 28-points, the most by a freshman in a debut in program history.
- Walter is one of four freshman in Big 12 history to score at least 28 points in his debut, and the only one to do it
 against a power conference opponent.
- Walter went a perfect 10-for-10 from the free throw line making him the ninth different player in program history to shoot 1.000 percent from the line [min. 10 attempts]

ELEVEN CONSECUTIVE POSTSEASON BERTHS

- Baylor is on a school-record streak of 11-consecutive postseason berths and has appeared in 14 of the last 15
 postseasons. BU made seven postseason appearances in the program's 97 seasons prior to the Scott Drew era.
- Baylor is 1 of 8 teams to appear in every postseason since 2012, joining Gonzaga, Iona, Kansas, Michigan State, Oregon, Saint Mary's and Virginia.
- BU earned NCAA bids in 2012, 2014, 2015, 2016, 2017, 2019, 2021, 2022, and 2023 and NIT bids in 2013 and 2018.
- Baylor has appeared in 13 of 14 postseasons since 2008. Prior to that, Baylor's only postseason berths were in 1946 (NCAA), 1948 (NCAA), 1950 (NCAA), 1987 (NIT), 1988 (NCAA), 1990 (NIT) and 2001 (NIT).

2023-24 HONORS

JALEN BRIDGES

Preseason All-Big 12 (Honorable Mention)
Julius Erving Preseason Top-20
NIT Season Tip-Off All-Tournament Team

RAYJ DENNIS

Preseason All-Big 12 (Honorable Mention) NIT Season Tip-Off Tournament MVP Big 12 co-Newcomer of the Week (11/27)

JA'KOBE WALTER

Preseason Big 12 Freshman of the Year Jerry West Award Preseason Top-20 Big 12 Player of the Week (11/13) NABC Player of the Week (11/14) Wooden Award Preseason Top-50 NIT Season Tip-Off All-Tournament Team

ADJ. POINTS PE	R PUSSESS Baylor	SIUN Opponent
vs. Auburn	1.14	1.06
John Brown	1.33	0.97
Gardner-Webb	1.04	0.84
Kansas City	1.50	0.92
vs. Oregon State	1.22	1.00
vs. Florida	1.28	1.23
Nicholls	1.48	0.96
Northwestern State	1.34	0.59
Seton Hall	1.26	0.97
vs. Michigan State	0.90	1.24
vs. Duke	_	_
Mississippi Valley State	_	_
Cornell	_	_
at Oklahoma State	_	_
BYU	_	-
Cincinnati	_	_
at Kansas State	_	_
at Texas	_	_
TCU	_	_
at UCF	_	-
Iowa State	_	_
Texas Tech	_	_
at Kansas	_	_
Oklahoma	_	_
at West Virginia	_	-
at BYU	_	_
Houston	_	_
at TCU	_	_
Kansas	_	_
Texas	-	_
at Texas Tech	_	_

KENPOM RANKINGS (2023-24 SEASON)						
CATEGORY	NATIONAL	BIG 12				
Team Rankings — +22.07	15th5	5th				
Adj. Offensive Eff. — 121.4	4th	1st				
Adj. Defensive Eff 99.5	70th	13th				

LARGEST	LEADS	8	DEFIC	CITS	
	W/L	HAL	FTIME	LARGEST	LARGES
	SCORE	MA	RGIN	LEAD	DEFICIT
vs. Auburn	W, 88-82	-9	34-43	+6	-9
JOHN BROWN	W, 96-70	+13	47-34	+31	-3
GARDNER-WEBB	W, 77-62	+6	40-34	+16	-3
KANSAS CITY	W, 99-61	+18	51-34	+39	-1
vs. Oregon State	W, 88-72	+18	44-26	+19	_
vs. Florida	W, 95-91	0	41-41	+11	-7
NICHOLLS	W. 108-70	+25	50-25	+41	-7
NORTHWESTERN ST	,	+26	40-14	+51	
SETON HALL	W. 78-60	+10	42-32	+18	-2
vs. Michigan St.	L, 88-64	-28	17-45	_	-30
· ·	•				
vs. Duke	_	_		_	_
MISS. VALLEY	-	_		_	_
CORNELL	-	_		_	_
at Ok. State	-	_		_	_
BYU	-	-		-	-
CINCINNATI	_	_		_	_
at Kansas State	_	_		_	_
at Texas	_	_		_	_
TCU	_	_		_	_
at UCF	-	-		-	-
IOWA STATE	_	_		_	_
TEXAS TECH	_	_		_	_
at Kansas	_	_		_	_
OKLAHOMA	_	_		_	_
at West Virginia	-	_		-	-
at BYU	_	_		_	_
HOUSTON	_	_		_	_
at TCU	_	_		_	_
KANSAS	_	_		_	_
TEXAS	_	-		-	-
at Texas Tech	_	-		_	_

VI					
VS. Auburn W, 88-82	I GAME TR	ENDS			
VS. Auburn W, 88-82		W/I	TIME	TIME	TIME
vs. Auburn W, 88-82 11:08 25:20 3:32 JOHN BROWN W, 96-70 37:09 2:40 0:11 GARDNER-WEBB W, 77-62 32:31 5:34 1:55 KANSAS CITY W, 99-61 39:31 0:09 0:20 vs. Oregon State W, 88-72 39:21 0:00 0:39 vs. Florida W, 95-91 30:39 6:31 2:50 NICHOLLS W, 108-70 39:39 0:00 0:21 NWST W, 91-40 39:27 0:00 0:33 SETON HALL W, 78-60 38:10 0:54 0:56 vs. Michigan St. L, 64-88 0:00 39:18 0:42 vs. Duke — — — — MISS. VALLEY — — — — CORNELL — — — — BYU — — — — EY — — — — INITION OF TAIL<					
JOHN BROWN W, 96-70 37:09 2:40 0:11	ve Auhurn				
GARDNER-WEBB KANSAS CITY W, 77-62 32:31 5:34 1:55 KANSAS CITY W, 99-61 39:31 0:09 0:20 vs. Oregon State W, 88-72 39:21 0:00 0:39 vs. Florida W, 95-91 30:39 6:31 2:50 NICHOLLS W, 108-70 39:39 0:00 0:21 NWST W, 91-40 39:27 0:00 0:33 SETON HALL W, 78-60 38:10 0:54 0:56 vs. Michigan St. L, 64-88 0:00 39:18 0:42 vs. Duke — — — — MISS. VALLEY — — — CORNELL — — — at Olkahoma State — — — BYU — — — CINCINNATI — — — at Texas — — — TOU — — — TOU — —<					
KANSAS CITY vs. Oregon State W, 99-61 ws. 88-72 39:31 ss. 21 0:09 ss. 20 0:20 ss. 39 vs. Florida vs. Florida Ws. 98-72 W, 98-72 39:21 0:00 0:39 vs. Florida NICHOLLS ws. 108-70 39:39 0:00 0:21 NWST Ws. 108-70 39:39 0:00 0:21 NWST Ws. 108-70 39:39 0:00 0:33 SETON HALL Ws. 78-60 38:10 0:54 0:56 vs. Michigan St. Ls. 64-88 0:00 39:18 0:42 vs. Duke					
vs. Oregon State W, 88-72 39:21 0:00 0:39 vs. Florida W, 95-91 30:39 6:31 2:50 NICHOLLS W, 108-70 39:39 0:00 0:21 NWST W, 91-40 39:27 0:00 0:33 SETON HALL W, 78-60 38:10 0:54 0:56 vs. Michigan St. L, 64-88 0:00 39:18 0:42 vs. Duke — — — — MISS. VALLEY — — — — CORNELL — — — — CINCINNATI — — — — BYU — — — — BYU — — — — CINCINNATI — — — — TEVAS — — — — TEVAS — — — — INDWA STATE — — — —					
vs. Florida W, 95-91 30:39 6:31 2:50 NICHOLLS W, 108-70 39:39 0:00 0:21 NWST W, 91-40 39:27 0:00 0:33 SETON HALL W, 78-60 38:10 0:54 0:56 vs. Michigan St. L, 64-88 0:00 39:18 0:42 vs. Duke — — — — MISS. VALLEY — — — — CORNELL — — — — at Oklahoma State — — — — BYU — — — — CINCINNATI — — — — TCU — — — — TCU — — — — TCU — — — — TEXAS TECH — — — — TEXAS TECH — — — —					
NICHOLLS W, 108-70 39:39 0:00 0:21 NWST W, 91-40 39:27 0:00 0:33 SETON HALL W, 78-60 38:10 0:54 VS. Michigan St. L, 64-88 0:00 39:18 0:42 VS. Duke - - - - MISS. VALLEY - - - CORNELL - - - At Oklahoma State - - BYU - - - CINCINNATI - - - At Kansas State - - - At UCF - - - IOWA STATE - - - At Kansas - - At Kansas - - At Kansas - - At Kansas - - At UCF - - At Kansas - - At West Virginia - - At BYU - - At West Virginia - - At TEXAS -	vs. oregon state	W, 00-72	39.21	0.00	0.39
NICHOLLS W, 108-70 39:39 0:00 0:21 NWST W, 91-40 39:27 0:00 0:33 SETON HALL W, 78-60 38:10 0:54 VS. Michigan St. L, 64-88 0:00 39:18 0:42 VS. Duke - - - - MISS. VALLEY - - - CORNELL - - - At Oklahoma State - - BYU - - - CINCINNATI - - - At Kansas State - - - At UCF - - - IOWA STATE - - - At Kansas - - At Kansas - - At Kansas - - At Kansas - - At UCF - - At Kansas - - At West Virginia - - At BYU - - At West Virginia - - At TEXAS -	ua Elorido	W 0E 01	20.20	0.21	2.50
NWST W, 9140 39:27 0:00 0:33 SETON HALL W, 78-60 38:10 0:54 0:56 vs. Michigan St. L, 64-88 0:00 39:18 0:42 vs. Duke					
SETON HALL v./78-60 vs. Michigan St. L. 64-88 0:00 38:10 0:54 0:56 0:42 vs. Michigan St. L. 64-88 0:00 39:18 0:42 vs. Duke MISS. VALLEY — — — — MISS. VALLEY — — — — CORNELL CORNEL CORNE					
vs. Michigan St. L, 64-88 0:00 39:18 0:42 vs. Duke — — — — MISS. VALLEY — — — — CORNELL — — — — — at Oklahoma State — — — — — — BYU — — — — — — — CINCINNATI —<					
VS. Duke					
MISS. VALLEY	vs. Michigan St.	L, 64-88	0:00	39:18	0:42
MISS. VALLEY	Duli				
CORNELL		_	_	_	_
at Oklahoma State		_	_	_	_
BYU		_	_	_	_
CINCINNATI		e –	_	_	_
at Kansas State	RAA	_	_	_	_
at Kansas State	CINCINNATI	_	_	_	_
at Texas					
TCU					
at UCF		_	_	_	_
TOTAL O				_	
TEXAS TECH	at our	_	_	_	_
at Kansas	IOWA STATE	_	_	_	_
at Kansas	TEXAS TECH	_	_	_	_
OKLAHOMA - - - - at West Virginia - - - - at BYU - - - - HOUSTON - - - - at TCU - - - - KANSAS - - - - TEXAS - - - - at Texas Tech - - - - TOTAL 307:35 79:26 11:59		_	_	_	_
at West Virginia	OKLAHOMA	_	_	_	_
at BYU		_	_	_	_
HOUSTON	at 1100t 111ga				
at TCU	at BYU	_	_	_	_
KANSAS - <th>HOUSTON</th> <th>_</th> <th>_</th> <th>_</th> <th>_</th>	HOUSTON	_	_	_	_
TEXAS at Texas Tech	at TCU	_	_	_	_
at Texas Tech – – – – TOTAL 307:35 79:26 11:59	KANSAS	_	_	_	_
TOTAL 307:35 79:26 11:59	TEXAS	_	_	_	_
TOTAL 307:35 79:26 11:59					
	at Texas Tech	-	_	-	-
	ΤΠΤΔΙ		307-35	79-26	11.59
(10.3/0) (13.3/0) (3.0/0)	TOTAL				
			(10.3/0)	(13.3/0)	(3.0 /0)

THREE-STRAIGHT TOP-THREE SEEDS

- Last season, Baylor earned its third-straight top-three seed for a third-straight NCAA Tournament joining Kansas, Gonzaga and Purdue as the only four teams to accomplish that.
- 2023 marked the fourth time BU has earned a No. 3 seed after also doing it in 2010, 2012, 2015 and 2017.
- Baylor has earned a top-3 seed in 7 of the last 13 NCAA Tournaments.
- BU is 17-6 in NCAAT games as the higher seed, but 2021 was the first time as a higher seed after the Sweet 16.
- BU is 3-5 in NCAAT games as the lower/same seed, though four of those five losses were to top-2 seeds.

A TOP-25 STAPLE

- BU has now been ranked in 79 of the last 80 AP Polls.
- Ranked as high as No. 6 this year, The Bears have now been ranked in the top-10 for a fifth-straight year, one of
 just four programs (Duke, Gonzaga and Kansas) to accomplish that feat.
- BU spent a school-record 54 weeks in the AP Top-10 from Dec. 16, 2019-Dec. 5, 2022.
- Baylor set a school-record streak of 65-straight weeks ranked in the AP Top 25 (previous record was 25). The streak lasted from Nov. 5, 2019 to Jan 9, 2023 (1,161 Days).

THE BIG 12'S MOST WINS IN CONFERENCE CHALLENGES

- Baylor is 14-4 in conference challenges 8-2 in Big 12/SEC Challenge, 3-1 in Big 12/Pac-12, 3-1 in Big 12/Big East.
- Baylor's 14-4 record in conference challenges (Big 12-Big East, Big 12/SEC, Big 12/Pac-12) is best in the Big 12, followed by Kansas at 12-7, OSU at 11-8, Iowa State at 10-8, Texas Tech at 10-9, OU at 10-9, Texas at 8-9, TCU at 7-7, K-State at 7-11 and WVU at 5-10.

SUCCESS IN TOURNAMENTS

- Baylor is 42-13 in regular-season tournaments during the Drew era, including titles in 4 of the last 5 tournaments.
- BU is 29-5 in its eight regular-season tournaments since 2013-14, going 3-1, 3-1, 3-1, 4-0, 4-0, 3-1, 3-0, 3-0, 1-1 and 2-0.
- BU advanced to championship games in the 2007 Paradise Jam (won), 2008 76 Classic (lost), 2011 Las Vegas
 Classic (won), 2013 Maui Invitational (lost), 2014 Las Vegas Invitational (lost), 2016 Battle 4 Atlantis (won), 2017
 Hall of Fame Classic (won), 2019 Myrtle Beach Invitational (won) and 2021 Battle 4 Atlantis (won).
- Baylor has won seven regular-season tournament titles under Drew 2023 NIT Season Tip-Off, 2021 Battle 4
 Atlantis, 2019 Myrtle Beach Invitational, 2017 Hall of Fame Classic, 2016 Battle 4 Atlantis, 2011 Las Vegas
 Classic and 2007 Paradise Jam.

RANKED IN EVERY AP TOP 25 SPOT IN LAST 8 YEARS

- Baylor has been ranked in every AP Top 25 spot at some point in the last 8 years (since March 2, 2015).
- The Bears were ranked in every AP Top 10 spot at some point over the last three seasons (since Dec. 6, 2021).
 RANK LAST TIME

No. 1 – Jan. 10, 2022	No. 14 – Feb. 6, 2023
No. 2 – Dec. 6, 2021	No. 15 - Nov. 13, 2023
No. 3 – March 7, 2022	No. 16 - Oct. 21, 2019
No. 4 – March 14, 2022	No. 17 – Jan. 23, 2023
No. 5 - Nov. 14, 2022	No. 18 - Dec. 2, 2019
No. 6 – Dec. 11, 2023	No. 19 – Jan. 2, 2023
No. 7 – Feb. 27, 2023	No. 20 - Oct. 16, 2023
No. 8 – Jan. 31, 2022	No. 21 – Jan. 16, 2023
No. 9 – Nov. 27, 2023	No. 22 - Nov. 20, 2017
No. 10 - Dec. 19, 2023	No. 23 - Dec. 4, 2017
No. 11 – March 13, 2023	No. 24 - Nov. 18, 2019
No. 12 – Nov. 20, 2023	No. 25 - Nov. 13, 2017
No. 13 – Jan. 18, 2016	

SCOTT DREW COACHING TREE

- Four current Division I head coaches took their first DI head coaching jobs after stints on Scott Drew's BU staff.
- Jerome Tang is in his second year as head coach at Kansas State. He was a member of Drew's original Baylor staff in 2003-04 and spent 19 years with Drew.
- Grant McCasland is in his first season as head coach at Texas Tech. He spent five years as a Baylor assistant before taking over as Arkansas State head coach for one season in 2016-17.
- Matthew Driscoll is in his 15th season as head coach at North Florida after six seasons as a Baylor assistant.
- Paul Mills is in his first season as head coach at Wichita State. He was a member of Drew's original Baylor staff in 2003-04 and spent 14 years with Drew, the final eight as an assistant coach.
- All four former assistants have led their teams to NCAA Tournaments Driscoll led UNF to the 2015 NCAA
 Tournament, while McCasland took UNT to the 2021 Second Round and Mills took ORU to the 2021 Sweet 16.
- Additionally, McCasland led North Texas to the NIT Championship in 2023, prior to leaving for Texas Tech.
- Drew is 0-2 all time when facing a former assistant as a head coach.

PROTECTING HALFTIME LEADS

- Baylor is 120-12 when leading at halftime since the start of 2017-18.
- Baylor has won 89% of its games (238-29) when leading at the half in the last 10+ seasons ... 7-0 in 2023-24,
 19-5 in 2022-23 20-3 in 2021-22, 24-0 in 2020-21, 21-2 in 2019-20, 15-3 in 2018-19, 15-0 in 2017-18, 18-3 in 2016-17, 18-2 in 2015-16, 21-7 in 2014-15, 18-2 in 2013-14, 17-1 in 2012-13 and 26-1 in 2011-12.
- BU has won 42% of games in which it's been tied or trailing at the half since 2011-12, going 63-86 in those.

SECOND-MOST WINS AMONG BIG 12 TEAMS IN LAST 11 YEARS

- Baylor's 304-118 record since 2011-12 trails only Kansas (341-87) among Big 12 teams.
- Houston (295-118) is third, Cincinnati (290-121) is fourth, BYU (286-132) is fifth, Texas (248-166) is sixth, lowa State (245-164) is seventh, West Virginia (248-167) is eighth, Oklahoma (239-161) is ninth, Kansas State (241-170) is 10th, Texas Tech (228-176) is 11th, Oklahoma St. (221-181) is 12th UCF (216-166) is 13th and TCU (215-192) is 14th.
- Baylor has averaged 24.6 wins per season over the last 11 seasons since 2011-12.

NON-CONFERENCE HIGHLIGHTS

- Baylor is 14-3 against the Big East during the Drew era.
- The Bears are 20-11 against the SEC during the Drew era, including 15-7 since 2012-13.
- Baylor is 5-0 against Big Ten teams since 2016 with two wins over Michigan State and Wisconsin, along with a win over Illinois.
- The Bears are 11-1 against their last 12 Pac 12 opponents, with wins in each of their last 6 meetings against teams from out west.
- Drew is 6-6 against the ACC since BU's first year without scholarship restrictions in 2007-08.

POINT GUARDS THRIVE IN DREW'S SYSTEM

- Twelve of Baylor's 13 starting point guards during the Scott Drew era have earned All-Big 12 recognition.
- Baylor's starting point guard has earned All-Big 12 recognition in 17 of 18 seasons since 2004-05.
- Adam Flagler (2023), James Akinjo (2022), Jared Butler (2019, 2020, 2021), Davion Mitchell (2020, 2021),
 Makai Mason (2019), Manu Lecomte (2017, 2018), Lester Medford (2016), Kenny Chery (2014, 2015), Pierre Jackson (2012, 2013), Tweety Carter (2010), Curtis Jerrells (2007, 2008, 2009) and Aaron Bruce (2005, 2006, 2007) have earned All-Big 12 recognition.

54 PRO PLAYERS IN DREW ERA

- In Scott Drew's 20 years at Baylor, 54 of his players have gone on to professional careers.
- Eight Bears are currently on NBA rosters Kendall Brown (Pacers), Jared Butler (Wizards), Keyonte George (Jazz), Davion Mitchell (Kings), Royce O'Neale (Nets), Taurean Prince (Lakers), Jeremy Sochan (Spurs) and Ishmail Wainright (Trail Blazers).
- In addition to the eight current NBA players, eight more of Drew's former players have played in the NBA (most recent team) — Quincy Acy (Raptors), Freddie Gillespie (Raptors), Pierre Jackson (Mavs), Cory Jefferson (Suns), Perry Jones III (Thunder), Quincy Miller (Kings), Johnathan Motley (Clippers) and Ekpe Udoh (Jazz).
- With his selection to the rookie team in the Rising Stars Challenge in 2023, **Jeremy Sochan** became the first player in program history to be a participant in the NBA's All-Star Weekend.

HISTORY OF DEVELOPMENT WITH REDSHIRTS

- Baylor has a track record of success when redshirting players. Adam Flagler, Davion Mitchell, MaCio Teague, Freddie Gillespie, Mark Vital, Ekpe Udoh, Johnathan Motley, Cory Jefferson, Brady Heslip, Jo Lual-Acuil Jr., Manu Lecomte have all gone on to professional careers after redshirting.
- Jonathan Tchamwa Tchatchoua redshirted in 2019-20 while sitting out to satisfy NCAA transfer rules,
 Langston Love redshirted during the 2021-22 season and Dantwan Grimes elected to redshirt for 2022-23.
- Freshman Omar Adegbola has elected to use a redshirt year in 2023-24.

BAYLOR BASKETBALL ON THE RADIO

- Baylor basketball is aired live via the Baylor Sports Media Network from Playfly on ESPN Central Texas and Flagship station 1660AM/92.3 FM ESPN Radio (KRZI) in Waco and worldwide on Sirius/XM Radio.
- Games are broadcast by the "Voice of the Bears" John Morris, who was named NSMA 2019 Texas co-Sportscaster of the Year on Jan. 13, 2020, and Baylor Hall of Famer Pat Nunley.
- Morris is in his 40th year doing BU broadcasts (29th full-time), and Nunley is in his 43rd season as analyst.
- All of Baylor's games can be heard live on the Internet at https://www.centexsportsfan.com.

OFFENSIVE REBOUNDING A BAYLOR STAPLE

- BU is 2nd in the conference (9th in the nation) in offensive rebound % (38.5%) according to KenPom.
- Baylor has ranked top-13 nationally in offensive rebounding percentage in nine of the last 10 seasons since 2013 14, including six times ranked in the nation's top-5. The Bears only cracked the top-20 once in Drew's first 10 years.
- Baylor finished ranked No. 13 nationally in 2021-22, No. 5 nationally in 2020-21, No. 8 in 2019-20, No. 2 in 2018-19, No. 9 in 2017-18, No. 3 in 2016-17, No. 4 in 2015-16, No. 1 in 2014-15 and No. 3 in 2013-14. Prior to that top-10 streak, BU's best rank was No. 16 in 2011-12.

		GAME 11 — DUKI
DOUBLE-FIGUR	E GAM	ES
POINTS	23-24	CAREER
RayJ Dennis	8	85 (8 at BU)
Jalen Bridges	5	39 (24 at BU)
Jayden Nunn	4	29 (4 at BU)
J. Tchamwa Tchatchoua	0	19 (18 at BU)
Caleb Lohner	1	19 (3 at BU)
Langston Love	6	16
Yves Missi	7	7
Ja'Kobe Walter	6	6
Josh Ojianwuna	1	3
REBOUNDS	23-24	CAREER
Caleb Lohner	0	11 (1 at BU)
J. Tchamwa Tchatchoua	0	11 (9 at BU)
Jalen Bridges	0	5 (1 at BU)
RayJ Dennis	0	4 (0 at BU)
Josh Ojianwuna	1	2
Yves Missi	2	2
ASSISTS	23-24	CAREER
RayJ Dennis	1	3 (1 at BU)
DOUBLE-DOUBLES	23-24	CAREER
RayJ Dennis	1	6 (1 at BU)
J. Tchamwa Tchatchoua	0	5 (4 at BU)
Jalen Bridges	0	3 (1 at BU)
Caleb Lohner	0	2 (0 at BU)
Yves Missi	2	2
Josh Ojianwuna	0	1
20+ POINTS	23-24	CAREER
RayJ Dennis	1	22 (1 at BU)
naya Dellilis	ı	22 (1 at bu)
Jalen Bridges	2	6 (4 at BU)
,	•	
Jalen Bridges	•	6 (4 at BU)
Jalen Bridges Jayden Nunn	2 -	6 (4 at BU) 4 (0 at BU)
Jalen Bridges Jayden Nunn Ja'Kobe Walter	2 - 3	6 (4 at BU) 4 (0 at BU) 3

PARTICIPATION

CAREER STARTS

96 Jalen Bridges (44 at BU)

74 Jayden Nunn (10 at BU)

44 Caleb Lohner (0 at BU)

13 Jonathan Tchamwa Tchatchoua (2 at BU)

10 Ja'Kobe Walter

8 Yves Missi

2 Langston Love

CAREER GAMES PLAYED (NCAA)

139 RayJ Dennis (10 at BU)

106 Caleb Lohner (44 at BU)

105 Jalen Bridges (44 at BU)

103 Jonathan Tchamwa Tchatchoua (72 at BU)

76 Jayden Nunn (10 at BU)

40 Langston Love

39 Josh Ojianwuna

13 Austin Sacks

10 Miro Little

10 Yves Missi10 Ja'Kobe Walter

9 Dantwan Grimes

SPECIALTY STATISTICS

(PP - Paint; POT - Turnovers; 2nd - Second chance; BP - Bench)

[BAYLOR-OPPONENT]												
OPPONENT	PP	POT	2ND	ВР								
vs. Auburn	32-34	18-16	17-12	25-39								
John Brown	66-28	25-16	18-16	52-15								
Gardner-Webb	48-34	13-11	14-4	29-19								
Kansas City	30-36	14-19	7-11	26-20								
vs. Oregon State	52-38	25-7	9-2	21-24								
vs. Florida	26-38	13-21	14-16	26-14								
Nicholls	42-28	15-2	11-0	62-27								
Northwestern State	36-18	32-6	17-3	29-13								
Seton Hall	28-34	17-14	16-7	19-9								
vs. Michigan State	28-42	22-29	6-15	19-35								
vs. Duke	_	_	_	_								
Mississippi Valley	_	_	_	_								
Cornell	_	_	_	_								
at Oklahoma State	_	_	_	_								
BYU	_	-	-	-								
Cincinnati	_	_	_	_								
at Kansas State	_	_	_	_								
at Texas	_	_	_	-								
TCU	_	_	_	_								
at UCF	_	_	_	-								
Iowa State	_	_	_	_								
Texas Tech	_	_	_	_								
at Kansas	_	_	_	_								
Oklahoma	_	_	_	_								
at West Virginia	_	_	_	_								
at BYU	_	-	-	-								
Houston at TCU	_	_	_	_								
at 100 Kansas	_	_	_	_								
Texas	_	_	_	_								
	_	_	_	_								
at Texas Tech	_	-	_	-								
BAYLOR TOTAL	388	194	129	308								
Baylor Average	38.8	19.4	12.9	30.8								
OPP TOTAL	330	141	86	215								
Opp Average	33.3	14.1	8.6	21.5								
	00.0		0.0									

RUN TRACKER		
GAME	BAYLOR	OPPONENT
vs. Auburn	11-0	7-0
John Brown	13-0	6-0
Gardner-Webb	8-0	7-0
Kansas City	11-0	5-0
vs. Oregon State	8-0	6-0
vs. Florida	10-0	7-0
Nicholls	9-0	5-0
Northwestern State	11-0	5-0
Seton Hall	10-0	7-0
vs. Michigan State	9-0	13-0

vs. Duke Mississippi Valley Cornell Oklahoma State RYII

Cincinnati at Kansas State at Texas TCU at UCF

lowa State Texas Tech at Kansas Oklahoma at West Virginia

at BYU Houston at TCU Kansas

at Texas Tech

BREAKTHROUGH IN BIG 12

- BU is 152-92 in Big 12 play in 14 seasons since 2010 after going 59-149 in the league's first 13 seasons.
- BU is 166-110 in Big 12 play in 16 seasons since 2008 after going 45-131 in the league's first 11 seasons.
- Baylor is 71-55 in Big 12 road games since 2012, second-best in the league behind only Kansas (81-47).
- BU has won 8+ Big 12 games in 12-straight seasons after winning 8+ just 3 times in the league's first 15 years.
- BU has double-digit Big 12 wins in five-straight seasons, 8 of the last 9 years and 10 of the last 14 seasons. BU
 didn't reach double-digit Big 12 wins in any of its first 13 years in the league before reaching 10+ for the first
 time in 2010.

DREW IS THIRD BIG 12 COACH TO REACH 150 CONFERENCE WINS

- Scott Drew joined Rick Barnes and Bill Self as the only coaches to reach 150 Big 12 wins on March 4, 2021 vs. OSU.
- Drew needed 136 games over 2,940 days for his first 50 Big 12 wins (50-86), 88 games over 1,821 days for his next 50 Big 12 wins (50-38) and only 77 games over 1,493 days for his next 50 Big 12 wins (50-27).

IMPRESSIVE NON-CONFERENCE NUMBERS AT HOME

- Baylor is 86-4 in its last 90 non-conference home games dating back to Dec. 12, 2012.
- Baylor is 150-16 in non-conference home games in the **Drew era**, including 122-8 since 2007-08.
- Baylor is 65-8 in home games against unranked opponents (including Big 12 play) since 2016-17.

GRADUATING 91 PERCENT OF SENIORS

- Since Scott Drew took over the Baylor Basketball program in 2003, 40 of 44 scholarship players who have
 played their final years of collegiate eligibility under Drew have graduated from Baylor.
- Players recruited by Drew to graduate at Baylor: Tim Bush, Patrick Fields, Aaron Bruce, Mamadou Diene, Delbert Simpson, Curtis Jerrells, Henry Dugat, Kevin Rogers, Tweety Carter, Josh Lomers, Ekpe Udoh, Fred Ellis, Quincy Acy, Anthony Jones, J'mison Morgan, A.J. Walton, Cory Jefferson, Brady Heslip, Gary Franklin, Kenny Chery, Royce O'Neale, Lester Medford, Rico Gathers, Taurean Prince, Al Freeman, Johnathan Motley, Ishmail Wainright, Manu Lecomte, Jo Lual-Acuil Jr., Nuni Omot, Jake Lindsey, King McClure, Freddie Gillespie, Devonte Bandoo, MaCio Teague, Jared Butler, Mark Vital, Flo Thamba, Matthew Mayer and Adam Flagler.

BEST IN TEXAS

- Baylor is 81-22 against in-state opponents since the start of the 2011-12 season, and the Bears have advanced deeper into postseason play than any of Texas' 23 Division I teams in five of the last ten seasons.
- BU is a combined 93-26 against Lone Star State teams over the last 14 seasons after going 10-27 against in-state teams in Scott Drew's first six seasons at Baylor (5-2 in 2022-23, 5-2 in 2021-22, 6-0 in 2020-21, 6-1 in 2019-20, 4-5 in 2018-19, 6-3 in 2017-18, 7-1 in 2016-17, 9-3 in 2015-16, 10-1 in 2014-15, 6-3 in 2013-14, 7-1 in 2012-13, 10-0 in 2011-12, 5-3 in 2010-11 and 9-1 in 2009-10).
- Additionally, 10 of the 30 NBA Draft picks from Texas colleges since 2012 have come from Baylor. Texas (seven), SMU (three), Texas Tech (three), Texas A&M (two), Houston (two), North Texas (one), TCU (one) and UT Arlington (one) have also had players selected in the last 10 NBA Drafts.

BIG 12 BOASTS SOME OF THE BEST

- The Big 12 has won two of the last three NCAA men's basketball national championships, played in three of the last four national championship games and appeared in four of the last five Final Fours.
- It's the only conference to have a representative in the title game in three of the last four seasons.
- in 2021 and 2022, The Big 12 becamse the first conference to win back-to-back national championships since the ACC in 2009 and 2010.
- 57% percent of the current Big 12 institutions have advanced to the Final Four since 2002, the highest percentage among conferences.
- The Big 12 finished first in conference NET average last season and has led the nation in NET/RPI ratings six of the last nine seasons. The Big 12 also led all leagues in strength of schedule.

FERRELL CENTER RECORDS

BAYLOR

INDIVIDUAL

Points, Game: 43 — LaceDarius Dunn vs. Morgan State, 1/4/11

Points, Half: 29 — LaceDarius Dunn vs. Morgan State, 1/4/11 [2nd half]
Field Goals Made: 14 — Makai Mason vs. TCU. 2/2/19 [20 attempts]

Field Goals Attempted: 27 - LaceDarius Dunn vs. Hartford, 11/15/09 [11 made]

Field Goal Percentage (minimum 10 made):

91.7 — Terry Black vs. North Texas, 12/21/99 [11-of-12]

3-Point Field Goals Made: 10 — LaceDarius Dunn vs. Morgan State, 1/4/11 [18 attempts];

MaCio Teague vs. Texas Tech, 3/7/21 [12 attempts]

3-Point Field Goals Attempted: 18, twice - Aundre Branch vs. Tulsa, 1/5/93 [8 made];

LaceDarius Dunn vs. Morgan State, 1/4/11 [10 made]

3-Point Field Goal Percentage (minimum 5 made):

1.000 — John Lucas III vs. Cal State Fullerton, 11/29/01 [5-of-5]

Free Throws Made: 17 — Pierre Jackson vs. Arizona State, 3/22/13 [21 attempts]

Free Throws Attempted: 21 — Pierre Jackson vs. Arizona State, 3/22/13 [17 made]

Free Throw Percentage (minimum 12 made):

1.000— David Wesley vs. Arkansas, 2/10/90 [12-of-12]

Rebounds: 28 — Rico Gathers vs. Huston-Tillotson, 1/21/15 **Assists**: 19 — Nelson Haggerty vs. Oral Roberts, 3/27/93

Blocked Shots: 10, twice — Brian Skinner vs. Eastern Washington, 11/29/97;

Ekpe Udoh vs. Morgan State, 1/6/10

Steals: 8 — Joey Fatta vs. Iowa State, 12/5/90

Turnovers: 9, twice - Terry Black vs. North Texas, 12/21/99;

A.J. Walton vs. Oklahoma State, 1/22/11

TFΔM

Points, Game: 118 – vs. Savannah State, 12/17/17 Points, Half: 64 – vs. Oral Roberts, 3/27/93 [1st half] Points. Combined: 226 – vs. Oral Roberts. 3/27/93

Margin of Victory: 69 — vs. Hardin-Simmons, 1/19/13 [107-38] Margin of Defeat: 31 — vs. Texas Tech, 2/11/95 [91-122] Points in a Loss: 100 — vs. Texas, 1/23/95 [100-107, 0T]

Field Goals Made: 46, twice - vs. Texas State, 11/28/89 [95 attempts];

vs. Oral Roberts, 2/27/93 [82 attempts]

Field Goals Attempted: 95 — vs. Texas State, 11/28/89 [46 made]
Field Goal Percentage: .661 — vs. Texas Southern, 12/14/17 [41-of-62]
3-Point Field Goals Made: 18 — vs. Central Arkansas, 11/5/19 [33 attempts]
3-Point Field Goals Attempted: 37 — vs. Northwestern State, 11/27/02 [9 made]

3-Point Field Goal Percentage (minimum 10 made):

.706 — vs. Central Arkansas, 11/10/17 [12-of-17]

Free Throws Made: 36 — vs. Texas, 1/5/13 [45 attempts]

Free Throws Attempted: 49 — vs. Rice, 1/23/93 [33 made]

Free Throw Percentage (minimum 10 made): 1.000 - vs. TCU, 1/11/14 [21-of-21]

Rebounds: 69 — vs. North Texas, 12/17/88 Assists: 33 — vs. Oral Roberts, 3/27/93 Blocked Shots: 15 — vs. Morgan State, 1/6/10 Steals: 21 — vs. Iowa State, 12/5/90

Turnovers: 29 — vs. Alaska-Fairbanks. 11/30/99

DUNKS

BAYLOR 38, OPPONENT 18

- 20 Yves Missi
- 6 Caleb Lohner
- 6 Josh Ojianwuna
- Jalen Bridges
- 3 RayJ Dennis
 - Ja'Kobe Walter
- Dantwan Grimes
- Miro Little
- Dantwan Grimes

FERRELL CENTER RECORDS

OPPONENT

INDIVIDUAL

Points, Game: 44 — Michael Beasley, Kansas State (2/23/08)

Points, Half: 28 — Michael Beasley, Kansas State (2/23/08) [1st half]

Field Goals Made: 17 — Ray Thompson, Oral Roberts (2/27/93) [32 attempts]

Field Goals Attempted: 32, twice — Ray Thompson, Oral Roberts (2/27/93) [17 made];

C.J. McCollum, Lehigh (11/9/12) [14 made] Field Goal Percentage (minimum 10 made):

81.3 — Daniel Gibson, Texas (1/21/06) [13-of-16]

3-Point Field Goals Made: 9 — Daniel Gibson, Texas (1/21/06) [12 attempts] **3-Point Field Goals Attempted:** 19 — Cory Carr, Texas Tech (2/15/97) [4 made]

3-Point Field Goal Percentage (minimum 5 made): 100.0, twice — Jeff Hawkins, Kansas (1/25/05) [5-of-5]; Darius Williams, Prairie View A&M (11/12/18) [5-of-5]

Free Throws Made: 15 — Michael Beasley, Kansas State (2/23/08) [15 attempts] Free Throws Attempted: 19 — Damon Hancock, SMU (11/27/01) [12 made]

Free Throw Percentage (minimum 12 made):

1.000 — Michael Beasley, Kansas State (2/23/08) [15-of-15] 1.000 — Barry Brown, Kansas State (1/22/18) [12-of-12]

Rebounds: 23 - Tony Berg, UMKC (12/3/96)

Assists: 12, twice — last by Andres Torres, Hartford (11/15/09)

Blocked Shots: 9 — Sagaba Konate, West Virginia (2/20/18)

Steals: 7, several times — last by Xavier Henry, Kansas (1/20/10)

Turnovers: 9, four times — last by Brandon Riley, South Carolina State (11/22/11)

TEAM

Points, Game: 122 — by Texas Tech, 2/11/95
Points, Half: 65 — by Texas Tech, 2/11/95 [2nd half]
Points in a Loss: 102 — by TCU, 2/27/93 [124-102]
Field Goals Made: 39 — by Oklahoma, 2/26/05 [59 attempts]
Field Goals Attempted: 81 — by Texas Tech, 2/11/95 [37 made]
Field Goal Percentage: .661 — by Oklahoma, 2/26/05 [39-of-59]
3-Point Field Goals Made: 20 — by Savannah State, 12/17/17 [51 att]
3-Point Field Goals Attempted: 51 — by Savannah State, 12/17/17 [20 made]

3-Point Field Goal Percentage (minimum 10 made):

.625 - by Wichita State, 12/2/17 [10-of-16]

Free Throws Made: 28 — by Arizona, 12/7/19 [34 attempts]
Free Throws Attempted: 36 — by South Carolina, 11/12/13 [25 made]

Free Till UNS Attempted. 50 — by South Carolina, 11/12/15 [25 made]

Free Throw Percentage (min. 10 made): .929 [13-of-14] — by Northwestern State, 12/8/15

Rebounds: 53 — by TCU, 12/7/02 Assists: 30 — by Texas Tech, 2/12/02 Blocked Shots: 13 — by West Virginia, 2/20/18 Steals: 18 — by Alaska-Fairbanks, 11/30/99

FERRELL CENTER

The Ferrell Center, home to Baylor's basketball and volleyball programs for more than 30 years, continues to undergo upgrades to maintain its standard as one of the region's finest facilities. The improvements have given the Bears the type of arena necessary to compete in the Big 12 Conference.

The most recent upgrade to the Ferrell Center was a new hardwood floor installed prior to the 2014-15 season. Baylor also added a state-of-the-art, center-hung video board built by Mitsubishi in October 2010. The video board includes four LED screens, each measuring 8.53 feet by 16.01 feet. The lower LED ring is 2.93 feet by 15.96 feet and the upper LED ring is 2.13 feet by 25.82 feet. Weighing in at nearly 22,000 pounds, the total project cost \$3.2 million. In addition to the center-hung video board, Baylor also installed four upper corner boards that have video capability; those boards display in-game individual and team statistics. Four floor-level boards were installed as well as 12 upper arena ribbon boards located at each of the arena entrances.

Another major upgrade was the construction of the Lt. Jack Whetsel Jr. Practice Facility. The 42,990 square-foot addition includes the Hawkins practice courts, the Getterman Office Suites for the coaching staffs, and Gray's Gym, named by R.T. Gray in memory of his son, R.B. Gray. Other improvements include the Hall of Honor entry, the Stone Reception Room VIP area, as well as upgrades to the training room, media room and visiting locker room. The \$8 million Whetsel Practice Facility was dedicated on September 8, 2006. Previous upgrades to the Ferrell Center have included: new state-of-the-art locker rooms in 2004.

Built in 1988 at a cost of \$12.5 million, the gold-domed Ferrell Center is located on a 14-acre tract on the corner of University Parks Drive and Texas Highway 6 (LaSalle Avenue).

Capacity for basketball events is 10,284 and 6,000 for volleyball matches, while conventions, concerts, graduation exercises and convocations can seat 12,000.

The Ferrell Center is named in memory of Charles Robert Ferrell, who

died in 1967 during his sophomore year at Baylor. The arena is named in honor of Paul J. Meyer Sr., of Waco.

A major portion of the construction cost was provided by the estate of the late Mr. and Mrs. Monroe Ferrell of Houston, in memory of their son. Monroe Ferrell, a 1938 graduate of Baylor, operated a concrete pipe business in Houston until his death in December 1981, seven years after the death of his wife.

Other significant contributions came from Paul J. Meyer Sr., Emil H. Meyerhoff and the late J.E. and L.E. Mabee Foundation of Tulsa, Okla. Meyer is founder and chairman of the board of Success Motivation International, Inc., and of the Eureka Corporation. The Meyerhoff estate, through the auspices of executor Bill Patterson of McAllen, provided the University with a large gift.

Groundbreaking for the Ferrell Center was held July 1, 1987, and a women's basketball game between Baylor and Texas State on Nov. 25, 1988, was the first sporting event held. The first men's basketball game was Nov. 29, 1988, a loss to San Diego State.

The height of the facility is 111 feet, and the dome covers three acres and weighs 175 tons. Lighting capacity on the floor is 150-foot candles. The arena is designed with 42-tiered levels of seats, including nine rows of retractable seats at courtside. Banquet accommodations can be arranged for 1,000 people on the main floor.

The lower level of the building houses some of the finest basketball locker rooms in the country. Customized wooden cabinet lockers have been built for both the men's and women's locker rooms. Also, on the lower level are visiting team locker rooms, coaches' and officials dressing rooms, a warming kitchen, media room, interview room and general storage.

The Ferrell Center has been the site of Dallas Mavericks exhibition games, and the facility has also hosted the Mavericks' and Phoenix Suns' training camps. Former President Ronald Reagan spoke to a Republican political rally in the first event held under the golden dome in 1988.

3,287

3,998

3,319

5,856

4.835

RECORD

4-11

9-6

11-3

11-3

ATTENDANCE

49,297

59,968

59,092

46,459

81,983

67,693

YEAR-BY-YEAR ATTENDANCE

15

15

14

14

MISCELLANEOUS
SEASON
Most Games Played: 20 — 2012-13
Highest Attendance : 161,047 — 2022-23 [18 games]
Highest Average Attandance : 9,473 — 2022-23 [161,047 in 18 games]
Most Wins : 16 – 2014-15 [16-2]
Most Losses: 11 — twice; 1988-89 [4-11] and 2003-04 [6-11]
Fewest Wins: 4 — twice; 1988-89 [4-11] and 2005-06 [4-4]
Fewest Losses: 0 — 2020-21 [11-0]

Fewe	st Losses: 0 — 20	20-21 [11-0]				1994-95	14	52,654 50,586	3,613	7-8 7-7
						1996-97	17	72,860	4,286	14-3
T0	P 30 FERRE	LL CENTER CF	ROWDS			1997-98	14	73,290	5,235	10-4
	ATTENDANCE	OPPONENT	DATE	W/L	SCORE	1998-99	15	40,338	2,689	5-10
1.	10,628	Kansas	2/26/22	W	80-70	1999-00	18	58,440	3,247	11-7
2.	10,627	Texas	3/5/11	L	54-60	2000-01	17	91,421	5,378	14-3
	10,627	Oklahoma State	1/7/17	W	61-57	2001-02	16	109,494	6,843	12-4
	10,627	Texas Tech	2/17/18	W	59-57	2002-03	16	108,292	6,768	10-6
	10,627	Kansas	2/22/20	L	61-64	0000.04	47	00.474	4.054	0.11
	10,627	Arkansas	1/28/23	W	67-64	2003-04	17	82,474	4,851	6-11
7.	10,617	Missouri	1/21/12	L	88-89	2004-05 2005-06	17	75,044	4,414	8-9 4-4
8.	10,596	Kansas	1/17/11	L	65-85	2005-06	8 18	50,857 109,174	6,357 6,065	4-4 13-5
9.	10,562	Texas	3/6/10	W	92-77	2006-07	16	116,015	7,251	12-4
10.	10,545	Texas A&M	3/5/08	L	57-71	2007-00	10	110,010	7,201	12-4
11.	10,521	Texas	2/16/08	L	77-82	2008-09	19	134,256	7,066	14-5
12.	10,499	Texas	2/25/23	W	81-72	2009-10	16	119,305	7,457	15-1
13.	10,496	Texas	1/26/02	Ë	63-69	2010-11	18	125,899	6,994	15-3
14.	10,475	Kansas	1/11/97	Ĺ	68-87	2011-12	17	134,541	7,914	14-3
15.	10,407	Texas A&M	2/14/09	W	72-68	2012-13	20	134,108	6,705	15-5
16.	10.393	Oklahoma	1/26/08	Ë	71-77					
17.	10.343	Texas Tech	2/4/23	W	89-62	2013-14	17	115,696	6,806	13-4
18.	10,334	Kansas	2/8/12	ï	54-68	2014-15	18	119,691	6,650	16-2
19.	10,311	Texas	1/15/03	ī	71-82	2015-16	19	121,790	6,410	14-5
20.	10,305	West Virginia	2/15/20	W	70-59	2016-17	17	120,109	7,065	15-2
21.	10,299	Texas	1/28/12	W	76-71	2017-18	19	120,304	6,332	14-5
22.	10,287	Kansas State	2/18/12	ï	56-57	2018-19	18	111,916	6,218	13-5
23.	10,284	Miss. Valley State	11/7/22	W	117-53	2019-20	15	122,664	8,178	14-1
	10,284	Villanova	12/12/21	W	57-36	2020-21*	11	25,850	2,350	11-0
	10,284	Texas	2/12/22	W	80-63	2021-22	17	143,457	8,438	15-2
26.	10,219	Kansas	1/23/23	W	75-69	2022-23	18	161,047	9,473	15-3
27.	10,206	Oklahoma	1/23/16	ĺ	72-82					
28.	10,193	Washington State	11/30/07	ī	64-67	2023-24	7	57,453	8,208	7-0
29.	10,183	Colorado	1/6/01	W	61-56	Totals	569	3,290,382	5,768	400-169 (.703)
30.	10,094	Texas A&M	2/24/10	W	70-66			O due to COVID-19 restr	•	133 130 (17 00)

YEARS 1988-89

1989-90

1990-91

1991-92

1992-93

1994-95



11 — JALEN BRIDGES

F • 6-9 • 225 • SR. • 1L FAIRMONT, W. VA. (FAIRMONT SENIOR HS / WEST VIRGINIA)

SEASON HIGHS

Points: 24 vs. Florida (11/24/23)

FG: 6, three times

FGA: 12 vs. Northwestern State (12/2/23)

3FG: 5 vs. Florida (11/24/23)

3FGA: 8 vs. Northwestern State (12/2/23)

FT: 6 vs. Florida (11/24/23)

FTA: 6 vs. Florida (11/24/23)

Rebounds: 8 vs. Auburn (11/7/23) , vs. Northwestern State (12/2/23)

Assists: 5 vs. Florida (11/24/23)

Turnovers: 2 vs. John Brown (11/9/23), vs. Seton Hall (12/5/23)

Blocks: 3 vs. Seton Hall (12/5/23)

 $\textbf{Steals:} \ 2 \ vs. \ Auburn \ (11/7/23) \ vs. \ John \ Brown \ (11/9/23)$

Minutes Played: 33 vs. Florida (11/24/23)

CAREER HIGHS

Points: - 28 vs. lowa State (3/9/23)

FG: — 10 vs. Iowa State (3/9/23) **FGA:** — 14 vs. Oklahoma State (1/11/22)

3FG: - 7 vs. lowa State (3/9/23)

3FGA: - 8 vs. Texas Tech (2/5/22), vs. Iowa State (3/9/23)

FT: - 10 vs. Oklahoma State (1/11/22) FTA: - 10 vs. Oklahoma State (1/11/22)

Rebounds: — 12 vs. TCU (3/4/21)

Assists: — 5 vs. Florida (11/24/23)

Turnovers: — 3, vs. Syracuse (3/21/21)

Blocks: - 5 vs. Pittsburgh (11/12/21)

Steals: — 3, five times

Minutes Played: - 48 vs. Oklahoma (2/13/21)

MISCELLANEOUS		
	23-24	BU RECORD
Double-Figure Points:	5	20-3
20+ Points:	1	2-1
5+ Assists:	1	1-0
Led team in Points:	2	5-1
Led team in Rebounds:	2	10-5
Led team in Assists:	_	2-0
Led team in Blocks:	2	16-5
Led team in Bench Points:	_	_

BRIDGES NOTEBOOK

- Transfer from West Virginia, has started 92-straight games dating back to his time at West Virginia
- Buried a team-high 16 points on 4-of-8 shooting from beyond the arc against Northwestern State (12/2/23)
- Named to the NIT Season Tip-Off All-Tournament team on the heels of a 23-point, 5 assist and 3 rebound performance against Florida (11/24/23)
- Poured in a then-season high 14 points against Oregon State (11/22/23)
- Had a team-high eight rebounds to go along with 13 points in season-opening win over Auburn (11/7/23)
- BU's lone returning starter from last year's team, and only returning player who averaged more than 20-minutes per game.
- Named to the Julius Erving Preseason Top-20
- Preseason All-Big 12 Honorable Mention
- One of two players to start all 34 games for the Bears in 2022-23 (Flo Thamba)
- Led the team in rebounds (192) and blocks (35) in 2022-23
- Set a career high with 28 points on 10-of-11 shooting setting a Big 12 Tournament Record for 3-pt FG % (7-8, .875)
- Notched a team-high 18 points and pulled down 8 rebounds to lead BU past No. 8 Texas (2/25/23)
- Capped a nine-game double-figure scoring streak with a team-high 18 points against Texas Tech (2/4/23)
- Notched a double-double (10 points & 11 rebs) in return to WVU (1/11/23)
- Was BU's third-leading scorer in Canada Basketball's inaugural GLOBL JAM Tournament (9.8 PPG) in 2022
- Was the only player to start all 33 games for the Mountaineers in 2021-22
- Finished second on the team in rebounds per game (4.6) and fourth in points per game (8.4)
- Notched 11 double-figure scoring games with WVU in 2021-22
- Named to the 2020-21 All-Big 12 Freshman Team after averaging 5.9 points and 3.6 rebounds
- Shot 46.9 percent from the field and 40.9 percent from three-point range as a freshman
- Improved his free throw percentage from .714 in 2020-21 to .823 in 2021-22
- Scored 19 points and grabbed two steals in his first-career start at Oklahoma (1/2/21)
 Set career-highs with 22 points and 12 rebounds in his first career double-double vs. TCU (3/4/21)
- Led Fairmont Senior High School to four-straight state championship games, winning two
- Captain of the Class AA Boys All-State Basketball First Team by the West Virginia Sports Writers Association
- Won the Bill Evans Award in 2019, given annually to the state player of the year in West Virginia

2023-24 GAME-	BY-G/	AME											
OPPONENT	DATE	GS	MIN	FG	3FG	FT	OR-DR-TR	PF	Α	T	В	S	PTS
vs. Auburn	11/7	*	31	4/10	2/6	3/5	1-7-8	1	2	0	1	2	13
JOHN BROWN	11/9	*	22	2/4	0/2	0/0	2-0-2	1	2	2	1	2	4
GARDNER-WEBB	11/12	*	23	1/4	0/0	0/0	3-2-5	2	0	0	1	1	2
KANSAS CITY	11/14	*	18	3/6	2/3	4/4	2-24	2	1	0	2	0	12
vs. Oregon State	11/22	*	25	6/11	2/4	0/0	0-2-2	1	1	0	0	0	14
vs. Florida	11/24	*	33	6/9	5/7	6/6	1-2-3	2	5	1	1	0	23
NICHOLLS	11/28	*	19	4/7	0/2	0/0	1-3-4	1	0	0	0	0	8
NORTHWESTERN STATE	12/2	*	23	6/12	4/8	0/0	3-5-8	0	0	1	2	0	16
SETON HALL	12/5	*	32	3/9	2/6	0/0	2-1-3	1	0	2	3	1	8
vs. Michigan State	12/16	*	25	2/5	1/3	0/0	1-2-3	2	0	1	0	1	5
vs. Duke	12/20												
MISSISSIPPI VALLEY	12/22												
CORNELL	1/2												
at Oklahoma State	1/6												
BYU	1/9												
CINCINNATI	1/13												
at Kansas State	1/16												
at Texas	1/20												
TCU	1/27												
at UCF	1/31												
IOWA STATE	2/3												
TEXAS TECH	2/6												
at Kansas	2/10												
OKLAHOMA	2/13												
at West Virginia	2/17												
at BYU	2/20												
HOUSTON	2/24												
at TCU	2/26												
KANSAS	3/2												
TEXAS	3/4												
at Texas Tech	3/9												

BRIDGE	S, Jalen	1																		
				Field G	oals	3-Poi	nt	F-Thro	ws	vs Rebounds									Scoring	
SEASON	TEAM	GP-GS	MIN/AVG	FG-FGA	FG%	3FG-3FGA	3FG%	FT-FTA	FT%	OFF	DEF	TOT	AVG	PF-FO	Α	то	BLK	STL	PTS	AVG
2020-21	WVU	28-19	508/18.1	59-119	.496	27-66	.409	20-28	.714	49	52	101	3.6	46-0	9	14	12	14	165	5.9
2021-22	WVU	33-33	885/26.8	95-222	.428	37-114	.325	51-62	.823	66	91	157	4.8	65-1	26	24	22	32	278	8.4
2022-23	Baylor	34-34	927/27.3	125-247	.506	36-111	.324	63-81	.778	81	111	192	5.6	77-1	35	36	35	30	349	10.3
2023-24	Baylor	10-10	251/25.1	37-77	.481	18-41	.439	13-15	.867	16	26	42	4.2	13-0	11	7	11	7	105	10.5
TOTAL FO	R Baylor	44-44	1178/26.8	162-324	.500	54-152	.355	76-96	.792	97	137	234	5.3	90-1	46	43	46	37	454	10.3
тот	AL	105-96	2571/24.5	316-665	.475	118-332	.355	147-186	.790	212	280	492	4.7	201-2	81	81	80	83	897	8.5

15

16

9

11

8


24

14

14

17

11



10 — RAYJ DENNIS

G • 6-2 • 185 • RSR. • TR PLAINFIELD, ILL. (OSWEGO EAST HS / TOLEDO)

SEASON HIGHS Points: 24 vs. Florida (11/24/23)

FG: 10 vs. Florida (11/24/23) FGA: 17 vs. Florida (11/24/23) 3FG: 4, vs. Seton Hall (12/5/23) 3FGA: 4, vs. Seton Hall (12/5/23) FT: 4, vs. Seton Hall (12/5/23) FTA: 4, vs. Seton Hall (12/5/23) Rebounds: 5. three times **Assists:** 10 vs. Nicholls (11/28/23) Turnovers: 7 vs. Auburn (11/7/23) Blocks: 1 vs. Oregon State (11/22/23) Steals: 6 vs. John Brown (11/9/23) Minutes Played: 38 vs. Florida (11/24/23)

CAREER HIGHS

Points: - 32 at Ball State (3/3/23)

FG: - 10; Five Times

FGA: — 12 vs. Oakland (11/16/22)

3FG: - 4 vs. Utah State (1/18/20), vs. Seton Hall (12/5/23)

3FGA: - 10 vs. Kansas City (11/21/22) FT: - 15 vs. Canisius (12/10/22) FTA: - 20 vs. Canisius (12/10/22) Rebounds: - 10; Four Times

Assists: - 12 vs. Oakland (11/16/22)

Turnovers: - 7, twice; vs. Ohio (2/8/22) and vs. Auburn (11/7/23)

Blocks: - 2 vs. Ohio (1/17/23) Steals: - 6 vs. John Brown (11/9/23)

Minutes Played: -39 vs. Central Michigan (3/10/22); vs. Michigan

MISCELLANEOUS 23-24 **BU RECORD Double-Figure Points:** 8 7-1 20 + Points: 1-0 5+ Assists: 7-0 Led team in Points: 2 2-0 Led team in Rebounds: Led team in Assists: 9 8-1 Led team in Blocks: Led team in Steals: 3 3-0 Led team in Bench Points:

DENNIS NOTEBOOK

- Led the team in points (17) and assists (7) agaiunst Seton Hall in the Big East-Big 12 Battle (12/5/23).
- Stuffed the stat sheet with 14 points, 6 assists and 4 rebounds against Northwestern State (12/2/23).
- Notched his first double-double (sixth of his career) at Baylor with 14 points and 10 assists against Nicholls (11/28/23)
- Recorded season-highs with 24 points and eight assists en route to NIT Season Tip-Off Honors
- Preseason All-Big 12 Honorable Mention, tied for the eighth longest-tenured active player (131 career games)
- Scored in double figures in 57 of the last 60 games (8 at Baylor)
- Scored a BU-career high 16 poinst against and set a new career high with 6 steals against John Brown (11/9/23)
- Scored nine of his 15 points in the second half, including a big three-pointer to tie the game at 77, part of an 11-0 run vs. Auburn (11/7/23)
- Unanimous MAC Player of the year in 2022-23 (Avg. 19.5 points (2nd in the MAC), 5.8 Asst. & 1.5 steals per game)
- His 683 points in 2022-23 tied for the second-most in Toledo history
- 10th nationally in assist-turnover ratio in 2022-23 (3.0)
- Lute Olson Player of the Year and Lou Henson Mid-Major Player of the Year finalist in 2022-23
- MAC All-Tournament Team honoree in 2022-23
- Helped the Rockets tie a school record with 27 wins en route to a third-straight outright MAC Championship
- Has appeared in every possible game in four seasons with Boise State (2019-21) and Toledo (2021-23) (129-straight games)
- Ranked third in the MAC with a 1.83 assist-turnover ratio in 2021-22
- Led Boise State in steals (34) and assists per game (2.9) in 2020-21
- Started 15 of 34 games as a true freshman at Boise State in 2019-20
- Three-star recruit out of high school, McDonald's All-America nominee
- · RayJ is an avid golfer
- . His dad, Ray, played college baseball at TCU

2023-24 GAME-													
OPPONENT	DATE	GS	MIN	FG	3FG	FT	OR-DR-TR	PF	Α	T	В	S	P
vs. Auburn	11/7	*	29	6/10	1/1	2/2	0-4-4	4	2	7	2	2	
JOHN BROWN	11/9	*	25	8/12	0/2	0/0	0-3-3	1	8	4	0	6	
GARDNER-WEBB	11/12	*	29	4/12	0/2	1/2	1-4-5	2	4	4	0	0	
KANSAS CITY	11/14	*	24	5/7	1/3	0/0	0-3-3	2	8	2	0	0	
vs. Oregon State	11/22	*	28	4/9	0/2	0/0	0-3-3	3	6	1	1	1	
vs. Florida	11/24	*	38	10/17	2/3	2/3	1-3-4	1	8	5	0	3	
NICHOLLS	11/28	*	24	5/8	2/3	2/2	0-5-5	3	10	2	0	0	
NORTHWESTERN STATE	12/2	*	24	5/10	2/3	2/2	1-3-4	3	6	3	0	0	
SETON HALL	12/5	*	36	5/11	3/6	4/4	1-4-5	1	7	4	0	1	
vs. Michigan State	12/16	*	34	5/9	1/3	0/1	1-0-1	3	7	6	0	1	
vs. Duke	12/20												
MISSISSIPPI VALLEY	12/22												
CORNELL	1/2												
at Oklahoma State	1/6												
BYU	1/9												
CINCINNATI	1/13												
at Kansas State	1/16												
at Texas	1/20												
TCU	1/27												
at UCF	1/31												
IOWA STATE	2/3												
TEXAS TECH	2/6												
at Kansas	2/10												
OKLAHOMA	2/13												
at West Virginia	2/17												
at BYU	2/20												
HOUSTON	2/24												
at TCU	2/26												
KANSAS	3/2												
TEXAS	3/4												
at Texas Tech	3/9												

DENNIS	, Rayj																			
				Field Go	als	3-Poi	nt	F-Thro	ws		Rebo	unds							Scor	ring
SEASON	TEAM	GP-GS	MIN/AVG	FG-FGA	FG%	3FG-3FGA	3FG%	FT-FTA	FT%	OFF	DEF	TOT	AVG	PF-FO	Α	то	BLK	STL	PTS	AVG
2019-20	Boise	32-15	559/17.5	42-117	.359	20-77	.260	28-35	.800	4	52	56	1.8	36-0	57	30	2	13	132	4.1
2020-21	Boise	28-25	762/27.2	92-208	.442	23-79	.291	33-48	.688	6	77	83	3.0	58-1	80	40	5	34	240	8.6
2021-22	UT	34-34	1145/33.7	173-344	.503	27-84	.321	58-81	.716	36	156	192	5.6	68-0	139	76	2	29	431	12.7
2022-23	UT	35-35	1184/33.8	265-547	.484	53-145	.366	100-130	.769	28	124	152	4.3	68-0	202	68	6	52	683	19.5
2023-24	Baylor	10-10	289/28.9	57-105	.543	12-28	.429	13-16	.813	5	32	37	3.7	23-0	66	38	1	14	139	13.9
TOTAL FO	R Baylor	10-10	289/28.9	57-105	.543	12-28	.429	13-16	.813	5	32	37	3.7	23-0	66	38	1	14	139	13.9
тот	AL	139-119	3939/28.3	629-1321	.476	135-413	.327	232-310	.748	79	441	520	3.7	253-1	544	252	16	142	1625	11.7



12 — DANTWAN GRIMES

G • 6-2 • 190 • RJR. • RS OCALA, FLA. (PHS ACADEMY / KILGORE)

SEASON/CAREER HIGHS

Points: 9 vs. Northwestern St. (12/2/23)

FG: 3 vs. Nicholls (11/28/23)

FGA: 4 vs. John Brown (11/9/23), vs. Nicholls (11/28/23)

3FG: 3 vs. Northwestern St. (12/2/23) **3FGA:** 3 vs. Northwestern St. (12/2/23)

FT: 3 vs. Michigan State (12/16/23)

FTA: 4 vs. Michigan State (12/16/23)

Rebounds: 4 vs. Kansas City (11/14/23)

Assists: 4 vs. Nicholls (11/28/23) **Turnovers:** 1 vs. Florida (11/24/23)

Blocks: -

Steals: 3 vs. Nicholls (11/28/23)

Minutes Played: 14 vs. John Brown (11/9/23)


MISCELLANEOUS		
	2023-24	BU RECORD
Double-Figure Points:	_	_
20+ Points:	_	_
5+ Assists:	_	_
Led team in Points:	_	_
Led team in Rebounds:	_	_
Led team in Assists:	_	_
Led team in Steals	1	1-0
Led team in Bench Points:	2	2-0

GRIMES NOTEBOOK

- Redshirt junior transfer guard from Kilgore College
- Went 3-for-3 from beyond the arc en route to a career-high nine points against Northwestern State.
- Came off the bench to play nine minutes against Gardner-Webb with a +8 rating to help the Bears secure a win against the Runnin' Bulldogs (11/12)
- Elected to take a redshirt year in 2022-23
- Played the third-most minutes at Canada Basketball's inagural GLOBL Jam tournament in July of 2022
- Scored 10 points in the semifinals against Canada and 11 points in the finals against Brazil
- His 4.2 assists in five games in Canada ranked second on the team
- Started 53 games in two seasons with the Rangers
- Second-Team NJCAA All American in 2021-22
- Led the team in points per game (14.1), assists per game (3.2), and was fourth on the team in rebounds per game (4.1)
- Helped the team to a 31-3 (17-2) record, finishing the year as the No. 3-ranked team in Division I
- Led the Rangers to the 2021-22 Region XIV regular-season and tournament championships
- Named 2022 Region XIV Tournament's Most Valuable Player, averaging 14.7 points, 4.7 steals and 1.7 assists
- Averaged 9.5 points, 5.0 rebounds and a team-leading 3.5 assists in two games at the National Tournament
- Started 19 of 23 games in a COVID-shortened season as a freshman at Ranger in 2021
- As a freshman in 2021, he helped the Rangers to a 17-6 record and a return to the National Tournament for the first time since 2013
- Averaged 16.6 points, 3.8 rebounds, 1.8 assists and 1.8 steals in 37 games for Vanguard High School in Ocala, Fla., in 2019.

2023-24 GAME-													
OPPONENT	DATE	GS	MIN	FG	3FG	FT	OR-DR-TR	PF	Α	T	В	S	PTS
vs. Auburn	11/7		3	0/2	0/0	0/0	1-0-1	0	0	0	0	0	0
JOHN BROWN	11/9		14	2/4	0/1	2/2	0-2-2	1	2	0	0	2	6
GARDNER-WEBB	11/12		9	2/2	0/0	0/0	0-3-3	0	2	0	0	0	4
KANSAS CITY	11/14		12	2/3	0/1	2/2	0-4-4	1	3	0	0	2	6
vs. Oregon State	11/22		4	1/1	0/0	1/2	0-0-0	0	1	0	0	0	3
vs. Florida	11/24		2	0/1	0/0	0/0	0-0-0	1	0	1	0	0	0
NICHOLLS	11/28		7	3/4	0/0	2/2	0-1-1	0	4	0	0	3	8
NORTHWESTERN STATE	12/2		10	3/4	3/3	0/0	1-0-1	1	1	0	0	0	9
SETON HALL	12/5						DNP						
vs. Michigan State	12/16		7	1/2	1/2	3/4	0-0-0	2	1	0	0	0	6
vs. Duke	12/20												
MISSISSIPPI VALLEY	12/22												
CORNELL	1/2												
at Oklahoma State	1/6												
BYU	1/9												
CINCINNATI	1/13												
at Kansas State	1/16												
at Texas	1/20												
TCU	1/27												
at UCF	1/31												
IOWA STATE	2/3												
TEXAS TECH	2/6												
at Kansas	2/10												
OKLAHOMA	2/13												
at West Virginia	2/17												
at BYU	2/20												
HOUSTON	2/24												
at TCU	2/26												
KANSAS	3/2												
TEXAS	3/4												
at Texas Tech	3/9												
	-,-												

(GRIMES	, Dan	twan																		
					Field G	ioals	3-Poi	nt	F-Thr	ows	ı	Rebo	unds	5						Sco	ring
	SEASON	TEAM	GP-GS	MIN/AVG	FG-FGA	FG%	3FG-3FGA	3FG%	FT-FTA	FT%	OFF	DEF	тот	AVG	PF-FO	Α	то	BLK	STL	PTS	AVG
	2023-24	Baylor	9-0	69/7.7	14-23	.609	4-7	.571	10-12	.833	2	10	12	1.3	6-0	14	1	0	7	42	4.7
	TOT	AL	9-0	69/7.7	14-23	.609	4-7	.571	10-12	.833	2	10	12	1.3	6-0	14	1	0	7	42	4.7



1 - MIRO LITTLE G • 6-4 • 185 • FR. • HS **TAMPERE, FINLAND** (SUNRISE CHRISTIAN ACADEMY)

SEASON/CAREER HIGHS

Points: 8 vs. Kansas City (11/14/23)

FG: 2 vs. John Brown (11/9/23), vs. vs. Kansas City (11/14/23) FGA: 3, three times

3FG: 1 vs. Kansas City (11/14/23), vs. Nicholls (11/28/23)

3FGA: 2 vs. Kansas City (11/14/23) FT: 4 vs. Nicholls (11/28/23) FTA: 5 vs. Nicholls (11/28/23) Rebounds: 4 vs. Nicholls (11/28/23) Assists: 2 vs. Nicholls (11/28/23) Turnovers: 2 three times

Blocks: -

Steals: 1 vs. Michigan State (12/16/23) Minutes Played: 15 vs. John Brown (11/9/23)

MISCELLANEOUS		
	23-24	BU RECORD
Double-Figure Points:	_	_
Double-Figure Assists:	_	_
Double-Doubles:	_	_
20 + Points:	_	_
5+ Assists:	_	_
Led team in Points:	_	_
Led team in Rebounds:	_	_
Led team in Assists:	_	_
Led team in Blocks:	_	_
Led team in Bench Points:	1	1-0

LITTLE NOTEBOOK

- Freshman from Tampere, Finland
- Played five games with the Finnish National team at the 2023 FIBA World Cup
- The youngest player to ever compete for the Finnish National Team
- Averaged 5.0 points and 4.6 assists in 17.5 minutes per game
- Tallied 9 assists in the classification round against Venezuela, and 10 points in the classification round against Cape Verde
- Participated in the 2022 FIBA U18 European Championships, averaging 15.6 points, 4.0 assists and 9.4 rebounds
- · Played with the senior team in the 2022 FIBA EuroBasket Championships, helping them to a quarterfinal berth against Spain
- Participated in the 2022 Adidas Next Generation Tournament in Patras, Greece, where he averaged 23 points, 8.3 rebounds and 4.3 assists in four games
- In 2021 at the U18 Nordic Championship, Little averaged 17.8 points, 7.3 rebounds and 4.8 assists.
- A four-star point guard, was one of the most highly regarded internmational prospects in his class
- The third player to sign with Baylor via Sunrise Christian in the last five years, joining Jordan Turner (2019) and 2021 Big 12 Preseason Freshman of the Year Kendall Brown (2021).

2023-24 GAME-	BY-G/	ME											
OPPONENT	DATE	GS	MIN	FG	3FG	FT	OR-DR-TR	PF	Α	T	В	S	PTS
vs. Auburn	11/7		2	1/1	0/0	0/0	0-1-1	2	0	2	0	0	2
JOHN BROWN	11/9		15	2/3	0/1	1/2	1-0-1	2	1	1	0	0	5
GARDNER-WEBB	11/12		4	0/1	0/1	0/0	0-1-1	0	0	0	0	0	0
KANSAS CITY	11/14		9	2/3	1/2	3/4	1-2-3	1	0	2	0	0	8
vs. Oregon State	11/22		11	1/2	0/1	0/0	0-0-0	1	1	0	0	0	2
vs. Florida	11/24		2	0/0	0/0	0/0	0-1-1	0	0	0	0	0	0
NICHOLLS	11/28		17	1/3	1/1	4/5	0-4-4	1	2	0	0	0	7
NORTHWESTERN STATE	12/2		15	1/2	0/1	0/0	1-2-3	2	1	2	0	0	2
SETON HALL	12/5		2	0/0	0/0	0/0	0-0-0	0	1	0	0	0	0
vs. Michigan State	12/16		9	1/1	1/1	2/2	0-0-0	0	0	0	0	1	5
vs. Duke	12/20												
MISSISSIPPI VALLEY	12/22												
CORNELL	1/2												
at Oklahoma State	1/6												
BYU	1/9												
CINCINNATI	1/13												
at Kansas State	1/16												
at Texas	1/20												
TCU	1/27												
at UCF	1/31												
IOWA STATE	2/3												
TEXAS TECH	2/6												
at Kansas	2/10												
OKLAHOMA	2/13												
at West Virginia	2/17												
at BYU	2/20												
HOUSTON	2/24												
at TCU	2/26												
KANSAS	3/2												
TEXAS	3/4												
at Texas Tech	3/9												

LITTLE,	Miro																			
				Field G	ioals	3-Poii	nt	F-Thre	ows	ı	Rebo	unds	;						Sco	ring
SEASON	TEAM	GP-GS	MIN/AVG	FG-FGA	FG%	3FG-3FGA	3FG%	FT-FTA	FT%	OFF	DEF	тот	AVG	PF-FO	Α	то	BLK	STL	PTS	AVG
2023-24	Baylor	10-0	85/8.5	9-16	.563	3-8	.375	10-13	.769	3	11	14	1.4	9-0	6	7	0	1	31	3.1
TOTA	۱L	10-0	85/8.5	9-16	.563	3-8	.375	10-13	.769	3	11	14	1.4	9-0	6	7	0	1	31	3.1



33 — CALEB LOHNER

F • 6-8 • 235 • SR. • 1L **FLOWER MOUND, TEXAS** (WASATCH ACADEMY / BYU)

SEASON HIGHS

Points: 12 vs. Nicholls (11/28/23) FG: 5 vs. Nicholls (11/28/23) FGA: 6 vs. Nicholls (11/28/23) 3FG: 2 vs. Nicholls (11/28/23) 3FGA: 2 vs. Nicholls (11/28/23)

FT: 2 vs. Northwestern St. (12/2/23), vs. Michigan State (12/16/23)

FTA: 3 vs. Northwestern St. (12/2/23) Rebounds: 7 vs. Northwestern St. (12/2/23)

Assists: 2 vs. Oregon State (11/22/23), vs. Nicholls (11/28/23)

Turnovers: 1 three times

Blocks: 1 vs. John Brown (11/9/23), vs. Kansas City (11/14/23)

Steals: 1 vs. Gardner-Webb (11/12/23) Minutes Played: 21 vs. Nicholls (11/28/23)

CAREER HIGHS

Points: - 20 vs. Long Beach State (3/16/22)FG: - 9 vs. Long Beach State (3/16/22)

FGA: - 12 vs. San Diego State (11/12/21)

3FG: - 5, at Pacific (2/18/21)

3FGA: - 6 at Pacific (2/18/21)

FT: - 4 at Pepperdine (1/27/21), at LMU (2/20/21), at Missouri St. (12/4/21)

FTA: - 7, at LMU (2/20/21) Rebounds: - 14 vs. South Florida (12/22/21)

Assists: - 6 vs. Portland (1/21/22) Turnovers: - 5 vs. Utah (12/12/20)

Blocks: - 2 vs. UNI (3/19/22)

Steals: - 4 vs. Westminster (UT) (11/25/20)

Minutes Played: - 35 at Pepperdine (2/12/22) vs. UCLA (3/20/21); vs.

Pepperdine (3/8/21)

MISCELLANEOUS 23-24 BU RECORD **Double-Figure Points:** 2-1 2+ Blocks: Led team in Points: 2-0 Led team in Rehounds: 1 Led team in Blocks: 1-0 Led team in Bench Points: 3-2

LOHNER NOTEBOOK

- 6-foot-8 athletic transfer forward from BYU; played in 62 games with 44 starts over two seasons in Provo.
- One of three Bears to appear in all 34 games last season
- Notched a season-high 12 points including a pair of highlight-reel dunks against Nicholls (11/28/23)
- Scored a season-high 13 points to help lead Baylor past UCSB in the opening round of the NCAA Tournament (3/17/23)
- Notched his first double-digit scoring effort at BU with 11 points against No. 16 Virginia (11/18/22)
- Set a Baylor career high with 10 rebounds against Northern Colorado (11/14/22)
- Led the Bears with 6.6 rebounds per game in five games at Canada Basketball's GLOBL JAM in July of 2022
- Helped BYU to a 44-18 record during his two years
- Averaged 7.0 points and 6.7 rebounds in two seasons with the Cougars
- Played in 35 games with 31 starts in 2021-22, finishing second on the team with 6.4 rebounds and 7.0 points per game
- Recorded nine double-figure scoring efforts in 2021-22
- Had nine points and season highs in rebounds (11) and assists (5) in a 77-58 NIT quarterfinal loss to Washington State
- Scored a career-high 20 against Long Beach State in the opening round of the NIT
- Led the team in rebounding 13 times in 2021-22, including six of his seven double-digit rebounding performances
- Pulled down a career-high 14 rebounds against South Florida (12/22/21)
- Played in 27 games with 13 starts as a freshman in 2020-21
- Averaged 7.0 points, 7.1 rebounds and 1.2 blocks per game in 2020-21
- Shot a career-best 33 percent from three-point-range in 23.8 minutes per game
- Scored six points and grabbed a team-leading 10 rebounds in the NCAA First Round against UCLA (3/20/21)
- Played at Wasatch Academy in Utah from 2018-20
- Helped lead the Tigers to a 27-2 record, averaging 14.5 points, 5.8 rebounds, 1.7 assists and 1.3 steals as a senior
- Helped Wasatch to a 26-3 record with a bid to the GEICO High School Nationals
- Played his freshman and sophomore seasons for Flower Mound High School in Flower Mound, Texas

2023-24 GAME-	BY-G/	AME											
OPPONENT	DATE	GS	MIN	FG	3FG	FT	OR-DR-TR	PF	Α	T	В	S	PTS
vs. Auburn	11/7		12	0/0	0/0	0/0	1-1-2	0	1	0	0	0	0
JOHN BROWN	11/9		12	2/3	0/0	0/0	3-2-5	0	1	0	1	0	4
GARDNER-WEBB	11/12		14	1/2	0/0	2/2	2-2-4	0	0	0	0	1	4
KANSAS CITY	11/14		16	1/3	0/0	1/2	3-3-6	2	0	1	1	0	3
vs. Oregon State	11/22		15	1/1	0/0	0/0	1-1-2	1	2	0	0	0	2
vs. Florida	11/24		7	0/3	0/1	0/0	0-0-0	0	0	0	0	1	0
NICHOLLS	11/28		21	5/6	2/2	0/0	0-4-4	1	2	1	0	0	12
NORTHWESTERN STATE	12/2		17	2/2	0/0	2/3	2-5-7	0	0	1	0	0	6
SETON HALL	12/5		8	2/2	0/0	0/0	1-0-1	2	0	0	0	0	4
vs. Michigan State	12/16		11	0/2	0/1	2/2	0-2-2	1	0	0	0	0	2
vs. Duke	12/20												
MISSISSIPPI VALLEY	12/22												
CORNELL	1/2												
at Oklahoma State	1/6												
BYU	1/9												
CINCINNATI	1/13												
at Kansas State	1/16												
at Texas	1/20												
TCU	1/27												
at UCF	1/31												
IOWA STATE	2/3												
TEXAS TECH	2/6												
at Kansas	2/10												
OKLAHOMA	2/13												
at West Virginia	2/17												
at BYU	2/20												
HOUSTON	2/24												
at TCU	2/26												
KANSAS	3/2												
TEXAS	3/4												
at Texas Tech	3/9												

LOHNER	, Caleb)																		
				Field G	oals	3-Poi	nt	F-Thro	ows		Rebo	unds							Sco	ring
SEASON	TEAM	GP-GS	MIN/AVG	FG-FGA	FG%	3FG-3FGA	3FG%	FT-FTA	FT%	OFF	DEF	TOT	AVG	PF-FO	Α	TO	BLK	STL	PTS	AVG
2020-21	BYU	27-13	643/23.8	67-143	.469	19-57	.333	36-54	.667	49	144	193	7.1	69-4	32	43	2	19	189	7.0
2021-22	BYU	35-31	811/23.2	100-237	.422	13-61	.213	31-56	.554	64	159	223	6.4	98-2	39	59	7	15	244	7.0
2022-23	Baylor	34-0	416/12.2	41-75	.547	4-16	.250	23-36	.639	38	81	119	3.5	64-1	10	30	1	19	109	3.2
2023-24	Baylor	10-0	134/13.4	14-24	.583	2-4	.500	7-9	.778	13	20	33	3.3	7-0	6	3	2	2	37	3.7
TOTAL FO	R Baylor	44-0	550/12.5	55-99	.556	6-20	.300	30-45	.667	51	101	152	3.5	71-1	16	33	3	21	146	3.3
тот	AL	106-44	2005/18.9	222-479	.463	38-138	.275	97-155	.626	164	404	568	5.4	238-7	87	135	12	55	579	5.5



13 — LANGSTON LOVE

G • 6-5 • 210 • RSO. • 1L **UNIVERSAL CITY, TEXAS** (MONTVERDE ACADEMY)

SEASON HIGHS

Points: 23 vs. Nicholls (11/28/23)

FG: 8 vs. John Brown (11/9/23), vs. Nicholls (11/28/23)

FGA: 14 vs. John Brown (11/9/23) 3FG: 5 vs. Nicholls (11/28/23) 3FGA: 7 vs. Nicholls (11/28/23) FT: 7 vs. Gardner-Webb (11/12/23)

FTA: 8 vs. Gardner-Webb (11/12/23) Rebounds: 3. three times

Assists: 2. three times

Turnovers: 2, vs. John Brown (11/9/23), vs. Seton Hall (12/5/23) Blocks: 1 vs. Gardner-Webb (11/12/23), vs. Florida (11/24/23)

Steals: 1, three times

Minutes Played: 29 vs. Florida (11/24/23)

CAREER HIGHS

Points: 23 vs. Nicholls (11/28/23)

FG: 8 vs. John Brown (11/9/23), vs. Nicholls (11/28/23)

FGA: 15 vs. Tarleton (12/6/22) 3FG: 5 vs. Nicholls (11/28/23) 3FGA: 7 vs. Nicholls (11/28/23) FT: 7 vs. Gardner-Webb (11/12/23) FTA: 8 vs. Gardner-Webb (11/12/23) Rebounds: 8 vs. MVSU (11/7/22)

Assists: 4 vs. Texas Tech (2/4/23), vs. WVU (2/13/23) Turnovers: 3 vs. Tarleton (12/6/22) vs. lowa State (12/31/22)

Blocks: 1, three times

Steals: 2. three times

Minutes Played: 35 vs. Tarleton (12/6/22)


MISCELLANEOUS		
	2023-24	BU RECORD
Double-Figure Points:	6	14-2
20+ Points:	2	3-0
5+ Assists:	_	_
Led team in Points:	2	2-0
Led team in Rebounds:	_	_
Led team in Assists:	_	_
Led team in Bench Points:	6	13-1

LOVE NOTEBOOK

- Redshirt sophomore guard from Universal City, Texas
- Enjoyed a career night with 23 points on 8-of-10 shooting (5-of-7 from three) as the Bears routed Nicholls (11/28/23)
- Finished with 16 points and a plus-minus rating of +18, helping Baylor win the NIT Season Tip-Off against Florida (11/25/23)
- Tallied double-figures in back-to-back games matching a career-high with 20 points against John Brown (11/9/23)
- Tallied 11 points on 4-of-7 shooting (.571) in a home win over No. 8 Texas
- Scored 19 points on .778 shooting, including a pair of threes, helping the Bears beat Oklahoma (2/8/23)
- Led the team in bench points for a sixth time with 11 points to help lift BU to a win over Kansas (1/23/23)
- Went 5-of-6 with 17 points to help the short-handed Bears past Nicholls (12/28/22)
- Had a career night in his first career start, scoring 20 points with 6 rebs., 2 assists and 2 steals to lift the short-handed Bears past Tarleton (12/6)
- Notched his third-career game in double figures, scoring 10 points to help lift the Bears over No. 14 Gonzaga (12/2/22)
- Scored 13 points against MVSU (11/7/22), which are the most in a BU debut since LJ Cryer had 17 against UL on 11/28/2020
- Became the first player with 10+ points and 8+ rebounds in his BU debut since MaCio Teague against Central Arkansas (11/5/19)
- Suffered a torn ACL in a private scrimmage prior to 2021-22 and missed the full season
- Four-star guard ranked No. 28 in 2021 recruiting class (ESPN100)
- Attended Montverde Academy in Florida, signed with Baylor in Nov. 2020 as part of highest-ranked recruiting class in program history (No. 4 by ESPN)
- Helped Montverde Academy to a 24-1 record and MaxPreps National Championship as a senior in 2020-21
- Participated in 2021 USA Basketball Men's U19 World Cup Team Training Camp
- Played in 2019 USA Basketball Men's Junior National Team minicamps
- Played first two high school seasons at Cibolo Steele High School before transferring to Montverde
- Averaged 23.1 points and 7.8 rebounds to help Steele to Class 6A state semifinals as a sophomore in 2018-19

2023-24 GAME-	BY-G/	AME											
OPPONENT	DATE	GS	MIN	FG	3FG	FT	OR-DR-TR	PF	Α	T	В	S	PTS
vs. Auburn	11/7		20	3/9	2/4	2/3	1-1-2	1	1	0	0	1	10
JOHN BROWN	11/9		20	8/14	2/4	2/2	2-1-3	0	1	2	0	1	20
GARDNER-WEBB	11/12		28	2/9	0/1	7/8	0-2-2	3	0	1	1	0	11
KANSAS CITY	11/14		25	2/6	0/2	2/2	0-3-3	3	1	1	0	0	6
vs. Oregon State	11/22		19	3/6	1/1	0/0	0-1-1	3	1	1	0	1	7
vs. Florida	11/24		29	4/7	3/5	5/6	0-1-1	3	2	1	1	0	16
NICHOLLS	11/28		22	8/10	5/7	2/2	0-1-1	1	1	0	0	0	23
NORTHWESTERN STATE	12/2		19	1/5	0/4	2/4	1-2-3	0	2	0	0	0	4
SETON HALL	12/5		28	4/6	1/2	2/2	0-2-2	3	2	2	0	0	11
vs. Michigan State	12/16		18	0/4	0/4	0/0	0-0-0	2	0	2	0	0	0
vs. Duke	12/20												
MISSISSIPPI VALLEY	12/22												
CORNELL	1/2												
at Oklahoma State	1/6												
BYU	1/9												
CINCINNATI	1/13												
at Kansas State	1/16												
at Texas	1/20												
TCU	1/27												
at UCF	1/31												
IOWA STATE	2/3												
TEXAS TECH	2/6												
at Kansas	2/10												
OKLAHOMA	2/13												
at West Virginia	2/17												
at BYU	2/20												
HOUSTON	2/24												
at TCU	2/26												
KANSAS	3/2												
TEXAS	3/4												
at Texas Tech	3/9												

LOVE, L	angs	ton																		
				Field G	ioals	3-Poii	nt	F-Thr	ows		Rebo	und	5						Sco	ring
SEASON	TEAM	GP-GS	MIN/AVG	FG-FGA	FG%	3FG-3FGA	3FG%	FT-FTA	FT%	OFF	DEF	тот	AVG	PF-FO	Α	то	BLK	STL	PTS	AVG
2022-23	Baylor	30-2	501/16.7	64-148	.432	24-66	.364	38-55	.691	27	39	66	2.2	46-0	24	21	4	12	190	6.3
2023-24	Baylor	10-0	226/22.6	35-76	.461	14-34	.412	24-29	.828	4	14	18	1.8	19-0	11	10	2	3	108	10.8
тот	AL	40-2	727/18.2	99-224	.442	38-100	.380	62-84	.738	31	53	84	2.1	65-0	35	31	6	15	298	7.5



21 - YVES MISSI F • 7-0 • 235 • FR. • HS YAOUNDE, CAMEROON (PROLIFIC PREP)

SEASON/CAREER HIGHS

Points: 14 vs.Oregon State (11/22/23)

FG: 6 vs. Seton Hall (12/5/23)

FGA: 9 vs.Oregon State (11/22/23), vs. Seton Hall (12/5/23)

3FG: -3FGA: -

FT: 5 vs. Nicholls (11/28/23)

FTA: 8, three times Rebounds: 14 vs.Oregon State (11/22/23)

Assists: 1, three times

Turnovers: 2 vs. Florida (11/24/23) Blocks: 5 vs. Gardner-Webb (11/12/23)

Steals: 2 vs. Auburn (11/7/23) vs. John Brown (11/9/23)

Minutes Played: 26 vs. Seton Hall (12/5/23)

MISCELLANEOUS 2023-24 **BU RECORD Double-Figure Points:** 6 6-0 20+ Points: 5+ Assists: Led team in Points: 0-1 1 Led team in Rebounds: 6 5-1 Led team in Assists: Led team in Bench Points: 1-0

MISSI NOTEBOOK

- Athletic 7-foot center from Yaounde, Cameroon by way of Prolific Prep in California
- Scored one-point shy of his career high (13) and pulled down a team-high 8 rebounds, leading BU passed Seton Hall (12/5/23).
- Recorded second-career double-double with 13 points and 10 rebounds against Northwestern State (12/2/23).
- Notched his career-first double-double with 14 points and 14 rebounds against Oregon State. His 14 rebounds were the most by a Baylor player since Mark Vital had 15 vs. Oklahoma State on March 12, 2021. (11/22/23)
- Established career highs in blocks (5), points (11) and rebounds (8) helping BU to a win over Gardner-Webb.
- Tallied 10 points, 2 steals and 2 blocks in his collegiate debut against Auburn (11/7/23)
- Averaged 9.3 points, 8.7 rebounds and 1.3 blocks per game at Prolific Prep
- The No. 2 prospect in the state of California according to ESPN
- · Participated in the 2023 Nike Hoop Summit, where he played with fellow signee Miro Little on the World Select Team
- Missi and Little played against Ja'Kobe Walter and Team USA, with Team USA getting the 90-84 win
- · Helped his team win The Grind Session World Championship, earning a spot in the GEICO High School Nationals tournament
- In December, he also helped Prolific Prep win the 2022 John Wall Holiday Invitational
- His brother, Steve Moundou-Missi, was a three-time All-Ivy League selection at Harvard, in addition to being the 2015 Ivy League Defensive Player of the Year

2023-24 GAME-	BY-G/	MI											
OPPONENT	DATE	GS	MIN	FG	3FG	FT	OR-DR-TR	PF	Α	T	В	S	PTS
vs. Auburn	11/7		18	3/5	0/0	4/6	0-0-0	4	0	1	2	2	10
JOHN BROWN	11/9		21	4/6	0/0	2/4	4-2-6	1	0	0	3	2	10
GARDNER-WEBB	11/12	*	23	5/8	0/0	1/2	4-4-8	2	0	1	5	1	11
KANSAS CITY	11/14	*	17	1/4	0/0	0/5	3-2-5	2	1	0	1	1	2
vs. Oregon State	11/22	*	25	5/9	0/0	4/8	6-8-14	4	1	1	2	0	14
vs. Florida	11/24	*	12	3/3	0/0	2/2	0-0-0	4	1	2	0	1	8
NICHOLLS	11/28	*	12	2/4	0/0	5/8	3-4-7	0	0	0	2	0	9
NORTHWESTERN STATE	12/2	*	18	4/5	0/0	4/8	2-8-10	0	0	0	4	0	13
SETON HALL	12/5	*	26	6/9	0/0	1/4	5-3-8	2	0	1	1	1	13
vs. Michigan State	12/16	*	19	5/6	0/0	1/4	1-2-3	4	0	2	0	1	11
vs. Duke	12/20												
MISSISSIPPI VALLEY	12/22												
CORNELL	1/2												
at Oklahoma State	1/6												
BYU	1/9												
CINCINNATI	1/13												
at Kansas State	1/16												
at Texas	1/20												
TCU	1/27												
at UCF	1/31												
IOWA STATE	2/3												
TEXAS TECH	2/6												
at Kansas	2/10												
OKLAHOMA	2/13												
at West Virginia	2/17												
at BYU	2/20												
HOUSTON	2/24												
at TCU	2/26												
KANSAS	3/2												
TEXAS	3/4												
at Texas Tech	3/9												

MISSI, Y	/ ves																			
				Field G	ioals	3-Poir	nt	F-Thr	ows	R	ebou	nds							Sco	ring
SEASON	TEAM	GP-GS	MIN/AVG	FG-FGA	FG%	3FG-3FGA	3FG%	FT-FTA	FT%	OFF I	DEF T	OT /	٩VG	PF-FO	Α	то	BLK	STL	PTS	AVG
2023-24	Baylor	10-8	190/19.0	38-59	.644	0-0	.000	25-51	.490	28	34	62	6.2	22-0	2	8	20	9	101	10.1
тоти	AL	10-8	190/19.0	38-59	.644	0-0	.000	25-51	.490	28	34	62	6.2	22-0	2	8	20	9	101	10.1

PTS 7


> 15 11

> 25

7

3 13 9

6



2 — JAYDEN NUNN
G • 6-4 • 190 • JR. • TR
FLINT, MICH
(DREAM CITY CHRISTIAN SCHOOL/ VCU)

SEASON HIGHS

Points: 25 vs. Kansas City (11/14/23)
FG: 8 vs. Kansas City (11/14/23)
FGA: 9 vs. Kansas City (11/14/23)
3FGA: 5 vs. Kansas City (11/14/23)
3FGA: 5 vs. Kansas City (11/14/23)
FT: 5 vs. Auburn (11/7/23), vs. Kansas City (11/14/23)

FTA: 6 vs. Auburn (11/7/23)

Rebounds: 6 vs. Auburn (11/7/23)
Assists: 4. three times

Turnovers: 6 vs. Michigan State (12/16/23)

Blocks: 1 four times Steals: 4 vs. John Brown (11/9/23) Minutes Played: 33 vs. Florida (11/24/23)

CAREER HIGHS

Points: — 31 at Saint Joes (2/21/23) FG: — 12 at Saint Joes (2/21/23) FGA: — 14 vs. UCONN (11/26/21) 3FG: — 7 at Saint Joes (2/21/23)

3FGA: — 10 at Wake Forest (3/19/22)

FT: -8; twice, vs. Kennesaw St. (11/26/22), vs. Saint Louis (2/28/23) FTA: -12 vs. Kennesaw St. (11/26/22)

TEXAS

at Texas Tech

Rebounds: — 8 vs. UCONN (11/26/21)
Assists: — 5; four times

Turnovers: - 6 vs. Saint Peters (11/9/21), vs. Michigan State (12/16/23)

Blocks: — 3 vs. Saint Louis (3/11/23)

Steals: — 4; six times

Minutes Played: -37; (three times)

MISCELLANEOUS 2023-24 BU RECORD **Double-Figure Points:** 4 4-0 20+ Points: 1-0 5+ Assists: Led team in Points: 1 1-0 Led team in Rebounds: Led team in Assists: 1-0 Led team in Steals: 2-1 Led team in Bench Points:

NUNN NOTEBOOK

- A 6-foot-4 190-pound transfer guard
- Notched a season-high 25 points including a 5-plus minute stretch in the first half where he scored 14-straight points against Kansas City (11/14/23).
- Scored a Baylor career high with 15 points and tied a career-high with four Steals against John Brown (11/9/23)
- Brings the experience of 66 games and 64 starts over the last two seasons for the VCU Rams
- With VCU, he averaged 9.0 points and 1.7 assists while shooting 42% from the floor and 38.3% from long distance
- Finished fourth in the conference in three-point field goal percentage (.404), and ninth in steals per game (1.5) in 2022-23
- 2021-22 Atlantic 10 All-Rookie team, averaging 8.6 points, 2.5 rebounds and 1.8 assists in 29.1 minutes per game
- Became just the third true freshman since 2009 to start the season opener for the Rams
- Father, Tim, played basketball at Wisconsin-Green Bay after winning a Michigan State High School Championship alongside future NBA star Glen Rice and future NFL star Andre Rison

2023-24 GAME-	BY-G/	AME											
OPPONENT	DATE	GS	MIN	FG	3FG	FT	OR-DR-TR	PF	Α	T	В	S	
vs. Auburn	11/7	*	29	1/8	0/1	5/6	2-4-6	3	3	0	0	3	
JOHN BROWN	11/9	*	25	6/10	2/4	1/3	0-2-2	1	3	0	0	4	
GARDNER-WEBB	11/12	*	21	3/5	0/1	1/2	0-1-1	4	1	4	0	0	
KANSAS CITY	11/14	*	27	8/9	4/5	5/5	0-1-1	1	4	3	0	0	
vs. Oregon State	11/22	*	27	2/8	0/2	3/5	0-2-2	1	4	2	0	2	
vs. Florida	11/24	*	33	1/8	1/4	0/0	0-4-4	1	4	0	1	1	
NICHOLLS	11/28	*	21	4/8	2/3	3/4	1-1-2	0	3	1	1	0	
NORTHWESTERN STATE	12/2	*	24	3/4	0/1	3/4	0-2-2	2	1	0	1	0	
SETON HALL	12/5	*	26	2/6	0/1	2/2	0-3-3	0	3	3	1	1	
vs. Michigan State	12/16	*	23	3/6	2/3	1/3	0-0-0	4	2	6	0	2	
vs. Duke	12/20												
MISSISSIPPI VALLEY	12/22												
CORNELL	1/2												
at Oklahoma State	1/6												
BYU	1/9												
CINCINNATI	1/13												
at Kansas State	1/16												
at Texas	1/20												
TCU	1/27												
at UCF	1/31												
IOWA STATE	2/3												
TEXAS TECH	2/6												
at Kansas	2/10												
OKLAHOMA	2/13												
at West Virginia	2/17												
at BYU	2/20												
HOUSTON	2/24												
at TCU	2/26												
KANSAS	3/2												

NUNN, J	ayden																			
				Field G	oals	3-Poi	nt	F-Thro	ws		Rebo	unds							Sco	ring
SEASON	TEAM	GP-GS	MIN/AVG	FG-FGA	FG%	3FG-3FGA	3FG%	FT-FTA	FT%	OFF	DEF	TOT	AVG	PF-FO	Α	то	BLK	STL	PTS	AVG
2021-22	VCU	31-29	898/29.0	88-219	.402	32-89	.360	59-78	.756	12	65	77	2.5	46-0	56	51	9	46	267	8.6
2022-23	VCU	35-35	996/28.4	107-247	.433	40-99	.404	70-100	.700	13	75	88	2.5	75-1	53	41	19	51	324	9.3
2023-24	Baylor	10-10	255/25.5	33-72	.458	11-25	.440	29-39	.744	3	20	23	2.3	17-0	28	19	5	13	106	10.6
TOTAL FO	R Baylor	10-10	255/25.5	33-72	.458	11-25	.440	29-39	.744	3	20	23	2.3	17-0	28	19	5	13	106	10.6
тот	AL	76-74	2149/28.3	228-538	.424	83-213	.390	158-217	.728	28	160	188	2.5	138-1	137	111	33	110	697	9.2

3/4

3/9



15 - JOSH OJIANWUNA

F • 6-10 • 230 • SO. • 1L ASABA, NIGERIA (NBA GLOBAL ACADEMY)

SEASON HIGHS

Points: 10 vs. Gardner-Webb (11/12/23) FG: 4 vs. Gardner-Webb (11/12/23) FGA: 5 vs. Nicholls (11/28/23) 3FGA: — 3FGA: —

FT: 2 vs. Gardner-Webb (11/12/23) FTA: 4 vs. Oregon State (11/22/23) Rebounds: 10 vs. John Brown (11/9/23)

Assists: 1, three times

Turnovers: 2 vs. Auburn (11/7/23) vs. John Brown (11/9/23)

Blocks: 1 vs. Northwestern St. (12/2/23)

Steals: 2 vs.Oregon State (11/22/23), vs. Seton Hall (12/5/23) Minutes Played: 20 vs. Michigan State (12/16/23)

CAREER HIGHS

Points: 11 vs. Nicholls (12/28/22), vs. TCU (1/4/23)

FG: 4, five times

FGA: 7 vs. Tarleton (12/6/22), vs. Nicholls (12/28/22) **3FG:** —

3FGA: -

FT: 3, four times

FTA: 6 vs. Norfolk State (11/11/22), at Oklahoma (1/21/23)

Rebounds: 11 vs. Nicholls (12/28/22)

Assists: 2 vs. Nicholls (12/28/22), at Texas Tech (1/17/23)

Turnovers: 2, three times Blocks: 3 vs. Nicholls (12/28/22) Steals: 2 vs. Arkansas (1/28/23)

Minutes Played: 22 vs. Tarleton (12/6/22), at WVU (1/11/23)


MISCELLANEOUS **BU RECORD** 23-24 Double-Figure Points: 1 3-0 **Double-Figure Rebounds:** 1-0 Double-Doubles: 1-0 2+ Blocks: 2-0 Led team in Points: Led team in Rehounds: 3 7-0 Led team in Blocks: 3-0 7-1 Led team in Bench Points: 2

OJIANWUNA NOTEBOOK

- 6-foot-10 sophomore from Asaba, Nigeria, who played at the NBA Global Academy
- Notched a double-figure scoring effort for the third time in his career with 10 against Gardner-Webb (11/12/23)
- Tallied his second-career double-figure rebounding game with 10 boards against John Brown (11/9/23)
- Matched his career high with 11 points off the bench against TCU (1/4/23)
- Recorded his career-first double-double with 11 points and 11 rebounds against Nicholls (12/28/22)
- Made his debut with the Bears as they represented Team USA in the inaugural GLOBL JAM in Toronto in July of 2021
- He arrived just hours before BU's game against Team Canada, but played 14 minutes, scoring 6 points and grabbing 4 rebounds
- Finished second on the team with 5.5 rebounds per game in four contests
- Attended NBA Academy Africa in 2017, before transitioning to NBA Global Academy in 2019
- Participated in the NCAA's Next Generation Sunday event at the 2019 Men's Final Four
- Competed for The NBA Academy Africa at the 2019 NBA Academy Games in Atlanta
- Participated in Basketball Without Borders Africa 2019 in Senegal
- · Helped his team to a third-place finish in the 2018 NBA Academy Games for NBA Academy Africa
- Competed alongside top prospects from the league's academies in a series of exhibition games at the NBA G League Winter Showcase in Las Vegas in December of 2018

2023-24 GAME- OPPONENT		GS	MIN	FG	3FG	FT	OR-DR-TR	PF	Α	T	В	S	PTS
vs. Auburn	11/7		16	1/2	0/0	1/2	3-2-5	4	1	2	0	0	3
JOHN BROWN	11/9		12	3/4	0/0	1/3	8-2-10	0	0	2	0	0	7
GARDNER-WEBB	11/12		17	4/4	0/0	2/2	3-5-8	3	0	1	0	1	10
KANSAS CITY	11/14		14	0/0	0/0	0/0	1-1-1	2	0	1	0	2	0
vs. Oregon State	11/22		15	3/3	0/0	1/4	1-2-3	4	0	2	0	1	7
vs. Florida	11/24		19	2/2	0/0	3/4	2-3-5	4	0	0	0	0	7
NICHOLLS	11/28		13	2/5	0/0	0/0	2-2-4	1	0	1	0	0	4
NORTHWESTERN STATE	12/2		14	2/2	0/0	1/2	2-2-4	2	1	0	1	0	5
SETON HALL	12/5		14	2/2	0/0	0/0	1-0-1	2	1	0	0	2	4
vs. Michigan State	12/16		20	3/3	0/0	0/0	1-2-3	3	0	1	0	1	6
vs. Duke	12/20												
MISSISSIPPI VALLEY	12/22												
CORNELL	1/2												
at Oklahoma State	1/6												
BYU	1/9												
CINCINNATI	1/13												
at Kansas State	1/16												
at Texas	1/20												
TCU	1/27												
at UCF	1/31												
IOWA STATE	2/3												
TEXAS TECH	2/6												
at Kansas	2/10												
OKLAHOMA	2/13												
at West Virginia	2/17												
at BYU	2/20												
HOUSTON	2/24												
at TCU	2/26												
KANSAS	3/2												
TEXAS	3/4												
at Texas Tech	3/9												
at Texas Tech	3/9												

OJIANW	/UNA,	Josh																		
				Field G	oals	3-Poii	nt	F-Thr	ows		Rebo	ounds	:						Sco	ring
SEASON	TEAM	GP-GS	MIN/AVG	FG-FGA	FG%	3FG-3FGA	3FG%	FT-FTA	FT%	OFF	DEF	TOT	AVG	PF-FO	Α	то	BLK	STL	PTS	AVG
2022-23	Baylor	29-0	381/13.1	46-78	.590	0-0	.000	29-44	.659	46	55	101	3.5	55-0	7	19	11	11	121	4.2
2023-24	Baylor	10-0	153/15.3	22-27	.815	0-0	.000	9-17	.529	23	21	44	4.4	26-0	3	10	1	4	53	5.3
ТОТ	AL	39-0	535/13.7	68-105	.648	0-0	.000	38-61	.623	69	76	145	3.7	81-0	10	29	12	15	174	4.5



23 — JONATHAN TCHAMWA TCHATCHOUA

F • 6-8 • 250 • SR. • 2L DOUALA, CAMEROON (NBA GLOBAL ACADEMY – AUSTRALIA / UNLV)

SEASON HIGHS

Points: 5 vs. Nicholls (11/28/23) FG: 2 vs. Nicholls (11/28/23) FGA: 3 vs. Nicholls (11/28/23) 3FG: 1, three times

3FGA: 2 vs. Northwetsern St. (12/2/23) **FT:** —

FTA: –

Rebounds: 7 vs. Nicholls (11/28/23) Assists: 2 vs. Nicholls (11/28/23) Turnovers: 2 vs. Nicholls (11/28/23)

Blocks: 1 vs. John Brown (11/9/23), vs. Northwestern St. (12/2/23)

Steals: 1 vs. Nicholls (11/28/23) Minutes Played: 15 vs. Nicholls (11/28/23)

CAREER HIGHS

Points: — 21 at Kansas State (2/9/22) **FG:** — 9 at Kansas State (2/9/22)

FGA: -10, three times **3FG:** -2, three times

3FGA: -5 vs. Oklahoma (2/8/23)

FT: — 9 vs. Colorado State (1/2/19)

FTA: - 10 vs. Colorado State (1/2/19)

Rebounds: — 13 vs. UAPB (12/4/21)

Assists: -2, six times **Turnovers:** -4, four times

Blocks: - 4 at Oklahoma State (1/23/21)

Steals: - 2, 12 times

Minutes Played: - 40 vs. BYU (12/15/18)

MISCELLANEOUS

	23-24	BU CAREER	BU RECORD
Double-Figure Points:	_	19	17-2
Double-Figure Rebounds:	_	9	7-2
Double-Doubles:	_	4	3-1
20+ Points:	_	1	1-0
2+ Blocks:	_	5	5-0
Led team in Points:	_	2	2-0
Led team in Rebounds:	1	26	21-5
Led team in Blocks:	_	16	13-3
Led team in Bench Points:	_	21	17-4

TCHAMWA TCHATCHOUA NOTEBOOK

- Sixth-year senior big man with tremendous athleticism, extremely coachable
- Made his career-first start at Baylor against Auburn (11/7/23)
- Lost 20 pounds this offseason to improve mobility
- Recorded his first double-double in over a year with 11 points and 12 rebounds at Kansas State (2/21/23)
- Scored in double-figures (11) for the first time since Feb. 9, 2022, against WVU (2/13/23).
- Made his return to the court 357 days after a devastating knee injury and scored 8 points on a career-high two threes vs. Tech (2/4/23)
- Suffered season-ending injury in win over Texas (2/12/22)
- Had a 4 1/2 hour surgery on 2/13 to repair multiple ligaments in left knee
- Had a second surgery to repair nerve damage in his knee on July 1st
- Honored as 2022 Big 12 Defensive Player of the Year and named to Big 12 All-Defensive Team
- Coaches refer to him as "Everyday Jon," because they know he's going to be the same energy-giving person every day
- Transferred to Baylor after playing one year at UNLV, sat out 2019-20 season and participated on BU practice squad
- Scored in double-figures off bench in 10 of final 20 games in 2021-22; did so in 7 of previous 65 collegiate games
- Has 19 career double-figure scoring games (18 at BU; Bears are 17-1), 11 career double-figure rebounding games (9 at BU)
- Had 11 points and 6 rebounds in 21 minutes of Final Four win vs. Houston (4/3/21), highest-scoring game since Dec. 29, 2020
- Played 31 games (11 starts) as freshman at UNLV, averaging 3.4 PPG, 3.5 RPG, 0.7 BPG in 13.3 MPG
- Recorded career-first double-double with 13 points and 12 rebounds in 16 minutes vs. Colorado State (1/2/19) while at UNLV
- Played 40 minutes in overtime win in first collegiate start vs. BYU (12/15/18) while at UNLV
- Born in Cameroon, moved to Australia and played at NBA Global Academy for final two high school seasons

2023-24 GAME-	BY-G/	ML											
OPPONENT	DATE	GS	MIN	FG	3FG	FT	OR-DR-TR	PF	Α	Т	В	S	PTS
vs. Auburn	11/7	*	7	0/0	0/0	0/0	1-0-1	1	0	0	0	0	0
JOHN BROWN	11/9	*	7	1/2	0/1	0/0	0-3-3	0	1	0	1	0	2
GARDNER-WEBB	11/12						DNP						
KANSAS CITY	11/14		9	0/1	0/0	0/0	0-1-1	0	0	1	0	0	0
vs. Oregon State	11/22						DNP						
vs. Florida	11/24		9	1/1	1/1	0/0	1-3-4	1	0	1	0	0	3
NICHOLLS	11/28		15	2/3	1/1	0/0	2-5-7	2	2	2	0	1	5
NORTHWESTERN STATE	12/2		9	1/2	1/2	0/0	0-1-1	1	0	0	1	0	3
SETON HALL	12/5						DNP						
vs. Michigan State	12/16						DNP						
vs. Duke	12/20												
MISSISSIPPI VALLEY	12/22												
CORNELL	1/2												
at Oklahoma State	1/6												
BYU	1/9												
CINCINNATI	1/13												
at Kansas State	1/16												
at Texas	1/20												
TCU	1/27												
at UCF	1/31												
IOWA STATE	2/3												
TEXAS TECH	2/6												
at Kansas	2/10												
OKLAHOMA	2/13												
at West Virginia	2/17												
at BYU	2/20												
HOUSTON	2/24												
at TCU	2/26												
KANSAS	3/2												
TEXAS	3/4												
at Texas Tech	3/9												

TCHAMV	VA TCH	IATCH	OUA, Jon	athan																
				Field G	oals	3-Poi	nt	F-Thro	ws		Rebo	unds							Sco	ring
SEASON	TEAM	GP-GS	MIN/AVG	FG-FGA	FG%	3FG-3FGA	3FG%	FT-FTA	FT%	OFF	DEF	TOT	AVG	PF-FO	Α	то	BLK	STL	PTS	AVG
2018-19	UNLV	31-11	410/13.2	38-80	.475	0-3	.000	30-44	.682	57	50	107	3.5	68-0	6	25	21	7	106	3.4
2020-21	Baylor	29-0	556/19.2	76-132	.576	0-0	.000	34-44	.773	57	87	144	5.0	63-0	13	27	19	15	186	6.4
2021-22	Baylor	25-0	523/20.9	88-130	.677	6-13	.462	27-35	.771	54	116	170	6.8	57-2	17	29	9	17	209	8.4
2022-23	Baylor	12-0	222/18.5	22-46	.478	6-14	.429	11-13	.846	16	41	57	4.8	23-0	6	12	4	4	61	5.1
2023-24	Baylor	6-2	57/9.4	5-9	.556	3-5	.600	0-0	.000	4	13	17	2.8	5-0	3	4	2	1	13	2.2
TOTAL FO	R Baylor	72-2	1357/18.8	191-317	.603	15-32	.469	72-92	.783	131	257	388	5.4	148-2	39	72	34	37	469	6.5
тот	AL	103-13	1767/17.2	229-397	.577	15-35	.429	102-136	.750	188	307	495	4.8	216-2	45	97	55	44	575	5.6



4 — JA'KOBE WALTER

G • 6-5 • 195 • FR. • HS MCKINNEY, TEXAS (LINK ACADEMY)

SEASON/CAREER HIGHS

Points: 28 vs. Auburn (11/7/23)

FG: 7 vs. Auburn (11/7/23), vs. Oregon State (11/22/23) FGA: 13 vs. Auburn (11/7/23), vs. Oregon State (11/22/23) 3FG: 4 vs. Auburn (11/7/23), vs. Oregon State (11/22/23)

3FGA: 8 vs. Oregon State (11/22/23) FT: 10 vs. Auburn (11/7/23)

FTA: 10 vs. Auburn (11/7/23)

Rebounds: 8 vs. Gardner Webb (11/12/23)

Assists: 3 vs. Oregon State (11/22/23), vs. Seton Hall (12/5/23) Turnovers: 2. three times

Blocks: 1 vs. Florida (11/24/23), vs. Seton Hall (12/5/23)

Steals: 4 vs. Oregon State (11/22/23), vs. Northwestern St. (12/2/23) Minutes Played: 33 vs. Auburn (11/7/23) vs. Gardner Webb (11/12/23)

MISCELLANEOUS		
	2023-24	BU RECORD
Double-Figure Points:	7	7-0
20+ Points:	3	3-0
5+ Assists:	_	-
Led team in Points:	3	3-0
Led team in Rebounds:	2	2-0
Led team in Assists:	_	_
Led team in Bench Points:	_	_

WALTER NOTEBOOK

- · Highly-touted freshman from McKninney, Texas, by way of Link Academy in Branson, Mo.
- Shot 4-of-7 from three-point range en route to 15 points and five rebounds against Seton Hall (12/5/23)
- Named to the NIT Season Tip-Off All-Tournament Team after averaging 17.5 points, 5 rebounds and 2 steals in the event (11/24/23)
- Stuffed the stat sheet with 24 points, 5 rebounds, 3 assists and 4 steals in win over Oregon State (11/22/23)
- Named Big 12 Player of the Week on Nov. 13, becoming the first BU Freshman to win the award.
- scored a team-leading 14 points and pulled down a career-high 8 rebounds against Gardner-Webb (11/12/23)
- Set a program record for the most points by a freshman in his debut with 28, and became just the 4th freshman in Big 12 with at least 28 points in his debut, and the only one to do it against a power-conference opponent (11/7/23)
- Went 10-for-10 from the free throw line, making him the ninth different player in program history to shoot 1.000 percent from the line [minimum 10 attempts] (11/7/23)
- Sixth McDonald's All-American in program history
- Poured in 10 points of 4-of-6 shooting in 14 minutes for the West squad in the 2023 McDonald's All-American Game
- Baylor's third-straight Preseason Big 12 Freshman of the Year, following Keyonte George (2022) and Kendall Brown (2021)
- Preseason All-Big 12 Honorable Mention selection
- Jerry West Award (Top Shooting Guard) Preseason Top-20 selection
- ESPN's No. 17-rated player
- Led McKinney to its first-ever state championship game, where he scored a team-high 23 points against Duncanville
- 2021-22 Texas Association of Basketball Coaches All-State Team and the 6A All-State Tournament Team
- Averaged 23.3 points and 7.6 rebounds en route to 5-6A Offensive Player of the Year honors

2023-24 GAME-	BY-G/	ML											
OPPONENT	DATE	GS	MIN	FG	3FG	FT	OR-DR-TR	PF	Α	T	В	S	PTS
vs. Auburn	11/7	*	33	7/13	4/6	10/10	3-3-6	2	0	2	0	0	28
JOHN BROWN	11/9	*	24	3/9	1/6	0/0	0-1-1	0	1	1	0	1	7
GARDNER-WEBB	11/12	*	33	4/11	0/4	6/9	2-6-8	0	0	2	0	2	14
KANSAS CITY	11/14	*	26	6/11	4/6	7 7	3-1-4	0	0	1	0	0	23
vs. Oregon State	11/22	*	30	7/13	4/8	6/6	2-3-5	2	3	0	0	4	24
vs. Florida	11/24	*	17	3/7	2/4	3/4	1-4-5	4	0	2	1	0	11
NICHOLLS	11/28	*	28	1/8	0/3	0/0	1-1-2	1	1	1	0	1	2
NORTHWESTERN STATE	12/2	*	25	4/11	0/5	2/3	0-1-1	0	2	0	0	4	10
SETON HALL	12/5	*	29	4/10	4/7	3/3	1-4-5	2	3	0	1	0	15
vs. Michigan State	12/16	*	33	3/9	0/1	3/3	0-2-2	3	2	0	0	1	9
vs. Duke	12/20												
MISSISSIPPI VALLEY	12/22												
CORNELL	1/2												
at Oklahoma State	1/6												
BYU	1/9												
CINCINNATI	1/13												
at Kansas State	1/16												
at Texas	1/20												
TCU	1/27												
at UCF	1/31												
IOWA STATE	2/3												
TEXAS TECH	2/6												
at Kansas	2/10												
OKLAHOMA	2/13												
at West Virginia	2/17												
at BYU	2/20												
HOUSTON	2/24												
at TCU	2/26												
KANSAS	3/2												
TEXAS	3/4												
at Texas Tech	3/9												

WALTE	R, Ja'k	obe																		
				Field G	oals	3-Poir	nt	F-Thr	ows	ı	Rebo	unds	5						Sco	ring
SEASON	TEAM	GP-GS	MIN/AVG	FG-FGA	FG%	3FG-3FGA	3FG%	FT-FTA	FT%	OFF	DEF	тот	AVG	PF-FO	Α	то	BLK	STL	PTS	AVG
2023-24	Baylor	10-10	279/27.9	42-102	.412	19-51	.373	40-45	.889	13	25	38	3.8	14-0	12	9	2	13	143	14.3
тот	AL	10-10	279/27.9	42-102	.412	19-51	.373	40-45	.889	13	25	38	3.8	14-0	12	9	2	13	143	14.3

2023-24 SEASON STATISTICS



2023-24 Baylor Men's Basketball Combined Team Statistics All games

Page 1/1 **as of Dec 16, 2023**

Game Records										
Record	Overall	Home	Away	Neutral						
ALL GAMES	9-1	6-0	0-0	3-1						
CONFERENCE	0-0	0-0	0-0	0-0						
NON-CONFERENCE	9-1	6-0	0-0	3-1						

Score by Periods				
Team	1st	2nd	ОТ	тот
Baylor	406	478	0	884
Opponents	327	369	0	696

Tea	am Box Score																					
NI.	Player				Tota	ıl	3-Poi	nt	F-Thre	w		Rebo	unds	;								
NO.	Player	GP-GS	MIN	AVG	FG-FGA	FG%	3FG-3FGA	3FG%	FT-FTA	FT%	OFF	DEF	TOT	AVG	PF	DQ	Α	TO	BLK	STL	PTS	AVG
4	WALTER, Ja'Kobe	10-10	278:59	27.9	42-102	.412	19-51	.373	40-45	.889	13	25	38	3.8	14	0	12	9	2	13	143	14.3
10	DENNIS, RayJ	10-10	289:22	28.9	57-105	.543	12-28	.429	13-16	.813	5	32	37	3.7	23	0	66	38	1	14	139	13.9
13	LOVE, Langston	10-0	226:18	22.6	35-76	.461	14-34	.412	24-29	.828	4	14	18	1.8	19	0	11	10	2	3	108	10.8
2	NUNN, Jayden	10-10	255:11	25.5	33-72	.458	11-25	.440	29-39	.744	3	20	23	2.3	17	0	28	19	5	13	106	10.6
11	BRIDGES, Jalen	10-10	251:06	25.1	37-77	.481	18-41	.439	13-15	.867	16	26	42	4.2	13	0	11	7	11	7	105	10.5
21	MISSI, Yves	10-8	190:28	19.0	38-59	.644	0-0	.000	25-51	.490	28	34	62	6.2	22	0	2	8	20	9	101	10.1
15	OJIANWUNA, Josh	10-0	153:13	15.3	22-27	.815	0-0	.000	9-17	.529	23	21	44	4.4	26	0	3	10	1	4	53	5.3
12	GRIMES, Dantwan	9-0	69:30	7.7	14-23	.609	4-7	.571	10-12	.833	2	10	12	1.3	6	0	14	1	0	7	42	4.7
33	LOHNER, Caleb	10-0	134:04	13.4	14-24	.583	2-4	.500	7-9	.778	13	20	33	3.3	7	0	6	3	2	2	37	3.7
1	LITTLE, Miro	10-0	84:52	8.5	9-16	.563	3-8	.375	10-13	.769	3	11	14	1.4	9	0	6	7	0	1	31	3.1
23	TCHAMWA TCHATCHOUA, Jonathan	6-2	56:35	9.4	5-9	.556	3-5	.600	0-0	.000	4	13	17	2.8	5	0	3	4	2	1	13	2.2
20	SACKS, Austin	5-0	10:22	2.1	2-6	.333	2-6	.333	0-0	.000	1	1	2	0.4	2	0	1	4	0	0	6	1.2
Tea	am										15	23	38					7				
To	tal	10	2000		308-596	.517	88-209	.421	180-246	.732	130	250	380	38.0	163	0	163	127	46	74	884	88.4
Op	ponents	10	2000		256-598	.428	62-200	.310	122-166	.735	106	187	293	29.3	218	5	130	134	47	68	696	69.6

Team Statistics

	BAYLOR	OPI
Scoring	884	696
Points per game	88.4	69.6
Scoring margin	+18.8	-
Field goals-att	308-596	256-598
Field goal pct	.517	.428
3 point fg-att	88-209	62-200
3-point FG pct	.421	.310
3-pt FG made per game	8.8	6.2
Free throws-att	180-246	122-166
Free throw pct	.732	.735
F-Throws made per game	18.0	12.2
Rebounds	380	293
Rebounds per game	38.0	29.3
Rebounding margin	+8.7	
Assists	163	130
Assists per game	16.3	13.0
Turnovers	127	134
Turnovers per game	12.7	13.4
Turnover margin	+0.7	-
Assist/turnover ratio	1.3	1.0
Steals	74	68
Steals per game	7.4	6.8
Blocks	46	47
Blocks per game	4.6	4.7
Winning streak	0	
Home win streak	6	
Attendance	49221	C
Home games-Avg/Game	6-8204	0-0
Neutral site-Avg/Game	-	4-4950

Team Results

10411111054115									
Date	Opponent		Score	Att.					
11/07/2023	vs Auburn	W	88-82	3028					
11/09/2023	John Brown	W	96-70	9414					
11/12/2023	Gardner-Webb	W	77-62	8037					
11/14/2023	Kansas City	W	99-61	7903					
11/22/2023	vs Oregon St.	W	88-72	1873					
11/24/2023	vs Florida	W	95-91	1620					
11/28/2023	Nicholls	W	108-70	7166					
12/02/2023	Northwestern St.	W	91-40	8432					
12/05/2023	Seton Hall	W	78-60	8269					
12/16/2023	vs Michigan St.	L	64-88	13277					



2023-24 Baylor Men's Basketball Category Leaders All games

Page 1/2 as of Dec 16, 2023

##	Player	G	Pts	Pts/G
4	Walter, Ja'Kobe	10	143	14.3
10	Dennis, RayJ	10	139	13.9
13	Love, Langston	10	108	10.8
2	Nunn, Jayden	10	106	10.6
11	Bridges, Jalen	10	105	10.5
21	Missi, Yves	10	101	10.1
15	Ojianwuna, Josh	10	53	5.3
12	Grimes, Dantwan	9	42	4.7
33	Lohner, Caleb	10	37	3.7
1	Little, Miro	10	31	3.1
23	Tchamwa Tchatchoua, Jonathan	6	13	2.2
20	Sacks, Austin	5	6	1.2

Field Goal Percentage

riei	Telu doal Percentage										
##	Player	FG	Att	Pct							
15	Ojianwuna, Josh	22	27	.815							
21	Missi, Yves	38	59	.644							
12	Grimes, Dantwan	14	23	.609							
33	Lohner, Caleb	14	24	.583							
1	Little, Miro	9	16	.563							
23	Tchamwa Tchatchoua, Jonathan	5	9	.556							
10	Dennis, RayJ	57	105	.543							
11	Bridges, Jalen	37	77	.481							
13	Love, Langston	35	76	.461							
2	Nunn, Jayden	33	72	.458							
4	Walter, Ja'Kobe	42	102	.412							
20	Sacks, Austin	2	6	.333							

3-Point FG Percentage

##	Player	3FG	Att	Pct
23	Tchamwa Tchatchoua, Jonathan	3	5	.600
12	Grimes, Dantwan	4	7	.571
33	Lohner, Caleb	2	4	.500
2	Nunn, Jayden	11	25	.440
11	Bridges, Jalen	18	41	.439
10	Dennis, RayJ	12	28	.429
13	Love, Langston	14	34	.412
1	Little, Miro	3	8	.375
4	Walter, Ja'Kobe	19	51	.373
20	Sacks, Austin	2	6	.333

Free Throw Percentage

##	Player	Made	Att	Pct
4	Walter, Ja'Kobe	40	45	.889
11	Bridges, Jalen	13	15	.867
12	Grimes, Dantwan	10	12	.833
13	Love, Langston	24	29	.828
10	Dennis, RayJ	13	16	.813
33	Lohner, Caleb	7	9	.778
1	Little, Miro	10	13	.769
2	Nunn, Jayden	29	39	.744
15	Ojianwuna, Josh	9	17	.529
21	Missi, Yves	25	51	.490

Scoring Average

##	Player	G	Pts	Pts/G
4	Walter, Ja'Kobe	10	143	14.3
10	Dennis, RayJ	10	139	13.9
13	Love, Langston	10	108	10.8
2	Nunn, Jayden	10	106	10.6
11	Bridges, Jalen	10	105	10.5
21	Missi, Yves	10	101	10.1
15	Ojianwuna, Josh	10	53	5.3
12	Grimes, Dantwan	9	42	4.7
33	Lohner, Caleb	10	37	3.7
1	Little, Miro	10	31	3.1
23	Tchamwa Tchatchoua, Jonathan	6	13	2.2
20	Sacks, Austin	5	6	1.2

Field Goal Attempts

##	Player	G	Att	Att/G
10	Dennis, RayJ	10	105	10.5
4	Walter, Ja'Kobe	10	102	10.2
11	Bridges, Jalen	10	77	7.7
13	Love, Langston	10	76	7.6
2	Nunn, Jayden	10	72	7.2

Field Goals Made

##	Player	G	Made	Made/G
10	Dennis, RayJ	10	57	5.7
4	Walter, Ja'Kobe	10	42	4.2
21	Missi, Yves	10	38	3.8
11	Bridges, Jalen	10	37	3.7
13	Love, Langston	10	35	3.5

3-Point FG Attempts

3-F	mit i d Attempts	3-1 onit i d Attempts				
##	Player	G	Att	Att/G		
4	Walter, Ja'Kobe	10	51	5.1		
11	Bridges, Jalen	10	41	4.1		
13	Love, Langston	10	34	3.4		
10	Dennis, RayJ	10	28	2.8		
2	Nunn, Jayden	10	25	2.5		

3-Point FG Made

##	Player	G	Made	Made/G
4	Walter, Ja'Kobe	10	19	1.9
11	Bridges, Jalen	10	18	1.8
13	Love, Langston	10	14	1.4
10	Dennis, RayJ	10	12	1.2
2	Nunn, Jayden	10	11	1.1

Free Throw Attempts

##	Player	G	Att	Att/G
21	Missi, Yves	10	51	5.1
4	Walter, Ja'Kobe	10	45	4.5
2	Nunn, Jayden	10	39	3.9
13	Love, Langston	10	29	2.9
15	Ojianwuna, Josh	10	17	1.7

Free Throws Made

##	Player	G	Made	Made/G
4	Walter, Ja'Kobe	10	40	4.0
2	Nunn, Jayden	10	29	2.9
21	Missi, Yves	10	25	2.5
13	Love, Langston	10	24	2.4
10	Dennis, RayJ	10	13	1.3

THE LAST TIME ...

THE LAST TIME	
THE LAST TIME A BAYLOR TEAM Shot 65 pct from floor	
Shot 60 pct from floor	
Shot less than 30 pct from floor	
Shot 60 pct from 3FG	
Shot less than 15 pct from 3FG	
Shot less than 10 pct from 3FG	
Made 15 3-point field goals	
Failed to make a 3FG	
Shot 95 pct from FT line	100.0 (7-7) vs. Villanova (12/12/21)
Shot 90 pct from FT line	
Shot less than 40 pct from FT line	
Had 60 Rebounds	
Had 55 Rebounds	
Had 25 Offensive Rebounds	
Had 20 Offensive Rebounds	
Had 40 Defensive Rebounds	
Had 30 Assists	
Had 25 Assists	25 vs. Nicholls (11/28/23)
Had 25 Turnovers	
Had 20 Turnovers	
Had fewer than 7 Turnovers	
Had fewer than 6 Turnovers	
Had fewer than 4 Turnovers	
Had 17 Steals	
Had 15 Steals	
Had 12 Blocked Shots	
Had 10 Blocked Shots	10 vs. TCU (2/2/19)
Had no Blocked Shots	vs. Mich. State (12/16/23)
Had two 20-point scorersRayJ Dennis	
Had two 25-point scorers Jo Lual-Acuil Jr. (31), Mar	
Had seven double-figure scorers Had six double-figure scorers	<u>-</u>
Had all five starters score in double figures	
Had all five starters score 15+ points	
Had three reserves score in double figures	
Had no players score in double figures	
Had no starters score in double figures	
Had four players score 15+ points Had five players score 15+ points	
Had four players score 18+ points	
Had four players with 5+ assists	
Had two double-doublesAdam Flagler (21p/11a)	
Had two double-figure rebounders Jeremy Sochan (12	
Scored 50-plus points in first half	
Scored 50-plus points in first half on road	
Scored 50-plus points in second half Scored 50-plus points in both halves	
Scored 60-plus points in both naives	
Scored 60-plus points in instinati	
Scored fewer than 20 points in 1st half	
Scored fewer than 20 points in 2nd half	
Never trailed in a game	
Came back from a 20-point deficitvs. North Carolin	
Overcame a 20-point deficit to winvs.	
Overcame a 15-pt deficit with less than 10 min left to win	
Overcame a 15-point deficit to winvs. I Overcame a 15-point halftime deficit to winvs.	
Overcame a 10-point halftime deficit to win	
Overcame a 10-point 2nd half deficit to win at home	
Overcame a 10-point 2nd half deficit to win on the road	at TCU, trailed 56-46, won 72-68 (2/11/23)
Won an OT game	
Lost an OT game	
Won a 20T game	
Lost a 20T game	
Lost a 30T game	
Won a 40T game	
Won a 50T game	
THE LAST TIME AN OPPOSING PLAYER	
Scored 35 Points	Brandon Clarke (36) vs. Gonzaga (3/23/19)

Scored 35 Points	Brandon Clarke (36) vs. Gonzaga (3/23/19)
Scored 30 Points	Ryan Nembhard (30) vs. Creighton (3/19/23)
Had 20 Rebounds	Jamahl Mosley (20) vs. Colorado [Kansas City] (3/8/01)
Had 15 Rebounds	Armando Bacott (16) vs. North Carolina (3/19/22)
Had 10 Assists	Marquis Nowell (14) vs. K-State (1/7/23)
Had 8 Turnovers	Trae Young (8) vs. Oklahoma (2/27/18)
Had 7 Turnovers	Jordan Goldwire (7) at Oklahoma (1/22/22)
Had 8 Blocked Shots	
Had 7 Blocked Shots	doka Azubuike (7) at Kansas (1/11/20)
Had 5 Steals	Tyson Walker (5) vs. Mich. State (12/16/23)
Had 6 Steals	Jevon Carter (6) vs. West Virginia (3/9/18)
OD AVI ODIJADA	

THE LAST TIME A BAYLOR PLAYER...

THE EAST THREE A DATEOUT EATER	III
Recorded a Triple-Double (Pts/Reb/Ast)	Kenny Chery (20/10/12) vs. Kansas State (2/15/14)
	Ekpe Udoh (18/17/10) vs. Morgan State (1/6/10)
Recorded a Double-Double Before Halftime	King McClure (12p/10r) vs. George Mason (11/24/18)
Scored 40 Points	Makai Mason (40) vs. TCU (2/2/19)
	LJ Cryer (30) vs. Creighton (3/19/23)
Scored 30 Points in a Road Game	Keyonte George (32) at WVU (1/11/23)
Scored 20 Points in a 1st Half	
Scored 20 Points in a 2nd Half	RayJ Dennis (22) vs. Florida (11/24/23)
Scored 30 Points off the Bench	Nuni Omot (30) at Kansas State (3/3/18)
Scored 25 Points off the Bench	Terry Maston (26) vs. Mississippi State (3/18/18)
Scored 20 Points off the Bench	Langston Love (23) vs. Nicholls (11/28/23)
Made 5+ 3-pointers in a 1st Half	LJ Cryer (5-7) vs. Kansas (1/23/23)
Made 6+ 3-pointers in a 1st Half	King McClure (6-7) 1st half at Oklahoma State (1/14/19)
Made 5+ 3-pointers in a 2nd Half	Langston Love (5-6) vs. Nicholls (11/28/23)
Made 7+ 3-pointers in a 2nd Half	MaCio Teague (7-8) vs. Texas Tech (3/7/21)
Had 20 Rebounds	Jo Lual-Acuil Jr. (20) vs. Savannah State (12/17/17)
Had 15 Rebounds	Mark Vital (15) vs. Oklahoma State (3/12/21)
	Mark Vital (8) vs. Gonzaga (4/5/21)
Had 9+ Offensive Rebounds	Mark Vital (9) at Arizona (12/15/18)
Had 12 Rebounds in a Half	Johnathan Motley (14 in 2nd half) vs. Texas (1/17/17)
Had 10 Rebounds in a Half	Mark Vital (11 in 2nd half) vs. Oklahoma State (3/12/21)
Had 13+ Assists	Jared Butler (13) at Kansas State (12/19/20)
Had 12+ Assists	Dale Bonner (12) vs. McNeese (11/23/22)
Had 11+ Assists	
Had 10+ Assists and 0 Turnovers Ad	am Flagler (11 AST/O TO) vs. Northwestern State (12/28/21)
Had 6 Blocked Shots	Freddie Gillespie (6) vs. TCU (2/1/20)
Had 7 Blocked Shots	Jo Lual-Acuil Jr. (7) vs. Oklahoma (2/21/17)
Had 6 Steals	RayJ Dennis (6) vs. John Brown (11/12/23)
Had 7 Steals	Lester Medford (7) vs. Savannah State (11/23/15)
Played 40+ Minutes	Adam Flagler (41) vs. North Carolina (3/19/22)
	o Lual-Acuil Jr. (48) & Manu Lecomte (46) at Texas (2/12/18)
Made a Game-Winning Shot	James Akinjo (2FG) at Oklahoma State, 66-64 <i>OT</i> (2/21/22)
Made a Game-Winning Shot in Final 10 Seco	ndsJo Lual-Acuil Jr. (Dunk) at Texas, 74-73 <i>20T</i> (2/12/18)
Made a Game-Winning Shot at Buzzer	Lester Medford (3FG) at Texas Tech, 63-60 (1/16/16)
Made a Game-Winning FT in Final 10 Second	s Mario Kegler vs. Texas, 84-83 <i>0T</i> (2/29/19)

THE LAST TIME A BAYLOR OPPONENT..

THE LAST TIME A BAYLUK UPPUNENT	
Scored 100 Points	
Scored 90 Points	
Scored Fewer than 50 Points at Home	
Scored Fewer than 50 Points on the Road	
Scored Fewer than 40 Points	
Shot 65 pct from floor	66.1 (39-59) at Oklahoma (2/26/05)
Shot 60 pct from floor	63.3 (31-49) vs. Mich. State (12/16/23)
Shot less than 25 pct from floor	22.2 (12-52) vs. Villanova (12/12/21)
Shot 55 pct from 3FG	
Shot less than 15 pct from 3FG	11.1 (2-18) vs. Nicholls (12/28/22)
Made 15 3-point field goals	
Shot 95 pct from FT line (min. 10 FTs)	
Shot less than 40 pct from FT line	21.4 (3-14) at Texas (2/2/21)
Had 50 Rebounds	62 vs. Wake Forest [Anaheim] (11/30/08)
Had fewer than 20 Rebounds	
Had 20 Offensive Rebounds	
Had 25 Assists	
Had 25 Turnovers	
Had fewer than 5 Turnovers	4 at Kansas (2/18/23)
Had 13 Steals	
Had O Steals	vs. Wisconsin (3/21/21)
Had 12+ Blocked Shots	
Had 10+ Blocked Shots	
Had no Blocked Shots	vs. Norfolk State (11/11/22)
Had two 20-point scorers Gradey Di	ck (24), Jalen Wilson (23) vs. Kansas (1/23/23)
Had three 20-point scorers Abdel Nader (26), Georges Niang	(24), Monte Morris (20) vs. Iowa State (2/16/16)
Had five double-figure scorers	vs. Oklahoma (3/10/22)
Had four 15+ point scorers	
Had no double-figure scorers	vs. Iowa State (1/15/20)
Had two double-figure rebounders David McCormack	
Scored 50-plus points in 1st half	
Scored 50-plus points in 2nd half	
Scored 20 points or fewer in 1st half at home	
Scored 20 points or fewer in 1st half on road	14 vs. Northwestern St. (12/2/23)
Scored 20 points or fewer in 2nd half	
Failed to make a 3FG	vs. Oklahoma, 0-12 (2/25/12)

2023-24 TEAM SUPERLATIVES



2023-24 Baylor Men's Basketball Team High/Low Analysis All games

Page 1/4 as of Dec 16, 2023

Baylor - Game Highs

Daylor - Gaille Highs			
POINTS	108		Nicholls (11/28/2023)
	99		Kansas City (11/14/2023)
	96		John Brown (11/09/2023)
	95		vs Florida (N) (11/24/2023)
	91		Northwestern St. (12/02/2023)
FIELD GOALS MADE	41		John Brown (11/09/2023)
	38		Nicholls (11/28/2023)
FIELD GOAL ATTEMPTS	73		John Brown (11/09/2023)
	67		Nicholls (11/28/2023)
FIELD GOAL PERCENTAGE	.574	(31-54)	Kansas City (11/14/2023)
	.567	(38-67)	Nicholls (11/28/2023)
3 PT FG MADE	14		Nicholls (11/28/2023)
	14		vs Florida (N) (11/24/2023)
3 PT FG ATTEMPTS	28		Northwestern St. (12/02/2023)
	25		vs Florida (N) (11/24/2023)
3 PT FG PERCENTAGE	.609	(14-23)	Nicholls (11/28/2023)
	.565	(13-23)	Kansas City (11/14/2023)
FREE THROWS MADE	27		vs Auburn (N) (11/07/2023)
	25		Gardner-Webb (11/12/2023)
FREE THROW ATTEMPTS	34		vs Auburn (N) (11/07/2023)
	32		Gardner-Webb (11/12/2023)
FREE THROW PERCENTAGE	.840	(21-25)	vs Florida (N) (11/24/2023)
	.800	(12-15)	Seton Hall (12/05/2023)
REBOUNDS	51		Northwestern St. (12/02/2023)
	47		Gardner-Webb (11/12/2023)
ASSISTS	25		Nicholls (11/28/2023)
	20		vs Florida (N) (11/24/2023)
	20		vs Oregon St. (N) (11/22/2023)
	20		John Brown (11/09/2023)
STEALS	18		John Brown (11/09/2023)
	10		vs Auburn (N) (11/07/2023)
BLOCKED SHOTS	9		Northwestern St. (12/02/2023)
	7		Gardner-Webb (11/12/2023)
TURNOVERS	21		vs Michigan St. (N) (12/16/2023)
	15		vs Auburn (N) (11/07/2023)
FOULS	24		vs Michigan St. (N) (12/16/2023)
	22		vs Auburn (N) (11/07/2023)

27

2023-24 TEAM SUPERLATIVES



2023-24 Baylor Men's Basketball Team High/Low Analysis All games

Page 3/4 as of Dec 16, 2023

Baylor - Game Lows

Baylor - Game Lows			
POINTS	64		vs Michigan St. (N) (12/16/2023)
	77		Gardner-Webb (11/12/2023)
	78		Seton Hall (12/05/2023)
	88		vs Oregon St. (N) (11/22/2023)
	88		vs Auburn (N) (11/07/2023)
FIELD GOALS MADE	23		vs Michigan St. (N) (12/16/2023)
	26		Gardner-Webb (11/12/2023)
	26		vs Auburn (N) (11/07/2023)
FIELD GOAL ATTEMPTS	48		vs Michigan St. (N) (12/16/2023)
	54		Kansas City (11/14/2023)
FIELD GOAL PERCENTAGE	.433	(26-60)	vs Auburn (N) (11/07/2023)
	.448	(26-58)	Gardner-Webb (11/12/2023)
3 PT FG MADE	0		Gardner-Webb (11/12/2023)
	5		John Brown (11/09/2023)
3 PT FG ATTEMPTS	9		Gardner-Webb (11/12/2023)
	18		vs Oregon St. (N) (11/22/2023)
3 PT FG PERCENTAGE	.000	(0-9)	Gardner-Webb (11/12/2023)
	.217	(5-23)	John Brown (11/09/2023)
FREE THROWS MADE	9		John Brown (11/09/2023)
	12		vs Michigan St. (N) (12/16/2023)
	12		Seton Hall (12/05/2023)
FREE THROW ATTEMPTS	15		Seton Hall (12/05/2023)
	16		John Brown (11/09/2023)
FREE THROW PERCENTAGE	.563	(9-16)	John Brown (11/09/2023)
	.600	(15-25)	vs Oregon St. (N) (11/22/2023)
REBOUNDS	20		vs Michigan St. (N) (12/16/2023)
	31		Seton Hall (12/05/2023)
ASSISTS	7		Gardner-Webb (11/12/2023)
	10		vs Auburn (N) (11/07/2023)
STEALS	3		Kansas City (11/14/2023)
	4		Northwestern St. (12/02/2023)
BLOCKED SHOTS	0		vs Michigan St. (N) (12/16/2023)
	3		Nicholls (11/28/2023)
	3		vs Oregon St. (N) (11/22/2023)
TURNOVERS	7		vs Oregon St. (N) (11/22/2023)
	9		Northwestern St. (12/02/2023)
	9		Nicholls (11/28/2023)
FOULS	8		John Brown (11/09/2023)
	11		Nicholls (11/28/2023)

2023-24 OPPONENT SUPERLATIVES



2023-24 Baylor Men's Basketball Team High/Low Analysis All games

Page 2/4 as of Dec 16, 2023

Opponent - Game Highs

Opponent - Game Highs			
POINTS	91		vs Florida (N) (11/24/2023)
	88		vs Michigan St. (N) (12/16/2023)
	82		vs Auburn (N) (11/07/2023)
	72		vs Oregon St. (N) (11/22/2023)
	70		Nicholls (11/28/2023)
	70		John Brown (11/09/2023)
FIELD GOALS MADE	31		vs Michigan St. (N) (12/16/2023)
	31		vs Florida (N) (11/24/2023)
FIELD GOAL ATTEMPTS	69		vs Florida (N) (11/24/2023)
	67		Gardner-Webb (11/12/2023)
FIELD GOAL PERCENTAGE	.633	(31-49)	
	.491	(26-53)	vs Oregon St. (N) (11/22/2023)
3 PT FG MADE	10		John Brown (11/09/2023)
	9		vs Auburn (N) (11/07/2023)
3 PT FG ATTEMPTS	26		vs Florida (N) (11/24/2023)
	26		John Brown (11/09/2023)
3 PT FG PERCENTAGE	.667	(8-12)	vs Michigan St. (N) (12/16/2023)
	.474	(9-19)	vs Auburn (N) (11/07/2023)
FREE THROWS MADE	21		vs Florida (N) (11/24/2023)
	18		vs Michigan St. (N) (12/16/2023)
FREE THROW ATTEMPTS	28		vs Michigan St. (N) (12/16/2023)
	27		vs Florida (N) (11/24/2023)
FREE THROW PERCENTAGE	1.000	(2-2)	John Brown (11/09/2023)
	.933	(14-15)	
REBOUNDS	38		vs Florida (N) (11/24/2023)
	38		vs Auburn (N) (11/07/2023)
ASSISTS	18		vs Michigan St. (N) (12/16/2023)
	18		vs Auburn (N) (11/07/2023)
STEALS	15		vs Michigan St. (N) (12/16/2023)
	9		vs Florida (N) (11/24/2023)
BLOCKED SHOTS	10		vs Auburn (N) (11/07/2023)
	6		vs Michigan St. (N) (12/16/2023)
	6		vs Florida (N) (11/24/2023)
TURNOVERS	20		John Brown (11/09/2023)
	15		vs Michigan St. (N) (12/16/2023)
	15		vs Auburn (N) (11/07/2023)
FOULS	32		vs Auburn (N) (11/07/2023)
	25		Kansas City (11/14/2023)



29

2023-24 OPPONENT SUPERLATIVES



2023-24 Baylor Men's Basketball Team High/Low Analysis All games

Page 4/4 as of Dec 16, 2023

Opponent - Game Lows

Opponent - Game Lows			
POINTS	40		Northwestern St. (12/02/2023)
	60		Seton Hall (12/05/2023)
	61		Kansas City (11/14/2023)
	62		Gardner-Webb (11/12/2023)
	70		Nicholls (11/28/2023)
	70		John Brown (11/09/2023)
FIELD GOALS MADE	14		Northwestern St. (12/02/2023)
	23		Seton Hall (12/05/2023)
FIELD GOAL ATTEMPTS	49		vs Michigan St. (N) (12/16/2023)
	53		vs Oregon St. (N) (11/22/2023)
FIELD GOAL PERCENTAGE	.250	(14-56)	
	.373	(25-67)	Gardner-Webb (11/12/2023)
3 PT FG MADE	2		Gardner-Webb (11/12/2023)
	4		Seton Hall (12/05/2023)
	4		vs Oregon St. (N) (11/22/2023)
	4		Kansas City (11/14/2023)
3 PT FG ATTEMPTS	12		vs Michigan St. (N) (12/16/2023)
	13		Seton Hall (12/05/2023)
3 PT FG PERCENTAGE	.118	(2-17)	Gardner-Webb (11/12/2023)
	.174	(4-23)	Kansas City (11/14/2023)
FREE THROWS MADE	2		John Brown (11/09/2023)
	7		Northwestern St. (12/02/2023)
	7		Kansas City (11/14/2023)
FREE THROW ATTEMPTS	2		John Brown (11/09/2023)
	10		Kansas City (11/14/2023)
FREE THROW PERCENTAGE	.583	(7-12)	Northwestern St. (12/02/2023)
	.643	(18-28)	vs Michigan St. (N) (12/16/2023)
REBOUNDS	22		Northwestern St. (12/02/2023)
	24		John Brown (11/09/2023)
ASSISTS	7		Nicholls (11/28/2023)
	8		Northwestern St. (12/02/2023)
STEALS	2		vs Oregon St. (N) (11/22/2023)
	4		Nicholls (11/28/2023)
BLOCKED SHOTS	3		Northwestern St. (12/02/2023)
	3		Nicholls (11/28/2023)
	3		Gardner-Webb (11/12/2023)
	3		John Brown (11/09/2023)
TURNOVERS	9		Nicholls (11/28/2023)
	11		Seton Hall (12/05/2023)
FOULS	16		John Brown (11/09/2023)
	17		Nicholls (11/28/2023)

2023-24 BAYLOR INDIVIDUAL SUPERLATIVES



2023-24 Baylor Men's Basketball Player Highs Analysis All games

Page 1/3 as of Dec 16, 2023

Baylor - Individual Game Highs			
POINTS	28		Ja'Kobe Walter vs Auburn (N) (11/07/2023)
	25		Jayden Nunn vs Kansas City (11/14/2023)
	24		RayJ Dennis vs Florida (N) (11/24/2023)
	24		Ja'Kobe Walter vs Oregon St. (N) (11/22/2023)
	23		Langston Love vs Nicholls (11/28/2023)
	23		Jalen Bridges vs Florida (N) (11/24/2023)
	23		Ja'Kobe Walter vs Kansas City (11/14/2023)
FIELD GOALS MADE	10		Rayl Dennis vs Florida (N) (11/24/2023)
	8		Langston Love vs Nicholls (11/28/2023)
	8		Jayden Nunn vs Kansas City (11/14/2023)
	8		Rayl Dennis vs John Brown (11/09/2023)
	8		Langston Love vs John Brown (11/09/2023)
FIELD GOAL ATTEMPTS	17		RayJ Dennis vs Florida (N) (11/24/2023)
TILLY GOAL ATTEMITS	14		Langston Love vs John Brown (11/09/2023)
FIELD GOAL PERCENTAGE (min 5 made)	.889	(8-9)	Jayden Nunn vs Kansas City (11/14/2023)
FIELD GOAL PERCENTAGE (IIIIII 5 IIIaue)	.833	(5-6)	
			Yves Missi vs Michigan St. (N) (12/16/2023)
2.07.50.040.5	.833	(5-6)	Caleb Lohner vs Nicholls (11/28/2023)
3 PT FG MADE	5		Langston Love vs Nicholls (11/28/2023)
	5		Jalen Bridges vs Florida (N) (11/24/2023)
3 PT FG ATTEMPTS	8		Jalen Bridges vs Northwestern St. (12/02/2023)
	8		Ja'Kobe Walter vs Oregon St. (N) (11/22/2023)
3 PT FG PERCENTAGE (min 2 made)	1.000	(3-3)	Dantwan Grimes vs Northwestern St. (12/02/2023)
	1.000	(2-2)	Caleb Lohner vs Nicholls (11/28/2023)
FREE THROWS MADE	10		Ja'Kobe Walter vs Auburn (N) (11/07/2023)
	7		Ja'Kobe Walter vs Kansas City (11/14/2023)
	7		Langston Love vs Gardner-Webb (11/12/2023)
FREE THROW ATTEMPTS	10		Ja'Kobe Walter vs Auburn (N) (11/07/2023)
	9		Ja'Kobe Walter vs Gardner-Webb (11/12/2023)
FREE THROW PERCENTAGE (min 3 made)	1.000	(10-10)	Ja'Kobe Walter vs Auburn (N) (11/07/2023)
	1.000	(7-7)	Ja'Kobe Walter vs Kansas City (11/14/2023)
	1.000	(6-6)	Jalen Bridges vs Florida (N) (11/24/2023)
	1.000	(6-6)	Ja'Kobe Walter vs Oregon St. (N) (11/22/2023)
	1.000	(5-5)	Jayden Nunn vs Kansas City (11/14/2023)
	1.000	(4-4)	RayJ Dennis vs Seton Hall (12/05/2023)
	1.000	(4-4)	Jalen Bridges vs Kansas City (11/14/2023)
	1.000	(3-3)	Ja'Kobe Walter vs Michigan St. (N) (12/16/2023)
	1.000	(3-3)	Ja'Kobe Walter vs Seton Hall (12/05/2023)
REBOUNDS	14		Yves Missi vs Oregon St. (N) (11/22/2023)
	10		Yves Missi vs Northwestern St. (12/02/2023)
ASSISTS	10		Josh Ojianwuna vs John Brown (11/09/2023)
			Josh Ojianwuna vs John Brown (11/09/2023) RayJ Dennis vs Nicholls (11/28/2023)
	10		
	10 10		RayJ Dennis vs Nicholls (11/28/2023)
	10 10 8		RayJ Dennis vs Nicholls (11/28/2023) RayJ Dennis vs Florida (N) (11/24/2023)
STEALS	10 10 8 8		RayJ Dennis vs Nicholls (11/28/2023) RayJ Dennis vs Florida (N) (11/24/2023) RayJ Dennis vs Kansas City (11/14/2023)
STEALS	10 10 8 8 8		RayJ Dennis vs Nicholls (11/28/2023) RayJ Dennis vs Florida (N) (11/24/2023) RayJ Dennis vs Kansas City (11/14/2023) RayJ Dennis vs John Brown (11/09/2023)
STEALS	10 10 8 8 8 8		RayJ Dennis vs Nicholls (11/28/2023) RayJ Dennis vs Florida (N) (11/24/2023) RayJ Dennis vs Kansas City (11/14/2023) RayJ Dennis vs John Brown (11/09/2023) RayJ Dennis vs John Brown (11/09/2023)
STEALS	10 10 8 8 8 8 6 4		RayJ Dennis vs Nicholls (11/28/2023) RayJ Dennis vs Florida (N) (11/24/2023) RayJ Dennis vs Kansas City (11/14/2023) RayJ Dennis vs John Brown (11/09/2023) RayJ Dennis vs John Brown (11/09/2023) Ja'Kobe Walter vs Northwestern St. (12/02/2023)
STEALS BLOCKED SHOTS	10 10 8 8 8 8 6 4		RayJ Dennis vs Nicholls (11/28/2023) RayJ Dennis vs Florida (N) (11/24/2023) RayJ Dennis vs Kansas City (11/14/2023) RayJ Dennis vs John Brown (11/09/2023) RayJ Dennis vs John Brown (11/09/2023) Ja'Kobe Walter vs Northwestern St. (12/02/2023) Ja'Kobe Walter vs Oregon St. (N) (11/22/2023)
	10 10 8 8 8 6 4 4		RayJ Dennis vs Nicholls (11/28/2023) RayJ Dennis vs Florida (N) (11/24/2023) RayJ Dennis vs Kansas City (11/14/2023) RayJ Dennis vs John Brown (11/09/2023) RayJ Dennis vs John Brown (11/09/2023) Ja'Kobe Walter vs Northwestern St. (12/02/2023) Ja'Kobe Walter vs Oregon St. (N) (11/22/2023) Jayden Nunn vs John Brown (11/09/2023) Yves Missi vs Gardner-Webb (11/12/2023)
BLOCKED SHOTS	10 10 8 8 8 6 4 4 4 5		RayJ Dennis vs Nicholls (11/28/2023) RayJ Dennis vs Florida (N) (11/24/2023) RayJ Dennis vs Kansas City (11/14/2023) RayJ Dennis vs John Brown (11/09/2023) RayJ Dennis vs John Brown (11/09/2023) Ja'Kobe Walter vs Northwestern St. (12/02/2023) Ja'Kobe Walter vs Oregon St. (N) (11/22/2023) Jayden Nunn vs John Brown (11/09/2023) Yves Missi vs Gardner-Webb (11/12/2023) Yves Missi vs Northwestern St. (12/02/2023)
	10 10 8 8 8 6 4 4 4 5		RayJ Dennis vs Nicholls (11/28/2023) RayJ Dennis vs Florida (N) (11/24/2023) RayJ Dennis vs Kansas City (11/14/2023) RayJ Dennis vs John Brown (11/09/2023) RayJ Dennis vs John Brown (11/09/2023) Ja'Kobe Walter vs Northwestern St. (12/02/2023) Ja'Kobe Walter vs Oregon St. (N) (11/22/2023) Jayden Nunn vs John Brown (11/09/2023) Yves Missi vs Gardner-Webb (11/12/2023)



2023-24 BAYLOR OPPONENT INDIVIDUAL SUPERLATIVES



2023-24 Baylor Men's Basketball Player Highs Analysis All games

Page 3/3 as of Dec 16, 2023

POINTS	Opponent - Individual Game Highs			
25	POINTS	25		Tyson Walker vs Michigan St. (N) (12/16/2023)
19				
19		19		Drew Miller vs John Brown (11/09/2023)
18		:		4
18		18		
FIELD GOALS MADE		18		
FIELD GOAL ATTEMPTS	FIELD GOALS MADE			
FIELD GOAL ATTEMPTS		9		
16	FIELD GOAL ATTEMPTS	20		
1.000		16		
3 PT FG MADE 5 Drew Miller vs John Brown (11)09/2023) 4 PT FG MADE 5 Drew Miller vs John Brown (11)09/2023) 4 Riley Kugel vs Florida (N) (11/24/2023) 4 Aden Holloway vs Muching 15t. (N) (12/16/2023) 5 PT FG ATTEMPTS 10 Drew Miller vs John Brown (11)09/2023) 3 PT FG PERCENTAGE (min 2 made) 1 1,000 (4-4) Tyson Walker vs Michigan 5t. (N) (12/16/2023) 3 PT FG PERCENTAGE (min 2 made) 1 1,000 (4-4) Tyson Walker vs Michigan 5t. (N) (12/16/2023) 1 1,000 (2-2) Dajohn Craig vs Oregon 5t. (N) (11/12/2023) 5 PREE THROWS MADE 7 Zyon Pullin vs Florida (N) (11/24/2023) 8 Zyon Pullin vs Florida (N) (11/24/2023) 1 Julien Soumaoro vs Gardner-Webb (111/12/2023) 8 Zyon Pullin vs Florida (N) (11/24/2023) 1 Julien Soumaoro vs Gardner-Webb (111/12/2023) 2 Zyon Pullin vs Florida (N) (11/24/2023) 3 Julien Soumaoro vs Gardner-Webb (111/12/2023) 1 Julien Soumaoro vs Gardner-Webb (111/12/2023) 3 Julien Soumaoro vs Gardner-Webb (111/12/2023) 3 Julien Soumaoro vs Gardner-Webb (111/12/2023) 4 Rebounds (11/14/14/12/14/14/14/14/14/14/14/14/14/14/14/14/14/	FIELD GOAL PERCENTAGE (min 5 made)	1.000	(7-7)	
3 PT FG MADE		.875		
A Tyson Walker vs Michigan St. (N) (12/16/2023)	3 PT FG MADE	-	,	
## Riley Kugel vs Florida (N) (11/24/2023) ## Aden Holloway vs Auburn (N) (11/07/203) ## Aden Holloway vs Auburn (N) (11/07/203) ## Aden Holloway vs Auburn (N) (11/07/203) ## Orew Miller vs John Brown (11/09/2023) ## Orew Miller vs John Brown (11/09/2023) ## Orew Miller vs Michigan St. (N) (12/16/2023) ## Orew Miller vs Michigan St. (N) (12/16/2023) ## Aden Holloway vs Multer vs Michigan St. (N) (12/16/2023) ## Orew Miller vs Michigan St. (N) (12/16/2023) ## Orew Miller vs Michigan St. (N) (11/24/2023) ## Orew Maker vs Michigan St. (N) (11/24/2023) ## Orew Maker vs Michigan St. (N) (11/24/2023) ## Orew Miller vs John Brown (11/07/2023) ## Orew Miller v		i		
Aden Holloway vs Auburn (N) (11/07/2023) 3 PT FG ATTEMPTS 10 Drew Miller vs John Brown (11/09/2023) Cliff Davis vs Northwestern St. (12/02/2023) 3 PT FG PERCENTAGE (min 2 made) 1.000 (4-4) Tyson Walker vs Michigan St. (N) (11/22/2023) 1.000 (2-2) Dajohn Craig vs Oregon St. (N) (11/22/2023) 1.000 (2-2) Dajohn Craig vs Oregon St. (N) (11/22/2023) (2-2) Dajohn Brown (11/09/2023) (2-2) Dajohn Brown vs Gardner-Webb (11/12/2023) (2-2) Dajohn Brown vs Gardner-Webb (11/12/2023) (2-2) Dajohn Brown vs Auburn (N) (11/07/2023) (2-2) Dajohn Brown vs Gardner-Webb (11/12/2023) (2-2) Dajohn Brown vs Auburn (N) (11/07/2023) (2-2) Dajohn Brown vs Brown (11/09/2023) (2-2) Dajohn Brown v		i		
3 PT FG ATTEMPTS		i		
9 Cliff Davis vs Northwestern St. (12/02/2023)	3 PT FG ATTEMPTS			
3 PT FG PERCENTAGE (min 2 made)				
1.000 (2-2) Dajohn Craig vs Oregon St. (N) (11/22/2023)	3 PT FG PERCENTAGE (min 2 made)		(4-4)	
1.000 (2-2) Malachi Reeves vs John Brown (11/09/2023)	STITIOT ENGENTAGE (IIIII E IIIIde)			
Transmission				
The properties of the proper	FREE THROWS MADE		(2 2)	
The composition of the composi	THE THIRD THE	i		
REE THROW PERCENTAGE (min 3 made)	FREE THROW ATTEMPTS			
REE THROW PERCENTAGE (min 3 made)	THE TIMOW ATTEMN IS	1		1 ⁻
1.000				
1.000 (3-3) Byron Ireland vs Nicholls (11/28/2023) 1.000 (3-3) Micah Thomas vs Nicholls (11/28/2023) Melvyn Ebonkoli vs Kansas City (11/14/2023) Chad Baker-Mazara vs Auburn (N) (11/07/2023) Melvyn Ebonkoli vs Kansas City (11/14/2023) Melvyn Ebonkoli vs Kansas City (11/14/2023) Melvyn Ebonkoli vs Sauburn (N) (11/07/2023) Melvyn Kindingan vs Auburn (N) (11/205/2023) Melvyn Richmond vs Seton Hall (12/05/2023) Melvyn Richmond vs	FREE THROW PERCENTAGE (min 3 made)		(4-4)	<u> </u>
1.000 (3-3)	TREE TIMOW I ENCENTAGE (IIIII 5 IIIuuc)	I :		
1.000 (3-3) Melvyn Ebonkoli vs Kansas City (11/14/2023) (3-3) Chad Baker-Mazara vs Auburn (N) (11/07/2023) (3-3) (3				
1.000 (3-3) Chad Baker-Mazara vs Auburn (N) (11/07/2023)				· ·
Tolhi Broome vs Auburn (N) (11/07/2023) Riley Kugel vs Florida (N) (11/24/2023) Riley Kugel vs Florida (N) (11/26/2023) Aden Holloway vs Auburn (N) (11/07/2023) Aden Holloway vs Auburn (N) (11/07/2023) Aden Holloway vs Michigan St. (N) (12/16/2023) AJ. Hoggard vs Michigan St. (N) (12/16/2023) Radary Richmond vs Seton Hall (12/05/2023) Aden Bediako vs Seton Hall (12/05/2023) Aden Holloway vs Auburn (N) (11/09/2023) Aden Holloway vs Auburn (N) (11/09/2				
9 Riley Kugel vs Florida (N) (11/24/2023) ASSISTS 6 Kadary Richmond vs Seton Hall (12/05/2023) Aden Holloway vs Auburn (N) (11/07/2023) STEALS 5 Tyson Walker vs Michigan St. (N) (12/16/2023) A.J. Hoggard vs Michigan St. (N) (12/16/2023) A.J. Hoggard vs Michigan St. (N) (12/16/2023) Kadary Richmond vs Seton Hall (12/05/2023) BLOCKED SHOTS 5 Dylan Cardwell vs Auburn (N) (11/07/2023) Jaden Bediako vs Seton Hall (12/05/2023) Jaden Bediako vs Seton Hall (12/05/2023) A.J. Hoggard vs Michigan St. (N) (12/16/2023) A.J. Hoggard vs Michigan St. (N) (12/16/2023) A.J. Hoggard vs Michigan St. (N) (11/24/2023) A.J. Hoggard vs Michigan St. (N) (11/09/2023) A.J. Hoggard vs Michigan S	REBOUNDS		(0 0)	
ASSISTS 6 Kadary Richmond vs Seton Hall (12/05/2023) 6 Aden Holloway vs Auburn (N) (11/07/2023) STEALS 5 Tyson Walker vs Michigan St. (N) (12/16/2023) 8 A.J. Hoggard vs Michigan St. (N) (12/16/2023) 8 Kadary Richmond vs Seton Hall (12/05/2023) 8 Jaden Bediako vs Seton Hall (12/05/2023) 9 Jan Addae-Wusu vs Seton Hall (12/05/2023) 9 Jordan Pope vs Oregon St. (N) (11/24/2023) 9 Jordan Pope vs Oregon St. (N) (11/22/2023) 9 Jordan Pope vs Oregon St. (N) (11/07/2023) 9 Malachi Reeves vs John Brown (11/09/2023) 9 Tre Donaldson vs Auburn (N) (11/07/2023) 9 Johni Broome vs Auburn (N) (11/07/2023) 9 Johni Broome vs Auburn (N) (11/07/2023) 9 Jamison Epps vs Northwestern St. (12/02/2023)				4.5
STEALS 5 Tyson Walker vs Michigan St. (N) (12/16/2023)	ASSISTS			
STEALS 5 Tyson Walker vs Michigan St. (N) (12/16/2023) BLOCKED SHOTS 3 A.J. Hoggard vs Michigan St. (N) (12/16/2023) BLOCKED SHOTS 5 Dylan Cardwell vs Auburn (N) (11/07/2023) Jaden Bediako vs Seton Hall (12/05/2023) Jaden Bediako vs Seton Hall (12/05/2023) TURNOVERS 5 Ahlante Askew vs John Brown (11/09/2023) 4 J. Hoggard vs Michigan St. (N) (12/16/2023) Dylan Addae-Wusu vs Seton Hall (12/05/2023) Walter Clayton Jr. vs Florida (N) (11/24/2023) Jordan Pope vs Oregon St. (N) (11/22/2023) Tyren Collins vs John Brown (11/09/2023) 4 Malachi Reeves vs John Brown (11/09/2023) 4 Malachi Reeves vs John Brown (11/09/2023) 5 Johni Broome vs Auburn (N) (11/07/2023) Jamison Epps vs Northwestern St. (12/02/2023) Jamal West Jr. vs Nicholls (11/28/2023) Justin Rochelin vs Oregon St. (N) (11/22/2023)				
3	STEALS			
Section Hall (12/05/2023) BLOCKED SHOTS Dylan Cardwell vs Auburn (N) (11/07/2023) Jaden Bediako vs Seton Hall (12/05/2023) Jaden Bediako vs Seton Hall (12/05/2023) Ahlante Askew vs John Brown (11/09/2023) A.J. Hoggard vs Michigan St. (N) (12/16/2023) A.J. Hoggard vs Michigan St. (N) (11/24/2023) Author Clayton Jr. vs Florida (N) (11/24/2023) Author Clayton Jr. vs Florida (N) (11/24/2023) Author Clayton Jr. vs Florida (N) (11/22/2023) Author Collins vs John Brown (11/09/2023) Author Clayton Jr. vs Florida (N) (11/09/202	31-11-15	I :		
Dylan Cardwell vs Auburn (N) (11/07/2023) Jaden Bediako vs Seton Hall (12/05/2023) TURNOVERS 5		I :		
TURNOVERS 5	BLOCKED SHOTS			
TURNOVERS 5 Ahlante Askew vs John Brown (11/09/2023) 4 A.J. Hoggard vs Michigan St. (N) (12/16/2023) Dylan Addae-Wusu vs Seton Hall (12/05/2023) Dylan Addae-Wusu vs Seton Hall (12/05/2023) 4 Walter Clayton Jr. vs Florida (N) (11/24/2023) Jordan Pope vs Oregon St. (N) (11/22/2023) Tyren Collins vs John Brown (11/09/2023) 4 Malachi Reeves vs John Brown (11/09/2023) 4 Tre Donaldson vs Auburn (N) (11/07/2023) 5 Jamison Epps vs Northwestern St. (12/02/2023) 5 Jamal West Jr. vs Nicholls (11/28/2023) 5 Justin Rochelin vs Oregon St. (N) (11/22/2023)		i i		
A.J. Hoggard vs Michigan St. (N) (12/16/2023) 4 Dylan Addae-Wusu vs Seton Hall (12/05/2023) 4 Walter Clayton Jr. vs Florida (N) (11/24/2023) 4 Jordan Pope vs Oregon St. (N) (11/22/2023) 4 Tyren Collins vs John Brown (11/09/2023) 4 Malachi Reeves vs John Brown (11/09/2023) 4 Tre Donaldson vs Auburn (N) (11/07/2023) FOULS 6 Johni Broome vs Auburn (N) (11/07/2023) 5 Jamai West Jr. vs Nicholls (11/28/2023) 5 Justin Rochelin vs Oregon St. (N) (11/22/2023)	TURNOVERS			
A		I :		
## Walter Clayton Jr. vs Florida (N) (11/24/2023) ## Jordan Pope vs Oregon St. (N) (11/22/2023) ## Tyren Collins vs John Brown (11/09/2023) ## Malachi Reeves vs John Brown (11/09/2023) ## Malachi Reeves vs John Brown (11/07/2023) ## Tre Donaldson vs Auburn (N) (11/07/2023) ## Johni Broome vs Auburn (N) (11/07/2023) ## Johni Broome vs Auburn (N) (11/07/2023) ## Jamison Epps vs Northwestern St. (12/02/2023) ## Jamal West Jr. vs Nicholls (11/28/2023) ## Justin Rochelin vs Oregon St. (N) (11/22/2023)		i		
4 Jordan Pope vs Oregon St. (N) (11/22/2023) 4 Tyren Collins vs John Brown (11/09/2023) 4 Malachi Reeves vs John Brown (11/09/2023) 5 Tre Donaldson vs Auburn (N) (11/07/2023) 6 Johni Broome vs Auburn (N) (11/07/2023) 7 Jamison Epps vs Northwestern St. (12/02/2023) 8 Jamal West Jr. vs Nicholls (11/28/2023) 9 Justin Rochelin vs Oregon St. (N) (11/22/2023)		I :		
Tyren Collins vs John Brown (11/09/2023) 4 Malachi Reeves vs John Brown (11/09/2023) Tre Donaldson vs Auburn (N) (11/07/2023) FOULS 6 Johni Broome vs Auburn (N) (11/07/2023) 5 Jamison Epps vs Northwestern St. (12/02/2023) 5 Jamal West Jr. vs Nicholls (11/28/2023) 5 Justin Rochelin vs Oregon St. (N) (11/22/2023)		_		
## Malachi Reeves vs John Brown (11/09/2023) ## Tre Donaldson vs Auburn (N) (11/07/2023) ## FOULS FOULS				
FOULS 6 Johni Broome vs Auburn (N) (11/07/2023) 5 Jamison Epps vs Northwestern St. (12/02/2023) Jamal West Jr. vs Nicholls (11/28/2023) Justin Rochelin vs Oregon St. (N) (11/22/2023)		I :		
FOULS 6 Johni Broome vs Auburn (N) (11/07/2023) 5 Jamison Epps vs Northwestern St. (12/02/2023) 5 Jamal West Jr. vs Nicholls (11/28/2023) 5 Justin Rochelin vs Oregon St. (N) (11/22/2023)		i		:
5 Jamison Epps vs Northwestern St. (12/02/2023) 5 Jamal West Jr. vs Nicholls (11/28/2023) 5 Justin Rochelin vs Oregon St. (N) (11/22/2023)	FOULS			<u> </u>
5 Jamal West Jr. vs Nicholls (11/28/2023) 5 Justin Rochelin vs Oregon St. (N) (11/22/2023)				4.5
Justin Rochelin vs Oregon St. (N) (11/22/2023)				
				:





2023-24 9-1 **BIG 12** 0-0 AP 10th

COACHES

6th

NET

17th December 20, 2023 (New York, N.Y.) / Madison Square Garder GAME ' **10/10 BAYLOR** vs. 21/19 DUKE



Miro Little (MEER-ohh)

ΔST FG% 3FG% FT% MIN SFA 0.7 .563 .375 .769 8.5 **B12** CAR 3.1 1.4 0.7 .563 .375 .769 8.5

> LAST GAME vs. MICHIGAN STATE PTS REB AST STL BLK MIN U N U 8:47

G • 6-4 • 185 • Fr. • Tampere, Finland

G • 6-4 • 190 • Jr. • Flint, Michigan

STL

4

BLK

3*

- Played five games with the Finnish National team at the 2023 FIBA World Cup
- The voungest player to ever compete for the Finnish National Team
- Participated in the 2022 FIBA U18 European Championships, averaging 15.6 points,
- 4.0 assists and 9.4 rebounds
- Played with the senior team in the 2022 FIBA EuroBasket Championships, helping Playeu with the comment
 them to a quarterfinal berth against Spain
 CAREER HIGHS

PTS REB STL **BLK** AST 8



Jayden Nunn (JAY-den)

REB AST FG% 3FG% FT% MIN SEA 10.6 2.3 2.8 .458 .440 .744 25.5 **B12 BUCAR** 10.6 2.3 2.8 .458 .440 .744 25.5 CAR* 9.2 2.5 1.8 .424 .390 .728 28.3 - Includes VCU (2021-22, 2022-23)

LAST GAME vs. MICHIGAN STATE BLK MIN REB AST STL U 23:03 • Junior transfer guard from VCU

• Played 66 games and 64 starts over the last two seasons for the Rams

• Finished fourth in the conference in three-point field goal percentage (.404), and ninth in steals per game (1.5) in 2022-23

• 2021-22 Atlantic 10 All-Rookie team, averaging 8.6 pts. 2.5 reb & 1.8 assts in 29.1 mpg CAREER HIGHS (*-at VCU) AST

5*



Ja'Kobe Walter (JUH-Coby) Preseason Big 12 Freshman of The Year G ● 6-5 ● 195 ● Fr. ● McKinney, Texas

PTS

31*

28

ou itobo		o maicoi			(3011-000)/ -		
	PTS	REB	AST	FG%	3FG%	FT%	MIN
SEA	14.3	3.8	1.2	.421	.373	.889	27.4
B12	_	_	_	_	_	_	_
CAR	143	3 8	1 2	421	373	222	27 A

• First freshman in program history to be named Big 12 Player of the Week (11/13) • Just the fourth freshman in Big 12 history to score 28 or more in his debut. • Averaging a team-leading 14.3 points per game, 17.4 PPG against power-conference tms.

• Sixth McDonald's All-American in program history

• Baylor's third-straight Preseason Big 12 Freshman of the Year

REB

8*

LAST GAME vs. MICHIGAN STATE BLK MIN PTS REB AST STL U 32:40

CAREER HIGHS PTS

REB STL **BLK AST** 3 1



RayJ Dennis

PTS AST FG% 3FG% FT% SEA 3.7 6.6 .529 .429 .813 28.9 13.9 B12 **BUCAR** 13.9 3.7 6.6 .529 .429 .813 28.9 CAR* 11.7 .478 3.7 3.9 .327 .748 28.3 Includes BSU (2019-20, 2020-21) & UT (2021-22, 2022-23)

> LAST GAME vs. MICHIGAN STATE BLK MIN PTS REB AST STL 33:39 U

Preseason All-Big 12 Honorable Mention G ● 6-2 • 185 • RSr. • Plainfield, Ohio • 5th-year senior transfer from the University of Toledo, T-15th most games played among active players

Preseason All-Bin 12 Honorable Mention: 2023 NIT Season Tin-Off Most Valuable Player

Scored in double figures in 57 of his last 59 games (8 at BU)

• Unanimous MAC Player of the year in 2022-23 (Avg. 19.5 points, 5.8 Asst. & 1.5 spg

• Lute Olson Player of the Year and Lou Henson Mid-Major Player of the Year finalist in 2022-23 CAREER HIGHS *(at Toledo)

REB STL PTS **AST** BLK 32* 10* 12* 6 2*



Jalen Bridaes

PTS REB BLK FG% 3FG% FT% MIN SFA 10.5 42 1.1 .481 439 867 25.1 **BUCAR** 10.3 5.3 1.0 .500 .355 .792 26.8 CAR* 8.5 4.7 0.8 Includes WVU (2020-21, 2021-22) CAR* .475 .355 .790 24.5

LAST GAME vs. MICHIGAN STATE REB AST STL BLK MIN 25:02 Preseason All-Big 12 Honorable Mention F ● 6-7 ● 225 ● Sr. ● Fairmont W. Va.

 Senior transfer from West Virginia, with a team-leading 93 consecutive starts Named to the Julius Erving Preseason Top-20 (Nation's top small forward)

• Second on the team in 3-point FG% (.439). Best 3-point shooting yr of his career.

• One of two players to start all 34 games last season for BU

• Tied for the conference lead in offensive rebounds per game (2.38) last season

Named to the 2020-21 All-Big 12 Freshman Team @ WVU (5.9 points and 3.6 rebounds)

CAREER HIGHS (* - AT WVU) REB **PTS AST** STL **BLK** 3 5*

3 0 28 12* 5

G • 6-2 • 190 • RJr. • Ocala, Fla.



Dantwan Grimes

REB 3FG% MIN PTS AST FG% FT% SFA 4.7 1.3 1.4 609 .571 833 7.7 **B12** CAR 4.7 1.3 1.4 .609 .571 .833 7.7

> LAST GAME: vs. MICHIGAN STATE PTS AST BLK 0

• Elected to redshirt for the 2022-23 season

• Transfer guard from Kilgore College; started 53 games in 2 seasons with the Rangers

Second-Team NJCAA All-American in 2021-22

• Led Kilgore in points per game (14.1), and assists per game (3.2) last season

2022 Region XIV Tournament MVP averaging 14.7 points, 4.7 steals and 1.7 assists
 Helped carry the load in for an injury-plauged back court this summer at GLOBL Jam

CAREER HIGHS **PTS REB AST** STL **BLK** 4 3



Langston Love

PTS REB AST MIN FG% 3FG% FT% SFA 10.8 1.8 1.1 .461 .412 828 22.6 **B12** .380 .738 18.2 CAR 2.1 0.9 .442

> LAST GAME vs. MICHIGAN STATE REB AST STL BLK MIN

G • 6-5 • 210 • RSo. • Universal City, Texas

• Redshirt Sophomore guard, overcame a pectoral injury this summer & eye injury that cost him time at the end of last season

• Scored in double figures in six of the first 10 games this season

• 4-star, attended Montverde (Fla.) Academy, where he won 2021 national championship

• Ranked No. 28 in class of 2021 by ESPN; played first 2 HS seasons at Cibolo (TX) Steele HS

CAREER HIGHS PTS REB **AST BLK** 23



Josh Ojianwuna (Oh-JON-wu-nuh)

	PTS	REB	BLK	FG%	3FG%	FT%	MIN
SEA	5.3	4.4	0.1	.792	_	.529	15.3
B12	_	_	_	_	_	_	_
CAR	4.5	3.7	0.3	.637	_	.623	13.7

LAST GAME vs. MICHIGAN STATE PTS REB AST STL BLK MIN 3 N N 19:51

F • 6-10 • 230 • So. • Asaba, Nigeria • Appeared in 29 games and finished third on the team in blocks in 2022-23

• 6-foot-10 Freshman from Asaba, Nigeria, who played at the NBA Global Academy

• Notched 1st career double-double (11 pts., 11 rebs.) against Nicholls last season • Finished 2nd on the team with 5.5 rebounds per game, in four games at GLOBL Jam

• Attended NBA Academy Africa in 2017, before transitioning to NBA Global Academy in 2019

CAREER HIGHS PTS REB **AST** STL **BLK** 11 11 2 3



2023-24 9-1 **BIG 12** 0-0 AP

> 17th GAME '

10th COACHES 10th NET

> 0adCast Motes December 20, 2023 (New York N.Y.) I Madison Square Garden **10/10 BAYLOR** vs. 21/19 DUKE



Austin Sacks

	PTS	REB	AST	FG%	3FG%	FT%	MIN
SEA	1.2	0.4	0.1	.333	.333	_	2.1
B12	_	_	_	_	_	_	_
CAR	0.5	0.2	0.1	.200	.200	_	1.9

LAST GAME vs. MICHIGAN STATE BLK MIN REB AST STL 0 0 0 2:45 $F \bullet 6-7 \bullet 200 \bullet Sr. \bullet Los Angeles, Calif.$

• Senior walk-on, transferred to BU after redshirting 2020-21 season at Santa Clara

Scored his career-first points against Kansas City (11/14/23)
 Made collegiate debut in season opener vs. UIW (11/12), had 1 steal in 1:22 of action

• Led Oakwood School in North Hollywood to 24-5, including 7-0 in league play as HS senior

All-Independent League first-team honors, averaging 14.7 ppg, 11.0 rpg, 4.5 apg as senior

First-team all-tournament at 2019 Rancho Mirage Holiday Invitational Tournament CARFER HIGHS

PTS	REB	AST	STL	BLK
3	1	1	1	0



Yves Missi (EVE MEE-see)

	PTS	REB	BLK	FG%	3FG%	FT%	MIN
SEA	10.1	6.2	2.0	.644	_	.490	19.0
B12	_	_	_	_	_	_	_
CAR	10.1	6.2	2.0	.644	_	.490	19.0

LAST GAME vs. MICHIGAN STATE S REB AST STL BLK MIN

C • 7-0 • 235 • Fr. • Yaounde, Cameroon

- Athletic 7-foot center from Yaounde, Cameroon by way of Prolific Prep in California
- Second in the Big 12 in blocks per game (2.0)
- 7'3" wingspan, The No. 2 prospect in the state of California according to ESPN
- Participated in the 2023 Nike Hoop Summit, where he played with Miro Little on the World Select Team

	CAREER HIGHS		
R	ΔST	STI	

PTS BLK RFF 14 5



Jonathan Tchamwa Tchatchoua (CHOM-wuh CHAA-chew-wuh) F • 6-8 • 250 • 5th • Douala, Cameroon

							- (
	PTS	REB	BLK	FG%	3FG%	FT%	MIN
SEA	2.2	2.8	0.3	.556	.600	_	9.4
B12	_	_	_	_	_	_	_
BUCAR	6.5	5.4	0.5	603	.469	.783	18.8
CAR*	5.6	4.8	0.5	.577	.429	.750	17.2
* - Includes	UNLV (18	3-19)					

LAST GAME vs. NORTHWESTERN ST. REB AST STL BLK MIN • Lost about 20 pounds this offseason to improve mobility

• Made his career-first start at Baylor against Auburn (11/7)

• Made his return to the court after 357 days & scored 8 pts vs. Tech (2/4/23), after suffering a season-ending injury to left knee (multiple ligaments) on Feb. 12, 2022 vs. Texas

• Notched his first double-double in over a year with 11 pts & 12 rebs @ KSU (2/21/23)

• Had 4 1/2 hour surgery on 2/14/22; had a second surgery to repair nerve damage July 1

PTS	REB	AST	STL	BLK
21	13	2	2	4



Omar Adegbola (Ah-DEG-bowl-uh)

	PTS	REB	BLK	FG%	3FG%	FT%	MIN
SEA	_	_	_	_	_	_	_
B12	_	_	_	-	_	_	_
CAR	_	_	_	-	_	_	_

LAST GAME n/a REB STL BLK MIN PTS AST

 $G \bullet 6-4 \bullet 205 \bullet Fr. \bullet Houston, Texas$

Freshman walk-on from Houston, has elected to redshirt

Averaged 24.6 points per game as a senior at Montverde Academy

• Eclipsed the 30-point mark eight times, including a season-high 38 against Palm Beach Prep

• Led Montverde's Center for Basketball Development to the 2021-22 SIAA championship, where he was named the tournament's most valuable player

CAREER HIGHS							
PTS	REB	AST	STL	BLK			
21	13	2	2	4			



Caleb Lohner (LOH-ner)

	PTS	REB	BLK	FG%	3FG%	FT%	MIN
SEA	3.7	3.3	0.2	.583	.500	.778	13.4
B12	-	_	_	_	_	_	_
BUCAR	3.3	3.5	0.1	.556	.300	.667	12.5
CAR*	5.5	5.4	0.1	.463	.275	.626	18.9
* · Includes BYU (20-21, 21-22)							
LAST GAME vs. MICHIGAN STATE							
	PTS	REB		STI	RIK	MIN	

 $F \bullet 6-8 \bullet 235 \bullet Sr. \bullet Flower Mound, Texas$

• Transfer forward from BYU; played in 62 games with 44 starts for the Cougars

• One of three players to play all 34 games for the Bears in 2022-23

. Has appeared in 100-straight games dating back to his time with BYU

• Set BU's NCAAT FG% record last season against UCSB (5-5, 1.000%) Played at Wasatch Academy in Utah from 2018-20; after freshman and sophomore year at Flower

Mound HS CAREER HIGHS (*- at BYU)

PTS AST REB STL BLK 20* 14* 6* 4* 2*



Vanis Ndinnay, annih ZinaY

	uiiio	ING	1011	yu	(IAVVIV-I	22 JOH	iiv-yu/
	PTS	REB	BLK	FG%	3FG%	FT%	MIN
SEA	_	_	_	_	_	_	_
B12	_	_	_	_	_	_	_
CAR	_	_	_	_	_	_	_

LAST GAME n/a PTS REB AST STL BLK MIN

F • 6-7 • 210 • Fr. • Yaounde, Cameroon

- Suffered a torn ACL during practice this summer and will miss the 2023-24 season
- Played his freshman season at New Mexico Military Institute, where he averaged 13.5 points, 8.3 rebounds and 1.2 blocks in 26 games for the Broncos.
- In just under 11 minutes per contest, he also made 15 of 36 three-point attempts (.417%)
- Played in the FIBA Africa Champions Clubs Road to B.A.L.

CAREER HIGHS **PTS REB AST** STL **BLK**







Alvin Brooks III **Associate Head Coach** 7th season at BU 8th season at BU



John Jared Jakus Nuness Associate Assistant **Head Coach** Coach 14th season at BU



Bill Peterson Special Asst. to the Head Coach

7th season at BU



0 10:11

Luke Simons Director of

Basketball Ops

2nd season at BU



Ty Beard Director of Video Ops



Tweety Carter Director of Player Development 7th season at BU 2nd season at BU





Jason Smith Director of Recruiting Ops

3rd season at BU



Charlie Melton Strength Coach



Snyder Athletic Trainer 19th season at BU 7th season at BU