

MEN'S BASKETBALL



BIG 12 CONFERENCE



No. 9/9 BAYLOR (7-0, 0-0 Big 12) vs. NORTHWESTERN STATE (1-6, 0-0 SOUTHLAND)

Dec. 2, 2023 • 5:00 p.m. CT • Watch: ESPN+ and ESPN App • Listen: Baylor Sports Media Network via ESPN Central Texas Waco, Texas • Ferrell Center (10,284) • Social Media: @BaylorMBB | #SicEm | #CultureofJOY

MEDIA INFORMATION

TV: ESPN+ and ESPN App

Talent: John Morris (pxp) King McClure (analyst) BU Radio: Baylor Sports Media Network via ESPN Central Texas 1660 AM & 92.3 FM

Talent: Ryan Boyd (pxp), Pat Nunley (analyst) Satellite Radio: Sirius 199 and on the SXM App Social Media: @BaylorMBB | #SicEm | #CultureofJOY

All-Time Series Baylor leads 10-1

Drew Era Baylor is 4-0 Waco Baylor is 9-1 Natchitoches Baylor is 1-0 Neutral Never Met

Last Meeting Baylor Won 58-48, Dec. 20 2022

2023-24 SCHEDIII F & RESIII TS

| ZUZJ·Z4 JUNEDULE & NEJULIJ | | | | | | | |
|----------------------------|-------|-------|---------------------------------------|------------|-----------|--|--|
| DATE | BU | OPP | OPPONENT | TV TIN | /IE/SCORE | | |
| N7 | 20/17 | rv/rv | vs. Auburn ¹ | ESPN | W, 88-82 | | |
| N9 | 20/17 | _ | JOHN BROWN | ESPN+ | W. 96-70 | | |
| N12 | 20/17 | _ | GARDNER-WEBB | ESPN+ | W. 77-62 | | |
| N14 | 15/13 | _ | KANSAS CITY | ESPN+ | W. 99-61 | | |
| N22 | 13/12 | _ | vs. Oregon State ² | ESPN2 | W, 88-72 | | |
| N24 | 13/12 | nr/rv | vs. Florida ² | ESPN | W, 95-91 | | |
| N28 | 9/9 | _ | NICHOLLS | ESPN+ | W,108-70 | | |
| D2 | 9/9 | _ | NORTHWESTERN STAT | E ESPN+ | 5 pm | | |
| D5 | _ | _ | SETON HALL ³ | ESPN2 | 8 pm | | |
| D16 | | _ | vs. Michigan State ⁴ | FOX | 7 pm | | |
| D20 | _ | _ | vs. Duke ⁵ | ESPN | 6 pm | | |
| D22 | _ | _ | MISSISSIPPI VALLEY | ESPN+ | 6 pm | | |
| 522 | | | MICCIOCHTTVALLET | 2011 | O piii | | |
| J2 | _ | _ | CORNELL | ESPN+ | 7 pm | | |
| J6 | _ | _ | at Oklahoma State | ESPN+ | 2 pm | | |
| J9 | _ | _ | • BYU | ESPN+ | 8 pm | | |
| J13 | _ | _ | CINCINNATI | ESPN2 | 7 pm | | |
| J16 | _ | _ | at Kansas State | ESPN+ | 7 pm | | |
| J20 | _ | _ | at Texas | ESPN/2/U | TBD | | |
| J27 | _ | _ | • TCU | ESPN2 | 3 pm | | |
| J31 | _ | _ | at UCF | ESPN+ | 6 pm | | |
| F3 | _ | _ | • IOWA STATE | ESPN2 | 7 pm | | |
| F6 | _ | _ | TEXAS TECH | ESPN/ESPN2 | 8 pm | | |
| F10 | _ | _ | at Kansas | ESPN | 5 pm | | |
| F13 | _ | _ | OKLAHOMA | ESPN2/U | 8 pm | | |
| F17 | _ | _ | at West Virginia | ESPN2 | 5 pm | | |
| F20 | _ | _ | at BYU | ESPN/ESPN2 | 8 pm | | |
| F24 | _ | _ | HOUSTON | CBS | 11 am | | |
| F26 | _ | - | • at TCU | ESPN | 8 pm | | |
| M2 | _ | _ | • KANSAS | ESPN | 11 am | | |
| M4 | _ | _ | • TEXAS | ESPN | 8 pm | | |
| M9 | _ | _ | at Texas Tech | ESPN2 | 5 pm | | |
| M13-1 | 6 – | _ | Big 12 Championships ⁶ | ESPN/2/U | TBD | | |
| | | | | | | | |

SCHEDULE KEY

- 1 Sioux Falls, S.D. (Sanford Pentagon)
- 2 NIT Season Tip-off (Brooklyn, N.Y.)
- 3 Big East-Big 12 Battle; Waco, Texas (Ferrell Center)
- Continental Tire Motor City Invitational; Detroit, Mich. (Little Caesars Arena)
- 5 The Garden Classic, New York, NY (Madison Square Garden)
- 6 Big 12 Championship; Kansas City, Kansas City, Mo.

Rankings: AP/Coaches at time of game; All times Central

BAYLOR ATHLETICS COMMUNICATIONS MATT ROBERTS

Associate Director

254-227-2280 • WM Roberts@baylor.edu

STORY LINES

- No. 9/9 Baylor opens the month of December with its 12th all-time meeting with Northwestern State.
- The Bears are 10-1 all time against the Demons, including an 58-48 win last season in Waco.
- The Bears are coming off a win against Nicholls, completing a perfect opening month (7-0) for the sixth time in the Scott Drew Era and the third time in the last four seasons.
- This season marks the third time in program history BU has won 7 games in November (2023, 2021 and 2016).
- Ranked at No. 9 this week, The Bears have now been ranked in the top-10 for a fifth-straight year, one of iust three programs (Duke and Kansas) to accomplish that feat.
- Through seven games, Baylor leads the nation in 3-point FG% (.443)
- Tuesday marks one of just three remaining home games scheduled for the Ferrell Center this season.
- BU enters Tuesday with 398 wins all-time at the Ferrell Center.
- The Bears host Northwetsern State on Saturday, having won four-straight in the friendly confines on the heels of a dominant 108-70 win over the Nicholls Colonels.
- BU dominated from the opening-tip, leading by as many at 41, spurred on by a career-high 23 points from Langston Love.
- BU's 25 assists were its most since it had 26 against Texas Tech last season (2/4/23).
- The Bears allowed zero second-chance points for the first time since Jan. 4, 2022 when they held Oklahoma scoreless in that category.
- Baylor beat Florida in the NIT Season Tip-Off last week to win its sixth title in the last seven regularseason tournaments.
- Baylor is 42-13 in regular-season tournaments during the Drew era
- With wins over Auburn and Florida, the Bears are 20-11 against SEC opponents during the Drew era, including 15-7 since 2012-13, and six of the last seven meetings.
- BU has won 15 of its last 16 regular-season neutral-site contests.
- On the heels of his NIT Season Tip-Off MVP honor, Baylor's RayJ Dennis was named the Big 12 co-Newcomer of the Week on Monday.
- Jalen Bridges and Ja'Kobe Walter joined Dennis on the NIT Season Tip-Off All-Tournament Team.
- Walter is averaging 15.6 points per game, which ranks in the top-10 among freshmen in the Power Six.
- Walter's 109 points are the second most through seven games by a freshman in program history
- Walter is one of four freshman in Big 12 history to score at least 28 points in his debut, and the only one to do it against a power conference opponent.
- Walter is the first freshman in program history to collect Big 12 Player of the Week honors (11/13).
- BU erased a nine-point halftime deficit in the season opener against Auburn to win 88-82 at the Sanford Pentagon in Sioux Falls, S.D., its largest halftime deficit overcome in a win since coming back from 11 down to beat Texas in overtime on Feb. 27, 2019 in Waco.

TEAM INFORMATION BAYLOR 2023-24 STATS YR PPG RPG APG P NAME MPG BAYLOR (7-0, 0-0 Big 12) Ja'Kobe Walter Fr. 15.6 G 4.3 0.7 27.4 9 - AP, 9 - CoachesRanking 10 G RayJ Dennis+ Sr. 13.9 3.9 6.6 28.1 **Head Coach** Scott Drew (Butler, 1993) 13 G Langston Love 13.3 1.9 23.1 So. 1.0 **Career Record** 446-244 (22nd season) 2 G Jayden Nunn% Jr. 11.7 2.6 3.1 26.0 **BU Record** 426-233 (21st season) 11 F Jalen Bridges Sr. 10.9 4.0 0.9* 24.5 vs. Northwestern St. 4-0 21 C Yves Missi Fr. 9.1 5.9 2.1* 18.3 0.0* 15 F Josh Oiianwuna So. 5.4 5.1 15.0 NORTHWESTERN STATE (1-6, 0-0 Southland) 12 G **Dantwan Grimes** Jr. 3.9 1.6 1.7 7.4 NR - AP, NR - CoachesRanking 33 Caleb Lohner Jr. 3.6 3.3 0.9 14.1 **Head Coach** Rick Cabrera (Tenn. Tech - 1998) **G** Miro Little Fr. 3.4 1.6 0.6 8.6 1 **Career Record** 1-6 (1st season) F J. Tchamwa Tchatchoua 2.0 3.2 0.1* 9.5 Gr. **NWST Record** 1-6 (1st season) F Austin Sacks Jr. 2.0 0.3 0.0 1.9 vs. Baylor N-N * - blocks per game, +- Transfer from Toledo, %- Transfer from VCU SID Jason Pugh - pughj@nsula.edu

PRONUNCIATIONS

Omar ADEGBOLA AH-deg-bowl-uh
RAYJ Dennis RAY-jay
DANTWAN Grimes DAN-twan
John JAKUS JAYK-us
MIRO Little MEER-oh
YVES MISSI EVE MEE-see
YANIS NDJONGA YAW-ness JOHN-go

Caleb **LOHNER** LOH-ner

Josh OJIANWUNA Oh-JON-wuh-nuh Jonathan TCHAMWA TCHATCHOUA

CHOM-wuh CHAA-chew-wuh

JA'KOBE Walter Juh-COBY

| RAYLU | KIN | HE KANKIN | GS |
|-----------|-----|------------|------------|
| WEEK | W/L | AP | COACHES |
| Preseason | 0-0 | 20th (431) | 17th (258) |
| Nov. 13 | 3-0 | 15th (578) | 13th (344) |
| Nov. 20 | 4-0 | 13th (774) | 12th (435) |
| Nov. 27 | 6-0 | 9th (1030) | 9th (537) |

ACTIVE STREAKS

DAVI OD IN THE D

CONSECUTIVE STARTS

93 Jalen Bridges (41 at BU) 76 RayJ Dennis (7 at BU) 69 Jayden Nunn (7 at BU) 7 Ja'Kobe Walter 5 Yves Missi

CONSECUTIVE GAMES PLAYED

136 RayJ Dennis (7 at BU)
103 Caleb Lohner (41 at BU)
102 Jalen Bridges (41 at BU)
62 Jayden Nunn (7 at BU)
9 Josh Ojianwuna
7 Dantwan Grimes
7 Miro Little
7 Langston Love
7 Yyes Missi

Ja'Kobe Walter

2 Jonathan Tchamwa Tchatchoua

CONSECUTIVE GAMES WITH 3-POINTER

| J | Langston Lov |
|---|--------------|
| 3 | Jayden Nunn |
| 2 | RayJ Dennis |

7

CONSECUTIVE GAMES WITH 10+ POINTS

2 RayJ Dennis 2 Langston Love

QUICK HITS

- With back-to-back Big 12 titles in 2020-21 & 2021-22, BU became one of just three Big 12 teams to win back-to-back conference titles
- Selected 16th overall by the Utah Jazz in June's NBA Draft, Keyonte George gave BU three-straight top-16 picks
 for the first time in program history (Jeremy Sochan 9th overall to San Antonio in 2022 Davion Mitchell 9th
 overall to Sacramento in 2021).
- The Bears have had 11 picks in the last 11 drafts, which is the most in the state of Texas and second-most in the Big 12 since 2012
- Baylor is one of two schools to have three-straight top-20 picks in the NBA Draft (Duke).
- The Bears have now been ranked in the top-10 for a fifth-straight year, one of just three programs (Duke and Kansas) to accomplish that feat.
- Baylor is on a school-record streak of 11-consecutive postseason appearances, the nations fifth-longest active streak
- The Bears have gone to nine NCAA Tournaments and two National Invitation Tournaments since 2012.
- BU is 58-6 in home games over the last five seasons.
- Baylor will play its final games at the famed Ferrell Center this season, before opening up brand new Foster Pavilion in January.
- The Ferrell Center has been home to Baylor basketball since 1988-89
- Baylor holds 397-169 record with over 3.2 million men's basketball fans coming through the turnstyles in the building's 35-year history.
- Baylor has reached the 25-win milestone in three of the last four seasons and in 7 of the last 14 years. Prior to that, BU reached 25 wins just once in the program's first 103 years (25-5 in 1945-46).
- Baylor is 27-11 against ranked teams over the last four seasons, including a 16-5 mark away from home.
- Baylor's 54-14 Big 12 record over the last four seasons is the best record of any Power-5 team.
- Head coach Scott Drew is in his 21st season at Baylor with a school-record 424 career victories.
- Drew is tied for the eighth longest-tenured head coach in Division I men's college basketball.
- Baylor is playing its 657th game of the 21-year Drew era more than half (353) have been as a ranked team.
- Over the last 4 seasons, Baylor is 86-10 when leading at the half and 107-13 when taking a 2nd-half lead.
- Baylor spent a school-record 54-straight weeks ranked in the top-10 of the AP Poll, from Dec. 16, 2019-Dec 5, 2022.
- BU set a school-record streak of 65-straight weeks ranked in the AP Top 25 (previous record was 25). The streak lasted from Nov. 5, 2019 to Jan 9, 2023 (1,161 Days).
- Baylor has been ranked in all 25 spots in the AP Top 25 at some point in the last 8 years.
- Baylor has been No. 1 ranked in 4 of the last 7 seasons (Gonzaga, Duke and Kansas are only others).
- Baylor and Kansas are the only Power-5 schools to win 18+ games every year since 2008.
- BU has built double-digit leads in 101 of 131 games over the last four seasons (96-5).
- Baylor has won 89% of its games when leading at the half since 2011-12 (235-28).
- Entering 2023-24, Baylor is 295-117 over the last 12 seasons, averaging 24.5 wins per season since 2011-12.
- Baylor's 301 wins since 2011-12 are second-most in the Big 12 behind only Kansas (338).
- Baylor is 391-164 since 2007-08, the first year Drew's staff had a full allotment of scholarships.
- Twelve of Baylor's 13 starting point guards under Drew have earned All-Big recognition (17 of last 18 seasons).
- Baylor is playing its 353rd game as a ranked team under Scott Drew Baylor was ranked in just two of 2,197 games over the program's 97 seasons prior to Drew. Since January 2010, The Bears have been ranked in 334 of 473.

| 20 | 2023-24 BAYLOR BASKETBALL ROSTER | | | | | | | |
|-----|----------------------------------|------|------|-----|-------------------|------|--|--|
| NO. | NAME | POS. | HT. | WT. | CL. | EXP. | HOMETOWN/HIGH SCHOOL (PREVIOUS COLLEGE) | |
| 1 | Miro Little | G | 6-4 | 185 | Fr. | HS | Tampere, Finland/Sunrise Christian | |
| 2 | Jayden Nunn | G | 6-4 | 190 | Jr. | TR | Flint, Mich./ Dream City Christian School (VCU) | |
| 4 | Ja'Kobe Walter | G | 6-5 | 195 | Fr. | HS | McKinney, Texas/ Link Academy | |
| 10 | RayJ Dennis | G | 6-2 | 185 | RSr. | TR | Plainfield, III./ Oswego East (Toledo) | |
| 11 | Jalen Bridges | F | 6-9 | 225 | Sr. | 1L | Fairmont, W.Va./Fairmont Senior HS (West Virginia) | |
| 12 | Dantwan Grimes | G | 6-2 | 190 | RJr.# | RS | Ocala, Fla./PHS Academy (Kilgore) | |
| 13 | Langston Love | G | 6-5 | 210 | RSo.^ | 1L | Universal City, Texas/Montverde Academy | |
| 15 | Josh Ojianwuna | F | 6-10 | 230 | So. | 1L | Asaba, Nigeria/NBA Global Academy | |
| 20 | Austin Sacks | F | 6-7 | 200 | Sr. | SQ | Encino, Calif./Oakwood HS (Santa Clara) | |
| 21 | Yves Missi | С | 7-0 | 235 | Fr. | HS | Yaounde, Cameroon/Prolific Prep | |
| 23 | Jonathan Tchamwa Tchatchoua | F | 6-8 | 250 | RSr. [%] | 3L | Douala, Cameroon/NBA Global Academy - Australia (UNLV) | |
| 25 | Omar Adegbola | G | 6-4 | 205 | Fr. | HS | Houston, Texas/Montverde Academy | |
| 33 | Caleb Lohner | F | 6-8 | 235 | Sr. | TR | Flower Mound, Texas/Watsatch Academy (BYU) | |
| 41 | Yanis Ndjonga | F | 6-7 | 210 | Jr. | TR | Yaounde, Cameroon/College François-Xavier Vogt (New Mexico Military Institute) | |

^- sat out 2021-22 as redshirt

- sat out 2022-23 as redshirt

COACHING STAFF

% - sat out 2019-20 season as redshirt

Head Coach: Scott Drew (Butler, 1993), 21st season at Baylor (22nd season as Division I head coach)

Associate Head Coach: Alvin Brooks III (Idaho State, 2002), eighth season at Baylor Associate Head Coach: John Jakus (Trinity International, 1999), seventh season at Baylor

Assistant Coach: Jared Nuness (Valparaiso, 2001), 14th season at Baylor

Special Assistant to the Head Coach: Bill Peterson (Eckerd, 1979), seventh season at Baylor Director of Basketball Operations: Luke Simons (Purdue, 2000), second season at Baylor

Director of Video Operations: Ty Beard (Baylor, 2009), seventh season at Baylor

Director of Player Development: Tweety Carter (Baylor, 2010) second season at Baylor Director of Recruiting Operations: Jason Smith (Baylor, 2011), third season at Baylor

ONE OF THE GREATEST REBUILDS IN NCAA HISTORY

- Scott Drew became Baylor's head coach in 2003, starting of one of the greatest rebuilds in NCAA history.
- Drew is one of 10 active men's Division I coaches with at least 400 wins at their current school.
- Drew is one of 2 active coaches to have won an NCAA Title and an NIT Title. He is the only active coach to have won both at the same school (John Calipari NCAA: Kentucky, NIT: Memphis).
- Drew was named 2020 NBC Sports National Coach of the Year and 2017 Basketball Times National COY.
- Drew is now in his 21st season at Baylor and is the school's all-time wins leader (427).
- Baylor has a .705 winning percentage (392-164) since Drew's first year with no scholarship restrictions in 2007-08 and a .721 winning percentage (302-117) over the last 12 seasons since 2011-12.
- Drew (52) is the second-youngest active collegiate head coach to win a National Championship.
- In Drew's first 20 seasons at Baylor, 54 players have gone on to professional careers.
- Was announced as a member of the Texas Sports Hall of Fame Class of 2023.
- He is the 23rd BU player or coach to be inducted into the Texas Sports Hall of Fame

NATION'S-BEST 27-11 VS. RANKED TEAMS OVER LAST FOUR SEASONS

- Baylor is a nation's-best 27-11 against AP Top-25 ranked teams since 2019-2020.
- BU is 11-3 at home vs. ranked teams in the last 3 seasons wins vs. #12 Arizona (Dec. 2019), #18 Butler (Dec. 2019), #14 West Virginia (Feb. 2020), #9 Kansas (Jan. 2021), #17 Oklahoma State (March 2021), #18 Texas Tech (March 2021), #6 Villanova (Dec. 2021), #20 Texas (Feb. 2022), #5 Kansas (Feb. 2022), #9 Kansas (Feb. 2023) and #8 Texas (Feb. 2023) and losses by 3 points to #3 Kansas (Feb. 2020) and #19 Texas Tech (Jan. 2022).
- The record includes 16-7 away from home, with neutral wins vs. #17 Villanova (Nov. 2019), vs. #5 Illinois (Nov. 2020), vs. #18 Villanova (March 2021), vs. #10 Arkansas (March 2021), vs. #6 Houston (April 2021), #1 Gonzaga (April 2021), #8 UCLA and #14 Gonzaga, with road wins at #22 Texas Tech (Jan. 2020), at #4 Kansas (Jan. 2020), at #15 Texas Tech (Jan. 2021), at #6 Texas (Feb. 2021), at #6 West Virginia (March 2021), at #8 Iowa State (January 2022), at #21 Texas (Feb. 2022) and at #17 TCU (Feb. 2023).

BEARS BATTLE DEMONS ON BANKS OF THE BRAZOS

- The programs meet for the 12th time in series history, with BU holding a 10-1 advantage with 10 of the previous 11 meetings coming at the Ferrell Center.
- The two first met during the 1945-46 season with BU winning 67-49.
- The Bears are 25-2 all time against Soutland Conference opponents and has won 12-straight against the Southland.
- The Demons were picked to finish fifth in the Southland Conference preseason poll.

FAREWELL TO FERRELL

- BU has played in the Ferrell Center since 1988, and holds a 398-169 record all-time.
- LaceDarius Dunn holds the individual scoring record at the Ferrell Center when he scored 43 against Morgan State on 1/4/2011.
- The team record is 118 points by BU against Savannah State on 12/17/2017. The Bears got within one point of that in a 117-52 win over MVSU in the season opener last season (11/7/22).
- Three of the top six crowds in Ferrell Center history have come in the last four seasons (10,628 vs. KU 2/26/22, 10,627 vs. Arkansas 1/28/23 and 10,627 vs. Kansas 2/22/20)

BAYLOR PARTNERS WITH CITY OF WACO ON \$700 MILLION RIVERFRONT PROJECT

- Baylor and the City of Waco have partnered on a \$700 million riverfront development project, headlined by the \$212 million Foster Pavilion, the future home for Baylor's national champion basketball programs.
- Foster Pavilion (capacity 7,500) will be located along the Brazos River on the opposite side of I-35 from McLane Stadium.
- BU is set to begin playing games in the new Pavilion beginning on Jan. 2, 2024, as the Bears welcome in Cornell.
- Development Centers for both basketball programs are included in the 245k square foot Foster Pavilion project and is expectd to be completed in the summer of 2024.

MILESTONE WATCH

- Ja'Kobe Walter's 17.8 points per game would be the third-most by a freshman in program history, but through seven
 games (109 points) he is just 10-points behind the pace (119 points), set by freshman record-holder Aaron Bruce.
- With 15 points against Auburn, RayJ Dennis eclipsed the 1,583 point mark for his career (1,569), and dished out his 500th career assist (524) against Kansas City.
- Dennis ranks in the top-10 among active players in career games played (136), and his 524 assists are the sixthmost among active Power Six players.
- Jalen Bridges has 478 rebounds in his career and is 132 points away from 1,000 for his career (868).
- Bridges eplayed his 100th career game on against Oregon State. (11/22/23)
- Caleb Lohner played in his 100th-career game against Kansas City (11/14/23)
- Jonathan Tchamwa Tchatchoua played in his 100th career game against Kansas City after making his careerfirst start at BU in the season-opener against Auburn.
- Tchatchoua is 39 points away from 500 in his Baylor career (461).



SCOTT DREW HEAD COACH 20TH SEASON AT BAYLOR

THE DREW FILE

PERSONAL

Birthdate: Oct. 23, 1970 Birthplace: Kansas City, Mo.

Family: Wife, Kelly; daughter Mackenzie, sons Peyton and Brody

EDUCATION

College: Butler, 1993; Valparaiso, 1994 (Master's)

COACHING EXPERIENCE

| 2003-pres. | Baylor (head coach) |
|------------|-----------------------------------|
| 2002-03 | Valparaiso (head coach) |
| 2001-02 | Valparaiso (associate head coach) |
| 1993-01 | Valparaiso (assistant coach) |

THE DREW WORKSHEET

| YEAR | SCHOOL | OVERALL | CONF. |
|----------|---------------------|---------|---------|
| 2002-03 | Valparaiso | 20-11 | 12-2 |
| 2003-04 | Baylor | 8-21 | 3-13 |
| 2004-05 | Baylor | 9-19 | 1-15 |
| 2005-06# | Baylor | 4-13 | 4-12 |
| 2006-07 | Baylor | 15-16 | 4-12 |
| 2007-08 | Baylor ¹ | 21-11 | 9-7 |
| 2008-09 | Baylor ² | 24-15 | 5-11 |
| 2009-10 | Baylor ¹ | 28-8 | 11-5 |
| 2010-11 | Baylor | 18-13 | 7-9 |
| 2011-12 | Baylor ¹ | 30-8 | 12-6 |
| 2012-13* | Baylor ² | 23-14 | 9-9 |
| 2013-14 | Baylor ¹ | 26-12 | 9-9 |
| 2014-15 | Baylor ¹ | 24-10 | 11-7 |
| 2015-16 | Baylor ¹ | 22-12 | 10-8 |
| 2016-17 | Baylor ¹ | 27-8 | 12-6 |
| 2017-18 | Baylor ² | 19-15 | 8-10 |
| 2018-19 | Baylor ¹ | 20-14 | 10-8 |
| 2019-20 | Baylor ³ | 26-4 | 15-3 |
| 2020-21 | Baylor ¹ | 28-2 | 13-1 |
| 2021-22 | Baylor ¹ | 27-7 | 14-4 |
| 2022-23 | Baylor ¹ | 23-11 | 11-7 |
| 2023-24 | Baylor ¹ | 7-0 | 0-0 |
| TOTAL | 22nd season | 447-244 | 188-164 |
| BAYLOR | 21st season | 427-233 | 176-162 |

‡ Baylor played no non-conference schedule due to NCAA sanctions.

* Two of Baylor's wins were credited to interim head coach Jerome Tang.

1 NCAA Tournament Appearances | 2 NIT Appearances | 3 COVID-19 pandemic

DREW VS. 2023-24 OPPONENTS

| DREW VS. 2023-24 OPPONENTS | | | | |
|----------------------------|---------|--|--|--|
| OPPONENT | CAREER | | | |
| Auburn | 3-0 | | | |
| BYU | 3-0 | | | |
| Cincinnati | 0-1 | | | |
| Cornell | 0-0 | | | |
| Duke | 0-1 | | | |
| Florida | 2-1 | | | |
| Gardner-Webb | 2-0 | | | |
| Houston | 1-0 | | | |
| Iowa State | 20-16 | | | |
| John Brown | 2-0 | | | |
| Kansas | 8-28 | | | |
| Kansas City | 2-1 | | | |
| Kansas State | 18-18 | | | |
| Mississippi Valley | 2-0 | | | |
| Nicholls | 4-0 | | | |
| Northwestern State | 4-0 | | | |
| Oklahoma | | | | |
| Oklahoma State | | | | |
| Oregon State | 1-0 | | | |
| Seton Hall | 0-0 | | | |
| Texas | | | | |
| TCU | 17-5 | | | |
| Texas Tech | | | | |
| UCF | | | | |
| West Virginia | | | | |
| CAREER W-L TOTAL | 447-244 | | | |

3

GAME 8 - NORTHWESTERN STATE

| MISCELLANEOUS STATISTICS | |
|--|---|
| Current StreakWon 7 | 7 |
| Current Home StreakWon 4 | ļ |
| Current Neutral StreakWon 3 | 3 |
| Current Road StreakWon 1 | l |
| Last Win Nov. 28 vs. Nicholls (108-70 |) |
| Last Home WinNov. 28 vs. Nicholls (108-70 |) |
| Last Neutral WinNov. 25 vs. Florida (95-91 |) |
| Last Road WinFeb. 27 at Oklahoma State (74-68 |) |
| Last LossMarch 19 vs. Creighton (85-76 |) |
| Last Home Loss March 4 vs. Iowa State (58-73 |) |
| Last Neutral LossMarch 19 vs. Creighton (85-76 |) |
| Last Road Loss Feb. 21 at No. 14 Kansas State (65-75 |) |

2023-24 RECORD BY STARTING LINEUP

Dennis (g), Nunn (g), Walter (g), Bridges (f), Missi (c)5-0 Dennis (g), Nunn (g), Walter (g), Bridges (f), Tchamwa Tchatchoua (f).... 2-0

| DECORD WHEN | | | |
|---|--|------------------------------|---|
| RECORD WHEN | 200 | 2.04 | DDEW |
| | ALL | 3-24 B12 | DREW ERA |
| Leading or tied at halftime | 5-0 | 0-0 | 346-56 |
| Trailing at halftime | 2-0 | 0-0 | 83-177 |
| Shoot 50 percent or higher | 4-0 | 0-0 | 192-12 |
| Shoot lower than 50 percent | 3-0 | 0-0 | 236-222 |
| Shoot higher pct than opponent | 6-0 | 0-0 | 361-29 |
| Shoot lower percentage than opp | 1-0 | 0-0 | 68-204 |
| Opp. shoot lower than 50 percent | 7-0 | 0-0 | 398-124 |
| Opp. shoot 50 percent or higher | 0-0 | 0-0 | 31-109 |
| Score fewer than 60 points | 0-0 | 0-0 | 18-54 |
| Score 60-plus points | 7-0 | 0-0 | 411-180 |
| Score 70-plus points | 7-0 | 0-0 | 354-79 |
| Score 80-plus points | 6-0 | 0-0 | 185-15 |
| Score 90-plus points | 4-0 | 0-0 | 76-4 |
| Score 100-plus points | 1-0 | 0-0 | 28-0 |
| Opp. score fewer than 50 points Opp. score fewer than 60 points Opp. score fewer than 70 points Opp. score fewer than 80 points Opp. score 80-plus points Opp. score 90-plus points | 0-0 0-0 2-0 5-0 2-0 1-0 | 0-0 0-0 0-0 0-0 | 44-1 154-9 305-57 403-153 23-80 4-22 |
| More rebounds than opponent | 5-0 | 0-0 | 317-90 |
| Equal/fewer rebounds than opp. | 2-0 | 0-0 | 112-143 |
| Fewer turnovers than opp. | 2-0 | 0-0 | 234-78 |
| Equal/more turnovers than opp. | 5-0 | 0-0 | 195-155 |
| Games decided by 5 or fewer pts | 1-0 | 0-0 | 84-68 |
| OT games | 0-0 | 0-0 | 21-7 |
| Games as a ranked team | 7-0 | 0-0 | 263-87 |
| Games vs. AP ranked opponents | 0-0 | 0-0 | 68-110 |
| Games following a win | 6-0 | 0-0 | 302-132 |
| Games following a loss | 1-0 | 0-0 | 126-101 |
| More points in paint than opp. | 4-0 | 0-0 | 293-92 |
| Equal/fewer pts in paint than opp. | 3-0 | 0-0 | 136-141 |
| More points off TO than opp. | 5-0 | 0-0 | 275-80 |
| Equal/fewer pts off TO than opp. | 2-0 | 0-0 | 154-153 |
| More bench points than opp. | 5-0 | 0-0 | 258-116 |
| Equal/fewer bench points than opp. | 2-0 | 0-0 | 171-117 |
| More 2nd-chance points than opp. | 5-0 | 0-0 | 261-125 |
| Equal/fewer 2nd-ch. pts than opp. | 2-0 | 0-0 | 168-108 |
| Playing in November Playing in December Playing in January Playing in February Playing in March Playing in April | 7-0 0-0 0-0 0-0 0-0 - | 0-0 0-0 0-0 | 97-18 94-20 97-69 81-75 55-51 4-1 |

NOTABLE STREAKS

- Baylor has taken a lead in 161-consecutive games (last wire-to-wire loss Dec. 1, 2018 at Wichita State).
- BU has won 84-straight when shooting a higher percentage than its opponent (last loss March 2, 2019 at K-State).
- Baylor has won 48-straight games when shooting 50% or higher (last loss March 18, 2018 vs. Mississippi State).
- BU has appeared in 15-straight AP Polls, the 12th-longest active streak in the nation, and the fourth-longest in the Big 12.

WALKED THE WALK, NOW TALKING THE TALK

- Former BU Player Pat Nunley (1978-81) is entering his 43rd season as a radio analyst for Baylor men's basketball.
- Nunley was named to the Baylor Hall of Fame class of 2023, enshrined on Nov. 3, 2023.
- Playing alongside Southwest Conference Hall of Famer Terry Teagle and first-round pick Vinnie Johnson, Nunley averaged a career-best 12.3 points per game as a junior in 1979-80.
- Nunley started for four years with the Bears, and was named the Bill Henderson SWC Sportsman of the year in 1981.
- His fellow 2023 inductees include J.D. Walton (Football), Ken Quesenberry (football), Max Muncy (baseball), Denes
 Lukacs (tennis), Stan Curry (track and field), Sandy Forsythe Massey (track and field) and Tiffany Townsend (track
 and field).

CRUSHED THE COLONELS

- BU's 108 points were its most since scoring 117 in the season opener against MVSU last year in the season opener.
- Baylor allowed zero second-chance points for the first time since Jan. 4, 2022 when they held Oklahoma scoreless
 in that category.
- BU's 25 assists were its most since it had 26 against Texas Tech last season (2/4/23).
- Baylor finished the month of November with an undefeated record for the third time in the last four seasons.
- The Bears won seven games in November for the third time in school history (2021 & 2016).

GIVING THANKS FOR ANOTHER REGULAR-SEASON TOURNEY TITLE

- With a win over Florida, BU won it's fifth regular-season tournament title in it's last six opportunities.
- BU improved to 20-11 against SEC opponents during the Drew era, including 15-7 since 2012-13, and six of the last seven games.
- RayJ Dennis took home tournament MVP Honors highlighted by his 24 points and 8 assists against the Gators.
- Jalen Bridges hit five threes and averaged 18.5 points in two games to join Dennis and Ja'Kobe Walter on the all-tournament team.
- Walter averaged 17.5 points per game, including 11 against the Gators in the championship game.

BEARS BEAT THE BEAVERS AT BARCLAYS

- BU improved to 5-0 to start a season for the fourth time in the last six years.
- Ja'Kobe Walter has the most points by a freshman through five games in the Scott Drew Era (96).
- Yves Missi recorded his career-first double-double, BU's first since Flo Thamba had 12 points and 12 rebounds against Texas last season (2/25/23).
- Missi's 14 rebounds are the most by a Baylor player since Mark Vital had 15 vs. Oklahoma State on March 12, 2021.

CRUISING PAST THE 'ROOS

- Jayden Nunn scored 14-straight first-half points en route to a season-high 25 to lead the Bears past Kansas City
- Ja'Kobe Walter poured in 23 for his second 20-point game of the season.
- It marked the first game with two 20-point scorers for BU since Adam Flagler and Keyonte George did it at Kansas 2/18/23
- RayJ Dennis scored 11 points and dished out 8 assists to reach 500 career assists.
- Baylor improved to 4-0 for the fourth time in the last six seasons.

FINDING OTHER WAYS TO WIN

- Despite snapping a streak of 1,032 straight games with at least one 3-pointer, the Bears found a way to win a 77-62 contest against Gardner-Webb.
- Baylor also snapped a streak of 181-straight games of making 2-plus three-pointers.
- Ja'Kobe Walter had a team-high 14-points to lead the Bears for a second time in three games.
- Yves Missi established a career high in points (11), blocks (5) and rebounds (8).

HOLDING OFF JOHN BROWN

- BU improved to 19-2 in home openers under Scott Drew (five straight)
- Baylor shot .563 from the field it's highest shooting percentage, since it shot .567 from the field against McNeese last season (11/23/22).
- The Bears pulled down 21 offensive rebounds, the most since they secured 22 in the season opener against Mississippi Valley last season
- Langston Love matched a career high with 20 points on a career-high eight field goals.
- With 15 points, Jayden Nunn scored in double figures for the 26th time in his career and the first time at Baylor.

CAUGHT THE TIGERS BY THE TAIL

- Trailing by 9 at the half and 6 with 6-minutes to play, BU used a 13-2 run over the next five minutes to take control of
 the game and open the season with a win against a power conference opponent for the first time since Colorado in 2013.
- BU improved to 19-2 in season openers under **Scott Drew** (five-straight wins).
- Five-star freshman **Ja'Kobe Walter** burst out of the gates with 28-points, the most by a freshman in a debut in program history.
- Walter is one of four freshman in Big 12 history to score at least 28 points in his debut, and the only one to do it
 against a power conference opponent.
- Walter went a perfect 10-for-10 from the free throw line making him the ninth different player in program history to shoot 1.000 percent from the line [min. 10 attempts]

ELEVEN CONSECUTIVE POSTSEASON BERTHS

- Baylor is on a school-record streak of 11-consecutive postseason berths and has appeared in 14 of the last 15
 postseasons. BU made seven postseason appearances in the program's 97 seasons prior to the Scott Drew era.
- Baylor is 1 of 8 teams to appear in every postseason since 2012, joining Gonzaga, Iona, Kansas, Michigan State, Oregon, Saint Mary's and Virginia.
- BU earned NCAA bids in 2012, 2014, 2015, 2016, 2017, 2019, 2021, 2022, and 2023 and NIT bids in 2013 and 2018.
- Baylor has appeared in 13 of 14 postseasons since 2008. Prior to that, Baylor's only postseason berths were in 1946 (NCAA), 1948 (NCAA), 1950 (NCAA), 1987 (NIT), 1988 (NCAA), 1990 (NIT) and 2001 (NIT).

THREE-STRAIGHT TOP-THREE SEEDS

- Last season, Baylor earned its third-straight top-three seed for a third-straight NCAA Tournament joining Kansas, Gonzaga and Purdue as the only four teams to accomplish that.
- 2023 marked the fourth time BU has earned a No. 3 seed after also doing it in 2010, 2012, 2015 and 2017.
- Baylor has earned a top-3 seed in 7 of the last 13 NCAA Tournaments.
- BU is 17-6 in NCAAT games as the higher seed, but 2021 was the first time as a higher seed after the Sweet 16.
- BU is 3-5 in NCAAT games as the lower/same seed, though four of those five losses were to top-2 seeds.

A TOP-25 STAPLE

- BU has now been ranked in 76 of the last 77 AP Polls.
- Ranked at No. 9 this week, The Bears have now been ranked in the top-10 for a fifth-straight year, one of just three programs (Duke and Kansas) to accomplish that feat.
- BU spent a school-record 54 weeks in the AP Top-10 from Dec. 16, 2019-Dec. 5, 2022.
- Baylor set a school-record streak of 65-straight weeks ranked in the AP Top 25 (previous record was 25). The streak lasted from Nov. 5, 2019 to Jan 9, 2023 (1,161 Days).

THE BIG 12'S MOST WINS ON CONFERENCE CHALLENGES

- Baylor is 13-4 in conference challenges 8-2 in Big 12/SEC Challenge, 3-1 in Big 12/Pac-12, 2-1 in Big 12/Big East.
- Baylor's 13-4 record in conference challenges (Big 12-Big East, Big 12/SEC, Big 12/Pac-12) is best in the Big 12, followed by Kansas at 11-7, OSU at 11-7, Texas Tech at 10-8, Iowa State at 9-8, Texas at 8-8, OU at 9-9, TCU at 6-7, K-State at 6-11 and WVU at 5-9.

SUCCESS IN TOURNAMENTS

- Baylor is 42-13 in regular-season tournaments during the Drew era, including titles in 4 of the last 5 tournaments.
- BU is 29-5 in its eight regular-season tournaments since 2013-14, going 3-1, 3-1, 3-1, 4-0, 4-0, 3-1, 3-0, 3-0, 1-1 and 2-0.
- BU advanced to championship games in the 2007 Paradise Jam (won), 2008 76 Classic (lost), 2011 Las Vegas
 Classic (won), 2013 Maui Invitational (lost), 2014 Las Vegas Invitational (lost), 2016 Battle 4 Atlantis (won), 2017
 Hall of Fame Classic (won), 2019 Myrtle Beach Invitational (won) and 2021 Battle 4 Atlantis (won).
- Baylor has won seven regular-season tournament titles under Drew 2023 NIT Season Tip-Off, 2021 Battle 4
 Atlantis, 2019 Myrtle Beach Invitational, 2017 Hall of Fame Classic, 2016 Battle 4 Atlantis, 2011 Las Vegas
 Classic and 2007 Paradise Jam.

RANKED IN EVERY AP TOP 25 SPOT IN LAST 8 YEARS

- Baylor has been ranked in every AP Top 25 spot at some point in the last 8 years (since March 2, 2015).
- The Bears were ranked in every AP Top 10 spot at some point over the last three seasons (since Dec. 6, 2021).

| RANK - LAST TIME | RANK - LAST TIME |
|-------------------------|------------------------|
| No. 1 – Jan. 10, 2022 | No. 14 – Feb. 6, 2023 |
| No. 2 - Dec. 6, 2021 | No. 15 - Nov. 13, 2023 |
| No. 3 – March 7, 2022 | No. 16 - Oct. 21, 2019 |
| No. 4 – March 14, 2022 | No. 17 – Jan. 23, 2023 |
| No. 5 – Nov. 14, 2022 | No. 18 - Dec. 2, 2019 |
| No. 6 - Nov. 28, 2022 | No. 19 – Jan. 2, 2023 |
| No. 7 – Feb. 27, 2023 | No. 20 - Oct. 16, 2023 |
| No. 8 – Jan. 31, 2022 | No. 21 – Jan. 16, 2023 |
| No. 9 – Feb. 20, 2023 | No. 22 - Nov. 20, 2017 |
| No. 10 - March 6, 2023 | No. 23 - Dec. 4, 2017 |
| No. 11 – March 13, 2023 | No. 24 - Nov. 18, 2019 |
| No. 12 - Nov. 20, 2023 | No. 25 - Nov. 13, 2017 |
| No. 13 – Jan. 18, 2016 | |
| | |

2023-24 HONORS

JALEN BRIDGES

Preseason All-Big 12 (Honorable Mention)
Julius Erving Preseason Top-20
NIT Season Tip-Off All-Tournament Team

RAYJ DENNIS

Preseason All-Big 12 (Honorable Mention) NIT Season Tip-Off Tournament MVP Big 12 co-Newcomer of the Week (11/27)

JA'KOBE WALTER

Preseason Big 12 Freshman of the Year Jerry West Award Preseason Top-20 Big 12 Player of the Week (11/13) NABC Player of the Week (11/14) Wooden Award Preseason Top-50 NIT Season Tip-Off All-Tournament Team

| ADJ. POINTS PE | R DUGGEG | SION _ |
|--------------------------|----------|---------|
| GAME | BAYLOR | OPPONEI |
| vs. Auburn | 1.14 | 1.06 |
| John Brown | 1.33 | 0.97 |
| Gardner-Webb | 1.04 | 0.84 |
| Kansas City | 1.50 | 0.92 |
| vs. Oregon State | 1.22 | 1.00 |
| vs. Florida | 1.28 | 1.23 |
| Nicholls | 1.48 | 0.96 |
| Northwestern State | _ | _ |
| Seton Hall | _ | _ |
| vs. Michigan State | _ | - |
| vs. Duke | _ | _ |
| Mississippi Valley State | _ | _ |
| Cornell | _ | _ |
| at Oklahoma State | _ | _ |
| ВҮИ | _ | _ |
| Cincinnati | _ | _ |
| at Kansas State | _ | _ |
| at Texas | _ | _ |
| TCU | _ | _ |
| at UCF | _ | - |
| Iowa State | _ | _ |
| Texas Tech | _ | _ |
| at Kansas | _ | _ |
| Oklahoma | _ | _ |
| at West Virginia | _ | - |
| at BYU | _ | _ |
| Houston | _ | _ |
| at TCU | _ | _ |
| Kansas | _ | _ |
| Texas | - | - |
| at Texas Tech | _ | _ |
| at 10/100 10011 | | |

| KENPOM RANKINGS (2023-24 SEASON) | | | | | |
|----------------------------------|----------|---------------|--|--|--|
| CATEGORY | NATIONAL | BIG 12 | | | |
| Team Rankings — +24.35 | 6th | 2nd | | | |
| Adj. Offensive Eff. — 122.0 | 2nd | 1st | | | |
| Adj. Defensive Eff. — 97.7 | 45th | 11th | | | |

| LARGEST | LEADS | 8 | DEFI | CITS | |
|------------------|------------------|-----|-------|---------|---------|
| | W/L | HAL | FTIME | LARGEST | LARGEST |
| | SCORE | MA | RGIN | LEAD | DEFICIT |
| vs. Auburn | W, 88-82 | -9 | 34-43 | +6 | -9 |
| JOHN BROWN | W , 96-70 | +13 | 47-34 | +31 | -3 |
| GARDNER-WEBB | W, 77-62 | +6 | 40-34 | +16 | -3 |
| KANSAS CITY | W, 99-61 | +18 | 51-34 | +39 | -1 |
| vs. Oregon State | W, 88-72 | +18 | 44-26 | +19 | - |
| vs. Florida | W, 95-91 | 0 | 41-41 | +11 | -7 |
| NICHOLLS | W, 108-70 | +25 | 50-25 | +41 | _ |
| NWST | _ | _ | | _ | _ |
| SETON HALL | _ | _ | | _ | _ |
| vs. Michigan St. | _ | - | | _ | - |
| vs. Duke | _ | _ | | _ | _ |
| MISS. VALLEY | _ | _ | | _ | _ |
| CORNELL | _ | _ | | _ | _ |
| at Ok. State | _ | _ | | _ | _ |
| BYU | - | _ | | - | - |
| CINCINNATI | _ | _ | | _ | _ |
| at Kansas State | _ | _ | | _ | _ |
| at Texas | _ | _ | | _ | _ |
| TCU | _ | _ | | _ | _ |
| at UCF | - | _ | | - | - |
| IOWA STATE | _ | _ | | _ | _ |
| TEXAS TECH | _ | _ | | _ | _ |
| at Kansas | _ | _ | | _ | _ |
| OKLAHOMA | _ | _ | | _ | _ |
| at West Virginia | - | _ | | - | - |
| at BYU | _ | _ | | _ | _ |
| HOUSTON | _ | _ | | _ | _ |
| at TCU | _ | _ | | _ | _ |
| KANSAS | _ | _ | | _ | _ |
| TEXAS | _ | - | | _ | - |
| at Texas Tech | _ | _ | | _ | _ |

| GAME TR | ENDS | | | |
|------------------|-----------|-------------------|------------------|----------------|
| | W/L | TIME | TIME | TIME |
| | SCORE | LEADING | TRAILING | TIED |
| vs. Auburn | W. 88-82 | 11:08 | 25:20 | 3:32 |
| JOHN BROWN | W, 96-70 | 37:09 | 2:40 | 0:11 |
| GARDNER-WEBB | W, 77-62 | 32:31 | 5:34 | 1:55 |
| KANSAS CITY | W, 99-61 | 39:31 | 0:09 | 0:20 |
| vs. Oregon State | W, 88-72 | 39:21 | 0:00 | 0:39 |
| | | | | |
| vs. Florida | W, 95-91 | 30:39 | 6:31 | 2:50 |
| NICHOLLS | W, 108-70 | 39:39 | 0:00 | 0:21 |
| NWST | _ | _ | _ | - |
| SETON HALL | _ | _ | _ | _ |
| vs. Michigan St. | _ | _ | _ | _ |
| vs. Duke | _ | | _ | _ |
| MISS. VALLEY | _ | _ | _ | _ |
| CORNELL | _ | _ | _ | _ |
| at Oklahoma Stat | e – | _ | _ | _ |
| BYU | _ | _ | _ | _ |
| | | | | |
| CINCINNATI | _ | _ | _ | _ |
| at Kansas State | _ | _ | _ | - |
| at Texas | _ | _ | _ | _ |
| TCU | _ | _ | _ | _ |
| at UCF | _ | _ | _ | _ |
| IOWA STATE | _ | _ | _ | _ |
| TEXAS TECH | _ | _ | _ | _ |
| at Kansas | _ | _ | _ | _ |
| OKLAHOMA | _ | _ | _ | _ |
| at West Virginia | _ | _ | _ | _ |
| _ | | | | |
| at BYU | _ | _ | _ | - |
| HOUSTON | _ | _ | _ | - |
| at TCU | _ | _ | _ | _ |
| KANSAS TEXAS | _ | _ | _ | _ |
| IEXAS | _ | _ | _ | _ |
| at Texas Tech | _ | _ | _ | _ |
| | | | | |
| TOTAL | | 229:58 (82.1%) | 39:14 (14.0%) | 9:48 (3.5%) |
| | | (0=11/0) | (1.1.070) | (3.370) |

SCOTT DREW COACHING TREE

- Four current Division I head coaches took their first DI head coaching jobs after stints on Scott Drew's BU staff.
- Jerome Tang is in his second year as head coach at Kansas State. He was a member of Drew's original Baylor staff in 2003-04 and spent 19 years with Drew.
- Grant McCasland is in his first season as head coach at Texas Tech. He spent five years as a Baylor assistant before taking over as Arkansas State head coach for one season in 2016-17.
- Matthew Driscoll is in his 15th season as head coach at North Florida after six seasons as a Baylor assistant.
- Paul Mills is in his first season as head coach at Wichita State. He was a member of Drew's original Baylor staff
 in 2003-04 and spent 14 years with Drew, the final eight as an assistant coach.
- All four former assistants have led their teams to NCAA Tournaments Driscoll led UNF to the 2015 NCAA
 Tournament, while McCasland took UNT to the 2021 Second Round and Mills took ORU to the 2021 Sweet 16.
- Additionally, McCasland led North Texas to the NIT Championship in 2023, prior to leaving for Texas Tech.
- Drew is 0-2 all time when facing a former assistant as a head coach.

PROTECTING HALFTIME LEADS

- Baylor is 118-12 when leading at halftime since the start of 2017-18.
- Baylor has won 89% of its games (236-29) when leading at the half in the last 10+ seasons ... 5-0 in 2023-24,
 19-5 in 2022-23 20-3 in 2021-22, 24-0 in 2020-21, 21-2 in 2019-20, 15-3 in 2018-19, 15-0 in 2017-18, 18-3 in 2016-17, 18-2 in 2015-16, 21-7 in 2014-15, 18-2 in 2013-14, 17-1 in 2012-13 and 26-1 in 2011-12.
- BU has won 42% of games in which it's been tied or trailing at the half since 2011-12, going 63-86 in those.

SECOND-MOST WINS AMONG BIG 12 TEAMS IN LAST 11 YEARS

- Baylor's 303-117 record since 2011-12 trails only Kansas (338-87) among Big 12 teams.
- Houston (292-118) is third, Cincinnati (288-119) is fourth, BYU (280-131) is fifth, West Virginia (246-164) is sixth, Texas (245-165) is seventh, Iowa State (242-164) is eighth, Oklahoma (235-161) is ninth, Kansas State (236-170) is 10th, Texas Tech (225-175) is 11th, Oklahoma St. (220-178) is 12th UCF (215-165) is 13th and TCU (213-191) is 14th.
- Baylor has averaged 24.6 wins per season over the last 11 seasons since 2011-12.

NON-CONFERENCE HIGHLIGHTS

- Baylor is 13-2 against the Big East during the Drew era.
- The Bears are 20-11 against the SEC during the Drew era, including 15-7 since 2012-13.
- Baylor is 5-0 against Big Ten teams since 2016 with two wins over Michigan State and Wisconsin, along with a win over Illinois.
- The Bears are 11-1 against their last 12 Pac 12 opponents, with wins in each of their last 6 meetings against teams from out west.
- Drew is 6-6 against the ACC since BU's first year without scholarship restrictions in 2007-08.

POINT GUARDS THRIVE IN DREW'S SYSTEM

- Twelve of Baylor's 13 starting point guards during the **Scott Drew** era have earned All-Big 12 recognition.
- Baylor's starting point guard has earned All-Big 12 recognition in 17 of 18 seasons since 2004-05.
- Adam Flagler (2023), James Akinjo (2022), Jared Butler (2019, 2020, 2021), Davion Mitchell (2020, 2021), Makai Mason (2019), Manu Lecomte (2017, 2018), Lester Medford (2016), Kenny Chery (2014, 2015), Pierre Jackson (2012, 2013), Tweety Carter (2010), Curtis Jerrells (2007, 2008, 2009) and Aaron Bruce (2005, 2006, 2007) have earned All-Big 12 recognition.

54 PRO PLAYERS IN DREW ERA

- In Scott Drew's 20 years at Baylor, 54 of his players have gone on to professional careers.
- Eight Bears are currently on NBA rosters Kendall Brown (Pacers), Jared Butler (Wizards), Keyonte George (Jazz), Davion Mitchell (Kings), Royce O'Neale (Nets), Taurean Prince (Lakers), Jeremy Sochan (Spurs) and Ishmail Wainright (Trail Blazers).
- In addition to the eight current NBA players, eight more of Drew's former players have played in the NBA (most recent team) — Quincy Acy (Raptors), Freddie Gillespie (Raptors), Pierre Jackson (Mavs), Cory Jefferson (Suns), Perry Jones III (Thunder), Quincy Miller (Kings), Johnathan Motley (Clippers) and Ekpe Udoh (Jazz).
- With his selection to the rookie team in the Rising Stars Challenge in 2023, **Jeremy Sochan** became the first player in program history to be a participant in the NBA's All-Star Weekend.

HISTORY OF DEVELOPMENT WITH REDSHIRTS

- Baylor has a track record of success when redshirting players. Adam Flagler, Davion Mitchell, MaCio Teague, Freddie Gillespie, Mark Vital, Ekpe Udoh, Johnathan Motley, Cory Jefferson, Brady Heslip, Jo Lual-Acuil Jr., Manu Lecomte have all gone on to professional careers after redshirting.
- Jonathan Tchamwa Tchatchoua redshirted in 2019-20 while sitting out to satisfy NCAA transfer rules,
 Langston Love redshirted during the 2021-22 season and Dantwan Grimes elected to redshirt for 2022-23.
- Freshman Omar Adegbola has elected to use a redshirt year in 2023-24.

BAYLOR BASKETBALL ON THE RADIO

- Baylor basketball is aired live via the Baylor Sports Media Network from Playfly on ESPN Central Texas and Flagship station 1660AM/92.3 FM ESPN Radio (KRZI) in Waco and worldwide on Sirius/XM Radio.
- Games are broadcast by the "Voice of the Bears" John Morris, who was named NSMA 2019 Texas co-Sportscaster of the Year on Jan. 13, 2020, and Baylor Hall of Famer Pat Nunley.
- Morris is in his 40th year doing BU broadcasts (29th full-time), and Nunley is in his 43rd season as analyst.
- All of Baylor's games can be heard live on the Internet at https://www.centexsportsfan.com.

OFFENSIVE REBOUNDING A BAYLOR STAPLE

- BU led the conference (2nd in the nation) in offensive rebound % (34.4%) according to KenPom in 2022-23.
- Baylor has ranked top-13 nationally in offensive rebounding percentage in nine of the last 10 seasons since 2013 14, including six times ranked in the nation's top-5. The Bears only cracked the top-20 once in Drew's first 10 years.
- Baylor finished ranked No. 13 nationally in 2021-22, No. 5 nationally in 2020-21, No. 8 in 2019-20, No. 2 in 2018-19, No. 9 in 2017-18, No. 3 in 2016-17, No. 4 in 2015-16, No. 1 in 2014-15 and No. 3 in 2013-14. Prior to that top-10 streak, BU's best rank was No. 16 in 2011-12.

BREAKTHROUGH IN BIG 12

- BU is 152-92 in Big 12 play in 14 seasons since 2010 after going 59-149 in the league's first 13 seasons.
- BU is 166-110 in Big 12 play in 16 seasons since 2008 after going 45-131 in the league's first 11 seasons.
- Baylor is 71-55 in Big 12 road games since 2012, second-best in the league behind only Kansas (81-47).
- BU has won 8+ Big 12 games in 12-straight seasons after winning 8+ just 3 times in the league's first 15 years.
- BU has double-digit Big 12 wins in five-straight seasons, 8 of the last 9 years and 10 of the last 14 seasons. BU
 didn't reach double-digit Big 12 wins in any of its first 13 years in the league before reaching 10+ for the first
 time in 2010.

DREW IS THIRD BIG 12 COACH TO REACH 150 CONFERENCE WINS

- Scott Drew joined Rick Barnes and Bill Self as the only coaches to reach 150 Big 12 wins on March 4, 2021 vs. OSU.
- Drew needed 136 games over 2,940 days for his first 50 Big 12 wins (50-86), 88 games over 1,821 days for his next 50 Big 12 wins (50-38) and only 77 games over 1,493 days for his next 50 Big 12 wins (50-27).

IMPRESSIVE NON-CONFERENCE NUMBERS AT HOME

- Baylor is 85-4 in its last 86 non-conference home games dating back to Dec. 12, 2012.
- Baylor is 149-16 in non-conference home games in the **Drew era**, including 121-8 since 2007-08.
- Baylor is 65-8 in home games against unranked opponents (including Big 12 play) since 2016-17.

GRADUATING 91 PERCENT OF SENIORS

- Since **Scott Drew** took over the Baylor Basketball program in 2003, 40 of 44 scholarship players who have played their final years of collegiate eligibility under Drew have graduated from Baylor.
- Players recruited by Drew to graduate at Baylor: Tim Bush, Patrick Fields, Aaron Bruce, Mamadou Diene, Delbert Simpson, Curtis Jerrells, Henry Dugat, Kevin Rogers, Tweety Carter, Josh Lomers, Ekpe Udoh, Fred Ellis, Quincy Acy, Anthony Jones, J'mison Morgan, A.J. Walton, Cory Jefferson, Brady Heslip, Gary Franklin, Kenny Chery, Royce O'Neale, Lester Medford, Rico Gathers, Taurean Prince, Al Freeman, Johnathan Motley, Ishmail Wainright, Manu Lecomte, Jo Lual-Acuil Jr., Nuni Omot, Jake Lindsey, King McClure, Freddie Gillespie, Devonte Bandoo, MaCio Teague, Jared Butler, Mark Vital, Flo Thamba, Matthew Mayer and Adam Flagler.

BEST IN TEXAS

- Baylor is 81-22 against in-state opponents since the start of the 2011-12 season, and the Bears have advanced deeper into postseason play than any of Texas' 23 Division I teams in five of the last ten seasons.
- BU is a combined 93-26 against Lone Star State teams over the last 14 seasons after going 10-27 against in-state teams in Scott Drew's first six seasons at Baylor (5-2 in 2022-23, 5-2 in 2021-22, 6-0 in 2020-21, 6-1 in 2019-20, 4-5 in 2018-19, 6-3 in 2017-18, 7-1 in 2016-17, 9-3 in 2015-16, 10-1 in 2014-15, 6-3 in 2013-14, 7-1 in 2012-13, 10-0 in 2011-12, 5-3 in 2010-11 and 9-1 in 2009-10).
- Additionally, 10 of the 30 NBA Draft picks from Texas colleges since 2012 have come from Baylor. Texas (seven), SMU (three), Texas Tech (three), Texas A&M (two), Houston (two), North Texas (one), TCU (one) and UT Arlington (one) have also had players selected in the last 10 NBA Drafts.

BIG 12 BOASTS SOME OF THE BEST

- The Big 12 has won two of the last three NCAA men's basketball national championships, played in three of the last four national championship games and appeared in four of the last five Final Fours.
- It's the only conference to have a representative in the title game in three of the last four seasons.
- in 2021 and 2022, The Big 12 becamse the first conference to win back-to-back national championships since the ACC in 2009 and 2010.
- 57% percent of the current Big 12 institutions have advanced to the Final Four since 2002, the highest percentage among conferences.
- The Big 12 finished first in conference NET average last season and has led the nation in NET/RPI ratings six of the last nine seasons. The Big 12 also led all leagues in strength of schedule.

DOUBLE-FIGURE GAMES CAREER RayJ Dennis 5 82 (5 at BU) Jalen Bridges 4 38 (23 at BU) Jayden Nunn 4 29 (4 at BU) N J. Tchamwa Tchatchoua 19 (18 at BU) Caleb Lohner 1 19 (3 at BU) Langston Love 5 15 Yves Missi 4 4 Ja'Kobe Walter 4 4 3 Josh Ojianwuna 1 **REBOUNDS** 23-24 CAREER Caleb Lohner 11 (1 at BU) 0 J. Tchamwa Tchatchoua 0 11 (9 at BU) Jalen Bridges 0 5 (1 at BU) RayJ Dennis Λ 4 (0 at BU) Josh Ojianwuna 1 Yves Missi 1 1 CAREER **ASSISTS** 23-24 3 (1 at BU) RayJ Dennis 1 DOUBLE-DOUBLES 23-24 **CAREER** 6 (1 at BU) RavJ Dennis 1 J. Tchamwa Tchatchoua 0 5 (4 at BU) Jalen Bridges 0 3 (1 at BU) Λ 2 (0 at BU) Caleb Lohner Yves Missi 1 Josh Ojianwuna 0 1 20+ POINTS 23-24 CAREER RayJ Dennis 22 (1 at BU) 1 Jalen Bridges 2 6 (4 at BU) Jayden Nunn 4 (0 at BU) 3 Ja'Kobe Walter 3 Langston Love 2 3 Caleb Lohner 1 (0 at BU) J. Tchamwa Tchatchoua 1 (1 at BU)

PARTICIPATION

CAREER STARTS

- 116 RayJ Dennis (7 at BU)
- 93 Jalen Bridges (41 at BU)
- 71 Jayden Nunn (7 at BU)
- 44 Caleb Lohner (0 at BU)
- 13 Jonathan Tchamwa Tchatchoua (2 at BU)
- 7 Ja'Kobe Walter
- 5 Yves Missi
- 2 Langston Love

CAREER GAMES PLAYED (NCAA)

- 36 RayJ Dennis (7 at BU)
- 103 Caleb Lohner (41 at BU)
- 102 Jonathan Tchamwa Tchatchoua (71 at BU)
- 102 Jalen Bridges (41 at BU)
- 73 Jayden Nunn (7 at BU)
- 37 Langston Love
- 38 Josh Ojianwuna
- 11 Austin Sacks
- 7 Dantwan Grimes
- 7 Miro Little
- 7 Yves Missi
- 7 Ja'Kobe Walter

SPECIALTY STATISTICS

- Paint; POT - Turnovers; 2nd - Second chance; BP - Bench)

| [FF - Fallit, FUI - I | IBAYLOR-0 | | | DF - DEIIGI |
|---|-------------------------|-------------------------|------------------------|-------------------------|
| OPPONENT | PP | POT | 2ND | BP |
| vs. Auburn John Brown Gardner-Webb | 32-34 66-28 48-34 | 18-16 25-16 13-11 | 17-12 18-16 14-4 | 25-39 52-15 29-19 |
| Kansas City vs. Oregon State | 30-36 52-38 | 14-19 25-7 | 7-11 9-2 | 26-20 21-24 |
| vs. Florida Nicholls Northwestern State | 26-38 42-28 — | 13-21 15-2 — | 14-16 11-0 – | 26-14 62-27 — |
| Seton Hall vs. Michigan State | _ | _ | _ | - |
| vs. Duke Mississippi Valley | _ | _ | _ | _ |
| Cornell | - | - | - | _ |
| at Oklahoma State BYU | _ | _ | _ | _ |
| Cincinnati | _ | _ | _ | _ |
| at Kansas State at Texas | _ | _ | _ | _ |
| TCU | - | - | - | - |
| at UCF | _ | _ | _ | _ |
| lowa State Texas Tech | _ | _ | _ | _ |
| at Kansas | - | - | - | _ |
| Oklahoma at West Virginia | _ | _ | _ | _ |
| at BYU | _ | _ | _ | _ |
| Houston at TCU | _ | _ | _ | _ |
| Kansas | _ | _ | _ | _ |
| Texas | - | _ | _ | _ |
| at Texas Tech | - | - | - | - |
| BAYLOR TOTAL Baylor Average | 296 42.3 | 123 17.6 | 90 12.9 | 241 34.4 |
| OPP TOTAL Opp Average | 236 33.7 | 92 13.1 | 61 8.7 | 158 22.6 |

| RUN TRACKER | | |
|--------------------|--------|----------|
| GAME | BAYLOR | OPPONENT |
| vs. Auburn | 11-0 | 7-0 |
| John Brown | 13-0 | 6-0 |
| Gardner-Webb | 8-0 | 7-0 |
| Kansas City | 11-0 | 5-0 |
| vs. Oregon State | 8-0 | 6-0 |
| vs. Florida | 10-0 | 7-0 |
| Nicholls | 9-0 | 5-0 |
| Northwestern State | | |
| Seton Hall | | |
| vs. Michigan State | | |

vs. Duke Mississippi Valley Cornell Oklahoma State

Cincinnati at Kansas State at Texas at UCF

Iowa State Texas Tech at Kansas Oklahoma at West Virginia

at BYU Houston at TCU Kansas

8

at Texas Tech

FERRELL CENTER RECORDS

BAYLOR

INDIVIDUAL

Points, Game: 43 — LaceDarius Dunn vs. Morgan State, 1/4/11 Points, Half: 29 - LaceDarius Dunn vs. Morgan State, 1/4/11 [2nd half]

Field Goals Made: 14 — Makai Mason vs. TCU, 2/2/19 [20 attempts]

Field Goals Attempted: 27 — LaceDarius Dunn vs. Hartford, 11/15/09 [11 made]

Field Goal Percentage (minimum 10 made):

91.7 - Terry Black vs. North Texas, 12/21/99 [11-of-12]

3-Point Field Goals Made: 10 — LaceDarius Dunn vs. Morgan State, 1/4/11 [18 attempts];

MaCio Teague vs. Texas Tech, 3/7/21 [12 attempts]

3-Point Field Goals Attempted: 18, twice — Aundre Branch vs. Tulsa, 1/5/93 [8 made];

LaceDarius Dunn vs. Morgan State, 1/4/11 [10 made]

3-Point Field Goal Percentage (minimum 5 made):

1.000 — John Lucas III vs. Cal State Fullerton, 11/29/01 [5-of-5] Free Throws Made: 17 — Pierre Jackson vs. Arizona State, 3/22/13 [21 attempts]

Free Throws Attempted: 21 — Pierre Jackson vs. Arizona State, 3/22/13 [17 made]

Free Throw Percentage (minimum 12 made):

1.000— David Wesley vs. Arkansas, 2/10/90 [12-of-12]

Rebounds: 28 — Rico Gathers vs. Huston-Tillotson, 1/21/15 Assists: 19 — Nelson Haggerty vs. Oral Roberts, 3/27/93

Blocked Shots: 10, twice - Brian Skinner vs. Eastern Washington, 11/29/97;

Ekpe Udoh vs. Morgan State, 1/6/10

Steals: 8 — Joey Fatta vs. Iowa State, 12/5/90

Turnovers: 9, twice - Terry Black vs. North Texas, 12/21/99;

A.J. Walton vs. Oklahoma State, 1/22/11

TEAM

Points, Game: 118 - vs. Savannah State, 12/17/17

Points, Half: 64 — vs. Oral Roberts, 3/27/93 [1st half]

Points, Combined: 226 - vs. Oral Roberts, 3/27/93

Margin of Victory: 69 — vs. Hardin-Simmons, 1/19/13 [107-38]

Margin of Defeat: 31 — vs. Texas Tech, 2/11/95 [91-122] **Points in a Loss**: 100 — vs. Texas, 1/23/95 [100-107, 0T]

Field Goals Made: 46, twice - vs. Texas State, 11/28/89 [95 attempts];

vs. Oral Roberts, 2/27/93 [82 attempts]

Field Goals Attempted: 95 — vs. Texas State, 11/28/89 [46 made]

Field Goal Percentage: .661 — vs. Texas Southern, 12/14/17 [41-of-62] **3-Point Field Goals Made**: 18 - vs. Central Arkansas, 11/5/19 [33 attempts]

3-Point Field Goals Attempted: 37 — vs. Northwestern State, 11/27/02 [9 made]

3-Point Field Goal Percentage (minimum 10 made):

.706 — vs. Central Arkansas, 11/10/17 [12-of-17] Free Throws Made: 36 - vs. Texas, 1/5/13 [45 attempts]

Free Throws Attempted: 49 - vs. Rice, 1/23/93 [33 made]

Free Throw Percentage (minimum 10 made): 1.000 - vs. TCU, 1/11/14 [21-of-21]

Rebounds: 69 - vs. North Texas. 12/17/88 Assists: 33 - vs. Oral Roberts, 3/27/93

Blocked Shots: 15 - vs. Morgan State, 1/6/10

Steals: 21 - vs. Iowa State, 12/5/90

Turnovers: 29 - vs. Alaska-Fairbanks, 11/30/99

FERRELL CENTER RECORDS

OPPONENT

INDIVIDUAL

Points, Game: 44 — Michael Beasley, Kansas State (2/23/08)

Points, Half: 28 — Michael Beasley, Kansas State (2/23/08) [1st half]

Field Goals Made: 17 — Ray Thompson, Oral Roberts (2/27/93) [32 attempts]

Field Goals Attempted: 32, twice — Ray Thompson, Oral Roberts (2/27/93) [17 made];

C.J. McCollum, Lehigh (11/9/12) [14 made]
Field Goal Percentage (minimum 10 made):

81.3 — Daniel Gibson, Texas (1/21/06) [13-of-16] **3-Point Field Goals Made:** 9 — Daniel Gibson, Texas (1/21/06) [12 attempts]

3-Point Field Goals Attempted: 19 — Cory Carr, Texas Tech (2/15/97) [4 made]

3-Point Field Goal Percentage (minimum 5 made): 100.0, twice — Jeff Hawkins, Kansas (1/25/05) [5-of-5]; Darius Williams, Prairie View A&M (11/12/18) [5-of-5]

Free Throws Made: 15 — Michael Beasley, Kansas State (2/23/08) [15 attempts]
Free Throws Attempted: 19 — Damon Hancock, SMU (11/27/01) [12 made]

Free Throw Percentage (minimum 12 made):

1.000 — Michael Beasley, Kansas State (2/23/08) [15-of-15] 1.000 — Barry Brown, Kansas State (1/22/18) [12-of-12]

Rebounds: 23 - Tony Berg, UMKC (12/3/96)

Assists: 12, twice — last by Andres Torres, Hartford (11/15/09)
Blocked Shots: 9 — Sagaba Konate, West Virginia (2/20/18)
Steals: 7, several times — last by Xavier Henry, Kansas (1/20/10)

Turnovers: 9, four times - last by Brandon Riley, South Carolina State (11/22/11)

TEAM

Points, Game: 122 — by Texas Tech, 2/11/95
Points, Half: 65 — by Texas Tech, 2/11/95 [2nd half]
Points in a Loss: 102 — by TCU, 2/27/93 [124-102]
Field Goals Made: 39 — by Oklahoma, 2/26/05 [59 attempts]
Field Goals Attempted: 81 — by Texas Tech, 2/11/95 [37 made]
Field Goal Percentage: .661 — by Oklahoma, 2/26/05 [39-of-59]
3-Point Field Goals Made: 20 — by Savannah State, 12/17/17 [51 att]
3-Point Field Goals Attempted: 51 — by Savannah State, 12/17/17 [20 made]

3-Point Field Goal Percentage (minimum 10 made): .625 — by Wichita State, 12/2/17 [10-of-16]

Free Throws Made: 28 — by Arizona, 12/7/19 [34 attempts]
Free Throws Attempted: 36 — by South Carolina, 11/12/13 [25 made]

Free Throw Percentage (min. 10 made): .929 [13-of-14] — by Northwestern State, 12/8/15

Rebounds: 53 — by TCU, 12/7/02 Assists: 30 — by Texas Tech, 2/12/02 Blocked Shots: 13 — by West Virginia, 2/20/18 Steals: 18 — by Alaska-Fairbanks, 11/30/99

DUNKS

5

BAYLOR 25, OPPONENT 9

- 13 Yves Missi
 - Caleb Lohner
- 3 RayJ Dennis
- 3 Josh Ojianwuna
- 3 Jalen Bridges
- 2 Ja'Kobe Walter
 - Dantwan Grimes
 - Miro Little
 - Dantwan Grimes

FERRELL CENTER

The Ferrell Center, home to Baylor's basketball and volleyball programs for more than 30 years, continues to undergo upgrades to maintain its standard as one of the region's finest facilities. The improvements have given the Bears the type of arena necessary to compete in the Big 12 Conference.

The most recent upgrade to the Ferrell Center was a new hardwood floor installed prior to the 2014-15 season. Baylor also added a state-of-the-art, center-hung video board built by Mitsubishi in October 2010. The video board includes four LED screens, each measuring 8.53 feet by 16.01 feet. The lower LED ring is 2.93 feet by 15.96 feet and the upper LED ring is 2.13 feet by 25.82 feet. Weighing in at nearly 22,000 pounds, the total project cost \$3.2 million. In addition to the center-hung video board, Baylor also installed four upper corner boards that have video capability; those boards display in-game individual and team statistics. Four floor-level boards were installed as well as 12 upper arena ribbon boards located at each of the arena entrances.

Another major upgrade was the construction of the Lt. Jack Whetsel Jr. Practice Facility. The 42,990 square-foot addition includes the Hawkins practice courts, the Getterman Office Suites for the coaching staffs, and Gray's Gym, named by R.T. Gray in memory of his son, R.B. Gray. Other improvements include the Hall of Honor entry, the Stone Reception Room VIP area, as well as upgrades to the training room, media room and visiting locker room. The \$8 million Whetsel Practice Facility was dedicated on September 8, 2006. Previous upgrades to the Ferrell Center have included: new state-of-the-art locker rooms in 2004.

Built in 1988 at a cost of \$12.5 million, the gold-domed Ferrell Center is located on a 14-acre tract on the corner of University Parks Drive and Texas Highway 6 (LaSalle Avenue).

Capacity for basketball events is 10,284 and 6,000 for volleyball matches, while conventions, concerts, graduation exercises and convocations can seat 12,000.

The Ferrell Center is named in memory of Charles Robert Ferrell, who

died in 1967 during his sophomore year at Baylor. The arena is named in honor of Paul J. Meyer Sr., of Waco.

A major portion of the construction cost was provided by the estate of the late Mr. and Mrs. Monroe Ferrell of Houston, in memory of their son. Monroe Ferrell, a 1938 graduate of Baylor, operated a concrete pipe business in Houston until his death in December 1981, seven years after the death of his wife.

Other significant contributions came from Paul J. Meyer Sr., Emil H. Meyerhoff and the late J.E. and L.E. Mabee Foundation of Tulsa, Okla. Meyer is founder and chairman of the board of Success Motivation International, Inc., and of the Eureka Corporation. The Meyerhoff estate, through the auspices of executor Bill Patterson of McAllen, provided the University with a large gift.

Groundbreaking for the Ferrell Center was held July 1, 1987, and a women's basketball game between Baylor and Texas State on Nov. 25, 1988, was the first sporting event held. The first men's basketball game was Nov. 29, 1988, a loss to San Diego State.

The height of the facility is 111 feet, and the dome covers three acres and weighs 175 tons. Lighting capacity on the floor is 150-foot candles. The arena is designed with 42-tiered levels of seats, including nine rows of retractable seats at courtside. Banquet accommodations can be arranged for 1,000 people on the main floor.

The lower level of the building houses some of the finest basketball locker rooms in the country. Customized wooden cabinet lockers have been built for both the men's and women's locker rooms. Also, on the lower level are visiting team locker rooms, coaches' and officials dressing rooms, a warming kitchen, media room, interview room and general storage.

The Ferrell Center has been the site of Dallas Mavericks exhibition games, and the facility has also hosted the Mavericks' and Phoenix Suns' training camps. Former President Ronald Reagan spoke to a Republican political rally in the first event held under the golden dome in 1988.

3,287

3,998

3,319

5,856

4,835

RECORD

4-11

9-6

11-3

11-3

ATTENDANCE

49,297

59,968

59,092

46,459

81,983

67,693

YEAR-BY-YEAR ATTENDANCE

15

15

14

14

| MISCELLANEOUS |
|---|
| SEASON |
| Most Games Played: 20 — 2012-13 |
| Highest Attendance : 161,047 — 2022-23 [18 games] |
| Highest Average Attandance : 9,473 — 2022-23 [161,047 in 18 games] |
| Most Wins: 16 — 2014-15 [16-2] |
| Most Losses: 11 — twice; 1988-89 [4-11] and 2003-04 [6-11] |
| Fewest Wins: 4 — twice; 1988-89 [4-11] and 2005-06 [4-4] |
| Fewest Losses: 0 — 2020-21 [11-0] |

| Fewe | st Losses: 0 — 20 | 20.21 [11.0] | | | | 1994-95 | 15 | 52,654 | 3,510 | 7-8 7-7 |
|------|-------------------------|--------------------|----------|-----|--------|--------------------|-------------|------------------------|----------------|----------------|
| | 00 200000 . 0 20 | 20 21 [11 0] | | | | 1995-96 1996-97 | 14 17 | 50,586 72,860 | 3,613 4,286 | 7-7 14-3 |
| | | | | | | | | | | |
| I TO | P 30 FERRE | LL CENTER CR | OWDS | | | 1997-98 | 14 | 73,290 | 5,235 | 10-4 |
| | ATTENDANCE | OPPONENT | DATE | W/L | SCORE | 1998-99 | 15 | 40,338 | 2,689 | 5-10 |
| 1. | 10,628 | Kansas | 2/26/22 | W | 80-70 | 1999-00 | 18 | 58,440 | 3,247 | 11-7 |
| 2. | 10,627 | Texas | 3/5/11 | L | 54-60 | 2000-01 | 17 | 91,421 | 5,378 | 14-3 |
| | 10,627 | Oklahoma State | 1/7/17 | W | 61-57 | 2001-02 | 16 | 109,494 | 6,843 | 12-4 |
| | 10,627 | Texas Tech | 2/17/18 | W | 59-57 | 2002-03 | 16 | 108,292 | 6,768 | 10-6 |
| | 10,627 | Kansas | 2/22/20 | L | 61-64 | | | | | |
| | 10,627 | Arkansas | 1/28/23 | W | 67-64 | 2003-04 | 17 | 82,474 | 4,851 | 6-11 |
| 7. | 10,617 | Missouri | 1/21/12 | L | 88-89 | 2004-05 | 17 | 75,044 | 4,414 | 8-9 |
| 8. | 10,596 | Kansas | 1/17/11 | Ē | 65-85 | 2005-06 2006-07 | 8 | 50,857 | 6,357 | 4-4 |
| 9. | 10,562 | Texas | 3/6/10 | w | 92-77 | 2005-07 | 18 16 | 109,174 116,015 | 6,065 7,251 | 13-5 12-4 |
| 10. | 10,545 | Texas A&M | 3/5/08 | Ë | 57-71 | 2007-00 | 10 | 110,013 | 7,231 | 12-4 |
| 11. | 10,521 | Texas | 2/16/08 | Ē | 77-82 | 2008-09 | 19 | 134,256 | 7,066 | 14-5 |
| 12. | 10.499 | Texas | 2/25/23 | w | 81-72 | 2009-10 | 16 | 119,305 | 7,457 | 15-1 |
| 13. | 10,496 | Texas | 1/26/02 | ï | 63-69 | 2010-11 | 18 | 125,899 | 6,994 | 15.3 |
| 14. | 10,475 | Kansas | 1/11/97 | ī | 68-87 | 2011-12 | 17 | 134,541 | 7,914 | 14-3 |
| 15. | 10,407 | Texas A&M | 2/14/09 | W | 72-68 | 2012-13 | 20 | 134,108 | 6,705 | 15-5 |
| 16. | 10,393 | Oklahoma | 1/26/08 | Ë | 71-77 | | | | | |
| 17. | 10,343 | Texas Tech | 2/4/23 | W | 89-62 | 2013-14 | 17 | 115,696 | 6,806 | 13-4 |
| 18. | 10,334 | Kansas | 2/8/12 | ï | 54-68 | 2014-15 | 18 | 119,691 | 6,650 | 16-2 |
| 19. | 10,311 | Texas | 1/15/03 | ī | 71-82 | 2015-16 | 19 | 121,790 | 6,410 | 14-5 |
| 20. | 10,305 | West Virginia | 2/15/20 | W | 70-59 | 2016-17 | 17 | 120,109 | 7,065 | 15-2 |
| 21. | 10,299 | Texas | 1/28/12 | W | 76-71 | 2017-18 | 19 | 120,304 | 6,332 | 14-5 |
| 22. | 10,287 | Kansas State | 2/18/12 | ï | 56-57 | 2018-19 | 18 | 111,916 | 6,218 | 13-5 |
| 23. | 10,284 | Miss. Valley State | 11/7/22 | W | 117-53 | 2019-20 | 15 | 122,664 | 8,178 | 14-1 |
| 20. | 10,284 | Villanova | 12/12/21 | W | 57-36 | 2020-21* | 11 | 25,850 | 2,350 | 11-0 |
| | 10,284 | Texas | 2/12/22 | W | 80-63 | 2021-22 | 17 | 143,457 | 8,438 | 15-2 |
| 26. | 10,219 | Kansas | 1/23/23 | W | 75-69 | 2022-23 | 18 | 161,047 | 9,473 | 15-3 |
| 27. | 10,206 | Oklahoma | 1/23/16 | i' | 72-82 | | | , | -, • | |
| 28. | 10,193 | Washington State | 11/30/07 | i | 64-67 | 2023-24 | 4 | 32,483 | 8,121 | 4-0 |
| 29. | 10,183 | Colorado | 1/6/01 | W | 61-56 | Totals | 566 | 3,265,412 | 5,769 | 398-169 (.703) |
| 30. | 10,094 | Texas A&M | 2/24/10 | W | 70-66 | | | | • | 330-103 (.703) |
| 50. | 10,004 | I CABO MOINI | 2/24/10 | VV | 70.00 | · IIIax cada | เมง พ 2.356 | due to COVID-19 restri | CHOUS | |

YEARS 1988-89

1989-90

1990-91

1991-92 1992-93



11 — JALEN BRIDGES

F • 6-9 • 225 • SR. • 1L FAIRMONT, W. VA. (FAIRMONT SENIOR HS / WEST VIRGINIA)

SEASON HIGHS

Points: 24 vs. Florida (11/24/23)

FG: 6 vs. Oregon State (11/22/23) vs. Florida (11/24/23)

FGA: 11 vs. Oregon State (11/22/23) 3FG: 5 vs. Florida (11/24/23) 3FGA: 7 vs. Florida (11/24/23) FT: 6 vs. Florida (11/24/23) FTA: 6 vs. Florida (11/24/23)

Rebounds: 8 vs. Auburn (11/7/23) Assists: 5 vs. Florida (11/24/23) Turnovers: 2 vs. John Brown (11/9/23)

Blocks: 2 vs. John Brown (11/9/23) vs. Kansas City (11/14/23)

Steals: 2 vs. Auburn (11/7/23) vs. John Brown (11/9/23)

Minutes Played: 33 vs. Florida (11/24/23)

CAREER HIGHS

Points: - 28 vs. lowa State (3/9/23) FG: - 10 vs. Iowa State (3/9/23) FGA: - 14 vs. Oklahoma State (1/11/22) 3FG: - 7 vs. Iowa State (3/9/23)

3FGA: - 8 vs. Texas Tech (2/5/22), vs. Iowa State (3/9/23) FT: - 10 vs. Oklahoma State (1/11/22)

FTA: - 10 vs. Oklahoma State (1/11/22) Rebounds: - 12 vs. TCU (3/4/21) Assists: - 5 vs. Florida (11/24/23) Turnovers: - 3, vs. Syracuse (3/21/21) **Blocks:** - 5 vs. Pittsburgh (11/12/21) Steals: - 3, five times

Minutes Played: - 48 vs. Oklahoma (2/13/21)

| MISCELLANEOUS | | |
|---------------------------|-------|-----------|
| | 23-24 | BU RECORD |
| Double-Figure Points: | 4 | 19-3 |
| 20+ Points: | 1 | 2-1 |
| 5+ Assists: | 1 | 1-0 |
| Led team in Points: | 1 | 4-1 |
| Led team in Rebounds: | 1 | 10-4 |
| Led team in Assists: | - | 2-0 |
| Led team in Blocks: | 1 | 15-5 |
| Led team in Bench Points: | _ | _ |


BRIDGES NOTEBOOK

- Transfer from West Virginia, has started 92-straight games dating back to his time at West Virginia
- Named to the NIT Season Tip-Off All-Tournament team on the heels of a 23-point, 5 assist and 3 rebound performance against Florida (11/24/23)
- Poured in a then-season high 14 points against Oregon State (11/22/23)
- Had a team-high eight rebounds to go along with 13 points in season-opening win over Auburn (11/7/23)
- BU's lone returning starter from last year's team, and only returning player who averaged more than 20-minutes per game.
- Named to the Julius Erving Preseason Top-20
- Preseason All-Big 12 Honorable Mention
- One of two players to start all 34 games for the Bears in 2022-23 (Flo Thamba)
- · Led the team in rebounds (192) and blocks (35) in 2022-23
- Set a career high with 28 points on 10-of-11 shooting setting a Big 12 Tournament Record for 3-pt FG % (7-8, .875)
- Notched a team-high 18 points and pulled down 8 rebounds to lead BU past No. 8 Texas (2/25/23)
- Capped a nine-game double-figure scoring streak with a team-high 18 points against Texas Tech (2/4/23)
- Notched a double-double (10 points & 11 rebs) in return to WVU (1/11/23)
- Was BU's third-leading scorer in Canada Basketball's inaugural GLOBL JAM Tournament (9.8 PPG) in 2022
- Was the only player to start all 33 games for the Mountaineers in 2021-22
- Finished second on the team in rebounds per game (4.6) and fourth in points per game (8.4)
- Notched 11 double-figure scoring games with WVU in 2021-22
- Named to the 2020-21 All-Big 12 Freshman Team after averaging 5.9 points and 3.6 rebounds
- Shot 46.9 percent from the field and 40.9 percent from three-point range as a freshman
- Improved his free throw percentage from .714 in 2020-21 to .823 in 2021-22
- Scored 19 points and grabbed two steals in his first-career start at Oklahoma (1/2/21)
- Set career-highs with 22 points and 12 rebounds in his first career double-double vs. TCU (3/4/21)
- · Led Fairmont Senior High School to four-straight state championship games, winning two
- · Captain of the Class AA Boys All-State Basketball First Team by the West Virginia Sports Writers Association

| Won the Bill Evans Award in 2019, given annually to the state player of the year in West Virginia |
|---|
|---|

| 2023-24 GAME- | 2023-24 GAME-BY-GAME | | | | | | | | | | | | |
|--------------------|----------------------|----|-----|------|-----|-----|----------|----|---|---|---|---|-----|
| OPPONENT | DATE | GS | MIN | FG | 3FG | FT | OR-DR-TR | PF | Α | T | В | S | PTS |
| vs. Auburn | 11/7 | * | 31 | 4/10 | 2/6 | 3/5 | 1-7-8 | 1 | 2 | 0 | 1 | 2 | 13 |
| JOHN BROWN | 11/9 | * | 22 | 2/4 | 0/2 | 0/0 | 2-0-2 | 1 | 2 | 2 | 1 | 2 | 4 |
| GARDNER-WEBB | 11/12 | * | 23 | 1/4 | 0/0 | 0/0 | 3-2-5 | 2 | 0 | 0 | 1 | 1 | 2 |
| KANSAS CITY | 11/14 | * | 18 | 3/6 | 2/3 | 4/4 | 2-24 | 2 | 1 | 0 | 2 | 0 | 12 |
| vs. Oregon State | 11/22 | * | 25 | 6/11 | 2/4 | 0/0 | 0-2-2 | 1 | 1 | 0 | 0 | 0 | 14 |
| vs. Florida | 11/24 | * | 33 | 6/9 | 5/7 | 6/6 | 1-2-3 | 2 | 5 | 1 | 1 | 0 | 23 |
| NICHOLLS | 11/28 | * | 19 | 4/7 | 0/2 | 0/0 | 1-3-4 | 1 | 0 | 0 | 0 | 0 | 8 |
| NORTHWESTERN STATE | 12/2 | | | | | | | | | | | | |
| SETON HALL | 12/5 | | | | | | | | | | | | |
| vs. Michigan State | 12/16 | | | | | | | | | | | | |
| vs. Duke | 12/20 | | | | | | | | | | | | |
| MISSISSIPPI VALLEY | 12/22 | | | | | | | | | | | | |
| CORNELL | 1/2 | | | | | | | | | | | | |
| at Oklahoma State | 1/6 | | | | | | | | | | | | |
| BYU | 1/9 | | | | | | | | | | | | |
| CINCINNATI | 1/13 | | | | | | | | | | | | |
| at Kansas State | 1/16 | | | | | | | | | | | | |
| at Texas | 1/20 | | | | | | | | | | | | |
| TCU | 1/27 | | | | | | | | | | | | |
| at UCF | 1/31 | | | | | | | | | | | | |
| IOWA STATE | 2/3 | | | | | | | | | | | | |
| TEXAS TECH | 2/6 | | | | | | | | | | | | |
| at Kansas | 2/10 | | | | | | | | | | | | |
| OKLAHOMA | 2/13 | | | | | | | | | | | | |
| at West Virginia | 2/17 | | | | | | | | | | | | |
| at BYU | 2/20 | | | | | | | | | | | | |
| HOUSTON | 2/24 | | | | | | | | | | | | |
| at TCU | 2/26 | | | | | | | | | | | | |
| KANSAS | 3/2 | | | | | | | | | | | | |
| TEXAS | 3/4 | | | | | | | | | | | | |
| at Texas Tech | 3/9 | | | | | | | | | | | | |

| BRIDGES | S, Jalen |) | | | | | | | | | | | | | | | | | | |
|----------|----------|--------|-----------|---------|------|----------|------|---------|------|-----|------|------|-----|-------|----|----|-----|-----|-----|------|
| | | | | Field G | oals | 3-Poi | nt | F-Thro | ws | | Rebo | unds | | | | | | | Sco | ring |
| SEASON | TEAM | GP-GS | MIN/AVG | FG-FGA | FG% | 3FG-3FGA | 3FG% | FT-FTA | FT% | OFF | DEF | TOT | AVG | PF-FO | Α | то | BLK | STL | PTS | AVG |
| 2020-21 | WVU | 28-19 | 508/18.1 | 59-119 | .496 | 27-66 | .409 | 20-28 | .714 | 49 | 52 | 101 | 3.6 | 46-0 | 9 | 14 | 12 | 14 | 165 | 5.9 |
| 2021-22 | WVU | 33-33 | 885/26.8 | 95-222 | .428 | 37-114 | .325 | 51-62 | .823 | 66 | 91 | 157 | 4.8 | 65-1 | 26 | 24 | 22 | 32 | 278 | 8.4 |
| 2022-23 | Baylor | 34-34 | 927/27.3 | 125-247 | .506 | 36-111 | .324 | 63-81 | .778 | 81 | 111 | 192 | 5.6 | 77-1 | 35 | 36 | 35 | 30 | 349 | 10.3 |
| 2023-24 | Baylor | 7-7 | 171/24.5 | 26-51 | .510 | 11-24 | .458 | 13-15 | .867 | 10 | 18 | 28 | 4.0 | 10-0 | 11 | 3 | 6 | 5 | 76 | 10.9 |
| TOTAL FO | R Baylor | 41-41 | 1098/26.8 | 151-298 | .507 | 47-135 | .348 | 76-96 | .792 | 91 | 129 | 220 | 5.4 | 87-1 | 46 | 39 | 41 | 35 | 425 | 10.4 |
| тот | AL | 102-93 | 2491/24.4 | 305-639 | .477 | 111-315 | .352 | 147-186 | .790 | 206 | 272 | 478 | 4.7 | 198-2 | 81 | 77 | 75 | 81 | 868 | 8.5 |



10 - RAYJ DENNIS

G • 6-2 • 185 • RSR. • TR PLAINFIELD, ILL. (OSWEGO EAST HS / TOLEDO)

SEASON HIGHS

Points: 24 vs. Florida (11/24/23) FG: 10 vs. Florida (11/24/23) FGA: 17 vs. Florida (11/24/23)

3FG: 2 vs. Florida (11/24/23) vs. Nicholls (11/28/23) 3FGA: 3 vs. Florida (11/24/23) vs. Nicholls (11/28/23) FT: 2 vs. Auburn (11/7/23) vs. Florida (11/24/23)

FTA: 3 vs. Florida (11/24/23)

Rebounds: 5 vs. Gardner-Webb (11/12/23) vs. Nicholls (11/28/23)

Assists: 10 vs. Nicholls (11/28/23) Turnovers: 7 vs. Auburn (11/7/23) Blocks: 1 vs. Oregon State (11/22/23) Steals: 6 vs. John Brown (11/9/23) Minutes Played: 38 vs. Florida (11/24/23)

CAREER HIGHS

Points: - 32 at Ball State (3/3/23)

FG: - 10; Five Times

FGA: - 12 vs. Oakland (11/16/22) 3FG: - 4 vs. Utah State (1/18/20) 3FGA: - 10 vs. Kansas City (11/21/22) FT: - 15 vs. Canisius (12/10/22) FTA: - 20 vs. Canisius (12/10/22) Rebounds: - 10; Four Times

Assists: - 12 vs. Oakland (11/16/22)

Turnovers: - 7, twice: vs. Ohio (2/8/22) and vs. Auburn (11/7/23)

Blocks: - 2 vs. Ohio (1/17/23)

Steals: - 6 vs. John Brown (11/9/23)

Minutes Played: - 39 vs. Central Michigan (3/10/22); vs. Michigan

MISCELLANEOUS 23-24 **BU RECORD** Double-Figure Points: 5 5-0 20 + Points: 1-0 5+ Assists: 5 5-0 Led team in Points: 1 1-0 Led team in Rehounds: Led team in Assists: 6 6-0 Led team in Blocks: Led team in Steals: 2 3-0 Led team in Bench Points:

DENNIS NOTEBOOK

- Redshirt senior transfer from Toldeo
- Notched his first double-double (sixth of his career) at Baylor with 14 points and 10 assists against Nicholls (11/28/23)
- Recorded season-highs with 24 points and eight assists en route to NIT Season Tip-Off Honors
- Preseason All-Big 12 Honorable Mention, tied for the eighth longest-tenured active player (131 career games)
- Scored in double figures in 54 of the last 56 games (5 at Baylor)
- Scored a BU-career high 16 poinst against and set a new career high with 6 steals against John Brown (11/9/23)
- Scored nine of his 15 points in the second half, including a big three-pointer to tie the game at 77, part of an 11-0 run vs. Auburn (11/7/23)
- Unanimous MAC Player of the year in 2022-23 (Avg. 19.5 points (2nd in the MAC), 5.8 Asst. & 1.5 steals per game)
- . His 683 points in 2022-23 tied for the second-most in Toledo history
- 10th nationally in assist-turnover ratio in 2022-23 (3.0)
- Lute Olson Player of the Year and Lou Henson Mid-Major Player of the Year finalist in 2022-23
- MAC All-Tournament Team honoree in 2022-23
- Helped the Rockets tie a school record with 27 wins en route to a third-straight outright MAC Championship
- Has appeared in every possible game in four seasons with Boise State (2019-21) and Toledo (2021-23) (129-straight games)

- Ranked third in the MAC with a 1.83 assist-turnover ratio in 2021-22
- Led Boise State in steals (34) and assists per game (2.9) in 2020-21
- Started 15 of 34 games as a true freshman at Boise State in 2019-20
- Three-star recruit out of high school, McDonald's All-America nominee
- RayJ is an avid golfer
- His dad, Ray, played college baseball at TCU

| 2023-24 GAME- | BY-G | ME | | | | | | | | | | | |
|--------------------|-------|----|-----|-------|-----|-----|----------|----|----|---|---|---|-----|
| OPPONENT | DATE | GS | MIN | FG | 3FG | FT | OR-DR-TR | PF | Α | T | В | S | PTS |
| vs. Auburn | 11/7 | * | 29 | 6/10 | 1/1 | 2/2 | 0-4-4 | 4 | 2 | 7 | 2 | 2 | 15 |
| JOHN BROWN | 11/9 | * | 25 | 8/12 | 0/2 | 0/0 | 0-3-3 | 1 | 8 | 4 | 0 | 6 | 16 |
| GARDNER-WEBB | 11/12 | * | 29 | 4/12 | 0/2 | 1/2 | 1-4-5 | 2 | 4 | 4 | 0 | 0 | 9 |
| KANSAS CITY | 11/14 | * | 24 | 5/7 | 1/3 | 0/0 | 0-3-3 | 2 | 8 | 2 | 0 | 0 | 11 |
| vs. Oregon State | 11/22 | * | 28 | 4/9 | 0/2 | 0/0 | 0-3-3 | 3 | 6 | 1 | 1 | 1 | 8 |
| vs. Florida | 11/24 | * | 38 | 10/17 | 2/3 | 2/3 | 1-3-4 | 1 | 8 | 5 | 0 | 3 | 24 |
| NICHOLLS | 11/28 | * | 24 | 5/8 | 2/3 | 2/2 | 0-5-5 | 3 | 10 | 2 | 0 | 0 | 14 |
| NORTHWESTERN STATE | 12/2 | | | | | | | | | | | | |
| SETON HALL | 12/5 | | | | | | | | | | | | |
| vs. Michigan State | 12/16 | | | | | | | | | | | | |
| vs. Duke | 12/20 | | | | | | | | | | | | |
| MISSISSIPPI VALLEY | 12/22 | | | | | | | | | | | | |
| CORNELL | 1/2 | | | | | | | | | | | | |
| at Oklahoma State | 1/6 | | | | | | | | | | | | |
| BYU | 1/9 | | | | | | | | | | | | |
| CINCINNATI | 1/13 | | | | | | | | | | | | |
| at Kansas State | 1/16 | | | | | | | | | | | | |
| at Texas | 1/20 | | | | | | | | | | | | |
| TCU | 1/27 | | | | | | | | | | | | |
| at UCF | 1/31 | | | | | | | | | | | | |
| IOWA STATE | 2/3 | | | | | | | | | | | | |
| TEXAS TECH | 2/6 | | | | | | | | | | | | |
| at Kansas | 2/10 | | | | | | | | | | | | |
| OKLAHOMA | 2/13 | | | | | | | | | | | | |
| at West Virginia | 2/17 | | | | | | | | | | | | |
| at BYU | 2/20 | | | | | | | | | | | | |
| HOUSTON | 2/24 | | | | | | | | | | | | |
| at TCU | 2/26 | | | | | | | | | | | | |
| KANSAS | 3/2 | | | | | | | | | | | | |
| TEXAS | 3/4 | | | | | | | | | | | | |
| at Texas Tech | 3/9 | | | | | | | | | | | | |
| | | | | | | | | | | | | | |

DENNIS, Rayj **Field Goals** 3-Point F-Throws Rebounds Scoring SEASON TEAM GP-GS MIN/AVG FG-FGA FG% 3FG-3FGA 3FG% FT-FTA FT% OFF DEF TOT AVG PF-FO Α TO BLK STL PTS AVG 2019-20 32-15 559/17.5 .359 28-35 4 56 57 30 4.1 Boise 42-117 20-77 .260 .800 52 1.8 36-0 2 13 132 28-25 2020-21 23-79 .688 83 5 240 Boise 762/27.2 92-208 .291 33-48 77 3.0 80 40 34 .4426 58-1 8.6 2021-22 UT 34-34 1145/33.7 173-344 .503 27-84 .321 58-81 .716 36 156 192 5.6 68-0 139 76 2 29 431 12.7 35-35 2022-23 UT 1184/33.8 265-547 .484 53-145 .366 100-130 .769 28 124 152 4.3 68-0 202 68 6 52 683 19.5 2023-24 7-7 196/28.1 42-75 7-9 .778 2 3.9 25 Baylor .560 6-16 .375 25 27 16-0 46 1 12 97 13.9 TOTAL FOR Baylor 7-7 196/28.1 42-75 .560 6-16 .375 7-9 .778 2 25 27 3.9 16-0 46 25 1 12 97 13.9 TOTAL 136-116 3846/28.3 614-1291 .476 129-401 .322 226-303 .746 76 434 510 3.8 246-1 524 239 16 140 1583 11.6



12 — DANTWAN GRIMES

G • 6-2 • 190 • RJR. • RS OCALA, FLA. (PHS ACADEMY / KILGORE)

SEASON/CAREER HIGHS

Points: 8 vs. Nicholls (11/28/23)

FG: 3 vs. Nicholls (11/28/23) FGA: 4 vs. John Brown (11/9/23), vs. Nicholls (11/28/23)

3FG: 0

3FGA: 1 vs. John Brown (11/9/23) vs. Kansas City (11/14/23)

FT: 2 three times FTA: 2three times

Rebounds: 4 vs. Kansas City (11/14/23) Assists: 4 vs. Nicholls (11/28/23)

Turnovers: 1 vs. Florida (11/24/23)

Blocks: -

Steals: 3 vs. Nicholls (11/28/23)

Minutes Played: 14 vs. John Brown (11/9/23)

| MISCELLANEOUS | | |
|---------------------------|---------|-----------|
| | 2023-24 | BU RECORD |
| Double-Figure Points: | _ | _ |
| 20 + Points: | _ | _ |
| 5+ Assists: | _ | _ |
| Led team in Points: | _ | _ |
| Led team in Rebounds: | _ | _ |
| Led team in Assists: | _ | _ |
| Led team in Steals | 1 | 1-0 |
| Led team in Bench Points: | _ | _ |

GRIMES NOTEBOOK

- Redshirt junior transfer guard from Kilgore College
- Came off the bench to play nine minutes against Gardner-Webb with a +8 rating to help the Bears secure a win against the Runnin' Bulldogs (11/12)
- Elected to take a redshirt year in 2022-23
- Played the third-most minutes at Canada Basketball's inagural GLOBL Jam tournament in July of 2022
- . Scored 10 points in the semifinals against Canada and 11 points in the finals against Brazil
- His 4.2 assists in five games in Canada ranked second on the team
- Started 53 games in two seasons with the Rangers
- Second-Team NJCAA All American in 2021-22
- Led the team in points per game (14.1), assists per game (3.2), and was fourth on the team in rebounds per game (4.1)
- Helped the team to a 31-3 (17-2) record, finishing the year as the No. 3-ranked team in Division I
- Led the Rangers to the 2021-22 Region XIV regular-season and tournament championships
- Named 2022 Region XIV Tournament's Most Valuable Player, averaging 14.7 points, 4.7 steals and 1.7 assists
- Averaged 9.5 points, 5.0 rebounds and a team-leading 3.5 assists in two games at the National Tournament
- Started 19 of 23 games in a COVID-shortened season as a freshman at Ranger in 2021
- As a freshman in 2021, he helped the Rangers to a 17-6 record and a return to the National Tournament for the first time since 2013
- Averaged 16.6 points, 3.8 rebounds, 1.8 assists and 1.8 steals in 37 games for Vanguard High School in Ocala, Fla., in 2019.

| 2023-24 GAME- | BY-G/ | AME | | | | | | | | | | | |
|--------------------|-------|-----|-----|-----|-----|-----|----------|----|---|---|---|---|-----|
| OPPONENT | DATE | GS | MIN | FG | 3FG | FT | OR-DR-TR | PF | Α | T | В | S | PTS |
| vs. Auburn | 11/7 | | 3 | 0/2 | 0/0 | 0/0 | 1-0-1 | 0 | 0 | 0 | 0 | 0 | 0 |
| JOHN BROWN | 11/9 | | 14 | 2/4 | 0/1 | 2/2 | 0-2-2 | 1 | 2 | 0 | 0 | 2 | 6 |
| GARDNER-WEBB | 11/12 | | 9 | 2/2 | 0/0 | 0/0 | 0-3-3 | 0 | 2 | 0 | 0 | 0 | 4 |
| KANSAS CITY | 11/14 | | 12 | 2/3 | 0/1 | 2/2 | 0-4-4 | 1 | 3 | 0 | 0 | 2 | 6 |
| vs. Oregon State | 11/22 | | 4 | 1/1 | 0/0 | 1/2 | 0-0-0 | 0 | 1 | 0 | 0 | 0 | 3 |
| vs. Florida | 11/24 | | 2 | 0/1 | 0/0 | 0/0 | 0-0-0 | 1 | 0 | 1 | 0 | 0 | 0 |
| NICHOLLS | 11/28 | | 7 | 3/4 | 0/0 | 2/2 | 0-1-1 | 0 | 4 | 0 | 0 | 3 | 8 |
| NORTHWESTERN STATE | 12/2 | | | | | | | | | | | | |
| SETON HALL | 12/5 | | | | | | | | | | | | |
| vs. Michigan State | 12/16 | | | | | | | | | | | | |
| vs. Duke | 12/20 | | | | | | | | | | | | |
| MISSISSIPPI VALLEY | 12/22 | | | | | | | | | | | | |
| CORNELL | 1/2 | | | | | | | | | | | | |
| at Oklahoma State | 1/6 | | | | | | | | | | | | |
| BYU | 1/9 | | | | | | | | | | | | |
| CINCINNATI | 1/13 | | | | | | | | | | | | |
| at Kansas State | 1/16 | | | | | | | | | | | | |
| at Texas | 1/20 | | | | | | | | | | | | |
| TCU | 1/27 | | | | | | | | | | | | |
| at UCF | 1/31 | | | | | | | | | | | | |
| IOWA STATE | 2/3 | | | | | | | | | | | | |
| TEXAS TECH | 2/6 | | | | | | | | | | | | |
| at Kansas | 2/10 | | | | | | | | | | | | |
| OKLAHOMA | 2/13 | | | | | | | | | | | | |
| at West Virginia | 2/17 | | | | | | | | | | | | |
| at BYU | 2/20 | | | | | | | | | | | | |
| HOUSTON | 2/24 | | | | | | | | | | | | |
| at TCU | 2/26 | | | | | | | | | | | | |
| KANSAS | 3/2 | | | | | | | | | | | | |
| TEXAS | 3/4 | | | | | | | | | | | | |
| at Texas Tech | 3/9 | | | | | | | | | | | | |

| GRIMES | S, Dan | twan | | | | | | | | | | | | | | | | | | |
|---------|--------|-------|---------|---------|-------|----------|------|--------|------|-----|------|------|-----|-------|----|----|-----|-----|-----|------|
| | | | | Field G | ioals | 3-Poi | nt | F-Thr | ows | I | Rebo | unds | 5 | | | | | | Sco | ring |
| SEASON | TEAM | GP-GS | MIN/AVG | FG-FGA | FG% | 3FG-3FGA | 3FG% | FT-FTA | FT% | OFF | DEF | тот | AVG | PF-FO | Α | то | BLK | STL | PTS | AVG |
| 2023-24 | Baylor | 7-0 | 52/7.4 | 10-17 | .588 | 0-2 | .000 | 7-8 | .875 | 1 | 10 | 11 | 1.6 | 3-0 | 12 | 1 | 0 | 7 | 27 | 3.9 |
| тот | AL | 7-0 | 52/7.4 | 10-17 | .588 | 0-2 | .000 | 7-8 | .875 | 1 | 10 | 11 | 1.6 | 3-0 | 12 | 1 | 0 | 7 | 27 | 3.9 |



1 - MIRO LITTLE G • 6-4 • 185 • FR. • HS **TAMPERE, FINLAND** (SUNRISE CHRISTIAN ACADEMY)

SEASON/CAREER HIGHS

Points: 8 vs. Kansas City (11/14/23)

FG: 2 vs. John Brown (11/9/23), vs. vs. Kansas City (11/14/23) FGA: 3, three times

3FG: 1 vs. Kansas City (11/14/23), vs. Nicholls (11/28/23)

3FGA: 2 vs. Kansas City (11/14/23) FT: 4 vs. Nicholls (11/28/23) FTA: 5 vs. Nicholls (11/28/23)

Rebounds: 4 vs. Nicholls (11/28/23) Assists: 2 vs. Nicholls (11/28/23)

Turnovers: 2 vs. Auburn (11/7/23) vs. Kansas City (11/14/23)

Blocks: -Steals: 0

Minutes Played: 15 vs. John Brown (11/9/23)

| MISCELLANEOUS | | |
|---------------------------|-------|-----------|
| | 23-24 | BU RECORD |
| Double-Figure Points: | - | _ |
| Double-Figure Assists: | _ | _ |
| Double-Doubles: | - | _ |
| 20+ Points: | - | _ |
| 5+ Assists: | - | _ |
| Led team in Points: | - | _ |
| Led team in Rebounds: | _ | _ |
| Led team in Assists: | - | _ |
| Led team in Blocks: | - | _ |
| Led team in Bench Points: | 1 | 1-0 |

LITTLE NOTEBOOK

- Freshman from Tampere, Finland
- Played five games with the Finnish National team at the 2023 FIBA World Cup
- The youngest player to ever compete for the Finnish National Team
- Averaged 5.0 points and 4.6 assists in 17.5 minutes per game
- . Tallied 9 assists in the classification round against Venezuela, and 10 points in the classification round against Cape Verde
- Participated in the 2022 FIBA U18 European Championships, averaging 15.6 points, 4.0 assists and 9.4 rebounds
- · Played with the senior team in the 2022 FIBA EuroBasket Championships, helping them to a quarterfinal berth against Spain
- Participated in the 2022 Adidas Next Generation Tournament in Patras, Greece, where he averaged 23 points, 8.3 rebounds and 4.3 assists in four games
- In 2021 at the U18 Nordic Championship, Little averaged 17.8 points, 7.3 rebounds and 4.8 assists.
- A four-star point guard, was one of the most highly regarded internmational prospects in his class
- The third player to sign with Baylor via Sunrise Christian in the last five years, joining Jordan Turner (2019) and 2021 Big 12 Preseason Freshman of the Year Kendall Brown (2021).

| 2023-24 GAME- | BY-G/ | AME | | | | | | | | | | | |
|--------------------|-------|-----|-----|-----|-----|-----|----------|----|---|---|---|---|-----|
| OPPONENT | | GS | MIN | FG | 3FG | FT | OR-DR-TR | PF | Α | T | В | S | PTS |
| vs. Auburn | 11/7 | | 2 | 1/1 | 0/0 | 0/0 | 0-1-1 | 2 | 0 | 2 | 0 | 0 | 2 |
| JOHN BROWN | 11/9 | | 15 | 2/3 | 0/1 | 1/2 | 1-0-1 | 2 | 1 | 1 | 0 | 0 | 5 |
| GARDNER-WEBB | 11/12 | | 4 | 0/1 | 0/1 | 0/0 | 0-1-1 | 0 | 0 | 0 | 0 | 0 | 0 |
| KANSAS CITY | 11/14 | | 9 | 2/3 | 1/2 | 3/4 | 1-2-3 | 1 | 0 | 2 | 0 | 0 | 8 |
| vs. Oregon State | 11/22 | | 11 | 1/2 | 0/1 | 0/0 | 0-0-0 | 1 | 1 | 0 | 0 | 0 | 2 |
| vs. Florida | 11/24 | | 2 | 0/0 | 0/0 | 0/0 | 0-1-1 | 0 | 0 | 0 | 0 | 0 | 0 |
| NICHOLLS | 11/28 | | 17 | 1/3 | 1/1 | 4/5 | 0-4-4 | 1 | 2 | 0 | 0 | 0 | 7 |
| NORTHWESTERN STATE | 12/2 | | | | | | | | | | | | |
| SETON HALL | 12/5 | | | | | | | | | | | | |
| vs. Michigan State | 12/16 | | | | | | | | | | | | |
| vs. Duke | 12/20 | | | | | | | | | | | | |
| MISSISSIPPI VALLEY | 12/22 | | | | | | | | | | | | |
| CORNELL | 1/2 | | | | | | | | | | | | |
| at Oklahoma State | 1/6 | | | | | | | | | | | | |
| BYU | 1/9 | | | | | | | | | | | | |
| CINCINNATI | 1/13 | | | | | | | | | | | | |
| at Kansas State | 1/16 | | | | | | | | | | | | |
| at Texas | 1/20 | | | | | | | | | | | | |
| TCU | 1/27 | | | | | | | | | | | | |
| at UCF | 1/31 | | | | | | | | | | | | |
| IOWA STATE | 2/3 | | | | | | | | | | | | |
| TEXAS TECH | 2/6 | | | | | | | | | | | | |
| at Kansas | 2/10 | | | | | | | | | | | | |
| OKLAHOMA | 2/13 | | | | | | | | | | | | |
| at West Virginia | 2/17 | | | | | | | | | | | | |
| at BYU | 2/20 | | | | | | | | | | | | |
| HOUSTON | 2/24 | | | | | | | | | | | | |
| at TCU | 2/26 | | | | | | | | | | | | |
| KANSAS | 3/2 | | | | | | | | | | | | |
| TEXAS | 3/4 | | | | | | | | | | | | |
| at Texas Tech | 3/9 | | | | | | | | | | | | |

| LITTLE, | Miro | | | | | | | | | | | | | | | | | | | |
|---------|--------|-------|---------|---------|-------|----------|------|--------|------|-----|------|------|-----|-------|---|----|-----|-----|-----|------|
| | | | | Field G | ioals | 3-Poi | nt | F-Thr | ows | ı | Rebo | unds | 5 | | | | | | Sco | ring |
| SEASON | TEAM | GP-GS | MIN/AVG | FG-FGA | FG% | 3FG-3FGA | 3FG% | FT-FTA | FT% | OFF | DEF | тот | AVG | PF-FO | Α | то | BLK | STL | PTS | AVG |
| 2023-24 | Baylor | 7-0 | 60/8.6 | 7-13 | .538 | 2-6 | .333 | 8-11 | .727 | 2 | 9 | 11 | 1.6 | 7-0 | 4 | 5 | 0 | 0 | 24 | 3.4 |
| ТОТ | AL | 7-0 | 60/8.6 | 7-13 | .538 | 2-6 | .333 | 8-11 | .727 | 2 | 9 | 11 | 1.6 | 7-0 | 4 | 5 | 0 | 0 | 24 | 3.4 |

0

3

0

12



33 — CALEB LOHNER

F • 6-8 • 235 • SR. • 1L FLOWER MOUND, TEXAS (WASATCH ACADEMY / BYU)

SEASON HIGHS

Points: 12 vs. Nicholls (11/28/23)
FG: 5 vs. Nicholls (11/28/23)
FGA: 6 vs. Nicholls (11/28/23)
3FG: 2 vs. Nicholls (11/28/23)
3FGA: 2 vs. Nicholls (11/28/23)
FT: 1 vs. Kansas City (11/14/23)
FTA: 2 vs. Kansas City (11/14/23)
Rebounds: 6 vs. Kansas City (11/14/23)

Assists: 2 vs. Oregon State (11/22/23), vs. Nicholls (11/28/23) Turnovers: 1 vs. John Brown (11/9/23), vs. Nicholls (11/28/23) Blocks: 1 vs. John Brown (11/9/23), vs. Kansas City (11/14/23)

Steals: 1 vs. Gardner-Webb (11/12/23)
Minutes Played: 21 vs. Nicholls (11/28/23)

CAREER HIGHS

Points: — 20 vs. Long Beach State (3/16/22) FG: — 9 vs. Long Beach State (3/16/22) FGA: — 12 vs. San Diego State (11/12/21) 3FG: — 5, at Pacific (2/18/21)

3FGA: — 6 at Pacific (2/18/21)

FT: = 4 at Pepperdine (1/27/21), at LMU (2/20/21), at Missouri St. (12/4/21)

FTA: - 7, at LMU (2/20/21)

Rebounds: — 14 vs. South Florida (12/22/21) **Assists:** — 6 vs. Portland (1/21/22)

Turnovers: — 5 vs. Utah (12/12/20) **Blocks:** — 2 vs. UNI (3/19/22)

Steals: - 4 vs. Westminster (UT) (11/25/20)

Minutes Played: — 35 at Pepperdine (2/12/22) vs. UCLA (3/20/21); vs.


Pepperdine (3/8/21)

LOHNER NOTEBOOK

- 6-foot-8 athletic transfer forward from BYU; played in 62 games with 44 starts over two seasons in Provo.
- One of three Bears to appear in all 34 games last season
- Notched a season-high 12 points including a pair of highlight-reel dunks against Nicholls (11/28/23)
- Scored a season-high 13 points to help lead Baylor past UCSB in the opening round of the NCAA Tournament (3/17/23)
- Notched his first double-digit scoring effort at BU with 11 points against No. 16 Virginia (11/18/22)
- Set a Baylor career high with 10 rebounds against Northern Colorado (11/14/22)
- Led the Bears with 6.6 rebounds per game in five games at Canada Basketball's GLOBL JAM in July of 2022
- Helped BYU to a 44-18 record during his two years
- Averaged 7.0 points and 6.7 rebounds in two seasons with the Cougars
- Played in 35 games with 31 starts in 2021-22, finishing second on the team with 6.4 rebounds and 7.0 points per game
- Recorded nine double-figure scoring efforts in 2021-22
- Had nine points and season highs in rebounds (11) and assists (5) in a 77-58 NIT quarterfinal loss to Washington State
- Scored a career-high 20 against Long Beach State in the opening round of the NIT
- Led the team in rebounding 13 times in 2021-22, including six of his seven double-digit rebounding performances
- Pulled down a career-high 14 rebounds against South Florida (12/22/21)
- Played in 27 games with 13 starts as a freshman in 2020-21
- Averaged 7.0 points, 7.1 rebounds and 1.2 blocks per game in 2020-21
- Shot a career-best 33 percent from three-point-range in 23.8 minutes per game
- Scored six points and grabbed a team-leading 10 rebounds in the NCAA First Round against UCLA (3/20/21)
- Played at Wasatch Academy in Utah from 2018-20
- Helped lead the Tigers to a 27-2 record, averaging 14.5 points, 5.8 rebounds, 1.7 assists and 1.3 steals as a senior
- Helped Wasatch to a 26-3 record with a bid to the GEICO High School Nationals
- Played his freshman and sophomore seasons for Flower Mound High School in Flower Mound, Texas

| 2023-24 GAME- | BY-G/ | AME | | | | | | | | | | | |
|--------------------|-------|-----|-----|-----|-----|-----|----------|----|---|---|---|---|----|
| OPPONENT | | GS | MIN | FG | 3FG | FT | OR-DR-TR | PF | Α | T | В | S | PΤ |
| vs. Auburn | 11/7 | | 12 | 0/0 | 0/0 | 0/0 | 1-1-2 | 0 | 1 | 0 | 0 | 0 | |
| JOHN BROWN | 11/9 | | 12 | 2/3 | 0/0 | 0/0 | 3-2-5 | 0 | 1 | 0 | 1 | 0 | |
| GARDNER-WEBB | 11/12 | | 14 | 1/2 | 0/0 | 2/2 | 2-2-4 | 0 | 0 | 0 | 0 | 1 | |
| KANSAS CITY | 11/14 | | 16 | 1/3 | 0/0 | 1/2 | 3-3-6 | 2 | 0 | 1 | 1 | 0 | |
| vs. Oregon State | 11/22 | | 15 | 1/1 | 0/0 | 0/0 | 1-1-2 | 1 | 2 | 0 | 0 | 0 | |
| vs. Florida | 11/24 | | 7 | 0/3 | 0/1 | 0/0 | 0-0-0 | 0 | 0 | 0 | 0 | 1 | |
| NICHOLLS | 11/28 | | 21 | 5/6 | 2/2 | 0/0 | 0-4-4 | 1 | 2 | 1 | 0 | 0 | 1 |
| NORTHWESTERN STATE | 12/2 | | | | | | | | | | | | |
| SETON HALL | 12/5 | | | | | | | | | | | | |
| vs. Michigan State | 12/16 | | | | | | | | | | | | |
| vs. Duke | 12/20 | | | | | | | | | | | | |
| MISSISSIPPI VALLEY | 12/22 | | | | | | | | | | | | |
| CORNELL | 1/2 | | | | | | | | | | | | |
| at Oklahoma State | 1/6 | | | | | | | | | | | | |
| BYU | 1/9 | | | | | | | | | | | | |
| CINCINNATI | 1/13 | | | | | | | | | | | | |
| at Kansas State | 1/16 | | | | | | | | | | | | |
| at Texas | 1/20 | | | | | | | | | | | | |
| TCU | 1/27 | | | | | | | | | | | | |
| at UCF | 1/31 | | | | | | | | | | | | |
| IOWA STATE | 2/3 | | | | | | | | | | | | |
| TEXAS TECH | 2/6 | | | | | | | | | | | | |
| at Kansas | 2/10 | | | | | | | | | | | | |
| OKLAHOMA | 2/13 | | | | | | | | | | | | |
| at West Virginia | 2/17 | | | | | | | | | | | | |
| at BYU | 2/20 | | | | | | | | | | | | |
| HOUSTON | 2/24 | | | | | | | | | | | | |
| at TCU | 2/26 | | | | | | | | | | | | |
| KANSAS | 3/2 | | | | | | | | | | | | |
| TEXAS | 3/4 | | | | | | | | | | | | |
| at Texas Tech | 3/9 | | | | | | | | | | | | |

| LOHN | IER, | , Caleb | • | | | | | | | | | | | | | | | | | | |
|-------|-------|----------|--------|-----------|---------|------|----------|------|--------|------|-----|------|------|-----|-------|----|-----|-----|-----|-----|------|
| | | | | | Field G | oals | 3-Poi | nt | F-Thre | ows | | Rebo | unds | | | | | | | Sco | ring |
| SEAS | ON | TEAM | GP-GS | MIN/AVG | FG-FGA | FG% | 3FG-3FGA | 3FG% | FT-FTA | FT% | OFF | DEF | TOT | AVG | PF-FO | Α | то | BLK | STL | PTS | AVG |
| 2020- | 21 | BYU | 27-13 | 643/23.8 | 67-143 | .469 | 19-57 | .333 | 36-54 | .667 | 49 | 144 | 193 | 7.1 | 69-4 | 32 | 43 | 2 | 19 | 189 | 7.0 |
| 2021- | 22 | BYU | 35-31 | 811/23.2 | 100-237 | .422 | 13-61 | .213 | 31-56 | .554 | 64 | 159 | 223 | 6.4 | 98-2 | 39 | 59 | 7 | 15 | 244 | 7.0 |
| 2022- | 23 | Baylor | 34-0 | 416/12.2 | 41-75 | .547 | 4-16 | .250 | 23-36 | .639 | 38 | 81 | 119 | 3.5 | 64-1 | 10 | 30 | 1 | 19 | 109 | 3.2 |
| 2023- | 24 | Baylor | 7-0 | 99/14.1 | 10-18 | .556 | 2-3 | .667 | 3-4 | .750 | 10 | 13 | 23 | 3.3 | 4-0 | 6 | 2 | 2 | 2 | 25 | 3.6 |
| TOTAL | . FOF | R Baylor | 41-0 | 515/12.6 | 51-93 | .548 | 6-19 | .316 | 26-40 | .650 | 48 | 94 | 142 | 3.5 | 68-1 | 16 | 32 | 3 | 21 | 134 | 3.3 |
| | TOTA | AL . | 103-44 | 1969/19.1 | 218-473 | .461 | 38-137 | .277 | 93-150 | .620 | 161 | 397 | 558 | 5.4 | 235-7 | 87 | 134 | 12 | 55 | 567 | 5.5 |



13 — LANGSTON LOVE

G • 6-5 • 210 • RSO. • 1L UNIVERSAL CITY, TEXAS (MONTVERDE ACADEMY)

SEASON HIGHS

Points: 23 vs. Nicholls (11/28/23)

FG: 8 vs. John Brown (11/9/23), vs. Nicholls (11/28/23)

FGA: 14 vs. John Brown (11/9/23) **3FG:** 5 vs. Nicholls (11/28/23) **3FGA:** 7 vs. Nicholls (11/28/23)

FT: 7 vs. Gardner-Webb (11/12/23) FTA: 8 vs. Gardner-Webb (11/12/23)

Rebounds: 3 vs. John Brown (11/9/23), vs. Kansas City (11/14/23)

Assists: 2 vs. Florida (11/24/23)

Turnovers: 2 vs. Auburn (11/7/23) vs. John Brown (11/9/23) **Blocks:** 1 vs. Gardner-Webb (11/12/23), vs. Florida (11/24/23)

Steals: 1, three times

Steals: 1, three times

Minutes Played: 29 vs. Florida (11/24/23)

CAREER HIGHS

Points: 23 vs. Nicholls (11/28/23)

FG: 8 vs. John Brown (11/9/23), vs. Nicholls (11/28/23)

FGA: 15 vs. Tarleton (12/6/22) 3FG: 5 vs. Nicholls (11/28/23) 3FGA: 7 vs. Nicholls (11/28/23) FT: 7 vs. Gardner-Webb (11/12/23) FTA: 8 vs. Gardner-Webb (11/12/23) Rebounds: 8 vs. MVSU (11/7/22)

Assists: 4 vs. Texas Tech (2/4/23), vs. WVU (2/13/23)

Turnovers: 3 vs. Tarleton (12/6/22) vs. Iowa State (12/31/22)

Blocks: 1, three times Steals: 2, three times

Minutes Played: 35 vs. Tarleton (12/6/22)


MISCELLANEOUS 2023-24 RII RECORD **Double-Figure Points:** 5 13-2 20 + Points: 2 3-0 5+ Assists: Led team in Points: 2 2-0 Led team in Rehounds: Led team in Assists: Led team in Bench Points: 12-1

LOVE NOTEBOOK

- Redshirt sophomore guard from Universal City, Texas
- Enjoyed a career night with 23 points on 8-of-10 shooting (5-of-7 from three) as the Bears routed Nicholls (11/28/23)
- Finished with 16 points and a plus-minus rating of +18, helping Baylor win the NIT Season Tip-Off against Florida (11/25/23)
- Tallied double-figures in back-to-back games matching a career-high with 20 points against John Brown (11/9/23)
- Tallied 11 points on 4-of-7 shooting (.571) in a home win over No. 8 Texas
- Scored 19 points on .778 shooting, including a pair of threes, helping the Bears beat Oklahoma (2/8/23)
- Led the team in bench points for a sixth time with 11 points to help lift BU to a win over Kansas (1/23/23)
- Went 5-of-6 with 17 points to help the short-handed Bears past Nicholls (12/28/22)
- Had a career night in his first career start, scoring 20 points with 6 rebs., 2 assists and 2 steals to lift the short-handed Bears past Tarleton (12/6)
- Notched his third-career game in double figures, scoring 10 points to help lift the Bears over No. 14 Gonzaga (12/2/22)
- Scored 13 points against MVSU (11/7/22), which are the most in a BU debut since LJ Cryer had 17 against UL on 11/28/2020
- Became the first player with 10+ points and 8+ rebounds in his BU debut since MaCio Teague against Central Arkansas (11/5/19)
- Suffered a torn ACL in a private scrimmage prior to 2021-22 and missed the full season
- Four-star guard ranked No. 28 in 2021 recruiting class (ESPN100)
- Attended Montverde Academy in Florida, signed with Baylor in Nov. 2020 as part of highest-ranked recruiting class in program history (No. 4 by ESPN)
- Helped Montverde Academy to a 24-1 record and MaxPreps National Championship as a senior in 2020-21
- Participated in 2021 USA Basketball Men's U19 World Cup Team Training Camp
- Played in 2019 USA Basketball Men's Junior National Team minicamps
- Played first two high school seasons at Cibolo Steele High School before transferring to Montverde
- Averaged 23.1 points and 7.8 rebounds to help Steele to Class 6A state semifinals as a sophomore in 2018-19

| 2023-24 GAME- | RV.G | AMI: | | | | | | | | | | | |
|--------------------|-------|------|-----|------|-----|-----|----------|----|---|---|---|---|-----|
| OPPONENT | DATE | GS. | MIN | FG | 3FG | FT | OR-DR-TR | PF | Α | T | В | S | PTS |
| vs. Auburn | 11/7 | | 20 | 3/9 | 2/4 | 2/3 | 1-1-2 | 1 | 1 | 0 | 0 | 1 | 10 |
| JOHN BROWN | 11/9 | | 20 | 8/14 | 2/4 | 2/2 | 2-1-3 | 0 | 1 | 2 | 0 | 1 | 20 |
| GARDNER-WEBB | 11/12 | | 28 | 2/9 | 0/1 | 7/8 | 0-2-2 | 3 | 0 | 1 | 1 | 0 | 11 |
| KANSAS CITY | 11/14 | | 25 | 2/6 | 0/2 | 2/2 | 0-3-3 | 3 | 1 | 1 | 0 | 0 | 6 |
| vs. Oregon State | 11/22 | | 19 | 3/6 | 1/1 | 0/0 | 0-1-1 | 3 | 1 | 1 | 0 | 1 | 7 |
| vs. Florida | 11/24 | | 29 | 4/7 | 3/5 | 5/6 | 0-1-1 | 3 | 2 | 1 | 1 | 0 | 16 |
| NICHOLLS | 11/28 | | 22 | 8/10 | 5/7 | 2/2 | 0-1-1 | 1 | 1 | 0 | 0 | 0 | 23 |
| NORTHWESTERN STATE | 12/2 | | | | | | | | | | | | |
| SETON HALL | 12/5 | | | | | | | | | | | | |
| vs. Michigan State | 12/16 | | | | | | | | | | | | |
| vs. Duke | 12/20 | | | | | | | | | | | | |
| MISSISSIPPI VALLEY | 12/22 | | | | | | | | | | | | |
| CORNELL | 1/2 | | | | | | | | | | | | |
| at Oklahoma State | 1/6 | | | | | | | | | | | | |
| BYU | 1/9 | | | | | | | | | | | | |
| CINCINNATI | 1/13 | | | | | | | | | | | | |
| at Kansas State | 1/16 | | | | | | | | | | | | |
| at Texas | 1/20 | | | | | | | | | | | | |
| TCU | 1/27 | | | | | | | | | | | | |
| at UCF | 1/31 | | | | | | | | | | | | |
| IOWA STATE | 2/3 | | | | | | | | | | | | |
| TEXAS TECH | 2/6 | | | | | | | | | | | | |
| at Kansas | 2/10 | | | | | | | | | | | | |
| OKLAHOMA | 2/13 | | | | | | | | | | | | |
| at West Virginia | 2/17 | | | | | | | | | | | | |
| at BYU | 2/20 | | | | | | | | | | | | |
| HOUSTON | 2/24 | | | | | | | | | | | | |
| at TCU | 2/26 | | | | | | | | | | | | |
| KANSAS | 3/2 | | | | | | | | | | | | |
| TEXAS | 3/4 | | | | | | | | | | | | |
| at Texas Tech | 3/9 | | | | | | | | | | | | |
| | | | | | | | | | | | | | |

| LOVE, L | .angst | ton | | | | | | | | | | | | | | | | | | |
|---------|--------|-------|----------|---------|------|----------|------|--------|------|-----|------|------|-----|-------|----|----|-----|-----|-----|------|
| | | | | Field G | oals | 3-Poii | nt | F-Thr | ows | l | Rebo | unds | 5 | | | | | | Sco | ring |
| SEASON | TEAM | GP-GS | MIN/AVG | FG-FGA | FG% | 3FG-3FGA | 3FG% | FT-FTA | FT% | OFF | DEF | TOT | AVG | PF-FO | Α | то | BLK | STL | PTS | AVG |
| 2022-23 | Baylor | 30-2 | 501/16.7 | 64-148 | .432 | 24-66 | .364 | 38-55 | .691 | 27 | 39 | 66 | 2.2 | 46-0 | 24 | 21 | 4 | 12 | 190 | 6.3 |
| 2023-24 | Baylor | 7-0 | 162/23.1 | 30-61 | .492 | 13-24 | .542 | 20-23 | .870 | 3 | 10 | 13 | 1.9 | 14-0 | 7 | 6 | 2 | 3 | 93 | 13.3 |
| тот | AL | 37-2 | 663/17.9 | 94-209 | .450 | 37-90 | .411 | 58-78 | .744 | 30 | 49 | 79 | 2.1 | 60-0 | 31 | 27 | 6 | 15 | 283 | 7.6 |



21 - YVES MISSI F • 7-0 • 235 • FR. • HS YAOUNDE, CAMEROON (PROLIFIC PREP)

SEASON/CAREER HIGHS

Points: 14 vs.Oregon State (11/22/23)

FG: 5 vs. Gardner-Webb (11/12/23), vs.Oregon State (11/22/23)

FGA: 9 vs.Oregon State (11/22/23) 3FG: -

3FGA: -

FT: 5 vs. Nicholls (11/28/23)

FTA: 8 vs. Oregon State (11/22/23), vs. Nicholls (11/28/23)

Rebounds: 14 vs.Oregon State (11/22/23)

Assists: 1, three times

Turnovers: 2 vs. Florida (11/24/23)

Blocks: 5 vs. Gardner-Webb (11/12/23)

Steals: 2 vs. Auburn (11/7/23) vs. John Brown (11/9/23) Minutes Played: 25 vs.Oregon State (11/22/23)

| MISCELLANEOUS | | |
|---------------------------|---------|-----------|
| | 2023-24 | BU RECORD |
| Double-Figure Points: | 4 | 4-0 |
| 20+ Points: | _ | _ |
| 5+ Assists: | _ | _ |
| Led team in Points: | _ | _ |
| Led team in Rebounds: | 3 | 3-0 |
| Led team in Assists: | _ | _ |
| Led team in Bench Points: | 1 | 1-0 |

MISSI NOTEBOOK

- Athletic 7-foot center from Yaounde, Cameroon by way of Prolific Prep in California
- Notched his career-first double-double with 14 points and 14 rebounds against Oregon State. His 14 rebounds were the most by
- a Baylor player since Mark Vital had 15 vs. Oklahoma State on March 12, 2021. (11/22/23)
- Established career highs in blocks (5), points (11) and rebounds (8) helping BU to a win over Gardner-Webb.
- Tallied 10 points, 2 steals and 2 blocks in his collegiate debut against Auburn (11/7/23)
- Averaged 9.3 points, 8.7 rebounds and 1.3 blocks per game at Prolific Prep
- The No. 2 prospect in the state of California according to ESPN
- Participated in the 2023 Nike Hoop Summit, where he played with fellow signee Miro Little on the World Select Team
- Missi and Little played against Ja'Kobe Walter and Team USA, with Team USA getting the 90-84 win
- · Helped his team win The Grind Session World Championship, earning a spot in the GEICO High School Nationals tournament
- In December, he also helped Prolific Prep win the 2022 John Wall Holiday Invitational
- His brother, Steve Moundou-Missi, was a three-time All-lvy League selection at Harvard, in addition to being the 2015 lvy League Defensive Player of the Year

| 2023-24 GAME- | BY-G/ | AME | | | | | | | | | | | |
|--------------------|-------|-----|-----|-----|-----|-----|----------|----|---|---|---|---|-----|
| OPPONENT | DATE | GS | MIN | FG | 3FG | FT | OR-DR-TR | PF | Α | T | В | S | PTS |
| vs. Auburn | 11/7 | | 18 | 3/5 | 0/0 | 4/6 | 0-0-0 | 4 | 0 | 1 | 2 | 2 | 10 |
| JOHN BROWN | 11/9 | | 21 | 4/6 | 0/0 | 2/4 | 4-2-6 | 1 | 0 | 0 | 3 | 2 | 10 |
| GARDNER-WEBB | 11/12 | * | 23 | 5/8 | 0/0 | 1/2 | 4-4-8 | 2 | 0 | 1 | 5 | 1 | 11 |
| KANSAS CITY | 11/14 | * | 17 | 1/4 | 0/0 | 0/5 | 3-2-5 | 2 | 1 | 0 | 1 | 1 | 2 |
| vs. Oregon State | 11/22 | * | 25 | 5/9 | 0/0 | 4/8 | 6-8-14 | 4 | 1 | 1 | 2 | 0 | 14 |
| vs. Florida | 11/24 | * | 12 | 3/3 | 0/0 | 2/2 | 0-0-0 | 4 | 1 | 2 | 0 | 1 | 8 |
| NICHOLLS | 11/28 | * | 12 | 2/4 | 0/0 | 5/8 | 3-4-7 | 0 | 0 | 0 | 2 | 0 | 9 |
| NORTHWESTERN STATE | 12/2 | | | | | | | | | | | | |
| SETON HALL | 12/5 | | | | | | | | | | | | |
| vs. Michigan State | 12/16 | | | | | | | | | | | | |
| vs. Duke | 12/20 | | | | | | | | | | | | |
| MISSISSIPPI VALLEY | 12/22 | | | | | | | | | | | | |
| CORNELL | 1/2 | | | | | | | | | | | | |
| at Oklahoma State | 1/6 | | | | | | | | | | | | |
| BYU | 1/9 | | | | | | | | | | | | |
| CINCINNATI | 1/13 | | | | | | | | | | | | |
| at Kansas State | 1/16 | | | | | | | | | | | | |
| at Texas | 1/20 | | | | | | | | | | | | |
| TCU | 1/27 | | | | | | | | | | | | |
| at UCF | 1/31 | | | | | | | | | | | | |
| IOWA STATE | 2/3 | | | | | | | | | | | | |
| TEXAS TECH | 2/6 | | | | | | | | | | | | |
| at Kansas | 2/10 | | | | | | | | | | | | |
| OKLAHOMA | 2/13 | | | | | | | | | | | | |
| at West Virginia | 2/17 | | | | | | | | | | | | |
| at BYU | 2/20 | | | | | | | | | | | | |
| HOUSTON | 2/24 | | | | | | | | | | | | |
| at TCU | 2/26 | | | | | | | | | | | | |
| KANSAS | 3/2 | | | | | | | | | | | | |
| TEXAS | 3/4 | | | | | | | | | | | | |
| at Texas Tech | 3/9 | | | | | | | | | | | | |

| MISSI, | Yves | | | | | | | | | | | | | | | | | | | |
|---------|--------|-------|----------|---------|-------|----------|------|--------|------|-----|------|------|-----|-------|---|----|-----|-----|-----|------|
| | | | | Field G | ioals | 3-Poir | nt | F-Thre | ows | l | Rebo | unds | 5 | | | | | | Sco | ring |
| SEASON | TEAM | GP-GS | MIN/AVG | FG-FGA | FG% | 3FG-3FGA | 3FG% | FT-FTA | FT% | OFF | DEF | тот | AVG | PF-FO | Α | то | BLK | STL | PTS | AVG |
| 2023-24 | Baylor | 7-5 | 128/18.3 | 23-39 | .590 | 0-0 | .000 | 18-35 | .514 | 20 | 21 | 41 | 5.9 | 16-0 | 2 | 5 | 15 | 7 | 64 | 9.1 |
| тот | AL | 7-5 | 128/18.3 | 23-39 | .590 | 0-0 | .000 | 18-35 | .514 | 20 | 21 | 41 | 5.9 | 16-0 | 2 | 5 | 15 | 7 | 64 | 9.1 |



2 — JAYDEN NUNN
G • 6.4 • 190 • JR. • TR
FLINT, MICH
(DREAM CITY CHRISTIAN SCHOOL/ VCU)

SEASON HIGHS

Points: 25 vs. Kansas City (11/14/23)
FG: 8 vs. Kansas City (11/14/23)
FGA: 9 vs. Kansas City (11/14/23)
3FG: 4 vs. Kansas City (11/14/23)
3FGA: 5 vs. Kansas City (11/14/23)

FT: 5 vs. Auburn (11/7/23), vs. Kansas City (11/14/23)

FTA: 6 vs. Auburn (11/7/23) Rebounds: 6 vs. Auburn (11/7/23) Assists: 4. three times

Turnovers: 4 vs. Gardner-Webb (11/12/23) Blocks: 1 vs. Florida (11/24/23), vs. Nicholls Steals: 4 vs. John Brown (11/9/23) Minutes Played: 33 vs. Florida (11/24/23)

CAREER HIGHS

Points: — 31 at Saint Joes (2/21/23) FG: — 12 at Saint Joes (2/21/23) FGA: — 14 vs. UCONN (11/26/21) 3FG: — 7 at Saint Joes (2/21/23)

3FGA: — 10 at Wake Forest (3/19/22)

FT: - 8; twice, vs. Kennesaw St. (11/26/22), vs. Saint Louis (2/28/23)

FTA: — 12 vs. Kennesaw St. (11/26/22) Rebounds: — 8 vs. UCONN (11/26/21) Assists: — 5; four times

Turnovers: - 6 vs. Saint Peters (11/9/21)

Blocks: — 3 vs. Saint Louis (3/11/23)

Steals: - 4; six times

Minutes Played: -37; (three times)

MISCELLANEOUS 2023-24 **BU RECORD Double-Figure Points:** 4-0 20+ Points: 1-0 5+ Assists: Led team in Points: 1 1-0 Led team in Rebounds: Led team in Assists: 1-0 Led team in Steals: 1-0 Led team in Bench Points:

NUNN NOTEBOOK

- A 6-foot-4 190-pound transfer guard
- Notched a season-high 25 points including a 5-plus minute stretch in the first half where he scored 14-straight points against Kansas City (11/14/23).
- Scored a Baylor career high with 15 points and tied a career-high with four Steals against John Brown (11/9/23)
- Brings the experience of 66 games and 64 starts over the last two seasons for the VCU Rams
- With VCU, he averaged 9.0 points and 1.7 assists while shooting 42% from the floor and 38.3% from long distance
- Finished fourth in the conference in three-point field goal percentage (.404), and ninth in steals per game (1.5) in 2022-23
- 2021-22 Atlantic 10 All-Rookie team, averaging 8.6 points, 2.5 rebounds and 1.8 assists in 29.1 minutes per game

FG

1/8

6/10

3/5

8/9

2/8

1/8

4/8

Became just the third true freshman since 2009 to start the season opener for the Rams

29

25

21

27

27

33

21

GS MIN

• Father, Tim, played basketball at Wisconsin-Green Bay after winning a Michigan State High School Championship alongside future NBA star Glen Rice and future NFL star Andre Rison

3FG

0/1

2/4

0/1

4/5

0/2

1/4

2/3

FT

5/6

1/3

1/2

5/5

3/5

n/n

3/4

OR-DR-TR

2-4-6

0-2-2

0-1-1

0-1-1

0-2-2

0-4-4

1-1-2

PF

3

4

1

1

0

A

3 0 0 3

3

4

4

0 0 4

4 0 0

3 0 0

2 0 2

0

B S

1

PTS

7

15

11

25

7

3

13

1

0

| 2023-24 GAME-I | BY-G/ | AME |
|--------------------|-------|-----|
| OPPONENT | DATE | GS |
| vs. Auburn | 11/7 | * |
| JOHN BROWN | 11/9 | * |
| GARDNER-WEBB | 11/12 | * |
| KANSAS CITY | 11/14 | * |
| vs. Oregon State | 11/22 | * |
| vs. Florida | 11/24 | * |
| NICHOLLS | 11/28 | * |
| NORTHWESTERN STATE | 12/2 | |
| SETON HALL | 12/5 | |
| vs. Michigan State | 12/16 | |
| vs. Duke | 12/20 | |
| MISSISSIPPI VALLEY | 12/22 | |
| CORNELL | 1/2 | |
| at Oklahoma State | 1/6 | |
| BYU | 1/9 | |
| CINCINNATI | 1/13 | |
| at Kansas State | 1/16 | |
| at Texas | 1/20 | |
| TCU | 1/27 | |
| at UCF | 1/31 | |
| IOWA STATE | 2/3 | |
| TEXAS TECH | 2/6 | |
| at Kansas | 2/10 | |
| OKLAHOMA | 2/13 | |
| at West Virginia | 2/17 | |
| at BYU | 2/20 | |
| HOUSTON | 2/24 | |
| at TCU | 2/26 | |
| KANSAS | 3/2 | |
| TEXAS | 3/4 | |
| at Texas Tech | 3/9 | |
| | | |

| NUNN, | Jayden | | | | | | | | | | | | | | | | | | | |
|---------|-----------|-------|-----------|---------|------|----------|------|---------|------|-----|------|------|-----|-------|-----|-----|-----|-----|-----|------|
| | | | | Field G | oals | 3-Poir | nt | F-Thro | ws | | Rebo | unds | | | | | | | Sco | ring |
| SEASON | TEAM | GP-GS | MIN/AVG | FG-FGA | FG% | 3FG-3FGA | 3FG% | FT-FTA | FT% | OFF | DEF | тот | AVG | PF-FO | Α | то | BLK | STL | PTS | AVG |
| 2021-22 | VCU | 31-29 | 898/29.0 | 88-219 | .402 | 32-89 | .360 | 59-78 | .756 | 12 | 65 | 77 | 2.5 | 46-0 | 56 | 51 | 9 | 46 | 267 | 8.6 |
| 2022-23 | VCU | 35-35 | 996/28.4 | 107-247 | .433 | 40-99 | .404 | 70-100 | .700 | 13 | 75 | 88 | 2.5 | 75-1 | 53 | 41 | 19 | 51 | 324 | 9.3 |
| 2023-24 | Baylor | 7-7 | 182/26.0 | 25-56 | .446 | 9-20 | .450 | 23-30 | .767 | 3 | 15 | 18 | 2.6 | 11-0 | 22 | 10 | 3 | 10 | 82 | 11.7 |
| TOTAL F | OR Baylor | 7-7 | 182/26.0 | 25-56 | .446 | 9-20 | .450 | 23-30 | .767 | 3 | 15 | 18 | 2.6 | 11-0 | 22 | 10 | 3 | 10 | 82 | 11.7 |
| то | TAL | 73-71 | 2076/28.4 | 220-522 | .421 | 81-208 | .389 | 152-208 | .731 | 28 | 155 | 183 | 2.5 | 132-1 | 131 | 102 | 31 | 107 | 673 | 9.2 |



15 - JOSH OJIANWUNA

F • 6-10 • 230 • SO. • 1L ASABA, NIGERIA (NBA GLOBAL ACADEMY)

SEASON HIGHS

Points: 10 vs. Gardner-Webb (11/12/23) FG: 4 vs. Gardner-Webb (11/12/23) FGA: 5 vs. Nicholls (11/28/23) 3FG: -3FGA: -

FT: 2 vs. Gardner-Webb (11/12/23) FTA: 4 vs.Oregon State (11/22/23) Rebounds: 10 vs. John Brown (11/9/23)

Assists: 1 vs. Auburn (11/7/23)

Turnovers: 2 vs. Auburn (11/7/23) vs. John Brown (11/9/23)

Blocks: 0

Steals: 2 vs.Oregon State (11/22/23)

Minutes Played: 17 vs. Gardner-Webb (11/12/23)

CAREER HIGHS

Points: 11 vs. Nicholls (12/28/22), vs. TCU (1/4/23)

FG: 4 five times

FGA: 7 vs. Tarleton (12/6/22), vs. Nicholls (12/28/22) 3FG: -

3FGA: -

FT: 3 four times

FTA: 6 vs. Norfolk State (11/11/22), at Oklahoma (1/21/23)

Rebounds: 11 vs. Nicholls (12/28/22)

Assists: 2 vs. Nicholls (12/28/22), at Texas Tech (1/17/23)

Turnovers: 2, three times Blocks: 3 vs. Nicholls (12/28/22) Steals: 2 vs. Arkansas (1/28/23)

Minutes Played: 22 vs. Tarleton (12/6/22), at WVU (1/11/23)

MISCELLANEOUS **BU RECORD** 23-24 Double-Figure Points: 1 3-0 **Double-Figure Rebounds:** 1-0 Double-Doubles: 1-0 2+ Blocks: 2-0 Led team in Points: Led team in Rehounds: 3 7-0 Led team in Blocks: 3-0 Led team in Bench Points: 7-0

OJIANWUNA NOTEBOOK

- 6-foot-10 sophomore from Asaba, Nigeria, who played at the NBA Global Academy
- Notched a double-figure scoring effort for the third time in his career with 10 against Gardner-Webb (11/12/23)
- Tallied his second-career double-figure rebounding game with 10 boards against John Brown (11/9/23)
- Matched his career high with 11 points off the bench against TCU (1/4/23)
- Recorded his career-first double-double with 11 points and 11 rebounds against Nicholls (12/28/22)
- . Made his debut with the Bears as they represented Team USA in the inaugural GLOBL JAM in Toronto in July of 2021
- · He arrived just hours before BU's game against Team Canada, but played 14 minutes, scoring 6 points and grabbing 4 rebounds
- Finished second on the team with 5.5 rebounds per game in four contests
- Attended NBA Academy Africa in 2017, before transitioning to NBA Global Academy in 2019
- · Participated in the NCAA's Next Generation Sunday event at the 2019 Men's Final Four
- Competed for The NBA Academy Africa at the 2019 NBA Academy Games in Atlanta
- Participated in Basketball Without Borders Africa 2019 in Senegal
- Helped his team to a third-place finish in the 2018 NBA Academy Games for NBA Academy Africa
- . Competed alongside top prospects from the league's academies in a series of exhibition games at the NBA G League Winter Showcase in Las Vegas in December of 2018

| OPPONENT | DATE | GS | MIN | FG | 3FG | FT | OR-DR-TR | PF | Α | T | В | S | PTS |
|--------------------|-------|----|-----|-----|-----|-----|----------|----|---|---|---|---|-----|
| vs. Auburn | 11/7 | | 16 | 1/2 | 0/0 | 1/2 | 3-2-5 | 4 | 1 | 2 | 0 | 0 | 3 |
| JOHN BROWN | 11/9 | | 12 | 3/4 | 0/0 | 1/3 | 8-2-10 | 0 | 0 | 2 | 0 | 0 | 7 |
| GARDNER-WEBB | 11/12 | | 17 | 4/4 | 0/0 | 2/2 | 3-5-8 | 3 | 0 | 1 | 0 | 1 | 10 |
| KANSAS CITY | 11/14 | | 14 | 0/0 | 0/0 | 0/0 | 1-1-1 | 2 | 0 | 1 | 0 | 0 | 0 |
| vs. Oregon State | 11/22 | | 15 | 3/3 | 0/0 | 1/4 | 1-2-3 | 4 | 0 | 2 | 0 | 1 | 7 |
| vs. Florida | 11/24 | | 19 | 2/2 | 0/0 | 3/4 | 2-3-5 | 4 | 0 | 0 | 0 | 0 | 7 |
| NICHOLLS | 11/28 | | 13 | 2/5 | 0/0 | 0/0 | 2-2-4 | 1 | 0 | 1 | 0 | 0 | 4 |
| NORTHWESTERN STATE | 12/2 | | | | | | | | | | | | |
| SETON HALL | 12/5 | | | | | | | | | | | | |
| vs. Michigan State | 12/16 | | | | | | | | | | | | |
| vs. Duke | 12/20 | | | | | | | | | | | | |
| MISSISSIPPI VALLEY | 12/22 | | | | | | | | | | | | |
| CORNELL | 1/2 | | | | | | | | | | | | |
| at Oklahoma State | 1/6 | | | | | | | | | | | | |
| BYU | 1/9 | | | | | | | | | | | | |
| CINCINNATI | 1/13 | | | | | | | | | | | | |
| at Kansas State | 1/16 | | | | | | | | | | | | |
| at Texas | 1/20 | | | | | | | | | | | | |
| TCU | 1/27 | | | | | | | | | | | | |
| at UCF | 1/31 | | | | | | | | | | | | |
| IOWA STATE | 2/3 | | | | | | | | | | | | |
| TEXAS TECH | 2/6 | | | | | | | | | | | | |
| at Kansas | 2/10 | | | | | | | | | | | | |
| OKLAHOMA | 2/13 | | | | | | | | | | | | |
| at West Virginia | 2/17 | | | | | | | | | | | | |
| at BYU | 2/20 | | | | | | | | | | | | |
| HOUSTON | 2/24 | | | | | | | | | | | | |
| at TCU | 2/26 | | | | | | | | | | | | |
| KANSAS | 3/2 | | | | | | | | | | | | |
| TEXAS | 3/4 | | | | | | | | | | | | |
| at Texas Tech | 3/9 | | | | | | | | | | | | |

| OJIANV | VUNA, | Josh | | | | | | | | | | | | | | | | | | |
|---------|--------|-------|----------|---------|-------|----------|------|--------|------|-----|------|------|-----|-------|---|----|-----|-----|-----|------|
| | | | | Field G | ioals | 3-Poir | nt | F-Thr | ows | | Rebo | unds | 5 | | | | | | Sco | ring |
| SEASON | I TEAM | GP-GS | MIN/AVG | FG-FGA | FG% | 3FG-3FGA | 3FG% | FT-FTA | FT% | OFF | DEF | TOT | AVG | PF-FO | Α | ΤO | BLK | STL | PTS | AVG |
| 2022-23 | Baylor | 29-0 | 381/13.1 | 46-78 | .590 | 0-0 | .000 | 29-44 | .659 | 46 | 55 | 101 | 3.5 | 55-0 | 7 | 19 | 11 | 11 | 121 | 4.2 |
| 2023-24 | Baylor | 7-0 | 105/15.0 | 15-20 | .750 | 0-0 | .000 | 8-15 | .533 | 19 | 17 | 36 | 5.1 | 19-0 | 1 | 9 | 0 | 2 | 38 | 5.4 |
| тот | ΓAL | 36-0 | 486/13.5 | 61-98 | .622 | 0-0 | .000 | 37-59 | .627 | 65 | 72 | 137 | 3.8 | 74-0 | 8 | 28 | 11 | 13 | 159 | 4.4 |



23 — JONATHAN TCHAMWA TCHATCHOUA

F • 6-8 • 250 • SR. • 2L DOUALA, CAMEROON (NBA GLOBAL ACADEMY – AUSTRALIA / UNLV)

SEASON HIGHS

Points: 5 vs. Nicholls (11/28/23) **FG:** 2 vs. Nicholls (11/28/23) **FGA:** 3 vs. Nicholls (11/28/23)

3FG: 1 vs. Florida (11/24/23), vs. Nicholls (11/28/23)

3FGA: 1, three times

FT: – FTA: –

Rebounds: 7 vs. Nicholls (11/28/23) Assists: 2 vs. Nicholls (11/28/23) Turnovers: 2 vs. Nicholls (11/28/23) Blocks: 1 vs. John Brown (11/9/23) Steals: 1 vs. Nicholls (11/28/23) Minutes Played: 15 vs. Nicholls (11/28/23)

CAREER HIGHS

Points: — 21 at Kansas State (2/9/22) FG: — 9 at Kansas State (2/9/22) FGA: — 10, three times 3FG: — 2, three times

3FGA: — 5 vs. Oklahoma (2/8/23) **FT**: — 9 vs. Colorado State (1/2/19)

FTA: — 10 vs. Colorado State (1/2/19) Rebounds: — 13 vs. UAPB (12/4/21)

Assists: — 2, six times
Turnovers: — 4, four times

Blocks: — 4 at Oklahoma State (1/23/21)

Steals: - 2, 12 times

Minutes Played: - 40 vs. BYU (12/15/18)

MISCELLANEOUS

| | 23-24 | BU CAREER | BU RECORD |
|---------------------------|-------|------------------|-----------|
| Double-Figure Points: | _ | 19 | 17-2 |
| Double-Figure Rebounds: | _ | 9 | 7-2 |
| Double-Doubles: | _ | 4 | 3-1 |
| 20+ Points: | _ | 1 | 1-0 |
| 2+ Blocks: | _ | 5 | 5-0 |
| Led team in Points: | _ | 2 | 2-0 |
| Led team in Rebounds: | 1 | 26 | 21-5 |
| Led team in Blocks: | _ | 16 | 13-3 |
| Led team in Bench Points: | _ | 21 | 17-4 |

TCHAMWA TCHATCHOUA NOTEBOOK

- Sixth-year senior big man with tremendous athleticism, extremely coachable
- Made his career-first start at Baylor against Auburn (11/7/23)
- Lost 20 pounds this offseason to improve mobility
- Recorded his first double-double in over a year with 11 points and 12 rebounds at Kansas State (2/21/23)
- Scored in double-figures (11) for the first time since Feb. 9, 2022, against WVU (2/13/23).
- Made his return to the court 357 days after a devastating knee injury and scored 8 points on a career-high two threes vs. Tech (2/4/23)
- Suffered season-ending injury in win over Texas (2/12/22)
- Had a 4 1/2 hour surgery on 2/13 to repair multiple ligaments in left knee
- Had a second surgery to repair nerve damage in his knee on July 1st
- Honored as 2022 Big 12 Defensive Player of the Year and named to Big 12 All-Defensive Team
- Coaches refer to him as "Everyday Jon," because they know he's going to be the same energy-giving person every day
- Transferred to Baylor after playing one year at UNLY, sat out 2019-20 season and participated on BU practice squad
- Scored in double-figures off bench in 10 of final 20 games in 2021-22; did so in 7 of previous 65 collegiate games
- Has 19 career double-figure scoring games (18 at BU; Bears are 17-1), 11 career double-figure rebounding games (9 at BU)
- Had 11 points and 6 rebounds in 21 minutes of Final Four win vs. Houston (4/3/21), highest-scoring game since Dec. 29, 2020

0


N

5

- Played 31 games (11 starts) as freshman at UNLV, averaging 3.4 PPG, 3.5 RPG, 0.7 BPG in 13.3 MPG
- Recorded career-first double-double with 13 points and 12 rebounds in 16 minutes vs. Colorado State (1/2/19) while at UNLV
- Played 40 minutes in overtime win in first collegiate start vs. BYU (12/15/18) while at UNLV
- Born in Cameroon, moved to Australia and played at NBA Global Academy for final two high school seasons

| KANSAS CITY 1 1/2 vs. Oregon State 11/2 vs. Florida 11/2 NICHOLLS 11/2 NORTHWESTERN STATE 12/2 SETON HALL 12/2 vs. Michigan State 12/2 vs. Duke 12/2 | . 9 12 14 22 24 28 28 2 5 216 | * | 7 7 9 9 15 | 0/0 1/2 0/1 1/1 2/3 | 0/0 0/1 0/0 1/1 1/1 | 0/0 0/0 0/0 0/0 0/0 0/0 | 1-0-1 0-3-3 DNP 0-1-1 DNP 1-3-4 | 1 0 0 | 0 1 0 | 0 0 1 | 0 1 0 | 0 0 0 | : |
|--|--|---|------------------------|---------------------------------|---------------------------------|--|--|-------------|-------------|-------------|-------------|-------|---|
| GARDNER-WEBB 11 KANSAS CITY 11 vs. Oregon State 11 vs. Florida 11 NICHOLLS 11 NORTHWESTERN STATE 12 SETON HALL 12 vs. Michigan State 12 vs. Duke 12 | 112 114 122 124 128 12 15 116 120 122 | * | 9 | 0/1 | 0/0 | 0/0 | DNP 0-1-1 DNP 1-3-4 | 0 | 0 | 1 | 0 | 0 | : |
| KANSAS CITY 11 vs. Oregon State 11/ vs. Florida 11/ NICHOLLS 11/ NORTHWESTERN STATE 12/ SETON HALL 12/ vs. Michigan State 12/ vs. Duke 12/ | 114 122 124 128 12 15 16 120 | | 9 | 1/1 | 1/1 | 0/0 | 0-1-1 DNP 1-3-4 | 1 | 0 | - | | | |
| vs. Oregon State 11/vs. Florida 11/vs. Florida 11/vs. Florida 11/vs. Florida 11/vs. Florida 11/vs. Florida 12/vs. Florida 12/vs | 22 24 28 2 5 16 120 | | 9 | 1/1 | 1/1 | 0/0 | DNP 1-3-4 | 1 | 0 | - | | | |
| vs. Florida 11/NICHOLLS NICHOLLS 11/NICHOLLS NORTHWESTERN STATE 12/SETON HALL vs. Michigan State 12/vs. Duke 12/Vs. Duke 12/Vs. Duke | 24 28 2 5 16 20 | | | | | | 1-3-4 | | | 1 | 0 | n | |
| NICHOLLS 11/1 NORTHWESTERN STATE 12/2 SETON HALL 12/2 vs. Michigan State 12/2 vs. Duke 12/2 | 28 2 5 16 20 22 | | | | | | | | | 1 | Ω | Π | |
| NORTHWESTERN STATE 12, SETON HALL 12, vs. Michigan State 12, vs. Duke 12 | 2 5 16 20 22 | | 15 | 2/3 | 1/1 | n/n | | | | | • | • | |
| SETON HALL 12/ vs. Michigan State 12/ vs. Duke 12/ | 2/5 2/16 2/20 2/22 | | | | | 0/0 | 2-5-7 | 2 | 5 | 2 | 0 | 1 | ! |
| vs. Michigan State 12/ vs. Duke 12/ | 1/16 1/20 1/22 | | | | | | | | | | | | |
| vs. Duke 12 | /20 //22 | | | | | | | | | | | | |
| | 122 | | | | | | | | | | | | |
| MICCICCIDDI VALLEY 12 | | | | | | | | | | | | | |
| WIIOOIOOIFFI VALLET 12 | | | | | | | | | | | | | |
| CORNELL 1/2 | 2 | | | | | | | | | | | | |
| at Oklahoma State 1/6 | 6 | | | | | | | | | | | | |
| BYU 1/9 | 9 | | | | | | | | | | | | |
| CINCINNATI 1/1 | 13 | | | | | | | | | | | | |
| at Kansas State 1/1 | 16 | | | | | | | | | | | | |
| at Texas 1/2 | 20 | | | | | | | | | | | | |
| TCU 1/2 | 27 | | | | | | | | | | | | |
| at UCF 1/3 | 31 | | | | | | | | | | | | |
| IOWA STATE 2/3 | 3 | | | | | | | | | | | | |
| TEXAS TECH 2/6 | 6 | | | | | | | | | | | | |
| at Kansas 2/1 | 10 | | | | | | | | | | | | |
| OKLAHOMA 2/1 | 13 | | | | | | | | | | | | |
| at West Virginia 2/1 | 17 | | | | | | | | | | | | |
| at BYU 2/2 | 20 | | | | | | | | | | | | |
| HOUSTON 2/2 | 24 | | | | | | | | | | | | |
| at TCU 2/2 | 26 | | | | | | | | | | | | |
| KANSAS 3/2 | 2 | | | | | | | | | | | | |
| TEXAS 3/4 | 4 | | | | | | | | | | | | |
| at Texas Tech 3/9 | 9 | | | | | | | | | | | | |
| | | | | | | | | | | | | | |

| TCHAM | NA TCH | IATCH | OUA, Jon | athan | | | | | | | | | | | | | | | | |
|----------|----------|--------|-----------|---------|------|----------|------|---------|------|-----|------|------|-----|-------|----|----|-----|-----|-----|------|
| | | | | Field G | oals | 3-Poi | nt | F-Thro | ws | | Rebo | unds | | | | | | | Sco | ring |
| SEASON | TEAM | GP-GS | MIN/AVG | FG-FGA | FG% | 3FG-3FGA | 3FG% | FT-FTA | FT% | OFF | DEF | тот | AVG | PF-FO | Α | то | BLK | STL | PTS | AVG |
| 2018-19 | UNLV | 31-11 | 410/13.2 | 38-80 | .475 | 0-3 | .000 | 30-44 | .682 | 57 | 50 | 107 | 3.5 | 68-0 | 6 | 25 | 21 | 7 | 106 | 3.4 |
| 2020-21 | Baylor | 29-0 | 556/19.2 | 76-132 | .576 | 0-0 | .000 | 34-44 | .773 | 57 | 87 | 144 | 5.0 | 63-0 | 13 | 27 | 19 | 15 | 186 | 6.4 |
| 2021-22 | Baylor | 25-0 | 523/20.9 | 88-130 | .677 | 6-13 | .462 | 27-35 | .771 | 54 | 116 | 170 | 6.8 | 57-2 | 17 | 29 | 9 | 17 | 209 | 8.4 |
| 2022-23 | Baylor | 12-0 | 222/18.5 | 22-46 | .478 | 6-14 | .429 | 11-13 | .846 | 16 | 41 | 57 | 4.8 | 23-0 | 6 | 12 | 4 | 4 | 61 | 5.1 |
| 2023-24 | Baylor | 5-2 | 47/9.5 | 4-7 | .571 | 2-3 | .667 | 0-0 | .000 | 4 | 12 | 16 | 3.2 | 4-0 | 3 | 4 | 1 | 1 | 10 | 2.0 |
| TOTAL FO | R Baylor | 71-2 | 1348/19.0 | 190-315 | .603 | 14-30 | .467 | 72-92 | .783 | 131 | 256 | 387 | 5.5 | 147-2 | 39 | 72 | 33 | 37 | 466 | 6.6 |
| тот | AL | 102-13 | 1758/17.2 | 228-395 | .577 | 14-33 | .424 | 102-136 | .750 | 188 | 306 | 494 | 4.8 | 215-2 | 45 | 97 | 54 | 44 | 572 | 5.6 |



4 — JA'KOBE WALTER

G • 6-5 • 195 • FR. • HS MCKINNEY, TEXAS (LINK ACADEMY)

SEASON/CAREER HIGHS

Points: 28 vs. Auburn (11/7/23)

FG: 7 vs. Auburn (11/7/23), vs. Oregon State (11/22/23) FGA: 13 vs. Auburn (11/7/23), vs. Oregon State (11/22/23) 3FG: 4 vs. Auburn (11/7/23), vs. Oregon State (11/22/23)

3FGA: 8 vs. Oregon State (11/22/23) FT: 10 vs. Auburn (11/7/23) FTA: 10 vs. Auburn (11/7/23)

Rebounds: 8 vs. Gardner Webb (11/12/23) Assists: 3 vs. Oregon State (11/22/23) Turnovers: 2. three times

Blocks: 1 vs. Florida (11/24/23)
Steals: 4 vs. Oregon State (11/22/23)

Minutes Played: 33 vs. Auburn (11/7/23) vs. Gardner Webb (11/12/23)

| MISCELLANEOUS | | |
|---------------------------|---------|-----------|
| | 2023-24 | BU RECORD |
| Double-Figure Points: | 5 | 5-0 |
| 20+ Points: | 3 | 3-0 |
| 5+ Assists: | _ | _ |
| Led team in Points: | 3 | 3-0 |
| Led team in Rebounds: | 2 | 2-0 |
| Led team in Assists: | _ | _ |
| Led team in Bench Points: | _ | _ |

WALTER NOTEBOOK

- Highly-touted freshman from McKninney, Texas, by way of Link Academy in Branson, Mo.
- Named to the NIT Season Tip-Off All-Tournament Team after averaging 17.5 points, 5 rebounds and 2 steals in the event (11/24/23)
- Stuffed the stat sheet with 24 points, 5 rebounds, 3 assists and 4 steals in win over Oregon State (11/22/23)
- Named Big 12 Player of the Week on Nov. 13, becoming the first BU Freshman to win the award.
- scored a team-leading 14 points and pulled down a career-high 8 rebounds against Gardner-Webb (11/12/23)
- Set a program record for the most points by a freshman in his debut with 28, and became just the 4th freshman in Big 12 with at least 28 points in his debut, and the only one to do it against a power-conference opponent (11/7/23)
- Went 10-for-10 from the free throw line, making him the ninth different player in program history to shoot 1.000 percent from the line [minimum 10 attempts] (11/7/23)
- Sixth McDonald's All-American in program history
- Poured in 10 points of 4-of-6 shooting in 14 minutes for the West squad in the 2023 McDonald's All-American Game
- Baylor's third-straight Preseason Big 12 Freshman of the Year, following Keyonte George (2022) and Kendall Brown (2021)
- Preseason All-Big 12 Honorable Mention selection

2022 24 CAME DV CAME

- Jerry West Award (Top Shooting Guard) Preseason Top-20 selection
- ESPN's No. 17-rated player
- Led McKinney to its first-ever state championship game, where he scored a team-high 23 points against Duncanville
- 2021-22 Texas Association of Basketball Coaches All-State Team and the 6A All-State Tournament Team
- Averaged 23.3 points and 7.6 rebounds en route to 5-6A Offensive Player of the Year honors

| 2023-24 GAME- OPPONENT | DATE | GS | MIN | FG | 3FG | FT | OR-DR-TR | PF | Α | T | В | S | PTS |
|---------------------------|-------|----|-----|------|-----|-------|----------|----|---|---|---|---|-----|
| vs. Auburn | 11/7 | * | 33 | 7/13 | 4/6 | 10/10 | 3-3-6 | 2 | 0 | 2 | 0 | 0 | 28 |
| JOHN BROWN | 11/9 | * | 24 | 3/9 | 1/6 | 0/0 | 0-1-1 | 0 | 1 | 1 | 0 | 1 | 7 |
| GARDNER-WEBB | 11/12 | * | 33 | 4/11 | 0/4 | 6/9 | 2-6-8 | 0 | 0 | 2 | 0 | 2 | 14 |
| KANSAS CITY | 11/14 | * | 26 | 6/11 | 4/6 | 7 7 | 3-1-4 | 0 | 0 | 1 | 0 | 0 | 23 |
| vs. Oregon State | 11/22 | * | 30 | 7/13 | 4/8 | 6/6 | 2-3-5 | 2 | 3 | 0 | 0 | 4 | 24 |
| vs. Florida | 11/24 | * | 17 | 3/7 | 2/4 | 3/4 | 1-4-5 | 4 | 0 | 2 | 1 | 0 | 11 |
| NICHOLLS | 11/28 | * | 28 | 1/8 | 0/3 | 0/0 | 1-1-2 | 1 | 1 | 1 | 1 | 1 | 2 |
| NORTHWESTERN STATE | 12/2 | | | | | | | | | | | | |
| SETON HALL | 12/5 | | | | | | | | | | | | |
| vs. Michigan State | 12/16 | | | | | | | | | | | | |
| vs. Duke | 12/20 | | | | | | | | | | | | |
| MISSISSIPPI VALLEY | 12/22 | | | | | | | | | | | | |
| CORNELL | 1/2 | | | | | | | | | | | | |
| at Oklahoma State | 1/6 | | | | | | | | | | | | |
| BYU | 1/9 | | | | | | | | | | | | |
| CINCINNATI | 1/13 | | | | | | | | | | | | |
| at Kansas State | 1/16 | | | | | | | | | | | | |
| at Texas | 1/20 | | | | | | | | | | | | |
| TCU | 1/27 | | | | | | | | | | | | |
| at UCF | 1/31 | | | | | | | | | | | | |
| IOWA STATE | 2/3 | | | | | | | | | | | | |
| TEXAS TECH | 2/6 | | | | | | | | | | | | |
| at Kansas | 2/10 | | | | | | | | | | | | |
| OKLAHOMA | 2/13 | | | | | | | | | | | | |
| at West Virginia | 2/17 | | | | | | | | | | | | |
| at BYU | 2/20 | | | | | | | | | | | | |
| HOUSTON | 2/24 | | | | | | | | | | | | |
| at TCU | 2/26 | | | | | | | | | | | | |
| KANSAS | 3/2 | | | | | | | | | | | | |
| TEXAS | 3/4 | | | | | | | | | | | | |
| at Texas Tech | 3/9 | | | | | | | | | | | | |
| | | | | | | | | | | | | | |

| WALTER, Ja'kobe | | | | | | | | | | | | | | | | | | | | |
|-----------------|-------|-------|----------|---------|-------|----------|------|--------|------|-----|------|------|-----|-------|---|------|-----|-----|-----|------|
| | | | | Field G | ioals | 3-Poii | nt | F-Thr | ows | ı | Rebo | unds | 5 | | | | | | Sco | ring |
| SEASON T | EAM | GP-GS | MIN/AVG | FG-FGA | FG% | 3FG-3FGA | 3FG% | FT-FTA | FT% | OFF | DEF | тот | AVG | PF-FO | Α | TO I | BLK | STL | PTS | AVG |
| 2023-24 B | aylor | 7-7 | 192/27.4 | 31-72 | .431 | 15-38 | .395 | 32-36 | .889 | 12 | 18 | 30 | 4.3 | 9-0 | 5 | 9 | 1 | 8 | 109 | 15.6 |
| TOTAL | L | 7-7 | 192/27.4 | 31-72 | .431 | 15-38 | .395 | 32-36 | .889 | 12 | 18 | 30 | 4.3 | 9-0 | 5 | 9 | 1 | 8 | 109 | 15.6 |

2023-24 SEASON STATISTICS



2023-24 Baylor Men's Basketball Combined Team Statistics All games

Page 1/1 **as of Nov 29, 2023**

| Game Records | | | | | | | | | | | |
|----------------|---------|------|------|---------|--|--|--|--|--|--|--|
| Record | Overall | Home | Away | Neutral | | | | | | | |
| ALL GAMES | 7-0 | 4-0 | 0-0 | 3-0 | | | | | | | |
| CONFERENCE | 0-0 | 0-0 | 0-0 | 0-0 | | | | | | | |
| NON-CONFERENCE | 7-0 | 4-0 | 0-0 | 3-0 | | | | | | | |

| Score by Periods | | | | | | | | | | | |
|------------------|-----|-----|----|-----|--|--|--|--|--|--|--|
| Team | 1st | 2nd | ОТ | тот | | | | | | | |
| Baylor | 307 | 344 | 0 | 651 | | | | | | | |
| Opponents | 236 | 272 | 0 | 508 | | | | | | | |

| Tea | m Box Score | | | | | | | | | | | | | | | | | | | | | |
|-----|------------------------------|-------|--------|------|---------|------|----------|------|---------|------|-----|------|------|------|-----|----|-----|----|-----|-----|-----|------|
| NI. | Player | | | | Tota | I | 3-Poi | nt | F-Thre | w | | Rebo | unds | 5 | | | | | | | | |
| NO. | Player | GP-GS | MIN | AVG | FG-FGA | FG% | 3FG-3FGA | 3FG% | FT-FTA | FT% | OFF | DEF | тот | AVG | PF | DQ | Α | то | BLK | STL | PTS | AVG |
| 4 | WALTER, Ja'Kobe | 7-7 | 192:06 | 27.4 | 31-72 | .431 | 15-38 | .395 | 32-36 | .889 | 12 | 18 | 30 | 4.3 | 9 | 0 | 5 | 9 | 1 | 8 | 109 | 15.6 |
| 10 | DENNIS, RayJ | 7-7 | 196:27 | 28.1 | 42-75 | .560 | 6-16 | .375 | 7-9 | .778 | 2 | 25 | 27 | 3.9 | 16 | 0 | 46 | 25 | 1 | 12 | 97 | 13.9 |
| 13 | LOVE, Langston | 7-0 | 161:59 | 23.1 | 30-61 | .492 | 13-24 | .542 | 20-23 | .870 | 3 | 10 | 13 | 1.9 | 14 | 0 | 7 | 6 | 2 | 3 | 93 | 13.3 |
| 2 | NUNN, Jayden | 7-7 | 181:56 | 26.0 | 25-56 | .446 | 9-20 | .450 | 23-30 | .767 | 3 | 15 | 18 | 2.6 | 11 | 0 | 22 | 10 | 3 | 10 | 82 | 11.7 |
| 11 | BRIDGES, Jalen | 7-7 | 171:09 | 24.5 | 26-51 | .510 | 11-24 | .458 | 13-15 | .867 | 10 | 18 | 28 | 4.0 | 10 | 0 | 11 | 3 | 6 | 5 | 76 | 10.9 |
| 21 | MISSI, Yves | 7-5 | 127:50 | 18.3 | 23-39 | .590 | 0-0 | .000 | 18-35 | .514 | 20 | 21 | 41 | 5.9 | 16 | 0 | 2 | 5 | 15 | 7 | 64 | 9.1 |
| 15 | OJIANWUNA, Josh | 7-0 | 104:47 | 15.0 | 15-20 | .750 | 0-0 | .000 | 8-15 | .533 | 19 | 17 | 36 | 5.1 | 19 | 0 | 1 | 9 | 0 | 2 | 38 | 5.4 |
| 12 | GRIMES, Dantwan | 7-0 | 52:05 | 7.4 | 10-17 | .588 | 0-2 | .000 | 7-8 | .875 | 1 | 10 | 11 | 1.6 | 3 | 0 | 12 | 1 | 0 | 7 | 27 | 3.9 |
| 33 | LOHNER, Caleb | 7-0 | 98:48 | 14.1 | 10-18 | .556 | 2-3 | .667 | 3-4 | .750 | 10 | 13 | 23 | 3.3 | 4 | 0 | 6 | 2 | 2 | 2 | 25 | 3.6 |
| 1 | LITTLE, Miro | 7-0 | 59:55 | 8.6 | 7-13 | .538 | 2-6 | .333 | 8-11 | .727 | 2 | 9 | 11 | 1.6 | 7 | 0 | 4 | 5 | 0 | 0 | 24 | 3.4 |
| 23 | TCHAMWA TCHATCHOUA, Jonathan | 5-2 | 47:23 | 9.5 | 4-7 | .571 | 2-3 | .667 | 0-0 | .000 | 4 | 12 | 16 | 3.2 | 4 | 0 | 3 | 4 | 1 | 1 | 10 | 2.0 |
| 20 | SACKS, Austin | 3-0 | 05:35 | 1.9 | 2-4 | .500 | 2-4 | .500 | 0-0 | .000 | 1 | 0 | 1 | 0.3 | 0 | 0 | 0 | 3 | 0 | 0 | 6 | 2.0 |
| Tea | ım | | | | | | | | | | 12 | 11 | 23 | | | | | 3 | | | | |
| Tot | tal | 7 | 1400 | | 225-433 | .520 | 62-140 | .443 | 139-186 | .747 | 99 | 179 | 278 | 39.7 | 113 | 0 | 119 | 85 | 31 | 57 | 651 | 93.0 |
| Op | ponents | 7 | 1400 | | 188-439 | .428 | 45-151 | .298 | 87-115 | .757 | 81 | 133 | 214 | 30.6 | 157 | 4 | 91 | 95 | 34 | 41 | 508 | 72.6 |

Team Statistics

| | BAYLOR | OPP |
|------------------------|---------|---------|
| Scoring | 651 | 508 |
| Points per game | 93.0 | 72.6 |
| Scoring margin | +20.4 | - |
| Field goals-att | 225-433 | 188-439 |
| Field goal pct | .520 | .428 |
| 3 point fg-att | 62-140 | 45-151 |
| 3-point FG pct | .443 | .298 |
| 3-pt FG made per game | 8.9 | 6.4 |
| Free throws-att | 139-186 | 87-115 |
| Free throw pct | .747 | .757 |
| F-Throws made per game | 19.9 | 12.4 |
| Rebounds | 278 | 214 |
| Rebounds per game | 39.7 | 30.6 |
| Rebounding margin | +9.1 | - |
| Assists | 119 | 91 |
| Assists per game | 17.0 | 13.0 |
| Turnovers | 85 | 95 |
| Turnovers per game | 12.1 | 13.6 |
| Turnover margin | +1.4 | - |
| Assist/turnover ratio | 1.4 | 1.0 |
| Steals | 57 | 41 |
| Steals per game | 8.1 | 5.9 |
| Blocks | 31 | 34 |
| Blocks per game | 4.4 | 4.9 |
| Winning streak | 7 | - |
| Home win streak | 4 | - |
| Attendance | 32520 | 0 |
| Home games-Avg/Game | 4-8130 | 0-0 |
| Neutral site-Avg/Game | - | 3-2174 |

Team Results

| Date | Opponent | | Score | Att. |
|------------|---------------|---|--------|------|
| 11/07/2023 | vs Auburn | W | 88-82 | 3028 |
| 11/09/2023 | John Brown | W | 96-70 | 9414 |
| 11/12/2023 | Gardner-Webb | w | 77-62 | 8037 |
| 11/14/2023 | Kansas City | W | 99-61 | 7903 |
| 11/22/2023 | vs Oregon St. | w | 88-72 | 1873 |
| 11/24/2023 | vs Florida | w | 95-91 | 1620 |
| 11/28/2023 | Nicholls | w | 108-70 | 7166 |
| | | | | |

2023-24 CATEGORY LEADERS



2023-24 Baylor Men's Basketball Category Leaders All games

Page 1/2 as of Nov 29, 2023

Points

| ## | Player | G | Pts | Pts/G |
|----|------------------------------|---|-----|-------|
| 4 | Walter, Ja'Kobe | 7 | 109 | 15.6 |
| 10 | Dennis, RayJ | 7 | 97 | 13.9 |
| 13 | Love, Langston | 7 | 93 | 13.3 |
| 2 | Nunn, Jayden | 7 | 82 | 11.7 |
| 11 | Bridges, Jalen | 7 | 76 | 10.9 |
| 21 | Missi, Yves | 7 | 64 | 9.1 |
| 15 | Ojianwuna, Josh | 7 | 38 | 5.4 |
| 12 | Grimes, Dantwan | 7 | 27 | 3.9 |
| 33 | Lohner, Caleb | 7 | 25 | 3.6 |
| 1 | Little, Miro | 7 | 24 | 3.4 |
| 23 | Tchamwa Tchatchoua, Jonathan | 5 | 10 | 2.0 |
| 20 | Sacks, Austin | 3 | 6 | 2.0 |

Field Goal Percentage

| riei | u doar Fercentage | leid Goal Fercentage | | | | | | | |
|------|------------------------------|----------------------|-----|------|--|--|--|--|--|
| ## | Player | FG | Att | Pct | | | | | |
| 15 | Ojianwuna, Josh | 15 | 20 | .750 | | | | | |
| 21 | Missi, Yves | 23 | 39 | .590 | | | | | |
| 12 | Grimes, Dantwan | 10 | 17 | .588 | | | | | |
| 23 | Tchamwa Tchatchoua, Jonathan | 4 | 7 | .571 | | | | | |
| 10 | Dennis, RayJ | 42 | 75 | .560 | | | | | |
| 33 | Lohner, Caleb | 10 | 18 | .556 | | | | | |
| 1 | Little, Miro | 7 | 13 | .538 | | | | | |
| 11 | Bridges, Jalen | 26 | 51 | .510 | | | | | |
| 20 | Sacks, Austin | 2 | 4 | .500 | | | | | |
| 13 | Love, Langston | 30 | 61 | .492 | | | | | |
| 2 | Nunn, Jayden | 25 | 56 | .446 | | | | | |
| 4 | Walter, Ja'Kobe | 31 | 72 | .431 | | | | | |

3-Point FG Percentage

| <u> </u> | -i onici o i ercentage | | | | | | | | |
|----------|------------------------------|-----|-----|------|--|--|--|--|--|
| ## | Player | 3FG | Att | Pct | | | | | |
| 33 | Lohner, Caleb | 2 | 3 | .667 | | | | | |
| 23 | Tchamwa Tchatchoua, Jonathan | 2 | 3 | .667 | | | | | |
| 13 | Love, Langston | 13 | 24 | .542 | | | | | |
| 20 | Sacks, Austin | 2 | 4 | .500 | | | | | |
| 11 | Bridges, Jalen | 11 | 24 | .458 | | | | | |
| 2 | Nunn, Jayden | 9 | 20 | .450 | | | | | |
| 4 | Walter, Ja'Kobe | 15 | 38 | .395 | | | | | |
| 10 | Dennis, RayJ | 6 | 16 | .375 | | | | | |
| 1 | Little, Miro | 2 | 6 | .333 | | | | | |

Free Throw Percentage

| | ice imon i cicentage | | | | | | | | |
|----|----------------------|------|-----|------|--|--|--|--|--|
| ## | Player | Made | Att | Pct | | | | | |
| 4 | Walter, Ja'Kobe | 32 | 36 | .889 | | | | | |
| 12 | Grimes, Dantwan | 7 | 8 | .875 | | | | | |
| 13 | Love, Langston | 20 | 23 | .870 | | | | | |
| 11 | Bridges, Jalen | 13 | 15 | .867 | | | | | |
| 10 | Dennis, RayJ | 7 | 9 | .778 | | | | | |
| 2 | Nunn, Jayden | 23 | 30 | .767 | | | | | |
| 33 | Lohner, Caleb | 3 | 4 | .750 | | | | | |
| 1 | Little, Miro | 8 | 11 | .727 | | | | | |
| 15 | Ojianwuna, Josh | 8 | 15 | .533 | | | | | |
| 21 | Missi, Yves | 18 | 35 | .514 | | | | | |

Scoring Average

| ## | Player | G | Pts | Pts/G |
|----|------------------------------|---|-----|-------|
| 4 | Walter, Ja'Kobe | 7 | 109 | 15.6 |
| 10 | Dennis, RayJ | 7 | 97 | 13.9 |
| 13 | Love, Langston | 7 | 93 | 13.3 |
| 2 | Nunn, Jayden | 7 | 82 | 11.7 |
| 11 | Bridges, Jalen | 7 | 76 | 10.9 |
| 21 | Missi, Yves | 7 | 64 | 9.1 |
| 15 | Ojianwuna, Josh | 7 | 38 | 5.4 |
| 12 | Grimes, Dantwan | 7 | 27 | 3.9 |
| 33 | Lohner, Caleb | 7 | 25 | 3.6 |
| 1 | Little, Miro | 7 | 24 | 3.4 |
| 23 | Tchamwa Tchatchoua, Jonathan | 5 | 10 | 2.0 |
| 20 | Sacks, Austin | 3 | 6 | 2.0 |

Field Goal Attempts

| ## | Player | G | Att | Att/G |
|----|-----------------|---|-----|-------|
| 10 | Dennis, RayJ | 7 | 75 | 10.7 |
| 4 | Walter, Ja'Kobe | 7 | 72 | 10.3 |
| 13 | Love, Langston | 7 | 61 | 8.7 |
| 2 | Nunn, Jayden | 7 | 56 | 8.0 |
| 11 | Bridges, Jalen | 7 | 51 | 7.3 |

Field Goals Made

| ## | Player | G | Made | Made/G |
|----|-----------------|---|------|--------|
| 10 | Dennis, RayJ | 7 | 42 | 6.0 |
| 4 | Walter, Ja'Kobe | 7 | 31 | 4.4 |
| 13 | Love, Langston | 7 | 30 | 4.3 |
| 11 | Bridges, Jalen | 7 | 26 | 3.7 |
| 2 | Nunn, Jayden | 7 | 25 | 3.6 |

3-Point FG Attempts

| ## | Player | G | Att | Att/G |
|----|-----------------|---|-----|-------|
| 4 | Walter, Ja'Kobe | 7 | 38 | 5.4 |
| 13 | Love, Langston | 7 | 24 | 3.4 |
| 11 | Bridges, Jalen | 7 | 24 | 3.4 |
| 2 | Nunn, Jayden | 7 | 20 | 2.9 |
| 10 | Dennis, RayJ | 7 | 16 | 2.3 |

3-Point FG Made

| ## | Player | G | Made | Made/G |
|----|-----------------|---|------|--------|
| 4 | Walter, Ja'Kobe | 7 | 15 | 2.1 |
| 13 | Love, Langston | 7 | 13 | 1.9 |
| 11 | Bridges, Jalen | 7 | 11 | 1.6 |
| 2 | Nunn, Jayden | 7 | 9 | 1.3 |
| 10 | Dennis, RayJ | 7 | 6 | 0.9 |

Free Throw Attempts

| ## | Player | G | Att | Att/G |
|----|-----------------|---|-----|-------|
| 4 | Walter, Ja'Kobe | 7 | 36 | 5.1 |
| 21 | Missi, Yves | 7 | 35 | 5.0 |
| 2 | Nunn, Jayden | 7 | 30 | 4.3 |
| 13 | Love, Langston | 7 | 23 | 3.3 |
| 11 | Bridges, Jalen | 7 | 15 | 2.1 |

Free Throws Made

| 116 | i illi ows Made | | | |
|-----|-----------------|---|------|--------|
| ## | Player | G | Made | Made/G |
| 4 | Walter, Ja'Kobe | 7 | 32 | 4.6 |
| 2 | Nunn, Jayden | 7 | 23 | 3.3 |
| 13 | Love, Langston | 7 | 20 | 2.9 |
| 21 | Missi, Yves | 7 | 18 | 2.6 |
| 11 | Bridges, Jalen | 7 | 13 | 1.9 |

THE LAST TIME ...

Had 10 Assists ...

Had 6 Steals

| THE EAST TIME | |
|--|--|
| THE LAST TIME A BAYLOR TEAM | |
| Shot 65 pct from floor | 66.1 (41-62) vs. Texas Southern (12/14/17) |
| | 60.8 (31-51) vs. PVAMU (11/12/18) |
| | 29.6 (21-71) at Kansas (2/5/22) |
| | 70.6 (12-17) vs. Central Arkansas (11/10/17) |
| | 62.5 (15-24) vs. Texas Tech (3/7/21) |
| Shot less than 15 pct from 3FG | |
| Shot less than 10 pct from 3FG | |
| Made 15 3-point field goals | 15 vs. Norfolk State (11/11/22) |
| Failed to make a 3FG | 0-9 vs. Gardner-Webb (11/12/23) |
| Shot 95 pct from FT line | |
| Shot 90 pct from FT line | 92.3 (12-13) vs. Iowa State (3/9/23) |
| Shot less than 40 pct from FT line | 37.5 (6-16) at Kansas (2/27/21) |
| Had 60 Rebounds | 60 vs. Huston-Tillotson (1/21/15) |
| Had 55 Rebounds | 58 vs. Savannah State (12/17/17) |
| Had 50 Rebounds | 53 vs. Mississippi Valley (11/7/22) |
| Had 25 Offensive Rebounds | 26 vs. Kansas (1/12/19) |
| Had 20 Offensive Rebounds | 21 vs. John Brown (11/9/23) |
| Had 40 Defensive Rebounds | 43 vs. Savannah State (12/17/17) |
| Had 30 Assists | |
| Had 25 Assists | 25 vs. Nicholls (11/28/23) |
| Had 25 Turnovers | |
| Had 20 Turnovers | |
| Had fewer than 7 Turnovers | 6 vs. Oklahoma (3/10/22) |
| Had fewer than 6 Turnovers | 4 vs. Wisconsin (3/21/21) |
| Had fewer than 4 Turnovers | 3 at Texas Tech (1/17/23) |
| Had O Live-Ball Turnovers | vs. Wisconsin (3/21/21) |
| Had 17 Steals | 21 vs. Central Arkansas (11/17/21) |
| Had 15 Steals | |
| Had 12 Blocked Shots | 12 vs. Louisiana-Lafayette (11/28/20) |
| Had 10 Blocked Shots | 10 vs. TCU (2/2/19) |
| Had no Blocked Shots | at No.5 Kansas (2/18/23) |
| Had two 20-point scorers | layJ Dennis (24), Jalen Bridges (23) vs. Florida (11/24/23) |
| Had two 25-point scorers Jo Lual-Acuil Jr | . (31), Manu Lecomte (25) vs. Savannah State (12/17/17) |
| | vs. Long Beach State (3/20/13) |
| Had six double-figure scorers | vs. No. 8 Texas (2/25/23) |
| | vs. Texas (2/12/22) |
| Had all five starters score 15+ points | vs. Central Arkansas (11/10/17) |
| Had three reserves score in double figures | vs. UAPB (12/4/21) |
| | vs. Texas A&M (3/5/08) |
| Had no starters score in double figures | at Kansas State (3/3/18) |
| Had four players score 15+ points | vs. Louisiana-Lafayette (11/28/20) |
| | vs. Central Arkansas (11/10/17) |
| | vs. Savannah State (12/17/17) |
| | vs. Savannah State (12/17/17) |
| | r (21p/11a), Jeremy Sochan (16p/11r) vs. NWST (12/28/21) |
| | Sochan (12), J. Tchamwa Tchatchoua (10) vs. UCA (11/17/21) |
| | |
| | |
| | |
| | vs. Nicholls (11/28/23) 61 vs. Mississippi Valley (11/7/22) |
| • • | |
| | |
| | |
| | |
| | vs. Nicholls (11/28/23) orth Carolina, trailed 67-42, forced OT at 80-80 (3/19/22) |
| | vs. Louisville, trailed 32-10, won 66-63 (11/25/16) |
| | |
| | to win vs. Texas, trailed 55-36, won 84-83 (2/27/19) |
| | vs. Iowa State, trailed 32-15, won 77-72 (2/23/21) |
| | vs. Louisville, trailed 39-24, won 66-63 (11/25/16) |
| | vs. Texas, trailed 40-29, won 84-83 (2/27/19) |
| | omevs. WVU, trailed 41-31, won 81-77 (1/31/22) the roadat TCU, trailed 56-46, won 72-68 (2/11/23) |
| • | |
| - | |
| | |
| - | |
| - | |
| | 93-97 at SMU (1/9/88) |
| - | |
| | |
| _ | |
| THE LAST TIME AN OPPOSING PLAY | |
| | Brandon Clarke (36) vs. Gonzaga (3/23/19) |
| Scored 30 Points | |
| | Jamahl Mosley (20) vs. Colorado [Kansas City] (3/8/01) |
| | |
| Had 10 Acciete | Marquie Nowell (14) ve. K. State (1/7/23) |

.......Marquis Nowell (14) vs. K-State (1/7/23)

THE LAST TIME A BAYLOR PLAYER.

| THE LAST TIME A BAYLUK PLAYEK | |
|--|---|
| Recorded a Triple-Double (Pts/Reb/Ast) | Kenny Chery (20/10/12) vs. Kansas State (2/15/14) |
| Recorded a Triple-Double (Pts/Reb/Blk) | Ekpe Udoh (18/17/10) vs. Morgan State (1/6/10) |
| | King McClure (12p/10r) vs. George Mason (11/24/18) |
| Scored 40 Points | Makai Mason (40) vs. TCU (2/2/19) |
| | LJ Cryer (30) vs. Creighton (3/19/23) |
| Scored 30 Points in a Road Game | Keyonte George (32) at WVU (1/11/23) |
| | King McClure (20) at Oklahoma State (1/14/19) |
| | RayJ Dennis (22) vs. Florida (11/24/23) |
| | Nuni Omot (30) at Kansas State (3/3/18) |
| | Terry Maston (26) vs. Mississippi State (3/18/18) |
| | Langston Love (23) vs. Nicholls (11/28/23) |
| | LJ Cryer (5-7) vs. Kansas (1/23/23) |
| • | King McClure (6-7) 1st half at Oklahoma State (1/14/19) |
| | Langston Love (5-6) vs. Nicholls (11/28/23) |
| • | MaCio Teague (7-8) vs. Texas Tech (3/7/21) |
| | Jo Lual-Acuil Jr. (20) vs. Savannah State (12/17/17) |
| | Mark Vital (15) vs. Oklahoma State (3/12/21) |
| | Mark Vital (8) vs. Gonzaga (4/5/21) |
| | |
| | Johnathan Motley (14 in 2nd half) vs. Texas (1/17/17) |
| | Mark Vital (11 in 2nd half) vs. Oklahoma State (3/12/21) |
| | Jared Butler (13) at Kansas State (12/19/20) |
| | |
| | Dale Bonner (12) vs. McNeese (11/23/22) |
| | Flagler (11 AST/O TO) vs. Northwestern State (12/28/21) |
| | Freddie Gillespie (6) vs. TCU (2/1/20) |
| | Jo Lual-Acuil Jr. (7) vs. Oklahoma (2/21/17) |
| | RayJ Dennis (6) vs. John Brown (11/12/23) |
| | Lester Medford (7) vs. Savannah State (11/23/15) |
| • | Adam Flagler (41) vs. North Carolina (3/19/22) |
| | ual-Acuil Jr. (48) & Manu Lecomte (46) at Texas (2/12/18) |
| | ames Akinjo (2FG) at Oklahoma State, 66-64 0T (2/21/22) |
| | s Jo Lual-Acuil Jr. (Dunk) at Texas, 74-73 20T (2/12/18) |
| | Lester Medford (3FG) at Texas Tech, 63-60 (1/16/16) |
| Made a Game-Winning FT in Final 10 Seconds | Mario Kegler vs. Texas, 84-83 <i>0T</i> (2/29/19) |
| | |

THE LAST TIME A BAYLOR OPPONENT...

| Scored 100 Points | 102 at Kansas (1/2/16) |
|---|--|
| Scored 90 Points | |
| Scored Fewer than 50 Points at Home | |
| Scored Fewer than 50 Points on the Road | |
| Scored Fewer than 40 Points | |
| Shot 65 pct from floor | |
| Shot 60 pct from floor | 62.0 (31-50) vs. Oklahoma (1/23/16) |
| Shot less than 25 pct from floor | |
| Shot 55 pct from 3FG | 64.3 (9-14) vs. Virginia (11/18/22) |
| Shot less than 15 pct from 3FG | |
| Made 15 3-point field goals | 15 vs. Texas (2/27/19) |
| Shot 95 pct from FT line (min. 10 FTs) | |
| Shot less than 40 pct from FT line | |
| Had 50 Rebounds | |
| Had fewer than 20 Rebounds | |
| Had 20 Offensive Rebounds | 21 vs. Iowa State (3/9/23) |
| Had 25 Assists | 29 vs. Oklahoma (1/23/16) |
| Had 25 Turnovers | |
| Had fewer than 5 Turnovers | 4 at Kansas (2/18/23) |
| Had 13 Steals | |
| Had O Steals | vs. Wisconsin (3/21/21) |
| Had 12+ Blocked Shots | 13 vs. West Virginia (2/20/18) |
| Had 10+ Blocked Shots | 10 at Kansas (1/11/20) |
| Had no Blocked Shots | |
| Had two 20-point scorers Gradey Dick | (24), Jalen Wilson (23) vs. Kansas (1/23/23) |
| Had three 20-point scorers Abdel Nader (26), Georges Niang (2 | |
| Had five double-figure scorers | vs. Oklahoma (3/10/22) |
| Had four 15+ point scorers | |
| Had no double-figure scorers | |
| Had two double-figure rebounders David McCormack (1 | |
| Scored 50-plus points in 1st half | |
| Scored 50-plus points in 2nd half | |
| Scored 20 points or fewer in 1st half at home | |
| Scored 20 points or fewer in 1st half on road | |
| Scored 20 points or fewer in 2nd half | |
| Failed to make a 3FG | vs. Oklahoma, 0-12 (2/25/12) |
| | |

2023-24 TEAM SUPERLATIVES



2023-24 Baylor Men's Basketball Team High/Low Analysis All games

Page 1/4 as of Nov 29, 2023

Baylor - Game Highs

| Baylor - Game Highs | | | |
|-----------------------|------|---------|--------------------------------|
| POINTS | 108 | | Nicholls (11/28/2023) |
| | 99 | | Kansas City (11/14/2023) |
| | 96 | | John Brown (11/09/2023) |
| | 95 | | vs Florida (N) (11/24/2023) |
| | 88 | | vs Oregon St. (N) (11/22/2023) |
| | 88 | | vs Auburn (N) (11/07/2023) |
| FIELD GOALS MADE | 41 | | John Brown (11/09/2023) |
| | 38 | | Nicholls (11/28/2023) |
| FIELD GOAL ATTEMPTS | 73 | | John Brown (11/09/2023) |
| | 67 | | Nicholls (11/28/2023) |
| FIELD GOAL PERCENTAGE | .574 | (31-54) | Kansas City (11/14/2023) |
| | .567 | (38-67) | Nicholls (11/28/2023) |
| 3 PT FG MADE | 14 | | Nicholls (11/28/2023) |
| | 14 | | vs Florida (N) (11/24/2023) |
| 3 PT FG ATTEMPTS | 25 | | vs Florida (N) (11/24/2023) |
| | 23 | | Nicholls (11/28/2023) |
| | 23 | | Kansas City (11/14/2023) |
| | 23 | | John Brown (11/09/2023) |
| 3 PT FG PERCENTAGE | .609 | (14-23) | Nicholls (11/28/2023) |
| | .565 | (13-23) | Kansas City (11/14/2023) |
| FREE THROWS MADE | 27 | | vs Auburn (N) (11/07/2023) |
| | 25 | | Gardner-Webb (11/12/2023) |
| FREE THROW ATTEMPTS | 34 | | vs Auburn (N) (11/07/2023) |
| | 32 | | Gardner-Webb (11/12/2023) |
| FREE THROW PERCENTAGE | .840 | (21-25) | vs Florida (N) (11/24/2023) |
| | .794 | (27-34) | vs Auburn (N) (11/07/2023) |
| REBOUNDS | 47 | | Gardner-Webb (11/12/2023) |
| | 46 | | Nicholls (11/28/2023) |
| ASSISTS | 25 | | Nicholls (11/28/2023) |
| | 20 | | vs Florida (N) (11/24/2023) |
| | 20 | | vs Oregon St. (N) (11/22/2023) |
| | 20 | | John Brown (11/09/2023) |
| STEALS | 18 | | John Brown (11/09/2023) |
| | 10 | | vs Auburn (N) (11/07/2023) |
| BLOCKED SHOTS | 7 | | Gardner-Webb (11/12/2023) |
| | 6 | | John Brown (11/09/2023) |
| TURNOVERS | 15 | | vs Auburn (N) (11/07/2023) |
| | 14 | | vs Florida (N) (11/24/2023) |
| | 14 | | Gardner-Webb (11/12/2023) |
| FOULS | 22 | | vs Auburn (N) (11/07/2023) |
| | 21 | | vs Florida (N) (11/24/2023) |

2023-24 TEAM SUPERLATIVES



2023-24 Baylor Men's Basketball Team High/Low Analysis All games

Page 3/4 as of Nov 29, 2023

Baylor - Game Lows

| Baylor - Gaine Lows | | | |
|-----------------------|------|---------|--------------------------------|
| POINTS | 77 | | Gardner-Webb (11/12/2023) |
| | 88 | | vs Oregon St. (N) (11/22/2023) |
| | 88 | | vs Auburn (N) (11/07/2023) |
| | 95 | | vs Florida (N) (11/24/2023) |
| | 96 | | John Brown (11/09/2023) |
| FIELD GOALS MADE | 26 | | Gardner-Webb (11/12/2023) |
| | 26 | | vs Auburn (N) (11/07/2023) |
| FIELD GOAL ATTEMPTS | 54 | | Kansas City (11/14/2023) |
| | 58 | | vs Florida (N) (11/24/2023) |
| | 58 | | Gardner-Webb (11/12/2023) |
| FIELD GOAL PERCENTAGE | .433 | (26-60) | |
| | .448 | (26-58) | Gardner-Webb (11/12/2023) |
| 3 PT FG MADE | 0 | | Gardner-Webb (11/12/2023) |
| | 5 | | John Brown (11/09/2023) |
| 3 PT FG ATTEMPTS | 9 | | Gardner-Webb (11/12/2023) |
| | 18 | | vs Oregon St. (N) (11/22/2023) |
| 3 PT FG PERCENTAGE | .000 | (0-9) | Gardner-Webb (11/12/2023) |
| | .217 | (5-23) | John Brown (11/09/2023) |
| FREE THROWS MADE | 9 | | John Brown (11/09/2023) |
| | 15 | | vs Oregon St. (N) (11/22/2023) |
| FREE THROW ATTEMPTS | 16 | | John Brown (11/09/2023) |
| | 23 | | Nicholls (11/28/2023) |
| FREE THROW PERCENTAGE | .563 | ` ′ | John Brown (11/09/2023) |
| | .600 | (15-25) | vs Oregon St. (N) (11/22/2023) |
| REBOUNDS | 33 | | vs Florida (N) (11/24/2023) |
| | 34 | | vs Oregon St. (N) (11/22/2023) |
| ASSISTS | 7 | | Gardner-Webb (11/12/2023) |
| | 10 | | vs Auburn (N) (11/07/2023) |
| STEALS | 3 | | Kansas City (11/14/2023) |
| | 5 | | Nicholls (11/28/2023) |
| BLOCKED SHOTS | 3 | | Nicholls (11/28/2023) |
| | 3 | | vs Oregon St. (N) (11/22/2023) |
| TURNOVERS | 7 | | vs Oregon St. (N) (11/22/2023) |
| | 9 | | Nicholls (11/28/2023) |
| FOULS | 8 | | John Brown (11/09/2023) |
| | 11 | | Nicholls (11/28/2023) |

2023-24 OPPONENT SUPERLATIVES



2023-24 Baylor Men's Basketball Team High/Low Analysis All games

Page 2/4 **as of Nov 29, 2023**

Opponent - Game Highs

| Opponent - Game Highs | | | |
|-----------------------|-------|---------|--------------------------------|
| POINTS | 91 | | vs Florida (N) (11/24/2023) |
| | 82 | | vs Auburn (N) (11/07/2023) |
| | 72 | | vs Oregon St. (N) (11/22/2023) |
| | 70 | | Nicholls (11/28/2023) |
| | 70 | | John Brown (11/09/2023) |
| FIELD GOALS MADE | 31 | | vs Florida (N) (11/24/2023) |
| | 29 | | John Brown (11/09/2023) |
| FIELD GOAL ATTEMPTS | 69 | | vs Florida (N) (11/24/2023) |
| | 67 | | Gardner-Webb (11/12/2023) |
| FIELD GOAL PERCENTAGE | .491 | (26-53) | vs Oregon St. (N) (11/22/2023) |
| | .468 | (29-62) | John Brown (11/09/2023) |
| 3 PT FG MADE | 10 | | John Brown (11/09/2023) |
| | 9 | | vs Auburn (N) (11/07/2023) |
| 3 PT FG ATTEMPTS | 26 | | vs Florida (N) (11/24/2023) |
| | 26 | | John Brown (11/09/2023) |
| 3 PT FG PERCENTAGE | .474 | (9-19) | vs Auburn (N) (11/07/2023) |
| | .385 | (10-26) | John Brown (11/09/2023) |
| FREE THROWS MADE | 21 | | vs Florida (N) (11/24/2023) |
| | 17 | | vs Auburn (N) (11/07/2023) |
| FREE THROW ATTEMPTS | 27 | | vs Florida (N) (11/24/2023) |
| | 25 | | vs Auburn (N) (11/07/2023) |
| FREE THROW PERCENTAGE | 1.000 | (2-2) | John Brown (11/09/2023) |
| | .933 | (14-15) | Nicholls (11/28/2023) |
| REBOUNDS | 38 | | vs Florida (N) (11/24/2023) |
| | 38 | | vs Auburn (N) (11/07/2023) |
| ASSISTS | 18 | | vs Auburn (N) (11/07/2023) |
| | 17 | | vs Florida (N) (11/24/2023) |
| STEALS | 9 | | vs Florida (N) (11/24/2023) |
| | 8 | | Kansas City (11/14/2023) |
| BLOCKED SHOTS | 10 | | vs Auburn (N) (11/07/2023) |
| | 6 | | vs Florida (N) (11/24/2023) |
| TURNOVERS | 20 | | John Brown (11/09/2023) |
| | 15 | | vs Auburn (N) (11/07/2023) |
| FOULS | 32 | | vs Auburn (N) (11/07/2023) |
| | 25 | | Kansas City (11/14/2023) |

2023-24 OPPONENT SUPERLATIVES



2023-24 Baylor Men's Basketball Team High/Low Analysis All games

Page 4/4 as of Nov 29, 2023

Opponent - Game Lows

| Opponent - Game Lows | | | |
|-----------------------|------|---------|--------------------------------|
| POINTS | 61 | | Kansas City (11/14/2023) |
| | 62 | | Gardner-Webb (11/12/2023) |
| | 70 | | Nicholls (11/28/2023) |
| | 70 | | John Brown (11/09/2023) |
| | 72 | | vs Oregon St. (N) (11/22/2023) |
| FIELD GOALS MADE | 24 | | Nicholls (11/28/2023) |
| | 25 | | Kansas City (11/14/2023) |
| | 25 | | Gardner-Webb (11/12/2023) |
| FIELD GOAL ATTEMPTS | 53 | | vs Oregon St. (N) (11/22/2023) |
| | 61 | | Kansas City (11/14/2023) |
| FIELD GOAL PERCENTAGE | .373 | (25-67) | Gardner-Webb (11/12/2023) |
| | .375 | (24-64) | Nicholls (11/28/2023) |
| 3 PT FG MADE | 2 | | Gardner-Webb (11/12/2023) |
| | 4 | | vs Oregon St. (N) (11/22/2023) |
| | 4 | | Kansas City (11/14/2023) |
| 3 PT FG ATTEMPTS | 15 | | vs Oregon St. (N) (11/22/2023) |
| | 17 | | Gardner-Webb (11/12/2023) |
| 3 PT FG PERCENTAGE | .118 | (2-17) | Gardner-Webb (11/12/2023) |
| | .174 | (4-23) | Kansas City (11/14/2023) |
| FREE THROWS MADE | 2 | | John Brown (11/09/2023) |
| | 7 | | Kansas City (11/14/2023) |
| FREE THROW ATTEMPTS | 2 | | John Brown (11/09/2023) |
| | 10 | | Kansas City (11/14/2023) |
| FREE THROW PERCENTAGE | .667 | (10-15) | Gardner-Webb (11/12/2023) |
| | .680 | (17-25) | vs Auburn (N) (11/07/2023) |
| REBOUNDS | 24 | | John Brown (11/09/2023) |
| | 27 | | Nicholls (11/28/2023) |
| ASSISTS | 7 | | Nicholls (11/28/2023) |
| | 10 | | Kansas City (11/14/2023) |
| | 10 | | Gardner-Webb (11/12/2023) |
| STEALS | 2 | | vs Oregon St. (N) (11/22/2023) |
| | 4 | | Nicholls (11/28/2023) |
| BLOCKED SHOTS | 3 | | Nicholls (11/28/2023) |
| | 3 | | Gardner-Webb (11/12/2023) |
| | 3 | | John Brown (11/09/2023) |
| TURNOVERS | 9 | | Nicholls (11/28/2023) |
| | 12 | | vs Florida (N) (11/24/2023) |
| | 12 | | Gardner-Webb (11/12/2023) |
| FOULS | 16 | | John Brown (11/09/2023) |
| | 17 | | Nicholls (11/28/2023) |



2023-24 BAYLOR INDIVIDUAL SUPERLATIVES



2023-24 Baylor Men's Basketball Player Highs Analysis All games

Page 1/4 as of Nov 29, 2023

Baylor - Individual Game Highs

| Baylor - Individual Game Highs | | | |
|------------------------------------|-------|---------|---|
| POINTS | 28 | | Ja'Kobe Walter vs Auburn (N) (11/07/2023) |
| | 25 | | Jayden Nunn vs Kansas City (11/14/2023) |
| | 24 | | RayJ Dennis vs Florida (N) (11/24/2023) |
| | 24 | | Ja'Kobe Walter vs Oregon St. (N) (11/22/2023) |
| | 23 | | Langston Love vs Nicholls (11/28/2023) |
| | 23 | | Jalen Bridges vs Florida (N) (11/24/2023) |
| | 23 | | Ja'Kobe Walter vs Kansas City (11/14/2023) |
| FIELD GOALS MADE | 10 | | RayJ Dennis vs Florida (N) (11/24/2023) |
| | 8 | | Langston Love vs Nicholls (11/28/2023) |
| | 8 | | Jayden Nunn vs Kansas City (11/14/2023) |
| | 8 | | RayJ Dennis vs John Brown (11/09/2023) |
| | 8 | | Langston Love vs John Brown (11/09/2023) |
| FIELD GOAL ATTEMPTS | 17 | | RayJ Dennis vs Florida (N) (11/24/2023) |
| | 14 | | Langston Love vs John Brown (11/09/2023) |
| FIELD GOAL PERCENTAGE (min 5 made) | .889 | (8-9) | Jayden Nunn vs Kansas City (11/14/2023) |
| | .833 | (5-6) | Caleb Lohner vs Nicholls (11/28/2023) |
| 3 PT FG MADE | 5 | | Langston Love vs Nicholls (11/28/2023) |
| | 5 | | Jalen Bridges vs Florida (N) (11/24/2023) |
| 3 PT FG ATTEMPTS | 8 | | Ja'Kobe Walter vs Oregon St. (N) (11/22/2023) |
| | 7 | | Langston Love vs Nicholls (11/28/2023) |
| | 7 | | Jalen Bridges vs Florida (N) (11/24/2023) |
| | 7 | | Ja'Kobe Walter vs Auburn (N) (11/07/2023) |
| 3 PT FG PERCENTAGE (min 2 made) | 1.000 | (2-2) | Caleb Lohner vs Nicholls (11/28/2023) |
| | .800 | (4-5) | Jayden Nunn vs Kansas City (11/14/2023) |
| FREE THROWS MADE | 10 | | Ja'Kobe Walter vs Auburn (N) (11/07/2023) |
| | 7 | | Ja'Kobe Walter vs Kansas City (11/14/2023) |
| | 7 | | Langston Love vs Gardner-Webb (11/12/2023) |
| FREE THROW ATTEMPTS | 10 | | Ja'Kobe Walter vs Auburn (N) (11/07/2023) |
| | 9 | | Ja'Kobe Walter vs Gardner-Webb (11/12/2023) |
| FREE THROW PERCENTAGE (min 3 made) | 1.000 | (10-10) | Ja'Kobe Walter vs Auburn (N) (11/07/2023) |
| | 1.000 | (7-7) | Ja'Kobe Walter vs Kansas City (11/14/2023) |
| | 1.000 | (6-6) | Jalen Bridges vs Florida (N) (11/24/2023) |
| | 1.000 | (6-6) | Ja'Kobe Walter vs Oregon St. (N) (11/22/2023) |
| | 1.000 | (5-5) | Jayden Nunn vs Kansas City (11/14/2023) |
| | 1.000 | (4-4) | Jalen Bridges vs Kansas City (11/14/2023) |
| REBOUNDS | 14 | | Yves Missi vs Oregon St. (N) (11/22/2023) |
| | 10 | | Josh Ojianwuna vs John Brown (11/09/2023) |
| ASSISTS | 10 | | RayJ Dennis vs Nicholls (11/28/2023) |
| | 8 | | RayJ Dennis vs Florida (N) (11/24/2023) |
| | 8 | | RayJ Dennis vs Kansas City (11/14/2023) |
| | 8 | | RayJ Dennis vs John Brown (11/09/2023) |
| STEALS | 6 | | RayJ Dennis vs John Brown (11/09/2023) |
| | 4 | | Ja'Kobe Walter vs Oregon St. (N) (11/22/2023) |
| | 4 | | Jayden Nunn vs John Brown (11/09/2023) |
| BLOCKED SHOTS | 5 | | Yves Missi vs Gardner-Webb (11/12/2023) |
| | 3 | | Yves Missi vs John Brown (11/09/2023) |
| TURNOVERS | 7 | | RayJ Dennis vs Auburn (N) (11/07/2023) |
| | 5 | | RayJ Dennis vs Florida (N) (11/24/2023) |



2023-24 BAYLOR OPPONENT INDIVIDUAL SUPERLATIVES



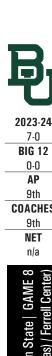
2023-24 Baylor Men's Basketball Player Highs Analysis All games

Page 3/4 as of Nov 29, 2023

Opponent - Individual Game Highs

| Opponent - Individual Game Highs | | | |
|---------------------------------------|-------|-------|--|
| POINTS | 25 | | Riley Kugel vs Florida (N) (11/24/2023) |
| | 19 | | Drew Miller vs John Brown (11/09/2023) |
| | 19 | | Aden Holloway vs Auburn (N) (11/07/2023) |
| | 18 | | Tyrese Samuel vs Florida (N) (11/24/2023) |
| | 17 | | Rob Brown III vs Nicholls (11/28/2023) |
| | 17 | | Zyon Pullin vs Florida (N) (11/24/2023) |
| | 17 | | Malachi Reeves vs John Brown (11/09/2023) |
| FIELD GOALS MADE | 10 | | Riley Kugel vs Florida (N) (11/24/2023) |
| | 7 | | Jamal West Jr. vs Nicholls (11/28/2023) |
| | 7 | | Tyrese Samuel vs Florida (N) (11/24/2023) |
| | 7 | | Drew Miller vs John Brown (11/09/2023) |
| | 7 | | Malachi Reeves vs John Brown (11/09/2023) |
| FIELD GOAL ATTEMPTS | 20 | | Riley Kugel vs Florida (N) (11/24/2023) |
| TILLE GOAL ATTEMPTS | 15 | | Jordan Pope vs Oregon St. (N) (11/22/2023) |
| | 15 | | Anderson Kopp vs Kansas City (11/14/2023) |
| | 15 | | |
| FIFT D COAL DEDCENTAGE (with E woods) | | (7.7) | Aden Holloway vs Auburn (N) (11/07/2023) |
| FIELD GOAL PERCENTAGE (min 5 made) | 1.000 | (7-7) | Malachi Reeves vs John Brown (11/09/2023) |
| | .875 | (7-8) | Tyrese Samuel vs Florida (N) (11/24/2023) |
| 3 PT FG MADE | 5 | | Drew Miller vs John Brown (11/09/2023) |
| | 4 | | Riley Kugel vs Florida (N) (11/24/2023) |
| | 4 | | Aden Holloway vs Auburn (N) (11/07/2023) |
| 3 PT FG ATTEMPTS | 10 | | Drew Miller vs John Brown (11/09/2023) |
| | 8 | | Rob Brown III vs Nicholls (11/28/2023) |
| | 8 | | Walter Clayton Jr. vs Florida (N) (11/24/2023) |
| | 8 | | Aden Holloway vs Auburn (N) (11/07/2023) |
| 3 PT FG PERCENTAGE (min 2 made) | 1.000 | (2-2) | DaJohn Craig vs Oregon St. (N) (11/22/2023) |
| | 1.000 | (2-2) | Malachi Reeves vs John Brown (11/09/2023) |
| FREE THROWS MADE | 7 | | Zyon Pullin vs Florida (N) (11/24/2023) |
| | 7 | | Julien Soumaoro vs Gardner-Webb (11/12/2023) |
| FREE THROW ATTEMPTS | 10 | | Johni Broome vs Auburn (N) (11/07/2023) |
| | 8 | | Zyon Pullin vs Florida (N) (11/24/2023) |
| | 8 | | Julien Soumaoro vs Gardner-Webb (11/12/2023) |
| FREE THROW PERCENTAGE (min 3 made) | 1.000 | (4-4) | Rob Brown III vs Nicholls (11/28/2023) |
| | 1.000 | (3-3) | Byron Ireland vs Nicholls (11/28/2023) |
| | 1.000 | (3-3) | Micah Thomas vs Nicholls (11/28/2023) |
| | 1.000 | (3-3) | Melvyn Ebonkoli vs Kansas City (11/14/2023) |
| | 1.000 | (3-3) | Chad Baker-Mazara vs Auburn (N) (11/07/2023) |
| REBOUNDS | 11 | | Johni Broome vs Auburn (N) (11/07/2023) |
| | 9 | | Riley Kugel vs Florida (N) (11/24/2023) |
| ASSISTS | 6 | | Aden Holloway vs Auburn (N) (11/07/2023) |
| | 5 | | Zyon Pullin vs Florida (N) (11/24/2023) |
| STEALS | 2 | | Walter Clayton Jr. vs Florida (N) (11/24/2023) |
| | 2 | | Tyrese Samuel vs Florida (N) (11/24/2023) |
| | 2 | | Will Richard vs Florida (N) (11/24/2023) |
| | 2 | | Jamar Brown vs Kansas City (11/14/2023) |
| | 2 | | Anderson Kopp vs Kansas City (11/14/2023) |
| | 2 | | Cheickna Sissoko vs Gardner-Webb (11/12/2023) |
| | 2 | | Drew Miller vs John Brown (11/09/2023) |
| | 2 | | Chad Baker-Mazara vs Auburn (N) (11/07/2023) |
| BLOCKED SHOTS | 5 | | Dylan Cardwell vs Auburn (N) (11/07/2023) |
| 2200.25 011010 | 3 | | Jamal West Jr. vs Nicholls (11/28/2023) |
| | 3 | | KC lbekwe vs Oregon St. (N) (11/22/2023) |
| |) | | INC IDENTIFE VS OFEGUTI St. (IV) (11/22/2023) |





| | A | M | iro | Lit | tle (| MEER-c | ohh) | | | (| G • 6-4 | • 185 • F | . • Tan | npere, Finland |
|----------|----------------|---------------------|-------------------|----------------------------------|--------------------------|---------------------------|----------------------------|--------------------------|--------------------------|--|--|---|--|---|
|) 1 | 66 | SEA B12 | 9TS 3.4 — | 1.6 — | 0.6 — | F G % .538 — | 3FG% .333 — | FT% .667 — | MIN 7.1 — | Played five games The youngest play Participated in the | yer to ever co | mpete for the Finr | ish National | • |
| 3-24 | | CAR | 3.4 | 1.6 | 0.6 | .538 | .333 | .667 | 7.1 | 4.0 assists and 9.4 • Played with the s | enior team in | the 2022 FIBA Eu | roBasket Ch | nampionships, helping |
| -0 12 | | | PTS 7 | LAS REB 4 | | vs. NIC STL O | | MIN 17:05 | | them to a quarterfir | REB 4 | CAREER HIGHS AST 2 | STL | BLK — |
|) | 4 | Já | ayd | en | Nun | n (JA | (Y-den) | | | | G • 6 | -4 • 190 • | Jr. ● F | lint, Michigar |
| HES 1 | | SEA B12 BUCAR | PTS 11.7 | 2.6 — 2.6 | 3.1 - 3.1 | .446 - .446 | 3FG% .450 — .450 | .767 .767 .767 | MIN 26.0 — 26.0 | | and 64 starts the conferen | s over the last two ce in three-point fi | | r the Rams centage (.404), and nint |
| | | CAR* | 9.2 | 2.5 <i>2021-22,</i> | 1.8 <i>2022-23)</i> | .421 | .389 | .731 | 28.4 | | 10 All-Rookie t CARE | team, averaging 8.6 EER HIGHS (*-at \ | (CU) | & 1.8 assts in 29.1 mpg |
| | | | PTS 13 | REB 2 | AST 3 | STL 1 | BLK 1 | MIN 20:32 | | PTS 31* | REB 8* | AST 5* | STL 4 | BLK 3* |
| | | _Ja | | | | ilter | | | | Big 12 Freshman of The Year | | | | |
| | | SEA B12 CAR | 15.6 - 15.6 | 4.3 - 4.3 | 0.7 - 0.7 | .431 — .431 | 3FG% .395 — .395 | .889 - .889 | MIN 27.4 — 27.4 | Just the fourth fr | eshman in Big) by a BU fres : All-American aight Preseas | y 12 history to sco shman thru 7 gms in program histor on Big 12 Freshma | re 28 or mo since Aaron / | Bruce (119) in '04-'05 |
| | | | PTS | LAS REB | | vs. NIC | HOLLS BLK | MIN | | PTS | REB | AST | STL | BLK |
| | 44.10 | | 2 | 2 | 1 | 1 | 1 | 28:17 | | 28 | 8 | 4 | 3 | _ |
| | | _Ka | ayJ PTS | DE REB | nni AST | S FG% | 3FG% | | Preseason Ali MIN | 12 Honorable Mention 5th-year senior transf | | | | Plainfield, Ohio s played among active player |
| i 1 | | SEA B12 BUCAR | 13.9 — | 3.9 - 3.9 | 6.6 - 6.6 | .560 | .375 - .375 | .778 _ .778 | 28.1 | Preseason All-Big 1Scored in double fig | 12 Honorable I jures in 54 of h | Mention; 2023 NIT nis last 56 games (5 | Season Tip-C at BU) | Off Most Valuable Player |
| | | CAR* | | 3.8 <i>(2019-20)</i> | 3.9 . <i>2020-21)</i> | .476 & UT (20. | .322 21-22, 20 | .746 <i>122-23)</i> | 28.3 | Lute Olson Player of 2022-23 | of the Year and | | lajor Player o | |
| | | | PTS 14 | LAS REB 5 | | vs. NIC STL O | HOLLS BLK O | MIN 23:37 | | PTS 32* | REB 10* | AST 12* | STL 6 | BLK 2* |
| | | _Já | | | ridg | | | | | All-Big 12 Honorable Mentio | | | | |
| 4 | | SEA B12 | PTS 10.9 | REB 4.0 | BLK 0.9 | FG % .510 | 3FG% .458 | FT % .867 | MIN 24.5 — | Senior transfer from Named to the Juli The team's leadin | ius Erving Pre | season Top-20 (N | ntion's top s | mall forward) |
| ш | | BUCAR CAR* | 8.5 | 5.4 4.7 <i>020-21, 2</i> 0 | | .507 .477 | .348 .352 | .792 .790 | 26.8 24.4 | One of two playerTied for the confe | rs to start all erence lead in 20-21 All-Big 1 | 34 games last sea offensive rebound | son for BU s per game (@ WVU (5.9 | |
| | | | PTS 8 | REB 4 | | vs. NIC STL O | | MIN 18:48 | | PTS 28 | REB 12* | AST 5 | STL 3 | BLK 5* |
| | | Dar | ıtw | an | Grii | mes | | | | | G • | 6-2 • 19 | • RJr | . • Ocala, Fla. |
| 4 | | SEA | PTS 3.9 | REB 1.6 | AST 1.7 | FG % | 3FG% .000 | FT % .875 | MIN 7.4 | Elected to redshirtTransfer guard from | m Kilgore Colle | ege; started 53 gan | es in 2 seaso | ons with the Rangers |
| 17 | 2 3 3 6 | B12 CAR | 3.9 | 1.6 | 1.7 | _ .588 | .000 | _ .875 | - 7.4 | | nts per game Tournament l | (14.1), and assists MVP averaging 14 | .7 points, 4. | 3.2) last season 7 steals and 1.7 assists summer at GLOBL Jam |
| | | | PTS | REB | AST | : vs. NIC STL | BLK | MIN | | PTS | REB | AST | STL | BLK |
| | | 1. | 8 | 1 eto | n Lo | 3 | 0 | 7:08 | | 8 | 3 | 4 DCo 0 | 3 Univers | 0 sal City, Texas |
| | | | PTS | REB | AST | FG% | 3FG% | | MIN | Redshirt Sophomo | ore guard, ove | ercame a pectoral | njury this su | |
| 11: | 3 | SEA B12 CAR | 13.3 - 7.6 | 1.9 - 2.1 | 1.0 - 0.8 | .492 _ .450 | .542 — .411 | .870 — .744 | 23.1 — 17.9 | • 4-star, attended N | t player with 10 Nontverde (Fla |)+ points & 8+ rebou .) Academy, where | nds in BU deb he won 202 | ut since MaCio Teague in '19 21 national championship is at Cibolo (TX) Steele HS |
| _ ` | | | PTS 23 | LAS REB | | vs. NIC STL O | HOLLS BLK O | MIN 21:35 | | PTS 23 | | CAREER HIGHS AST 4 | STL 2 | BLK 1 |
| | | | | | | | | 21.33 | | | | - | | · · · · · · · · · · · · · · · · · · · |
| | | J. | | Oii | anv | viin | а (пь. | ION-varien | uh) | | F ● 6-1 | 0 • 230 • | So. • | Asaha Nineria |
| 1; | 5 | J(SEA B12 | DSh PTS 5.4 | Oji REB 5.1 | BLK 0.0 - | VUN FG% .750 | a (0h. 3FG% – | JON-wu-ni FT% .533 | uh) MIN 15.0 — | | ames and finis an from Asab | shed third on the t a, Nigeria, who pl | eam in block lyed at the l | Asaba, Nigeria s in 2022-23 NBA Global Academy Nicholls last season |

LAST GAME vs. NICHOLLS
PTS REB AST STL BLK MIN
4 4 0 0 0 12:30

CAREER HIGHS AST 2

STL 2

BLK 3

REB 11

PTS 11



2023-24 7-0 **BIG 12** 0-0 AP

COACHES 9th NET n/a

9th

December 2, 2023 (Waco, Texas) / Ferrell Center) **GAME** 8 9/9 BAYLOR vs. Northwestern State





Austin Sacks

RFR FG% 3FG% FT% MIN SEA 2.0 0.3 0.0 .500 .500 1.9 B12 0.5 1.8 CAR 0.1 .250 .250

> LAST GAME vs. NICHOLLS PTS REB **AST** STL MIN 0 0 0 0 1:46

 $F \bullet 6-7 \bullet 200 \bullet Sr. \bullet Los Angeles, Calif.$

Senior walk-on, transferred to BU after redshirting 2020-21 season at Santa Clara

Scored his career-first points against Kansas City (11/14/23)
 Made collegiate debut in season opener vs. UIW (11/12), had 1 steal in 1:22 of action

• Led Oakwood School in North Hollywood to 24-5, including 7-0 in league play as HS senior

 All-Independent League first-team honors, averaging 14.7 ppg, 11.0 rpg, 4.5 apg as senior First-team all-tournament at 2019 Rancho Mirage Holiday Invitational Tournament CARFER HIGHS

| PTS | REB | AST | STL | BLK |
|-----|-----|-----|-----|-----|
| 3 | 1 | 0 | 1 | 0 |



Yves Missi

RFR PTS BLK FG% 3FG% FT% MIN SEA 9.1 5.9 2.1 .590 .514 18.3 **B12** CAR 9.1 5.9 2.1 .590 18.3 .514

> vs. NICHOLLS STL BLK PTS MIN 0

C • 7-0 • 235 • Fr. • Yaounde, Cameroon

- Athletic 7-foot center from Yaounde, Cameroon by way of Prolific Prep in California
- Scored 10 points with 2 blocks and 2 steals in Collegiate debut vs. Auburn (11/7)
- The No. 2 prospect in the state of California according to ESPN
- Participated in the 2023 Nike Hoop Summit, where he played with Miro Little on the World Select Team

| CAREER HIGHS | | | | | | | | |
|--------------|-----|-----|-----|-----|--|--|--|--|
| PTS | REB | AST | STL | BLK | | | | |
| 14 | 14 | 1 | 2 | 5 | | | | |



Jonathan Tchamwa Tchatchoua (CHOM-wuth CHAA-chew-wuth) F • 6-8 • 250 • 5th • Douala, Cameroon

PTS REB BLK FG% 3FG% FT% MIN SEA 2.0 3.2 0.2 .571 .500 9.5 **B12** BUCAR 6.6 0.5 .603 .783 5.5 .448 19.0 CAR* 5.6 4.8 0.5 .577 .424 .750 17.2 Includes UNLV (18-19)

LAST GAME vs. NICHOLLS BLK **REB** AST STL MIN • Lost about 20 pounds this offseason to improve mobility

- Made his career-first start at Baylor against Auburn (11/7)
- Made his return to the court after 357 days & scored 8 pts vs. Tech (2/4/23), after suffering a season-ending injury to left knee (multiple ligaments) on Feb. 12, 2022 vs. Texas • Notched his first double-double in over a year with 11 pts & 12 rebs @ KSU (2/21/23)
- Had 4 1/2 hour surgery on 2/14/22; had a second surgery to repair nerve damage July 1

| CAKEER HIGHS | | | | | | | | |
|--------------|-----|-----|-----|-----|--|--|--|--|
| PTS | REB | AST | STL | BLK | | | | |
| 21 | 13 | 2 | 2 | 4 | | | | |



Omar Adegbola (Ah-DEG-bowl-uh)

REB BLK FG% 3FG% FT% MIN PTS SFA B12 CAR

> LAST GAME n/a PTS REB BLK MIN AST STL

$G \bullet 6-4 \bullet 205 \bullet Fr. \bullet Houston, Texas$

- Freshman walk-on from Houston, has elected to redshirt
- Averaged 24.6 points per game as a senior at Montverde Academy
- Eclipsed the 30-point mark eight times, including a season-high 38 against Palm Beach Prep
- Led Montverde's Center for Basketball Development to the 2021-22 SIAA championship, where he was named the tournament's most valuable player

CAREER HIGHS REB PTS STL **BLK AST** 21 13 2 2 4

• Transfer forward from BYU; played in 62 games with 44 starts for the Cougars



Caleb Lohner (LOH-ner)

REB BLK FG% 3FG% FT% MIN SFA 3.6 3.3 0.3 .417 .750 12.9 B12 BUCAR 3.3 3.5 0.1 .529 .235 .650 12.3 CAR* 5.5 5.4 0.1 .456 .267 .620 19.1 - Includes BYU (20-21, 21-22) vs. NICHOLLS GAME PTS MIN REB STL

AST

12 4 2 0

• One of three players to play all 34 games for the Bears in 2022-23 . Has appeared in 100-straight games dating back to his time with BYU • Set BU's NCAAT FG% record last season against UCSB (5-5, 1.000%)

Played at Wasatch Academy in Utah from 2018-20; after freshman and sophomore year at Flower

Mound HS

CAREER HIGHS (*- at BYU) **PTS AST REB** STL 20* 14* 6* 4*



Yanis Ndjonga (YAWN-iss JOHN-go)

REB PTS BLK FG% 3FG% FT% MIN SEA B12 CAR

> LAST GAME n/a PTS REB AST STL BLK MIN

F • 6-7 • 210 • Fr. • Yaounde, Cameroon

F • 6-8 • 235 • Sr. • Flower Mound, Texas

- Suffered a torn ACL during practice this summer and will miss the 2023-24 season
- Played his freshman season at New Mexico Military Institute, where he averaged 13.5 points, 8.3 rebounds and 1.2 blocks in 26 games for the Broncos.
- In just under 11 minutes per contest, he also made 15 of 36 three-point attempts (.417%)
- Played in the FIBA Africa Champions Clubs Road to B.A.L.

CAREER HIGHS

PTS REB AST STL **BLK**







Alvin John Brooks III Jakus Associate Associate **Head Coach Head Coach** 7th season at BU 8th season at BU



Jared

Nuness

Assistant

Coach

14th season at BU

Bill Peterson

Special Asst. to

the Head Coach

7th season at BU



Simons

Director of

Basketball Ops

2nd season at BU

BLK

U 21:12





Beard

Director of Video

Ops

7th season at BU

Tweety

Carter

Director of

Player Development

2nd season at BU

Jason Smith

Director of

Recruiting Ops

3rd season at BU



Strength

Coach



BLK

2*

Snyder Athletic Trainer 19th season at BU 7th season at BU