

MEN'S BASKETBALL



BIG 12 CONFERENCE



No. 20/17 BAYLOR (2-0, 0-0 Big 12) vs. GARDNER-WEBB (1-1, 0-0 Big South)



Nov. 12, 2023 • 4:00 p.m. CT • Watch: ESPN+ and ESPN App • Listen: Baylor Sports Media Network via ESPN Central Texas Waco, Texas • The Ferrell Center (10,284) • Social Media: @BaylorMBB | #SicEm | #CultureofJOY

MEDIA INFORMATION

TV: ESPN + and ESPN App

Talent: John Morris (pxp), King McClure (analyst) BU Radio: Baylor Sports Media Network via ESPN Central Texas 1660 AM & 92.3 FM

Talent: Ryan Boyd (pxp), David Kaye (analyst) Satellite Radio: Sirius 199 and on the SXM App Social Media: @BaylorMBB | #SicEm | #CultureofJOY

All-Time Series Never Met **Drew Era** Never Met Waco **Never Met Boiling Springs** Never Met

Never Met Neutral Last Meeting Never Met

2022 24 CCHEDIII E 9. DECIII TO

202	23-2	4 SI	THEDULE & KE	SULIS	
DATE	BU	OPP	OPPONENT	TV T	IME/SCORE
N7	20/17	rv/rv	vs. Auburn ¹	ESPN	W, 88-82
N9	20/17	_	JOHN BROWN	ESPN+	W, 96-70
N12	20/17	_	GARDNER-WEBB	ESPN+	4 pm
N14	_	_	KANSAS CITY	ESPN+	9 pm
N22	_	_	vs. Oregon State ²	ESPN2	6 pm
N24	_	_	vs. Florida/Pitt ²	ESPN/2	2 or 4:30 pm
N28	_	_	NICHOLLS	ESPN+	7 pm
D2	_	_	NORTHWESTERN STATE	ESPN+	5 pm
D5	_	_	SETON HALL ³	ESPN2	8 pm
D16		_	vs. Michigan State ⁴	FOX	8 pm
D20	_	_	vs. Duke ⁵	ESPN	6 pm
D22	_	_	MISSISSIPPI VALLEY	ESPN+	6 pm
J2	_	_	CORNELL	ESPN+	7 pm
J6	_	_	at Oklahoma State	ESPN+	2 pm
J9	_	_	• BYU	ESPN+	8 pm
J13	_	_	• CINCINNATI	ESPN2	7 pm
J16	_	_	 at Kansas State 	ESPN+	7 pm
J20	_	_	at Texas	ESPN/2/U	TBD
J27	_	_	• TCU	ESPN2	3 pm
J31	_	_	at UCF	ESPN+	6 pm
F3	_	_	• IOWA STATE	ESPN2	7 pm
F6	_	_	 TEXAS TECH 	ESPN2	8 pm
F10	_	_	 at Kansas 	ESPN	5 pm
F13	_	_	 OKLAHOMA 	ESPN2/U	8 pm
F17	_	_	 at West Virginia 	ESPN2	5 pm
F20	_	_	at BYU	ESPN2/U	8 pm
F24	_	_	 HOUSTON 	CBS	11 am
F26	_	-	• at TCU	ESPN	8 pm
M2	_	_	• KANSAS	ESPN	11 am
M4	_	_	TEXAS	ESPN	8 pm
M9	_	_	 at Texas Tech 	ESPN2	5 pm
M13-1	6 –	_	Big 12 Championships ⁶	ESPN/2/U	TBD

SCHEDULE KEY

- 1 Sioux Falls, S.D. (Sanford Pentagon)
- 2 NIT Season Tip-off (Brooklyn, N.Y.)
- 3 Big East-Big 12 Battle; Waco, Texas (Ferrell Center)
- Continental Tire Motor City Invitational; Detroit, Mich. (Little Caesars Arena)
- 5 The Garden Classic, New York, NY (Madison Square Garden)
- 6 Big 12 Championship; Kansas City, Kansas City, Mo.

Rankings: AP/Coaches at time of game; All times Central

BAYLOR ATHLETICS COMMUNICATIONS

MATT ROBERTS Associate Director

254-227-2280 • WM Roberts@baylor.edu

STORY LINES

- No. 20 Baylor plays host to Gardner-Webb in the first-ever meeting between the two schools
- The Bears are 4-0 all-time against teams from the Big South.
- BU's last meeting against a Big South opponent was a 73-57 win over USC Upstate in December of 2012.
- Baylor is 55-6 in home games over the last four seasons.
- Sunday marks one of just six remaining home games scheduled for the Ferrell Center this season.
- Baylor's game against Gardner-Webb will mark the third of four games in a seven-day stretch.
- Less than 48-hours after defeating Auburn in the season-opener, 88-82, The Bears beat a fiesty John Brown squad on Thursday morning 96-70.
- Langston Love matched a career-high with his team-leading 20-points against the Golden Eagles.
- RayJ Dennis notched his BU career high with 16 points, and a career-high 6 steals in the win.
- BU erased a nine-point halftime deficit in the season opener against Auburn to win 88-82 at the Sanford Pentagon in Sioux Falls, S.D.
- The nine-point halftime deficit matched BU's largest halftime deficit overcome in a win since coming back from 11 down to beat Texas in overtime on Feb. 27, 2019 in Waco.
- Five-star freshman Ja'Kobe Walter burst out of the gates against Auburn with 28-points, the most by a freshman in a debut in program history.
- Walter is one of four freshman in Big 12 history to score at least 28 points in his debut, and the only one to do it against a power conference opponent.
- Walter went a perfect 10-for-10 from the free throw line making him the ninth different player in program history to shoot 1.000 percent from the line [min. 10 attempts]
- Baylor is 79-13 vs. unranked teams over the last four seasons (.855%).
- BU is 80-20 over the last three-plus seasons, tied for the nation's best record by a Power-6 team in that span.
- Baylor has built leads of 10+ points in 52 of 75 games since the start of the 2021 NCAA Tournament (49-3 record).
- The Bears opened the season as a ranked team for the fifth-straight season, and 11 of the last 14 seasons since its first preseason ranking in 2010-11.
- Baylor is 106-24 over the last four-plus seasons, the nation's best winning percentage among Power-6 teams in that span.
- The Bears are a nations-best 27-11 vs. AP top-25 teams over the last four years, with 16 of those wins coming away from home.
- Baylor is replacing four of its five starters and 68% of its scoring from a season ago.
- Only one returning player averaged more than 20-minutes per game last season (Jalen Bridges).
- BU is playing its 348th game as a ranked team under Scott Drew Baylor was ranked in just two of 2,197 games over the program's 97 seasons prior to Drew. Since January 2010, The Bears have been ranked in 330 of 469.
- BU is the only program with three-straight top-16 picks and only one of two with three-straight top-20 picks (Duke).

TEAN	MINFORMATION			BAYLOR 20	23	24 S	TAT	S	
BAYLOR (2-0, 0-	0 Rig 12)	#	P	NAME	YR	PPG	RPG	APG	MPG
	-	4	G	Ja'Kobe Walter	Fr.	17.5	3.0	0.5	28.9
Ranking	20 – AP, 17 – Coaches	10	G	RayJ Dennis+	Sr.	15.5	3.5	5.0	27.1
Head Coach	Scott Drew (Butler, 1993)	13	G	Langston Love	So.	15.0	2.5	1.0	20.2
Career Record	442-244 (22nd season)	2	G	Jayden Nunn%	Jr.	11.0	4.0	3.0	27.0
BU Record	422-233 (21st season)	21	C	Yves Missi	Fr.	10.0	3.5	2.5*	19.3
vs. Gardner-Webb	0-0	11	F	Jalen Bridges	Jr.	8.5	5.0	1.0*	26.6
		15	F	Josh Ojianwuna	So.	5.0	7.5	0.0*	13.8
GARDNER-WE	BB (1-1, 0-0 Big South)	1	G	Miro Little	Fr.	3.5	1.0	0.5	8.4
Ranking	NR — AP, NR — Coaches	12	G	Dantwan Grimes	Jr.	3.0	1.5	1.0	8.4
Head Coach	Tim Craft (Florida — 2000)	33	F	Caleb Lohner	Jr.	2.0	3.5	1.0	12.4
Career Record	172-151 (11th season)	23	FJ	. Tchamwa Tchatchoua	Gr.	1.0	2.0	0.5*	6.9
John Brown Record	172-151 (11th season)	20	F	Austin Sacks	Jr.	0.0	0.0	0.0	1.9
vs. Baylor	0-0	25	G	Omar Adegbola	Fr.	-	-	-	-
SID	Kellan Godfrey — kgodfrey 1@gardner-webb.edu	* - t	olock	ks per game, +- Transfer	from	Toledo,	%- Tran	isfer fro	m VCU

PRONUNCIATIONS

Omar ADEGBOLA AH-deg-bowl-uh **RAYJ** Dennis RAY-jay **DANTWAN** Grimes DAN-twan John JAKUS JAYK-us MIRO Little MEER-oh **YVES MISSI EVE MEE-see** YANIS NDJONGA YAW-ness JOHN-go

Caleb LOHNER LOH-ner

Josh OJIANWUNA Oh-JON-wuh-nuh Jonathan TCHAMWA TCHATCHOUA

CHOM-wuh CHAA-chew-wuh

JA'KOBE Walter Juh-COBY

BAYLOR IN THE RANKINGS

WEEK W/L AP **COACHES** Preseason 0-0 20th (431) 17th (258)

ACTIVE STREAKS

CONSECUTIVE STARTS

- 88 Jalen Bridges (36 at BU)
- 71 RayJ Dennis (2 at BU)
- 64 Jayden Nunn (2 at BU)

CONSECUTIVE GAMES PLAYED

- RayJ Dennis (2 at BU) 131
- Jalen Bridges (36 at BU) 97
- 98 Caleb Lohner (36 at BU)
- 57 Jayden Nunn (2 at BU)
- 13 Jonathan Tchamwa Tchatchoua (2 at BU)

CONSECUTIVE GAMES WITH 3-POINTER

- RayJ Dennis (2 at BU) 16
- Ja'Kobe Walter 2
- 2 Langston Love

CONSECUTIVE GAMES WITH 10+ POINTS

- RayJ Dennis (2 at BU) 51
- 2 Langston Love
- 2 Yves Missi

PARTICIPATION

CAREER STARTS

- RayJ Dennis (2 at BU)
- 88 Jalen Bridges (36 at BU)
- 66 Jayden Nunn (2 at BU)
- 44 Caleb Lohner (0 at BU)
- 13 Jonathan Tchamwa Tchatchoua (2 at BU)
- 2 Langston Love
- 2 Ja'Kobe Walter

CAREER GAMES PLAYED (NCAA)

- RayJ Dennis (2 at BU)
- Jonathan Tchamwa Tchatchoua (66 at BU) 99
- 98 Caleb Lohner (36 at BU)
- 97 Jalen Bridges (36 at BU)
- 68 Jayden Nunn (2 at BU)
- 32 Langston Love
- 31 Josh Ojianwuna
- 9 **Austin Sacks**
- 2 **Dantwan Grimes**
- 2 Miro Little
- 2 Yves Missi

2

2 Ja'Kobe Walter

QUICK HITS

- With back-to-back Big 12 titles in 2020-21 & 2021-22, BU became one of just three Big 12 teams to win back-toback conference titles
- Selected 16th overall by the Utah Jazz in June's NBA Draft, Keyonte George gave BU three-straight top-16 picks for the first time in program history (Jeremy Sochan 9th overall to San Antonio in 2022 Davion Mitchell 9th overall to Sacramento in 2021).
- . The Bears have had 11 picks in the last 11 drafts, which is the most in the state of Texas and second-most in the Big 12 since 2012
- Baylor is one of two schools to have three-straight top-20 picks in the NBA Draft.
- Baylor is on a school-record streak of 11-consecutive postseason appearances, the nations fifth-longest active streak
- The Bears have gone to nine NCAA Tournaments and two National Invitation Tournaments since 2012.
- BU is 54-6 in home games over the last four seasons.
- Baylor will play its final games at the famed Ferrell Center this season, before opening up brand new Foster Pavilion in January.
- •The Ferrell Center has been home to Baylor basketball since 1988-89
- Baylor holds 385-169 record with over 3.2 million men's basketball fans coming through the turnstyles in the building's 35-year history.
- Baylor has reached the 25-win milestone in three of the last four seasons and in 7 of the last 14 years. Prior to that, BU reached 25 wins just once in the program's first 103 years (25-5 in 1945-46).
- Baylor is 27-11 against ranked teams over the last four seasons, including a 16-5 mark away from home.
- Baylor's 54-14 Big 12 record over the last four seasons is the best record of any Power-5 team.
- Head coach Scott Drew is in his 21st season at Baylor with a school-record 422 career victories.
- Drew is tied for the eighth longest-tenured head coach in Division I men's college basketball.
- Baylor is playing its 655th game of the 21-year Drew era more than half (347) have been as a ranked team.
- Over the last 4 seasons, Baylor is 83-10 when leading at the half and 104-13 when taking a 2nd-half lead.
- Baylor spent a school-record 54-straight weeks ranked in the top-10 of the AP Poll, from Dec. 16, 2019-Dec 5, 2022.
- BU set a school-record streak of 65-straight weeks ranked in the AP Top 25 (previous record was 25). The streak lasted from Nov. 5, 2019 to Jan 9, 2023 (1,161 Days).
- Baylor has been ranked in all 25 spots in the AP Top 25 at some point in the last 8 years.
- Baylor has been No. 1 ranked in 4 of the last 7 seasons (Gonzaga, Duke and Kansas are only others).
- Baylor and Kansas are the only Power-5 schools to win 18+ games every year since 2008.
- BU has built double-digit leads in 98 of 129 games over the last four seasons (93-5).
- Baylor has won 89% of its games when leading at the half since 2011-12 (233-28).
- Entering 2023-24, Baylor is 295-117 over the last 12 seasons, averaging 24.5 wins per season since 2011-12.
- Baylor's 297 wins since 2011-12 are second-most in the Big 12 behind only Kansas (334).
- Baylor is 388-164 since 2007-08, the first year Drew's staff had a full allotment of scholarships.
- Twelve of Baylor's 13 starting point guards under Drew have earned All-Big recognition (17 of last 18 seasons).
- Baylor has made at least one 3-point FG made in 1,032 straight games the last time Baylor failed to make a 3-pointer was over 33 years ago, on Feb. 21, 1990 vs. Texas Tech (0-8).
- BU got to .500 as a program on 2/15/2020 with a 70-59 win over West Virginia.

2023-24 BAYLOR BASKETBALL ROSTER

NO.	NAME	POS.	HT.	WT.	CL.	EXP.	HOMETOWN/HIGH SCHOOL (PREVIOUS COLLEGE)
1	Miro Little	G	6-4	185	Fr.	HS	Tampere, Finland/Sunrise Christian
2	Jayden Nunn	G	6-4	190	Jr.	TR	Flint, Mich./ Dream City Christian School (VCU)
4	Ja'Kobe Walter	G	6-5	195	Fr.	HS	McKinney, Texas/ Link Academy
10	RayJ Dennis	G	6-2	185	RSr.	TR	Plainfield, III./ Oswego East (Toledo)
11	Jalen Bridges	F	6-9	225	Sr.	1L	Fairmont, W.Va./Fairmont Senior HS (West Virginia)
12	Dantwan Grimes	G	6-2	190	RJr.#	RS	Ocala, Fla./PHS Academy (Kilgore)
13	Langston Love	G	6-5	210	RSo.^	1L	Universal City, Texas/Montverde Academy
15	Josh Ojianwuna	F	6-10	230	So.	1L	Asaba, Nigeria/NBA Global Academy
20	Austin Sacks	F	6-7	200	Sr.	SQ	Encino, Calif./Oakwood HS (Santa Clara)
21	Yves Missi	C	7-0	235	Fr.	HS	Yaounde, Cameroon/Prolific Prep
23	Jonathan Tchamwa Tchatchoua	a F	6-8	250	RSr. [%]	3L	Douala, Cameroon/NBA Global Academy - Australia (UNLV)
25	Omar Adegbola	G	6-4	205	Fr.	HS	Houston, Texas/Montverde Academy
33	Caleb Lohner	F	6-8	235	Sr.	TR	Flower Mound, Texas/Watsatch Academy (BYU)
41	Yanis Ndjonga	F	6-7	210	Jr.	TR	Yaounde, Cameroon/College François-Xavier Vogt (New Mexico Military Institute)
% -	sat out 2019-20 season as re	edshirt		^- sat	out 202	21-22 a	s redshirt # - sat out 2022-23 as redshirt

^- sat out 2021-22 as redshirt

BAYLORBEARS.COM

COACHING STAFF

Head Coach: Scott Drew (Butler, 1993), 21st season at Baylor (22nd season as Division I head coach)

Associate Head Coach: Alvin Brooks III (Idaho State, 2002), eighth season at Baylor

Associate Head Coach: John Jakus (Trinity International, 1999), seventh season at Baylor

Assistant Coach: Jared Nuness (Valparaiso, 2001), 14th season at Baylor

Special Assistant to the Head Coach: Bill Peterson (Eckerd, 1979), seventh season at Baylor

Director of Basketball Operations: Luke Simons (Purdue, 2000), second season at Baylor

Director of Video Operations: Ty Beard (Baylor, 2009), seventh season at Baylor Director of Player Development: Tweety Carter (Baylor, 2010) second season

Director of Recruiting Operations: Jason Smith (Baylor, 2011), third season at Baylor

ONE OF THE GREATEST REBUILDS IN NCAA HISTORY

- Scott Drew became Baylor's head coach in 2003, starting of one of the greatest rebuilds in NCAA history.
- Drew is one of 10 active men's Division I coaches with at least 400 wins at their current school.
- Drew is one of 2 active coaches to have won an NCAA Title and an NIT Title. He is the only active coach to have won both at the same school (John Calipari NCAA: Kentucky, NIT: Memphis).
- Drew was named 2020 NBC Sports National Coach of the Year and 2017 Basketball Times National COY.
- Drew is now in his 21st season at Baylor and is the school's all-time wins leader (422).
- Baylor has a .701 winning percentage (387-164) since Drew's first year with no scholarship restrictions in 2007-08 and a .716 winning percentage (296-117) over the last 12 seasons since 2011-12.
- Drew (52) is the second-youngest active collegiate head coach to win a National Championship.
- In Drew's first 20 seasons at Baylor, 54 players have gone on to professional careers.
- Was announced as a member of the Texas Sports Hall of Fame Class of 2023.
- He is the 23rd BU player or coach to be inducted into the Texas Sports Hall of Fame

NATION'S-BEST 27-11 VS. RANKED TEAMS OVER LAST FOUR SEASONS

- Baylor is a nation's-best 27-11 against AP Top-25 ranked teams since 2019-2020.
- BU is 11-3 at home vs. ranked teams in the last 3 seasons wins vs. #12 Arizona (Dec. 2019), #18 Butler (Dec. 2019), #14 West Virginia (Feb. 2020), #9 Kansas (Jan. 2021), #17 Oklahoma State (March 2021), #18 Texas Tech (March 2021), #6 Villanova (Dec. 2021), #20 Texas (Feb. 2022), #5 Kansas (Feb. 2022), #9 Kansas (Feb. 2023) and #8 Texas (Feb. 2023) and losses by 3 points to #3 Kansas (Feb. 2020) and #19 Texas Tech (Jan. 2022).
- The record includes 16-7 away from home, with neutral wins vs. #17 Villanova (Nov. 2019), vs. #5 Illinois (Nov. 2020), vs. #18 Villanova (March 2021), vs. #10 Arkansas (March 2021), vs. #6 Houston (April 2021), #1 Gonzaga (April 2021), #8 UCLA and #14 Gonzaga, with road wins at #22 Texas Tech (Jan. 2020), at #4 Kansas (Jan. 2020), at #15 Texas Tech (Jan. 2021), at #6 Texas (Feb. 2021), at #6 West Virginia (March 2021), at #8 Iowa State (January 2022), at #21 Texas (Feb. 2022) and at #17 TCU (Feb. 2023).

RUNNIN' WITH THE BULLDOGS

- Gardner-Webb's only NCAA Tournament appearance came in 2019, when they lost as a No. 16 seed to eventual Champion and No. 1 seed Virginia 71-56.
- Just over 16-years ago to the day (11/8/07), The Runnin' Bulldogs captured the biggest win in program history with an 84-68 win over No. 20 Kentucky at Rupp Arena.

FAREWELL TO FERRELL

- BU has played in the Ferrell Center since 1988, and holds a 385-169 record all-time.
- LaceDarius Dunn holds the individual scoring record at the Ferrell Center when he scored 43 against Morgan State on 1/4/2011.
- The team record is 118 points by BU against Savannah State on 12/17/2017. The Bears got within one point of that in a 117-52 win over MVSU in the season opener last season (11/7/22).
- Three of the top six crowds in Ferrell Center history have come in the last four seasons (10,628 vs. KU 2/26/22, 10.627 vs. Arkansas 1/28/23 and 10.627 vs. Kansas 2/22/20)

BAYLOR PARTNERS WITH CITY OF WACO ON \$700 MILLION RIVERFRONT PROJECT

- Baylor and the City of Waco have partnered on a \$700 million riverfront development project, headlined by the \$212 million Foster Pavilion, the future home for Baylor's national champion basketball programs.
- Foster Pavilion (capacity 7,500) will be located along the Brazos River on the opposite side of I-35 from McLane Stadium.
- BU is set to begin playing games in the new Pavilion beginning on Jan. 2, 2024, as the Bears welcome in Cornell.
- Development Centers for both basketball programs are included in the 245k square foot Foster Pavilion project and is expectd to be completed in the summer of 2024.

MILESTONE WATCH

- With 15 points against Auburn, RayJ Dennis eclipsed the 1,500 point mark for his career (1,517), and he is now
 just 12 assists shy of 500 (488) for his career.
- Jalen Bridges has 460 rebounds in his career and is 191 points away from 1,000 for his career (809).
- Bridges enters Thursday three games shy of 100 for his career (97).
- Caleb Lohner enters Thursday with 97 career games played, leaving him three games shy of 100 for his career.
- Jonathan Tchamwa Tchatchoua will play in his 100th career game on Sunday after making his career-first start at BU in the season-opener against Auburn.
- Tchatchoua is 42 points away from 500 in his Baylor career (458).



SCOTT DREW HEAD COACH 20TH SEASON AT BAYLOR

THE DREW FILE

PERSONAL

Birthdate: Oct. 23, 1970 Birthplace: Kansas City, Mo.

Family: Wife, Kelly; daughter Mackenzie, sons Peyton and Brody

EDUCATION

College: Butler, 1993; Valparaiso, 1994 (Master's)

COACHING EXPERIENCE

1993-01 Valparaiso (assistant coach)
2001-02 Valparaiso (associate head coach)
2002-03 Valparaiso (head coach)
2003-pres. Baylor (head coach)

THE DREW WORKSHEET

YEAR	SCHOOL	OVERALL	CONF.
2002-03	Valparaiso	20-11	12-2
2003-04	Baylor	8-21	3-13
2004-05	Baylor	9-19	1-15
2005-06‡	Baylor	4-13	4-12
2006-07	Baylor	15-16	4-12
2007-08	Baylor ¹	21-11	9-7
2008-09	Baylor ²	24-15	5-11
2009-10	Baylor ¹	28-8	11-5
2010-11	Baylor	18-13	7-9
2011-12	Baylor ¹	30-8	12-6
2012-13*	Baylor ²	23-14	9-9
2013-14	Baylor ¹	26-12	9-9
2014-15	Baylor ¹	24-10	11-7
2015-16	Baylor ¹	22-12	10-8
2016-17	Baylor ¹	27-8	12-6
2017-18	Baylor ²	19-15	8-10
2018-19	Baylor ¹	20-14	10-8
2019-20	Baylor ³	26-4	15-3
2020-21	Baylor ¹	28-2	13-1
2021-22	Baylor ¹	27-7	14-4
2022-23	Baylor ¹	23-11	11-7
2023-24	Baylor ¹	2-0	0-0
TOTAL	21st season	442-244	188-164
BAYLOR	20th season	422-233	176-162

- ‡ Baylor played no non-conference schedule due to NCAA sanctions.
- * Two of Baylor's wins were credited to interim head coach Jerome Tang.

 1 NCAA Tournament Appearances | 2 NIT Appearances | 3 COVID-19 pandemic

DREW VS. 2023-24 OPPONENTS

DREW VS. 2023-24 OPPONENTS	5
OPPONENT	CAREER
Auburn	3-0
BYU	3-0
Cincinnati	0-1
Cornell	0-0
Duke	0-1
Gardner-Webb	0-0
Houston	1-0
Iowa State	20-16
John Brown	2-0
Kansas	8-28
Kansas City	2-1
Kansas State	18-18
Mississippi Valley	2-0
Nicholls	
Northwestern State	4-0
Oklahoma	19-23
Oklahoma State	25-18
Seton Hall	0-0
Texas	21-22
TCU	17-5
Texas Tech	24-15
UCF	0-0
West Virginia	
CAREER W-L TOTAL	442-244

3

MISCELLANEOUS STATISTICS Current Home Streak Won 1 Current Neutral Streak......Won 1 Last WinNov. 9 vs. John Brown (96-70) Last Home WinNov. 9 vs. John Brown (96-70) Last Neutral Win......Nov. 7 vs. Auburn (88-82) Last Road WinFeb. 27 at Oklahoma State (74-68) Last LossMarch 19 vs. Creighton (85-76) Last Home Loss March 4 vs. Iowa State (58-73) Last Neutral Loss......March 19 vs. Creighton (85-76) Last Road Loss Feb. 21 at No. 14 Kansas State (65-75)

2023-24 RECORD BY STARTING LINEUP

Dennis (g), Nunn (g), Walter (g), Bridges (f), Tchamwa Tchatchoua (f).... 2-0

RECORD WHEN			
		3-24	DREW
	ALL	B12	ERA
Leading or tied at halftime	1-0	0-0	342-56
Trailing at halftime	1-0	0-0	82-177
Shoot 50 percent or higher	1-0	0-0	189-12
Shoot lower than 50 percent	1-0	0-0	234-222
Shoot higher pct than opponent	1-0	0-0	356-29
Shoot lower percentage than opp	1-0	0-0	68-204
Opp. shoot lower than 50 percent	2-0	0-0	393-124
Opp. shoot 50 percent or higher	0-0	0-0	31-109
Score fewer than 60 points	0-0	0-0	18-54
Score 60-plus points	2-0	0-0	406-180
Score 70-plus points	2-0	0-0	349-79
Score 80-plus points	2-0 1-0	0-0 0-0	181-15 73-4
Score 90-plus points Score 100-plus points	0-0	0-0	27-0
• •		0-0	
Opp. score fewer than 50 points	0-0	_	44-1
Opp. score fewer than 60 points	0-0	0-0	154-9 303-57
Opp. score fewer than 70 points Opp. score fewer than 80 points	0-0 1-0	0-0	399-153
Opp. score 80-plus points	1-0	0-0	22-80
Opp. score 90-plus points	0.0	0-0	3-22
	1-0	0-0	313-90
More rebounds than opponent Equal/fewer rebounds than opp.	1-0	0-0	111-143
Fewer turnovers than opp.	1-0 1-0	0-0 0-0	233-78 191-155
Equal/more turnovers than opp.			
Games decided by 5 or fewer pts	0-0	0-0	83-68
OT games	0-0	0-0	21-7
Games as a ranked team	2-0	0-0	258-87
Games vs. AP ranked opponents	0-0	0-0	68-110
Games following a win	1-0	0-0	297-132
Games following a loss	1-0	0-0	126-101
More points in paint than opp.	1-0	0-0	290-92
Equal/fewer pts in paint than opp.	1-0	0-0	134-141
More points off TO than opp.	2-0	0-0	272-80
Equal/fewer pts off TO than opp.	0-0	0-0	152-153
More bench points than opp.	1-0	0-0	254-116
Equal/fewer bench points than opp.	1-0	0-0	170-117
More 2nd-chance points than opp.	2-0	0-0	258-125
Equal/fewer 2nd-ch. pts than opp.	0.0	0-0	166-108
		0-0	
Playing in November	2-0	_	92-18
Playing in December	0-0 0-0	0-0	94-20 97-69
Playing in January Playing in February	0-0	0-0	97-69 81-75
Playing in March	0-0	0-0	55-51
Playing in April	_	_	4-1
, o F			

NOTABLE STREAKS

- Baylor has taken a lead in 154-consecutive games (last wire-to-wire loss Dec. 1, 2018 at Wichita State).
- BU has won 80-straight when shooting a higher percentage than its opponent (last loss March 2, 2019 at K-State).
- Baylor has won 45-straight games when shooting 50% or higher (last loss March 18, 2018 vs. Mississippi State).
- Baylor has made 2 or more 3-pointers in 181 consecutive games (last on Jan. 2, 2018 vs. TCU).
- Baylor has made at least one 3-point FG made in 1,032 straight games the last time Baylor failed to make a 3-pointer was over 33 years ago, on Feb. 21, 1990 vs. Texas Tech (0-8).
- BU has appeared in 12-straight AP Polls, the 12th-longest active streak in the nation.

WALKED THE WALK, NOW TALKING THE TALK

- Former BU Player Pat Nunley (1978-81) is entering his 43rd season as a radio analyst for Baylor men's basketball.
- Nunley was named to the Baylor Hall of Fame class of 2023, enshrined on Nov. 3, 2023.
- Playing alongside Southwest Conference Hall of Famer Terry Teagle and first-round pick Vinnie Johnson, Nunley averaged a career-best 12.3 points per game as a junior in 1979-80.
- Nunley started for four years with the Bears, and was named the Bill Henderson SWC Sportsman of the year in
- His fellow 2023 inductees include J.D. Walton (Football), Ken Quesenberry (football), Max Muncy (baseball), Denes Lukacs (tennis), Stan Curry (track and field), Sandy Forsythe Massey (track and field) and Tiffany Townsend (track and field).

HOLDING OFF JOHN BROWN

- BU improved to 19-2 in home openers under Scott Drew (five straight)
- Baylor shot .563 from the field it's highest shooting percentage, since it shot .567 from the field against McNeese last season (11/23/22).
- The Bears pulled down 21 offensive rebounds, the most since they secured 22 in the season opener against Mississippi Valley last season
- Langston Love matched a career high with 20 points on a career-high eight field goals.
- With 15 points, Jayden Nunn scored in double figures for the 26th time in his career and the first time at Baylor.

CAUGHT THE TIGERS BY THE TAIL

- Trailing by 9 at the half and 6 with 6-minutes to play, BU used a 13-2 run over the next five minutes to take control of the game and open the season with a win against a power conference opponent for the first time since Colorado in 2013.
- BU improved to 19-2 in season openers under **Scott Drew** (five-straight wins).
- Five-star freshman Ja'Kobe Walter burst out of the gates with 28-points, the most by a freshman in a debut in program history.
- Walter is one of four freshman in Big 12 history to score at least 28 points in his debut, and the only one to do it against a power conference opponent.
- Walter went a perfect 10-for-10 from the free throw line making him the ninth different player in program history to shoot 1.000 percent from the line [min. 10 attempts]

ELEVEN CONSECUTIVE POSTSEASON BERTHS

- Baylor is on a school-record streak of 11-consecutive postseason berths and has appeared in 14 of the last 15 postseasons. BU made seven postseason appearances in the program's 97 seasons prior to the Scott Drew era.
- Baylor is 1 of 8 teams to appear in every postseason since 2012, joining Gonzaga, Iona, Kansas, Michigan State, Oregon, Saint Mary's and Virginia.
- BU earned NCAA bids in 2012, 2014, 2015, 2016, 2017, 2019, 2021, 2022, and 2023 and NIT bids in 2013 and 2018.
- Baylor has appeared in 13 of 14 postseasons since 2008. Prior to that, Baylor's only postseason berths were in 1946 (NCAA), 1948 (NCAA), 1950 (NCAA), 1987 (NIT), 1988 (NCAA), 1990 (NIT) and 2001 (NIT).

THREE-STRAIGHT TOP-THREE SEEDS

- Last season, Baylor earned its third-straight top-three seed for a third-straight NCAA Tournament joining Kansas, Gonzaga and Purdue as the only four teams to accomplish that.
- 2023 marked the fourth time BU has earned a No. 3 seed after also doing it in 2010, 2012, 2015 and 2017.
- Baylor has earned a top-3 seed in 7 of the last 13 NCAA Tournaments.
- BU is 17-6 in NCAAT games as the higher seed, but 2021 was the first time as a higher seed after the Sweet 16.
- BU is 3-5 in NCAAT games as the lower/same seed, though four of those five losses were to top-2 seeds.

A TOP-25 STAPLE

- BU has now been ranked in 71 of the last 72 AP Polls.
- BU spent a school-record 54 weeks in the AP Top-10 from Dec. 16, 2019-Dec. 5, 2022.
- Baylor set a school-record streak of 65-straight weeks ranked in the AP Top 25 (previous record was 25). The streak lasted from Nov. 5, 2019 to Jan 9, 2023 (1,161 Days).

THE BIG 12'S MOST WINS ON CONFERENCE CHALLENGES

- Baylor is 13-4 in conference challenges 8-2 in Big 12/SEC Challenge, 3-1 in Big 12/Pac-12, 2-1 in Big 12/Big East.
- Baylor's 13-4 record in conference challenges (Big 12-Big East, Big 12/SEC, Big 12/Pac-12) is best in the Big 12, followed by Kansas at 11-7, OSU at 11-7, Texas Tech at 10-8, Iowa State at 9-8, Texas at 8-8, OU at 9-9, TCU at 6-7, K-State at 6-11 and WVU at 5-9.

SUCCESS IN TOURNAMENTS

- Baylor is 40-13 in regular-season tournaments during the Drew era, including titles in 4 of the last 5 tournaments.
- BU is 27-5 in its eight regular-season tournaments since 2013-14, going 3-1, 3-1, 3-1, 4-0, 4-0, 3-1, 3-0, 3-0 and 1-1.
- BU advanced to championship games in the 2007 Paradise Jam (won), 2008 76 Classic (lost), 2011 Las Vegas
 Classic (won), 2013 Maui Invitational (lost), 2014 Las Vegas Invitational (lost), 2016 Battle 4 Atlantis (won), 2017
 Hall of Fame Classic (won), 2019 Myrtle Beach Invitational (won) and 2021 Battle 4 Atlantis (won).
- Baylor has won six regular-season tournament titles under Drew 2021 Battle 4 Atlantis, 2019 Myrtle Beach Invitational, 2017 Hall of Fame Classic, 2016 Battle 4 Atlantis, 2011 Las Vegas Classic and 2007 Paradise Jam.

RANKED IN EVERY AP TOP 25 SPOT IN LAST 8 YEARS

- Baylor has been ranked in every AP Top 25 spot at some point in the last 8 years (since March 2, 2015).
- The Bears were ranked in every AP Top 10 spot at some point over the last three seasons (since Dec. 6, 2021).

RANK - LAST TIME
No. 14 – Feb. 6, 2023
No. 15 - Feb. 1, 2016
No. 16 – Oct. 21, 2019
No. 17 – Jan. 23, 2023
No. 18 – Dec. 2, 2019
No. 19 – Jan. 2, 2023
No. 20 – Oct. 16, 2023
No. 21 – Jan. 16, 2023
No. 22 - Nov. 20, 2017
No. 23 – Dec. 4, 2017
No. 24 - Nov. 18, 2019
No. 25 - Nov. 13, 2017

SCOTT DREW COACHING TREE

- Four current Division I head coaches took their first DI head coaching jobs after stints on Scott Drew's BU staff.
- Jerome Tang is in his second year as head coach at Kansas State. He was a member of Drew's original Baylor staff in 2003-04 and spent 19 years with Drew.
- Grant McCasland is in his first season as head coach at Texas Tech. He spent five years as a Baylor assistant before taking over as Arkansas State head coach for one season in 2016-17.
- Matthew Driscoll is in his 15th season as head coach at North Florida after six seasons as a Baylor assistant.
- Paul Mills is in his first season as head coach at Wichita State. He was a member of Drew's original Baylor staff in 2003-04 and spent 14 years with Drew, the final eight as an assistant coach.
- All four former assistants have led their teams to NCAA Tournaments Driscoll led UNF to the 2015 NCAA
 Tournament, while McCasland took UNT to the 2021 Second Round and Mills took ORU to the 2021 Sweet 16.
- Additionally, McCasland led North Texas to the NIT Championship in 2023, prior to leaving for Texas Tech.
- Drew is 0-2 all time when facing a former assistant as a head coach.

PROTECTING HALFTIME LEADS

- Baylor is 114-12 when leading at halftime since the start of 2017-18.
- Baylor has won 89% of its games (233-29) when leading at the half in the last 10+ seasons ... 1-0 in 2023-24, 19-5 in 2022-23 20-3 in 2021-22, 24-0 in 2020-21, 21-2 in 2019-20, 15-3 in 2018-19, 15-0 in 2017-18, 18-3 in 2016-17, 18-2 in 2015-16, 21-7 in 2014-15, 18-2 in 2013-14, 17-1 in 2012-13 and 26-1 in 2011-12.
- BU has won 42% of games in which it's been tied or trailing at the half since 2011-12, going 63-86 in those.

SECOND-MOST WINS AMONG BIG 12 TEAMS IN LAST DECADE

- Baylor's 297-117 record since 2011-12 trails only Kansas (334-86) among Big 12 teams.
- Houston (186-118) is third, Cincinnati (284-119) is fourth, BYU (277-131) is fifth, West Virginia (245-163) is sixth, Texas (242-164) is seventh, Iowa State (239-162) is eighth, Oklahoma (231-161) is ninth, Kansas State (233-169) is 10th, UCF (211-164) is 11th, Texas Tech (221-174) is 12th, Oklahoma St. (217-177) is 13th and TCU (209-191) is 14th.
- Baylor has averaged 24.6 wins per season over the last 11 seasons since 2011-12.

NON-CONFERENCE HIGHLIGHTS

- Baylor is 13-2 against the Big East during the Drew era.
- The Bears are 19-11 against the SEC during the Drew era, including 14-7 since 2012-13.
- Baylor is 5-0 against Big Ten teams since 2016 with two wins over Michigan State and Wisconsin, along with a win over Illinois.
- The Bears are 11-1 against their last 12 Pac 12 opponents, with wins in each of their last 6 meetings against teams from out west.
- Drew is 6-6 against the ACC since BU's first year without scholarship restrictions in 2007-08.

2023-24 HONORS

JALEN BRIDGES

Preseason All-Big 12 (Honorable Mention)
Julius Erving Preseason Top-20

RAYJ DENNIS

Preseason All-Big 12 (Honorable Mention)

JA'KOBE WALTER

Preseason Big 12 Freshman of the Year Jerry West Award Preseason Top-20

GAME	BAYLOR	OPPONE
vs. Auburn	1.14	1.06
John Brown	1.33	0.97
Gardner-Webb	_	_
Kansas City	_	_
vs. Oregon State	-	-
vs. Florida/Pitt	_	_
Nicholls	_	_
Northwestern State	_	_
Seton Hall	_	_
vs. Michigan State	-	_
vs. Duke	_	_
Mississippi Valley State	_	_
Cornell	_	_
at Oklahoma State	_	_
BYU	_	-
Cincinnati	_	_
at Kansas State	_	_
at Texas	_	_
TCU	_	_
at UCF	_	-
Iowa State	_	_
Texas Tech	_	_
at Kansas	_	_
Oklahoma	_	_
at West Virginia	_	-
at BYU	_	_
Houston	_	_
at TCU	_	_
Kansas	_	_
Texas	_	-

KENPOM RANKIN	GS (2023-24 SE	(ASON
CATEGORY	NATIONAL	BIG 12
Team Rankings — +23.70	7th	3rd
Adj. Offensive Eff. — 115.5	3rd	1st
Adj. Defensive Eff. — 91.8	25th	8th

LARGEST	LEADS	S & DEFI	CITS	
	W/L	HALFTIME	LARGEST	LARGES
	SCORE	MARGIN	LEAD	DEFICIT
vs. Auburn	88-82	-9	6	9
JOHN BROWN	96-70	+13	31	3
GARDNER-WEBB	_	_	_	_
KANSAS CITY	_	_	_	_
vs. Oregon State	-	_	-	-
vs. Florida or Pitt	-	-	-	-
NICHOLLS	-	_	_	_
NWST	-	_	_	_
SETON HALL	-	_	_	_
vs. Michigan St.	-	-	_	_
vs. Duke	_	-	_	-
MISS. VALLEY	_	-	_	_
CORNELL	_	-	_	_
at Ok. State	_	-	_	_
BYU	-	-	_	-
CINCINNATI	-	-	_	_
at Kansas State	_	-	_	_
at Texas	_	_	_	_
TCU	_	_	_	_
at UCF	-	-	_	_
IOWA STATE	_	_	_	_
TEXAS TECH	_	_	_	_
at Kansas	_	_	_	_
OKLAHOMA	_	_	_	_
at West Virginia	-	-	_	-
at BYU	_	-	_	_
HOUSTON	_	-	_	_
at TCU	-	-	-	-
KANSAS	_	-	-	_
TEXAS	-	-	_	_
at Texas Tech	-	-	-	_

GAME TRI	ENDS			
	W/L	TIME	TIME	TIME
	SCORE	LEADING	TRAILING	TIED
vs. Auburn	W, 88-82	11:08	25:20	3:32
JOHN BROWN	W, 96-70	37:09	2:40	0:11
GARDNER-WEBB	_	_	_	_
KANSAS CITY	_	_	_	_
vs. Oregon State	_	_	_	_
vs. Florida or Pitt	_	_	_	_
NICHOLLS	_	_	_	_
NWST	_	_	_	_
SETON HALL	_	_	_	_
vs. Michigan St.	_	_	_	_
Bul.				
vs. Duke	_	_	_	_
MISS. VALLEY Cornell	_	_	_	_
at Oklahoma State	. –	_	_	_
BYU	-	_	_	_
DIU	_	_	_	_
CINCINNATI	_	_	_	_
at Kansas State	_	_	_	_
at Texas	_	_	_	_
TCU	_	_	_	_
at UCF	_	_	_	_
IOWA STATE	_	_	_	_
TEXAS TECH	_	_	_	_
at Kansas	_	_	_	_
OKLAHOMA	_	_	_	_
at West Virginia	_	_	_	_
_				
at BYU	_	_	_	_
HOUSTON	_	_	_	_
at TCU	_	_	_	_
KANSAS	_	_	_	_
TEXAS	_	_	-	-
at Texas Tech	_	_	_	_
at . 0/400 1 0011				
TOTAL		48:17 (60.4%)	27:00 (33.8%)	3:43 (4.7%)

POINT GUARDS THRIVE IN DREW'S SYSTEM

- Twelve of Baylor's 13 starting point guards during the **Scott Drew** era have earned All-Big 12 recognition.
- Baylor's starting point guard has earned All-Big 12 recognition in 17 of 18 seasons since 2004-05.
- Adam Flagler (2023), James Akinjo (2022), Jared Butler (2019, 2020, 2021), Davion Mitchell (2020, 2021), Makai Mason (2019), Manu Lecomte (2017, 2018), Lester Medford (2016), Kenny Chery (2014, 2015), Pierre Jackson (2012, 2013), Tweety Carter (2010), Curtis Jerrells (2007, 2008, 2009) and Aaron Bruce (2005, 2006, 2007) have earned All-Big 12 recognition.

54 PRO PLAYERS IN DREW ERA

- In Scott Drew's 20 years at Baylor, 54 of his players have gone on to professional careers.
- Eight Bears are currently on NBA rosters Kendall Brown (Pacers), Jared Butler (Wizards), Keyonte George (Jazz), Davion Mitchell (Kings), Royce O'Neale (Nets), Taurean Prince (Lakers), Jeremy Sochan (Spurs) and Ishmail Wainright (Trail Blazers).
- In addition to the eight current NBA players, eight more of Drew's former players have played in the NBA (most recent team) – Quincy Acy (Raptors), Freddie Gillespie (Raptors), Pierre Jackson (Mavs), Cory Jefferson (Suns), Perry Jones III (Thunder), Quincy Miller (Kings), Johnathan Motley (Clippers) and Ekpe Udoh (Jazz).
- With his selection to the rookie team in the Rising Stars Challenge in 2023, **Jeremy Sochan** became the first player in program history to be a participant in the NBA's All-Star Weekend.

HISTORY OF DEVELOPMENT WITH REDSHIRTS

- Baylor has a track record of success when redshirting players. Adam Flagler, Davion Mitchell, MaCio Teague, Freddie Gillespie, Mark Vital, Ekpe Udoh, Johnathan Motley, Cory Jefferson, Brady Heslip, Jo Lual-Acuil Jr., Manu Lecomte have all gone on to professional careers after redshirting.
- Jonathan Tchamwa Tchatchoua redshirted in 2019-20 while sitting out to satisfy NCAA transfer rules,
 Langston Love redshirted during the 2021-22 season and Dantwan Grimes elected to redshirt for 2022-23.
- Freshman Omar Adegbola has elected to use a redshirt year in 2023-24.

BAYLOR BASKETBALL ON THE RADIO

- Baylor basketball is aired live via the Baylor Sports Media Network from Playfly on ESPN Central Texas and Flagship station 1660AM/92.3 FM ESPN Radio (KRZI) in Waco and worldwide on Sirius/XM Radio.
- Games are broadcast by the "Voice of the Bears" John Morris, who was named NSMA 2019 Texas co-Sportscaster of the Year on Jan. 13, 2020, and Baylor Hall of Famer Pat Nunley.
- Morris is in his 40th year doing BU broadcasts (29th full-time), and Nunley is in his 43rd season as analyst.
- All of Baylor's games can be heard live on the Internet at https://www.centexsportsfan.com.

OFFENSIVE REBOUNDING A BAYLOR STAPLE

- BU led the conference (2nd in the nation) in offensive rebound % (34.4%) according to KenPom in 2022-23.
- Baylor has ranked top-13 nationally in offensive rebounding percentage in nine of the last 10 seasons since 2013-14, including six times ranked in the nation's top-5. The Bears only cracked the top-20 once in Drew's first 10 years
- Baylor finished ranked No. 13 nationally in 2021-22, No. 5 nationally in 2020-21, No. 8 in 2019-20, No. 2 in 2018-19, No. 9 in 2017-18, No. 3 in 2016-17, No. 4 in 2015-16, No. 1 in 2014-15 and No. 3 in 2013-14. Prior to that top-10 streak, BU's best rank was No. 16 in 2011-12.

BREAKTHROUGH IN BIG 12

- BU is 152-92 in Big 12 play in 14 seasons since 2010 after going 59-149 in the league's first 13 seasons.
- BU is 166-110 in Big 12 play in 16 seasons since 2008 after going 45-131 in the league's first 11 seasons.
- Baylor is 71-55 in Big 12 road games since 2012, second-best in the league behind only Kansas (81-47).
- BU has won 8+ Big 12 games in 12-straight seasons after winning 8+ just 3 times in the league's first 15 years.
- BU has double-digit Big 12 wins in five-straight seasons, 8 of the last 9 years and 10 of the last 14 seasons. BU didn't reach double-digit Big 12 wins in any of its first 13 years in the league before reaching 10+ for the first time in 2010.

DREW IS THIRD BIG 12 COACH TO REACH 150 CONFERENCE WINS

- Scott Drew joined Rick Barnes and Bill Self as the only coaches to reach 150 Big 12 wins on March 4, 2021 vs. OSU.
- Drew needed 136 games over 2,940 days for his first 50 Big 12 wins (50-86), 88 games over 1,821 days for his next 50 Big 12 wins (50-38) and only 77 games over 1,493 days for his next 50 Big 12 wins (50-27).

IMPRESSIVE NON-CONFERENCE NUMBERS AT HOME

- Baylor is 82-4 in its last 86 non-conference home games dating back to Dec. 12, 2012.
- Baylor is 146-16 in non-conference home games in the **Drew era**, including 117-8 since 2007-08.
- Baylor is 62-8 in home games against unranked opponents (including Big 12 play) since 2016-17.

GRADUATING 91 PERCENT OF SENIORS

- Since Scott Drew took over the Baylor Basketball program in 2003, 40 of 44 scholarship players who have
 played their final years of collegiate eligibility under Drew have graduated from Baylor.
- Players recruited by Drew to graduate at Baylor: Tim Bush, Patrick Fields, Aaron Bruce, Mamadou Diene, Delbert Simpson, Curtis Jerrells, Henry Dugat, Kevin Rogers, Tweety Carter, Josh Lomers, Ekpe Udoh, Fred Ellis, Quincy Acy, Anthony Jones, J'mison Morgan, A.J. Walton, Cory Jefferson, Brady Heslip, Gary Franklin, Kenny Chery, Royce O'Neale, Lester Medford, Rico Gathers, Taurean Prince, Al Freeman, Johnathan Motley, Ishmail Wainright, Manu Lecomte, Jo Lual-Acuil Jr., Nuni Omot, Jake Lindsey, King McClure, Freddie Gillespie, Devonte Bandoo, MaCio Teague, Jared Butler, Mark Vital, Flo Thamba, Matthew Mayer and Adam Flagler.

BEST IN TEXAS

- Baylor is 81-22 against in-state opponents since the start of the 2011-12 season, and the Bears have advanced deeper into postseason play than any of Texas' 23 Division I teams in five of the last ten seasons.
- BU is a combined 93-26 against Lone Star State teams over the last 14 seasons after going 10-27 against in-state teams in Scott Drew's first six seasons at Baylor (5-2 in 2022-23, 5-2 in 2021-22, 6-0 in 2020-21, 6-1 in 2019-20, 4-5 in 2018-19, 6-3 in 2017-18, 7-1 in 2016-17, 9-3 in 2015-16, 10-1 in 2014-15, 6-3 in 2013-14, 7-1 in 2012-13, 10-0 in 2011-12, 5-3 in 2010-11 and 9-1 in 2009-10).
- Additionally, 10 of the 30 NBA Draft picks from Texas colleges since 2012 have come from Baylor. Texas (seven), SMU (three), Texas Tech (three), Texas A&M (two), Houston (two), North Texas (one), TCU (one) and UT Arlington (one) have also had players selected in the last 10 NBA Drafts.

BIG 12 BOASTS SOME OF THE BEST

- The Big 12 has won two of the last three NCAA men's basketball national championships, played in three of the last four national championship games and appeared in four of the last five Final Fours.
- It's the only conference to have a representative in the title game in three of the last four seasons.
- in 2021 and 2022, The Big 12 becamse the first conference to win back-to-back national championships since the ACC in 2009 and 2010.
- 57% percent of the current Big 12 institutions have advanced to the Final Four since 2002, the highest percentage among conferences.
- The Big 12 finished first in conference NET average last season and has led the nation in NET/RPI ratings six of the last nine seasons. The Big 12 also led all leagues in strength of schedule.

REER (2 at BU) (20 at BU) (1 at BU) (18 at BU) (2 at BU)
(2 at BU) (20 at BU) (1 at BU) (18 at BU) (2 at BU)
(20 at BU) (1 at BU) (18 at BU) (2 at BU)
(1 at BU) (18 at BU) (2 at BU)
(18 at BU) (2 at BU)
(2 at BU)
REER
(1 at BU)
(9 at BU)
1 at BU)
0 at BU)
REER
0 at BU)
REER
O at BU)
4 at BU)
1 at BU)
0 at BU)
REER
REER (0 at BU)
(O at BU)
(0 at BU) 2 at BU)
(0 at BU) 2 at BU)
(O at BU) 2 at BU) O at BU)

SPECIALTY STATISTICS

[PP - Paint; POT - Turnovers; 2nd - Second chance; BP - Bench]

[[1 - 1 a]][1, 1 0 1 - 1 0	BAYLOR-C			DI - Dellel
OPPONENT	PP	POT	2ND	BP
vs. Auburn	32-34	18-16	17-12	25-39
John Brown	66-28	25-16	18-16	52-15
Gardner-Webb	-	_	_	_
Kansas City	-	_	_	_
vs. Oregon State	-	_	_	_
vs. Florida/Pitt	_	_	_	_
Nicholls	-	_	_	_
Northwestern State	-	-	-	_
Seton Hall	-	_	_	_
vs. Michigan State	-	-	_	_
vs. Duke	_	_	_	_
Mississippi Valley	-	_	_	_
Cornell	_	_	_	_
at Oklahoma State	-	-	_	_
BYU	-	_	_	_
Cincinnati	_	_	_	_
at Kansas State	_	_	_	_
at Texas	-	_	_	_
TCU	-	_	_	_
at UCF	-	_	_	_
Iowa State	-	_	_	_
Texas Tech	-	-	_	_
at Kansas	-	_	_	_
Oklahoma	-	-	_	_
at West Virginia	_	_	-	_
at BYU	-	_	-	_
Houston	-	_	_	_
at TCU	-	-	_	_
Kansas	-	_	_	_
Texas	_	_	_	_
at Texas Tech	_	_	-	_
BAYLOR TOTAL	98	43	35	77
Baylor Average	49.0	21.5	17.5	38.5
OPP TOTAL	62	32	28	54
Opp Average	31.0	16.0	14.0	27.0
Spp Attorage	01.0	10.0	11.0	27.0

RUN TRACKER		
GAME	BAYLOR	OPPONENT
vs. Auburn	11-0	7-0
John Brown	13-0	6-0
Gardner-Webb		
Kansas City		

vs. Florida/Pitt Nicholls Northwestern State Seton Hall vs. Michigan State

vs. Oregon State

vs. Duke Mississippi Valley Cornell Oklahoma State BYU

Cincinnati at Kansas State at Texas TCU at UCF

lowa State Texas Tech at Kansas Oklahoma at West Virginia

at BYU Houston at TCU Kansas

8

at Texas Tech

FERRELL CENTER RECORDS

BAYLOR

INDIVIDUAL

Points, Game: 43 — LaceDarius Dunn vs. Morgan State, 1/4/11
Points, Half: 29 — LaceDarius Dunn vs. Morgan State, 1/4/11 [2nd half]
Field Goals Made: 14 — Makai Mason vs. TCU, 2/2/19 [20 attempts]

Field Goals Attempted: 27 — LaceDarius Dunn vs. Hartford, 11/15/09 [11 made]

Field Goal Percentage (minimum 10 made):

91.7 — Terry Black vs. North Texas, 12/21/99 [11-of-12]

3-Point Field Goals Made: 10 - LaceDarius Dunn vs. Morgan State, 1/4/11 [18 attempts];

MaCio Teague vs. Texas Tech, 3/7/21 [12 attempts]

3-Point Field Goals Attempted: 18, twice — Aundre Branch vs. Tulsa, 1/5/93 [8 made];

LaceDarius Dunn vs. Morgan State, 1/4/11 [10 made]

3-Point Field Goal Percentage (minimum 5 made):

1.000 — John Lucas III vs. Cal State Fullerton, 11/29/01 [5-of-5]

Free Throws Made: 17 — Pierre Jackson vs. Arizona State, 3/22/13 [21 attempts]

Free Throws Attempted: 21 — Pierre Jackson vs. Arizona State, 3/22/13 [17 made]

Free Throw Percentage (minimum 12 made):

1.000— David Wesley vs. Arkansas, 2/10/90 [12-of-12] **Rebounds:** 28 — Rico Gathers vs. Huston-Tillotson, 1/21/15

Assists: 19 — Nelson Haggerty vs. Oral Roberts, 3/27/93

Blocked Shots: 10, twice — Brian Skinner vs. Eastern Washington, 11/29/97;

Ekpe Udoh vs. Morgan State, 1/6/10 **Steals**: 8 — Joey Fatta vs. Iowa State, 12/5/90

Turnovers: 9, twice - Terry Black vs. North Texas, 12/21/99;

A.J. Walton vs. Oklahoma State, 1/22/11

TEAM

Points, Game: 118 — vs. Savannah State, 12/17/17 Points, Half: 64 — vs. Oral Roberts, 3/27/93 [1st half]

 $\textbf{Points, Combined: } 226-vs. \ Oral \ Roberts, \ 3/27/93$

Margin of Victory: 69 — vs. Hardin-Simmons, 1/19/13 [107-38] Margin of Defeat: 31 — vs. Texas Tech, 2/11/95 [91-122] Points in a Loss: 100 — vs. Texas, 1/23/95 [100-107, 0T]

Field Goals Made: 46, twice — vs. Texas State, 11/28/89 [95 attempts];

vs. Oral Roberts, 2/27/93 [82 attempts]

Field Goals Attempted: 95 — vs. Texas State, 11/28/89 [46 made]
Field Goal Percentage: .661 — vs. Texas Southern, 12/14/17 [41-of-62]
3-Point Field Goals Made: 18 — vs. Central Arkansas, 11/5/19 [33 attempts]

3-Point Field Goals Attempted: 37 - vs. Northwestern State, 11/27/02 [9 made]

3-Point Field Goal Percentage (minimum 10 made):

.706 — vs. Central Arkansas, 11/10/17 [12-of-17]

Free Throws Made: 36 — vs. Texas, 1/5/13 [45 attempts]

Free Throws Attempted: 49 — vs. Rice, 1/23/93 [33 made]

Free Throw Percentage (minimum 10 made): 1.000 - vs. TCU, 1/11/14 [21-of-21]

 $\label{eq:Rebounds: 69-vs. North Texas, 12/17/88} \\ \textbf{Assists: } 33-vs. \ Oral \ Roberts, 3/27/93 \\ \textbf{Blocked Shots: } 15-vs. \ Morgan \ State, 1/6/10 \\ \end{cases}$

Steals: 21 - vs. Iowa State, 12/5/90

Turnovers: 29 - vs. Alaska-Fairbanks, 11/30/99

FERRELL CENTER RECORDS

OPPONENT

INDIVIDUAL

Points, Game: 44 — Michael Beasley, Kansas State (2/23/08)

Points, Half: 28 — Michael Beasley, Kansas State (2/23/08) [1st half]

Field Goals Made: 17 — Ray Thompson, Oral Roberts (2/27/93) [32 attempts]

Field Goals Attempted: 32, twice — Ray Thompson, Oral Roberts (2/27/93) [17 made];

C.J. McCollum, Lehigh (11/9/12) [14 made]

Field Goal Percentage (minimum 10 made):

81.3 — Daniel Gibson, Texas (1/21/06) [13-of-16]

3-Point Field Goals Made: 9 — Daniel Gibson, Texas (1/21/06) [12 attempts] **3-Point Field Goals Attempted:** 19 — Cory Carr, Texas Tech (2/15/97) [4 made]

3-Point Field Goal Percentage (minimum 5 made): 100.0, twice — Jeff Hawkins, Kansas (1/25/05) [5-of-5]; Darius Williams, Prairie View A&M (11/12/18) [5-of-5]

Free Throws Made: 15 — Michael Beasley, Kansas State (2/23/08) [15 attempts]
Free Throws Attempted: 19 — Damon Hancock, SMU (11/27/01) [12 made]

Free Throw Percentage (minimum 12 made):

1.000 — Michael Beasley, Kansas State (2/23/08) [15-of-15] 1.000 — Barry Brown, Kansas State (1/22/18) [12-of-12]

Rebounds: 23 - Tony Berg, UMKC (12/3/96)

Assists: 12, twice — last by Andres Torres, Hartford (11/15/09)
Blocked Shots: 9 — Sagaba Konate, West Virginia (2/20/18)
Steals: 7, several times — last by Xavier Henry, Kansas (1/20/10)

Turnovers: 9, four times - last by Brandon Riley, South Carolina State (11/22/11)

TEAM

Points, Game: 122 — by Texas Tech, 2/11/95
Points, Half: 65 — by Texas Tech, 2/11/95 [2nd half]
Points in a Loss: 102 — by TCU, 2/27/93 [124-102]
Field Goals Made: 39 — by Oklahoma, 2/26/05 [59 attempts]
Field Goals Attempted: 81 — by Texas Tech, 2/11/95 [37 made]
Field Goal Percentage: .661 — by Oklahoma, 2/26/05 [39-of-59]
3-Point Field Goals Made: 20 — by Savannah State, 12/17/17 [51 att]
3-Point Field Goals Attempted: 51 — by Savannah State, 12/17/17 [20 made]

3-Point Field Goal Percentage (minimum 10 made): .625 — by Wichita State, 12/2/17 [10-of-16]

Free Throws Made: 28 — by Arizona, 12/7/19 [34 attempts]
Free Throws Attempted: 36 — by South Carolina, 11/12/13 [25 made]

Free Throw Percentage (min. 10 made): .929 [13-of-14] — by Northwestern State, 12/8/15

Rebounds: 53 — by TCU, 12/7/02 Assists: 30 — by Texas Tech, 2/12/02 Blocked Shots: 13 — by West Virginia, 2/20/18 Steals: 18 — by Alaska-Fairbanks, 11/30/99

FERRELL CENTER

The Ferrell Center, home to Baylor's basketball and volleyball programs for more than 30 years, continues to undergo upgrades to maintain its standard as one of the region's finest facilities. The improvements have given the Bears the type of arena necessary to compete in the Big 12 Conference.

The most recent upgrade to the Ferrell Center was a new hardwood floor installed prior to the 2014-15 season. Baylor also added a state-of-the-art, center-hung video board built by Mitsubishi in October 2010. The video board includes four LED screens, each measuring 8.53 feet by 16.01 feet. The lower LED ring is 2.93 feet by 15.96 feet and the upper LED ring is 2.13 feet by 25.82 feet. Weighing in at nearly 22,000 pounds, the total project cost \$3.2 million. In addition to the center-hung video board, Baylor also installed four upper corner boards that have video capability; those boards display in-game individual and team statistics. Four floor-level boards were installed as well as 12 upper arena ribbon boards located at each of the arena entrances.

Another major upgrade was the construction of the Lt. Jack Whetsel Jr. Practice Facility. The 42,990 square-foot addition includes the Hawkins practice courts, the Getterman Office Suites for the coaching staffs, and Gray's Gym, named by R.T. Gray in memory of his son, R.B. Gray. Other improvements include the Hall of Honor entry, the Stone Reception Room VIP area, as well as upgrades to the training room, media room and visiting locker room. The \$8 million Whetsel Practice Facility was dedicated on September 8, 2006. Previous upgrades to the Ferrell Center have included: new state-of-the-art locker rooms in 2004.

Built in 1988 at a cost of \$12.5 million, the gold-domed Ferrell Center is located on a 14-acre tract on the corner of University Parks Drive and Texas Highway 6 (LaSalle Avenue).

Capacity for basketball events is 10,284 and 6,000 for volleyball matches, while conventions, concerts, graduation exercises and convocations can seat 12,000.

The Ferrell Center is named in memory of Charles Robert Ferrell, who

died in 1967 during his sophomore year at Baylor. The arena is named in honor of Paul J. Meyer Sr., of Waco.

A major portion of the construction cost was provided by the estate of the late Mr. and Mrs. Monroe Ferrell of Houston, in memory of their son. Monroe Ferrell, a 1938 graduate of Baylor, operated a concrete pipe business in Houston until his death in December 1981, seven years after the death of his wife.

Other significant contributions came from Paul J. Meyer Sr., Emil H. Meyerhoff and the late J.E. and L.E. Mabee Foundation of Tulsa, Okla. Meyer is founder and chairman of the board of Success Motivation International, Inc., and of the Eureka Corporation. The Meyerhoff estate, through the auspices of executor Bill Patterson of McAllen, provided the University with a large gift.

Groundbreaking for the Ferrell Center was held July 1, 1987, and a women's basketball game between Baylor and Texas State on Nov. 25, 1988, was the first sporting event held. The first men's basketball game was Nov. 29, 1988, a loss to San Diego State.

The height of the facility is 111 feet, and the dome covers three acres and weighs 175 tons. Lighting capacity on the floor is 150-foot candles. The arena is designed with 42-tiered levels of seats, including nine rows of retractable seats at courtside. Banquet accommodations can be arranged for 1,000 people on the main floor.

The lower level of the building houses some of the finest basketball locker rooms in the country. Customized wooden cabinet lockers have been built for both the men's and women's locker rooms. Also, on the lower level are visiting team locker rooms, coaches' and officials dressing rooms, a warming kitchen, media room, interview room and general storage.

The Ferrell Center has been the site of Dallas Mavericks exhibition games, and the facility has also hosted the Mavericks' and Phoenix Suns' training camps. Former President Ronald Reagan spoke to a Republican political rally in the first event held under the golden dome in 1988.

3,287

3,998

3,319

5,856

4,835

RECORD

4-11

9-6

11-3

11-3

ATTENDANCE

49,297

59,968

59,092

46,459

81,983

67,693

YEAR-BY-YEAR ATTENDANCE

15

15

14

14

MISCELLANEOUS
SEASON
Most Games Played: 20 — 2012-13
Highest Attendance : 161,047 — 2022-23 [18 games]
Highest Average Attandance : 9,473 — 2022-23 [161,047 in 18 games]
Most Wins: 16 — 2014-15 [16-2]
Most Losses: 11 — twice; 1988-89 [4-11] and 2003-04 [6-11]
Fewest Wins: 4 — twice; 1988-89 [4-11] and 2005-06 [4-4]
Fewest Losses: 0 — 2020-21 [11-0]


Fewe	st Losses: 0 — 20	20.21 [11.0]				1994-95	15	52,654	3,510	7-8 7-7
	00 200000 . 0 20	20 21 [11 0]				1995-96 1996-97	14 17	50,586 72,860	3,613 4,286	7-7 14-3
I TO	P 30 FERRE	LL CENTER CR	OWDS			1997-98	14	73,290	5,235	10-4
	ATTENDANCE	OPPONENT	DATE	W/L	SCORE	1998-99	15	40,338	2,689	5-10
1.	10,628	Kansas	2/26/22	W	80-70	1999-00	18	58,440	3,247	11-7
2.	10,627	Texas	3/5/11	L	54-60	2000-01	17	91,421	5,378	14-3
	10,627	Oklahoma State	1/7/17	W	61-57	2001-02	16	109,494	6,843	12-4
	10,627	Texas Tech	2/17/18	W	59-57	2002-03	16	108,292	6,768	10-6
	10,627	Kansas	2/22/20	L	61-64					
	10,627	Arkansas	1/28/23	W	67-64	2003-04	17	82,474	4,851	6-11
7.	10,617	Missouri	1/21/12	L	88-89	2004-05	17	75,044	4,414	8-9
8.	10,596	Kansas	1/17/11	Ē	65-85	2005-06 2006-07	8	50,857	6,357	4-4
9.	10,562	Texas	3/6/10	w	92-77	2005-07	18 16	109,174 116,015	6,065 7,251	13-5 12-4
10.	10,545	Texas A&M	3/5/08	Ë	57-71	2007-00	10	110,013	7,231	12-4
11.	10,521	Texas	2/16/08	Ē	77-82	2008-09	19	134,256	7,066	14-5
12.	10.499	Texas	2/25/23	w	81-72	2009-10	16	119,305	7,457	15-1
13.	10,496	Texas	1/26/02	ï	63-69	2010-11	18	125,899	6,994	15-3
14.	10,475	Kansas	1/11/97	ī	68-87	2011-12	17	134,541	7,914	14-3
15.	10,407	Texas A&M	2/14/09	W	72-68	2012-13	20	134,108	6,705	15-5
16.	10,393	Oklahoma	1/26/08	Ü	71-77					
17.	10,343	Texas Tech	2/4/23	W	89-62	2013-14	17	115,696	6,806	13-4
18.	10,334	Kansas	2/8/12	ï	54-68	2014-15	18	119,691	6,650	16-2
19.	10,311	Texas	1/15/03	ī	71-82	2015-16	19	121,790	6,410	14-5
20.	10,305	West Virginia	2/15/20	W	70-59	2016-17	17	120,109	7,065	15-2
21.	10,299	Texas	1/28/12	W	76-71	2017-18	19	120,304	6,332	14-5
22.	10,287	Kansas State	2/18/12	ï	56-57	2018-19	18	111,916	6,218	13-5
23.	10,284	Miss. Valley State	11/7/22	W	117-53	2019-20	15	122,664	8,178	14-1
20.	10,284	Villanova	12/12/21	W	57-36	2020-21*	11	25,850	2,350	11-0
	10,284	Texas	2/12/22	W	80-63	2021-22	17	143,457	8,438	15-2
26.	10,219	Kansas	1/23/23	W	75-69	2022-23	18	161,047	9,473	15-3
27.	10,206	Oklahoma	1/23/16	i'	73-82			,	2,	
28.	10,193	Washington State	11/30/07	i	64-67	2023-24	1	9,414	9,473	1-0
29.	10,183	Colorado	1/6/01	W	61-56	Totals	564	3,224,892	5,718	385-169 (.694)
30.	10,094	Texas A&M	2/24/10	W	70-66				•	303-103 (.034)
50.	10,004	I GABS MONIVI	2/24/10	VV	70.00	· IIIax cada	เมง พ 2.356	due to COVID-19 restri	CHUNS	

YEARS 1988-89

1989-90

1990-91

1991-92 1992-93



11 — JALEN BRIDGES

F • 6-9 • 225 • SR. • 1L FAIRMONT, W. VA. (FAIRMONT SENIOR HS / WEST VIRGINIA)

SEASON HIGHS

Points: 13 vs. Auburn (11/7/23) FG: 4 vs. Auburn (11/7/23) FGA: 10 vs. Auburn (11/7/23) 3FG: 2 vs. Auburn (11/7/23) 3FGA: 6 vs. Auburn (11/7/23) FT: 3 vs. Auburn (11/7/23) FTA: 5 vs. Auburn (11/7/23)

Rebounds: 8 vs. Auburn (11/7/23) **Assists:** 2 vs. Auburn (11/7/23) vs. John Brown (11/9/23)

Turnovers: 2 vs. John Brown (11/9/23) **Blocks:** 2 vs. John Brown (11/9/23)

 $\textbf{Steals:} \ 2 \ vs. \ Auburn \ (11/7/23) \ vs. \ John \ Brown \ (11/9/23)$

Minutes Played: 31 vs. Auburn (11/7/23)

CAREER HIGHS

Points: — 28 vs. Iowa State (3/9/23) FG: — 10 vs. Iowa State (3/9/23) FGA: — 14 vs. Oklahoma State (1/11/22) 3FG: — 7 vs. Iowa State (3/9/23)

3FGA: - 8 vs. Texas Tech (2/5/22), vs. Iowa State (3/9/23)

FT: — 10 vs. Oklahoma State (1/11/22) FTA: — 10 vs. Oklahoma State (1/11/22) Rebounds: — 12 vs. TCU (3/4/21)

 $\textbf{Assists:} - 4 \ \text{vs. UCLA (11/20/22), at KSU (2/21/23)}$

Turnovers: — 3, vs. Syracuse (3/21/21) **Blocks:** — 5 vs. Pittsburgh (11/12/21)

Steals: - 3 , five times

Minutes Played: - 48 vs. Oklahoma (2/13/21)

MISCELLANEOUS		
	23-24	BU RECORD
Double-Figure Points:	1	16-3
20+ Points:	-	1-1
5+ Assists:	-	_
Led team in Points:	_	3-1
Led team in Rebounds:	1	10-4
Led team in Assists:	-	2-0
Led team in Blocks:	_	14-5
Led team in Bench Points:	-	-

BRIDGES NOTEBOOK

- Transfer from West Virginia, has started 86-straight games dating back to his time at West Virginia
- Had a team-high eight rebounds to go along with 13 points in season-opening win over Auburn (11/7/23)
- BU's lone returning starter from last year's team, and only returning player who averaged more than 20-minutes per game.
- Named to the Julius Erving Preseason Top-20
- Preseason All-Big 12 Honorable Mention
- One of two players to start all 34 games for the Bears in 2022-23 (Flo Thamba)
- Led the team in rebounds (192) and blocks (35) in 2022-23
- Averaged 9.5 points and 7.0 rebounds in two NCAA Tournament games at West Virginia.
- Set a career high with 28 points on 10-of-11 shooting setting a Big 12 Tournament Record for 3-pt FG % (7-8, .875)
- Notched a team-high 18 points and pulled down 8 rebounds to lead BU past No. 8 Texas (2/25/23)
- Capped a nine-game double-figure scoring streak with a team-high 18 points against Texas Tech (2/4/23)
- Notched a double-double (10 points & 11 rebs) in return to WVU (1/11/23)
- Was BU's third-leading scorer in Canada Basketball's inaugural GLOBL JAM Tournament (9.8 PPG) in 2022
- Was the only player to start all 33 games for the Mountaineers in 2021-22
- Finished second on the team in rebounds per game (4.6) and fourth in points per game (8.4)
- Notched 11 double-figure scoring games with WVU in 2021-22
- Named to the 2020-21 All-Big 12 Freshman Team after averaging 5.9 points and 3.6 rebounds
- Shot 46.9 percent from the field and 40.9 percent from three-point range as a freshman
- Improved his free throw percentage from .714 in 2020-21 to .823 in 2021-22
- Scored 19 points and grabbed two steals in his first-career start at Oklahoma (1/2/21)
- Set career-highs with 22 points and 12 rebounds in his first career double-double vs. TCU (3/4/21)
- · Led Fairmont Senior High School to four-straight state championship games, winning two
- · Captain of the Class AA Boys All-State Basketball First Team by the West Virginia Sports Writers Association
- Won the Bill Evans Award in 2019, given annually to the state player of the year in West Virginia

						-							
2023-24 GAME-	BY-G <i>i</i>	ME											
OPPONENT	DATE	GS	MIN	FG	3FG	FT	OR-DR-TR	PF	Α	T	В	S	PTS
vs. Auburn	11/7	*	31	4/10	2/6	3/5	1-7-8	1	2	0	1	2	13
JOHN BROWN	11/9	*	22	2/4	0/2	0/0	2-0-2	1	2	2	1	2	4
GARDNER-WEBB	11/12												
KANSAS CITY	11/14												
vs. Oregon State	11/22												
vs. Pitt or Florida	11/24												
NICHOLLS	11/28												
NORTHWESTERN STATE	12/2												
SETON HALL	12/5												
vs. Michigan State	12/16												
vs. Duke	12/20												
MISSISSIPPI VALLEY	12/22												
CORNELL	1/2												
at Oklahoma State	1/6												
BYU	1/9												
CINCINNATI	1/13												
at Kansas State	1/16												
at Texas	1/20												
TCU	1/27												
at UCF	1/31												
IOWA STATE	2/3												
TEXAS TECH	2/6												
at Kansas	2/10												
OKLAHOMA	2/13												
at West Virginia	2/17												
at BYU	2/20												
HOUSTON	2/24												
at TCU	2/26												
KANSAS	3/2												
TEXAS	3/4												
at Texas Tech	3/9												

BRIDGES	5, Jaler	1																		
				Field G	oals	3-Poi	nt	F-Thro	ws		Rebo	unds							Sco	ring
SEASON	TEAM	GP-GS	MIN/AVG	FG-FGA	FG%	3FG-3FGA	3FG%	FT-FTA	FT%	OFF	DEF	TOT	AVG	PF-FO	Α	то	BLK	STL	PTS	AVG
2020-21	WVU	28-19	508/18.1	59-119	.496	27-66	.409	20-28	.714	49	52	101	3.6	46-0	9	14	12	14	165	5.9
2021-22	WVU	33-33	885/26.8	95-222	.428	37-114	.325	51-62	.823	66	91	157	4.8	65-1	26	24	22	32	278	8.4
2022-23	Baylor	34-34	927/27.3	125-247	.506	36-111	.324	63-81	.778	81	111	192	5.6	77-1	35	36	35	30	349	10.3
2023-24	Baylor	2-2	53/26.6	6-14	.429	2-8	.250	3-5	.600	3	7	10	5.0	2-0	4	2	2	4	17	8.5
TOTAL FO	R Baylor	36-36	980/27.2	131-261	.502	38-119	.319	66-86	.767	84	118	202	5.6	79-1	39	38	37	34	366	10.2
TOT	AL	97-88	2373/24.5	285-602	.473	102-299	.341	137-176	.778	199	261	460	4.7	190-2	74	76	71	80	809	8.3



10 — RAYJ DENNIS

G • 6-2 • 185 • RSR. • TR PLAINFIELD, ILL. (OSWEGO EAST HS / TOLEDO)

SEASON HIGHS

Points: 16 vs. John Brown (11/9/23) FG: 8 vs. John Brown (11/9/23) FGA: 12 vs. John Brown (11/9/23) 3FG: 1 vs. Auburn (11/7/23) 3FGA: 1 vs. John Brown (11/9/23) FT: 2 vs. Auburn (11/7/23) FTA: 2 vs. Auburn (11/7/23) **Rebounds:** 4 vs. Auburn (11/7/23) Assists: 8 vs. John Brown (11/9/23) Turnovers: 7 vs. Auburn (11/7/23) Blocks: -Steals: 6 vs. John Brown (11/9/23) Minutes Played: 29 vs. Auburn (11/7/23)

CAREER HIGHS

Points: - 32 at Ball State (3/3/23) FG: - 10; Four Times FGA: - 12 vs. Oakland (11/16/22)

3FG: - 4 vs. Utah State (1/18/20) 3FGA: - 10 vs. Kansas City (11/21/22) FT: - 15 vs. Canisius (12/10/22) FTA: - 20 vs. Canisius (12/10/22) Rebounds: - 10; Four Times Assists: - 12 vs. Oakland (11/16/22)

Turnovers: - 7, twice; vs. Ohio (2/8/22) and vs. Auburn (11/7/23)

Blocks: - 2 vs. Ohio (1/17/23)

Led team in Bench Points:

Steals: — 6 vs. John Brown (11/9/23)

Minutes Played: -39 vs. Central Michigan (3/10/22); vs. Michigan

MISCELLANEOUS 23-24 **BU RECORD Double-Figure Points:** 2 2-0 20 + Points: 5+ Assists: 1 1-0 Led team in Points: Led team in Rebounds: Led team in Assists: 1-0 Led team in Blocks: Led team in Steals: 1 1-0

DENNIS NOTEBOOK

- Redshirt senior transfer from Toldeo
- Preseason All-Big 12 Honorable Mention, tied for the eighth longest-tenured acti ve player (131 career games)
- · Scored in double figures in 51-straight games.
- Scored a BU-career high 16 poinst against and set a new career high with 6 steals against John Brown (11/9/23)
- Scored nine of his 15 points in the second half, including a big three-pointer to tie the game at 77, part of an 11-0 run vs. Auburn (11/7/23)
- Unanimous MAC Player of the year in 2022-23 (Avg. 19.5 points (2nd in the MAC), 5.8 Asst. & 1.5 steals per game)
- · His 683 points in 2022-23 tied for the second-most in Toledo history
- 10th nationally in assist-turnover ratio in 2022-23 (3.0)
- Lute Olson Player of the Year and Lou Henson Mid-Major Player of the Year finalist in 2022-23
- MAC All-Tournament Team honoree in 2022-23
- Helped the Rockets tie a school record with 27 wins en route to a third-straight outright MAC Championship
- Has appeared in every possible game in four seasons with Boise State (2019-21) and Toledo (2021-23) (129-straight games)

- Ranked third in the MAC with a 1.83 assist-turnover ratio in 2021-22
- Led Boise State in steals (34) and assists per game (2.9) in 2020-21
- Started 15 of 34 games as a true freshman at Boise State in 2019-20
- Three-star recruit out of high school, McDonald's All-America nominee
- · RayJ is an avid golfer
- · His dad, Ray, played college baseball at TCU

2023-24 GAME-	BY-G/	ME											
OPPONENT	DATE	GS	MIN	FG	3FG	FT	OR-DR-TR	PF	Α	T	В	S	PTS
vs. Auburn	11/7	*	29	6/10	1/1	2/2	0-4-4	4	2	7	2	2	15
JOHN BROWN	11/9	*	25	8/12	0/2	0/0	0-3-3	1	8	4	0	6	16
GARDNER-WEBB	11/12												
KANSAS CITY	11/14												
vs. Oregon State	11/22												
vs. Pitt or Florida	11/24												
NICHOLLS	11/28												
NORTHWESTERN STATE	12/2												
SETON HALL	12/5												
vs. Michigan State	12/16												
vs. Duke	12/20												
MISSISSIPPI VALLEY	12/22												
CORNELL	1/2												
at Oklahoma State	1/6												
BYU	1/9												
CINCINNATI	1/13												
at Kansas State	1/16												
at Texas	1/20												
TCU	1/27												
at UCF	1/31												
IOWA STATE	2/3												
TEXAS TECH	2/6												
at Kansas	2/10												
OKLAHOMA	2/13												
at West Virginia	2/17												
at BYU	2/20												
HOUSTON	2/24												
at TCU	2/26												
KANSAS	3/2												
TEXAS	3/4												
at Texas Tech	3/9												

DENNIS	, Rayj																			
				Field Go	als	3-Poir	nt	F-Thre	ows		Rebo	unds	;						Sco	ring
SEASON	TEAM	GP-GS	MIN/AVG	FG-FGA	FG%	3FG-3FGA	3FG%	FT-FTA	FT%	OFF	DEF	TOT	AVG	PF-FO	Α	то	BLK	STL	PTS	AVG
2019-20	Boise	32-15	559/17.5	42-117	.359	20-77	.260	28-35	.800	4	52	56	1.8	36-0	57	30	2	13	132	4.1
2020-21	Boise	28-25	762/27.2	92-208	.442	23-79	.291	33-48	.688	6	77	83	3.0	58-1	80	40	5	34	240	8.6
2021-22	UT	34-34	1145/33.7	173-344	.503	27-84	.321	58-81	.716	36	156	192	5.6	68-0	139	76	2	29	431	12.7
2022-23	UT	35-35	1184/33.8	265-547	.484	53-145	.366	100-130	.769	28	124	152	4.3	68-0	202	68	6	52	683	19.5
2023-24	Baylor	2-2	54/27.1	14-22	.636	1-3	.333	2-2	1.000	0	7	7	3.5	5-0	10	11	0	8	31	15.5
TOTAL FO	R Baylor	2-2	54/27.1	14-22	.636	1-3	.333	2-2	1.000	0	7	7	3.5	5-0	10	11	0	8	31	15.5
ТОТ	AL	131-111	3704/28.3	586-1238	.473	124-388	.320	221-296	.747	74	416	490	3.7	235-1	488	225	15	136	1517	11.6



12 — DANTWAN GRIMES

G • 6-2 • 190 • RJR. • RS OCALA, FLA. (PHS ACADEMY / KILGORE)

SEASON/CAREER HIGHS

Points: 6 vs. John Brown (11/9/23)
FG: 2 vs. John Brown (11/9/23)
FGA: 4 vs. John Brown (11/9/23)
3FG: 0
3FGA: 1 vs. John Brown (11/9/23)
FT: 2 vs. John Brown (11/9/23)
FTA: 2 vs. John Brown (11/9/23)
Rebounds: 2 vs. John Brown (11/9/23)
Assists: 2 vs. John Brown (11/9/23)
Turnovers: 0
Blocks: —

Steals: 2 vs. John Brown (11/9/23)

Minutes Played: 14 vs. John Brown (11/9/23)

MISCELLANEOUS		
	2023-24	BU RECORD
Double-Figure Points:	_	_
20+ Points:	_	_
5+ Assists:	_	_
Led team in Points:	_	_
Led team in Rebounds:	_	_
Led team in Assists:	_	_
Led team in Bench Points:	_	_

GRIMES NOTEBOOK

- Redshirt junior transfer guard from Kilgore College
- Elected to take a redshirt year in 2022-23
- Played the third-most minutes at Canada Basketball's inagural GLOBL Jam tournament in July of 2022
- . Scored 10 points in the semifinals against Canada and 11 points in the finals against Brazil
- His 4.2 assists in five games in Canada ranked second on the team
- Started 53 games in two seasons with the Rangers
- Second-Team NJCAA All American in 2021-22
- Led the team in points per game (14.1), assists per game (3.2), and was fourth on the team in rebounds per game (4.1)
- Helped the team to a 31-3 (17-2) record, finishing the year as the No. 3-ranked team in Division I
- Led the Rangers to the 2021-22 Region XIV regular-season and tournament championships
- Named 2022 Region XIV Tournament's Most Valuable Player, averaging 14.7 points, 4.7 steals and 1.7 assists
- Averaged 9.5 points, 5.0 rebounds and a team-leading 3.5 assists in two games at the National Tournament
- Started 19 of 23 games in a COVID-shortened season as a freshman at Ranger in 2021
- As a freshman in 2021, he helped the Rangers to a 17-6 record and a return to the National Tournament for the first time since 2013
- Averaged 16.6 points, 3.8 rebounds, 1.8 assists and 1.8 steals in 37 games for Vanguard High School in Ocala, Fla., in 2019.

2023-24 GAME-	BY-G/	AME											
OPPONENT	DATE	GS	MIN	FG	3FG	FT	OR-DR-TR	PF	Α	T	В	S	PTS
vs. Auburn	11/7		3	0/2	0/0	0/0	1-0-1	0	0	0	0	0	0
JOHN BROWN	11/9		14	2/4	0/1	2/2	0-2-2	1	2	0	0	2	6
GARDNER-WEBB	11/12												
KANSAS CITY	11/14												
vs. Oregon State	11/22												
vs. Pitt or Florida	11/24												
NICHOLLS	11/28												
NORTHWESTERN STATE	12/2												
SETON HALL	12/5												
vs. Michigan State	12/16												
vs. Duke	12/20												
MISSISSIPPI VALLEY	12/22												
CORNELL	1/2												
at Oklahoma State	1/6												
BYU	1/9												
CINCINNATI	1/13												
at Kansas State	1/16												
at Texas	1/20												
TCU	1/27												
at UCF	1/31												
IOWA STATE	2/3												
TEXAS TECH	2/6												
at Kansas	2/10												
OKLAHOMA	2/13												
at West Virginia	2/17												
at BYU	2/20												
HOUSTON	2/24												
at TCU	2/26												
KANSAS	3/2												
TEXAS	3/4												
at Texas Tech	3/9												

GRIMES	S, Dan	twan																		
				Field G	ioals	3-Poii	nt	F-Th	rows	ı	Rebo	unds	5						Sco	ring
SEASON	TEAM	GP-GS	MIN/AVG	FG-FGA	FG%	3FG-3FGA	3FG%	FT-FTA	FT%	OFF	DEF	тот	AVG	PF-FO	Α	то	BLK	STL	PTS	AVG
2023-24	Baylor	2-0	17/8.4	2-6	.333	0-1	.000	2-2	1.000	1	2	3	1.5	1-0	2	0	0	2	6	3.0
тот	AL	2-0	17/8.4	2-6	.333	0-1	.000	2-2	1.000	1	2	3	1.5	1-0	2	0	0	2	6	3.0



1 — MIRO LITTLE G • 6-4 • 185 • FR. • HS TAMPERE, FINLAND (SUNRISE CHRISTIAN ACADEMY)

SEASON/CAREER HIGHS

Points: 5 vs. John Brown (11/9/23) FG: 2 vs. John Brown (11/9/23) FGA: 3 vs. John Brown (11/9/23) 3FG: 0 3FGA: 1 vs. John Brown (11/9/23)

FT: 1 vs. John Brown (11/9/23) FTA: 2 vs. John Brown (11/9/23)

Rebounds: 1 vs. Auburn (11/7/23) vs. John Brown (11/9/23) **Assists:** 2 vs. Auburn (11/7/23)

Turnovers: 2 vs. Auburn (11/7/23)
Blocks: —

Steals: 0 Minutes Played: 15 vs. John Brown (11/9/23)

MISCELLANEOUS		
-	23-24	BU RECORD
Double-Figure Points:	-	_
Double-Figure Assists:	_	_
Double-Doubles:	-	_
20+ Points:	_	_
5+ Assists:	_	_
Led team in Points:	-	_
Led team in Rebounds:	_	_
Led team in Assists:	-	_
Led team in Blocks:	-	_
Led team in Bench Points:	_	_

LITTLE NOTEBOOK

- Freshman from Tampere, Finland
- Played five games with the Finnish National team at the 2023 FIBA World Cup
- The youngest player to ever compete for the Finnish National Team
- Averaged 5.0 points and 4.6 assists in 17.5 minutes per game
- Tallied 9 assists in the classification round against Venezuela, and 10 points in the classification round against Cape Verde
- Participated in the 2022 FIBA U18 European Championships, averaging 15.6 points, 4.0 assists and 9.4 rebounds
- Played with the senior team in the 2022 FIBA EuroBasket Championships, helping them to a quarterfinal berth against Spain
- Participated in the 2022 Adidas Next Generation Tournament in Patras, Greece, where he averaged 23 points, 8.3 rebounds and 4.3 assists in four games
- In 2021 at the U18 Nordic Championship, Little averaged 17.8 points, 7.3 rebounds and 4.8 assists.
- A four-star point guard, was one of the most highly regarded internmational prospects in his class
- The third player to sign with Baylor via Sunrise Christian in the last five years, joining Jordan Turner (2019) and 2021 Big 12 Preseason Freshman of the Year Kendall Brown (2021).

2023-24 GAME-	·BY-G	AME											
OPPONENT	DATE	GS	MIN	FG	3FG	FT	OR-DR-TR	PF	Α	T	В	S	PTS
vs. Auburn	11/7		2	1/1	0/0	0/0	0-1-1	2	0	2	0	0	2
JOHN BROWN	11/9		15	2/3	0/1	1/2	1-0-1	2	1	1	0	0	5
GARDNER-WEBB	11/12												
KANSAS CITY	11/14												
vs. Oregon State	11/22												
vs. Pitt or Florida	11/24												
NICHOLLS	11/28												
NORTHWESTERN STATE	12/2												
SETON HALL	12/5												
vs. Michigan State	12/16												
vs. Duke	12/20												
MISSISSIPPI VALLEY	12/22												
CORNELL	1/2												
at Oklahoma State	1/6												
BYU	1/9												
CINCINNATI	1/13												
at Kansas State	1/16												
at Texas	1/20												
TCU	1/27												
at UCF	1/31												
IOWA STATE	2/3												
TEXAS TECH	2/6												
at Kansas	2/10												
OKLAHOMA	2/13												
at West Virginia	2/17												
at BYU	2/20												
HOUSTON	2/24												
at TCU	2/26												
KANSAS	3/2												
TEXAS	3/4												
at Texas Tech	3/9												

LITTLE,	Miro																			
				Field G	ioals	3-Poi	nt	F-Thr	ows	R	ebo	und	5						Sco	ring
SEASON	TEAM	GP-GS	MIN/AVG	FG-FGA	FG%	3FG-3FGA	3FG%	FT-FTA	FT%	OFF [)EF	тот	AVG	PF-FO	Α	ΤO	BLK	STL	PTS	AVG
2023-24	Baylor	2-0	17/8.4	3-4	.750	0-1	.000	1-2	.500	1	1	2	1.0	4-0	1	3	0	0	7	3.5
тот	'AL	2-0	17/8.4	3-4	.750	0-1	.000	1-2	.500	1	1	2	1.0	4-0	1	3	0	0	7	3.5

N



33 — CALEB LOHNER

F • 6-8 • 235 • SR. • 1L **FLOWER MOUND, TEXAS** (WASATCH ACADEMY / BYU)

SEASON HIGHS

Points: 4 vs. John Brown (11/9/23) FG: 2 vs. John Brown (11/9/23)

FGA: 3 vs. John Brown (11/9/23)

3FG: -

3FGA: -

FT: -

FTA: -

Rebounds: 5 vs. John Brown (11/9/23)

Assists: 1 vs. Auburn (11/7/23) vs. John Brown (11/9/23)

Turnovers: 1 vs. John Brown (11/9/23)

Blocks: 1 vs. John Brown (11/9/23)

Steals: 0

Minutes Played: 12 vs. Auburn (11/7/23) vs. John Brown (11/9/23)

CAREER HIGHS

Points: - 20 vs. Long Beach State (3/16/22)

FG: - 9 vs. Long Beach State (3/16/22)

FGA: - 12 vs. San Diego State (11/12/21)

3FG: - 5, at Pacific (2/18/21) 3FGA: - 6 at Pacific (2/18/21)

FT: - 4 at Pepperdine (1/27/21), at LMU (2/20/21), at Missouri St. (12/4/21)

FTA: - 7, at LMU (2/20/21)

Rebounds: - 14 vs. South Florida (12/22/21)

Assists: - 6 vs. Portland (1/21/22)

Turnovers: - 5 vs. Utah (12/12/20) Blocks: - 2 vs. UNI (3/19/22)

Steals: - 4 vs. Westminster (UT) (11/25/20)

Minutes Played: - 35 at Pepperdine (2/12/22) vs. UCLA (3/20/21); vs.

Pepperdine (3/8/21)

MISCELLANEOUS		
	23-24	BU RECORD
Double-Figure Points:	_	1-1
2+ Blocks:	_	_
Led team in Points:	_	_
Led team in Rebounds:	_	1-0
Led team in Blocks:	_	1-0
Led team in Bench Points:	_	3-2

LOHNER NOTEBOOK

- 6-foot-8 athletic transfer forward from BYU; played in 62 games with 44 starts over two seasons in Provo.
- One of three Bears to appear in all 34 games last season
- Scored a season high 13 points to help lead Baylor past UCSB in the opening round of the NCAA Tournament (3/17/23)
- Notched his first double-digit scoring effort at BU with 11 points against No. 16 Virginia (11/18/22)
- Set a Baylor career high with 10 rebounds against Northern Colorado (11/14/22)
- Led the Bears with 6.6 rebounds per game in five games at Canada Basketball's GLOBL JAM in July of 2022
- Helped BYU to a 44-18 record during his two years
- Averaged 7.0 points and 6.7 rebounds in two seasons with the Cougars
- Played in 35 games with 31 starts in 2021-22, finishing second on the team with 6.4 rebounds and 7.0 points per game
- Recorded nine double-figure scoring efforts in 2021-22
- Had nine points and season highs in rebounds (11) and assists (5) in a 77-58 NIT quarterfinal loss to Washington State
- Scored a career-high 20 against Long Beach State in the opening round of the NIT
- Led the team in rebounding 13 times in 2021-22, including six of his seven double-digit rebounding performances
- Pulled down a career-high 14 rebounds against South Florida (12/22/21)
- Played in 27 games with 13 starts as a freshman in 2020-21
- Averaged 7.0 points, 7.1 rebounds and 1.2 blocks per game in 2020-21
- Shot a career-best 33 percent from three-point-range in 23.8 minutes per game
- Scored six points and grabbed a team-leading 10 rebounds in the NCAA First Round against UCLA (3/20/21)
- Played at Wasatch Academy in Utah from 2018-20
- Helped lead the Tigers to a 27-2 record, averaging 14.5 points, 5.8 rebounds, 1.7 assists and 1.3 steals as a senior
- Helped Wasatch to a 26-3 record with a bid to the GEICO High School Nationals
- Played his freshman and sophomore seasons for Flower Mound High School in Flower Mound, Texas

2023-24 GAME-	BY-G/	AME											
OPPONENT	DATE		MIN	FG	3FG	FT	OR-DR-TR	PF	Α	T	В	S	PTS
vs. Auburn	11/7		12	0/0	0/0	0/0	1-1-2	0	1	0	0	0	(
JOHN BROWN	11/9		12	2/3	0/0	0/0	3-2-5	0	1	0	1	0	4
GARDNER-WEBB	11/12												
KANSAS CITY	11/14												
vs. Oregon State	11/22												
vs. Pitt or Florida	11/24												
NICHOLLS	11/28												
NORTHWESTERN STATE	12/2												
SETON HALL	12/5												
vs. Michigan State	12/16												
vs. Duke	12/20												
MISSISSIPPI VALLEY	12/22												
CORNELL	1/2												
at Oklahoma State	1/6												
BYU	1/9												
CINCINNATI	1/13												
at Kansas State	1/16												
at Texas	1/20												
TCU	1/27												
at UCF	1/31												
IOWA STATE	2/3												
TEXAS TECH	2/6												
at Kansas	2/10												
OKLAHOMA	2/13												
at West Virginia	2/17												
at BYU	2/20												
HOUSTON	2/24												
at TCU	2/26												
KANSAS	3/2												
TEXAS	3/4												
at Texas Tech	3/9												

ı	LOHNER	, Caleb)																		
					Field G	oals	3-Poir	nt	F-Thro	ows		Rebo	unds							Sco	ring
	SEASON	TEAM	GP-GS	MIN/AVG	FG-FGA	FG%	3FG-3FGA	3FG%	FT-FTA	FT%	OFF	DEF	TOT	AVG	PF-FO	Α	то	BLK	STL	PTS	AVG
	2020-21	BYU	27-13	643/23.8	67-143	.469	19-57	.333	36-54	.667	49	144	193	7.1	69-4	32	43	2	19	189	7.0
	2021-22	BYU	35-31	811/23.2	100-237	.422	13-61	.213	31-56	.554	64	159	223	6.4	98-2	39	59	7	15	244	7.0
	2022-23	Baylor	34-0	416/12.2	41-75	.547	4-16	.250	23-36	.639	38	81	119	3.5	64-1	10	30	1	19	109	3.2
	2023-24	Baylor	2-0	25/12.4	2-3	.667	0-0	.000	0-0	.000	4	3	7	3.5	0-0	2	0	1	0	4	2.0
ſ	TOTAL FO	R Baylor	36-0	441/12.2	43-78	.551	4-16	.250	23-36	.639	42	84	126	3.5	64-1	12	30	2	19	113	3.1
	TOT	AL	98-44	1895/19.3	210-458	.459	36-134	.269	90-146	.616	155	387	542	5.5	231-7	83	132	11	53	546	5.6



13 — LANGSTON LOVE

G • 6-5 • 210 • RSO. • 1L UNIVERSAL CITY, TEXAS (MONTVERDE ACADEMY)

SEASON HIGHS Points: 20 vs. John Brown (11/9/23)

FG: 8 vs. John Brown (11/9/23) FGA: 14 vs. John Brown (11/9/23)

3FG: 2 vs. Auburn (11/7/23), vs. John Brown (11/9/23) **3FGA:** 4 vs. Auburn (11/7/23), vs. John Brown (11/9/23) **FT:** 2 vs. Auburn (11/7/23) vs. John Brown (11/9/23)

FTA: 3 vs. Auburn (11/7/23) vs. John Brown (11/9/23) Rebounds: 3 vs. John Brown (11/9/23)

Assists: 1 vs. Auburn (11/7/23) vs. John Brown (11/9/23) **Turnovers:** 2 vs. Auburn (11/7/23) vs. John Brown (11/9/23)

Steals: 1 vs. Auburn (11/7/23) vs. John Brown (11/9/23) **Minutes Played:** 20 vs. Auburn (11/7/23) vs. John Brown (11/9/23)

CAREER HIGHS

Points: 20 vs. Tarleton (12/6/22) vs. John Brown (11/9/23)

FG: 8 vs. John Brown (11/9/23) **FGA:** 15 vs. Tarleton (12/6/22)

3FG: 2, eight times, last vs. John Brown (11/9/23)

3FGA: 6 vs. Tarleton (12/6/22) FT: 5 vs. Nicholls (12/28/22) FTA: 7 vs. Oklahoma (2/8/23) Rebounds: 8 vs. MVSU (11/7/22)

Assists: 4 vs. Texas Tech (2/4/23), vs. WVU (2/13/23)

Turnovers: 3 vs. Tarleton (12/6/22) vs. Iowa State (12/31/22)

Blocks: 1, three times **Steals:** 2, three times

Minutes Played: 35 vs. Tarleton (12/6/22)


MISCELLANEOUS 2023-24 RII RECORD **Double-Figure Points:** 10-2 2 20 + Points: 1 2-0 5+ Assists: Led team in Points: 1-0 Led team in Rebounds: Led team in Assists: Led team in Bench Points: 9-1

LOVE NOTEBOOK

- Redshirt sophomore guard from Universal City, Texas
- Tallied double-figures in back-to-back games matching a career-higg with 20 points against John Brown (11/9/23)
- Tallied 11 points on 4-of-7 shooting (.571) in a home win over No. 8 Texas
- Scored 19 points on .778 shooting, including a pair of threes, helping the Bears beat Oklahoma (2/8/23)
- Led the team in bench points for a sixth time with 11 points to help lift BU to a win over Kansas (1/23/23)
- Went 5-of-6 with 17 points to help the short-handed Bears past Nicholls (12/28/22)
- Had a career night in his first career start, scoring 20 points with 6 rebs., 2 assists and 2 steals to lift the short-handed Bears past Tarleton (12/6)
 Notched his third-career game in double figures, scoring 10 points to help lift the Bears over No. 14 Gonzaga (12/2/22)
- Scored 13 points against MVSU (11/7/22), which are the most in a BU debut since LJ Cryer had 17 against UL on 11/28/2020
- Became the first player with 10+ points and 8+ rebounds in his BU debut since MaCio Teague against Central Arkansas (11/5/19)
- Suffered a torn ACL in a private scrimmage prior to 2021-22 and missed the full season
- Four-star guard ranked No. 28 in 2021 recruiting class (ESPN100)
- Attended Montverde Academy in Florida, signed with Baylor in Nov. 2020 as part of highest-ranked recruiting class in program history (No. 4 by ESPN)
- Helped Montverde Academy to a 24-1 record and MaxPreps National Championship as a senior in 2020-21
- Participated in 2021 USA Basketball Men's U19 World Cup Team Training Camp
- Played in 2019 USA Basketball Men's Junior National Team minicamps
- Played first two high school seasons at Cibolo Steele High School before transferring to Montverde
- Averaged 23.1 points and 7.8 rebounds to help Steele to Class 6A state semifinals as a sophomore in 2018-19

2023-24 GAME-	BY-G/	AMI:											
OPPONENT	DATE		MIN	FG	3FG	FT	OR-DR-TR	PF	Α	T	В	S	PTS
vs. Auburn	11/7		20	3/9	2/4	2/3	1-1-2	1	1	0	0	1	10
JOHN BROWN	11/9		20	8/14	2/4	2/2	2-1-3	0	1	2	0	1	20
GARDNER-WEBB	11/12												
KANSAS CITY	11/14												
vs. Oregon State	11/22												
vs. Pitt or Florida	11/24												
NICHOLLS	11/28												
NORTHWESTERN STATE	12/2												
SETON HALL	12/5												
vs. Michigan State	12/16												
vs. Duke	12/20												
MISSISSIPPI VALLEY	12/22												
CORNELL	1/2												
at Oklahoma State	1/6												
BYU	1/9												
CINCINNATI	1/13												
at Kansas State	1/16												
at Texas	1/20												
TCU	1/27												
at UCF	1/31												
IOWA STATE	2/3												
TEXAS TECH	2/6												
at Kansas	2/10												
OKLAHOMA	2/13												
at West Virginia	2/17												
at BYU	2/20												
HOUSTON	2/24												
at TCU	2/26												
KANSAS	3/2												
TEXAS	3/4												
at Texas Tech	3/9												

LOVE, L	.angst	ton																		
				Field G	ioals	3-Poi	nt	F-Thr	ows		Rebo	unds	5						Sco	ring
SEASON	TEAM	GP-GS	MIN/AVG	FG-FGA	FG%	3FG-3FGA	3FG%	FT-FTA	FT%	OFF	DEF	тот	AVG	PF-FO	Α	то	BLK	STL	PTS	AVG
2022-23	Baylor	30-2	501/16.7	64-148	.432	24-66	.364	38-55	.691	27	39	66	2.2	46-0	24	21	4	12	190	6.3
2023-24	Baylor	2-0	40/20.2	11-23	.478	4-8	.500	4-5	.800	3	2	5	2.5	1-0	2	2	0	2	30	15.0
тот	AL	32-2	541/16.9	75-171	.439	28-74	.378	42-60	.700	30	41	71	2.2	47-0	26	23	4	14	220	6.9



21 — YVES MISSI F • 7-0 • 235 • FR. • HS YAOUNDE, CAMEROON (PROLIFIC PREP)

SEASON/CAREER HIGHS

Points: 10 vs. Auburn (11/7/23) vs. John Brown (11/9/23)

FG: 4 vs. John Brown (11/9/23) **FGA:** 6 vs. John Brown (11/9/23)

3FG: -

3FGA: -

FT: 4 vs. Auburn (11/7/23) FTA: 6 vs. Auburn (11/7/23)

Rebounds: 6 vs. John Brown (11/9/23)

Assists: 0 vs. Auburn (11/7/23) **Turnovers:** 1 vs. Auburn (11/7/23)

Blocks: 3 vs. John Brown (11/9/23)

Steals: 2 vs. Auburn (11/7/23) vs. John Brown (11/9/23) **Minutes Played:** 21 vs. John Brown (11/9/23)

MISCELLANEOUS		
	2023-24	BU RECORD
Double-Figure Points:	2	2-0
20+ Points:	_	_
5+ Assists:	_	_
Led team in Points:	_	_
Led team in Rebounds:	_	_
Led team in Assists:	_	_
Led team in Bench Points:	1	1-0

MISSI NOTEB<u>ook</u>

- Athletic 7-foot center from Yaounde, Cameroon by way of Prolific Prep in California
- \bullet Tallied 10 points, 2 steals and 2 blocks in his collegiate debut against Auburn (11/7/23)
- Averaged 9.3 points, 8.7 rebounds and 1.3 blocks per game at Prolific Prep
- The No. 2 prospect in the state of California according to ESPN
- Participated in the 2023 Nike Hoop Summit, where he played with fellow signee Miro Little on the World Select Team
- Missi and Little played against Ja'Kobe Walter and Team USA, with Team USA getting the 90-84 win
- · Helped his team win The Grind Session World Championship, earning a spot in the GEICO High School Nationals tournament
- In December, he also helped Prolific Prep win the 2022 John Wall Holiday Invitational
- His brother, Steve Moundou-Missi, was a three-time All-Ivy League selection at Harvard, in addition to being the 2015 Ivy League Defensive Player of the Year

OPPONENT	DATE	GS	MIN	FG	3FG	FT	OR-DR-TR	PF	Α	T	В	S	PTS
vs. Auburn	11/7		18	3/5	0/0	4/6	0-0-0	4	0	1	2	2	10
JOHN BROWN	11/9		21	4/6	0/0	2/4	4-2-6	1	0	0	3	2	10
GARDNER-WEBB	11/12												
KANSAS CITY	11/14												
vs. Oregon State	11/22												
vs. Pitt or Florida	11/24												
NICHOLLS	11/28												
NORTHWESTERN STATE	12/2												
SETON HALL	12/5												
vs. Michigan State	12/16												
vs. Duke	12/20												
MISSISSIPPI VALLEY	12/22												
CORNELL	1/2												
at Oklahoma State	1/6												
BYU	1/9												
CINCINNATI	1/13												
at Kansas State	1/16												
at Texas	1/20												
TCU	1/27												
at UCF	1/31												
IOWA STATE	2/3												
TEXAS TECH	2/6												
at Kansas	2/10												
OKLAHOMA	2/13												
at West Virginia	2/17												
at BYU	2/20												
HOUSTON	2/24												
at TCU	2/26												
KANSAS	3/2												
TEXAS	3/4												
at Texas Tech	3/9												

MISSI, Y	Yves																			
				Field G	ioals	3-Poii	nt	F-Thr	ows	R	ebo	unds	•						Sco	ring
SEASON	TEAM	GP-GS	MIN/AVG	FG-FGA	FG%	3FG-3FGA	3FG%	FT-FTA	FT%	OFF I	DEF	тот	AVG	PF-FO	Α	то	BLK	STL	PTS	AVG
2023-24	Baylor	2-0	39/19.3	7-11	.636	0-0	.000	6-10	.600	4	3	7	3.5	5-0	0	1	5	4	20	10.0
ТОТ	AL	2-0	39/19.3	7-11	.636	0-0	.000	6-10	.600	4	3	7	3.5	5-0	0	1	5	4	20	10.0



2 - JAYDEN NUNN G • 6-4 • 190 • JR. • TR FLINT, MICH (DREAM CITY CHRISTIAN SCHOOL/ VCU)

SEASON HIGHS

Points: 15 vs. John Brown (11/9/23) FG: 6 vs. John Brown (11/9/23) FGA: 10 vs. John Brown (11/9/23) 3FG: 2 vs. John Brown (11/9/23) 3FGA: 4 vs. John Brown (11/9/23) FT: 5 vs. Auburn (11/7/23) FTA: 6 vs. Auburn (11/7/23) **Rebounds:** 6 vs. Auburn (11/7/23)

Assists: 3 vs. Auburn (11/7/23) vs. John Brown (11/9/23) Turnovers: 0

Blocks:

Steals: 4 vs. John Brown (11/9/23) Minutes Played: 29 vs. Auburn (11/7/23)

CAREER HIGHS

Points: — 31 at Saint Joes (2/21/23) FG: - 12 at Saint Joes (2/21/23) FGA: - 14 vs. UCONN (11/26/21) 3FG: - 7 at Saint Joes (2/21/23)

3FGA: - 10 at Wake Forest (3/19/22)

FT: - 8; twice, vs. Kennesaw St. (11/26/22), vs. Saint Louis (2/28/23)

FTA: - 12 vs. Kennesaw St. (11/26/22) **Rebounds:** — 8 vs. UCONN (11/26/21) **Assists:** -5; four times

Turnovers: - 6 vs. Saint Peters (11/9/21)

Blocks: - 3 vs. Saint Louis (3/11/23)

Steals: -4; six times

Minutes Played: - 37; (three times)


MISCELLANEOUS 2023-24 BU RECORD **Double-Figure Points:** 1-0 20+ Points: 5+ Assists: Led team in Points: Led team in Rebounds: Led team in Assists: 1-0 Led team in Steals: Led team in Bench Points:

NUNN NOTEBOOK

- A 6-foot-4 190-pound transfer guard
- Scored a Baylor career high with 15 points and tied a career-high with four Steals against John Brown (11/9/23)
- Brings the experience of 66 games and 64 starts over the last two seasons for the VCU Rams
- With VCU, he averaged 9.0 points and 1.7 assists while shooting 42% from the floor and 38.3% from long distance
- Finished fourth in the conference in three-point field goal percentage (.404), and ninth in steals per game (1.5) in 2022-23
- 2021-22 Atlantic 10 All-Rookie team, averaging 8.6 points, 2.5 rebounds and 1.8 assists in 29.1 minutes per game
- Became just the third true freshman since 2009 to start the season opener for the Rams
- Father, Tim, played basketball at Wisconsin-Green Bay after winning a Michigan State High School Championship alongside future NBA star Glen Rice and future NFL star Andre Rison

2023-24 GAME-	RV.G/	MI:											
OPPONENT	DATE	GS	MIN	FG	3FG	FT	OR-DR-TR	PF	Α	T	В	S	PTS
vs. Auburn	11/7	*	29	1/8	0/1	5/6	2-4-6	3	3	0	0	3	7
JOHN BROWN	11/9	*	25	6/10	2/4	1/3	0-2-2	1	3	0	0	4	15
GARDNER-WEBB	11/12												
KANSAS CITY	11/14												
vs. Oregon State	11/22												
vs. Pitt or Florida	11/24												
NICHOLLS	11/28												
NORTHWESTERN STATE	12/2												
SETON HALL	12/5												
vs. Michigan State	12/16												
vs. Duke	12/20												
MISSISSIPPI VALLEY	12/22												
CORNELL	1/2												
at Oklahoma State	1/6												
BYU	1/9												
CINCINNATI	1/13												
at Kansas State	1/16												
at Texas	1/20												
TCU	1/27												
at UCF	1/31												
IOWA STATE	2/3												
TEXAS TECH	2/6												
at Kansas	2/10												
OKLAHOMA	2/13												
at West Virginia	2/17												
at BYU	2/20												
HOUSTON	2/24												
at TCU	2/26												
KANSAS	3/2												
TEXAS	3/4												
at Texas Tech	3/9												

NUNN, J	ayden																			
				Field G	oals	3-Poi	nt	F-Thro	ws		Rebo	unds							Sco	ring
SEASON	TEAM	GP-GS	MIN/AVG	FG-FGA	FG%	3FG-3FGA	3FG%	FT-FTA	FT%	OFF	DEF	TOT	AVG	PF-FO	Α	то	BLK	STL	PTS	AVG
2021-22	VCU	31-29	898/29.0	88-219	.402	32-89	.360	59-78	.756	12	65	77	2.5	46-0	56	51	9	46	267	8.6
2022-23	VCU	35-35	996/28.4	107-247	.433	40-99	.404	70-100	.700	13	75	88	2.5	75-1	53	41	19	51	324	9.3
2023-24	Baylor	2-2	54/27.0	7-18	.389	2-5	.400	6-9	.667	2	6	8	4.0	4-0	6	0	1	7	22	11.0
TOTAL FO	R Baylor	2-2	54/27.0	7-18	.389	2-5	.400	6-9	.667	2	6	8	4.0	4-0	6	0	1	7	22	11.0
тот	AL	68-66	1948/28.6	202-484	.417	74-193	.383	135-187	.722	27	146	173	2.5	125-1	115	92	29	104	613	9.0



15 – JOSH OJIANWUNA

F • 6-10 • 230 • SO. • 1L ASABA, NIGERIA (NBA GLOBAL ACADEMY)

SEASON HIGHS

Points: 3 vs. John Brown (11/9/23) FG: 3 vs. John Brown (11/9/23) FGA: 4 vs. John Brown (11/9/23) 3FG: -

3FGA: -

FT: 1 vs. Auburn (11/7/23) vs. John Brown (11/9/23)

FTA: 3 vs. John Brown (11/9/23) Rebounds: 10 vs. John Brown (11/9/23) **Assists:** 1 vs. Auburn (11/7/23)

Turnovers: 2 vs. Auburn (11/7/23) vs. John Brown (11/9/23)

Blocks: 0 Steals: 0

Minutes Played: 16 vs. Auburn (11/7/23)

CAREER HIGHS

Points: 11 vs. Nicholls (12/28/22), vs. TCU (1/4/23)

FG: 4 four times

FGA: 7 vs. Tarleton (12/6/22), vs. Nicholls (12/28/22)

3FG: -3FGA: -

FT: 3 four times

FTA: 6 vs. Norfolk State (11/11/22), at Oklahoma (1/21/23)

Rebounds: 11 vs. Nicholls (12/28/22)

Assists: 2 vs. Nicholls (12/28/22), at Texas Tech (1/17/23)

Turnovers: 2, vs. NWST (12/20/22) Blocks: 3 vs. Nicholls (12/28/22) Steals: 2 vs. Arkansas (1/28/23)

Minutes Played: 22 vs. Tarleton (12/6/22), at WVU (1/11/23)

MISCELLANEOUS **BU RECORD** 23-24 **Double-Figure Points:** 2-0 **Double-Figure Rebounds:** 1-0 Double-Doubles: 1-0 2+ Blocks: 2-0 Led team in Points: 1 5-0 Led team in Rehounds: Led team in Blocks: 3-0 Led team in Bench Points: 7-0

OJIANWUNA NOTEBOOK

- 6-foot-10 sophomore from Asaba, Nigeria, who played at the NBA Global Academy
- Tallied his second-career double-figure rebounding game with 10 boards against John Brown (11/2/23)
- Matched his career high with 11 points off the bench against TCU (1/4/23)
- Recorded his career-first double-double with 11 points and 11 rebounds against Nicholls (12/28/22) Made his debut with the Bears as they represented Team USA in the inaugural GLOBL JAM in Toronto in July of 2021
- He arrived just hours before BU's game against Team Canada, but played 14 minutes, scoring 6 points and grabbing 4 rebounds
- Finished second on the team with 5.5 rebounds per game in four contests
- Attended NBA Academy Africa in 2017, before transitioning to NBA Global Academy in 2019
- Participated in the NCAA's Next Generation Sunday event at the 2019 Men's Final Four
- · Competed for The NBA Academy Africa at the 2019 NBA Academy Games in Atlanta
- Participated in Basketball Without Borders Africa 2019 in Senegal
- Helped his team to a third-place finish in the 2018 NBA Academy Games for NBA Academy Africa
- · Competed alongside top prospects from the league's academies in a series of exhibition games at the NBA G League Winter Showcase in Las Vegas in December of 2018

OPPONENT	DATE	GS	MIN	FG	3FG	FT	OR-DR-TR	PF	Α	T	В	S	PTS
vs. Auburn	11/7		16	1/2	0/0	1/2	3-2-5	4	1	2	0	0	3
JOHN BROWN	11/9		12	3/4	0/0	1/3	8-2-10	0	0	2	0	0	7
GARDNER-WEBB	11/12												
KANSAS CITY	11/14												
vs. Oregon State	11/22												
vs. Pitt or Florida	11/24												
NICHOLLS	11/28												
NORTHWESTERN STATE	12/2												
SETON HALL	12/5												
vs. Michigan State	12/16												
vs. Duke	12/20												
MISSISSIPPI VALLEY	12/22												
CORNELL	1/2												
at Oklahoma State	1/6												
BYU	1/9												
CINCINNATI	1/13												
at Kansas State	1/16												
at Texas	1/20												
TCU	1/27												
at UCF	1/31												
IOWA STATE	2/3												
TEXAS TECH	2/6												
at Kansas	2/10												
OKLAHOMA	2/13												
at West Virginia	2/17												
at BYU	2/20												
HOUSTON	2/24												
at TCU	2/26												
KANSAS	3/2												
TEXAS	3/4												
at Texas Tech	3/9												

OJI	ANW	UNA,	Josh																		
					Field G	ioals	3-Poir	nt	F-Thr	ows		Rebo	unds	5						Sco	ring
SE	ASON	TEAM	GP-GS	MIN/AVG	FG-FGA	FG%	3FG-3FGA	3FG%	FT-FTA	FT%	OFF	DEF	TOT	AVG	PF-FO	Α	TO	BLK	STL	PTS	AVG
202	22-23	Baylor	29-0	381/13.1	46-78	.590	0-0	.000	29-44	.659	46	55	101	3.5	55-0	7	19	11	11	121	4.2
202	23-24	Baylor	2-0	28/13.8	4-6	.667	0-0	.000	2-5	.400	11	4	15	7.5	5-0	1	4	0	0	10	5.0
	TOT	AL	31-0	409/13.2	50-84	.595	0-0	.000	31-49	.633	57	59	116	3.7	60-0	8	23	11	11	131	4.2



23 - JONATHAN **TCHAMWA TCHATCHOUA**

F • 6-8 • 250 • SR. • 2L **DOUALA, CAMEROON** (NBA GLOBAL ACADEMY - AUSTRALIA / UNLV)

SEASON HIGHS

Points: 2 vs. John Brown (11/9/23) FG: 1 vs. John Brown (11/9/23) FGA: 2 vs. John Brown (11/9/23) 3FG: 0

3FGA: 1 vs. John Brown (11/9/23)

FT: -FTA: -

Rebounds: 3 vs. John Brown (11/9/23) Assists: 1 vs. John Brown (11/9/23)

Turnovers: 0

Blocks: 1 vs. John Brown (11/9/23)

Steals: 0

Minutes Played: 7 vs. Auburn (11/7/23) vs. John Brown (11/9/23)

CAREER HIGHS

Points: — 21 at Kansas State (2/9/22) FG: - 9 at Kansas State (2/9/22) **FGA:** - 10, three times **3FG:** -2, three times 3FGA: - 5 vs. Oklahoma (2/8/23) **FT:** — 9 vs. Colorado State (1/2/19) FTA: - 10 vs. Colorado State (1/2/19) **Rebounds:** - 13 vs. UAPB (12/4/21) Assists: - 2, six times

Turnovers: -4, four times

Blocks: - 4 at Oklahoma State (1/23/21) Steals: - 2, 12 times

Minutes Played: - 40 vs. BYU (12/15/18)

MISCELLANEOUS

	23-24	BU CAREER	BU RECORD
Double-Figure Points:	_	19	17-2
Double-Figure Rebounds:	_	9	7-2
Double-Doubles:	_	4	3-1
20+ Points:	_	1	1-0
2+ Blocks:	_	5	5-0
Led team in Points:	_	2	2-0
Led team in Rebounds:	_	25	20-5
Led team in Blocks:	_	16	13-3
Led team in Bench Points:	_	21	17-4

TCHAMWA TCHATCHOUA NOTEBOOK

- Sixth-year senior big man with tremendous athleticism, extremely coachable
- Made his career-first start at Baylor against Auburn (11/7/23)
- Lost 20 pounds this offseason to improve mobility
- Recorded his first double-double in over a year with 11 points and 12 rebounds at Kansas State (2/21/23)
- Scored in double-figures (11) for the first time since Feb. 9, 2022, against WVU (2/13/23).
- Made his return to the court 357 days after a devastating knee injury and scored 8 points on a career-high two threes vs. Tech (2/4/23)
- Suffered season-ending injury in win over Texas (2/12/22)
- Had a 4 1/2 hour surgery on 2/13 to repair multiple ligaments in left knee
- Had a second surgery to repair nerve damage in his knee on July 1st
- Honored as 2022 Big 12 Defensive Player of the Year and named to Big 12 All-Defensive Team
- · Coaches refer to him as "Everyday Jon," because they know he's going to be the same energy-giving person every day
- Transferred to Baylor after playing one year at UNLY, sat out 2019-20 season and participated on BU practice squad
- Scored in double-figures off bench in 10 of final 20 games in 2021-22; did so in 7 of previous 65 collegiate games
- Has 19 career double-figure scoring games (18 at BU; Bears are 17-1), 11 career double-figure rebounding games (9 at BU)
- Had 11 points and 6 rebounds in 21 minutes of Final Four win vs. Houston (4/3/21), highest-scoring game since Dec. 29, 2020

0

- Played 31 games (11 starts) as freshman at UNLV, averaging 3.4 PPG, 3.5 RPG, 0.7 BPG in 13.3 MPG
- Recorded career-first double-double with 13 points and 12 rebounds in 16 minutes vs. Colorado State (1/2/19) while at UNLV
- Played 40 minutes in overtime win in first collegiate start vs. BYU (12/15/18) while at UNLV
- Born in Cameroon, moved to Australia and played at NBA Global Academy for final two high school seasons

OPPONENT	DATE	GS	MIN	FG	3FG	FT	OR-DR-TR	PF	Α	T	В	S	PTS
vs. Auburn	11/7	*	7	0/0	0/0	0/0	1-0-1	1	0	0	0	0	1
JOHN BROWN	11/9	*	7	1/2	0/1	0/0	0-3-3	0	1	0	1	0	:
GARDNER-WEBB	11/12												
KANSAS CITY	11/14												
vs. Oregon State	11/22												
vs. Pitt or Florida	11/24												
NICHOLLS	11/28												
NORTHWESTERN STATE	12/2												
SETON HALL	12/5												
vs. Michigan State	12/16												
vs. Duke	12/20												
MISSISSIPPI VALLEY	12/22												
CORNELL	1/2												
at Oklahoma State	1/6												
BYU	1/9												
CINCINNATI	1/13												
at Kansas State	1/16												
at Texas	1/20												
TCU	1/27												
at UCF	1/31												
IOWA STATE	2/3												
TEXAS TECH	2/6												
at Kansas	2/10												
OKLAHOMA	2/13												
at West Virginia	2/17												
at BYU	2/20												
HOUSTON	2/24												
at TCU	2/26												
KANSAS	3/2												
TEXAS	3/4												
	3/9												

TCHAMW	A TCH	IATCH	IOUA, Jor	nathan																
				Field G	oals	3-Poi	nt	F-Thro	ws		Rebo	unds							Sco	ring
SEASON	TEAM	GP-GS	MIN/AVG	FG-FGA	FG%	3FG-3FGA	3FG%	FT-FTA	FT%	OFF	DEF	TOT	AVG	PF-FO	Α	то	BLK	STL	PTS	AVG
2018-19	UNLV	31-11	410/13.2	38-80	.475	0-3	.000	30-44	.682	57	50	107	3.5	68-0	6	25	21	7	106	3.4
2020-21	Baylor	29-0	556/19.2	76-132	.576	0-0	.000	34-44	.773	57	87	144	5.0	63-0	13	27	19	15	186	6.4
2021-22	Baylor	25-0	523/20.9	88-130	.677	6-13	.462	27-35	.771	54	116	170	6.8	57-2	17	29	9	17	209	8.4
2022-23	Baylor	12-0	222/18.5	22-46	.478	6-14	.429	11-13	.846	16	41	57	4.8	23-0	6	12	4	4	61	5.1
2023-24	Baylor	2-2	14/6.9	1-2	.500	0-1	.000	0-0	.000	1	3	4	2.0	1-0	1	0	1	0	2	1.0
TOTAL FOR	R Baylor	68-2	1314/19.3	187-310	.603	12-28	.429	72-92	.783	128	247	375	5.5	144-2	37	68	33	36	458	6.7
TOTA	AL	99-13	1725/17.4	225-390	.577	12-31	.387	102-136	.750	185	297	482	4.9	212-2	43	93	54	43	564	5.7



4 — JA'KOBE WALTER

G • 6-5 • 195 • FR. • HS MCKINNEY, TEXAS (LINK ACADEMY)

SEASON/CAREER HIGHS

Points: 28 vs. Auburn (11/7/23)
FG: 7 vs. Auburn (11/7/23)
FG: 13 vs. Auburn (11/7/23)
3FG: 4 vs. Auburn (11/7/23)
3FG: 7 vs. Auburn (11/7/23)
5FT: 10 vs. Auburn (11/7/23)
FTA: 10 vs. Auburn (11/7/23)
Rebounds: 6 vs. Auburn (11/7/23)
Assists: 1 vs. John Brown (11/9/23)
Turnovers: 2 vs. Auburn (11/7/23)
Steals: 1 vs. John Brown (11/9/23)
Minutes Played: 33 vs. Auburn (11/9/23)

MISCELLANEOUS		
	2023-24	BU RECORD
Double-Figure Points:	1	1-0
20+ Points:	1	1-0
5+ Assists:	_	_
Led team in Points:	1	1-0
Led team in Rebounds:	_	_
Led team in Assists:	_	_
Led team in Bench Points:	_	_

WALTER NOTEBOOK

- Highly-touted freshman from McKninney, Texas, by way of Link Academy in Branson, Mo.
- · Sixth McDonald's All-American in program history
- Set a program record for the most points by a freshman in his debut with 28, and became just the 4th freshman in Big 12 with at least 28 points in his debut, and the only one to do it against a power-conference opponent (11/7/23)
- Went 10-for-10 from the free throw line, making him the ninth different player in program history to shoot 1.000 percent from
- the line [minimum 10 attempts] (11/7/23)

 Poured in 10 points of 4-of-6 shooting in 14 minutes for the West squad in the 2023 McDonald's All-American Game
- Baylor's third-straight Preseason Big 12 Freshman of the Year, following Keyonte George (2022) and Kendall Brown (2021)
- Preseason All-Big 12 Honorable Mention selection
- Jerry West Award (Top Shooting Guard) Preseason Top-20 selection
- ESPN's No. 17-rated player
- Led McKinney to its first-ever state championship game, where he scored a team-high 23 points against Duncanville
- 2021-22 Texas Association of Basketball Coaches All-State Team and the 6A All-State Tournament Team
- Averaged 23.3 points and 7.6 rebounds en route to 5-6A Offensive Player of the Year honors

_	2023-24 GAME-	BY-G/	AME											
	OPPONENT	DATE	GS	MIN	FG	3FG	FT	OR-DR-TR	PF	Α	T	В	S	PTS
	vs. Auburn	11/7	*	33	7/13	4/6	10/10	3-3-6	2	0	2	0	0	28
	JOHN BROWN	11/9	*	24	3/9	1/6	0/0	0-1-1	0	1	1	0	1	7
	GARDNER-WEBB	11/12												
	KANSAS CITY	11/14												
	vs. Oregon State	11/22												
	vs. Pitt or Florida	11/24												
	NICHOLLS	11/28												
	NORTHWESTERN STATE	12/2												
	SETON HALL	12/5												
	vs. Michigan State	12/16												
	vs. Duke	12/20												
	MISSISSIPPI VALLEY	12/22												
	CORNELL	1/2												
	at Oklahoma State	1/6												
	BYU	1/9												
	CINCINNATI	1/13												
	at Kansas State	1/16												
	at Texas	1/20												
	TCU	1/27												
'	at UCF	1/31												
	IOWA STATE	2/3												
	TEXAS TECH	2/6												
	at Kansas	2/10												
	OKLAHOMA	2/13												
	at West Virginia	2/17												
	at BYU	2/20												
	HOUSTON	2/24												
	at TCU	2/26												
	KANSAS	3/2												
	TEXAS	3/4												
	at Texas Tech	3/9												

WALTER,	Ja'ko	be																		
				Field G	ioals	3-Poir	nt	F-Th	rows	F	Rebo	unds							Sco	ring
SEASON TE	AM G	P-GS	MIN/AVG	FG-FGA	FG%	3FG-3FGA	3FG%	FT-FTA	FT%	OFF	DEF	TOT.	AVG	PF-FO	Α	то	BLK	STL	PTS	AVG
2023-24 Ba	ylor	2-2	58/28.9	10-22	.455	5-13	.385	10-10	1.000	3	3	6	3.0	2-0	1	3	0	1	35	17.5
TOTAL		2-2	58/28.9	10-22	.455	5-13	.385	10-10	1.000	3	3	6	3.0	2-0	1	3	0	1	35	17.5

2023-24 SEASON STATISTICS



2023-24 Baylor Men's Basketball Combined Team Statistics All games

Page 1/1 as of Nov 09, 2023

Game Records				
Record	Overall	Home	Away	Neutral
ALL GAMES	2-0	1-0	0-0	1-0
CONFERENCE	0-0	0-0	0-0	0-0
NON-CONFERENCE	2-0	1-0	0-0	1-0

	Score by Periods				
l	Team	1st	2nd	ОТ	тот
l	Baylor	81	103	0	184
	Opponents	77	75	0	152

Team Box Score

····	III DUX SCUIE																					
No	Player				Tota	al	3-Poir	nt	F-Th	row		Rebo	ound	S								
NO.	Player	GP-GS	MIN	AVG	FG-FGA	FG%	3FG-3FGA	3FG%	FT-FTA	FT%	OFF	DEF	тот	AVG	PF I	ΟQ	Α	то	BLK	STL	PTS	AVG
4	WALTER, Ja'Kobe	2-2	57:53	28.9	10-22	.455	5-13	.385	10-10	1.000	3	3	6	3.0	2	0	1	3	0	1	35	17.5
10	DENNIS, RayJ	2-2	54:10	27.1	14-22	.636	1-3	.333	2-2	1.000	0	7	7	3.5	5	0	10	11	0	8	31	15.5
13	LOVE, Langston	2-0	40:26	20.2	11-23	.478	4-8	.500	4-5	.800	3	2	5	2.5	1	0	2	2	0	2	30	15.0
2	NUNN, Jayden	2-2	54:02	27.0	7-18	.389	2-5	.400	6-9	.667	2	6	8	4.0	4	0	6	0	1	7	22	11.0
21	MISSI, Yves	2-0	38:38	19.3	7-11	.636	0-0	.000	6-10	.600	4	3	7	3.5	5	0	0	1	5	4	20	10.0
11	BRIDGES, Jalen	2-2	53:07	26.6	6-14	.429	2-8	.250	3-5	.600	3	7	10	5.0	2	0	4	2	2	4	17	8.5
15	OJIANWUNA, Josh	2-0	27:32	13.8	4-6	.667	0-0	.000	2-5	.400	11	4	15	7.5	5	0	1	4	0	0	10	5.0
1	LITTLE, Miro	2-0	16:50	8.4	3-4	.750	0-1	.000	1-2	.500	1	1	2	1.0	4	0	1	3	0	0	7	3.5
12	GRIMES, Dantwan	2-0	16:50	8.4	2-6	.333	0-1	.000	2-2	1.000	1	2	3	1.5	1	0	2	0	0	2	6	3.0
33	LOHNER, Caleb	2-0	24:48	12.4	2-3	.667	0-0	.000	0-0	.000	4	3	7	3.5	0	0	2	0	1	0	4	2.0
23	TCHAMWA TCHATCHOUA, Jonathan	2-2	13:50	6.9	1-2	.500	0-1	.000	0-0	.000	1	3	4	2.0	1	0	1	0	1	0	2	1.0
20	SACKS, Austin	1-0	01:54	1.9	0-2	.000	0-2	.000	0-0	.000	0	0	0	0.0	0	0	0	1	0	0	0	0.0
Tea	ım										2	5	7					1				
Tot	al	2	400		67-133	.504	14-42	.333	36-50	.720	35	46	81	40.5	30	0	30	28	10	28	184	92.0
Op	ponents	2	400		57-125	.456	19-45	.422	19-27	.704	25	37	62	31.0	48	1	33	35	13	12	152	76.0

Team Statistics

	BAYLOR	OPI
Scoring	184	152
Points per game	92.0	76.0
Scoring margin	+16.0	-
Field goals-att	67-133	57-125
Field goal pct	.504	.456
3 point fg-att	14-42	19-45
3-point FG pct	.333	.422
3-pt FG made per game	7.0	9.5
Free throws-att	36-50	19-27
Free throw pct	.720	.704
F-Throws made per game	18.0	9.5
Rebounds	81	62
Rebounds per game	40.5	31.0
Rebounding margin	+9.5	-
Assists	30	33
Assists per game	15.0	16.5
Turnovers	28	35
Turnovers per game	14.0	17.5
Turnover margin	+3.5	-
Assist/turnover ratio	1.1	0.9
Steals	28	12
Steals per game	14.0	6.0
Blocks	10	13
Blocks per game	5.0	6.5
Winning streak	2	
Home win streak	1	
Attendance	9414	0
Home games-Avg/Game	1-9414	0-0
Neutral site-Avg/Game	-	1-3028

Team Results

Date	Opponent		Score	Att.
11/07/2023	vs Auburn	W	88-82	3028
11/09/2023	John Brown	w	96-70	9414

2023-24 CATEGORY LEADERS



2023-24 Baylor Men's Basketball **Category Leaders** All games

Page 1/2 as of Nov 09, 2023

Points

##	Player	G	Pts	Pts/G
4	Walter, Ja'Kobe	2	35	17.5
10	Dennis, RayJ	2	31	15.5
13	Love, Langston	2	30	15.0
2	Nunn, Jayden	2	22	11.0
21	Missi, Yves	2	20	10.0
11	Bridges, Jalen	2	17	8.5
15	Ojianwuna, Josh	2	10	5.0
1	Little, Miro	2	7	3.5
12	Grimes, Dantwan	2	6	3.0
33	Lohner, Caleb	2	4	2.0
23	Tchamwa Tchatchoua, Jonathan	2	2	1.0

Scoring Average

##	Player	G	Pts	Pts/G
4	Walter, Ja'Kobe	2	35	17.5
10	Dennis, RayJ	2	31	15.5
13	Love, Langston	2	30	15.0
2	Nunn, Jayden	2	22	11.0
21	Missi, Yves	2	20	10.0
11	Bridges, Jalen	2	17	8.5
15	Ojianwuna, Josh	2	10	5.0
1	Little, Miro	2	7	3.5
12	Grimes, Dantwan	2	6	3.0
33	Lohner, Caleb	2	4	2.0
23	Tchamwa Tchatchoua, Jonathan	2	2	1.0

Field Goal Percentage

i iei	rield doar Percentage					
##	Player	FG	Att	Pct		
1	Little, Miro	3	4	.750		
15	Ojianwuna, Josh	4	6	.667		
33	Lohner, Caleb	2	3	.667		
10	Dennis, RayJ	14	22	.636		
21	Missi, Yves	7	11	.636		
23	Tchamwa Tchatchoua, Jonathan	1	2	.500		
13	Love, Langston	11	23	.478		
4	Walter, Ja'Kobe	10	22	.455		
11	Bridges, Jalen	6	14	.429		
2	Nunn, Jayden	7	18	.389		
12	Grimes, Dantwan	2	6	.333		

Field Goal Attempts

##	Player	G	Att	Att/G
13	Love, Langston	2	23	11.5
4	Walter, Ja'Kobe	2	22	11.0
10	Dennis, RayJ	2	22	11.0
2	Nunn, Jayden	2	18	9.0
11	Bridges, Jalen	2	14	7.0

3-Point FG Percentage

3-F	3-Foliit FG Fercentage				
##	Player	3FG	Att	Pct	
13	Love, Langston	4	8	.500	
2	Nunn, Jayden	2	5	.400	
4	Walter, Ja'Kobe	5	13	.385	
10	Dennis, RayJ	1	3	.333	
111	Bridges Jalen	2	8	250	

Field Goals Made

##	Player	G	Made	Made/G
10	Dennis, RayJ	2	14	7.0
13	Love, Langston	2	11	5.5
4	Walter, Ja'Kobe	2	10	5.0
2	Nunn, Jayden	2	7	3.5
21	Missi, Yves	2	7	3.5

##	Player	3FG	Att	Pct
13	Love, Langston	4	8	.500
2	Nunn, Jayden	2	5	.400
4	Walter, Ja'Kobe	5	13	.385
10	Dennis, RayJ	1	3	.333
11	Bridges, Jalen	2	8	.250

3-Point FG Attempts

##	Player	G	Att	Att/G
4	Walter, Ja'Kobe	2	13	6.5
13	Love, Langston	2	8	4.0
11	Bridges, Jalen	2	8	4.0
2	Nunn, Jayden	2	5	2.5
10	Dennis, RayJ	2	3	1.5

Free Throw Percentage

	ree illiow reicentage						
##	Player	Made	Att	Pct			
4	Walter, Ja'Kobe	10	10	1.000			
10	Dennis, RayJ	2	2	1.000			
12	Grimes, Dantwan	2	2	1.000			
13	Love, Langston	4	5	.800			
2	Nunn, Jayden	6	9	.667			
21	Missi, Yves	6	10	.600			
11	Bridges, Jalen	3	5	.600			
1	Little, Miro	1	2	.500			
15	Ojianwuna, Josh	2	5	.400			

3-Point FG Made

##	Player	G	Made	Made/G
4	Walter, Ja'Kobe	2	5	2.5
13	Love, Langston	2	4	2.0
2	Nunn, Jayden	2	2	1.0
11	Bridges, Jalen	2	2	1.0
10	Dennis, RayJ	2	1	0.5

Free Throw Attempts

##	Player	G	Att	Att/G
4	Walter, Ja'Kobe	2	10	5.0
21	Missi, Yves	2	10	5.0
2	Nunn, Jayden	2	9	4.5
13	Love, Langston	2	5	2.5
11	Bridges, Jalen	2	5	2.5

Free Throws Mad	ما

##	Player	G	Made	Made/G
4	Walter, Ja'Kobe	2	10	5.0
2	Nunn, Jayden	2	6	3.0
21	Missi, Yves	2	6	3.0
13	Love, Langston	2	4	2.0
11	Bridges, Jalen	2	3	1.5

THE LAST TIME ..

THE LAST TIME THE LAST TIME A BAYLOR TEAM		THE LAST TIME A BAYLOR PLAYER	
Shot 65 pct from floor		Recorded a Triple-Double (Pts/Reb/Ast)	
	60.8 (31-51) vs. PVAMU (11/12/18)		Ekpe Udoh (18/17/10) vs. Morgan State (1/6/10)
			King McClure (12p/10r) vs. George Mason (11/24/18)
			Makai Mason (40) vs. TCU (2/2/19) LJ Cryer (30) vs. Creighton (3/19/23)
			Keyonte George (32) at WVU (1/11/23)
			King McClure (20) at Oklahoma State (1/14/19)
Made 15 3-point field goals			Adam Flagler (20) at TCU (2/11/23)
Failed to make a 3FG	0-8 at Texas Tech (2/21/90)		Nuni Omot (30) at Kansas State (3/3/18)
			Terry Maston (26) vs. Mississippi State (3/18/18)
			King McClure (6-7) 1st half at Oklahoma State (1/14/19)
			LJ Cryer (5-7) vs. WVU (1/13/23)
	53 vs. Mississippi Valley (11/7/22)	Made 7+ 3-pointers in a 2nd Half	MaCio Teague (7-8) vs. Texas Tech (3/7/21)
			Jo Lual-Acuil Jr. (20) vs. Savannah State (12/17/17)
	21 vs. John Brown (11/9/23)		
			Johnathan Motley (14 in 2nd half) vs. Texas (1/17/17)
			Mark Vital (11 in 2nd half) vs. Oklahoma State (3/12/21)
		Had 13+ Assists	Jared Butler (13) at Kansas State (12/19/20)
			Dale Bonner (12) vs. McNeese (11/23/22)
	4 vs. Wisconsin (3/21/21)		
	3 at Texas Tech (1/17/23)		m Flagler (11 AST/O TO) vs. Northwestern State (12/28/21) Freddie Gillespie (6) vs. TCU (2/1/20)
	vs. Wisconsin (3/21/21)		
	21 vs. Central Arkansas (11/17/21) 16 at Oklahoma (1/22/22)		
			Lester Medford (7) vs. Savannah State (11/23/15)
			Adam Flagler (41) vs. North Carolina (3/19/22)
	at No.5 Kansas (2/18/23)		Lual-Acuil Jr. (48) & Manu Lecomte (46) at Texas (2/12/18)
	gler (22), Keyonte George (20) at No. 5 Kansas (2/18/23)		James Akinjo (2FG) at Oklahoma State, 66-64 <i>0T</i> (2/21/22)
Had two 25-point scorers Jo Lual-Acuil Jr.	(31), Manu Lecomte (25) vs. Savannah State (12/17/17)		dsJo Lual-Acuil Jr. (Dunk) at Texas, 74-73 <i>20T</i> (2/12/18) Lester Medford (3FG) at Texas Tech, 63-60 (1/16/16)
	vs. Long Beach State (3/20/13)		
	vs. No. 8 Texas (2/25/23) vs. Texas (2/12/22)	_	
	vs. Central Arkansas (11/10/17)	THE LAST TIME A BAYLOR OPPONE	NT
	vs. UAPB (12/4/21)		
Had no players score in double figures	vs. Texas A&M (3/5/08)		
	at Kansas State (3/3/18)		
Had four players score 15+ points	vs. Louisiana-Lafayette (11/28/20)		
Had four players score 15+ points	vs. Central Arkansas (11/10/17) vs. Savannah State (12/17/17)		
	vs. Savannah State (12/17/17)	Shot 60 pct from floor	
	(21p/11a), Jeremy Sochan (16p/11r) vs. NWST (12/28/21)	Shot 55 net from 3FG	
	Sochan (12), J. Tchamwa Tchatchoua (10) vs. UCA (11/17/21)	Shot less than 15 pct from 3FG	
Scored 50-plus points in first half on road			
	54 vs Auburn (11/7/23) vs. Mississippi Valley (11/7/22)		21.4 (3-14) at Texas (2/2/21)
Scored fewer than 20 points in 1st half			
	19 vs. Butler (12/20/19)		
	vs. Oklahoma State (2/27/23)		
	rth Carolina, trailed 67-42, forced OT at 80-80 (3/19/22)		
•	vs. Louisville, trailed 32-10, won 66-63 (11/25/16) o win vs. Texas, trailed 55-36, won 84-83 (2/27/19)		
	vs. Iowa State, trailed 32-15, won 77-72 (2/23/21)		
	vs. Louisville, trailed 39-24, won 66-63 (11/25/16)		
Overcame a 10-point halftime deficit to win	vs. Texas, trailed 40-29, won 84-83 (2/27/19)		Gradey Dick (24), Jalen Wilson (23) vs. Kansas (1/23/23)
	omevs. WVU, trailed 41-31, won 81-77 (1/31/22)	Had three 20-point scorers Abdel Nader (26), G	Georges Niang (24), Monte Morris (20) vs. Iowa State (2/16/16)
	ne roadat TCU, trailed 56-46, won 72-68 (2/11/23)		vs. Oklahoma (3/10/22)
-	66-64 at Oklahoma State (2/21/22)		at Texas (2/12/18)
			vs. Iowa State (1/15/20) McCormack (13), Christian Braun (10) vs. Kansas (2/26/22)
-	84-91 to Colorado (3/13/08)	· · · · · · · · · · · · · · · · · · ·	
-	Never		
Lost a 30T game	93-97 at SMU (1/9/88)		
Won a 5UT game	116-110 at Texas A&M (1/23/08)		
THE LAST TIME AN OPPOSING PLAYE		railed to make a 3FG	vs. Oklahoma, 0-12 (2/25/12)
	Brandon Clarke (36) vs. Gonzaga (3/23/19)		
	. Jamahl Mosley (20) vs. Colorado [Kansas City] (3/8/01) Armando Bacott (16) vs. North Carolina (3/19/22)		
	Trae Young (8) vs. Oklahoma (2/27/18)		
	Jordan Goldwire (7) at Oklahoma (1/22/22)		
Had 8 Blocked Shots	Caraba Kanata (0) ve Most Virginia (2/20/10)		

Had 5 StealsTamin Lipsey (5) vs. Iowa State (3/9/23)

AYLOR PLAYER... Pts/Reb/Blk)Ekpe Udoh (18/17/10) vs. Morgan State (1/6/10) Before Halftime King McClure (12p/10r) vs. George Mason (11/24/18)Makai Mason (40) vs. TCU (2/2/19)LJ Cryer (30) vs. Creighton (3/19/23) GameKeyonte George (32) at WVU (1/11/23) HalfKing McClure (20) at Oklahoma State (1/14/19) HalfAdam Flagler (20) at TCU (2/11/23) **Bench**Nuni Omot (30) at Kansas State (3/3/18) Bench Terry Maston (26) vs. Mississippi State (3/18/18) 3ench Adam Flagler (22) vs. lowa State (2/23/21) st Half LJ Cryer (5-7) vs. Kansas (1/23/23) st Half...... King McClure (6-7) 1st half at Oklahoma State (1/14/19) nd Half......LJ Cryer (5-7) vs. WVU (1/13/23) nd Half......MaCio Teague (7-8) vs. Texas Tech (3/7/21)Jo Lual-Acuil Jr. (20) vs. Savannah State (12/17/17) **is** Mark Vital (8) vs. Gonzaga (4/5/21) **is** Mark Vital (9) at Arizona (12/15/18)Johnathan Motley (14 in 2nd half) vs. Texas (1/17/17)Jared Butler (13) at Kansas State (12/19/20) Dale Bonner (12) vs. McNeese (11/23/22) rnovers...... Adam Flagler (11 AST/O TO) vs. Northwestern State (12/28/21)Freddie Gillespie (6) vs. TCU (2/1/20)Dale Bonner (6) vs. Northern Colorado (11/14/22)Lester Medford (7) vs. Savannah State (11/23/15)Adam Flagler (41) vs. North Carolina (3/19/22)Jo Lual-Acuil Jr. (48) & Manu Lecomte (46) at Texas (2/12/18)James Akinjo (2FG) at Oklahoma State, 66-64 0T (2/21/22) ot in Final 10 Seconds ... Jo Lual-Acuil Jr. (Dunk) at Texas, 74-73 20T (2/12/18) ot at BuzzerLester Medford (3FG) at Texas Tech, 63-60 (1/16/16) in Final 10 Seconds...... Mario Kegler vs. Texas, 84-83 OT (2/29/19) AYLOR OPPONENT... 102 at Kansas (1/2/16)

nts at Home.......49 at TCU (1/9/21)62.0 (31-50) vs. Oklahoma (1/23/16) FT line21.4 (3-14) at Texas (2/2/21)62 vs. Wake Forest [Anaheim] (11/30/08)vs. Wisconsin (3/21/21) vs. Norfolk State (11/11/22) Abdel Nader (26), Georges Niang (24), Monte Morris (20) vs. Iowa State (2/16/16) r**ers** vs. Oklahoma (3/10/22)

2023-24 TEAM SUPERLATIVES

Baylor - Game	Highs
----------------------	-------

POINTS	96		John Brown (11/09/2023)
	88		vs Auburn (N) (11/07/2023)
FIELD GOALS MADE	41		John Brown (11/09/2023)
	26		vs Auburn (N) (11/07/2023)
FIELD GOAL ATTEMPTS	73		John Brown (11/09/2023)
	60		vs Auburn (N) (11/07/2023)
FIELD GOAL PERCENTAGE	.562	(41-73)	John Brown (11/09/2023)
	.433	(26-60)	vs Auburn (N) (11/07/2023)
3 PT FG MADE	9		vs Auburn (N) (11/07/2023)
	5		John Brown (11/09/2023)
3 PT FG ATTEMPTS	23		John Brown (11/09/2023)
	19		vs Auburn (N) (11/07/2023)
3 PT FG PERCENTAGE	.474	(9-19)	vs Auburn (N) (11/07/2023)
	.217	(5-23)	John Brown (11/09/2023)
FREE THROWS MADE	27		vs Auburn (N) (11/07/2023)
	9		John Brown (11/09/2023)
FREE THROW ATTEMPTS	34		vs Auburn (N) (11/07/2023)
	16		John Brown (11/09/2023)
FREE THROW PERCENTAGE	.794	(27-34)	vs Auburn (N) (11/07/2023)
	.563	(9-16)	John Brown (11/09/2023)
REBOUNDS	43		John Brown (11/09/2023)
	38		vs Auburn (N) (11/07/2023)
ASSISTS	20		John Brown (11/09/2023)
	10		vs Auburn (N) (11/07/2023)
STEALS	18		John Brown (11/09/2023)
	10		vs Auburn (N) (11/07/2023)
BLOCKED SHOTS	6		John Brown (11/09/2023)
	4		vs Auburn (N) (11/07/2023)
TURNOVERS	15		vs Auburn (N) (11/07/2023)
	13		John Brown (11/09/2023)
FOULS	22		vs Auburn (N) (11/07/2023)
	8		John Brown (11/09/2023)

Baylor - Game Lows

20,101 000 200			
POINTS	88		vs Auburn (N) (11/07/2023)
	96		John Brown (11/09/2023)
FIELD GOALS MADE	26		vs Auburn (N) (11/07/2023)
	41		John Brown (11/09/2023)
FIELD GOAL ATTEMPTS	60		vs Auburn (N) (11/07/2023)
	73		John Brown (11/09/2023)
FIELD GOAL PERCENTAGE	.433	(26-60)	vs Auburn (N) (11/07/2023)
	.562	(41-73)	John Brown (11/09/2023)
3 PT FG MADE	5		John Brown (11/09/2023)
	9		vs Auburn (N) (11/07/2023)
3 PT FG ATTEMPTS	19		vs Auburn (N) (11/07/2023)
	23		John Brown (11/09/2023)
3 PT FG PERCENTAGE	.217	(5-23)	John Brown (11/09/2023)
	.474	(9-19)	vs Auburn (N) (11/07/2023)
FREE THROWS MADE	9		John Brown (11/09/2023)
	27		vs Auburn (N) (11/07/2023)
FREE THROW ATTEMPTS	16		John Brown (11/09/2023)
	34		vs Auburn (N) (11/07/2023)
FREE THROW PERCENTAGE	.563	(9-16)	John Brown (11/09/2023)
	.794	(27-34)	vs Auburn (N) (11/07/2023)
REBOUNDS	38		vs Auburn (N) (11/07/2023)
	43		John Brown (11/09/2023)
ASSISTS	10		vs Auburn (N) (11/07/2023)
	20		John Brown (11/09/2023)
STEALS	10		vs Auburn (N) (11/07/2023)
	18		John Brown (11/09/2023)
BLOCKED SHOTS	4		vs Auburn (N) (11/07/2023)
	6		John Brown (11/09/2023)
TURNOVERS	13		John Brown (11/09/2023)
	15		vs Auburn (N) (11/07/2023)
FOULS	8		John Brown (11/09/2023)
	22		vs Auburn (N) (11/07/2023)

2023-24 OPPONENT SUPERLATIVES

Opponent - Game Highs			
POINTS	82		vs Auburn (N) (11/07/2023)
	70		John Brown (11/09/2023)
FIELD GOALS MADE	29		John Brown (11/09/2023)
	28		vs Auburn (N) (11/07/2023)
FIELD GOAL ATTEMPTS	63		vs Auburn (N) (11/07/2023)
FIELD GOAL PERCENTAGE	.468	(29-62)	John Brown (11/09/2023) John Brown (11/09/2023)
FIELD GOAL PERCENTAGE	.444	(29-62)	vs Auburn (N) (11/07/2023)
3 PT FG MADE	10	(20 03)	John Brown (11/09/2023)
	9		vs Auburn (N) (11/07/2023)
3 PT FG ATTEMPTS	26		John Brown (11/09/2023)
	19		vs Auburn (N) (11/07/2023)
3 PT FG PERCENTAGE	.474	(9-19)	vs Auburn (N) (11/07/2023)
	.385	(10-26)	John Brown (11/09/2023)
FREE THROWS MADE	17		vs Auburn (N) (11/07/2023)
EREE TUROW ATTEMPTS	2		John Brown (11/09/2023)
FREE THROW ATTEMPTS	25		vs Auburn (N) (11/07/2023)
FREE THROW PERCENTAGE	1.000	(2-2)	John Brown (11/09/2023) John Brown (11/09/2023)
TREE TIMOW TERCENTAGE	.680	(17-25)	vs Auburn (N) (11/07/2023)
REBOUNDS	38	(1, 23)	vs Auburn (N) (11/07/2023)
	24		John Brown (11/09/2023)
ASSISTS	18		vs Auburn (N) (11/07/2023)
	15		John Brown (11/09/2023)
STEALS	7		John Brown (11/09/2023)
	5		vs Auburn (N) (11/07/2023)
BLOCKED SHOTS	10		vs Auburn (N) (11/07/2023)
	3		John Brown (11/09/2023)
TURNOVERS	20		John Brown (11/09/2023)
FOULS	15		vs Auburn (N) (11/07/2023)
FOULS	32 16		vs Auburn (N) (11/07/2023) John Brown (11/09/2023)
Opponent - Game Lows	10		; John Brown (11/05/2025)
POINTS	70		John Brown (11/09/2023)
	82		vs Auburn (N) (11/07/2023)
	28		vs Auburn (N) (11/07/2023)
FIELD GOALS MADE			
	29		John Brown (11/09/2023)
FIELD GOAL ATTEMPTS	29 62		John Brown (11/09/2023)
FIELD GOAL ATTEMPTS	29 62 63	(29.62)	John Brown (11/09/2023) vs Auburn (N) (11/07/2023)
	29 62 63 .444		John Brown (11/09/2023) vs Auburn (N) (11/07/2023) vs Auburn (N) (11/07/2023)
FIELD GOAL ATTEMPTS	29 62 63		John Brown (11/09/2023) vs Auburn (N) (11/07/2023)
FIELD GOAL ATTEMPTS FIELD GOAL PERCENTAGE	29 62 63 .444 .468		John Brown (11/09/2023) vs Auburn (N) (11/07/2023) vs Auburn (N) (11/07/2023) John Brown (11/09/2023)
FIELD GOAL ATTEMPTS FIELD GOAL PERCENTAGE	29 62 63 .444 .468		John Brown (11/09/2023) vs Auburn (N) (11/07/2023) vs Auburn (N) (11/07/2023) John Brown (11/09/2023) vs Auburn (N) (11/07/2023)
FIELD GOAL ATTEMPTS FIELD GOAL PERCENTAGE 3 PT FG MADE 3 PT FG ATTEMPTS	29 62 63 .444 .468 9 10	(29-62)	John Brown (11/09/2023) vs Auburn (N) (11/07/2023) vs Auburn (N) (11/07/2023) John Brown (11/09/2023) vs Auburn (N) (11/07/2023) John Brown (11/09/2023) vs Auburn (N) (11/07/2023) John Brown (11/09/2023) John Brown (11/09/2023)
FIELD GOAL ATTEMPTS FIELD GOAL PERCENTAGE 3 PT FG MADE	29 62 63 .444 .468 9 10 19 26	(10-26)	John Brown (11/09/2023) vs Auburn (N) (11/07/2023) vs Auburn (N) (11/07/2023) John Brown (11/09/2023) vs Auburn (N) (11/07/2023) John Brown (11/09/2023) vs Auburn (N) (11/07/2023) John Brown (11/09/2023) John Brown (11/09/2023) John Brown (11/09/2023)
FIELD GOAL ATTEMPTS FIELD GOAL PERCENTAGE 3 PT FG MADE 3 PT FG ATTEMPTS 3 PT FG PERCENTAGE	29 62 63 .444 .468 9 10 19 26 .385 .474	(29-62)	John Brown (11/09/2023) vs Auburn (N) (11/07/2023) vs Auburn (N) (11/07/2023) John Brown (11/09/2023) vs Auburn (N) (11/07/2023) John Brown (11/09/2023) vs Auburn (N) (11/07/2023) John Brown (11/09/2023) John Brown (11/09/2023) vs Auburn (N) (11/07/2023) vs Auburn (N) (11/07/2023)
FIELD GOAL ATTEMPTS FIELD GOAL PERCENTAGE 3 PT FG MADE 3 PT FG ATTEMPTS	29 62 63 .444 .468 9 10 19 26 .385 .474	(10-26)	John Brown (11/09/2023) vs Auburn (N) (11/07/2023) vs Auburn (N) (11/07/2023) John Brown (11/09/2023) vs Auburn (N) (11/07/2023) John Brown (11/09/2023) vs Auburn (N) (11/07/2023) John Brown (11/09/2023) John Brown (11/09/2023) vs Auburn (N) (11/07/2023) John Brown (11/09/2023) vs Auburn (N) (11/07/2023) John Brown (11/09/2023)
FIELD GOAL ATTEMPTS FIELD GOAL PERCENTAGE 3 PT FG MADE 3 PT FG ATTEMPTS 3 PT FG PERCENTAGE	29 62 63 .444 .468 9 10 19 26 .385 .474	(10-26)	John Brown (11/09/2023) vs Auburn (N) (11/07/2023) vs Auburn (N) (11/07/2023) John Brown (11/09/2023) vs Auburn (N) (11/07/2023) John Brown (11/09/2023) vs Auburn (N) (11/07/2023) John Brown (11/09/2023) John Brown (11/09/2023) vs Auburn (N) (11/07/2023) vs Auburn (N) (11/07/2023)
FIELD GOAL ATTEMPTS FIELD GOAL PERCENTAGE 3 PT FG MADE 3 PT FG ATTEMPTS 3 PT FG PERCENTAGE FREE THROWS MADE	29 62 63 .444 .468 9 10 19 26 .385 .474 2	(10-26)	John Brown (11/09/2023) vs Auburn (N) (11/07/2023) vs Auburn (N) (11/07/2023) John Brown (11/09/2023) vs Auburn (N) (11/07/2023) John Brown (11/09/2023) vs Auburn (N) (11/07/2023) John Brown (11/09/2023) John Brown (11/09/2023) vs Auburn (N) (11/07/2023)
FIELD GOAL ATTEMPTS FIELD GOAL PERCENTAGE 3 PT FG MADE 3 PT FG ATTEMPTS 3 PT FG PERCENTAGE FREE THROWS MADE	29 62 63 .444 .468 9 10 19 26 .385 .474 2	(10-26)	John Brown (11/09/2023) vs Auburn (N) (11/07/2023) vs Auburn (N) (11/07/2023) John Brown (11/09/2023) vs Auburn (N) (11/07/2023) John Brown (11/09/2023) vs Auburn (N) (11/07/2023) John Brown (11/09/2023) John Brown (11/09/2023) vs Auburn (N) (11/07/2023) John Brown (11/09/2023) vs Auburn (N) (11/07/2023) John Brown (11/09/2023) vs Auburn (N) (11/07/2023) John Brown (11/09/2023)
FIELD GOAL ATTEMPTS FIELD GOAL PERCENTAGE 3 PT FG MADE 3 PT FG ATTEMPTS 3 PT FG PERCENTAGE FREE THROWS MADE FREE THROW ATTEMPTS FREE THROW PERCENTAGE	29 62 63 .444 .468 9 10 26 .385 .474 2 17 2 25 .680 1.000	(10-26) (9-19)	John Brown (11/09/2023) vs Auburn (N) (11/07/2023) vs Auburn (N) (11/07/2023) John Brown (11/09/2023) vs Auburn (N) (11/07/2023) John Brown (11/09/2023) vs Auburn (N) (11/07/2023) John Brown (11/09/2023) John Brown (11/09/2023) vs Auburn (N) (11/07/2023) John Brown (11/09/2023) vs Auburn (N) (11/07/2023) John Brown (11/09/2023) vs Auburn (N) (11/07/2023) vs Auburn (N) (11/07/2023) John Brown (11/09/2023) vs Auburn (N) (11/07/2023) vs Auburn (N) (11/07/2023) John Brown (11/09/2023)
FIELD GOAL ATTEMPTS FIELD GOAL PERCENTAGE 3 PT FG MADE 3 PT FG ATTEMPTS 3 PT FG PERCENTAGE FREE THROWS MADE FREE THROW ATTEMPTS	29 62 63 .444 .468 9 10 26 .385 .474 2 17 2 25 .680 1.000	(10-26) (9-19) (17-25)	John Brown (11/09/2023) vs Auburn (N) (11/07/2023) vs Auburn (N) (11/07/2023) John Brown (11/09/2023) vs Auburn (N) (11/07/2023) John Brown (11/09/2023) vs Auburn (N) (11/07/2023) John Brown (11/09/2023) John Brown (11/09/2023) vs Auburn (N) (11/07/2023) John Brown (11/09/2023) vs Auburn (N) (11/07/2023) John Brown (11/09/2023) vs Auburn (N) (11/07/2023) vs Auburn (N) (11/07/2023) vs Auburn (N) (11/07/2023) John Brown (11/09/2023) vs Auburn (N) (11/07/2023) John Brown (11/09/2023) John Brown (11/09/2023)
FIELD GOAL ATTEMPTS FIELD GOAL PERCENTAGE 3 PT FG MADE 3 PT FG ATTEMPTS 3 PT FG PERCENTAGE FREE THROWS MADE FREE THROW ATTEMPTS FREE THROW PERCENTAGE REBOUNDS	29 62 63 .444 .468 9 10 26 .385 .474 2 17 2 25 .680 1.000 24 38	(10-26) (9-19) (17-25)	John Brown (11/09/2023) vs Auburn (N) (11/07/2023) vs Auburn (N) (11/07/2023) John Brown (11/09/2023) vs Auburn (N) (11/07/2023) John Brown (11/09/2023) vs Auburn (N) (11/07/2023) John Brown (11/09/2023) John Brown (11/09/2023) vs Auburn (N) (11/07/2023) John Brown (11/09/2023) John Brown (11/09/2023) vs Auburn (N) (11/07/2023)
FIELD GOAL ATTEMPTS FIELD GOAL PERCENTAGE 3 PT FG MADE 3 PT FG ATTEMPTS 3 PT FG PERCENTAGE FREE THROWS MADE FREE THROW ATTEMPTS FREE THROW PERCENTAGE	29 62 63 .444 .468 9 10 26 .385 .474 2 17 2 25 .680 1.000 24 38	(10-26) (9-19) (17-25)	John Brown (11/09/2023) vs Auburn (N) (11/07/2023) vs Auburn (N) (11/07/2023) John Brown (11/09/2023) vs Auburn (N) (11/07/2023) John Brown (11/09/2023) vs Auburn (N) (11/07/2023) John Brown (11/09/2023) John Brown (11/09/2023) vs Auburn (N) (11/07/2023) John Brown (11/09/2023)
FIELD GOAL ATTEMPTS FIELD GOAL PERCENTAGE 3 PT FG MADE 3 PT FG ATTEMPTS 3 PT FG PERCENTAGE FREE THROWS MADE FREE THROW ATTEMPTS FREE THROW PERCENTAGE REBOUNDS	29 62 63 .444 .468 9 10 26 .385 .474 2 17 2 25 .680 1.000 24 38	(10-26) (9-19) (17-25)	John Brown (11/09/2023) vs Auburn (N) (11/07/2023) vs Auburn (N) (11/07/2023) John Brown (11/09/2023) vs Auburn (N) (11/07/2023) John Brown (11/09/2023) vs Auburn (N) (11/07/2023) John Brown (11/09/2023) John Brown (11/09/2023) vs Auburn (N) (11/07/2023) John Brown (11/09/2023) John Brown (11/09/2023) vs Auburn (N) (11/07/2023)
FIELD GOAL ATTEMPTS FIELD GOAL PERCENTAGE 3 PT FG MADE 3 PT FG ATTEMPTS 3 PT FG PERCENTAGE FREE THROWS MADE FREE THROW ATTEMPTS FREE THROW PERCENTAGE REBOUNDS ASSISTS	29 62 63 .444 .468 9 10 19 26 .385 .474 2 17 2 25 .680 1.000 24 38 15 18	(10-26) (9-19) (17-25)	John Brown (11/09/2023) vs Auburn (N) (11/07/2023) vs Auburn (N) (11/07/2023) John Brown (11/09/2023) vs Auburn (N) (11/07/2023) John Brown (11/09/2023) vs Auburn (N) (11/07/2023) John Brown (11/09/2023) John Brown (11/09/2023) vs Auburn (N) (11/07/2023)
FIELD GOAL ATTEMPTS FIELD GOAL PERCENTAGE 3 PT FG MADE 3 PT FG ATTEMPTS 3 PT FG PERCENTAGE FREE THROWS MADE FREE THROW ATTEMPTS FREE THROW PERCENTAGE REBOUNDS ASSISTS	29 62 63 .444 .468 9 10 19 26 .385 .474 2 17 2 25 .680 1.000 24 38 15 18 5 7	(10-26) (9-19) (17-25)	John Brown (11/09/2023) vs Auburn (N) (11/07/2023) John Brown (11/09/2023) vs Auburn (N) (11/07/2023) John Brown (11/09/2023) vs Auburn (N) (11/07/2023) John Brown (11/09/2023) John Brown (11/09/2023) John Brown (11/09/2023) vs Auburn (N) (11/07/2023) John Brown (11/09/2023) John Brown (11/09/2023) vs Auburn (N) (11/07/2023) John Brown (11/09/2023) vs Auburn (N) (11/07/2023) John Brown (11/09/2023) vs Auburn (N) (11/07/2023) John Brown (11/09/2023)
FIELD GOAL ATTEMPTS FIELD GOAL PERCENTAGE 3 PT FG MADE 3 PT FG ATTEMPTS 3 PT FG PERCENTAGE FREE THROWS MADE FREE THROW ATTEMPTS FREE THROW PERCENTAGE REBOUNDS ASSISTS STEALS BLOCKED SHOTS	29 62 63 .444 .468 9 10 19 26 .385 .474 2 17 2 25 .680 1.000 24 38 15 18 5 7	(10-26) (9-19) (17-25)	John Brown (11/09/2023) vs Auburn (N) (11/07/2023) John Brown (11/09/2023) vs Auburn (N) (11/07/2023) John Brown (11/09/2023) vs Auburn (N) (11/07/2023) John Brown (11/09/2023) John Brown (11/09/2023) John Brown (11/09/2023) vs Auburn (N) (11/07/2023) John Brown (11/09/2023) vs Auburn (N) (11/07/2023) John Brown (11/09/2023) vs Auburn (N) (11/07/2023) vs Auburn (N) (11/07/2023) vs Auburn (N) (11/07/2023) vs Auburn (N) (11/07/2023) John Brown (11/09/2023) John Brown (11/09/2023) John Brown (11/09/2023) Vs Auburn (N) (11/07/2023)
FIELD GOAL ATTEMPTS FIELD GOAL PERCENTAGE 3 PT FG MADE 3 PT FG ATTEMPTS 3 PT FG PERCENTAGE FREE THROWS MADE FREE THROW ATTEMPTS FREE THROW PERCENTAGE REBOUNDS ASSISTS STEALS	29 62 63 .444 .468 9 10 19 26 .385 .474 2 17 2 25 .680 1.000 24 38 15 18 5 7	(10-26) (9-19) (17-25)	John Brown (11/09/2023) vs Auburn (N) (11/07/2023) John Brown (11/09/2023) vs Auburn (N) (11/07/2023) John Brown (11/09/2023) vs Auburn (N) (11/07/2023) John Brown (11/09/2023) John Brown (11/09/2023) John Brown (11/09/2023) vs Auburn (N) (11/07/2023) Vs Auburn (N) (11/07/2023) Vs Auburn (N) (11/07/2023)
FIELD GOAL ATTEMPTS FIELD GOAL PERCENTAGE 3 PT FG MADE 3 PT FG ATTEMPTS 3 PT FG PERCENTAGE FREE THROWS MADE FREE THROW ATTEMPTS FREE THROW PERCENTAGE REBOUNDS ASSISTS STEALS BLOCKED SHOTS TURNOVERS	29 62 63 .444 .468 9 10 19 26 .385 .474 2 17 2 25 .680 1.000 24 38 15 18 5 7 3 10 15 20	(10-26) (9-19) (17-25)	John Brown (11/09/2023) vs Auburn (N) (11/07/2023) John Brown (11/09/2023) vs Auburn (N) (11/07/2023) John Brown (11/09/2023) vs Auburn (N) (11/07/2023) John Brown (11/09/2023) John Brown (11/09/2023) John Brown (11/09/2023) vs Auburn (N) (11/07/2023) John Brown (11/09/2023) John Brown (11/09/2023) vs Auburn (N) (11/07/2023) John Brown (11/09/2023)
FIELD GOAL ATTEMPTS FIELD GOAL PERCENTAGE 3 PT FG MADE 3 PT FG ATTEMPTS 3 PT FG PERCENTAGE FREE THROWS MADE FREE THROW ATTEMPTS FREE THROW PERCENTAGE REBOUNDS ASSISTS STEALS BLOCKED SHOTS	29 62 63 .444 .468 9 10 19 26 .385 .474 2 17 2 25 .680 1.000 24 38 15 18 5 7	(10-26) (9-19) (17-25)	John Brown (11/09/2023) vs Auburn (N) (11/07/2023) John Brown (11/09/2023) vs Auburn (N) (11/07/2023) John Brown (11/09/2023) vs Auburn (N) (11/07/2023) John Brown (11/09/2023) John Brown (11/09/2023) John Brown (11/09/2023) vs Auburn (N) (11/07/2023) Vs Auburn (N) (11/07/2023) Vs Auburn (N) (11/07/2023)

26 s Auburn (N) (11/07/2023)
BAYLORBEARS.COM

2023-24 BAYLOR INDIVIDUAL SUPERLATIVES

Baylor - Individual Game Highs			
POINTS	28		Ja'Kobe Walter vs Auburn (N) (11/07/2023)
	20		Langston Love vs John Brown (11/09/2023)
	16		RayJ Dennis vs John Brown (11/09/2023)
	15		Jayden Nunn vs John Brown (11/09/2023)
	15		RayJ Dennis vs Auburn (N) (11/07/2023)
FIELD GOALS MADE	8		Langston Love vs John Brown (11/09/2023)
	8		RayJ Dennis vs John Brown (11/09/2023)
FIELD GOAL ATTEMPTS	14		Langston Love vs John Brown (11/09/2023)
	13		Ja'Kobe Walter vs Auburn (N) (11/07/2023)
FIELD GOAL PERCENTAGE (min 5 made)	.667	(8-12)	RayJ Dennis vs John Brown (11/09/2023)
	.600	(6-10)	Jayden Nunn vs John Brown (11/09/2023)
	.600	(6-10)	RayJ Dennis vs Auburn (N) (11/07/2023)
3 PT FG MADE	4		Ja'Kobe Walter vs Auburn (N) (11/07/2023)
	2		Langston Love vs John Brown (11/09/2023)
	2		Jayden Nunn vs John Brown (11/09/2023)
	2		Langston Love vs Auburn (N) (11/07/2023)
	2		Jalen Bridges vs Auburn (N) (11/07/2023)
3 PT FG ATTEMPTS	7		Ja'Kobe Walter vs Auburn (N) (11/07/2023)
	6		Ja'Kobe Walter vs John Brown (11/09/2023)
	6		Jalen Bridges vs Auburn (N) (11/07/2023)
3 PT FG PERCENTAGE (min 2 made)	.571	(4-7)	Ja'Kobe Walter vs Auburn (N) (11/07/2023)
	.500	(2-4)	Jayden Nunn vs John Brown (11/09/2023)
	.500	(2-4)	Langston Love vs John Brown (11/09/2023)
	.500	(2-4)	Langston Love vs Auburn (N) (11/07/2023)
FREE THROWS MADE	10		Ja'Kobe Walter vs Auburn (N) (11/07/2023)
	5		Jayden Nunn vs Auburn (N) (11/07/2023)
FREE THROW ATTEMPTS	10		Ja'Kobe Walter vs Auburn (N) (11/07/2023)
	6		Jayden Nunn vs Auburn (N) (11/07/2023)
	6		Yves Missi vs Auburn (N) (11/07/2023)
FREE THROW PERCENTAGE (min 3 made)	1.000	(10-10)	Ja'Kobe Walter vs Auburn (N) (11/07/2023)
	.833	(5-6)	Jayden Nunn vs Auburn (N) (11/07/2023)
REBOUNDS	10		Josh Ojianwuna vs John Brown (11/09/2023)
ACCIOTO	8		Jalen Bridges vs Auburn (N) (11/07/2023)
ASSISTS	8		RayJ Dennis vs John Brown (11/09/2023)
	3		Jayden Nunn vs John Brown (11/09/2023)
CTFALC	3		Jayden Nunn vs Auburn (N) (11/07/2023)
STEALS	6		RayJ Dennis vs John Brown (11/09/2023)
DI OCKED SHOTS	4		Jayden Nunn vs John Brown (11/09/2023)
BLOCKED SHOTS	3		Yves Missi vs John Brown (11/09/2023)
TUDNOVERS	2		Yves Missi vs Auburn (N) (11/07/2023)
TURNOVERS	7		RayJ Dennis vs Auburn (N) (11/07/2023)
FOULS	4		RayJ Dennis vs John Brown (11/09/2023)
FOULS	4		Josh Ojianwuna vs Auburn (N) (11/07/2023)
	4		RayJ Dennis vs Auburn (N) (11/07/2023)
	4		Yves Missi vs Auburn (N) (11/07/2023)



2023-24 BAYLOR OPPONENT INDIVIDUAL SUPERLATIVES

Opponent - Individual Game Highs			
POINTS	19		Drew Miller vs John Brown (11/09/2023)
	19		Aden Holloway vs Auburn (N) (11/07/2023)
	17		Malachi Reeves vs John Brown (11/09/2023)
	16		Johni Broome vs Auburn (N) (11/07/2023)
	13		Denver Jones vs Auburn (N) (11/07/2023)
FIELD GOALS MADE	7		Malachi Reeves vs John Brown (11/09/2023)
	7		Drew Miller vs John Brown (11/09/2023)
FIELD GOAL ATTEMPTS	15		Aden Holloway vs Auburn (N) (11/07/2023)
	12		Drew Miller vs John Brown (11/09/2023)
FIELD GOAL PERCENTAGE (min 5 made)	1.000	(7-7)	Malachi Reeves vs John Brown (11/09/2023)
· · ·	.583	(7-12)	Drew Miller vs John Brown (11/09/2023)
3 PT FG MADE	5		Drew Miller vs John Brown (11/09/2023)
	4		Aden Holloway vs Auburn (N) (11/07/2023)
3 PT FG ATTEMPTS	10		Drew Miller vs John Brown (11/09/2023)
	8		Aden Holloway vs Auburn (N) (11/07/2023)
3 PT FG PERCENTAGE (min 2 made)	1.000	(2-2)	Malachi Reeves vs John Brown (11/09/2023)
	.667	(2-3)	Johni Broome vs Auburn (N) (11/07/2023)
FREE THROWS MADE	6	. ,	Johni Broome vs Auburn (N) (11/07/2023)
	3		Chad Baker-Mazara vs Auburn (N) (11/07/2023)
	3		Aden Holloway vs Auburn (N) (11/07/2023)
FREE THROW ATTEMPTS	10		Johni Broome vs Auburn (N) (11/07/2023)
	5		Aden Holloway vs Auburn (N) (11/07/2023)
FREE THROW PERCENTAGE (min 3 made)	1.000	(3-3)	Chad Baker-Mazara vs Auburn (N) (11/07/2023)
,	.600	(6-10)	Johni Broome vs Auburn (N) (11/07/2023)
	.600	(3-5)	Aden Holloway vs Auburn (N) (11/07/2023)
REBOUNDS	11	(/	Johni Broome vs Auburn (N) (11/07/2023)
	6		Jaylin Williams vs Auburn (N) (11/07/2023)
ASSISTS	6		Aden Holloway vs Auburn (N) (11/07/2023)
	4		Ahlante Askew vs John Brown (11/09/2023)
	4		Dylan Cardwell vs Auburn (N) (11/07/2023)
STEALS	2		Drew Miller vs John Brown (11/09/2023)
	2		Chad Baker-Mazara vs Auburn (N) (11/07/2023)
BLOCKED SHOTS	5		Dylan Cardwell vs Auburn (N) (11/07/2023)
	2		Boaz Camp vs John Brown (11/09/2023)
	2		Chris Moore vs Auburn (N) (11/07/2023)
TURNOVERS	5		Ahlante Askew vs John Brown (11/09/2023)
	4		Malachi Reeves vs John Brown (11/09/2023)
	4		Tyren Collins vs John Brown (11/09/2023)
	4		Tre Donaldson vs Auburn (N) (11/07/2023)
FOULS	6		Johni Broome vs Auburn (N) (11/07/2023)
	4		Chad Baker-Mazara vs Auburn (N) (11/07/2023)
	4		Dylan Cardwell vs Auburn (N) (11/07/2023)
	4		K.D. Johnson vs Auburn (N) (11/07/2023)
	4		Tre Donaldson vs Auburn (N) (11/07/2023)
	4		Chris Moore vs Auburn (N) (11/07/2023)





COACHES

17th

NET

n/a

November 12, 2023 (Waco, Texas) / Ferrell Cent 20/17 BAYLOR vs. Gardner-Webb





Miro Little (MEER-ohh)

	PTS	REB	AST	FG%	3FG%	FT%	MIN
SEA	3.5	1.0	0.5	.500	.000	.500	8.4
B12	_	_	_	_	_	_	_
CAR	3.5	1.0	0.5	.500	.000	.500	8.4

LAST GAME vs. JOHN BROWN PTS REB AST STL BLK MIN 0 U

G • 6-4 • 185 • Fr. • Tampere, Finland

STL

BLK

- Played five games with the Finnish National team at the 2023 FIBA World Cup
- The voungest player to ever compete for the Finnish National Team
- Participated in the 2022 FIBA U18 European Championships, averaging 15.6 points,
- 4.0 assists and 9.4 rebounds

PTS

5

• Played with the senior team in the 2022 FIBA EuroBasket Championships, helping Playeu with the comment
 them to a quarterfinal berth against Spain
 CAREER HIGHS AST

14:41

Jayden Nunn (JAY-den) REB AST FG% 3FG% FT% MIN SEA 11.0 4.0 3.0 .389 .400 .667 27.0 **B12 BUCAR** 11.0 4.0 .389 .400 .667 27.0 3.0 CAR* 9.0 2.5 1.7 .417 .383 .722 28.6 - Includes VCU (2021-22, 2022-23)

LAST GAME vs. JOHN BROWN PTS STL BLK MIN REB AST 3 4

G • 6-4 • 190 • Jr. • Flint, Michigan • Junior transfer guard from VCU

REB

- Played 66 games and 64 starts over the last two seasons for the Rams
- Finished fourth in the conference in three-point field goal percentage (.404), and ninth in steals per game (1.5) in 2022-23
- 2021-22 Atlantic 10 All-Rookie team, averaging 8.6 pts. 2.5 reb & 1.8 assts in 29.1 mpg

CAREER HIGHS (*-at VCU)

REB **PTS** STL **BLK** AST 32* 8* 5* 4 3*



Ja'Kohe Walter (JUH-Cobv) Preseason Big 12 Freshman of The Year G ● 6-5 ● 195 ● Fr. ● McKinney, Texas

					10011	OUDY! -	
	PTS	REB	AST	FG%	3FG%	FT%	MIN
SEA	17.5	3.0	1.0	.445	.385	1.000	28.9
B12	_	_	_	_	_	_	_
CAR	17.5	3.0	1.0	.445	.385	1.000	28.9

- Set the school record for points in a debut by a freshman (28).
- Just the fourth freshman in Big 12 history to score 28 or more in his debut.
- Highly-touted freshman from McKninney, Texas by way of Link Academy in Branson, Mo.
- Sixth McDonald's All-American in program history
- Baylor's third-straight Preseason Big 12 Freshman of the Year **CAREER HIGHS**

LAST GAME vs. JOHN BROWN REB AST STL BLK MIN 24:28 U

PTS REB AST 28

1 1

BLK

STL



RayJ Dennis FG% 3FG% FT% PTS AST

SEA 3.5 5.0 .636 .333 1.000 27.1 15.5 B12 **BUCAR** 15.5 3.5 5.0 .636 .333 1.000 27.1 CAR* 11.6 .473 3.7 3.7 .320 .747 28.3 Includes BSU (2019-20, 2020-21) & UT (2021-22, 2022-23)

> LAST GAME vs. JOHN BROWN REB AST STL BLK MIN PTS 25:19 16 6 U

Preseason All-Big 12 Honorable Mention G • 6-2 • 185 • RSr. • Plainfield, Ohio • 5th-year senior transfer from the University of Toledo, T-8th most games played among active players

- Preseason All-Big 12 Honorable Mention
- Scored in double figures in 51-straight games
- Unanimous MAC Player of the year in 2022-23 (Avg. 19.5 points, 5.8 Asst. & 1.5 spg
- Lute Olson Player of the Year and Lou Henson Mid-Major Player of the Year finalist in 2022-23

CAREER HIGHS *(at Toledo)

REB PTS AST STL BLK 32* 10* 12* 2* 6



Jalen Bridges

REB BLK FG% 3FG% FT% PTS MIN 8.5 5.0 1.0 .429 250 600 26.6 **BUCAR** 10.2 5.6 1.0 .502 .319 .767 27.2 CAR* 8.3 4.7 0.8 Includes WVU (2020-21, 2021-22) CAR* .473 .341 .778 24.5

LAST GAME vs. JOHN BROWN REB AST STL BLK BLK MIN **PTS** 2 21:54

Preseason All-Big 12 Honorable Mention F ● 6-7 ● 225 ● Sr. <u>● Fairmont W. Va.</u>

- Senior transfer from West Virginia, with a team-leading 86 consecutive starts Named to the Julius Erving Preseason Top-20 (Nation's top small forward)
- The team's leading shot blocker (34) and rebounder (186) in 2022-23
- One of two players to start all 34 games last season for BU
- Tied for the conference lead in offensive rebounds per game (2.38) last season
- Named to the 2020-21 All-Big 12 Freshman Team @ WVU (5.9 points and 3.6 rebounds) **CAREER HIGHS (* - AT WVU**

REB **PTS AST** STL **BLK** 28 12* 3 5*



Dantwan **Grimes**

REB 3FG% MIN PTS AST FG% FT% SFA 3.0 1.5 1.0 333 nnn 1.000 8.4 **B12** CAR 3.0 1.5 1.0 .000 .000 1.000 8.4

> LAST GAME: vs. JOHN BROWN PTS BLK MIN 2

G • 6-2 • 190 • RJr. • Ocala, Fla.

• Elected to redshirt for the 2022-23 season

• Transfer guard from Kilgore College; started 53 games in 2 seasons with the Rangers

Second-Team NJCAA All-American in 2021-22

• Led Kilgore in points per game (14.1), and assists per game (3.2) last season

2022 Region XIV Tournament MVP averaging 14.7 points, 4.7 steals and 1.7 assists
 Helped carry the load in for an injury-plauged back court this summer at GLOBL Jam

CAREER HIGHS **PTS**

REB

AST

STL **BLK**



Langston Love

PTS REB AST MIN FG% 3FG% FT% SFA 15.0 2.5 1.0 .478 .500 800 20.2 **B12** 6.9 2.2 0.7 .439 .378 .700 16.9 CAR

G • 6-5 • 210 • RSo. • Universal City, Texas · Redshirt Sophomore guard, overcame a pectoral injury this summer

• Tied a career high with 20 points vs. John Brown, scored double figures in b-2-b games for 3rd time in his career

• 1st player with 10+ points & 8+ rebounds in BU debut since Macio Teague vs. UCA (11/5/19)

• 4-star, attended Montverde (Fla.) Academy, where he won 2021 national championship

• Ranked No. 28 in class of 2021 by ESPN; played first 2 HS seasons at Cibolo (TX) Steele HS

LAST GAME vs. JOHN BROWN AST STL BLK MIN PTS REB

PTS 20

REB

AST BLK

CAREER HIGHS

Josh Ojianwuna (Oh-JON-wu-nuh)

PTS REB BLK FG% 3FG% FT% MIN SEA 5.0 7.5 0.0 .667 .400 13.8 **B12** CAR 4.2 3.7 0.4 .595 .633 13.2

> LAST GAME vs. JOHN BROWN PTS REB AST STL BLK MIN 10 N 0 0 11:46

F • 6-10 • 230 • So. • Asaba, Nigeria • Appeared in 29 games and finished third on the team in blocks in 2022-23

• 6-foot-10 Freshman from Asaba, Nigeria, who played at the NBA Global Academy • Notched 1st career double-double (11 pts., 11 rebs.) against Nicholls last season

• Finished 2nd on the team with 5.5 rebounds per game, in four games at GLOBL Jam Attended NBA Academy Africa in 2017, before transitioning to NBA Global Academy in 2019

CAREER HIGHS PTS REB **AST** STL **BLK** 11 11 2 3



2023-24 2-0 **BIG 12** 0-0 AP

20th

COACHES

17th

NET

n/a November 12, 2023 (Waco, Texas) / Ferrell Center) GAME (20/17 BAYLOR vs. Gardner-Webb





Austin Sacks

	PTS	REB	BLK	FG%	3FG%	FT%	MIN
SEA	0.0	0.0	0.0	.000	.000	_	1.9
B12	_	_	_	_	_	_	_
CAR	0.0	0.0	0.0	.000	.000	_	1.7

LAST GAME vs. JOHN BROWN BLK MIN PTS REB AST STL 0 0 1:54 $F \bullet 6-7 \bullet 200 \bullet Sr. \bullet Los Angeles, Calif.$

Senior walk-on, transferred to BU after redshirting 2020-21 season at Santa Clara

Made collegiate debut in season opener vs. UIW (11/12), had 1 steal in 1:22 of action
 Led Oakwood School in North Hollywood to 24-5, including 7-0 in league play as HS senior

 All-Independent League first-team honors, averaging 14.7 ppg, 11.0 rpg, 4.5 apg as senior • First-team all-tournament at 2019 Rancho Mirage Holiday Invitational Tournament

CAREER HIGHS

PTS REB AST STL **BLK** 0 0 0



Yves Missi

	PTS	REB	BLK	FG%	3FG%	FT%	MIN
SEA	10.0	3.5	2.5	.636	_	.600	19.3
B12	_	_	_	_	_	_	_
CAR	10.0	3.5	2.5	.636	_	.600	19.3

LAST GAME vs. JOHN BROWN REB AST STL BLK MIN PTS 0

C • 7-0 • 235 • Fr. • Yaounde, Cameroon

• Athletic 7-foot center from Yaounde, Cameroon by way of Prolific Prep in California

• Scored 10 points with 2 blocks and 2 steals in Collegiate debut vs. Auburn (11/7)

• The No. 2 prospect in the state of California according to ESPN

• Participated in the 2023 Nike Hoop Summit, where he played with Miro Little on the World Select Team

CAREER HIGHS

PTS REB **AST** STL **BLK** 10 6 2 3



Jonathan Tchamwa Tchatchoua (CHOM-wuh CHAA-chew-wuh) F • 6-8 • 250 • 5th • Douala, Cameroon

	PTS	REB	BLK	FG%	3FG%	FT%	MIN		
SEA	1.0	2.0	0.5	.500	.000	_	6.9		
B12	_	_	_	_	_	_	_		
BUCAR	6.7	5.5	0.5	.603	.429	.783	19.3		
CAR*	5.7	4.9	0.5	.577	.387	.750	17.4		
* - Includes UNLV (18-19)									

LAST GAME vs. JOHN BROWN REB AST STL BLK MIN • Lost about 20 pounds this offseason to improve mobility

• Made his career-first start at Baylor against Auburn (11/7)

• Made his return to the court after 357 days & scored 8 pts vs. Tech (2/4/23), after suffering a season-ending injury to left knee (multiple ligaments) on Feb. 12, 2022 vs. Texas

• Notched his first double-double in over a year with 11 pts & 12 rebs @ KSU (2/21/23)

Had 4 1/2 hour surgery on 2/14/22; had a second surgery to repair nerve damage July 1
 CAREER HIGHS

PTS REB AST BLK 21 2 2 13 4



Omar Adeqbola (Ah-DEG-bowl-uh)

	PTS	REB	BLK	FG%	3FG%	FT%	MIN
SEA	_	_	_	-	_	_	_
B12	_	_	_	-	_	_	_
CAR	_	_	_	-	_	_	_

LAST GAME n/a REB PTS AST STL BLK MIN

$G \bullet 6-4 \bullet 205 \bullet Fr. \bullet Houston, Texas$

Freshman walk-on from Houston, has elected to redshirt

• Averaged 24.6 points per game as a senior at Montverde Academy

• Eclipsed the 30-point mark eight times, including a season-high 38 against Palm Beach Prep

• Led Montverde's Center for Basketball Development to the 2021-22 SIAA championship, where he was named the tournament's most valuable player

CAREER HIGHS

PTS BLK REB AST STL 21 13 2 2 4



Caleh Lohner (10H por)

Calob Edillo (Lon-lie)										
	PTS	REB	BLK	FG%	3FG%	FT%	MIN			
SEA	2.0	3.5	0.5	.667	_	-	12.4			
B12	_	_	_	_	_	_	_			
BUCAR	3.1	3.5	0.1	.551	.250	.639	12.2			
CAR*	5.6	5.5	0.1	.459	.269	.616	19.3			
* · Includes BYU (20-21, 21-22)										
LAST GAME vs. JOHN BROWN										

PTS REB AST STL BLK MIN 5 U 1 12:19

F • 6-8 • 235 • Sr. • Flower Mound, Texas

- Transfer forward from BYU; played in 62 games with 44 starts for the Cougars
- One of three players to play all 34 games for the Bears in 2022-23
- . Has appeared in 96-Ostraight games dating back to his time with BYU
- Set BU's NCAAT FG% record last season against UCSB (5-5, 1.000%)
- Played at Wasatch Academy in Utah from 2018-20; after freshman and sophomore year at Flower

Mound HS

CAREER HIGHS (*- at BYU) **PTS AST REB** STL

BLK 20* 14* 6* 4* 2*



Vanis Ndinna (VWAN) sinaY

		uiiio	ING	ווטן	gu	(I VV A IV-I	22 201	iv-yu/
		PTS	REB	BLK	FG%	3FG%	FT%	MIN
S	EΑ	_	_	_	_	_	_	_
В	12	_	_	_	_	_	_	_
C	AR	_	_	_	_	_	_	_

LAST GAME n/a PTS REB AST STL BLK MIN

F • 6-7 • 210 • Fr. • Yaounde, Cameroon

- Suffered a torn ACL during practice this summer and will miss the 2023-24 season
- Played his freshman season at New Mexico Military Institute, where he averaged 13.5 points, 8.3 rebounds and 1.2 blocks in 26 games for the Broncos.
- In just under 11 minutes per contest, he also made 15 of 36 three-point attempts (.417%)
- Played in the FIBA Africa Champions Clubs Road to B.A.L.

CAREER HIGHS

PTS REB STL **BLK** AST







Associate

Head Coach

8th season at BU





Associate

Head Coach

7th season at BU

Jared

Nuness

Assistant

Coach

14th season at BU



Bill Peterson

Special Asst. to

the Head Coach

7th season at BU



Simons

Director of

Basketball Ops

2nd season at BU

Luke



Beard

Director of Video

Ops

7th season at BU

Ty

Tweety Carter

Director of

Player Development

2nd season at BU

Jason Smith Director of

Recruiting Ops

3rd season at BU



Melton

Strength

Coach



Dave Snyder Athletic Trainer 19th season at BU 7th season at BU