

# **BIG 12** CONFERENCE MEN'S BASKETBALL



## No. 20/17 BAYLOR (1-0, 0-0 Big 12) vs. JOHN BROWN (2-0, 0-0 SAC)

Nov. 9, 2023 • 11:00 a.m. CT • Watch: ESPN+ and ESPN App • Listen: Baylor Sports Media Network via ESPN Central Texas Waco, Texas • The Ferrell Center (10,284) • Social Media: @BaylorMBB | #SicEm | #CultureofJOY

## MEDIA INFORMATION

TV: ESPN + and ESPN App

Talent: John Morris (pxp), King McClure (analyst) BU Radio: Baylor Sports Media Network via ESPN Central Texas 1660 AM & 92.3 FM

Talent: Ryan Boyd (pxp), David Kaye (analyst) Satellite Radio: Sirius 199 and on the SXM App Social Media: @BaylorMBB | #SicEm | #CultureofJOY

All-Time Series Baylor is 2-0 **Drew Era** Baylor is 1-0 Waco Baylor is 2-0 Siloam Springs Never Met Neutral Never Met Last Meeting Dec. 18, 2016 - BU 107-53

## 2023-24 SCHEDULE & RESULTS

ZUZJ-ZH JUIILDULL & NLJULIJ						
DATE	BU	OPP	OPPONENT	TV T	IME/SCORE	
N7	20/17	rv/rv	vs. Auburn <sup>1</sup>	ESPN	W, 88-82	
N9	20/17	_	JOHN BROWN	ESPN+	11 am	
N12	20/17	_	GARDNER-WEBB	ESPN+	4 pm	
N14	_	_	KANSAS CITY	ESPN+	9 pm	
N22	_	_	vs. Oregon State <sup>2</sup>	ESPN2	6 pm	
N24	_	_	vs. Florida/Pitt <sup>2</sup>	ESPN/2	2 or 4:30 pm	
N28	-	-	NICHOLLS	ESPN+	7 pm	
D2	_	_	NORTHWESTERN STATE	ESPN+	5 pm	
D5	_	_	SETON HALL <sup>3</sup>	ESPN2	8 pm	
D16		_	vs. Michigan State⁴	FOX	8 pm	
D20	_	_	vs. Duke <sup>5</sup>	ESPN	6 pm	
D22	-	-	MISSISSIPPI VALLEY	ESPN+	6 pm	
J2	_	_	CORNELL	ESPN+	7 pm	
J6	_	_	<ul> <li>at Oklahoma State</li> </ul>	ESPN+	2 pm	
J9	_	_	• BYU	ESPN+	8 pm	
J13	_	_	<ul> <li>CINCINNATI</li> </ul>	ESPN2	7 pm	
J16	_	_	<ul> <li>at Kansas State</li> </ul>	ESPN+	7 pm	
J20	_	_	<ul> <li>at Texas</li> </ul>	ESPN/2/U	TBD	
J27	_	_	• TCU	ESPN2	3 pm	
J31	-	-	• at UCF	ESPN+	6 pm	
F3	_	_	• IOWA STATE	ESPN2	7 pm	
F6	_	_	<ul> <li>TEXAS TECH</li> </ul>	ESPN2	8 pm	
F10	_	_	<ul> <li>at Kansas</li> </ul>	ESPN	5 pm	
F13	_	_	<ul> <li>OKLAHOMA</li> </ul>	ESPN2/U	8 pm	
F17	_	-	<ul> <li>at West Virginia</li> </ul>	ESPN2	5 pm	
F20	_	-	<ul> <li>at BYU</li> </ul>	ESPN2/U	8 pm	
F24	_	-	<ul> <li>HOUSTON</li> </ul>	CBS	11 am	
F26	-	-	• at TCU	ESPN	8 pm	
M2	_	_	• KANSAS	ESPN	11 am	
M4	_	_	<ul> <li>TEXAS</li> </ul>	ESPN	8 pm	
M9	_	_	<ul> <li>at Texas Tech</li> </ul>	ESPN2	5 pm	
M13-1	6 —	-	Big 12 Championships <sup>6</sup>	ESPN/2/U	TBD	

#### SCHEDULE KEY

- 1 Sioux Falls, S.D. (Sanford Pentagon)
- 2 NIT Season Tip-off (Brooklyn, N.Y.)
- 3 Big East-Big 12 Battle; Waco, Texas (Ferrell Center) - Continental Tire Motor City Invitational; Detroit, Mich. (Little Caesars Arena)
- 5 The Garden Classic, New York, NY (Madison Square Garden)

6 - Big 12 Championship; Kansas City, Kansas City, Mo.

Rankings: AP/Coaches at time of game; All times Central

#### **BAYLOR ATHLETICS COMMUNICATIONS** MATT ROBERTS Associate Director

254-227-2280 • WM Roberts@baylor.edu

## **STORY LINES**

- No. 20 Baylor hosts it's home opener against John Brown University on its annual "Future Bears Day"
- The Bears have won four-straight home openers, and 18 of 20 under Scott Drew
  - Baylor is 54-6 in home games over the last four seasons.
  - Thursday marks the first of eight remaining home games scheduled for the Ferrell Center
  - BU welcomes in several local elementary schools as a way for the Bears to engage local classrooms with a fun and educational experience.
  - Thursday marks the third all-time meeting with the Golden Eagles, the last coming in 2016 when No. 4 BU beat JBU 107-53.
  - JBU head coach Jason Beschta is a 2004 Baylor Graduate.
  - Current Baylor Director of Video Operations, Ty Beard, served as an assistant for Beschta from 2014-17.
  - BU is coming off a season-opening win against Auburn, 88-82, at the Sanford Pentagon on Tuesday night.
  - Trailing by 9 at the half and 6 with 6-minutes to play, BU used a 13-2 run over the next five minutes to take control of the game and open the season with a win against a power conference opponent for the first time since Colorado in 2013.
  - BU improved to 19-2 in season openers under Scott Drew (five-straight wins).
  - BU has won 20 of its last 21 neutral-site games against non-conference opponents (only loss in that span was vs. Virginia 11/18/22).
  - Five-star freshman Ja'Kobe Walter burst out of the gates with 28-points, the most by a freshman in a debut in program history.
  - Walter is one of four freshman in Big 12 history to score at least 28 points in his debut, and the only one to do it against a power conference opponent.
  - Walter went a perfect 10-for-10 from the free throw line making him the ninth different player in program history to shoot 1.000 percent from the line [min. 10 attempts]
  - Baylor is 78-13 vs. unranked teams over the last four seasons (.855%).
- BU is 79-20 over the last three-plus seasons, tied for the nation's best record by a Power-6 team in that span.
- The Bears opened the season as a ranked team for the fifth-straight season, and 11 of the last 14 seasons since its first preseason ranking in 2010-11.
- Baylor is 105-24 over the last four-plus seasons, the nation's best winning percentage among Power-6 teams in that span.
- The Bears are a nations-best 27-11 vs. AP top-25 teams over the last four years, with 16 of those wins coming away from home.
- The Bears have been ranked in 74 of the last 75 AP Polls.
- Baylor is replacing four of its five starters and 68% of its scoring from a season ago.
- Only one returning player averaged more than 20-minutes per game last season (Jalen Bridges).
- BU is the only program with three-straight top-16 picks and only one of two with three-straight top-20 picks (Duke).

TEAM INFORMATION			BAYLOR 2023-24 STATS						
BAYLOR (1-0, 0	0 Rig 12)	#	Ρ	NAME	YR	PPG	RPG	APG	MPG
		4	G	Ja'Kobe Walter	Fr.	28.0	5.0	0.0	33.4
Ranking	20 – AP, 17 – Coaches	10	G	RavJ Dennis+	Sr.	15.0	4.0	2.0	28.9
Head Coach	Scott Drew (Butler, 1993)	11	F	Jalen Bridges	Jr.	13.0	8.0	1.0*	31.1
Career Record	441-244 (22nd season)	13	G	Langston Love	So.	10.0	2.0	1.0	20.4
BU Record	421-233 (21st season)	21	C	Yves Missi	Fr.	10.0	1.0	0.0	17.6
vs. John Brown	1-0	2	G	Jayden Nunn%	Jr.	7.0	6.0	3.0	28.9
		15	F	Josh Ojianwuna	So.	3.0	5.0	0.0*	15.8
JOHN BROWI	N (2-0, 0-0 SAC)	33	F	Caleb Lohner	Jr.	0.0	2.0	1.0	12.5
Ranking	NR – AP, NR – Coaches	23	F	I. Tchamwa Tchatchoua	Gr.	0.0	1.0	0.0*	6.5
Head Coach	Jason Beschta (Baylor – 2004)	12	G	Dantwan Grimes	Jr.	0.0	1.0	0.0	2.5
Career Record	150-116 (10th season)	1	G	Miro Little	Fr.	2.0	1.0	0.0	2.1
John Brown Record	150-116 (10th season)	20	F	Austin Sacks	Jr.	-	-	-	-
vs. Baylor	0-1	25	G	Omar Adegbola	Fr.	-	-	-	-
SID	Nick Robinson — nrobinson@jbu.edu	*-	bloc	ks per game, +• Transfer	from	Toledo,	%- Trar	nsfer fro	m VCU

IS
AH-deg-bowl-uh
RAY-jay
DAN-twan
JAYK-us
MEER-oh
EVE MEE-see
YAW-ness JOHN-go
LOH-ner
Oh-JON-wuh-nuh
VA TCHATCHOUA
CHOM-wuh CHAA-chew-wuh
Juh-COBY

## **BAYLOR IN THE RANKINGS**

 WEEK
 W/L
 AP
 COACHES

 Preseason
 0-0
 20th (431)
 17th (258)

## **ACTIVE STREAKS**

CONSE	CU	TIVE S	TARTS	
07		D	(05	DU

- 87 Jalen Bridges (35 at BU)
- 70 RayJ Dennis (1 at BU)
- 63 Jayden Nunn (1 at BU)

#### **CONSECUTIVE GAMES PLAYED**

- 130 RayJ Dennis (1 at BU)
- 98 Jalen Bridges (35 at BU)
- 97 Caleb Lohner (35 at BU)
- 56 Jayden Nunn (1 at BU)
- 13 Jonathan Tchamwa Tchatchoua

#### **CONSECUTIVE GAMES WITH 3-POINTER**

15 RayJ Dennis (1 at BU)

## **CONSECUTIVE GAMES WITH 10+ POINTS**

50 RayJ Dennis (1 at BU)

## PARTICIPATION

## **CAREER STARTS**

- 110 RayJ Dennis (1 at BU)
- 87 Jalen Bridges (35 at BU)
- 65 Jayden Nunn (1 at BU)
- 44 Caleb Lohner (0 at BU)
- 12 Jonathan Tchamwa Tchatchoua (1 at BU)
- 2 Langston Love
- 1 Ja'Kobe Walter

## **CAREER GAMES PLAYED (NCAA)**

- 130 RayJ Dennis (1 at BU)
- 98 Jonathan Tchamwa Tchatchoua (65 at BU)
- 97 Caleb Lohner (35 at BU)
- 96 Jalen Bridges (35 at BU)
- 67 Jayden Nunn (1 at BU)
- 31 Langston Love
- 30 Josh Ojianwuna
- 8 Austin Sacks
- 1 Dantwan Grimes
- 1 Yves Missi
- 1 Ja'Kobe Walter

## **QUICK HITS**

- With back-to-back Big 12 titles in 2020-21 & 2021-22, BU became one of just three Big 12 teams to win back-toback conference titles
- Selected 16th overall by the Utah Jazz in June's NBA Draft, Keyonte George gave BU three-straight top-16 picks for the first time in program history (Jeremy Sochan 9th overall to San Antonio in 2022 Davion Mitchell 9th overall to Sacramento in 2021).
- The Bears have had 11 picks in the last 11 drafts, which is the most in the state of Texas and second-most in the Big 12 since 2012
- Baylor is one of two schools to have three-straight top-20 picks in the NBA Draft.
- Baylor is on a school-record streak of 11-consecutive postseason appearances, the nations fifth-longest active streak
- The Bears have gone to nine NCAA Tournaments and two National Invitation Tournaments since 2012.
- BU is 54-6 in home games over the last four seasons.
- Baylor will play its final games at the famed Ferrell Center this season, before opening up brand new Foster Pavilion in January.
- •The Ferrell Center has been home to Baylor basketball since 1988-89
- Baylor holds 384-169 record with over 3.2 million men's basketball fans coming through the turnstyles in the building's 35-year history.
- Baylor has reached the 25-win milestone in three of the last four seasons and in 7 of the last 14 years. Prior to that, BU reached 25 wins just once in the program's first 103 years (25-5 in 1945-46).
- Baylor is 27-11 against ranked teams over the last four seasons, including a 16-5 mark away from home.
- Baylor's 54-14 Big 12 record over the last four seasons is the best record of any Power-5 team.
- Head coach Scott Drew is in his 21st season at Baylor with a school-record 421 career victories.
- Drew is tied for the eighth longest-tenured head coach in Division I men's college basketball.
- Baylor is playing its 655th game of the 21-year Drew era more than half (347) have been as a ranked team.
- Over the last 4 seasons, Baylor is 83-10 when leading at the half and 104-13 when taking a 2nd-half lead.
- Baylor spent a school record 54-straight weeks ranked in the top 10 of the AP Poll, from Dec. 16, 2019 Dec 5, 2022.
- BU set a school-record streak of 65-straight weeks ranked in the AP Top 25 (previous record was 25). The streak lasted from Nov. 5, 2019 to Jan 9, 2023 (1,161 Days).
- Baylor has been ranked in all 25 spots in the AP Top 25 at some point in the last 8 years.
- Baylor has been No. 1 ranked in 4 of the last 7 seasons (Gonzaga, Duke and Kansas are only others).
- Baylor and Kansas are the only Power-5 schools to win 18+ games every year since 2008.
- Baylor has built leads of 10 + points in 51 of 74 games since the start of the 2021 NCAA Tournament (48-3 record).
- BU has built double-digit leads in 97 of 128 games over the last four seasons (92-5).
- Baylor has won 89% of its games when leading at the half since 2011-12 (232-28).
- Entering 2023-24, Baylor is 295-117 over the last 12 seasons, averaging 24.5 wins per season since 2011-12.
- Baylor's 296 wins since 2011-12 are second-most in the Big 12 behind only Kansas (333).
- Baylor is 387-164 since 2007-08, the first year Drew's staff had a full allotment of scholarships.
- Twelve of Baylor's 13 starting point guards under Drew have earned All-Big recognition (17 of last 18 seasons).
- Baylor has made at least one 3-point FG made in 1,031 straight games the last time Baylor failed to make a 3-pointer was over 33 years ago, on Feb. 21, 1990 vs. Texas Tech (0-8).
- BU got to .500 as a program on 2/15/2020 with a 70-59 win over West Virginia.

## 2023-24 BAYLOR BASKETBALL ROSTER

NO.	NAME	POS.		WT.	CL.	EXP.	HOMETOWN/HIGH SCHOOL (PREVIOUS COLLEGE)
1							
	Miro Little	G	6-4	185	Fr.	HS	Tampere, Finland/Sunrise Christian
2	Jayden Nunn	G	6-4	190	Jr.	TR	Flint, Mich./ Dream City Christian School (VCU)
4	Ja'Kobe Walter	G	6-5	195	Fr.	HS	McKinney, Texas/ Link Academy
10	RayJ Dennis	G	6-2	185	RSr.	TR	Plainfield, III./ Oswego East (Toledo)
11	Jalen Bridges	F	6-9	225	Sr.	1L	Fairmont, W.Va./Fairmont Senior HS (West Virginia)
12	Dantwan Grimes	G	6-2	190	RJr.#	RS	Ocala, Fla./PHS Academy (Kilgore)
13	Langston Love	G	6-5	210	RSo.^	1L	Universal City, Texas/Montverde Academy
15	Josh Ojianwuna	F	6-10	230	So.	1L	Asaba, Nigeria/NBA Global Academy
20	Austin Sacks	F	6-7	200	Sr.	SQ	Encino, Calif./Oakwood HS (Santa Clara)
21	Yves Missi	С	7-0	235	Fr.	HS	Yaounde, Cameroon/Prolific Prep
23	Jonathan Tchamwa Tchatchoua	a F	6-8	250	RSr. <sup>%</sup>	3L	Douala, Cameroon/NBA Global Academy - Australia (UNLV)
25	Omar Adegbola	G	6-4	205	Fr.	HS	Houston, Texas/Montverde Academy
33	Caleb Lohner	F	6-8	235	Sr.	TR	Flower Mound, Texas/Watsatch Academy (BYU)
41	Yanis Ndjonga	F	6-7	210	Jr.	TR	Yaounde, Cameroon/ College François Xavier Vogt (New Mexico Military Institute)
% -	sat out 2019-20 season as re	edshirt		^- sat	out 202	21-22 a	s redshirt # - sat out 2022-23 as redshirt

#### COACHING STAFF

Head Coach: Scott Drew (Butler, 1993), 21st season at Baylor (22nd season as Division I head coach) Associate Head Coach: Alvin Brooks III (Idaho State, 2002), eighth season at Baylor Associate Head Coach: John Jakus (Trinity International, 1999), seventh season at Baylor Assistant Coach: Jared Nuness (Valparaiso, 2001), 14th season at Baylor Special Assistant to the Head Coach: Bill Peterson (Eckerd, 1979), seventh season at Baylor Director of Basketball Operations: Luke Simons (Purdue, 2000), second season at Baylor Director of Video Operations: Ty Beard (Baylor, 2009), seventh season at Baylor Director of Player Development: Tweety Carter (Baylor, 2010) second season Director of Recruiting Operations: Jason Smith (Baylor, 2011), third season at Baylor

## ONE OF THE GREATEST REBUILDS IN NCAA HISTORY

- Scott Drew became Baylor's head coach in 2003, starting of one of the greatest rebuilds in NCAA history.
- Drew is one of 10 active men's Division I coaches with at least 400 wins at their current school.
- Drew is one of 2 active coaches to have won an NCAA Title and an NIT Title. He is the only active coach to have won both at the same school (John Calipari NCAA: Kentucky, NIT: Memphis).
- Drew was named 2020 NBC Sports National Coach of the Year and 2017 Basketball Times National COY.
- Drew is now in his 21st season at Baylor and is the school's all-time wins leader (421).
- Baylor has a .701 winning percentage (387-164) since Drew's first year with no scholarship restrictions in 2007-08 and a .716 winning percentage (296-117) over the last 12 seasons since 2011-12.
- Drew (52) is the second-youngest active collegiate head coach to win a National Championship.
- In Drew's first 20 seasons at Baylor, 54 players have gone on to professional careers.
- Was announced as a member of the Texas Sports Hall of Fame Class of 2023.
- He is the 23rd BU player or coach to be inducted into the Texas Sports Hall of Fame

## NATION'S-BEST 27-11 VS. RANKED TEAMS OVER LAST FOUR SEASONS

- Baylor is a nation's-best 27-11 against AP Top-25 ranked teams since 2019-2020.
- BU is 11-3 at home vs. ranked teams in the last 3 seasons wins vs. #12 Arizona (Dec. 2019), #18 Butler (Dec. 2019), #14 West Virginia (Feb. 2020), #9 Kansas (Jan. 2021), #17 Oklahoma State (March 2021), #18 Texas Tech (March 2021), #6 Villanova (Dec. 2021), #20 Texas (Feb. 2022), #5 Kansas (Feb. 2022), #9 Kansas (Feb. 2023) and #8 Texas (Feb. 2023) and losses by 3 points to #3 Kansas (Feb. 2020) and #19 Texas Tech (Jan. 2022).
- The record includes 16-7 away from home, with neutral wins vs. #17 Villanova (Nov. 2019), vs. #5 Illinois (Nov. 2020), vs. #18 Villanova (March 2021), vs. #10 Arkansas (March 2021), vs. #6 Houston (April 2021), #1 Gonzaga (April 2021), #8 UCLA and #14 Gonzaga, with road wins at #22 Texas Tech (Jan. 2020), at #4 Kansas (Jan. 2020), at #15 Texas Tech (Jan. 2021), at #6 Texas (Feb. 2021), at #6 West Virginia (March 2021), at #8 Iowa State (January 2022), at #21 Texas (Feb. 2022) and at #17 TCU (Feb. 2023).

## **CONNECTIONS RUN DEEP**

- Tuesday marks the third meeting between Baylor and John Brown, and the second in the Scott Drew Era.
- The two last met in December of 2016, when No. 4 Baylor topped the Golden Eagles 107-53 en route to its firstever No. 1 ranking later that season.
- BU took care of an over-matched Golden Eagles squad, behind 20 points and nine rebounds from Jonathan Motley.
- JBU head coach Jason Beschta is a 2004 Baylor graduate.
- Current Baylor Director of Video Operations, Ty Beard, served as an assistant for Beschta from 2014-17.

## FAREWELL TO FERRELL

- BU has played in the Ferrell Center since 1988, and holds a 384-169 record all-time.
- LaceDarius Dunn holds the individual scoring record at the Ferrell Center when he scored 43 against Morgan State on 1/4/2011.
- The team record is 118 points by BU against Savannah State on 12/17/2017. The Bears got within one point of that in a 117-52 win over MVSU in the season opener last season (11/7/22).
- Three of the top six crowds in Ferrell Center history have come in the last four seasons (10,628 vs. KU 2/26/22, 10,627 vs. Arkansas 1/28/23 and 10,627 vs. Kansas 2/22/20)

## BAYLOR PARTNERS WITH CITY OF WACO ON \$700 MILLION RIVERFRONT PROJECT

- Baylor and the City of Waco have partnered on a \$700 million riverfront development project, headlined by the \$212 million Foster Pavilion, the future home for Baylor's national champion basketball programs.
- Foster Pavilion (capacity 7,500) will be located along the Brazos River on the opposite side of I-35 from McLane Stadium.
- BU is set to begin playing games in the new Pavilion beginning on Jan. 2, 2024, as the Bears welcome in Cornell.
- Development Centers for both basketball programs are included in the 245k square foot Foster Pavilion project and is expected to be completed in the summer of 2024.

## **MILESTONE WATCH**

- With 15 points against Auburn, **RayJ Dennis** eclipsed the 1,500 point mark for his career (1,501), and he is now just 20 assists shy of 500 (480) for his career.
- Jalen Bridges has 458 rebounds in his career and is 195 points away from 1,000 for his career (805).
- Bridges enters Thursday four games shy of 100 for his career (96).
- Caleb Lohner enters Thursday with 97 career games played, leaving him three games shy of 100 for his career.
- Jonathan Tchamwa Tchatchoua will play in his 99th career game on Thursday on the heels of his first start at BU.
- Tchatchoua is 44 points away from 500 in his Baylor career (456).
- Langston Love is points shy of 200 for his career (190).



## THE DREW FILE

PERSONAL Birthdate: Oct. 23, 1970 Birthplace: Kansas City, Mo. Family: Wife, Kelly; daughter Mackenzie, sons Peyton and Brody

## EDUCATION

College: Butler, 1993; Valparaiso, 1994 (Master's)

## **COACHING EXPERIENCE**

1993-01	Valparaiso (assistant coach)
2001-02	Valparaiso (associate head coach)
2002-03	Valparaiso (head coach)
2003-pres.	Baylor (head coach)

## THE DREW WORKSHEET

	w wonksn		
YEAR	SCHOOL	OVERALL	CONF.
2002-03	Valparaiso	20-11	12-2
2003-04	Baylor	8-21	3-13
2004-05	Baylor	9-19	1-15
2005-06‡	Baylor	4-13	4-12
2006-07	Baylor	15-16	4-12
2007-08	Baylor <sup>1</sup>	21-11	9-7
2008-09	Baylor <sup>2</sup>	24-15	5-11
2009-10	Baylor <sup>1</sup>	28-8	11-5
2010-11	Baylor	18-13	7-9
2011-12	Baylor <sup>1</sup>	30-8	12-6
2012-13*	Baylor <sup>2</sup>	23-14	9-9
2013-14	Baylor <sup>1</sup>	26-12	9-9
2014-15	Baylor <sup>1</sup>	24-10	11-7
2015-16	Baylor <sup>1</sup>	22-12	10-8
2016-17	Baylor <sup>1</sup>	27-8	12-6
2017-18	Baylor <sup>2</sup>	19-15	8-10
2018-19	Baylor <sup>1</sup>	20-14	10-8
2019-20	Baylor <sup>3</sup>	26-4	15-3
2020-21	Baylor <sup>1</sup>	28-2	13-1
2021-22	Baylor <sup>1</sup>	27-7	14-4
2022-23	Baylor <sup>1</sup>	23-11	11-7
2023-24	Baylor <sup>1</sup>	1-0	0-0
TOTAL	21st season	441-244	188-164
BAYLOR	20th season	421-233	176-162

BAYLOR 20th season 421-233 176-162 # Baylor played no non-conference schedule due to NCAA sanctions.

- # Baylor played no non-conterence schedule due to NCAA sanctions.
  \* Two of Baylor's wins were credited to interim head coach Jerome Tang.
- <sup>1</sup> NCAA Tournament Appearances | <sup>2</sup> NIT Appearances | <sup>3</sup> COVID-19 pandemic

## DREW VS. 2023-24 OPPONENTS

OPPONENT	CAREER
Auburn	
ВҮՍ	
Cincinnati	
Cornell	0-0
Duke	0-1
Gardner-Webb	0-0
Houston	1-0
lowa State	20-16
John Brown	1-0
Kansas	8-28
Kansas City	2-1
Kansas State	
Mississippi Valley	2-0
Nicholls	
Northwestern State	
Oklahoma	
Oklahoma State	
Seton Hall	
Texas	
TCU	
Texas Tech	
UCF	
West Virginia	
CAREER W-L TOTAL	440-244

## MISCELLANEOUS STATISTICS

Current Streak Won 1
Current Home Streak Lost1
Current Neutral Streak Won 1
Current Road Streak Won 1
Last Win Nov. 7 vs. Auburn (88-82)
Last Home Win Feb. 25 vs. No. 8 Texas (81-72)
Last Neutral Win Nov. 7 vs. Auburn (88-82)
Last Road WinFeb. 27 at Oklahoma State (74-68)
Last Loss
Last Home Loss March 4 vs. lowa State (58-73)
Last Neutral LossMarch 19 vs. Creighton (85-76)
Last Road Loss Feb. 21 at No. 14 Kansas State (65-75)

## 2023-24 RECORD BY STARTING LINEUP

Dennis (g), Nunn (g), Walter (g), Bridges (f), Tchamwa Tchatchoua (f).... 1-0

## **RECORD WHEN...**

	202	3-24	DREW
	ALL	B12	ERA
Leading or tied at halftime	0-0	0-0	341-56
Trailing at halftime	1-0	0-0	82-177
Shoot 50 percent or higher	0-0	0-0	188-12
Shoot lower than 50 percent	1.0	0-0	234-222
Shoot higher pct than opponent	0-0	0-0	355-29
Shoot lower percentage than opp	1-0	0-0	68-204
Opp. shoot lower than 50 percent	1-0	0-0	392-124
Opp. shoot 50 percent or higher	0-0	0-0	31-109
Score fewer than 60 points	0-0	0-0	18-54
Score 60-plus points	1-0	0-0	405-180
Score 70 plus points	1-0	0-0	348-79
Score 80-plus points	1-0	0-0	180-15
Score 90 plus points	0-0	0-0	72-4
Score 100-plus points	0-0	0-0	27-0
Opp. score fewer than 50 points	0-0	-	44-1
Opp. score fewer than 60 points	0-0	_	154-9
Opp. score fewer than 70 points	0-0	0-0	303-57
Opp. score fewer than 80 points	0-0 1-0	0-0	398-153
Opp. score 80-plus points Opp. score 90-plus points	1-U 0-0	0-0 0-0	22-80 3-22
More rebounds than opponent	0-0	0-0	312-90
Equal/fewer rebounds than opp.	1-0	0-0	111-143
Fewer turnovers than opp.	0-0	0-0	232-78
Equal/more turnovers than opp.	1-0	0-0	191-155
Games decided by 5 or fewer pts	0-0	0-0	83-68
OT games	0-0	0-0	21-7
Games as a ranked team	1-0	0-0	257-87
Games vs. AP ranked opponents	0-0	0-0	68-110
Games following a win	0-0	0-0	296-132
Games following a loss	1-0	0-0	126-101
More points in paint than opp.	0-0	0-0	289-92
Equal/fewer pts in paint than opp.	1-0	0-0	134-141
More points off TO than opp.	1.0	0-0	271-80
Equal/fewer pts off TO than opp.	0-0	0-0	152-153
More bench points than opp.	0-0	0-0	253-116
Equal/fewer bench points than opp.	1-0	0-0	170-117
More 2nd chance points than opp.	1-0	0-0	257-125
Equal/fewer 2nd-ch. pts than opp.	0-0	0-0	166-108
Playing in November	1-0	-	91-18
Playing in December	0-0 0-0	 0-0	94-20 97-69
Playing in January Playing in February	0-0 0-0	0-0 0-0	97-69 81-75
Playing in March	0-0 0-0	0-0	55-51
Playing in April		0-0	4-1
· while in their	_	_	

## **NOTABLE STREAKS**

- Baylor has taken a lead in 153-consecutive games (last wire-to-wire loss Dec. 1, 2018 at Wichita State).
- BU has won 79-straight when shooting a higher percentage than its opponent (last loss March 2, 2019 at K-State).
  - Baylor has won 44-straight games when shooting 50% or higher (last loss March 18, 2018 vs. Mississippi State).
  - Baylor has made 2 or more 3-pointers in 180 consecutive games (last on Jan. 2, 2018 vs. TCU).
  - Baylor has made at least one 3-point FG made in 1,031 straight games the last time Baylor failed to make a 3-pointer was over 33 years ago, on Feb. 21, 1990 vs. Texas Tech (0-8).
  - BU has appeared in 12-straight AP Polls, the 12th-longest streak in the nation.

## WALKED THE WALK, NOW TALKING THE TALK

- Former BU Player Pat Nunley (1978-81) is entering his 43rd season as a radio analyst for Baylor men's basketball.
- Nunley was named to the Baylor Hall of Fame class of 2023, enshrined on Nov. 3, 2023.
- Playing alongside Southwest Conference Hall of Famer Terry Teagle and first-round pick Vinnie Johnson, Nunley averaged a career-best 12.3 points per game as a junior in 1979-80.
- Nunley started for four years with the Bears, and was named the Bill Henderson SWC Sportsman of the year in 1981.
- His fellow 2023 inductees include J.D. Walton (Football), Ken Quesenberry (football), Max Muncy (baseball), Denes Lukacs (tennis), Stan Curry (track and field), Sandy Forsythe Massey (track and field) and Tiffany Townsend (track and field).

## CAUGHT THE TIGERS BY THE TAIL

- Trailing by 9 at the half and 6 with 6-minutes to play, BU used a 13-2 run over the next five minutes to take control of the game and open the season with a win against a power conference opponent for the first time since Colorado in 2013.
- BU improved to 19-2 in season openers under Scott Drew (five-straight wins).
- Five-star freshman Ja'Kobe Walter burst out of the gates with 28-points, the most by a freshman in a debut in program history.
- Walter is one of four freshman in Big 12 history to score at least 28 points in his debut, and the only one to do it against a power conference opponent.
- Walter went a perfect 10-for-10 from the free throw line making him the ninth different player in program history to shoot 1.000 percent from the line [min. 10 attempts]

## **ELEVEN CONSECUTIVE POSTSEASON BERTHS**

Baylor is on a school-record streak of 11-consecutive postseason berths and has appeared in 14 of the last 15
postseasons. BU made seven postseason appearances in the program's 97 seasons prior to the Scott Drew era.

- Baylor is 1 of 8 teams to appear in every postseason since 2012, joining Gonzaga, Iona, Kansas, Michigan State, Oregon, Saint Mary's and Virginia.
- BU earned NCAA bids in 2012, 2014, 2015, 2016, 2017, 2019, 2021, 2022, and 2023 and NIT bids in 2013 and 2018.
- Baylor has appeared in 13 of 14 postseasons since 2008. Prior to that, Baylor's only postseason berths were in 1946 (NCAA), 1948 (NCAA), 1950 (NCAA), 1987 (NIT), 1988 (NCAA), 1990 (NIT) and 2001 (NIT).

## THREE-STRAIGHT TOP-THREE SEEDS

- Last season, Baylor earned its third-straight top-three seed for a third-straight NCAA Tournament joining Kansas, Gonzaga and Purdue as the only four teams to accomplish that.
- 2023 marked the fourth time BU has earned a No. 3 seed after also doing it in 2010, 2012, 2015 and 2017.
- Baylor has earned a top-3 seed in 7 of the last 13 NCAA Tournaments.
- BU is 17-6 in NCAAT games as the higher seed, but 2021 was the first time as a higher seed after the Sweet 16.
- BU is 3-5 in NCAAT games as the lower/same seed, though four of those five losses were to top-2 seeds.

## A TOP-25 STAPLE

- BU has now been ranked in 71 of the last 72 AP Polls.
- BU spent a school-record 54 weeks in the AP Top-10 from Dec. 16, 2019-Dec. 5, 2022.
- Baylor set a school-record streak of 65-straight weeks ranked in the AP Top 25 (previous record was 25). The streak lasted from Nov. 5, 2019 to Jan 9, 2023 (1,161 Days).

## THE BIG 12'S MOST WINS ON CONFERENCE CHALLENGES

• Baylor is 13-4 in conference challenges – 8-2 in Big 12/SEC Challenge, 3-1 in Big 12/Pac-12, 2-1 in Big 12/Big East.

• Baylor's 13-4 record in conference challenges (Big 12-Big East, Big 12/SEC, Big 12/Pac-12) is best in the Big 12, followed by Kansas at 11-7, OSU at 11-7, Texas Tech at 10-8, Iowa State at 9-8, Texas at 8-8, OU at 9-9, TCU at 6-7, K-State at 6-11 and WVU at 5-9.

## SUCCESS IN TOURNAMENTS

- Baylor is 40-13 in regular-season tournaments during the Drew era, including titles in 4 of the last 5 tournaments.
- BU is 27-5 in its eight regular-season tournaments since 2013-14, going 3-1, 3-1, 3-1, 4-0, 4-0, 3-1, 3-0, 3-0 and 1-1.
- BU advanced to championship games in the 2007 Paradise Jam (won), 2008 76 Classic (lost), 2011 Las Vegas Classic (won), 2013 Maui Invitational (lost), 2014 Las Vegas Invitational (lost), 2016 Battle 4 Atlantis (won), 2017 Hall of Fame Classic (won), 2019 Myrtle Beach Invitational (won) and 2021 Battle 4 Atlantis (won).
- Baylor has won six regular-season tournament titles under Drew 2021 Battle 4 Atlantis, 2019 Myrtle Beach Invitational, 2017 Hall of Fame Classic, 2016 Battle 4 Atlantis, 2011 Las Vegas Classic and 2007 Paradise Jam.

## **RANKED IN EVERY AP TOP 25 SPOT IN LAST 8 YEARS**

- Baylor has been ranked in every AP Top 25 spot at some point in the last 8 years (since March 2, 2015).
- The Bears were ranked in every AP Top 10 spot at some point over the last three seasons (since Dec. 6, 2021).

RANK - LAST TIME	RANK - LAST TIME
No. 1 – Jan. 10, 2022	No. 14 – Feb. 6, 2023
No. 2 – Dec. 6, 2021	No. 15 – Feb. 1, 2016
No. 3 – March 7, 2022	No. 16 – Oct. 21, 2019
No. 4 – March 14, 2022	No. 17 – Jan. 23, 2023
No. 5 – Nov. 14, 2022	No. 18 – Dec. 2, 2019
No. 6 – Nov. 28, 2022	No. 19 – Jan. 2, 2023
No. 7 – Feb. 27, 2023	No. 20 – Oct. 16, 2023
No. 8 – Jan. 31, 2022	No. 21 – Jan. 16, 2023
No. 9 – Feb. 20, 2023	No. 22 – Nov. 20, 2017
No. 10 – March 6, 2023	No. 23 – Dec. 4, 2017
No. 11 – March 13, 2023	No. 24 – Nov. 18, 2019
No. 12 – Dec. 26, 2022	No. 25 – Nov. 13, 2017
No. 13 – Jan. 18, 2016	

## SCOTT DREW COACHING TREE

- Four current Division I head coaches took their first DI head coaching jobs after stints on Scott Drew's BU staff.
- Jerome Tang is in his second year as head coach at Kansas State. He was a member of Drew's original Baylor staff in 2003-04 and spent 19 years with Drew.
- Grant McCasland is in his first season as head coach at Texas Tech. He spent five years as a Baylor assistant before taking over as Arkansas State head coach for one season in 2016-17.
- Matthew Driscoll is in his 15th season as head coach at North Florida after six seasons as a Baylor assistant.
- Paul Mills is in his first season as head coach at Wichita State. He was a member of Drew's original Baylor staff in 2003-04 and spent 14 years with Drew, the final eight as an assistant coach.
- All four former assistants have led their teams to NCAA Tournaments Driscoll led UNF to the 2015 NCAA
- Tournament, while McCasland took UNT to the 2021 Second Round and Mills took ORU to the 2021 Sweet 16. • Additionally McCasland led North Texas to the NIT Championship in 2023, prior to leaving for Texas Tech.
- Drew is 0-2 all time when facing a former assistant as a head coach.

## **PROTECTING HALFTIME LEADS**

- Baylor is 113-12 when leading at halftime since the start of 2017-18.
- Baylor has won 89% of its games (232-29) when leading at the half in the last 10+ seasons ... **19-5** in 2022-23 **20-3** in 2021-22, **24-0** in 2020-21, **21-2** in 2019-20, **15-3** in 2018-19, **15-0** in 2017-18, **18-3** in 2016-17, **18-2** in 2015-16, **21-7** in 2014-15, **18-2** in 2013-14, **17-1** in 2012-13 and **26-1** in 2011-12.
- BU has won 42% of games in which it's been tied or trailing at the half since 2011-12, going 63-86 in those.

## SECOND-MOST WINS AMONG BIG 12 TEAMS IN LAST DECADE

- Baylor's 296-117 record since 2011-12 trails only Kansas (333-86) among Big 12 teams.
- Houston (185-118) is third, Cincinnati (283-119) is fourth, BYU (277-131) is fifth, West Virginia (245-161) is sixth, Texas (241-164) is seventh, Iowa State (238-162) is eighth, Oklahoma (230-161) is ninth, Kansas State (232-169) is 10th, UCF (211-163) is 11th, Texas Tech (220-174) is 12th, Oklahoma St. (217-177) is 13th and TCU (208-191) is 14th.
- Baylor has averaged 24.6 wins per season over the last 11 seasons since 2011-12.

## **NON-CONFERENCE HIGHLIGHTS**

- Baylor is 13-2 against the Big East during the Drew era.
- The Bears are 19-11 against the SEC during the Drew era, including 14-7 since 2012-13.
- Baylor is 5-0 against Big Ten teams since 2016 with two wins over Michigan State and Wisconsin, along with a win over Illinois.
- The Bears are 11-1 against their last 12 Pac 12 opponents, with wins in each of their last 6 meetings against teams from out west.
- Drew is 6-6 against the ACC since BU's first year without scholarship restrictions in 2007-08.

## GAME 2 – JOHN BROWN

#### 2023-24 HONORS JALEN BRIDGES

Preseason All-Big 12 (Honorable Mention) Julius Erving Preseason Top-20

## RAYJ DENNIS

Preseason All-Big 12 (Honorable Mention)

## **JA'KOBE WALTER**

Preseason Big 12 Freshman of the Year Jerry West Award Preseason Top-20

ADJ. POINTS PE	R POSSESS	SION
GAME	BAYLOR	OPPONENT
vs. Auburn	1.14	1.06
John Brown	_	_
Gardner-Webb	-	_
Kansas City	-	_
vs. Oregon State	_	-
vs. Florida/Pitt	_	_
Nicholls	-	_
Northwestern State	-	_
Seton Hall	-	-
vs. Michigan State	_	-
vs. Duke	_	-
Mississippi Valley State	-	_
Cornell	-	-
at Oklahoma State	-	-
BYU	_	-
Cincinnati	_	-
at Kansas State	-	-
at Texas	-	-
TCU	-	-
at UCF	_	-
lowa State	_	-
Texas Tech	-	-
at Kansas	-	-
Oklahoma	-	-
at West Virginia	_	-
at BYU	_	-
Houston	-	-
at TCU	_	_
Kansas	-	-
Texas	_	-
at Texas Tech	_	_

<b>KENPOM RANKIN</b>	<b>GS</b> (2023-24 SE	ASON)
CATEGORY	NATIONAL	BIG 12
Team Rankings — +23.13	7th	3rd
Adj. Offensive Eff. – 112.1	5th	2nd
Adj. Defensive Eff. – 89.0	20th	7th

LARGEST		S & DEFI		
	W/L	HALFTIME		LARGEST
	SCORE	MARGIN	LEAD	DEFICIT
vs. Auburn	34-43	-9	6	9
JOHN BROWN	-	-	-	-
GARDNER-WEBB	-	-	-	-
KANSAS CITY	-	-	-	-
vs. Oregon State	-	-	-	-
vs. Florida or Pitt	_	_	_	_
NICHOLLS	-	_	-	-
NWST	-	-	-	-
SETON HALL	-	-	-	-
vs. Michigan St.	-	-	-	-
vs. Duke	_	_	_	_
MISS. VALLEY	-	-	-	-
CORNELL	-	-	-	-
at Ok. State	-	-	-	-
BYU	-	-	-	-
CINCINNATI	_	_	_	_
at Kansas State	-	-	-	-
at Texas	-	-	-	-
TCU	-	-	-	-
at UCF	-	-	-	-
IOWA STATE	_	_	_	_
TEXAS TECH	_	-	-	-
at Kansas	-	-	-	-
OKLAHOMA	-	-	-	-
at West Virginia	-	-	-	-
at BYU	_	_	_	_
HOUSTON	-	-	-	-
at TCU	-	-	-	-
KANSAS	-	-	-	-
TEXAS	-	-	-	-
at Texas Tech	_	_	_	_

## **GAME TRENDS**

	W/L	TIME	TIME	TIME
	SCORE	LEADING	TRAILING	TIED
vs. Auburn	W,88-82	11:08	25:20	3:32
JOHN BROWN	_	_	_	_
GARDNER-WEBB	_	_	_	-
KANSAS CITY	_	_	-	-
vs. Oregon State	_	-	-	-
vs. Florida or Pitt	-	-	-	-
NICHOLLS	_	-	-	-
NWST	-	-	-	-
SETON HALL	_	_	-	-
vs. Michigan St.	-	-	-	-
vs. Duke				
MISS. VALLEY	_	_	_	_
CORNELL	_	_	_	_
at Oklahoma State	-	_	_	_
BYU	_	_	_	_
CINCINNATI	_	_	_	_
at Kansas State	-	_	_	_
at Texas	-	-	-	-
TCU	_	_	-	-
at UCF	_	-	-	-
IOWA STATE	_	-	-	-
TEXAS TECH	-	-	-	-
at Kansas OKLAHOMA	_	_	_	-
at West Virginia	-	-	-	_
at west virginia	-	_	_	_
at BYU	_	_	_	_
HOUSTON	_	_	_	_
at TCU	_	_	_	_
KANSAS	-	-	_	_
TEXAS	_	_	_	-
at Texas Tech	-	-	-	-
TOTAL		11:08 (27.8%)	25:20 (63.3%)	3:32 (8.8%)

## **POINT GUARDS THRIVE IN DREW'S SYSTEM**

- Twelve of Baylor's 13 starting point guards during the Scott Drew era have earned All-Big 12 recognition.
- Baylor's starting point guard has earned All-Big 12 recognition in 17 of 18 seasons since 2004-05.
- Adam Flagler (2023), James Akinjo (2022), Jared Butler (2019, 2020, 2021), Davion Mitchell (2020, 2021), Makai Mason (2019), Manu Lecomte (2017, 2018), Lester Medford (2016), Kenny Chery (2014, 2015), Pierre Jackson (2012, 2013), Tweety Carter (2010), Curtis Jerrells (2007, 2008, 2009) and Aaron Bruce (2005, 2006, 2007) have earned All-Big 12 recognition.

## **54 PRO PLAYERS IN DREW ERA**

- In Scott Drew's 20 years at Baylor, 54 of his players have gone on to professional careers.
- Eight Bears are currently on NBA rosters Kendall Brown (Pacers), Jared Butler (Wizards), Keyonte George (Jazz), Davion Mitchell (Kings), Royce O'Neale (Nets), Taurean Prince (Lakers), Jeremy Sochan (Spurs) and Ishmail Wainright (Trail Blazers).
- In addition to the eight current NBA players, eight more of Drew's former players have played in the NBA (most recent team) – Quincy Acy (Raptors), Freddie Gillespie (Raptors), Pierre Jackson (Mavs), Cory Jefferson (Suns), Perry Jones III (Thunder), Quincy Miller (Kings), Johnathan Motley (Clippers) and Ekpe Udoh (Jazz).
- With his selection to the rookie team in the Rising Stars Challenge in 2023, Jeremy Sochan became the first player in program history to be a participant in the NBA's All-Star Weekend.

## **HISTORY OF DEVELOPMENT WITH REDSHIRTS**

- Baylor has a track record of success when redshirting players. Adam Flagler, Davion Mitchell, MaCio Teague, Freddie Gillespie, Mark Vital, Ekpe Udoh, Johnathan Motley, Cory Jefferson, Brady Heslip, Jo Lual-Acuil Jr. and Manu Lecomte have all gone on to professional careers after redshirting.
- Jonathan Tchamwa Tchatchoua redshirted in 2019-20 while sitting out to satisfy NCAA transfer rules,
- Langston Love redshirted during the 2021-22 season and Dantwan Grimes elected to redshirt for 2022-23.
- Freshman Omar Adegbola has elected to use a redshirt year in 2023-24.

## **BAYLOR BASKETBALL ON THE RADIO**

- Baylor basketball is aired live via the Baylor Sports Media Network from Playfly on ESPN Central Texas and Flagship station 1660AM/92.3 FM ESPN Radio (KRZI) in Waco and worldwide on Sirius/XM Radio.
- Games are broadcast by the "Voice of the Bears" John Morris, who was named NSMA 2019 Texas co-
- Sportscaster of the Year on Jan. 13, 2020, and Baylor Hall of Famer Pat Nunley.
- Morris is in his 40th year doing BU broadcasts (29th full-time), and Nunley is in his 43rd season as analyst.
- All of Baylor's games can be heard live on the Internet at https://www.centexsportsfan.com.

## **OFFENSIVE REBOUNDING A BAYLOR STAPLE**

- BU led the conference (2nd in the nation) in offensive rebound % (34.4%) according to KenPom in 2022-23.
- Baylor has ranked top-13 nationally in offensive rebounding percentage in nine of the last 10 seasons since 2013-14, including six times ranked in the nation's top-5. The Bears only cracked the top-20 once in Drew's first 10 years.
- Baylor finished ranked No. 13 nationally in 2021-22, No. 5 nationally in 2020-21, No. 8 in 2019-20, No. 2 in 2018-19, No. 9 in 2017-18, No. 3 in 2016-17, No. 4 in 2015-16, No. 1 in 2014-15 and No. 3 in 2013-14. Prior to that top-10 streak, BU's best rank was No. 16 in 2011-12.

## **BREAKTHROUGH IN BIG 12**

- BU is 152-92 in Big 12 play in 14 seasons since 2010 after going 59-149 in the league's first 13 seasons.
- BU is 166-110 in Big 12 play in 16 seasons since 2008 after going 45-131 in the league's first 11 seasons.
- Baylor is 71-55 in Big 12 road games since 2012, second-best in the league behind only Kansas (81-47).
- BU has won 8+ Big 12 games in 12-straight seasons after winning 8+ just 3 times in the league's first 15 years.
- BU has double-digit Big 12 wins in five-straight seasons, 8 of the last 9 years and 10 of the last 14 seasons. BU didn't reach double-digit Big 12 wins in any of its first 13 years in the league before reaching 10+ for the first time in 2010.

## DREW IS THIRD BIG 12 COACH TO REACH 150 CONFERENCE WINS

- Scott Drew joined Rick Barnes and Bill Self as the only coaches to reach 150 Big 12 wins on March 4, 2021 vs. OSU.
- Drew needed 136 games over 2,940 days for his first 50 Big 12 wins (50-86), 88 games over 1,821 days for his next 50 Big 12 wins (50-38) and only 77 games over 1,493 days for his next 50 Big 12 wins (50-27).

## **IMPRESSIVE NON-CONFERENCE NUMBERS AT HOME**

- Baylor is 81-4 in its last 85 non-conference home games dating back to Dec. 12, 2012.
- Baylor is 145-16 in non-conference home games in the Drew era, including 117-8 since 2007-08.
- Baylor is 61-8 in home games against unranked opponents (including Big 12 play) since 2016-17.

## **GRADUATING 91 PERCENT OF SENIORS**

- Since Scott Drew took over the Baylor Basketball program in 2003, 40 of 44 scholarship players who have played their final years of collegiate eligibility under Drew have graduated from Baylor.
- Players recruited by Drew to graduate at Baylor: Tim Bush, Patrick Fields, Aaron Bruce, Mamadou Diene, Delbert Simpson, Curtis Jerrells, Henry Dugat, Kevin Rogers, Tweety Carter, Josh Lomers, Ekpe Udoh, Fred Ellis, Quincy Acy, Anthony Jones, J'mison Morgan, A.J. Walton, Cory Jefferson, Brady Heslip, Gary Franklin, Kenny Chery, Royce O'Neale, Lester Medford, Rico Gathers, Taurean Prince, Al Freeman, Johnathan Motley, Ishmail Wainright, Manu Lecomte, Jo Lual-Acuil Jr., Nuni Omot, Jake Lindsey, King McClure, Freddie Gillespie, Devonte Bandoo, MaCio Teague, Jared Butler, Mark Vital, Flo Thamba, Matthew Mayer and Adam Flagler.

#### **BEST IN TEXAS**

• Baylor is 81-22 against in-state opponents since the start of the 2011-12 season, and the Bears have advanced deeper into postseason play than any of Texas' 23 Division I teams in five of the last ten seasons.

• BU is a combined 93-26 against Lone Star State teams over the last 14 seasons after going 10-27 against

in-state teams in Scott Drew's first six seasons at Baylor (5-2 in 2022-23, 5-2 in 2021-22, 6-0 in 2020-21, 6-1 in 2019-20, 4-5 in 2018-19, 6-3 in 2017-18, 7-1 in 2016-17, 9-3 in 2015-16, 10-1 in 2014-15, 6-3 in 2013-14, 7-1 in 2012-13, 10-0 in 2011-12, 5-3 in 2010-11 and 9-1 in 2009-10).

• Additionally, 10 of the 30 NBA Draft picks from Texas colleges since 2012 have come from Baylor. Texas (seven), SMU (three), Texas Tech (three), Texas A&M (two), Houston (two), North Texas (one), TCU (one) and UT Arlington (one) have also had players selected in the last 10 NBA Drafts.

### **BIG 12 BOASTS SOME OF THE BEST**

- The Big 12 has won two of the last three NCAA men's basketball national championships, played in three of the last four national championship games and appeared in four of the last five Final Fours.
- It's the only conference to have a representative in the title game in three of the last four seasons.
- in 2021 and 2022, The Big 12 becamse the first conference to win back-to-back national championships since the ACC in 2009 and 2010.
- 57% percent of the current Big 12 institutions have advanced to the Final Four since 2002, the highest
  percentage among conferences.
- The Big 12 finished first in conference NET average last season and has led the nation in NET/RPI ratings six of the last nine seasons. The Big 12 also led all leagues in strength of schedule.

## GAME 2 – JOHN BROWN

DOUBLE-FIGUR	E GAN	IES
POINTS	23-24	CAREER
RayJ Dennis	1	78 (1 at BU)
Jalen Bridges	1	35 (20 at BU)
Jayden Nunn	0	25 (0 at BU)
J. Tchamwa Tchatchoua	0	19 (18 at BU)
Caleb Lohner	0	18 (2 at BU)
Langston Love	1	11
Josh Ojianwuna	0	2
Yves Missi	1	1
Ja'Kobe Walter	1	1
REBOUNDS	23-24	CAREER
Caleb Lohner	0	11 (1 at BU)
J. Tchamwa Tchatchoua	0	11 (9 at BU)
Jalen Bridges	0	5 (1 at BU)
RayJ Dennis	0	4 (0 at BU)
Josh Ojianwuna	0	1
ASSISTS	23-24	CAREER
RayJ Dennis	0	2 (0 at BU)
DOUBLE-DOUBLES	23-24	CAREER
RayJ Dennis	0	5 (0 at BU)
J. Tchamwa Tchatchoua	0	5 (4 at BU)
Jalen Bridges	0	3 (1 at BU)
Caleb Lohner	0	2 (0 at BU)
Josh Ojianwuna	0	1
20+ POINTS	23-24	CAREER
RayJ Dennis	_	21 (O at BU)
Jalen Bridges	-	4 (2 at BU)
Jayden Nunn	-	4 (0 at BU)
Langston Love	-	1
Caleb Lohner	-	1 (0 at BU)
J. Tchamwa Tchatchoua	-	1 (1 at BU)
Ja'Kobe Walter	-	1

## SPECIALTY STATISTICS

BAYLOR

PP - Paint; PUT - Tu	BAYLOR-C			2. 20.00	.,
OPPONENT	PP	РОТ	2ND	BP	
vs. Auburn	32-34	18-16	17-12	25-39	
John Brown	-	-	-	-	
Gardner-Webb	-	-	-	-	
Kansas City	-	-	-	-	
vs. Oregon State	-	-	-	-	
vs. Florida/Pitt	-	-	-	-	
Nicholls	-	-	-	-	
Northwestern State	-	-	-	-	
Seton Hall	-	-	-	-	
vs. Michigan State	-	_	_	_	
vs. Duke	-	-	-	-	
Mississippi Valley	-	-	-	-	
Cornell	-	-	-	-	
at Oklahoma State	-	-	-	-	
BYU	-	-	-	-	
Cincinnati	-	-	-	-	
at Kansas State	-	-	-	-	
at Texas	-	-	-	-	
TCU at UCF	_	-	-	-	
	-	_	_	_	
lowa State	-	-	-	-	
Texas Tech	-	-	-	-	
at Kansas	-	-	-	-	
Oklahoma at West Virginia	-	-	-	-	
-	-	_	_	_	
at BYU	-	-	-	-	
Houston	-	-	-	-	
at TCU Kansas	_	-	-	-	
Texas	_	_	_	_	
	_	_	_	_	
at Texas Tech	-	-	-	-	
BAYLOR TOTAL	32	18	17	25	
Baylor Average	32.0	18.0	17.0	25.0	
OPP TOTAL	34	16	12	39	
Opp Average	34 34.0	16.0	12.0	39.0	
opp Average	JT.U	10.0	12.0	55.0	

#### **RUN TRACKER** GAME BAYLOR OPPONENT vs. Auburn 11.0 7-0 John Brown Gardner-Webb Kansas City vs. Oregon State vs. Florida/Pitt Nicholls Northwestern State Seton Hall vs. Michigan State vs. Duke Mississippi Valley Cornell Oklahoma State BYU Cincinnati at Kansas State

at Texas TCU at UCF

lowa State Texas Tech at Kansas Oklahoma at West Virginia

at BYU Houston at TCU Kansas Texas

at Texas Tech

## FERRELL CENTER RECORDS

INDIVIDUAL
Points, Game: 43 — LaceDarius Dunn vs. Morgan State, 1/4/11
Points, Half: 29 – LaceDarius Dunn vs. Morgan State, 1/4/11 [2nd half]
Field Goals Made: 14 – Makai Mason vs. TCU, 2/2/19 [20 attempts]
Field Goals Attempted: 27 — LaceDarius Dunn vs. Hartford, 11/15/09 [11 made]
Field Goal Percentage (minimum 10 made):
91.7 — Terry Black vs. North Texas, 12/21/99 [11-of-12]
3-Point Field Goals Made: 10 - LaceDarius Dunn vs. Morgan State, 1/4/11 [18 attempts];
MaCio Teague vs. Texas Tech, 3/7/21 [12 attempts]
3-Point Field Goals Attempted: 18, twice — Aundre Branch vs. Tulsa, 1/5/93 [8 made];
LaceDarius Dunn vs. Morgan State, 1/4/11 [10 made]
3-Point Field Goal Percentage (minimum 5 made):
1.000 — John Lucas III vs. Cal State Fullerton, 11/29/01 [5-of-5]
Free Throws Made: 17 – Pierre Jackson vs. Arizona State, 3/22/13 [21 attempts]
Free Throws Attempted: 21 – Pierre Jackson vs. Arizona State, 3/22/13 [17 made]
Free Throw Percentage (minimum 12 made):
1.000— David Wesley vs. Arkansas, 2/10/90 [12-of-12]
Rebounds: 28 – Rico Gathers vs. Huston-Tillotson, 1/21/15
Assists: 19 – Nelson Haggerty vs. Oral Roberts, 3/27/93
Blocked Shots: 10, twice — Brian Skinner vs. Eastern Washington, 11/29/97;
Ekpe Udoh vs. Morgan State, 1/6/10
Steals: 8 – Joey Fatta vs. Iowa State, 12/5/90
Turnovers: 9, twice — Terry Black vs. North Texas, 12/21/99;
A.J. Walton vs. Oklahoma State, 1/22/11
TEAM
Points, Game: 118 – vs. Savannah State, 12/17/17
Points, Half: 64 – vs. Oral Roberts, 3/27/93 [1st half]

Points, Combined: 226 - vs. Oral Roberts, 3/27/93 Margin of Victory: 69 - vs. Hardin-Simmons, 1/19/13 [107-38] Margin of Defeat: 31 – vs. Texas Tech, 2/11/95 [91-122] Points in a Loss: 100 - vs. Texas, 1/23/95 [100-107, 0T] Field Goals Made: 46, twice - vs. Texas State, 11/28/89 [95 attempts]; vs. Oral Roberts, 2/27/93 [82 attempts] Field Goals Attempted: 95 - vs. Texas State, 11/28/89 [46 made] Field Goal Percentage: .661 - vs. Texas Southern, 12/14/17 [41-of-62] 3-Point Field Goals Made: 18 - vs. Central Arkansas, 11/5/19 [33 attempts] 3-Point Field Goals Attempted: 37 - vs. Northwestern State, 11/27/02 [9 made] 3-Point Field Goal Percentage (minimum 10 made): .706 - vs. Central Arkansas, 11/10/17 [12-of-17] Free Throws Made: 36 - vs. Texas, 1/5/13 [45 attempts] Free Throws Attempted: 49 - vs. Rice, 1/23/93 [33 made] Free Throw Percentage (minimum 10 made): 1.000 - vs. TCU, 1/11/14 [21-of-21] **Rebounds:** 69 - vs. North Texas, 12/17/88 Assists: 33 - vs. Oral Roberts, 3/27/93 Blocked Shots: 15 - vs. Morgan State, 1/6/10 Steals: 21 - vs. Iowa State, 12/5/90 Turnovers: 29 - vs. Alaska-Fairbanks, 11/30/99

## **FERRELL CENTER RECORDS**

## 

INDIVIDUAL
Points, Game: 44 – Michael Beasley, Kansas State (2/23/08)
Points, Half: 28 – Michael Beasley, Kansas State (2/23/08) [1st half]
Field Goals Made: 17 – Ray Thompson, Oral Roberts (2/27/93) [32 attempts]
Field Goals Attempted: 32, twice – Ray Thompson, Oral Roberts (2/27/93) [17 made];
C.J. McCollum, Lehigh (11/9/12) [14 made]
Field Goal Percentage (minimum 10 made):
81.3 — Daniel Gibson, Texas (1/21/06) [13-of-16]
3-Point Field Goals Made: 9 – Daniel Gibson, Texas (1/21/06) [12 attempts]
3-Point Field Goals Attempted: 19 — Cory Carr, Texas Tech (2/15/97) [4 made]
3-Point Field Goal Percentage (minimum 5 made):
100.0, twice – Jeff Hawkins, Kansas (1/25/05) [5·of-5];
Darius Williams, Prairie View A&M (11/12/18) [5-of-5]
Free Throws Made: 15 — Michael Beasley, Kansas State (2/23/08) [15 attempts]
Free Throws Attempted: 19 – Damon Hancock, SMU (11/27/01) [12 made]
Free Throw Percentage (minimum 12 made):
1.000 — Michael Beasley, Kansas State (2/23/08) [15-of-15]
1.000 — Barry Brown, Kansas State (1/22/18) [12-of-12]
Rebounds: 23 – Tony Berg, UMKC (12/3/96)
Assists: 12, twice — last by Andres Torres, Hartford (11/15/09)
Blocked Shots: 9 — Sagaba Konate, West Virginia (2/20/18)
Steals: 7, several times – last by Xavier Henry, Kansas (1/20/10)
Turnovers: 9, four times – last by Brandon Riley, South Carolina State (11/22/11)

## TEAM

Points, Game: 122 – by Texas Tech, 2/11/95 Points, Half: 65 - by Texas Tech, 2/11/95 [2nd half] Points in a Loss: 102 - by TCU, 2/27/93 [124-102] Field Goals Made: 39 – by Oklahoma, 2/26/05 [59 attempts] Field Goals Attempted: 81 - by Texas Tech, 2/11/95 [37 made] Field Goal Percentage: .661 - by Oklahoma, 2/26/05 [39-of-59] 3-Point Field Goals Made: 20 – by Savannah State, 12/17/17 [51 att] 3-Point Field Goals Attempted: 51 - by Savannah State, 12/17/17 [20 made] 3-Point Field Goal Percentage (minimum 10 made): .625 - by Wichita State, 12/2/17 [10-of-16] Free Throws Made: 28 - by Arizona, 12/7/19 [34 attempts] Free Throws Attempted: 36 - by South Carolina, 11/12/13 [25 made] Free Throw Percentage (min. 10 made): .929 [13-of-14] - by Northwestern State, 12/8/15 Rebounds: 53 - by TCU, 12/7/02 Assists: 30 - by Texas Tech, 2/12/02 Blocked Shots: 13 – by West Virginia, 2/20/18 Steals: 18 - by Alaska-Fairbanks, 11/30/99

 SERIES HISTORY VS. JOHN BROWN

 Date
 BU
 OPP
 Location
 W/L
 Score

 D6, 1984
 Waco, Texas
 W
 112-67

Waco, Texas

GAME 2 - JOHN BROWN

w

107-53

#### Series Summary

D18, 2016 4/5

Home: 2-0; Away: 0-0; Neutral: 0-0

\_

## **FERRELL CENTER**

The Ferrell Center, home to Baylor's basketball and volleyball programs for more than 30 years, continues to undergo upgrades to maintain its standard as one of the region's finest facilities. The improvements have given the Bears the type of arena necessary to compete in the Big 12 Conference.

The most recent upgrade to the Ferrell Center was a new hardwood floor installed prior to the 2014-15 season. Baylor also added a state-ofthe-art, center-hung video board built by Mitsubishi in October 2010. The video board includes four LED screens, each measuring 8.53 feet by 16.01 feet. The lower LED ring is 2.93 feet by 15.96 feet and the upper LED ring is 2.13 feet by 25.82 feet. Weighing in at nearly 22,000 pounds, the total project cost \$3.2 million. In addition to the center-hung video board, Baylor also installed four upper corner boards that have video capability; those boards display in-game individual and team statistics. Four floorlevel boards were installed as well as 12 upper arena ribbon boards located at each of the arena entrances.

Another major upgrade was the construction of the Lt. Jack Whetsel Jr. Practice Facility. The 42,990 square-foot addition includes the Hawkins practice courts, the Getterman Office Suites for the coaching staffs, and Gray's Gym, named by R.T. Gray in memory of his son, R.B. Gray. Other improvements include the Hall of Honor entry, the Stone Reception Room VIP area, as well as upgrades to the training room, media room and visiting locker room. The \$8 million Whetsel Practice Facility was dedicated on September 8, 2006. Previous upgrades to the Ferrell Center have included: new state-of-the-art locker rooms in 2004.

Built in 1988 at a cost of \$12.5 million, the gold-domed Ferrell Center is located on a 14-acre tract on the corner of University Parks Drive and Texas Highway 6 (LaSalle Avenue).

Capacity for basketball events is 10,284 and 6,000 for volleyball matches, while conventions, concerts, graduation exercises and convocations can seat 12,000.

The Ferrell Center is named in memory of Charles Robert Ferrell, who

died in 1967 during his sophomore year at Baylor. The arena is named in honor of Paul J. Meyer Sr., of Waco.

A major portion of the construction cost was provided by the estate of the late Mr. and Mrs. Monroe Ferrell of Houston, in memory of their son. Monroe Ferrell, a 1938 graduate of Baylor, operated a concrete pipe business in Houston until his death in December 1981, seven years after the death of his wife.

Other significant contributions came from Paul J. Meyer Sr., Emil H. Meyerhoff and the late J.E. and L.E. Mabee Foundation of Tulsa, Okla. Meyer is founder and chairman of the board of Success Motivation International, Inc., and of the Eureka Corporation. The Meyerhoff estate, through the auspices of executor Bill Patterson of McAllen, provided the University with a large gift.


Groundbreaking for the Ferrell Center was held July 1, 1987, and a women's basketball game between Baylor and Texas State on Nov. 25, 1988, was the first sporting event held. The first men's basketball game was Nov. 29, 1988, a loss to San Diego State.

The height of the facility is 111 feet, and the dome covers three acres and weighs 175 tons. Lighting capacity on the floor is 150-foot candles. The arena is designed with 42-tiered levels of seats, including nine rows of retractable seats at courtside. Banquet accommodations can be arranged for 1,000 people on the main floor.

The lower level of the building houses some of the finest basketball locker rooms in the country. Customized wooden cabinet lockers have been built for both the men's and women's locker rooms. Also, on the lower level are visiting team locker rooms, coaches' and officials dressing rooms, a warming kitchen, media room, interview room and general storage.

The Ferrell Center has been the site of Dallas Mavericks exhibition games, and the facility has also hosted the Mavericks' and Phoenix Suns' training camps. Former President Ronald Reagan spoke to a Republican political rally in the first event held under the golden dome in 1988.

MI	SCELLANE	DUS				YEAR-E	BY-YEAR	ATTENDANCE		
SEA						YEARS	G	ATTENDANCE	AVG.	RECORD
						1988-89	15	49,297	3,287	4-11
	Games Played: 2					1989-90	15	59,968	3,998	9-6
Highe	st Attendance: 1	61,047 - 2022-23 [18	games]			1990-91	14	59,092	4,221	6-8
Highe	st Average Attar	ndance: 9,473 — 2022-	23 [161.047 in 18]	oames]		1991-92	14	46,459	3,319	7.7
	Wins: 16 — 2014			J		1992-93	14	81,983	5,856	11-3
			2002 04 [0 11]			1002 00	14	01,000	0,000	110
		ice; 1988-89 [4-11] and				1993-94	14	67.693	4.835	11-3
		ce; 1988-89 [4-11] and 2	2005-06 [4-4]			1994-95	15	52,654	3,510	7-8
Fewe	<b>st Losses</b> : 0 – 20	)20-21 [11-0]				1995-96	14	50,586	3,613	7-7
						1996-97	17	72,860	4,286	14-3
TO						1997-98	14	73,290	5,235	10-4
		ELL CENTER CR	IUWDS					, 0,200	0,200	
	ATTENDANCE	OPPONENT	DATE	W/L	SCORE	1998-99	15	40.338	2.689	5-10
1.	10,628	Kansas	2/26/22	W	80-70	1999-00	18	58,440	3.247	11-7
2.	10,627	Texas	3/5/11	L	54-60	2000-01	17	91,421	5,378	14-3
	10,627	Oklahoma State	1/7/17	Ŵ	61-57	2001-02	16	109,494	6,843	12-4
	10,627	Texas Tech	2/17/18	Ŵ	59-57	2002-03	16	108,292	6,768	10-6
	10,627	Kansas	2/22/20	Ë	61-64				·	
	10,627	Arkansas	1/28/23	Ŵ	67-64	2003-04	17	82,474	4,851	6-11
-						2004-05	17	75,044	4,414	8-9
7.	10,617	Missouri	1/21/12	L	88-89	2005-06	8	50,857	6,357	4-4
8.	10,596	Kansas	1/17/11	L	65-85	2006-07	18	109,174	6,065	13-5
9.	10,562	Texas	3/6/10	W	92-77	2007-08	16	116,015	7,251	12-4
10.	10,545	Texas A&M	3/5/08	L	57-71					
11.	10,521	Texas	2/16/08	L	77-82	2008-09	19	134,256	7,066	14-5
12.	10,499	Texas	2/25/23	W	81-72	2009-10	16	119,305	7,457	15-1
13.	10,496	Texas	1/26/02	L	63-69	2010-11	18	125,899	6,994	15-3
14.	10,475	Kansas	1/11/97	L	68-87	2011-12	17	134,541	7,914	14-3
15.	10,407	Texas A&M	2/14/09	W	72-68	2012-13	20	134,108	6,705	15-5
16.	10,393	Oklahoma	1/26/08	L	71-77					
17.	10.343	Texas Tech	2/4/23	Ŵ	89-62	2013-14	17	115,696	6,806	13-4
18.	10,334	Kansas	2/8/12	Ë	54-68	2014-15	18	119,691	6,650	16-2
19.	10,311	Texas	1/15/03	Ĺ	71-82	2015-16	19	121,790	6,410	14-5
20.	10,305	West Virginia	2/15/20	Ŵ	70-59	2016-17	17	120,109	7,065	15-2
20.	10,305	Texas	1/28/12	W	76-59	2017-18	19	120,304	6,332	14-5
22.	10,287	Kansas State	2/18/12	L	56-57	2018-19	18	111,916	6,218	13-5
23.	10,284	Miss. Valley State	11/7/22	W	117-53	2019-20	15	122,664	8,178	14-1
	10,284	Villanova	12/12/21	W	57-36	2020-21*	11	25,850	2,350	11-0
	10,284	Texas	2/12/22	W	80-63	2021-22	17	143,457	8,438	15-2
26.	10,219	Kansas	1/23/23	W	75-69	2022-23	18	161,047	9,473	15-3
27.	10,206	Oklahoma	1/23/16	L	72-82	Totals	563	3,215,478	5,711	384-169 (.694)
28.	10,193	Washington State	11/30/07	L	64-67					
29.	10,183	Colorado	1/6/01	W	61-56	* - max capa	city of 2,350	due to COVID-19 restrict	ions	
30.	10.094	Texas A&M	2/24/10	Ŵ	70-66					



## **11 – JALEN BRIDGES**

F • 6-9 • 225 • SR. • 1L FAIRMONT, W. VA. (FAIRMONT SENIOR HS / WEST VIRGINIA)

## SEASON HIGHS

Points: 13 vs. Auburn (11/7/23) FG: 4 vs. Auburn (11/7/23) FGA: 10 vs. Auburn (11/7/23) 3FG2 vs. Auburn (11/7/23) 3FGA: 6 vs. Auburn (11/7/23) FT3 vs. Auburn (11/7/23) FT4: 5 vs. Auburn (11/7/23) Rebounds: 8 vs. Auburn (11/7/23) Assists: 2 vs. Auburn (11/7/23) Blocks: 1 vs. Auburn (11/7/23) Steals: 2 vs. Auburn (11/7/23) Minutes Played: 31 vs. Auburn (11/7/23)

## CAREER HIGHS

 $\begin{array}{l} \mbox{Points:} & -28 \ \mbox{s. lowa State (3/9/23)} \\ \mbox{FG:} & -10 \ \mbox{s. lowa State (3/9/23)} \\ \mbox{FG:} & -14 \ \mbox{s. lowa State (3/9/23)} \\ \mbox{FG:} & -17 \ \mbox{s. lowa State (3/9/23)} \\ \mbox{FG:} & -8 \ \mbox{s. Texas Tech (2/5/22), vs. lowa State (3/9/23)} \\ \mbox{FT:} & -10 \ \mbox{s. lowa State (1/11/22)} \\ \mbox{FT:} & -10 \ \mbox{s. oklahoma State (1/11/22)} \\ \mbox{FT:} & -10 \ \mbox{s. oklahoma State (1/11/22)} \\ \mbox{FT:} & -10 \ \mbox{s. oklahoma State (1/11/22)} \\ \mbox{Ft:} & -12 \ \mbox{s. TCU (3/4/21)} \\ \mbox{Assists:} & -4 \ \mbox{s. OLLA (11/20/22), at \ \mbox{KSU (2/21/23)} \\ \mbox{Turnovers:} & -3, \ \mbox{s. Syracus (3/21/21)} \\ \mbox{Blocks:} & -5 \ \mbox{s. Pittsburgh (11/12/21)} \\ \mbox{Steals:} & -3, \ \mbox{free times} \\ \mbox{Minutes Played:} & -48 \ \mbox{s. oklahoma (2/13/21)} \\ \end{array}$ 

## MISCELLANEOUS

	23-24	BU RECO
Double-Figure Points:	1	16-3
20+ Points:	-	1-1
5+ Assists:	-	-
Led team in Points:	-	3-1
Led team in Rebounds:	1	10-4
Led team in Assists:	_	2-0
Led team in Blocks:	_	14-5
Led team in Bench Points:	_	-


## BRIDGES NOTEBOOK

- Transfer from West Virginia, has started 86-straight games dating back to his time at West Virginia
- Had a team-high eight rebounds to go along with 13 points in season-opening win over Auburn (11/7/23)
- BU's lone returning starter from last year's team, and only returning player who averaged more than 20-minutes per game.
- Named to the Julius Erving Preseason Top-20
- Preseason All-Big 12 Honorable Mention
- One of two players to start all 34 games for the Bears in 2022-23 (Flo Thamba)
- Led the team in rebounds (192) and blocks (35) in 2022-23
- Averaged 9.5 points and 7.0 rebounds in two NCAA Tournament games at West Virginia.
- Set a career high with 28 points on 10-of-11 shooting setting a Big 12 Tournament Record for 3-pt FG % (7-8, .875)
- Notched a team high 18 points and pulled down 8 rebounds to lead BU past No. 8 Texas (2/25/23)
- Capped a nine-game double-figure scoring streak with a team-high 18 points against Texas Tech (2/4/23)
- Notched a double-double (10 points & 11 rebs) in return to WVU (1/11/23)
- Was BU's third-leading scorer in Canada Basketball's inaugural GLOBL JAM Tournament (9.8 PPG) in 2022
- $\bullet$  Was the only player to start all 33 games for the Mountaineers in 2021-22
- Finished second on the team in rebounds per game (4.6) and fourth in points per game (8.4)
- Notched 11 double-figure scoring games with WVU in 2021-22
- Named to the 2020-21 All-Big 12 Freshman Team after averaging 5.9 points and 3.6 rebounds
- Shot 46.9 percent from the field and 40.9 percent from three-point range as a freshman
- Improved his free throw percentage from .714 in 2020-21 to .823 in 2021-22
- Scored 19 points and grabbed two steals in his first-career start at Oklahoma (1/2/21)
- Set career highs with 22 points and 12 rebounds in his first career double-double vs. TCU (3/4/21)
- · Led Fairmont Senior High School to four straight state championship games, winning two
- Captain of the Class AA Boys All-State Basketball First Team by the West Virginia Sports Writers Association
- Won the Bill Evans Award in 2019, given annually to the state player of the year in West Virginia

## 2023-24 GAME-BY-GAME

OPPONENT	DATE		MIN	FG	3FG	FT	OR-DR-TR	PF	Α	Т	В	S	PTS
vs. Auburn	11/7	*	31	4/10	2/6	3/5	1-7-8	1	2	0	1	2	13
JOHN BROWN	11/9												
GARDNER-WEBB	11/12												
KANSAS CITY	11/14												
vs. Oregon State	11/22												
vs. Pitt or Florida	11/24												
NICHOLLS	11/28												
NORTHWESTERN STATE	12/2												
SETON HALL	12/5												
vs. Michigan State	12/16												
vs. Duke	12/20												
MISSISSIPPI VALLEY	12/22												
CORNELL	1/2												
at Oklahoma State	1/6												
BYU	1/9												
CINCINNATI	1/13												
at Kansas State	1/16												
at Texas	1/20												
TCU	1/27												
at UCF	1/31												
IOWA STATE	2/3												
TEXAS TECH	2/6												
at Kansas	2/10												
OKLAHOMA	2/13												
at West Virginia	2/17												
at BYU	2/20												
HOUSTON	2/24												
at TCU	2/26												
KANSAS	3/2												
TEXAS	3/4												
at Texas Tech	3/9												

BRIDGES	5, Jaler	า																				
				Field G	oals	3-Poir	nt	F-Thro	ws		Rebo	unds							Scoring			
SEASON	TEAM	GP-GS	MIN/AVG	FG-FGA	FG%	3FG-3FGA	3FG%	FT-FTA	FT%	OFF	DEF	тот	AVG	PF-FO	Α	то	BLK	STL	PTS	AVG		
2020-21	WVU	28-19	508/18.1	59-119	.496	27-66	.409	20-28	.714	49	52	101	3.6	46-0	9	14	12	14	165	5.9		
2021-22	WVU	33-33	885/26.8	95-222	.428	37-114	.325	51-62	.823	66	91	157	4.8	65-1	26	24	22	32	278	8.4		
2022-23	Baylor	34-34	927/27.3	125-247	.506	36-111	.324	63-81	.778	81	111	192	5.6	77-1	35	36	35	30	349	10.3		
2023-24	Baylor	1-1	31/31.2	4-10	.400	2-6	.333	3-5	.600	1	7	8	8.0	1-0	2	0	1	2	13	13.0		
TOTAL FO	R Baylor	35-35	958/27.4	129-257	.502	38-117	.325	66-86	.767	82	118	200	5.7	78-1	37	36	36	32	362	10.3		
тот	AL	96-87	2351/24.5	283-598	.473	102-297	.343	137-176	.778	197	261	458	4.8	189-2	72	74	70	78	805	8.4		



## 10 - RAYJ DENNIS

G • 6-2 • 185 • RSR. • TR Plainfield, Ill. (OSWEGO EAST HS / TOLEDO)

## SEASON HIGHS

Points: 15 vs. Auburn (11/7/23)
FG: 6 vs. Auburn (11/7/23)
FGA: 10 vs. Auburn (11/7/23)
3FG: 1 vs. Auburn (11/7/23)
3FGA: 1 vs. Auburn (11/7/23)
FT: 2 vs. Auburn (11/7/23)
FTA: 2 vs. Auburn (11/7/23)
Rebounds: 4 vs. Auburn (11/7/23)
Assists: 2 vs. Auburn (11/7/23)
Turnovers: 7 vs. Auburn (11/7/23)
Blocks: -
Steals: 2 vs. Auburn (11/7/23)
Minutes Played: 29 vs. Auburn (11/7/23)

## **CAREER HIGHS**

Points: – 32 at Ball State (3/3/23)
FG: – 10; Four Times
FGA: – 12 vs. Oakland (11/16/22)
3FG: – 4 vs. Utah State (1/18/20)
3FGA: - 10 vs. Kansas City (11/21/22)
FT: - 15 vs. Canisius (12/10/22)
FTA: - 20 vs. Canisius (12/10/22)
Rebounds: – 10; Four Times
Assists: – 12 vs. Oakland (11/16/22)
Turnovers: - 7, twice; vs. Ohio (2/8/22) and vs. Auburn (11/7/23)
Blocks: – 2 vs. Ohio (1/17/23)
Steals: - 4 vs. Weber State (12/13/20); vs. Richmond (11/30/22)
Minutes Played: - 39 vs. Central Michigan (3/10/22); vs. Michigan
(3/14/23)

# MISCELLANEOUS 23-24 Double-Figure Points: 1 20+ Points: 5+ Assists:

5+ Assists:	_	_
Led team in Points:	_	_
Led team in Rebounds:	_	_
Led team in Assists:	_	_
Led team in Blocks:	_	_
Led team in Bench Points:	-	_

**BU RECORD** 

1-0

\_

## DENNIS NOTEBOOK

- Redshirt senior transfer from Toldeo
- Preseason All-Big 12 Honorable Mention
   Second in double figures in E0 structure
- Scored in double figures in 50-straight games
- Scored nine of his 15 points in the second half, including a big three-pointer to tie the game at 77, part of an 11-0 run vs. Auburn (11/7/23)
- Unanimous MAC Player of the year in 2022-23 (Avg. 19.5 points (2nd in the MAC), 5.8 Asst. & 1.5 steals per game)
- His 683 points in 2022-23 tied for the second-most in Toledo history
- 10th nationally in assist-turnover ratio in 2022-23 (3.0)
- Lute Olson Player of the Year and Lou Henson Mid-Major Player of the Year finalist in 2022-23
- MAC All Tournament Team honoree in 2022-23
- Helped the Rockets tie a school record with 27 wins en route to a third-straight outright MAC Championship
- Has appeared in every possible game in four seasons with Boise State (2019-21) and Toledo (2021-23) (129-straight games)
- $\bullet$  Ranked third in the MAC with a 1.83 assist-turnover ratio in 2021-22
- $\bullet$  Led Boise State in steals (34) and assists per game (2.9) in 2020-21
- Started 15 of 34 games as a true freshman at Boise State in 2019-20
- Three-star recruit out of high school, McDonald's All-America nominee
- RayJ is an avid golfer
- His dad, Ray, played college baseball at TCU

OPPONENT	DATE	GS	MIN	FG	3FG	FT	OR-DR-TR	PF	Α	Т	В	S	PTS
vs. Auburn	11/7	*	29	6/10	1/1	2/2	0-4-4	4	2	7	2	2	15
JOHN BROWN	11/9												
GARDNER-WEBB	11/12												
KANSAS CITY	11/14												
vs. Oregon State	11/22												
vs. Pitt or Florida	11/24												
NICHOLLS	11/28												
NORTHWESTERN STATE	12/2												
SETON HALL	12/5												
vs. Michigan State	12/16												
vs. Duke	12/20												
MISSISSIPPI VALLEY	12/22												
CORNELL	1/2												
at Oklahoma State	1/6												
BYU	1/9												
CINCINNATI	1/13												
at Kansas State	1/16												
at Texas	1/20												
TCU	1/27												
at UCF	1/31												
IOWA STATE	2/3												
TEXAS TECH	2/6												
at Kansas	2/10												
OKLAHOMA	2/13												
at West Virginia	2/17												
at BYU	2/20												
HOUSTON	2/24												
at TCU	2/26												
KANSAS	3/2												
TEXAS	3/4												
at Texas Tech	3/9												

DENNIS	, Rayj																			
				Field Go	als	3-Poi	nt	F-Thre	ows		Rebo	unds							Scor	ring
SEASON	TEAM	GP-GS	MIN/AVG	FG-FGA	FG%	3FG-3FGA	3FG%	FT-FTA	FT%	OFF	DEF	тот	AVG	PF-FO	Α	то	BLK	STL	PTS	AVG
2019-20	Boise	32-15	559/17.5	42-117	.359	20-77	.260	28-35	.800	4	52	56	1.8	36-0	57	30	2	13	132	4.1
2020-21	Boise	28-25	762/27.2	92-208	.442	23-79	.291	33-48	.688	6	77	83	3.0	58-1	80	40	5	34	240	8.6
2021-22	UT	34-34	1145/33.7	173-344	.503	27-84	.321	58-81	.716	36	156	192	5.6	68-0	139	76	2	29	431	12.7
2022-23	UT	35-35	1184/33.8	265-547	.484	53-145	.366	100-130	.769	28	124	152	4.3	68-0	202	68	6	52	683	19.5
2023-24	Baylor	1-1	29/28.9	6-10	.600	1-1	1.000	2-2	1.000	0	4	4	4.0	4-0	2	7	0	2	15	15.0
TOTAL FO	R Baylor	1-1	29/28.9	6-10	.600	1-1	1.000	2-2	1.000	0	4	4	4.0	4-0	2	7	0	2	15	15.0
тот	AL	130-110	3679/28.3	578-1226	.471	124-386	.321	221-296	.747	74	413	487	3.7	234-1	480	221	15	130	1501	11.5



## **12 – DANTWAN GRIMES**

G • 6-2 • 190 • RJR. • RS OCALA, FLA. (PHS ACADEMY / KILGORE)

## SEASON/CAREER HIGHS

Points: 0 vs. Auburn (11/7/23)
FG: 0 vs. Auburn (11/7/23)
FGA: 2 vs. Auburn (11/7/23)
3FG: —
3FGA: —
FT:
FTA: —
Rebounds: 1 vs. Auburn (11/7/23)
Assists: 0 vs. Auburn (11/7/23)
Turnovers: 0 vs. Auburn (11/7/23)
Blocks: –
Steals: 0 vs. Auburn (11/7/23)
Minutes Played: 3 vs. Auburn (11/7/23)

## MISCELLANEOUS


	2023-24	BU RECORD
Double-Figure Points:	_	_
20+ Points:	_	_
5+ Assists:	_	_
Led team in Points:	_	_
Led team in Rebounds:	_	_
Led team in Assists:	_	_
Led team in Bench Points:	_	_

## **GRIMES NOTEBOOK**

- Redshirt junior transfer guard from Kilgore College
- Elected to take a redshirt year in 2022-23
- Played the third-most minutes at Canada Basketball's inagural GLOBL Jam tournament in July of 2022
- Scored 10 points in the semifinals against Canada and 11 points in the finals against Brazil
  - $\bullet$  His 4.2 assists in five games in Canada ranked second on the team
  - Started 53 games in two seasons with the Rangers
  - Second Team NJCAA All American in 2021-22
  - Led the team in points per game (14.1), assists per game (3.2), and was fourth on the team in rebounds per game (4.1)
  - Helped the team to a 31-3 (17-2) record, finishing the year as the No. 3-ranked team in Division I
  - Led the Rangers to the 2021-22 Region XIV regular-season and tournament championships
  - Named 2022 Region XIV Tournament's Most Valuable Player, averaging 14.7 points, 4.7 steals and 1.7 assists
  - Averaged 9.5 points, 5.0 rebounds and a team leading 3.5 assists in two games at the National Tournament
     Started 19 of 23 games in a COVID-shortened season as a freshman at Ranger in 2021
  - As a freshman in 2021, he helped the Rangers to a 17-6 record and a return to the National Tournament for the first time since 2013
  - Averaged 16.6 points, 3.8 rebounds, 1.8 assists and 1.8 steals in 37 games for Vanguard High School in Ocala, Fla., in 2019.

vs. Auburn       11/7       3       0/2       0/0       1-0-1       0													
vs. Auburn       11/7       3       0/2       0/0       1-0-1       0	2023-24 GAME												
JOHN BROWN       11/9         GARDNER-WEBB       11/12         KANSAS CITY       11/14         vs. Oregon State       11/22         vs. Pitt or Florida       11/24         NICHOLLS       11/28         NORTHWESTERN STATE       12/2         SETON HALL       12/5         vs. Michigan State       12/16         vs. Duke       12/20         MISSISSIPPI VALLEY       12/22         CORNELL       1/2         at Oklahoma State       1/6         BYU       1/9         CINCINNATI       1/13		DATE GS						PF		-			PTS
GARDNER-WEBB       11/12         KANSAS CITY       11/14         vs. Oregon State       11/22         vs. Pitt or Florida       11/24         NICHOLLS       11/28         NORTHWESTERN STATE       12/2         SETON HALL       12/5         vs. Michigan State       12/16         vs. Duke       12/20         MISSISSIPPI VALLEY       12/22         CORNELL       1/2         at Oklahoma State       1/6         BYU       1/9         CINCINNATI       1/13	vs. Auburn	11/7	3	0/2	0/0	0/0	1-0-1	0	0	0	0	0	0
KANSAS CITY1/14vs. Oregon State11/22vs. Pitt or Florida11/24NICHOLLS11/28NORTHWESTERN STATE12/2SETON HALL12/5vs. Michigan State12/16vs. Duke12/20MISSISSIPPI VALLEY12/22CORNELL1/2at Oklahoma State1/6BYU1/9CINCINNATI1/13	JOHN BROWN	11/9											
vs. Oregon State       1/22         vs. Pitt or Florida       11/24         NICHOLLS       11/28         NORTHWESTERN STATE       12/2         SETON HALL       12/5         vs. Michigan State       12/16         vs. Duke       12/20         MISSISSIPPI VALLEY       12/22         CORNELL       1/2         at Oklahoma State       1/6         BYU       1/9         CINCINNATI       1/13	GARDNER-WEBB	11/12											
vs. Pitt or Florida       11/24         NICHOLLS       11/28         NORTHWESTERN STATE       12/2         SETON HALL       12/5         vs. Michigan State       12/16         vs. Duke       12/20         MISSISSIPPI VALLEY       12/22         CORNELL       1/2         at Oklahoma State       1/6         BYU       1/9         CINCINNATI       1/13	KANSAS CITY	11/14											
NICHOLLS         11/28           NORTHWESTERN STATE         12/2           SETON HALL         12/5           vs. Michigan State         12/16           vs. Duke         12/20           MISSISSIPPI VALLEY         12/22           CORNELL         1/2           at Oklahoma State         1/6           BYU         1/9           CINCINNATI         1/13	vs. Oregon State	11/22											
NORTHWESTERN STATE         12/2           SETON HALL         12/5           vs. Michigan State         12/16           vs. Duke         12/20           MISSISSIPPI VALLEY         12/22           CORNELL         1/2           at Oklahoma State         1/6           BYU         1/9           CINCINNATI         1/13													
SETON HALL12/5vs. Michigan State12/16vs. Duke12/20MISSISSIPPI VALLEY12/22CORNELL1/2at Oklahoma State1/6BYU1/9CINCINNATI1/13		11/28											
vs. Michigan State     1/16       vs. Duke     12/20       MISSISSIPPI VALLEY     12/22       CORNELL     1/2       at Oklahoma State     1/6       BYU     1/9       CINCINNATI     1/13		12/2											
vs. Duke 12/20 MISSISSIPPI VALLEY 12/22 CORNELL 1/2 at Oklahoma State 1/6 BYU 1/9 CINCINNATI 1/13	SETON HALL	12/5											
MISSISSIPPI VALLEY1/22CORNELL1/2at Oklahoma State1/6BYU1/9CINCINNATI1/13	vs. Michigan State	12/16											
CORNELL1/2at Oklahoma State1/6BYU1/9CINCINNATI1/13	vs. Duke	12/20											
at Oklahoma State 1/6 BYU 1/9 CINCINNATI 1/13													
BYU 1/9 CINCINNATI 1/13	CORNELL	1/2											
CINCINNATI 1/13	at Oklahoma State	1/6											
at Kanada Stata 1/16		1/13											
	at Kansas State	1/16											
at Texas 1/20	at Texas	1/20											
TCU 1/27	TCU	1/27											
at UCF 1/31	at UCF	1/31											
IOWA STATE 2/3	IOWA STATE	2/3											
TEXAS TECH 2/6	TEXAS TECH	2/6											
at Kansas 2/10	at Kansas	2/10											
OKLAHOMA 2/13	OKLAHOMA	2/13											
at West Virginia 2/17	at West Virginia	2/17											
at BYU 2/20	at BYU	2/20											
HOUSTON 2/24	HOUSTON	2/24											
at TCU 2/26	at TCU	2/26											
KANSAS 3/2	KANSAS	3/2											
TEXAS 3/4	TEXAS	3/4											
at Texas Tech 3/9	at Texas Tech	3/9											

GRIMES, Dan	twan																		
			Field G	Goals	3-Poi	nt	F-Thr	ows	R	ebo	unds							Sco	oring
SEASON TEAM	GP-GS	MIN/AVG	FG-FGA	FG%	3FG-3FGA	3FG%	FT-FTA	FT%	OFF D	)EF <sup>-</sup>	гот /	AVG	PF-FO	A	то	BLK	STL	PTS	AVG
2023-24 Baylor	1-0	3/2.5	0-2	.000	0-0	.000	0-0	.000	1	0	1	1.0	0-0	0	0	0	0	0	0.0
TOTAL	1-0	3/2.5	0-2	.000	0-0	.000	0-0	.000	1	0	1	1.0	0-0	0	0	0	0	0	0.0



## **1 – MIRO LITTLE**

G • 6-4 • 185 • FR. • HS TAMPERE, FINLAND (SUNRISE CHRISTIAN ACADEMY)

## **SEASON/CAREER HIGHS**

Points: 2 vs. Auburn (11/7/23)
FG: 1 vs. Auburn (11/7/23)
FGA: 1 vs. Auburn (11/7/23)
3FG: —
3FGA: —
FT:-
FTA: —
Rebounds: 1 vs. Auburn (11/7/23)
Assists: 2 vs. Auburn (11/7/23)
Turnovers: 2 vs. Auburn (11/7/23)
Blocks: –
Steals:0 vs. Auburn (11/7/23)
Minutes Played: 2

	23-24	BU RECORD
Double-Figure Points:	-	_
Double-Figure Assists:	_	_
Double-Doubles:	_	_
20+ Points:	_	_
5+ Assists:	-	_
Led team in Points:	_	_
Led team in Rebounds:	-	_
Led team in Assists:	-	_
Led team in Blocks:	-	_
Led team in Bench Points:	_	_

## LITTLE NOTEBOOK

• Freshman from Tampere, Finland

- Played five games with the Finnish National team at the 2023 FIBA World Cup
  - The youngest player to ever compete for the Finnish National Team
  - Averaged 5.0 points and 4.6 assists in 17.5 minutes per game
  - Tallied 9 assists in the classification round against Venezuela, and 10 points in the classification round against Cape Verde
  - Participated in the 2022 FIBA U18 European Championships, averaging 15.6 points, 4.0 assists and 9.4 rebounds
  - Played with the senior team in the 2022 FIBA EuroBasket Championships, helping them to a quarterfinal berth against Spain
  - Participated in the 2022 Adidas Next Generation Tournament in Patras, Greece, where he averaged 23 points, 8.3 rebounds and
- 4.3 assists in four games
- In 2021 at the U18 Nordic Championship, Little averaged 17.8 points, 7.3 rebounds and 4.8 assists.
- A four-star point guard, was one of the most highly regarded internmational prospects in his class
- The third player to sign with Baylor via Sunrise Christian in the last five years, joining Jordan Turner (2019) and 2021 Big 12 Preseason Freshman of the Year Kendall Brown (2021).

2023-24 GAME-													
OPPONENT	DATE	GS	MIN	FG	3FG	FT	OR-DR-TR	PF	Α	Т	В	S	PTS
vs. Auburn	11/7		2	1/1	0/0	0/0	0-1-1	2	0	2	0	0	2
JOHN BROWN	11/9												
GARDNER-WEBB	11/12												
KANSAS CITY	11/14												
vs. Oregon State	11/22												
vs. Pitt or Florida	11/24												
NICHOLLS	11/28												
NORTHWESTERN STATE	12/2												
SETON HALL	12/5												
vs. Michigan State	12/16												
vs. Duke	12/20												
MISSISSIPPI VALLEY	12/22												
CORNELL	1/2												
at Oklahoma State	1/6												
BYU	1/9												
CINCINNATI	1/13												
at Kansas State	1/16												
at Texas	1/20												
TCU	1/27												
at UCF	1/31												
IOWA STATE	2/3												
TEXAS TECH	2/6												
at Kansas	2/10												
OKLAHOMA	2/13												
at West Virginia	2/17												
at BYU	2/20												
HOUSTON	2/24												
at TCU	2/26												
KANSAS	3/2												
TEXAS	3/4												
at Texas Tech	3/9												

LITTLE,	Miro																		
				Field (	Goals	3-Poir	nt	F-Thr	ows	F	Rebo	und	5						Scoring
SEASON	TEAM	GP-GS	MIN/AVG	FG-FGA	FG%	3FG-3FGA	3FG%	FT-FTA	FT%	OFF	DEF	тот	AVG	PF-FO	A	то	BLK	STL	PTS AVG
2023-24	Baylor	1-0	2/2.2	1-1	1.000	0-0	.000	0-0	.000	0	1	1	1.0	2-0	0	2	0	0	2 2.0
тот	AL	1-0	2/2.2	1-1	1.000	0-0	.000	0-0	.000	0	1	1	1.0	2-0	0	2	0	0	2 2.0



## **33 – CALEB LOHNER**

F • 6-8 • 235 • SR. • 1L FLOWER MOUND, TEXAS (WASATCH ACADEMY / BYU)

## SEASON HIGHS

Points: 0 vs. Auburn (11/7/23)
FG: —
FGA: —
3FG: —
3FGA: —
FT:
FTA: —
Rebounds: 2 vs. Auburn (11/7/23)
Assists: 1 vs. Auburn (11/7/23)
Turnovers: 0 vs. Auburn (11/7/23)
Blocks: 0 vs. Auburn (11/7/23)
Steals: 0 vs. Auburn (11/7/23)
Minutes Played: 12 vs. Auburn (11/7/23)

## **CAREER HIGHS**

Points: - 20 vs. Long Beach State (3/16/22)
FG: – 9 vs. Long Beach State (3/16/22)
FGA: – 12 vs. San Diego State (11/12/21)
3FG: - 5, at Pacific (2/18/21)
3FGA: - 6 at Pacific (2/18/21)
FT: - 4 at Pepperdine (1/27/21), at LMU (2/20/21), at Missouri St. (12/4/21)
FTA: - 7, at LMU (2/20/21)
Rebounds: – 14 vs. South Florida (12/22/21)
Assists: – 6 vs. Portland (1/21/22)
Turnovers: - 5 vs. Utah (12/12/20)
Blocks: – 2 vs. UNI (3/19/22)
Steals: – 4 vs. Westminster (UT) (11/25/20)
Minutes Played: - 35 at Pepperdine (2/12/22) vs. UCLA (3/20/21); vs.
Pepperdine (3/8/21)

MISCELLANEOUS		
	23-24	BU RECORD
Double-Figure Points:	-	1-1
2+ Blocks:	-	_
Led team in Points:	-	_
Led team in Rebounds:	-	1-0
Led team in Blocks:	_	1-0
Led team in Bench Points:	-	3-2

## LOHNER NOTEBOOK

- 6-foot-8 athletic transfer forward from BYU; played in 62 games with 44 starts over two seasons in Provo.
- One of three Bears to appear in all 34 games last season
- Scored a season-high 13 points to help lead Baylor past UCSB in the opening round of the NCAA Tournament (3/17/23)
- Notched his first double-digit scoring effort at BU with 11 points against No. 16 Virginia (11/18/22)
  - Set a Baylor career high with 10 rebounds against Northern Colorado (11/14/22)
  - Led the Bears with 6.6 rebounds per game in five games at Canada Basketball's GLOBL JAM in July of 2022
- Helped BYU to a 44-18 record during his two years
- Averaged 7.0 points and 6.7 rebounds in two seasons with the Cougars
- Played in 35 games with 31 starts in 2021-22, finishing second on the team with 6.4 rebounds and 7.0 points per game
- Recorded nine double-figure scoring efforts in 2021-22
- Had nine points and season highs in rebounds (11) and assists (5) in a 77-58 NIT quarterfinal loss to Washington State
- Scored a career high 20 against Long Beach State in the opening round of the NIT
- Led the team in rebounding 13 times in 2021-22, including six of his seven double-digit rebounding performances
- Pulled down a career high 14 rebounds against South Florida (12/22/21)
- Played in 27 games with 13 starts as a freshman in 2020-21
- Averaged 7.0 points, 7.1 rebounds and 1.2 blocks per game in 2020-21
- Shot a career-best 33 percent from three-point-range in 23.8 minutes per game
- . Scored six points and grabbed a team-leading 10 rebounds in the NCAA First Round against UCLA (3/20/21)
- Played at Wasatch Academy in Utah from 2018-20
- Helped lead the Tigers to a 27-2 record, averaging 14.5 points, 5.8 rebounds, 1.7 assists and 1.3 steals as a senior
- Helped Wasatch to a 26-3 record with a bid to the GEICO High School Nationals
- Played his freshman and sophomore seasons for Flower Mound High School in Flower Mound, Texas

	OPPONENT	DATE	GS	MIN	FG	3FG	FT	OR-DR-TR	PF	Α	Т	В	S	PT
	vs. Auburn	11/7		12	0/0	0/0	0/0	1-1-2	0	1	0	0	0	
	JOHN BROWN	11/9												
	GARDNER-WEBB	11/12												
	KANSAS CITY	11/14												
	vs. Oregon State	11/22												
	vs. Pitt or Florida	11/24												
	NICHOLLS	11/28												
	NORTHWESTERN STATE	12/2												
	SETON HALL	12/5												
	vs. Michigan State	12/16												
	vs. Duke	12/20												
	MISSISSIPPI VALLEY	12/22												
	CORNELL	1/2												
	at Oklahoma State	1/6												
	BYU	1/9												
)	CINCINNATI	1/13												
,	at Kansas State	1/16												
	at Texas	1/20												
	TCU	1/27												
	at UCF	1/31												
	IOWA STATE	2/3												
s.	TEXAS TECH	2/6												
s.	at Kansas	2/10												
	OKLAHOMA	2/13												
	at West Virginia	2/17												
	at BYU	2/20												
D	HOUSTON	2/24												
	at TCU	2/26												
	KANSAS	3/2												
	TEXAS	3/4												
	at Texas Tech	3/9												

LOHNER, Caleb																						
				Field G	oals	3-Poi	nt	F-Thro	ows	Rebounds										Scoring		
SEASON	TEAM	GP-GS	MIN/AVG	FG-FGA	FG%	3FG-3FGA	3FG%	FT-FTA	FT%	OFF	DEF	тот	AVG	PF-FO	Α	то	BLK	STL	PTS	AVG		
2020-21	BYU	27-13	643/23.8	67-143	.469	19-57	.333	36-54	.667	49	144	193	7.1	69-4	32	43	2	19	189	7.0		
2021-22	BYU	35-31	811/23.2	100-237	.422	13-61	.213	31-56	.554	64	159	223	6.4	98-2	39	59	7	15	244	7.0		
2022-23	Baylor	34-0	416/12.2	41-75	.547	4-16	.250	23-36	.639	38	81	119	3.5	64-1	10	30	1	19	109	3.2		
2023-24	Baylor	1-0	12/12.5	0-0	.000	0-0	.000	0-0	.000	1	1	2	2.0	0-0	1	0	0	0	0	0.0		
TOTAL FO	R Baylor	35-0	429/12.2	41-75	.547	4-16	.250	23-36	.639	39	82	121	3.5	64-1	11	30	1	19	109	3.1		
тот	AL	97-44	1883/19.4	208-455	.457	36-134	.269	90-146	.616	152	385	537	5.5	231-7	82	132	10	53	542	5.6		



## **13 – LANGSTON LOVE**

G • 6-5 • 210 • RSO. • 1L UNIVERSAL CITY, TEXAS (MONTVERDE ACADEMY)

## **CAREER HIGHS**

Points: 20 vs. Tarleton (12/6/22) FG: 7 vs. Tarleton (12/6/22) FG4: 15 vs. Tarleton (12/6/22) 3FG2: 2, seven times, last vs. Auburn (11/7/23) 3FG4: 6 vs. Tarleton (12/6/22) FT5 vs. Nicholls (12/28/22) FT4: 7 vs. Oklahoma (2/8/23) Rebounds: 8 vs. MVSU (11/7/22) Assists: 4 vs. Texas Tech (2/4/23), vs. WVU (2/13/23) Turnovers: 3 vs. Tarleton (12/6/22) vs. Iowa State (12/31/22) Blocks: 1, three times Steals: 2, three times Minutes Played: 35 vs. Tarleton (12/6/22)

## MISCELLANEOUS


	2023-24	BO RECORD
Double-Figure Points:	1	9-2
20+ Points:	_	1-0
5+ Assists:	_	_
Led team in Points:	_	_
Led team in Rebounds:	_	_
Led team in Assists:	_	_
Led team in Bench Points:	1	8-1

## LOVE NOTEBOOK

- Redshirt sophomore guard from Universal City, Texas
- Tallied 11 points on 4-of-7 shooting (.571) in a home win over No. 8 Texas
- Scored 19 points on .778 shooting, including a pair of threes, helping the Bears beat Oklahoma (2/8/23)
- Led the team in bench points for a sixth time with 11 points to help lift BU to a win over Kansas (1/23/23)
- Went 5-of-6 with 17 points to help the short-handed Bears past Nicholls (12/28/22)
- Had a career night in his first career start, scoring 20 points with 6 rebs., 2 assists and 2 steals to lift the short-handed Bears past Tarleton (12/6)
- Notched his third-career game in double figures, scoring 10 points to help lift the Bears over No. 14 Gonzaga (12/2/22)
- Scored 13 points against MVSU (11/7/22), which are the most in a BU debut since LJ Cryer had 17 against UL on 11/28/2020
- Became the first player with 10 + points and 8 + rebounds in his BU debut since MaCio Teague against Central Arkansas (11/5/19)
- $\bullet$  Suffered a torn ACL in a private scrimmage prior to 2021-22 and missed the full season
- Four-star guard ranked No. 28 in 2021 recruiting class (ESPN100)
- Attended Montverde Academy in Florida, signed with Baylor in Nov. 2020 as part of highest-ranked recruiting class in program history (No. 4 by ESPN)
- Helped Montverde Academy to a 24-1 record and MaxPreps National Championship as a senior in 2020-21
- Participated in 2021 USA Basketball Men's U19 World Cup Team Training Camp
- Played in 2019 USA Basketball Men's Junior National Team minicamps
- Played first two high school seasons at Cibolo Steele High School before transferring to Montverde
- Averaged 23.1 points and 7.8 rebounds to help Steele to Class 6A state semifinals as a sophomore in 2018-19

DPPONENT	DATE	GS	MIN	FG	3FG	FT	OR·DR·TR	PF	Α	Т	В	S	PT
vs. Auburn	11/7		20	3/9	2/4	2/3	1-1-2	1	1	0	0	1	1
IOHN BROWN	11/9												
GARDNER-WEBB	11/12												
(ANSAS CITY	11/14												
vs. Oregon State	11/22												
vs. Pitt or Florida	11/24												
VICHOLLS	11/28												
ORTHWESTERN STATE	12/2												
SETON HALL	12/5												
vs. Michigan State	12/16												
rs. Duke	12/20												
MISSISSIPPI VALLEY	12/22												
CORNELL	1/2												
at Oklahoma State	1/6												
BYU	1/9												
CINCINNATI	1/13												
it Kansas State	1/16												
nt Texas	1/20												
CU	1/27												
nt UCF	1/31												
OWA STATE	2/3												
TEXAS TECH	2/6												
nt Kansas	2/10												
OKLAHOMA	2/13												
at West Virginia	2/17												
nt BYU	2/20												
IOUSTON	2/24												
nt TCU	2/26												
ANSAS	3/2												
TEXAS	3/4												
nt Texas Tech	3/9												

LOVE, L	LOVE, Langston																			
Field Goals				oals	3-Point F-Throws			Rebounds									Sco	ring		
SEASON	TEAM	GP-GS	MIN/AVG	FG-FGA	FG%	3FG-3FGA	3FG%	FT-FTA	FT%	OFF	DEF	тот	AVG	PF-FO	Α	то	BLK	STL	PTS	AVG
2022-23	Baylor	30-2	501/16.7	64-148	.432	24-66	.364	38-55	.691	27	39	66	2.2	46-0	24	21	4	12	190	6.3
2023-24	Baylor	1-0	20/20.4	3-9	.333	2-4	.500	2-3	.667	1	1	2	2.0	1-0	1	0	0	1	10	10.0
тот	AL	31-2	521/16.8	67-157	.427	26-70	.371	40-58	.690	28	40	68	2.2	47-0	25	21	4	13	200	6.5



21 – YVES MISSI F • 7-0 • 235 • FR. • HS

**YAOUNDE, CAMEROON** (PROLIFIC PREP)

## SEASON/CAREER HIGHS

Points: 10 vs. Auburn (11/7/23)
FG: 3 vs. Auburn (11/7/23)
FGA: 5 vs. Auburn (11/7/23)
3FG: —
3FGA: —
FT: 4 vs. Auburn (11/7/23)
FTA: 6 vs. Auburn (11/7/23)
Rebounds: 0 vs. Auburn (11/7/23)
Assists: 0 vs. Auburn (11/7/23)
Turnovers: 1 vs. Auburn (11/7/23)
Blocks: 2 vs. Auburn (11/7/23)
Steals: 2 vs. Auburn (11/7/23)
Minutes Played: 18

MISCELLANEOUS		
	2023-24	BU RECORD
Double-Figure Points:	1	1-0
20+ Points:	_	_
5+ Assists:	_	_
Led team in Points:	_	_
Led team in Rebounds:	_	_
Led team in Assists:	_	_
Led team in Bench Points:	1	1-0

## MISSI NOTEBOOK

- Athletic 7 foot center from Yaounde, Cameroon by way of Prolific Prep in California
- Tallied 10 points, 2 steals and 2 blocks in his collegiate debut against Auburn (11/7/23)
  - Averaged 9.3 points, 8.7 rebounds and 1.3 blocks per game at Prolific Prep
  - The No. 2 prospect in the state of California according to ESPN
  - Participated in the 2023 Nike Hoop Summit, where he played with fellow signee Miro Little on the World Select Team
  - Missi and Little played against Ja'Kobe Walter and Team USA, with Team USA getting the 90-84 win
- Helped his team win The Grind Session World Championship, earning a spot in the GEICO High School Nationals tournament
- In December, he also helped Prolific Prep win the 2022 John Wall Holiday Invitational

• His brother, Steve Moundou-Missi, was a three-time All-Ivy League selection at Harvard, in addition to being the 2015 Ivy League Defensive Player of the Year

## 2023-24 GAME-BY-GAME

2023-24 GAIVIE	DATE		MIN	FG	3FG	FT	OR-DR-TR	PF	Α	T	В	C	PTS
vs. Auburn	<b>DATE</b> 11/7	63	18	г <b>и</b> 3/5	3 <b>FG</b> 0/0	гі 4/6	0-0-0	РГ 4	а 0	1	<b>Б</b> 2	<b>S</b> 2	10
JOHN BROWN	11/9		10	3/5	0/0	4/0	0-0-0	4	U	1	2	2	10
GARDNER-WEBB	11/12												
KANSAS CITY	11/12												
vs. Oregon State	11/22												
vs. Pitt or Florida	11/24												
NICHOLLS	11/28												
NORTHWESTERN STATE	12/2												
SETON HALL	12/2												
vs. Michigan State	12/16												
vs. Duke	12/20												
MISSISSIPPI VALLEY	12/22												
CORNELL	1/2												
at Oklahoma State	1/6												
BYU	1/9												
CINCINNATI	1/13												
at Kansas State	1/16												
at Texas	1/20												
TCU	1/27												
at UCF	1/31												
IOWA STATE	2/3												
TEXAS TECH	2/6												
at Kansas	2/10												
OKLAHOMA	2/13												
at West Virginia	2/17												
at BYU	2/20												
HOUSTON	2/24												
at TCU	2/26												
KANSAS	3/2												
TEXAS	3/4												
at Texas Tech	3/9												

MISSI, Y	ves																			
	SEASON TEAM GP-GS MIN/A			Field Goals		3-Poii	3-Point		F-Throws		Rebounds								Sco	oring
SEASON	TEAM	GP-GS	MIN/AVG	FG-FGA	FG%	3FG-3FGA	3FG%	FT-FTA	FT%	OFF	DEF	тот	AVG	PF-FO	Α	то	BLK	STL	PTS	AVG
2023-24	Baylor	1-0	18/17.7	3-5	.600	0-0	.000	4-6	.667	0	0	0	0.0	4-0	0	1	2	2	10	10.0
тоти	TOTAL		18/17.7	3-5	.600	0-0	.000	4-6	.667	0	0	0	0.0	4-0	0	1	2	2	10	10.0



2 – JAYDEN NUNN **G • 6-4 • 190 • JR. • TR** FLINT, MICH (DREAM CITY CHRISTIAN SCHOOL/ VCU)

## SEASON HIGHS

Points: 7 vs. Auburn (11/7/23)
FG: 1 vs. Auburn (11/7/23)
FGA: 8 vs. Auburn (11/7/23)
3FG: 0 vs. Auburn (11/7/23)
3FGA: 1 vs. Auburn (11/7/23)
FT: 5 vs. Auburn (11/7/23)
FTA: 6 vs. Auburn (11/7/23)
Rebounds: 6 vs. Auburn (11/7/23)
Assists: 3 vs. Auburn (11/7/23)
Turnovers: 0
Blocks: -
Steals: 3 vs. Auburn (11/7/23)
Minutes Played: 29 vs. Auburn (11/7/23)

## CAREER HIGHS

Points: - 31 at Saint Joes (2/21/23) FG: - 12 at Saint Joes (2/21/23) FGA: - 14 vs. UCONN (11/26/21) 3FG: - 7 at Saint Joes (2/21/23) **3FGA:** - 10 at Wake Forest (3/19/22) FT: - 8; twice, vs. Kennesaw St. (11/26/22), vs. Saint Louis (2/28/23) FTA: - 12 vs. Kennesaw St. (11/26/22) Rebounds: - 8 vs. UCONN (11/26/21) Assists: – 5; four times Turnovers: - 6 vs. Saint Peters (11/9/21) Blocks: - 3 vs. Saint Louis (3/11/23) Steals: - 4; five times Minutes Played: - 37; (three times)

## MISCELLANEOUS

	2023-24	BU RECORD
Double-Figure Points:	_	_
20+ Points:	_	_
5+ Assists:	_	_
Led team in Points:	_	_
Led team in Rebounds:	_	_
Led team in Assists:	1	1-0
Led team in Steals:	1	1-0
Led team in Bench Points:	_	_

## NUNN NOTEBOOK

- A 6-foot-4 190-pound transfer guard
- . Brings the experience of 66 games and 64 starts over the last two seasons for the VCU Rams
- With VCU, he averaged 9.0 points and 1.7 assists while shooting 42% from the floor and 38.3% from long distance
- Finished fourth in the conference in three-point field goal percentage (.404), and ninth in steals per game (1.5) in 2022-23
- 2021-22 Atlantic 10 All-Rookie team, averaging 8.6 points, 2.5 rebounds and 1.8 assists in 29.1 minutes per game
- . Became just the third true freshman since 2009 to start the season opener for the Rams

• Father, Tim, played basketball at Wisconsin-Green Bay after winning a Michigan State High School Championship alongside future NBA star Glen Rice and future NFL star Andre Rison

OPPONENT	DATE	GS	MIN	FG	3FG	FT	OR-DR-TR	PF	Α	Т	В	S	PTS
vs. Auburn	11/7	*	29	1/8	0/1	5/6	2-4-6	3	3	0	0	3	7
JOHN BROWN	11/9												
GARDNER-WEBB	11/12												
KANSAS CITY	11/14												
vs. Oregon State	11/22												
vs. Pitt or Florida	11/24												
NICHOLLS	11/28												
NORTHWESTERN STATE	12/2												
SETON HALL	12/5												
vs. Michigan State	12/16												
vs. Duke	12/20												
MISSISSIPPI VALLEY	12/22												
CORNELL	1/2												
at Oklahoma State	1/6												
BYU	1/9												
CINCINNATI	1/13												
at Kansas State	1/16												
at Texas	1/20												
TCU	1/27												
at UCF	1/31												
IOWA STATE	2/3												
TEXAS TECH	2/6												
at Kansas	2/10												
OKLAHOMA	2/13												
at West Virginia	2/17												
at BYU	2/20												
HOUSTON	2/24												
at TCU	2/26												
KANSAS	3/2												
TEXAS	3/4												
at Texas Tech	3/9												

NUNN, J	NUNN, Jayden																			
				Field G	oals	3-Poir	nt	F-Thro	ws		Rebo	unds							Sco	ring
SEASON	TEAM	GP-GS	MIN/AVG	FG-FGA	FG%	3FG-3FGA	3FG%	FT-FTA	FT%	OFF	DEF	тот	AVG	PF-FO	Α	то	BLK	STL	PTS	AVG
2021-22	VCU	31-29	898/29.0	88-219	.402	32-89	.360	59-78	.756	12	65	77	2.5	46-0	56	51	9	46	267	8.6
2022-23	VCU	35-35	996/28.4	107-247	.433	40-99	.404	70-100	.700	13	75	88	2.5	75-1	53	41	19	51	324	9.3
2023-24	Baylor	1-1	29/29.0	1-8	.125	0-1	.000	5-6	.833	2	4	6	6.0	3-0	3	0	1	3	7	7.0
TOTAL FO	R Baylor	1-1	29/29.0	1-8	.125	0-1	.000	5-6	.833	2	4	6	6.0	3-0	3	0	1	3	7	7.0
тот	TOTAL 67-65 1923/28.7		196-474	.414	72-189	.381	134-184	.728	27	144	171	2.6	124-1	112	92	29	100	598	8.9	



## 15 – JOSH OJIANWUNA

F • 6-10 • 230 • SO. • 1L ASABA, NIGERIA (NBA GLOBAL ACADEMY)

## SEASON HIGHS

Points: 3 vs. Auburn (11/7/23) FG: 1 vs. Auburn (11/7/23) FGA: 2 vs. Auburn (11/7/23) 3FG: --3FGA: -FT: 1 vs. Auburn (11/7/23) FTA: 2 vs. Auburn (11/7/23) Rebounds: 5 vs. Auburn (11/7/23) Assists: 1 vs. Auburn (11/7/23) Turnovers: 2 vs. Auhurn (11/7/23) Blocks: 0 vs. Auburn (11/7/23) Steals: 0 vs. Auburn (11/7/23) Minutes Played: 16 vs. Auburn (11/7/23)

## **CAREER HIGHS**

Points: 11 vs. Nicholls (12/28/22), vs. TCU (1/4/23) FG: 4 four times FGA: 7 vs. Tarleton (12/6/22), vs. Nicholls (12/28/22) 3FG: --3FGA: -FT: 3 four times FTA: 6 vs. Norfolk State (11/11/22), at Oklahoma (1/21/23) Rebounds: 11 vs. Nicholls (12/28/22) Assists: 2 vs. Nicholls (12/28/22), at Texas Tech (1/17/23) Turnovers: 2, vs. NWST (12/20/22) Blocks: 3 vs. Nicholls (12/28/22) Steals: 2 vs. Arkansas (1/28/23) Minutes Played: 22 vs. Tarleton (12/6/22), at WVU (1/11/23)

## MISCELLANEOUS

	23-24	BU RECORD
Double-Figure Points:	-	2-0
Double-Figure Rebounds:	_	1-0
Double-Doubles:	_	1-0
2+ Blocks:	_	2-0
Led team in Points:	_	_
Led team in Rebounds:	-	4-0
Led team in Blocks:	_	3-0
Led team in Bench Points:	_	7-0

OJIANW	OJIANWUNA, Josh																			
Field Goals					ioals	3-Point F-Throws				Rebounds									Sco	ring
SEASON	TEAM	GP-GS	MIN/AVG	FG-FGA	FG%	3FG-3FGA	3FG%	FT-FTA	FT%	OFF	DEF	тот	AVG	PF-FO	A	то	BLK	STL	PTS	AVG
2022-23	Baylor	29-0	381/13.1	46-78	.590	0-0	.000	29-44	.659	46	55	101	3.5	55-0	7	19	11	11	121	4.2
2023-24	Baylor	1-0	16/15.8	1-2	.500	0-0	.000	1-2	.500	3	2	5	5.0	4-0	1	2	0	0	3	3.0
тот	TOTAL 30-0 397/13.2 47-80 .588		0-0	.000	30-46	.652	49	57	106	3.5	59-0	8	21	11	11	124	4.1			

- 6-foot 10 sophomore from Asaba, Nigeria, who played at the NBA Global Academy
- Matched his career high with 11 points off the bench against TCU (1/4/23)
- Recorded his career first double double with 11 points and 11 rebounds against Nicholls (12/28/22)
- Made his debut with the Bears as they represented Team USA in the inaugural GLOBL JAM in Toronto in July of 2021
- He arrived just hours before BU's game against Team Canada, but played 14 minutes, scoring 6 points and grabbing 4 rebounds
- Finished second on the team with 5.5 rebounds per game in four contests
- Attended NBA Academy Africa in 2017, before transitioning to NBA Global Academy in 2019
- Participated in the NCAA's Next Generation Sunday event at the 2019 Men's Final Four · Competed for The NBA Academy Africa at the 2019 NBA Academy Games in Atlanta
- Participated in Basketball Without Borders Africa 2019 in Senegal
- Helped his team to a third-place finish in the 2018 NBA Academy Games for NBA Academy Africa
- Competed alongside top prospects from the league's academies in a series of exhibition games at the NBA G League Winter Showcase in Las Vegas in December of 2018

2023-24 GAME-	BY-G/	AME											
OPPONENT	DATE	GS	MIN	FG	3FG	FT	OR·DR·TR	PF	Α	Т	В	S	PTS
vs. Auburn	11/7		16	1/2	0/0	1/2	3-2-5	4	1	2	0	0	3
JOHN BROWN	11/9												
GARDNER-WEBB	11/12												
KANSAS CITY	11/14												
vs. Oregon State	11/22												
vs. Pitt or Florida	11/24												
NICHOLLS	11/28												
NORTHWESTERN STATE	12/2												
SETON HALL	12/5												
vs. Michigan State	12/16												
vs. Duke	12/20												
MISSISSIPPI VALLEY	12/22												
CORNELL	1/2												
at Oklahoma State	1/6												
BYU	1/9												
CINCINNATI	1/13												
at Kansas State	1/16												
at Texas	1/20												
TCU	1/27												
at UCF	1/31												
IOWA STATE	2/3												
TEXAS TECH	2/6												
at Kansas	2/10												
OKLAHOMA	2/13												
at West Virginia	2/17												
at BYU	2/20												
HOUSTON	2/24												
at TCU	2/26												
KANSAS	3/2												
TEXAS	3/4												
at Texas Tech	3/9												



## 23 – JONATHAN **TCHAMWA TCHATCHOUA**

F • 6-8 • 250 • SR. • 2L **DOUALA, CAMEROON** (NBA GLOBAL ACADEMY - AUSTRALIA / UNLV)

## SEASON HIGHS

Points: 0 vs. Auburn (11/7/23)
FG: —
FGA: —
3FG: —
3FGA: —
FT:
FTA: —
Rebounds: 1 vs. Auburn (11/7/23)
Assists: 0 vs. Auburn (11/7/23)
Turnovers: 0 vs. Auburn (11/7/23)
Blocks: 0 vs. Auburn (11/7/23)
Steals: 0 vs. Auburn (11/7/23)
Minutes Played: 7 vs. Auburn (11/7/23)

## CAREER HIGHS

Points: - 21 at Kansas State (2/9/22)
FG: – 9 at Kansas State (2/9/22)
FGA: – 10, three times
<b>3FG:</b> – 2, three times
<b>3FGA:</b> – 5 vs. Oklahoma (2/8/23)
FT: – 9 vs. Colorado State (1/2/19)
FTA: - 10 vs. Colorado State (1/2/19)
Rebounds: - 13 vs. UAPB (12/4/21)
Assists: – 2, six times
Turnovers: – 4, four times
Blocks: – 4 at Oklahoma State (1/23/21)
Steals: – 2, 12 times
Minutes Played: - 40 vs. BYU (12/15/18)

## MISCELLA

	23-24	<b>BU CAREER</b>	BU RECORD	K
Double-Figure Points:	_	19	17-2	Т
Double-Figure Rebounds:	_	9	7-2	a
Double-Doubles:	_	4	3-1	
20+ Points:	_	1	1-0	
2+ Blocks:	_	5	5-0	
Led team in Points:	_	2	2-0	
Led team in Rebounds:	_	25	20-5	
Led team in Blocks:	_	16	13-3	
Led team in Bench Points:	_	21	17-4	

## TCHAMW

			100A, Jui	aciiaii																
				Field G	oals	3-Poir	F-Throws			Rebo	unds							Sco	ring	
SEASON	TEAM	GP-GS	MIN/AVG	FG-FGA	FG%	3FG-3FGA	3FG%	FT-FTA	FT%	OFF	DEF	тот	AVG	PF-FO	Α	то	BLK	STL	PTS	AVG
2018-19	UNLV	31-11	410/13.2	38-80	.475	0-3	.000	30-44	.682	57	50	107	3.5	68-0	6	25	21	7	106	3.4
2020-21	Baylor	29-0	556/19.2	76-132	.576	0-0	.000	34-44	.773	57	87	144	5.0	63-0	13	27	19	15	186	6.4
2021-22	Baylor	25-0	523/20.9	88-130	.677	6-13	.462	27-35	.771	54	116	170	6.8	57-2	17	29	9	17	209	8.4
2022-23	Baylor	12-0	222/18.5	22-46	.478	6-14	.429	11-13	.846	16	41	57	4.8	23-0	6	12	4	4	61	5.1
2023-24	Baylor	1-1	7/6.6	0-0	.000	0-0	.000	0-0	.000	1	0	1	1.0	1-0	0	0	0	0	0	0.0
TOTAL FO	R Baylor	67-1	1307/19.5	186-308	.604	12-27	.444	72-92	.783	128	244	372	5.6	144-2	36	68	32	36	456	6.8
тот	AL	98-12	1717/17.5	224-388	.577	12-30	.400	102-136	.750	185	294	479	4.9	212-2	42	93	53	43	562	5.7

## TCHAMWA TCHATCHOUA NOTEBOOK

- Sixth-year senior big man with tremendous athleticism, extremely coachable
- Made his career first start at Baylor against Auburn (11/7/23)
- Lost 20 pounds this offseason to improve mobility

2021-22 GAME-BY-GAME

OPPONENT

vs. Auburn

JOHN BROWN

KANSAS CITY

vs. Oregon State

vs. Pitt or Florida

NORTHWESTERN STATE

NICHOUS

SETON HALL

vs. Duke

CORNELL

CINCINNATI

at Texas TCU

at Kansas State

RYII

vs. Michigan State

MISSISSIPPI VALLEY

at Oklahoma State

GARDNER-WEBB

- Recorded his first double double in over a year with 11 points and 12 rebounds at Kansas State (2/21/23)
- Scored in double figures (11) for the first time since Feb. 9, 2022, against WVU (2/13/23).
- Made his return to the court 357 days after a devastating knee injury and scored 8 points on a career high two threes vs. Tech (2/4/23)
- Suffered season ending injury in win over Texas (2/12/22)
- Had a 4 1/2 hour surgery on 2/13 to repair multiple ligaments in left knee
- Had a second surgery to repair nerve damage in his knee on July 1st

DATE GS MIN

11/7

11/9

11/12

11/14

11/22

11/24

11/28

12/2

12/5

12/16

12/20

12/22

1/2

1/6

1/9

1/13

1/16 1/20

1/27

- Honored as 2022 Big 12 Defensive Player of the Year and named to Big 12 All Defensive Team
- · Coaches refer to him as "Everyday Jon," because they know he's going to be the same energy giving person every day
- Transferred to Baylor after playing one year at UNLV, sat out 2019-20 season and participated on BU practice squad
- Scored in double-figures off bench in 10 of final 20 games in 2021-22; did so in 7 of previous 65 collegiate games
- Has 19 career double-figure scoring games (18 at BU; Bears are 17-1), 11 career double-figure rebounding games (9 at BU)
- Had 11 points and 6 rebounds in 21 minutes of Final Four win vs. Houston (4/3/21), highest-scoring game since Dec. 29, 2020
- Played 31 games (11 starts) as freshman at UNLV, averaging 3.4 PPG, 3.5 RPG, 0.7 BPG in 13.3 MPG
- Recorded career first double double with 13 points and 12 rebounds in 16 minutes vs. Colorado State (1/2/19) while at UNLV

3FG

0/0

FT

0/0

OR-DR-TR

1-0-1

PF

1

A Т В S

0 0 0 0 PTS

0

Played 40 minutes in overtime win in first collegiate start vs. BYU (12/15/18) while at UNLV

7

Born in Cameroon, moved to Australia and played at NBA Global Academy for final two high school seasons

FG

0/0

homa (2/8/23) o State (1/2/1 ado State (1/2) . UAPB (12/4/ nes ur times homa State (1 es 40 vs. BYU (1 MEOUS	9) 2/19) 21) 1/23/21) 12/15/18)	BU CAREER BU R	a   	it UCF OWA ST TEXAS T It Kansa: DKLAHOI It West V It BYU HOUSTOI It TCU (ANSAS	ECH s MA Virginia N	1/2 1/3 2/3 2/6 2/11 2/1 2/1 2/2 2/2 2/2 2/2 2/2 2/2 3/2	1 0 3 7 0 4 6													
its:	-		LOOND	EXAS		3/4														
ounds:	_			nt Texas	Tech	3/9														
	_		3-1																	
	-		1-0 5-0																	
	_		2-0																	
-	_		0-5																	
lius.																				
nds: ::	_		3-3																	
nus: :: Points:	_ _	16 1	3-3 7-4																	
: Points:	_ IATCH	16 1	7-4											_						
: Points:	_ IATCH	16 1 21 1	7-4	oals	3-Poi	nt	F-Thro	ws		Rebo	unds							Scor	ring	
: Points:	GP-GS	16 1 21 1 IOUA, Jor	<sup>7-4</sup> nathan Field G		3-Poi 3FG-3FGA		-	-				AVG	PF-FO	Α	то	BLK	STL			
: Points: VA TCH		16 1 21 1 IOUA, Jor	<sup>7-4</sup> nathan Field G				-	-		DEF		-	<b>PF-FO</b> 68-0		<b>TO</b> 25	<b>BLK</b> 21	<b>STL</b> 7			
Points: VA TCH	GP-GS	16 1 21 1 IOUA, Jor MIN/AVG	<sup>7.4</sup> nathan Field G FG-FGA	FG%	3FG-3FGA	3FG%	FT-FTA	FT%	OFF	<b>DEF</b> 50	тот	3.5		6	25	21	-	PTS	AVG	
: Points: /A TCH TEAM UNLV	<b>GP-GS</b> 31-11	16 1 21 1 IOUA, Jor MIN/AVG 410/13.2	7-4 Tathan Field G FG-FGA 38-80	<b>FG%</b> .475	<b>3FG-3FGA</b> 0-3	<b>3FG%</b> .000	<b>FT-FTA</b> 30-44	<b>FT%</b> .682	<b>OFF</b> 57	<b>DEF</b> 50	<b>TOT</b> 107 144	3.5 5.0	68-0	6 13	25 27	21	7 15	<b>PTS</b> 106	<b>AVG</b> 3.4	
: Points: /A TCH TEAM UNLV Baylor	<b>GP-GS</b> 31-11 29-0	16 1 21 1 IOUA, Jor MIN/AVG 410/13.2 556/19.2	7-4 <b>Tathan</b> <b>Field G</b> <b>FG-FGA</b> 38-80 76-132	<b>FG%</b> .475 .576	<b>3FG-3FGA</b> 0-3 0-0	<b>3FG%</b> .000 .000	<b>FT-FTA</b> 30-44 34-44	<b>FT%</b> .682 .773	<b>OFF</b> 57 57	<b>DEF</b> 50 87	<b>TOT</b> 107 144	3.5 5.0 6.8	68-0 63-0	6 13 17	25 27	21 19	7 15 17	<b>PTS</b> 106 186	<b>AVG</b> 3.4 6.4	
r Points: VA TCH TEAM UNLV Baylor Baylor	<b>GP-GS</b> 31-11 29-0 25-0	16 1 21 1 IOUA, Jor MIN/AVG 410/13.2 556/19.2 523/20.9	7.4 Teld G Field G FG-FGA 38-80 76-132 88-130	<b>FG%</b> .475 .576 .677	<b>3FG-3FGA</b> 0-3 0-0 6-13	<b>3FG%</b> .000 .000 .462	<b>FT-FTA</b> 30-44 34-44 27-35	<b>FT%</b> .682 .773 .771	<b>OFF</b> 57 57 54	<b>DEF</b> 50 87 116	<b>TOT</b> 107 144 170	3.5 5.0 6.8 4.8	68-0 63-0 57-2	6 13 17	25 27 29	21 19 9	7 15 17	<b>PTS</b> 106 186 209	<b>AVG</b> 3.4 6.4 8.4	
Points: /A TCH TEAM UNLV Baylor Baylor Baylor Baylor Baylor	<b>GP-GS</b> 31-11 29-0 25-0 12-0	16 1 21 1 IOUA, Jor MIN/AVG 410/13.2 556/19.2 523/20.9 222/18.5	7.4 Tield G FG-FGA 38-80 76-132 88-130 22-46	<b>FG%</b> .475 .576 .677 .478	<b>3FG-3FGA</b> 0-3 0-0 6-13 6-14	3FG% .000 .000 .462 .429	<b>FT-FTA</b> 30-44 34-44 27-35 11-13	<b>FT%</b> .682 .773 .771 .846	<b>OFF</b> 57 54 16 1	<b>DEF</b> 50 87 116 41	<b>TOT</b> 107 144 170 57 1	3.5 5.0 6.8 4.8 1.0	68-0 63-0 57-2 23-0 1-0	6 13 17 6 0	25 27 29 12 0	21 19 9 4	7 15 17 4	<b>PTS</b> 106 186 209 61	AVG 3.4 6.4 8.4 5.1 0.0	
TEAM UNLV Baylor Baylor Baylor	GP-GS 31-11 29-0 25-0 12-0 1-1 67-1	16 1 21 1 IOUA, Jor MIN/AVG 410/13.2 556/19.2 523/20.9 222/18.5 7/6.6	7.4 Tield G FG-FGA 38-80 76-132 88-130 22-46 0-0 186-308	<b>FG%</b> .475 .576 .677 .478 .000 <b>.604</b>	<b>3FG-3FGA</b> 0-3 0-0 6-13 6-14 0-0	3FG% .000 .000 .462 .429 .000	<b>FT-FTA</b> 30-44 34-44 27-35 11-13 0-0	FT% .682 .773 .771 .846 .000 .783	<b>OFF</b> 57 54 16 1	<b>DEF</b> 50 87 116 41 0 <b>244</b>	<b>TOT</b> 107 144 170 57 1 <b>372</b>	3.5 5.0 6.8 4.8 1.0 <b>5.6</b>	68-0 63-0 57-2 23-0 1-0 <b>144-2</b>	6 13 17 6 0 <b>36</b>	25 27 29 12 0 <b>68</b>	21 19 9 4 0 <b>32</b>	7 15 17 4 0	PTS 106 186 209 61 0 <b>456</b>	AVG 3.4 6.4 8.4 5.1 0.0 6.8	

20



## 4 – JA'KOBE WALTER

G • 6-5 • 195 • FR. • HS **MCKINNEY, TEXAS** (LINK ACADEMY)

## SEASON/CAREER HIGHS

Points: 28 vs. Auburn (11/7/23)
FG: 7 vs. Auburn (11/7/23)
FGA: 13 vs. Auburn (11/7/23)
3FG: 4 vs. Auburn (11/7/23)
3FGA: 7 vs. Auburn (11/7/23)
FT: 10 vs. Auburn (11/7/23)
FTA: 10 vs. Auburn (11/7/23)
Rebounds: 6 vs. Auburn (11/7/23)
Assists: 0 vs. Auburn (11/7/23)
Turnovers: 2 vs. Auburn (11/7/23)
Blocks: 0 vs. Auburn (11/7/23)
Steals: 0 vs. Auburn (11/7/23)
Minutes Played: 33 vs. Auburn (11/7/23)

Led team in Rebounds:

Led team in Assists: Led team in Bench Points:

MISCELLANEUUS		
	2023-24	BU RECORD
Double-Figure Points:	1	1-0
20+ Points:	1	1-0
5+ Assists:	_	_
Led team in Points:	1	1-0

> \_ \_

## WALTER NOTEBOOK

- Highly-touted freshman from McKninney, Texas, by way of Link Academy in Branson, Mo.
- Sixth McDonald's All-American in program history
- Set a program record for the most points by a freshman in his debut with 28, and became just the 4th freshman in Big 12 with at least 28 points in his debut, and the only one to do it against a power-conference opponent (11/7/23)
- Went 10-for-10 from the free throw line, making him the ninth different player in program history to shoot 1.000 percent from the line [minimum 10 attempts] (11/7/23)
  - · Poured in 10 points of 4-of-6 shooting in 14 minutes for the West squad in the 2023 McDonald's All-American Game
  - Baylor's third-straight Preseason Big 12 Freshman of the Year, following Keyonte George (2022) and Kendall Brown (2021)
  - Preseason All-Big 12 Honorable Mention selection
  - Jerry West Award (Top Shooting Guard) Preseason Top-20 selection
  - ESPN's No. 17-rated player
  - Led McKinney to its first-ever state championship game, where he scored a team-high 23 points against Duncanville
- 2021-22 Texas Association of Basketball Coaches All-State Team and the 6A All-State Tournament Team
- Averaged 23.3 points and 7.6 rebounds en route to 5-6A Offensive Player of the Year honors

2023-24 GAME-	RV_C/	ME											
OPPONENT	DATE	GS	MIN	FG	3FG	FT	OR-DR-TR	PF	Α	T	В	S	PTS
vs. Auburn	11/7	*	33	7/13	4/6	10/10	3-3-6	2	0	2	0	0	28
JOHN BROWN	11/9												
GARDNER-WEBB	11/12												
KANSAS CITY	11/14												
vs. Oregon State	11/22												
vs. Pitt or Florida	11/24												
NICHOLLS	11/28												
NORTHWESTERN STATE	12/2												
SETON HALL	12/5												
vs. Michigan State	12/16												
vs. Duke	12/20												
MISSISSIPPI VALLEY	12/22												
CORNELL	1/2												
at Oklahoma State	1/6												
BYU	1/9												
CINCINNATI	1/13												
at Kansas State	1/16												
at Texas	1/20												
TCU	1/27												
at UCF	1/31												
IOWA STATE	2/3												
TEXAS TECH	2/6												
at Kansas	2/10												
OKLAHOMA	2/13												
at West Virginia	2/17												
at BYU	2/20												
HOUSTON	2/24												
at TCU	2/26												
KANSAS	3/2												
TEXAS	3/4												
at Texas Tech	3/9												

WALTE	R, Ja'k	obe																		
				Field G	ioals	3-Poii	nt	F-Th	rows	F	Rebo	unds	5						Sco	oring
SEASON	TEAM	GP-GS	MIN/AVG	FG-FGA	FG%	3FG-3FGA	3FG%	FT-FTA	FT%	OFF	DEF	тот	AVG	PF-FO	A	то	BLK	STL	PTS	AVG
2023-24	Baylor	1-1	33/33.4	7-13	.538	4-7	.571	10-10	1.000	3	3	6	6.0	2-0	0	2	0	0	28	28.0
тот	AL	1-1	33/33.4	7-13	.538	4-7	.571	10-10	1.000	3	3	6	6.0	2-0	0	2	0	0	28	28.0

## 2023-24 SEASON STATISTICS



## 2023-24 Baylor Men's Basketball Combined Team Statistics All games

## Page 1/1 as of Nov 08, 2023

Game Records					Score by Periods				
Record	Overall	Home	Away	Neutral	Team	1st	2nd	ОТ	тот
ALL GAMES	1-0	0-0	0-0	1-0		34	54	0	88
CONFERENCE	0-0	0-0	0-0	0-0	Baylor		-	0	
NON-CONFERENCE	1-0	0-0	0-0	1-0	Opponents	43	39	0	82

#### Team Box Score

No	Player				Tot	al	3-Poi	nt	F-Th	row		Rebo	ound	s								
NO.	Flayer	GP-GS	MIN	AVG	FG-FGA	FG%	3FG-3FGA	3FG%	FT-FTA	FT%	OFF	DEF	тот	AVG	PF	DQ	Α	то	BLK	STL	PTS	AVG
4	WALTER, Ja'Kobe	1-1	33:25	33.4	7-13	.538	4-7	.571	10-10	1.000	3	3	6	6.0	2	0	0	2	0	0	28	28.0
10	DENNIS, RayJ	1-1	28:51	28.9	6-10	.600	1-1	1.000	2-2	1.000	0	4	4	4.0	4	0	2	7	0	2	15	15.0
11	BRIDGES, Jalen	1-1	31:13	31.2	4-10	.400	2-6	.333	3-5	.600	1	7	8	8.0	1	0	2	0	1	2	13	13.0
21	MISSI, Yves	1-0	17:41	17.7	3-5	.600	0-0	.000	4-6	.667	0	0	0	0.0	4	0	0	1	2	2	10	10.0
13	LOVE, Langston	1-0	20:23	20.4	3-9	.333	2-4	.500	2-3	.667	1	1	2	2.0	1	0	1	0	0	1	10	10.0
2	NUNN, Jayden	1-1	28:58	29.0	1-8	.125	0-1	.000	5-6	.833	2	4	6	6.0	3	0	3	0	1	3	7	7.0
15	OJIANWUNA, Josh	1-0	15:46	15.8	1-2	.500	0-0	.000	1-2	.500	3	2	5	5.0	4	0	1	2	0	0	3	3.0
1	LITTLE, Miro	1-0	02:09	2.2	1-1	1.000	0-0	.000	0-0	.000	0	1	1	1.0	2	0	0	2	0	0	2	2.0
23	TCHAMWA TCHATCHOUA, Jonathan	1-1	06:33	6.6	0-0	.000	0-0	.000	0-0	.000	1	0	1	1.0	1	0	0	0	0	0	0	0.0
12	GRIMES, Dantwan	1-0	02:32	2.5	0-2	.000	0-0	.000	0-0	.000	1	0	1	1.0	0	0	0	0	0	0	0	0.0
33	LOHNER, Caleb	1-0	12:29	12.5	0-0	.000	0-0	.000	0-0	.000	1	1	2	2.0	0	0	1	0	0	0	0	0.0
Теа	im										1	1	2					1				
Tot	al	1	200		26-60	.433	9-19	.474	27-34	.794	14	24	38	38.0	22	0	10	15	4	10	88	88.0
Ор	ponents	1	200		28-63	.444	9-19	.474	17-25	.680	14	24	38	38.0	32	1	18	15	10	5	82	82.0

## **Team Statistics**

	BAYLOR	OPP
Scoring	88	82
Points per game	88.0	82.0
Scoring margin	+6.0	-
Field goals-att	26-60	28-63
Field goal pct	.433	.444
3 point fg-att	9-19	9-19
3-point FG pct	.474	.474
3-pt FG made per game	9.0	9.0
Free throws-att	27-34	17-25
Free throw pct	.794	.680
F-Throws made per game	27.0	17.0
Rebounds	38	38
Rebounds per game	38.0	38.0
Rebounding margin	0.0	-
Assists	10	18
Assists per game	10.0	18.0
Turnovers	15	15
Turnovers per game	15.0	15.0
Turnover margin	0.0	-
Assist/turnover ratio	0.7	1.2
Steals	10	5
Steals per game	10.0	5.0
Blocks	4	10
Blocks per game	4.0	10.0
Winning streak	1	-
Home win streak	0	-
Attendance	0	0
Home games-Avg/Game	0-0	0-0
Neutral site-Avg/Game	-	1-3028

## **Team Results**

11/07/2022	Date	Opponent		Score	Att.
11/07/2023 VS Auburn W 88-82	11/07/2023	vs Auburn	w	88-82	3028

## 2023-24 CATEGORY LEADERS



## 2023-24 Baylor Men's Basketball Category Leaders All games

## GAME 2 - JOHN BROWN

## Page 1/3 as of Nov 08, 2023

Poir	nts			
##	Player	G	Pts	Pts/G
4	Walter, Ja'Kobe	1	28	28.0
10	Dennis, RayJ	1	15	15.0
11	Bridges, Jalen	1	13	13.0
21	Missi, Yves	1	10	10.0
13	Love, Langston	1	10	10.0
2	Nunn, Jayden	1	7	7.0
15	Ojianwuna, Josh	1	3	3.0
1	Little, Miro	1	2	2.0

## **Field Goal Percentage**

##	Player	FG	Att	Pct
1	Little, Miro	1	1	1.000
10	Dennis, RayJ	6	10	.600
21	Missi, Yves	3	5	.600
4	Walter, Ja'Kobe	7	13	.538
15	Ojianwuna, Josh	1	2	.500
11	Bridges, Jalen	4	10	.400
13	Love, Langston	3	9	.333
2	Nunn, Jayden	1	8	.125

Sco	Scoring Average												
##	Player	G	Pts	Pts/G									
4	Walter, Ja'Kobe	1	28	28.0									
10	Dennis, RayJ	1	15	15.0									
11	Bridges, Jalen	1	13	13.0									
21	Missi, Yves	1	10	10.0									
13	Love, Langston	1	10	10.0									
2	Nunn, Jayden	1	7	7.0									
15	Ojianwuna, Josh	1	3	3.0									
1	Little, Miro	1	2	2.0									

## **Field Goal Attempts**

##	Player	G	Att	Att/G
4	Walter, Ja'Kobe	1	13	13.0
10	Dennis, RayJ	1	10	10.0
11	Bridges, Jalen	1	10	10.0
13	Love, Langston	1	9	9.0
2	Nunn, Jayden	1	8	8.0

## **Field Goals Made**

##	Player	G	Made	Made/G
4	Walter, Ja'Kobe	1	7	7.0
10	Dennis, RayJ	1	6	6.0
11	Bridges, Jalen	1	4	4.0
21	Missi, Yves	1	3	3.0
13	Love, Langston	1	3	3.0

## **3-Point FG Percentage**

##	Player	3FG	Att	Pct
10	Dennis, RayJ	1	1	1.000
4	Walter, Ja'Kobe	4	7	.571
13	Love, Langston	2	4	.500
11	Bridges, Jalen	2	6	.333

## **3-Point FG Attempts**

##	Player	G	Att	Att/G
4	Walter, Ja'Kobe	1	7	7.0
11	Bridges, Jalen	1	6	6.0
13	Love, Langston	1	4	4.0
10	Dennis, RayJ	1	1	1.0
2	Nunn, Jayden	1	1	1.0

## 3-Point FG Made

##	Player	G	Made	Made/G
4	Walter, Ja'Kobe	1	4	4.0
11	Bridges, Jalen	1	2	2.0
13	Love, Langston	1	2	2.0
10	Dennis, RayJ	1	1	1.0

## THE LAST TIME ...

THE LAS	T TIME	A BAYLOR	TEAM
---------	--------	----------	------

THE LAST TIME A BAYLOR TEAM Shot 65 pet from floor	
Shot 60 pct from floor	
Shot less than 30 pct from floor Shot 65 pct from 3FG	
Shot 65 pct from 3FG Shot 60 pct from 3FG	
Shot bo pet from 3rg Shot less than 15 pet from 3FG	
Shot less than 10 pct from 3FG	
Made 15 3-point field goals	
Failed to make a 3FG	
Shot 95 pct from FT line	
Shot 90 pct from FT line	
Shot less than 40 pct from FT line	
lad 60 Rebounds	60 vs. Huston-Tillotson (1/21/1
lad 55 Rebounds	
lad 50 Rebounds	53 vs. Mississippi Valley (11/7/2
lad 25 Offensive Rebounds	
lad 20 Offensive Rebounds	
lad 40 Defensive Rebounds	
lad 30 Assists	
lad 25 Assists	
lad 25 Turnovers	
lad 20 Turnovers lad fewer than 7 Turnovers	
lad fewer than 7 Turnovers lad fewer than 6 Turnovers	
lad fewer than 4 Turnovers	
lad 0 Live-Ball Turnovers	
lad 17 Steals	
lad 15 Steals	
lad 12 Blocked Shots	
lad 10 Blocked Shots	
lad no Blocked Shots	at No.5 Kansas (2/18/2
lad two 20-point scorersAdam Flagler (22	
lad two 25-point scorers Jo Lual-Acuil Jr. (31), N	
lad seven double-figure scorers	-
lad six double figure scorers	
lad all five starters score in double figures	
lad all five starters score 15+ points lad three reserves score in double figures	
lad no players score in double figures	
lad no starters score in double figures	
Had four players score 15+ points	
lad five players score 15+ points	
lad four players score 18+ points	vs. Savannah State (12/17/1
lad four players with 5+ assists	vs. Savannah State (12/17/1
Had two double-doublesAdam Flagler (21p/11	
lad two double-figure rebounders Jeremy Sochan (1	
Scored 50-plus points in first half	
Scored 50-plus points in first half on road	
Scored 50-plus points in second half	
Scored 50-plus points in both halves	
Scored 60-plus points in first half Scored 60-plus points in second half	
Scored fewer than 20 points in 1st half	
Scoreu lewer tildii 20 points in 1St lidii	
Scored fewer than 20 noints in 2nd half	
.ed wire-to-wire	vs. Oklahoma State (2/27/2
ed wire-to-wire Came back from a 20-point deficitvs. North Card	vs. Oklahoma State (2/27/2) olina, trailed 67-42, forced OT at 80-80 (3/19/2)
Led wire-to-wire Came back from a 20-point deficit	vs. Oklahoma State (2/27/2: olina, trailed 67-42, forced OT at 80-80 (3/19/2: s. Louisville, trailed 32-10, won 66-63 (11/25/1
ed wire to wire Came back from a 20-point deficit	vs. Oklahoma State (2/27/2: olina, trailed 67-42, forced OT at 80-80 (3/19/2: s. Louisville, trailed 32-10, won 66-63 (11/25/1) vs. Texas, trailed 55-36, won 84-83 (2/27/1)
ed wire to wire Came back from a 20-point deficitvs. North Carr Dvercame a 20-point deficit to winvs Dvercame a 15-pt deficit with less than 10 min left to win Dvercame a 15-point deficit to winvs	vs. Oklahoma State (2/27/2: olina, trailed 67-42, forced OT at 80-80 (3/19/2: s. Louisville, trailed 32-10, won 66-63 (11/25/1) vs. Texas, trailed 55-36, won 84-83 (2/27/1 s. Iowa State, trailed 32-15, won 77-72 (2/23/2
ed wire-to-wire Came back from a 20-point deficit	vs. Oklahoma State (2/27/2: olina, trailed 67-42, forced OT at 80-80 (3/19/2: s. Louisville, trailed 32-10, won 66-63 (11/25/1) 
ed wire-to-wire	vs. Oklahoma State (2/27/2: olina, trailed 67-42, forced OT at 80-80 (3/19/2: s. Louisville, trailed 32-10, won 66-63 (11/25/1) vs. Texas, trailed 55-36, won 84-83 (2/27/1 vs. Texas, trailed 32-15, won 77-72 (2/23/2 s. Louisville, trailed 39-24, won 66-63 (11/25/1) s. Texas, trailed 40-29, won 84-83 (2/27/1) vs. Texas, trailed 41-31, won 81-77 (1/31/2)
ed wire-to-wire Came back from a 20-point deficitvs. North Caro Dvercame a 20-point deficit to winvs. Dvercame a 15-pt deficit with less than 10 min left to winvs Dvercame a 15-point deficit to winvs Dvercame a 10-point halftime deficit to winvs Dvercame a 10-point 2nd half deficit to win at home Dvercame a 10-point 2nd half deficit to win on the road	vs. Oklahoma State (2/27/2: olina, trailed 67-42, forced OT at 80-80 (3/19/2: s. Louisville, trailed 32-10, won 66-63 (11/25/1) 
Scored fewer than 20 points in 2nd halfvs. Led wire-to-wirevs. Dame back from a 20-point deficitvs. North Card Dvercame a 15-pt deficit with less than 10 min left to winvs Dvercame a 15-point deficit to winvs Dvercame a 15-point halftime deficit to winvs Dvercame a 10-point halftime deficit to winvs Dvercame a 10-point 2nd half deficit to win at home Dvercame a 10-point 2nd half deficit to win on the road Non an 0T game	
Led wire-to-wire	vs. Oklahoma State (2/27/2: olina, trailed 67-42, forced OT at 80-80 (3/19)2: s. Louisville, trailed 32-10, won 66-63 (11/25/1) vs. Texas, trailed 55-36, won 84-83 (2/27)1 blowa State, trailed 39-24, won 66-63 (11/25/1) vs. Texas, trailed 40-29, won 84-83 (2/27/1) s. WVU, trailed 41-31, won 81-77 (1/31)2; s. WU, trailed 41-31, won 81-77 (1/31)2; 
Led wire-to-wire	

## THE LAST TIME AN OPPOSING PLAYER

Scored 35 Points	Brandon Clarke (36) vs. Gonzaga (3/23/19)
Scored 30 Points	Ryan Nembhard (30) vs. Creighton (3/19/23)
Had 20 Rebounds	Jamahl Mosley (20) vs. Colorado [Kansas City] (3/8/01)
Had 15 Rebounds	Armando Bacott (16) vs. North Carolina (3/19/22)
Had 10 Assists	Marquis Nowell (14) vs. K-State (1/7/23)
Had 8 Turnovers	Trae Young (8) vs. Oklahoma (2/27/18)
Had 7 Turnovers	Jordan Goldwire (7) at Oklahoma (1/22/22)
Had 8 Blocked Shots	Sagaba Konate (9) vs. West Virginia (2/20/18)
Had 7 Blocked Shots	doka Azubuike (7) at Kansas (1/11/20)
Had 5 Steals	
Had 6 Steals	Jevon Carter (6) vs. West Virginia (3/9/18)

## THE LAST TIME A BAYLOR PLAYER...

THE LAST TIME A DATEON FLATEN	
Recorded a Triple-Double (Pts/Reb/Ast)	Kenny Chery (20/10/12) vs. Kansas State (2/15/14)
	Ekpe Udoh (18/17/10) vs. Morgan State (1/6/10)
Recorded a Double-Double Before Halftime	King McClure (12p/10r) vs. George Mason (11/24/18)
Scored 40 Points	Makai Mason (40) vs. TCU (2/2/19)
	LJ Cryer (30) vs. Creighton (3/19/23)
Scored 30 Points in a Road Game	Keyonte George (32) at WVU (1/11/23)
Scored 20 Points in a 1st Half	King McClure (20) at Oklahoma State (1/14/19)
Scored 20 Points in a 2nd Half	Adam Flagler (20) at TCU (2/11/23)
Scored 30 Points off the Bench	Nuni Omot (30) at Kansas State (3/3/18)
Scored 25 Points off the Bench	Terry Maston (26) vs. Mississippi State (3/18/18)
Scored 20 Points off the Bench	Adam Flagler (22) vs. Iowa State (2/23/21)
	LJ Cryer (5-7) vs. Kansas (1/23/23)
	King McClure (6-7) 1st half at Oklahoma State (1/14/19)
Made 5+ 3-pointers in a 2nd Half	LJ Cryer (5-7) vs. WVU (1/13/23)
Made 7+ 3-pointers in a 2nd Half	MaCio Teague (7-8) vs. Texas Tech (3/7/21)
Had 20 Rebounds	Jo Lual-Acuil Jr. (20) vs. Savannah State (12/17/17)
	Mark Vital (15) vs. Oklahoma State (3/12/21)
Had 8+ Offensive Rebounds	Mark Vital (8) vs. Gonzaga (4/5/21)
Had 9+ Offensive Rebounds	Mark Vital (9) at Arizona (12/15/18)
Had 12 Rebounds in a Half	Johnathan Motley (14 in 2nd half) vs. Texas (1/17/17)
Had 10 Rebounds in a Half	Mark Vital (11 in 2nd half) vs. Oklahoma State (3/12/21)
Had 13+ Assists	Jared Butler (13) at Kansas State (12/19/20)
Had 12+ Assists	Dale Bonner (12) vs. McNeese (11/23/22)
Had 11+ Assists	Dale Bonner (12) vs. McNeese (11/23/22)
Had 10+ Assists and 0 Turnovers Adam F	lagler (11 AST/0 TO) vs. Northwestern State (12/28/21)
Had 6 Blocked Shots	Freddie Gillespie (6) vs. TCU (2/1/20)
Had 7 Blocked Shots	Jo Lual-Acuil Jr. (7) vs. Oklahoma (2/21/17)
Had 5 Steals	Dale Bonner (6) vs. Northern Colorado (11/14/22)
	Lester Medford (7) vs. Savannah State (11/23/15)
	Adam Flagler (41) vs. North Carolina (3/19/22)
	al-Acuil Jr. (48) & Manu Lecomte (46) at Texas (2/12/18)
	nes Akinjo (2FG) at Oklahoma State, 66-64 <i>OT</i> (2/21/22)
	Jo Lual-Acuil Jr. (Dunk) at Texas, 74-73 207 (2/12/18)
	Lester Medford (3FG) at Texas Tech, 63-60 (1/16/16)
Made a Game-Winning FT in Final 10 Seconds	Mario Kegler vs. Texas, 84-83 <i>0T</i> (2/29/19)

## THE LAST TIME A BAYLOR OPPONENT...

Scored 100 Points	102 at Kansas (1/2/16)
Scored 90 Points	
Scored Fewer than 50 Points at Home	
Scored Fewer than 50 Points on the Road	
Scored Fewer than 40 Points	
Shot 65 pct from floor	
Shot 60 pct from floor	
Shot less than 25 pct from floor	
Shot 55 pct from 3FG	
Shot less than 15 pct from 3FG	
Made 15 3-point field goals	
Shot 95 pct from FT line (min. 10 FTs)	
Shot less than 40 pct from FT line	
Had 50 Rebounds	
Had fewer than 20 Rebounds	
Had 20 Offensive Rebounds	
Had 25 Assists	
Had 25 Turnovers	
Had fewer than 5 Turnovers	4 at Kansas (2/18/23)
Had 13 Steals	
Had O Steals	vs. Wisconsin (3/21/21)
Had 12+ Blocked Shots	
Had 10+ Blocked Shots	
Had no Blocked Shots	
Had two 20-point scorers Gradey Dick	
Had three 20-point scorers Abdel Nader (26), Georges Niang (2	24), Monte Morris (20) vs. Iowa State (2/16/16)
Had five double-figure scorers	
Had four 15+ point scorers	
Had no double-figure scorers	
Had two double-figure rebounders David McCormack (1	3), Christian Braun (10) vs. Kansas (2/26/22)
Scored 50-plus points in 1st half	
Scored 50-plus points in 2nd half	
Scored 20 points or fewer in 1st half at home	
Scored 20 points or fewer in 1st half on road	
Scored 20 points or fewer in 2nd half	
Failed to make a 3FG	

## 2023-24 INDIVIDUAL SUPERLATIVES

88 vs. Auburn (11/7)         88 vs. Auburn (11/7)         Points Scored         82 vs. Auburn (11/7)         8           34 vs. Auburn (11/7)         34 vs. Auburn (11/7)         Points, 1st Half         43 vs. Auburn (11/7)         4	
15, Ray Dennis vs, Auburn (117)         16, Johni Broome vs, Auburn (117)           13, Jalen Bridges (117)         13, Denver Jones vs, Auburn (117)           10, Vress Missi (117)         13, Denver Jones vs, Auburn (117)           11, Jarkobe Walter vs, Auburn (117)         6, Aden Holloway vs, Auburn (117)           15, Katempted         13, Jarkobe Walter vs, Auburn (117)           10, Vress Missi (117)         15, Aden Holloway vs, Auburn (117)           11, Jarkobe Walter vs, Auburn (117)         10, Johni Broome vs, Auburn (117)           10, Jarkobe Walter vs, Auburn (117)         10, Johni Broome vs, Auburn (117)           10, Jarkobe Walter vs, Auburn (117)         10, Denver Jones vs, Auburn (117)           10, Jarkobe Walter vs, Auburn (117)         4, Aden Holloway vs, Auburn (117)           2, Bagit C13, Jarkobe Walter vs, Auburn (117)         3, Denver Jones vs, Auburn (117)           2, Jahen Bridges         2, Johni Broome vs, Auburn (117)           3-Point FGs Attempted         7, JarKobe Walter vs, Auburn (117)         8, Aden Holloway vs, Auburn (117)           2, Jahen Bridges         2, Johni Broome vs, Auburn (117)         9, Denver Jones vs, Auburn (117)           3-Point FGs Attempted         10, Jarkobe Walter vs, Auburn (117)         6, Denver Jones vs, Auburn (117)           3-Point FGs Attempted         10, Jarkobe Walter vs, Auburn (117)         6, Denver Jones vs, Auburn (117) <t< td=""><td></td></t<>	
13. Jalen Bridges (11/7)         13. Denver Jones vs. Auburn (11/7)           10. Yves Missi (11/7)         6. Aden Holloway vs. Auburn (11/7)           Field Goals Made         7. Jar Kohe Walter vs. Auburn (11/7)         6. Aden Holloway vs. Auburn (11/7)           Field Goals Made         7. Jar Kohe Walter vs. Auburn (11/7)         15. Aden Holloway vs. Auburn (11/7)           Field Goals Made         7. Jar Kohe Walter vs. Auburn (11/7)         10. Johni Broome vs. Auburn (11/7)           10. Bay Dennis vs. Auburn (11/7)         10. Johni Broome vs. Auburn (11/7)         10. Denver Jones vs. Auburn (11/7)           Highest FG % (min 5 made)         .600 (6-10), Ray J Dennis vs. Auburn (11/7)         .400 (6-15), Aden Holloway vs. Auburn (11/7)           -3-Point FGs Made         4. Jar Kohe Walter vs. Auburn (11/7)         .400 (6-15), Aden Holloway vs. Auburn (11/7)           -2. Jangston Love vs. Auburn (11/7)         3. Denver Jones vs. Auburn (11/7)         .2. Johni Broome           -3.Point FGs Attempted         7. Jar Kohe Walter vs. Auburn (11/7)         .600 (3-15) Denver Jones vs. Auburn (11/7)           -2. Jangston Love vs. Auburn (11/7)         .600 (3-15) Denver Jones vs. Auburn (11/7)         .600 (3-10) Denver Jones vs. Auburn (11/7)           -7. Jar Kohe Walter vs. Auburn (11/7)         .600 (3-10) Denver Jones vs. Auburn (11/7)         .600 (6-10) Johni Broome vs. Auburn (11/7)           -7. Jar Kohe Walter vs. Auburn (11/7)         .600 (6-10) Johni Broom	
10, Langston Love (11/7)           10, Yves Missi (11/7)           Field Goals Made         7, J4 Kobe Walter vs. Auburn (11/7)         6, Aden Holloway vs. Auburn (11/7)           Field Goals Made         7, J4 Kobe Walter vs. Auburn (11/7)         15, Aden Holloway vs. Auburn (11/7)           FGS Attempted         13 Ja Kobe Walter vs. Auburn (11/7)         10, Johni Broome vs. Auburn (11/7)           10 Jalen Bridges vs. Auburn (11/7)         10, Denver Jones vs. Auburn (11/7)         400 (6-10), Ray J Denvis vs. Auburn (11/7)           3-Point FGs Made         4, Ja Kobe Walter vs. Auburn (11/7)         400 (6-51), Aden Holloway vs. Auburn (11/7)           2, Langston Love vs. Auburn (11/7)         3, Denver Jones vs. Auburn (11/7)         2, Johni Broome vs. Auburn (11/7)           3-Point FGs Made         4, Ja Kobe Walter vs. Auburn (11/7)         8, Aden Holloway vs. Auburn (11/7)           2, Jalen Bridges         2, Johni Broome vs. Auburn (11/7)         2, Johni Broome vs. Auburn (11/7)           3-Point FGs Attempted         7, Ja Kobe Walter vs. Auburn (11/7)         600 (3-5) Denver Jones vs. Auburn (11/7)           5-Point FGs (min 2 att)         5.71 (4-7), Ja Kobe Walter vs. Auburn (11/7)         600 (3-5) Denver Jones vs. Auburn (11/7)           Free Throws Made         10, Ja Kobe Walter vs. Auburn (11/7)         6.00 (6-10) Johni Broome vs. Auburn (11/7)           Free Throws Made         1, Jakohe Walter vs. Auburn (11/7)	
10, Yves Missi (11/7)           Field Goals Made         7, Ja' Kobe Walter vs. Auburn (11/7)         6, Aden Holloway vs. Auburn (11/7)           FGS Attempted         13, Ja'Kobe Walter vs. Auburn (11/7)         10, Johni Broome vs. Auburn (11/7)           FGS Attempted         13, Ja'Kobe Walter vs. Auburn (11/7)         10, Johni Broome vs. Auburn (11/7)           10 Ray Dennis vs. Auburn (11/7)         10, Johni Broome vs. Auburn (11/7)         10, Johni Broome vs. Auburn (11/7)           Highest FG % (min 5 made)         660 (6-10), Ray J Bennis vs. Auburn (11/7)         .400 (6-15), Aden Holloway vs. Auburn (11/7)           .538 (7-13), Ja Kobe Walter vs. Auburn (11/7)         .400 (6-15), Aden Holloway vs. Auburn (11/7)         .200 (2-15), Aden Holloway vs. Auburn (11/7)           .2 Johni FGs Made         4, Ja'Kobe Walter vs. Auburn (11/7)         3, Denni Broome vs. Auburn (11/7)         .200 (2-13), Johni Broome vs. Auburn (11/7)           .2 Joint FGs Attempted         7, Ja'Kobe Walter vs. Auburn (11/7)         .607 (2-3), Johni Broome vs. Auburn (11/7)           .3 Point FGs Made         10, Ja'Kobe Walter vs. Auburn (11/7)         .600 (3-5) Denver Jones vs. Auburn (11/7)           .5 Old 2-4), Langston Love vs. Auburn (11/7)         .600 (6-10) Johni Broome vs. Auburn (11/7)           .5 Old 2-4), Langston Love vs. Auburn (11/7)         .600 (6-10) Johni Broome vs. Auburn (11/7)           .6 Johni Broome vs. Auburn (11/7)         .600 (6-10) Johni Broome vs. Auburn (11/7	
Field Goals Made       7, Ja'Kobe Walter vs. Auburn (11/7)       6, Aden Holloway vs. Auburn (11/7)         FGS Attempted       13 Ja'Kobe Walter vs. Auburn (11/7)       15, Aden Holloway vs. Auburn (11/7)         FGS Attempted       13 Ja'Kobe Walter vs. Auburn (11/7)       10, Johni Broome vs. Auburn (11/7)         Highest FG % (min 5 made)       600 (6-10), RayJ Dennis vs. Auburn (11/7)       400 (6-15), Aden Holloway vs. Auburn (11/7)         3.Point FGs Made       4, Ja'Kobe Walter vs. Auburn (11/7)       400 (6-15), Aden Holloway vs. Auburn (11/7)         3.Point FGs Made       4, Ja'Kobe Walter vs. Auburn (11/7)       3, Denver Jones vs. Auburn (11/7)         2.Johni Broome vs.       2, Johni Broome vs. Auburn (11/7)       3, Denver Jones vs. Auburn (11/7)         2.Johni Broome vs.       7, Ja'Kobe Walter vs. Auburn (11/7)       8, Aden Holloway vs. Auburn (11/7)         3.Point FG % (min 2 att)       571 (4-7), Ja Kobe Walter vs. Auburn (11/7)       867 (2-3) Johni Broome vs. Auburn (11/7)         Free Throws Mater       10, Ja'Kobe Walter vs. Auburn (11/7)       800 (3-5) Denver Jones vs. Auburn (11/7)         Free Throws Attempted       10, Ja'Kobe Walter vs. Auburn (11/7)       800 (6-10) Johni Broome vs. Auburn (11/7)         Free Throws Attempted       10, Ja'Kobe Walter vs. Auburn (11/7)       800 (6-10) Johni Broome vs. Auburn (11/7)         Free Throws Attempted       10, Ja'Kobe Walter vs. Auburn (11/7)       800 (6-10) Johni B	
6, RayJ Dennis vs. Auburn (11/7)         15, Aden Holloway vs. Auburn (11/7)           FGs Attempted         13 Ja'kobe Walter vs. Auburn (11/7)         10, Johni Broome vs. Auburn (11/7)           10 Jalen Bridges vs. Auburn (11/7)         10, Denver Jones vs. Auburn (11/7)         10, Denver Jones vs. Auburn (11/7)           Highest FG* (min 5 made)         .600 (6-10), RayJ Dennis vs. Auburn (11/7)         .400 (6-15), Aden Holloway vs. Auburn (11/7)           3-Point FGs Made         4, Ja'Kobe Walter vs. Auburn (11/7)         4, Aden Holloway vs. Auburn (11/7)           2, Jalen Bridges         2, Johni Broome         3. Denver Jones vs. Auburn (11/7)           3-Point FGs Attempted         7, Ja'Kobe Walter vs. Auburn (11/7)         8, Aden Holloway vs. Auburn (11/7)           3-Point FGs Attempted         7, Ja'Kobe Walter vs. Auburn (11/7)         .600 (3-5) Denver Jones vs. Auburn (11/7)           3-Point FGs (Xiii 2 att)         .571 (4-7), Ja'Kobe Walter vs. Auburn (11/7)         .600 (3-5) Denver Jones vs. Auburn (11/7)           3-Point FGs (Xiii 2 att)         .571 (4-7), Ja'Kobe Walter vs. Auburn (11/7)         .600 (3-5) Denver Jones vs. Auburn (11/7)           3-Point FGs (Xiii 2 att)         .571 (4-7), Ja'Kobe Walter vs. Auburn (11/7)         .600 (6-10) Johni Broome vs. Auburn (11/7)           5.00 (2-4), Langston Love vs. Auburn (11/7)         .600 (6-10) Johni Broome vs. Auburn (11/7)         .800 (6-10) Johni Broome vs. Auburn (11/7)           Free Throw %	
FGs Attempted       13 Ja'Kobe Walter vs. Auburn (11/7)       15, Aden Holloway vs. Auburn (11/7)         10 Bayd Danis vs. Auburn (11/7)       10, Johni Broome vs. Auburn (11/7)         Highest FG % (min 5 made)       .600 (6-10), Ray J Dennis vs. Auburn (11/7)	
FGs Attempted       13 Ja'Kobe Walter vs. Auburn (11/7)       15, Aden Holloway vs. Auburn (11/7)         10 Bayd Danis vs. Auburn (11/7)       10, Johni Broome vs. Auburn (11/7)         Highest FG % (min 5 made)       .600 (6-10), Ray J Dennis vs. Auburn (11/7)	
10. Jalen Bridges vs. Auburn (11/7)         10, Johni Broome vs. Auburn (11/7)           Highest FG % (min 5 made)         6.00 (6-10), Ray J Dennis vs. Auburn (11/7)         4.00 (6-15), Aden Holloway vs. Auburn (11/7)           3-Point FGs Made         4, Ja'Kobe Walter vs. Auburn (11/7)         4.00 (6-15), Aden Holloway vs. Auburn (11/7)           3-Point FGs Made         4, Ja'Kobe Walter vs. Auburn (11/7)         3, Denver Jones vs. Auburn (11/7)           2, Jangston Love vs. Auburn (11/7)         3, Denver Jones vs. Auburn (11/7)         3, Denver Jones vs. Auburn (11/7)           3-Point FGs M tempted         7, Ja'Kobe Walter vs. Auburn (11/7)         8, Aden Holloway vs. Auburn (11/7)           3-Point FGs (min 2 att)         5.71 (4.7), Ja'Kobe Walter vs. Auburn (11/7)         6.60 (3.5) Denver Jones vs. Auburn (11/7)           5.00 (2-4), Langston Love vs. Auburn (11/7)         6.0 Johni Broome vs. Auburn (11/7)         6.0 Johni Broome vs. Auburn (11/7)           Free Throws Made         10, Ja'Kobe Walter vs. Auburn (11/7)         10, Johni Broome vs. Auburn (11/7)           Free Throw's (min 5 made)         10, Ja'Kobe Walter vs. Auburn (11/7)         0.00 (10-10), Ja'Kobe Walter vs. Auburn (11/7)           Free Throw's Mate         10, Ja'Kobe Walter vs. Auburn (11/7)         6. Johni Broome vs. Auburn (11/7)           Free Throw's (min 5 made)         3, Josh Ojanvuna vs. Auburn (11/7)         6. Johni Broome vs. Auburn (11/7)           Free Throw's (min 5 made)	
10 Ray J Demis vs. Auburn (11/7)         10, Denver Jones vs. Auburn (11/7)           Highest FG % (min 5 made)         .600 (6-10), Ray J Demis vs. Auburn (11/7)         .400 (6-15), Aden Holloway vs. Auburn (11/7)           3-Point FGs Made         4, Jar Kobe Walter vs. Auburn (11/7)         4, Aden Holloway vs. Auburn (11/7)           3-Point FGs Made         4, Jar Kobe Walter vs. Auburn (11/7)         4, Aden Holloway vs. Auburn (11/7)           2, Jalen Bridges         2, Johni Broome         2, Johni Broome           3-Point FGs Mater vs. Auburn (11/7)         8, Aden Holloway vs. Auburn (11/7)           3-Point FGs (min 2 att)         .571 (4-7), Jar Kobe Walter vs. Auburn (11/7)         .667 (2-3) Johni Broome vs. Auburn (11/7)           3-Point FG % (min 5 made)         10, Jar Kobe Walter vs. Auburn (11/7)         .600 (3-5) Denver Jones vs. Auburn (11/7)           501 (2-4), Langston Love vs. Auburn (11/7)         .600 (3-5) Denver Jones vs. Auburn (11/7)         .600 (3-5) Denver Jones vs. Auburn (11/7)           Free Throws Made         10, Jar Kobe Walter vs. Auburn (11/7)         .600 (6-10) Johni Broome vs. Auburn (11/7)           Free Throws 6 (min 5 made)         1.000 (10-10), Jar Kobe Walter vs. Auburn (11/7)         .600 (6-10) Johni Broome vs. Auburn (11/7)           Free Throws 6 (min 5 made)         1.000 (10-10), Jar Kobe Walter vs. Auburn (11/7)         .6 Johni Broome vs. Auburn (11/7)           Defensive Rebounds         3, Josh Dijanwuna vs. Auburn	
Highest FG % (min 5 made)       .600 (6-10), RayJ Dennis vs. Auburn (11/7)       .400 (6-15), Aden Holloway vs. Auburn (11/7)         3-Point FGs Made       4, Ja'Kobe Walter vs. Auburn (11/7)       4, Aden Holloway vs. Auburn (11/7)         3-Point FGs Made       4, Ja'Kobe Walter vs. Auburn (11/7)       3, Denver Jones vs. Auburn (11/7)         2, Langston Love vs. Auburn (11/7)       3, Denver Jones vs. Auburn (11/7)         3-Point FGs M(min 2 att)       .571 (4-7), Ja'Kobe Walter vs. Auburn (11/7)         .600 (2-4), Langston Love vs. Auburn (11/7)       .667 (2-3) Johni Broome vs. Auburn (11/7)         .500 (2-4), Langston Love vs. Auburn (11/7)       .660 (3-5) Denver Jones vs. Auburn (11/7)         .500 (2-4), Langston Love vs. Auburn (11/7)       .600 (3-5) Denver Jones vs. Auburn (11/7)         Free Throws Made       10, Ja'Kobe Walter vs. Auburn (11/7)       .600 (6-10) Johni Broome vs. Auburn (11/7)         Free Throws Made       10, Ja'Kobe Walter vs. Auburn (11/7)       .600 (6-10) Johni Broome vs. Auburn (11/7)         Free Throws Made       3, Jayden Nunn vs. Auburn (11/7)       .600 (6-10) Johni Broome vs. Auburn (11/7)         .610 figanwuna vs. Auburn (11/7)       .600 IG-10) Johni Broome vs. Auburn (11/7)       .600 IG-10) Johni Broome vs. Auburn (11/7)         .7 Jalen Bridges vs. Auburn (11/7)       .610 Johni Broome vs. Auburn (11/7)       .640 Holloway vs. Auburn (11/7)         .7 Jalen Bridges vs. Auburn (11/7)       .610 Johni Br	
.538 (7-13), Ja'Kobe Walter vs. Auburn (11/7)         4, Aden Holloway vs. Auburn (11/7)           3-Point FGs Made         4, Ja'Kobe Walter vs. Auburn (11/7)         3, Denver Jones vs. Auburn (11/7)           2, Langston Love vs. Auburn (11/7)         3, Denver Jones vs. Auburn (11/7)         3, Denver Jones vs. Auburn (11/7)           3-Point FGs Attempted         7, Ja'Kobe Walter vs. Auburn (11/7)         8, Aden Holloway vs. Auburn (11/7)           3-Point FG % (min 2 att)         .571 (4-7), Ja'Kobe Walter vs. Auburn (11/7)         .667 (2-3) Johni Broome vs. Auburn (11/7)           5-00 (2-4), Langston Love vs. Auburn (11/7)         .600 (3-5) Denver Jones vs. Auburn (11/7)         .600 (3-5) Denver Jones vs. Auburn (11/7)           Free Throws Made         10, Ja'Kobe Walter vs. Auburn (11/7)         6, Johni Broome vs. Auburn (11/7)           Free Throws Made         10, Ja'Kobe Walter vs. Auburn (11/7)         .600 (6-10) Johni Broome vs. Auburn (11/7)           Befensive Rebounds         3, Josh Ojiamvuna vs. Auburn (11/7)         .600 (6-10) Johni Broome vs. Auburn (11/7)           Befensive Rebounds         3, Josh Ojiamvuna vs. Auburn (11/7)         .5. Johni Broome vs. Auburn (11/7)           Gefensive Rebounds         8, Jalen Bridges vs. Auburn (11/7)         .6. Johni Broome vs. Auburn (11/7)           Gefensive Rebounds         8, Jalen Bridges vs. Auburn (11/7)         .6. Johni Broome vs. Auburn (11/7)           Total Rebounds         8, Jalen Brid	
3-Point FGs Made       4, Ja'Kobe Walter vs. Auburn (11/7)       4, Aden Holloway vs. Auburn (11/7)         2, Langston Love vs. Auburn (11/7)       3, Denver Jones vs. Auburn (11/7)         2, Jalen Bridges       2, Johni Broome         3-Point FGs Attempted       7, Ja'Kobe Walter vs. Auburn (11/7)         8, Aden Holloway vs. Auburn (11/7)       8, Aden Holloway vs. Auburn (11/7)         3-Point FGs (min 2 att)       .571 (4-7), Ja'Kobe Walter vs. Auburn (11/7)         .500 (2-4), Langston Love vs. Auburn (11/7)       .600 (3-5) Denver Jones vs. Auburn (11/7)         .500 (2-4), Langston Love vs. Auburn (11/7)       .600 (3-5) Denver Jones vs. Auburn (11/7)         Free Throws Made       10, Ja'Kobe Walter vs. Auburn (11/7)       .600 (6-10) Johni Broome vs. Auburn (11/7)         Free Throws Micm 5 made)       1.000 (10-10), Ja'Kobe Walter vs. Auburn (11/7)       .600 (6-10) Johni Broome vs. Auburn (11/7)         .601 Gene Vs. Auburn 411/7)       .5 Johni Broome vs. Auburn (11/7)       .600 (6-10) Johni Broome vs. Auburn (11/7)         .7 Ja'Kobe Walter vs. Auburn (11/7)       .6 Johni Broome vs. Auburn (11/7)       .7 Ja'Kobe Walter vs. Auburn (11/7)         .7 Ja'Kobe Walter vs. Auburn (11/7)       .6 Johni Broome vs. Auburn (11/7)       .7 Jalen Bridges vs. Auburn (11/7)         .7 Jalen Bridges vs. Auburn (11/7)       .6 Johni Broome vs. Auburn (11/7)       .7 Jalen Bridges vs. Auburn (11/7)         .6 Jayden Nunn vs. Auburn (11/7)	
2, Langston Love vs. Auburn (11/7)       3, Denver Jones vs. Auburn (11/7)         2, Jalen Bridges       2, Johni Broome         3-Point FGs Attempted       7, Ja'Kobe Walter vs. Auburn (11/7)         8, Aden Holloway vs. Auburn (11/7)       667 (2.3) Johni Broome vs. Auburn (11/7)         .500 (2-4), Langston Love vs. Auburn (11/7)       667 (2.3) Johni Broome vs. Auburn (11/7)         .500 (2-4), Langston Love vs. Auburn (11/7)       600 (3-5) Denver Jones vs. Auburn (11/7)         Free Throws Made       10, Ja'Kobe Walter vs. Auburn (11/7)       600 (6-10) Johni Broome vs. Auburn (11/7)         Free Throws Attempted       10, Ja'Kobe Walter vs. Auburn (11/7)       .600 (6-10) Johni Broome vs. Auburn (11/7)         .835 (5-6), Jayden Nunn vs. Auburn (11/7)       .600 (6-10) Johni Broome vs. Auburn (11/7)       .833 (5-6), Jayden Nunn vs. Auburn (11/7)         .835 (5-6), Jayden Nunn vs. Auburn (11/7)       5, Johni Broome vs. Auburn (11/7)       .833 (5-6), Jayden Nunn vs. Auburn (11/7)         Defensive Rebounds       3, Josh Ojianwuna vs. Auburn (11/7)       6, Johni Broome vs. Auburn (11/7)         .846 Habidey vs. Auburn (11/7)       6, Johni Broome vs. Auburn (11/7)         .846 Habidey vs. Auburn (11/7)       6, Jayden Nunn vs. Auburn (11/7)         .947 Aubun Nun vs. Auburn (11/7)       6, Jaylin Williams vs. Auburn (11/7)         .946 Nunn vs. Auburn (11/7)       6, Aden Holloway vs. Auburn (11/7)         .946	
2, Jalen Bridges         2, Johni Broome           3-Point FGs Attempted         7, Jar'Kobe Walter vs. Auburn (11/7)         8, Aden Holloway vs. Auburn (11/7)           3-Point FG % (min 2 att)         .571 (4-7), Jar'Kobe Walter vs. Auburn (11/7)         .667 (2-3) Johni Broome vs. Auburn (11/7)           5-001 C4-20, Langston Love vs. Auburn (11/7)         .600 (3-5) Denver Jones vs. Auburn (11/7)           Free Throws Made         10, Jar'Kobe Walter vs. Auburn (11/7)         .600 (3-5) Denver Jones vs. Auburn (11/7)           Free Throws Attempted         10, Jar'Kobe Walter vs. Auburn (11/7)         .600 (6-10) Johni Broome vs. Auburn (11/7)           Free Throws Attempted         10, Jar'Kobe Walter vs. Auburn (11/7)         .600 (6-10) Johni Broome vs. Auburn (11/7)           .833 (5-6), Jayden Nunn vs. Auburn (11/7)         .600 (6-10) Johni Broome vs. Auburn (11/7)         .600 (6-10) Johni Broome vs. Auburn (11/7)           .833 (5-6), Jayden Nun vs. Auburn (11/7)         .600 (6-10) Johni Broome vs. Auburn (11/7)         .           .945 (be Walter vs. Auburn (11/7)         .6, Johni Broome vs. Auburn (11/7)         .           .945 (be Walter vs. Auburn (11/7)         .6, Johni Broome vs. Auburn (11/7)         .           .945 (be Walter vs. Auburn (11/7)         .6, Johni Broome vs. Auburn (11/7)         .           .945 (be Walter vs. Auburn (11/7)         .6, Johni Broome vs. Auburn (11/7)         .           .945 (be Walter vs.	
3-Point FGs Attempted         7, Ja'Kobe Walter vs. Auburn (11/7)         8, Aden Holloway vs. Auburn (11/7)           3-Point FG % (min 2 att)         .571 (4-7), Ja'Kobe Walter vs. Auburn (11/7)         .667 (2-3) Johni Broome vs. Auburn (11/7)           5-00 (2-4), Langston Love vs. Auburn (11/7)         .600 (3-5) Denver Jones vs. Auburn (11/7)         .600 (3-5) Denver Jones vs. Auburn (11/7)           Free Throws Made         10, Ja'Kobe Walter vs. Auburn (11/7)         10, Johni Broome vs. Auburn (11/7)           Free Throws Attempted         10, Ja'Kobe Walter vs. Auburn (11/7)         10, Johni Broome vs. Auburn (11/7)           Free Throw % (min 5 made)         1.000 (10-10), Ja'Kobe Walter vs. Auburn (11/7)         .600 (6-10) Johni Broome vs. Auburn (11/7)           Befensive Rebounds         3, Josh Ojianwuna vs. Auburn (11/7)         .5, Johni Broome vs. Auburn (11/7)           Defensive Rebounds         7, Jalen Bridges vs. Auburn (11/7)         6, Johni Broome vs. Auburn (11/7)           Total Rebounds         8, Jalen Bridges vs. Auburn (11/7)         6, Javlim Williams vs. Auburn (11/7)           Assists         3, Jayden Nunn vs. Auburn (11/7)         6, Aden Holloway vs. Auburn (11/7)           Turnovers         7, RayJ Dennis vs. Auburn (11/7)         6, Aden Holloway vs. Auburn (11/7)           Blocked Shots         2, Yves Missi vs. Auburn (11/7)         2, Chris Moore vs. Auburn (11/7)           Stals         3, Jayden Nunn vs. Auburn (11	
3-Point FG % (min 2 att)       .571 (4-7), Ja'Kobe Walter vs. Auburn (11/7)       .667 (2-3) Johni Broome vs. Auburn (11/7)         Free Throws Made       10, Ja'Kobe Walter vs. Auburn (11/7)       .600 (3-5) Denver Jones vs. Auburn (11/7)         Free Throws Made       10, Ja'Kobe Walter vs. Auburn (11/7)       6, Johni Broome vs. Auburn (11/7)         Free Throws Matempted       10, Ja'Kobe Walter vs. Auburn (11/7)       10, Johni Broome vs. Auburn (11/7)         Free Throws Matempted       10, Ja'Kobe Walter vs. Auburn (11/7)       .600 (6-10) Johni Broome vs. Auburn (11/7)         Pree Throws Matempted       10, Ja'Kobe Walter vs. Auburn (11/7)       .600 (6-10) Johni Broome vs. Auburn (11/7)         .833 (5-6), Jayden Nunn vs. Auburn (11/7)       .600 (6-10) Johni Broome vs. Auburn (11/7)       .833 (5-6), Jayden Nunn vs. Auburn (11/7)         Defensive Rebounds       3, Josh Ojianvuna vs. Auburn (11/7)       .6, Johni Broome vs. Auburn (11/7)       .0         Defensive Rebounds       8, Jalen Bridges vs. Auburn (11/7)       .6, Johni Broome vs. Auburn (11/7)       .0         Total Rebounds       8, Jalen Bridges vs. Auburn (11/7)       .6, Jaylin Williams vs. Auburn (11/7)       .0         Assists       3, Jayden Nunn vs. Auburn (11/7)       .6, Aden Holloway vs. Auburn (11/7)       .0         Turnovers       7, RayJ Dennis vs. Auburn (11/7)       .2, Chris Moore vs. Auburn (11/7)       .0         Blocked Shots </td <td></td>	
.500 (2-4), Langston Love vs. Auburn (11/7)         .600 (3-5) Denver Jones vs. Auburn (11/7)           Free Throws Made         10, Ja'Kobe Walter vs. Auburn (11/7)         6, Johni Broome vs. Auburn (11/7)           Free Throws Attempted         10, Ja'Kobe Walter vs. Auburn (11/7)         10, Johni Broome vs. Auburn (11/7)           Free Throws Mempted         10, Ja'Kobe Walter vs. Auburn (11/7)         10, Johni Broome vs. Auburn (11/7)           Free Throws Mempted         10, Ja'Kobe Walter vs. Auburn (11/7)         .600 (6-10) Johni Broome vs. Auburn (11/7)           Bree Throws Mempted         3, Josh Djianwuna vs. Auburn (11/7)         .600 (6-10) Johni Broome vs. Auburn (11/7)           Breensive Rebounds         3, Josh Djianwuna vs. Auburn (11/7)         5, Johni Broome vs. Auburn (11/7)           Defensive Rebounds         7, Jalen Bridges vs. Auburn (11/7)         6, Johni Broome vs. Auburn (11/7)           Total Rebounds         8, Jalen Bridges vs. Auburn (11/7)         6, Jaylin Williams vs. Auburn (11/7)           Assists         3, Jayden Nunn vs. Auburn (11/7)         6, Aden Holloway vs. Auburn (11/7)           Turnovers         7, RayJ Dennis vs. Auburn (11/7)         2, Chris Moore vs. Auburn (11/7)           Blocked Shots         2, Yves Missi vs. Auburn (11/7)         2, Chris Moore vs. Auburn (11/7)           Minutes Played         33:25, Ja'Kobe Walter vs. Auburn (11/7)         26:31, Jaylin Williams vs. Auburn (11/7)	
Free Throws Made         10, Ja'Kobe Walter vs. Auburn (11/7)         6, Johni Broome vs. Auburn (11/7)           Free Throws Attempted         10, Ja'Kobe Walter vs. Auburn (11/7)         10, Johni Broome vs. Auburn (11/7)           Free Throw % (min 5 made)         1.000 (10-10), Ja'Kobe Walter vs. Auburn (11/7)         .600 (6-10) Johni Broome vs. Auburn (11/7)           Statistic         3, Josh Ojianwuna vs. Auburn (11/7)         .600 (6-10) Johni Broome vs. Auburn (11/7)           Offensive Rebounds         3, Josh Ojianwuna vs. Auburn (11/7)         5, Johni Broome vs. Auburn (11/7)           Defensive Rebounds         7, Jalen Bridges vs. Auburn (11/7)         6, Johni Broome vs. Auburn (11/7)           Total Rebounds         8, Jalen Bridges vs. Auburn (11/7)         6, Jayden Nunn vs. Auburn (11/7)           Assists         3, Jayden Nunn vs. Auburn (11/7)         6, Jaydin Williams vs. Auburn (11/7)           Assists         3, Jayden Nunn vs. Auburn (11/7)         6, Aden Holloway vs. Auburn (11/7)           Turnovers         7, RayJ Dennis vs. Auburn (11/7)         7, RayJ Dennis vs. Auburn (11/7)           Blocked Shots         2, Yves Missi vs. Auburn (11/7)         2, Chris Moore vs. Auburn (11/7)           Statal         3, Jayden Nunn vs. Auburn (11/7)         2, Chad Baker-Mazara vs. Auburn (11/7)           Statal         3, Jayden Nunn vs. Auburn (11/7)         2, Chad Baker-Mazara vs. Auburn (11/7) <t< td=""><td></td></t<>	
Free Throws Attempted         10, Ja'Kobe Walter vs. Auburn (11/7)         10, Johni Broome vs. Auburn (11/7)           Free Throw % (min 5 made)         1.000 (10-10), Ja'Kobe Walter vs. Auburn (11/7)         .600 (6-10) Johni Broome vs. Auburn (11/7)           B33 (5-6), Jayden Nunn vs. Auburn (11/7)         5, Johni Broome vs. Auburn (11/7)         .000 (10-10), Ja'Kobe Walter vs. Auburn (11/7)           Offensive Rebounds         3, Josh Ojianwuna vs. Auburn (11/7)         5, Johni Broome vs. Auburn (11/7)           Defensive Rebounds         7, Jalen Bridges vs. Auburn (11/7)         6, Johni Broome vs. Auburn (11/7)           Total Rebounds         8, Jalen Bridges vs. Auburn (11/7)         6, Jayden Nunn vs. Auburn (11/7)           Assists         3, Jayden Nunn vs. Auburn (11/7)         6, Aden Holloway vs. Auburn (11/7)           Assists         3, Jayden Nunn vs. Auburn (11/7)         6, Aden Holloway vs. Auburn (11/7)           Turnovers         7, RayJ Dennis vs. Auburn (11/7)         8, Chris Moore vs. Auburn (11/7)           Blocked Shots         2, Yves Missi vs. Auburn (11/7)         2, Chris Moore vs. Auburn (11/7)           Staals         3, Jayden Nunn vs. Auburn (11/7)         2, Chris Moore vs. Auburn (11/7)           Blocked Shots         2, Yves Missi vs. Auburn (11/7)         2, Chris Moore vs. Auburn (11/7)           Staals         3, Jayden Nunn vs. Auburn (11/7)         2, Chad Baker-Mazara vs. Auburn (11/7)	
Free Throw % (min 5 made)         1.000 (10-10), Ja'Kobe Walter vs. Auburn (11/7)         .600 (6-10) Johni Broome vs. Auburn (11/7)           0ffensive Rebounds         3, Josh Ojianvuna vs. Auburn (11/7)         5, Johni Broome vs. Auburn 11/7           0ffensive Rebounds         3, Josh Ojianvuna vs. Auburn (11/7)         5, Johni Broome vs. Auburn (11/7)           Defensive Rebounds         7, Jalen Bridges vs. Auburn (11/7)         6, Johni Broome vs. Auburn (11/7)           Total Rebounds         8, Jalen Bridges vs. Auburn (11/7)         6, Jaylin Williams vs. Auburn (11/7)           Assists         3, Jayden Nunn vs. Auburn (11/7)         6, Jaylin Williams vs. Auburn (11/7)           Assists         3, Jayden Nunn vs. Auburn (11/7)         6, Aden Holloway vs. Auburn (11/7)           Turnovers         7, RayJ Dennis vs. Auburn (11/7)         3, Tre Donaldson vs. Auburn (11/7)           Blocked Shots         2, Yves Missi vs. Auburn (11/7)         2, Chris Moore vs. Auburn (11/7)           Steals         3, Jayden Nunn vs. Auburn (11/7)         2, Chad Baker-Mazara vs. Auburn (11/7)           Steals         3, Jayden Nunn vs. Auburn (11/7)         2, Chris Moore vs. Auburn (11/7)           Steals         3, Jayden Nunn vs. Auburn (11/7)         2, Chad Baker-Mazara vs. Auburn (11/7)           Minutes Played         33:25, Ja'Kobe Walter vs. Auburn (11/7)         26:31, Jaylin Williams vs. Auburn (11/7)           Bury In	
Offensive Rebounds       3, Josh Ojianwuna vs. Auburn (11/7)       5, Johni Broome vs. Auburn (11/7)         Defensive Rebounds       7, Jalen Bridges vs. Auburn (11/7)       6, Johni Broome vs. Auburn (11/7)         Total Rebounds       8, Jalen Bridges vs. Auburn (11/7)       11, Johni Broome vs. Auburn (11/7)         Assists       3, Jayden Nunn vs. Auburn (11/7)       6, Jaylin Williams vs. Auburn (11/7)         Assists       3, Jayden Nunn vs. Auburn (11/7)       6, Aden Holloway vs. Auburn (11/7)         Turnovers       7, RayJ Dennis vs. Auburn (11/7)       3, Tre Donaldson vs. Auburn (11/7)         Blocked Shots       2, Yves Missi vs. Auburn (11/7)       2, Chris Moore vs. Auburn (11/7)         Steals       3, Jayden Nunn vs. Auburn (11/7)       2, Chad Baker-Mazara vs. Auburn (11/7)         Steals       3, Jayden Nunn vs. Auburn (11/7)       2, Chad Baker-Mazara vs. Auburn (11/7)         Steals       3, Jayden Nunn vs. Auburn (11/7)       2, Chad Baker-Mazara vs. Auburn (11/7)         Minutes Played       33:25, Ja'Kobe Walter vs. Auburn (11/7)       26:31, Jaylin Williams vs. Auburn (11/7)         Fouls Drawn       8, Yese Missi vs. Auburn (11/7)       7, Johni Broome vs. Auburn (11/7)         Plus-Minus (min. 15 mp)       + 17, Yves Missi vs. Auburn (11/7)       + 5, Dylan Cardwell vs. Auburn (11/7)         Plus-Minus (min. 15 mp)       + 17, Yves Missi vs. Auburn (11/7)       Points Scored	
3, Ja'Kobe Walter vs. Auburn (11/7)           Defensive Rebounds         7, Jalen Bridges vs. Auburn (11/7)           Total Rebounds         8, Jalen Bridges vs. Auburn (11/7)           11, Johni Broome vs. Auburn (11/7)         11, Johni Broome vs. Auburn (11/7)           6, Jayden Nunn vs. Auburn (11/7)         6, Jaylin Williams vs. Auburn (11/7)           Assists         3, Jayden Nunn vs. Auburn (11/7)         6, Aden Holloway vs. Auburn (11/7)           Assists         3, Jayden Nunn vs. Auburn (11/7)         6, Aden Holloway vs. Auburn (11/7)           Turnovers         7, RayJ Dennis vs. Auburn (11/7)         3, Tre Donaldson vs. Auburn (11/7)           Blocked Shots         2, Yves Missi vs. Auburn (11/7)         2, Chris Moore vs. Auburn (11/7)           Steals         3, Jayden Nunn vs. Auburn (11/7)         2, Chad Baker-Mazara vs. Auburn (11/7)           Steals         3, Jayden Nunn vs. Auburn (11/7)         2, Chad Baker-Mazara vs. Auburn (11/7)           Steals         3, Jayden Nunn vs. Auburn (11/7)         2, Chad Baker-Mazara vs. Auburn (11/7)           Minutes Played         33:25, Ja'Kobe Walter vs. Auburn (11/7)         26:31, Jaylin Williams vs. Auburn (11/7)           Fouls Drawn         8, Yves Missi vs. Auburn (11/7)         7, Johni Broome vs. Auburn (11/7)           Plus-Minus (min. 15 mp)         +17, Yves Missi vs. Auburn (11/7)         +5, Dylan Cardwell vs. Auburn (11/7)	
Defensive Rebounds         7, Jalen Bridges vs. Auburn (11/7)         6, Johni Broome vs. Auburn (11/7)           Total Rebounds         8, Jalen Bridges vs. Auburn (11/7)         11, Johni Broome vs. Auburn (11/7)           G, Jayden Nunn vs. Auburn (11/7)         6, Jaylin Williams vs. Auburn (11/7)           Assists         3, Jayden Nunn vs. Auburn (11/7)         6, Aden Holloway vs. Auburn (11/7)           Assists         3, Jayden Nunn vs. Auburn (11/7)         6, Aden Holloway vs. Auburn (11/7)           Turnovers         7, RayJ Dennis vs. Auburn (11/7)         2, Chris Moore vs. Auburn (11/7)           Blocked Shots         2, Yves Missi vs. Auburn (11/7)         2, Chris Moore vs. Auburn (11/7)           Steals         3, Jayden Nunn vs. Auburn (11/7)         2, Chad Baker-Mazara vs. Auburn (11/7)           Steals         3, Jayden Nunn vs. Auburn (11/7)         2, Chad Baker-Mazara vs. Auburn (11/7)           Minutes Played         33:25, Ja'Kobe Walter vs. Auburn (11/7)         26:31, Jaylin Williams vs. Auburn (11/7)           Minutes Played         33:25, Ja'Kobe Walter vs. Auburn (11/7)         7, Johni Broome vs. Auburn (11/7)           Fouls Drawn         8, Yves Missi vs. Auburn (11/7)         7, Johni Broome vs. Auburn (11/7)           BAYLOR HIGH         BAYLOR LOW         CATEGORY         OPPONENT HIGH           88 vs. Auburn (11/7)         88 vs. Auburn (11/7)         82 vs. Auburn (11/7)	
Total Rebounds         8, Jalen Bridges vs. Auburn (11/7)         11, Johni Broome vs. Auburn (11/7)           6, Jayden Nunn vs. Auburn (11/7)         6, Jaylin Williams vs. Auburn (11/7)           Assists         3, Jayden Nunn vs. Auburn (11/7)         6, Aden Holloway vs. Auburn (11/7)           Turnovers         7, RayJ Dennis vs. Auburn (11/7)         6, Aden Holloway vs. Auburn (11/7)           Blocked Shots         2, Yves Missi vs. Auburn (11/7)         2, Chris Moore vs. Auburn (11/7)           Steals         3, Jayden Nunn vs. Auburn (11/7)         2, Chad Baker-Mazara vs. Auburn (11/7)           Steals         3, Jayden Nunn vs. Auburn (11/7)         2, Chad Baker-Mazara vs. Auburn (11/7)           Minutes Played         33:25, Ja'Kobe Walter vs. Auburn (11/7)         26:31, Jaylin Williams vs. Auburn (11/7)           Tous Drawn         8, Yves Missi vs. Auburn (11/7)         26:04, Aden Holloway vs. AUburn (11/7)           Fouls Drawn         8, Yves Missi vs. Auburn (11/7)         7, Johni Broome vs. Auburn (11/7)           Plus-Minus (min. 15 mp)         + 17, Yves Missi vs. Auburn (11/7)         + 5, Dylan Cardwell vs. Auburn (11/7)           Plus-MIIGH         BAYLOR LOW         CATEGORY         OPPONENT HIGH           88 vs. Auburn (11/7)         88 vs. Auburn (11/7)         82 vs. Auburn (11/7)         4           84 vs. Auburn (11/7)         34 vs. Auburn (11/7)         Points, St	
Total Rebounds         8, Jalen Bridges vs. Auburn (11/7)         11, Johni Broome vs. Auburn (11/7)           6, Jayden Nunn vs. Auburn (11/7)         6, Jaylin Williams vs. Auburn (11/7)           Assists         3, Jayden Nunn vs. Auburn (11/7)         6, Aden Holloway vs. Auburn (11/7)           Turnovers         7, RayJ Dennis vs. Auburn (11/7)         6, Aden Holloway vs. Auburn (11/7)           Blocked Shots         2, Yves Missi vs. Auburn (11/7)         2, Chris Moore vs. Auburn (11/7)           Steals         3, Jayden Nunn vs. Auburn (11/7)         2, Chad Baker-Mazara vs. Auburn (11/7)           Steals         3, Jayden Nunn vs. Auburn (11/7)         2, Chad Baker-Mazara vs. Auburn (11/7)           Minutes Played         33:25, Ja'Kobe Walter vs. Auburn (11/7)         26:31, Jaylin Williams vs. Auburn (11/7)           Minutes Played         33:25, Ja'Kobe Walter vs. Auburn (11/7)         26:04, Aden Holloway vs. AUburn (11/7)           Yes Missi vs. Auburn (11/7)         26:04, Aden Holloway vs. AUburn (11/7)         7, Johni Broome vs. Auburn (11/7)           Fouls Drawn         8, Yves Missi vs. Auburn (11/7)         7, Johni Broome vs. Auburn (11/7)         7           Plus-Minus (min. 15 mp)         + 17, Yves Missi vs. Auburn (11/7)         + 5, Dylan Cardwell vs. Auburn (11/7)         2023-24 TEAM SUPERLATIVES           BAYLOR HIGH         BAYLOR LOW         CATEGORY         OPPONENT HIGH         OF	
6, Jayden Nunn vs. Auburn (11/7)         6, Jaylin Williams vs. Auburn (11/7)           Assists         3, Jayden Nunn vs. Auburn (11/7)         6, Aden Holloway vs. Auburn (11/7)           Turnovers         7, RayJ Dennis vs. Auburn (11/7)         3, Tre Donaldson vs. Auburn (11/7)           Blocked Shots         2, Yves Missi vs. Auburn (11/7)         2, Chris Moore vs. Auburn (11/7)           Steals         3, Jayden Nunn vs. Auburn (11/7)         2, Chris Moore vs. Auburn (11/7)           Steals         3, Jayden Nunn vs. Auburn (11/7)         2, Chad Baker-Mazara vs. Auburn (11/7)           Minutes Played         33:25, Ja'Kobe Walter vs. Auburn (11/7)         26:31, Jaylin Williams vs. Auburn (11/7)           Minutes Played         33:25, Ja'Kobe Walter vs. Auburn (11/7)         26:04, Aden Holloway vs. AUburn (11/7)           Fouls Drawn         8, Yves Missi vs. Auburn (11/7)         7, Johni Broome vs. Auburn (11/7)           Busting (min. 15 mp)         +17, Yves Missi vs. Auburn (11/7)         +5, Dylan Cardwell vs. Auburn (11/7)           Plus-Minus (min. 15 mp)         +17, Yves Missi vs. Auburn (11/7)         +5, Dylan Cardwell vs. Auburn (11/7)           BayLOR HIGH         BAYLOR LOW         CATEGORY         OPPONENT HIGH         OF           88 vs. Auburn (11/7)         88 vs. Auburn (11/7)         82 vs. Auburn (11/7)         43 vs. Auburn (11/7)	
Assists         3, Jayden Nunn vs. Auburn (11/7)         6, Aden Holloway vs. Auburn (11/7)           Turnovers         7, RayJ Dennis vs. Auburn (11/7)         3, Tre Donaldson vs. Auburn (11/7)           Blocked Shots         2, Yves Missi vs. Auburn (11/7)         2, Chris Moore vs. Auburn (11/7)           Steals         3, Jayden Nunn vs. Auburn (11/7)         2, Chad Baker-Mazara vs. Auburn (11/7)           Steals         3, Jayden Nunn vs. Auburn (11/7)         2, Chad Baker-Mazara vs. Auburn (11/7)           Minutes Played         33:25, Ja'Kobe Walter vs. Auburn (11/7)         26:31, Jaylin Williams vs. Auburn (11/7)           Minutes Played         33:25, Ja'Kobe Walter vs. Auburn (11/7)         26:04, Aden Holloway vs. AUburn (11/7)           Fouls Drawn         8, Yves Missi vs. Auburn (11/7)         26:04, Aden Holloway vs. Auburn (11/7)           By Support         8, Yves Missi vs. Auburn (11/7)         7, Johni Broome vs. Auburn (11/7)           By Support         8, Yves Missi vs. Auburn (11/7)         +5, Dylan Cardwell vs. Auburn (11/7)           Plus-Minus (min. 15 mp)         +17, Yves Missi vs. Auburn (11/7)         +5, Dylan Cardwell vs. Auburn (11/7)           BayLOR HIGH         BAYLOR LOW         CATEGORY         OPPONENT HIGH         OF           88 vs. Auburn (11/7)         88 vs. Auburn (11/7)         82 vs. Auburn (11/7)         43 vs. Auburn (11/7)           34 vs. Auburn	
Turnovers         7, RayJ Dennis vs. Auburn (11/7)         3, Tre Donaldson vs. Auburn (11/7)           Blocked Shots         2, Yves Missi vs. Auburn (11/7)         2, Chris Moore vs. Auburn (11/7)           Steals         3, Jayden Nunn vs. Auburn (11/7)         2, Chris Moore vs. Auburn (11/7)           Steals         3, Jayden Nunn vs. Auburn (11/7)         2, Chad Baker-Mazara vs. Auburn (11/7)           Minutes Played         33:25, Ja'Kobe Walter vs. Auburn (11/7)         26:31, Jaylin Williams vs. Auburn (11/7)           Minutes Played         33:25, Ja'Kobe Walter vs. Auburn (11/7)         26:04, Aden Holloway vs. AUburn (11/7)           Fouls Drawn         8, Yves Missi vs. Auburn (11/7)         26:04, Aden Holloway vs. AUburn (11/7)           Fouls Drawn         8, Yves Missi vs. Auburn (11/7)         7, Johni Broome vs. Auburn (11/7)           By Se Minus (min. 15 mp)         + 17, Yves Missi vs. Auburn (11/7)         + 5, Dylan Cardwell vs. Auburn (11/7)           BaYLOR HIGH         BAYLOR LOW         CATEGORY         OPPONENT HIGH           88 vs. Auburn (11/7)         88 vs. Auburn (11/7)         82 vs. Auburn (11/7)           84 vs. Auburn (11/7)         34 vs. Auburn (11/7)         43 vs. Auburn (11/7)	
Blocked Shots         2, Yves Missi vs. Auburn (11/7)         2, Chris Moore vs. Auburn (11/7)           Steals         3, Jayden Nunn vs. Auburn (11/7)         2, Chad Baker-Mazara vs. Auburn (11/7)           Minutes Played         33:25, Ja'Kobe Walter vs. Auburn (11/7)         26:31, Jaylin Williams vs. Auburn (11/7)           Minutes Played         33:25, Ja'Kobe Walter vs. Auburn (11/7)         26:04, Aden Holloway vs. Auburn (11/7)           Fouls Drawn         8, Yves Missi vs. Auburn (11/7)         7, Johni Broome vs. Auburn (11/7)           Plus-Minus (min. 15 mp)         + 17, Yves Missi vs. Auburn (11/7)         + 5, Dylan Cardwell vs. Auburn (11/7)           Plus-Minus (min. 15 mp)         + 17, Yves Missi vs. Auburn (11/7)         + 5, Dylan Cardwell vs. Auburn (11/7)           BAYLOR HIGH         BAYLOR LOW         CATEGORY         OPPONENT HIGH           88 vs. Auburn (11/7)         88 vs. Auburn (11/7)         63 vs. Auburn (11/7)         63 vs. Auburn (11/7)	
Steals         3, Jayden Nunn vs. Auburn (11/7)         2, Chad Baker-Mazara vs. Auburn (11/7)           Minutes Played         33:25, Ja'Kobe Walter vs. Auburn (11/7)         26:31, Jaylin Williams vs. Auburn (11/7)           Minutes Played         31:13, Jalen Bridges vs. Auburn (11/7)         26:04, Aden Holloway vs. AUburn (11/7)           Fouls Drawn         8, Yves Missi vs. Auburn (11/7)         7, Johni Broome vs. Auburn (11/7)           Plus-Minus (min. 15 mp)         + 17, Yves Missi vs. Auburn (11/7)         + 5, Dylan Cardwell vs. Auburn (11/7)           2023-24 TEAM SUPERLATIVES           BAYLOR HIGH         BAYLOR LOW         CATEGORY         OPPONENT HIGH         OF           88 vs. Auburn (11/7)         88 vs. Auburn (11/7)         90ints Scored         82 vs. Auburn (11/7)         6           34 vs. Auburn (11/7)         34 vs. Auburn (11/7)         Points, 1st Half         43 vs. Auburn (11/7)         4	
Minutes Played         33:25, Ja'Kobe Walter vs. Auburn(11/7)         26:31, Jaylin Williams vs. Auburn (11/7)           31:13, Jalen Bridges vs. Auburn (11/7)         26:04, Aden Holloway vs. AUburn (11/7)           Fouls Drawn         8, Yves Missi vs. Auburn (11/7)         7, Johni Broome vs. Auburn (11/7)           Plus-Minus (min. 15 mp)         +17, Yves Missi vs. Auburn (11/7)         +5, Dylan Cardwell vs. Auburn (11/7)           2023-24 TEAM SUPERLATIVES           BAYLOR HIGH         BAYLOR LOW         CATEGORY         OPPONENT HIGH         OF           88 vs. Auburn (11/7)         88 vs. Auburn (11/7)         634 vs. Auburn (11/7)         634 vs. Auburn (11/7)         643 vs. Auburn (11/	
31:13, Jalen Bridges vs. Auburn (11/7)           Source         26:04, Aden Holloway vs. AUburn (11/7)           Fouls Drawn         8, Yves Missi vs. Auburn (11/7)         7, Johni Broome vs. Auburn (11/7)           B, Ja'Kobe Walter vs. Auburn (11/7)         7, Johni Broome vs. Auburn (11/7)         7           Plus-Minus (min. 15 mp)         + 17, Yves Missi vs. Auburn (11/7)         + 5, Dylan Cardwell vs. Auburn (11/7)           BAYLOR HIGH         BAYLOR LOW         CATEGORY         OPPONENT HIGH         OF           88 vs. Auburn (11/7)         88 vs. Auburn (11/7)         Points Scored         82 vs. Auburn (11/7)         6           34 vs. Auburn (11/7)         34 vs. Auburn (11/7)         Points, 1st Half         43 vs. Auburn (11/7)         44	
Fouls Drawn         8, Yves Missi vs. Auburn (11/7)         7, Johni Broome vs. Auburn (11/7)           8, Ja'Kobe Walter vs. Auburn (11/7)         8, Ja'Kobe Walter vs. Auburn (11/7)         +5, Dylan Cardwell vs. Auburn (11/7)           Plus-Minus (min. 15 mp)         +17, Yves Missi vs. Auburn (11/7)         +5, Dylan Cardwell vs. Auburn (11/7)           BAYLOR HIGH         BAYLOR LOW         CATEGORY         OPPONENT HIGH         OF           88 vs. Auburn (11/7)         88 vs. Auburn (11/7)         Points Scored         82 vs. Auburn (11/7)         68           34 vs. Auburn (11/7)         34 vs. Auburn (11/7)         Points, 1st Half         43 vs. Auburn (11/7)         44	
8, Ja'Kobe Walter vs. Auburn (11/7)           Plus-Minus (min. 15 mp)         + 17, Yves Missi vs. Auburn (11/7)         + 5, Dylan Cardwell vs. Auburn (11/7)           CO23-24 TEAM SUPERLATIVES         CATEGORY         OPPONENT HIGH         OF           BAYLOR HIGH         BAYLOR LOW         CATEGORY         OPPONENT HIGH         OF           88 vs. Auburn (11/7)         88 vs. Auburn (11/7)         Points Scored         82 vs. Auburn (11/7)         82 vs. Auburn (11/7)           34 vs. Auburn (11/7)         34 vs. Auburn (11/7)         Points, 1st Half         43 vs. Auburn (11/7)         44 vs. Auburn (11/7)	
Plus-Minus (min. 15 mp)         + 17, Yves Missi vs. Auburn (11/7)         + 5, Dylan Cardwell vs. Auburn (11/7)           2023-24 TEAM SUPERLATIVES         2023-24 TEAM SUPERLATIVES           BAYLOR HIGH         BAYLOR LOW         CATEGORY         OPPONENT HIGH         OF           88 vs. Auburn (11/7)         88 vs. Auburn (11/7)         Points Scored         82 vs. Auburn (11/7)         82 vs. Auburn (11/7)         82 vs. Auburn (11/7)         43 vs. Auburn (11/7)         44 vs. Au	
2023-24 TEAM SUPERLATIVESBAYLOR HIGHBAYLOR LOWCATEGORYOPPONENT HIGHOF88 vs. Auburn (11/7)88 vs. Auburn (11/7)90 ints Scored82 vs. Auburn (11/7)82 vs. Auburn (11/7)34 vs. Auburn (11/7)34 vs. Auburn (11/7)90 ints, 1st Half43 vs. Auburn (11/7)44	
BAYLOR HIGH         BAYLOR LOW         CATEGORY         OPPONENT HIGH         OF           88 vs. Auburn (11/7)         88 vs. Auburn (11/7)         Points Scored         82 vs. Auburn (11/7)         8           34 vs. Auburn (11/7)         34 vs. Auburn (11/7)         Points, 1st Half         43 vs. Auburn (11/7)         4	
88 vs. Auburn (11/7)         88 vs. Auburn (11/7)         Points Scored         82 vs. Auburn (11/7)         8           34 vs. Auburn (11/7)         34 vs. Auburn (11/7)         Points, 1st Half         43 vs. Auburn (11/7)         4	
34 vs. Auburn (11/7)         34 vs. Auburn (11/7)         Points, 1st Half         43 vs. Auburn (11/7)         4	PONENT LOV
	2 vs. Auburn (11/7
54 vs. Auburn (11/7) 54 vs. Auburn (11/7) <b>Points, 2nd Half</b> 39 vs. Auburn (11/7) 3	3 vs. Auburn (11/7
	9 vs. Auburn (11/2
Points, Overtime	
	3 vs. Auburn (11/2
	3 vs. Auburn (11/2
	) vs. Auburn (11/2
9 vs. Auburn (11/7) 9 vs. Auburn (11/7) 3-Point FGs Made 9 vs. Auburn (11/7)	9 vs. Auburn (11/2
	9 vs. Auburn (11/2
•	9) vs. Auburn (11/2 7 vo. Auburn (11/2
	7 vs. Auburn (11/2 5 vs. Auburn (11/2
	) vs. Auburn (11/7
	s. vs. Auburn (11/2
	24 vs. Auburn (11/2
	8 vs. Auburn (11/2
	3 vs. Auburn (11/7
	5 vs. Auburn (11/2
	, vs. Auburn (11/2
	, vs. Auvuili (11//
10 vs. Auburn (11/7) 10 vs. Auburn (11/7) <b>Steals</b> 5 vs. Auburn (11/7)	, vs. Auburn (11/) 5 vs. Auburn (11/)

			М	irn	Litt	t <b>le</b> "	MEER-0	hh)				G●6-4	• 185 • I	Fr ● Tai	mpere, Finland
H-	4			PTS	REB	AST	FG%	3FG%	FT%	MIN	<ul> <li>Played five game</li> </ul>	s with the Fin	nish National tea	am at the 202	3 FIBA World Cup
4ī	ŕ	00	SEA B12	2.0	1.0 —	0	1.000	_	_	2.2		e 2022 FIBA	•		, averaging 15.6 points,
			CAR	2.0	1.0	0	1.000	-	-	2.2		enior team in			hampionships, helping
2023-24		T Dr				T GAME					them to a quarterfi				51.17
1-0 BIG 12				PTS 2	REB 1	AST 0	STL O	BLK O	MIN 2:09		PTS 2	REB 1	AST	STL	BLK
<u> </u>		1	Ja	ayd	en l	Vun	n (JA	AY-den)				G • 6	-4 • 190	● Jr. ● I	Flint, Michigan
20th	•		SEA	<b>PTS</b> 7.0	<b>REB</b> 6.0	<b>AST</b> 3.0	<b>FG%</b> .125	<b>3FG%</b> .000	FT% .833	MIN 29.0	<ul> <li>Junior transfer g</li> <li>Played 66 games</li> </ul>			vo seasons fo	r the Rams
COACHES	-/		B12 BUCAR	_	6.0	_ 3.0	.125	_ .000				the conferen	ce in three-point		centage (.404), and ninth
17th NET			CAR*	8.9	2.6 2021-22, 2	1.7	.414	.381	.728	28.7		10 All-Rookie 1	team, averaging 8		& 1.8 assts in 29.1 mpg
n/a				PTS		T GAME AST	vs. AU STL	BURN BLK	MIN		PTS	CARI REB	EER HIGHS (*-at AST	STL	BLK
:: 2 er)				7	6	3	3	0	28:58		32*	8*	5*	4*	3*
AME Cent			Ja					(JUH			n Big 12 Freshman of The Yea				
ı   G rrell	Л	1653	SEA	<b>PTS</b> 28	<b>REB</b> 5.0	AST O	<b>FG%</b> .538	<b>3FG%</b> .571	<b>FT%</b> 1.000	MIN 28.0	<ul> <li>Set the school re</li> <li>Just the fourth f</li> </ul>	•			
own / Fei	4		B12 Car	0 28	0 5.0	0 0	.000 .538	.000 .571	.000 1.000	1.2 28.0	<ul> <li>Highly-touted fres</li> <li>Sixth McDonald's</li> </ul>				Academy in Branson, Mo.
n Br xas)		Tay	•	20	0.0	Ū	1000	1071		2010	Baylor's third-str	aight Preseas		nan of the Yea	ar
Johi , Te:				PTS	LAS REB	T GAME AST	vs. AU STL	BURN BLK	MIN		PTS	REB	AST	STL	BLK
vs. Vaco		- proc		28	5	0	0	0	33:25		28	5	—	-	
<b>20/17 BAYLOR</b> vs. John Brown   GAME 2 November 9, 2023 (Waco, Texas) / Ferrell Center)		1	Ra	ayJ		nnis					All-Big 12 Honorable Mention				Plainfield, Ohio
3 <b>AY</b> 202	40		SEA	<b>PTS</b> 15.0	<b>REB</b> 4.0	<b>AST</b> 2.0	<b>FG%</b> .600	<b>3FG%</b> 1.000	<b>FT%</b> 1.000	MIN 28.9	<ul> <li>5th-year senior tra</li> <li>Preseason All-Big</li> </ul>			edo	
17 E er 9,			B12 BUCAR	- 15.0	_ 4.0	_ 2.0	_ .600	_ 1.000	_ 1.000	 28.9	<ul> <li>Scored in double f</li> <li>Unanimous MAC</li> </ul>	-		Δνα 195 noir	nts, 5.8 Asst. & 1.5 spg
20/ emb			CAR* * - Inclua	11.5 les BSU (2	4.7 2019-20, 2	3.7 2020-21)	.471 & <i>UT (20</i> .	.321 2 <i>1-22, 20</i>	.747 (22-23)	28.3	<ul> <li>Lute Olson Player</li> </ul>	of the Year an	d Lou Henson Mid	-Major Player	of the Year finalist in
Nov				PTS	LAS <sup>®</sup> REB	T GAME AST		BURN BLK	MIN		2022-23 PTS	REB	EER HIGHS *(at ) AST	STL	BLK
				15	4	2	2	0	28:51		32*	10*	12*	4*	2*
			_Ja		<u>Br</u>	Idg BLK		3FG%	FT%		on All-Big 12 Honorable Mentio				
	4 4		SEA	<b>PTS</b> 13.0	<b>REB</b> 8.0	1.0	<b>FG%</b> .400	.333	.600	MIN 31.2	<ul> <li>Senior transfer from</li> <li>Named to the Juil</li> <li>The team's leading</li> </ul>	ius Erving Pre	season Top-20 (	Nation's top s	small forward)
		Mas M	B12 BUCAR			- 1.0	.502	.325		27.4	<ul> <li>The team's leading</li> <li>One of two playe</li> <li>Tied for the conf</li> </ul>	rs to start all	34 games last s	eason for BU	
		2000	CAR* * · Include	8.3 s WVU (20	4.7 120-21, 202		.473	.343	.778	24.5		20-21 All-Big 1		m @ WVU (5.9	e points and 3.6 rebounds)
				PTS	REB	T GAME AST	STL	BLK	MIN		PTS	REB	AST	STL	BLK
		Man	Dan	13	8 201	2 Crin	2	1	31:13		28	12*	4	<u>ј</u>	5*
			Dar	PTS	dii ( REB	AST	FG%	3FG%	FT%	MIN	<ul> <li>Elected to redshirt</li> </ul>			JU ● KJI	r. • Ocala, Fla.
	19	1250	SEA B12	0.0	1.0 _	0.0	.000	_	.000	2.5	<ul> <li>Transfer guard fro</li> <li>Second-Team NJ</li> </ul>			imes in 2 seas	ons with the Rangers
		X SA	CAR	0.0	1.0	0.0	.000	-	.000	2.5		Tournament	MVP averaging 1	4.7 points, 4.	.7 steals and 1.7 assists
		A A A			LAS	T GAME	: vs. All	BURN					CAREER HIGHS	5	summer at GLOBL Jam
				PTS 0	REB 1	AST			MIN 2:32		PTS	REB 1	AST	STL	BLK
Notes		Sale of the second	1 2	•	stor	-	-				66	-	• RSo •	Univor	sal City, Texas
		A SHORE		PTS	REB	AST	FG%	3FG%	FT%	MIN	<ul> <li>Redshirt Sophom</li> </ul>	ore guard, ove	ercame a pectora	l injury this su	
	1 7	(20)	SEA B12	10.0 —	2.0 —	1.0 —	.333 —	.500 —	.667 —	20.4	<ul> <li>Appeared in 30 g</li> <li>1st player with 10</li> </ul>				o Teague vs. UCA (11/5/19)
	JJ	-	CAR	6.5	2.2	0.8	.427	.371	.690	16.8					21 national championship ns at Cibolo (TX) Steele HS
		A MARTIN			LAS	T GAME	vs. All	BURN					CAREER HIGHS	5	
				PTS 10	REB 2			BLK	MIN 20:23		PTS 20	REB 8	AST 4	STL 2	BLK 1
oadcast			_]_	osh		•			JON-wu-ni	ub)		F • 6.1	0 • 230 4	So •	Asaba, Nigeria
				PTS	REB	BLK	FG%	3FG%	FT%	MIN	• Appeared in 29 g	ames and fini	shed third on the	team in block	ks in 2022-23
20	15		SEA B12	3.0 —	5.0 —	0.0 —	.500 —	_	.500	15.8 —					NBA Global Academy Nicholls last season
R	IJ		CAR	4.1	3.5	0.4	.688	-	.652	13.2	<ul> <li>Finished 2nd on t</li> </ul>	he team with	5.5 rebounds pe	r game, in fou	ir games at GLOBL Jam 3A Global Academy in 2019
	_												CAREER HIGHS	5	
				PTS	LAST REB	GAME V AST	s. CREI STL	GHTON BLK	MIN		PTS 11	REB 11	AST 2	STL 2	BLK 3
				3	5	1	0	0	15:46						

		Constanting		PTS	REB	BLK	FG%	3FG%	FT%	MIN	<ul> <li>Senior walk-on, trai</li> </ul>	nsferred to BU	after redshirting	2020-21 seaso	ngeles, Cali n at Santa Clara
21	20	66	SEA B12 CAR	- - 0.0	_ _ 0.0	_ _ 0.0	_ _ .000	- - -	- - -	- 1.7	<ul> <li>Made collegiate de</li> <li>Led Oakwood Schoo</li> <li>All-Independent Lea</li> <li>Einst team all team</li> </ul>	ol in North Holl <sup>,</sup> gue first-team	wood to 24-5, ir honors, averagin	ncluding 7-0 in le g 14.7 ppg, 11.	ague play as HS senic D rpg, 4.5 apg as seni
23-24					14	ST GAN	IE vs. U(	UCSB			First-team all-tournament at 2019 Rancho Mirage Holiday Invitational Tournament     CAREER HIGHS     DEED ACT CT DLV				
1-0 <b>IG 12</b>				PTS 0	REB	AST		BLK	MIN 0:55		PTS O	REB O	AST O	STL 1	BLK O
0-0 AP :0th			Y	Yves Missi							C ● 7-0 ● 235 ● Fr. ● Yaounde, Cameroo				
CHES 7th ET	21		SEA B12 Car	<b>PTS</b> 10.0 — 10.0	<b>REB</b> 1.0 — 1.0	BLK 2.0 — 2.0	FG% .600  .600	3FG%   _	FT% .667  .667	MIN 17.7 — 17.7	<ul> <li>Athletic 7-foot ce</li> <li>Scored 10 points</li> <li>The No. 2 prospect</li> <li>Participated in the World Select Team</li> </ul>	with 2 blocks t in the state:	and 2 steals in of California ac loop Summit, w	Collegiate debu cording to ESP here he played	it vs. Auburn (11/7) N
GAME 2 ell Center)				PTS 10	LAS REB 1		E vs. AU STL 2	BURN BLK 2	MIN 17:41		PTS 10	REB 1	CAREER HIGH AST O	STL 2	BLK 2
/ Ferrell Center)			Jo	nath	an To	ham	wa T	chat	choua	(CHOM-w	uh CHAA-chew-wuh) F	• 6-8 •	250 • 5t	h • Doua	la, Camero
<b>20/17 BAYLOR</b> vs. John Brown   ember 9, 2023 (Waco, Texas) / Ferr	23		SEA B12	<b>PTS</b> 0.0	<b>REB</b> 1.0	BLK 0.0	FG% 	3FG% 	FT% 	MIN 6.6	<ul> <li>Lost about 20 pou</li> <li>Made his career-fi</li> <li>Made his return to</li> </ul>	rst start at Ba	aylor against Au	burn (11/7)	. Tech (2/4/23), afti
			BUCAR CAR* * - Include		5.6 4.9 <i>8-19)</i>	0.5 0.5	.604 .577	.444 .400	.783 .750	19.5 17.5	suffering a season-en • Notched his first d • Had 4 1/2 hour sur	ouble-double ii	n over a year wit	th 11 pts & 12	rebs @ KSU (2/21/2
т L U n v D23 (Wa				PTS 0	LAS REB 1	T GAMI AST 0	E vs. AU Stl O	BURN BLK O	MIN 6:33		PTS 21	REB 13	AREER HIGHS	STL 2	BLK 4
<b>17 BA</b> er 9, 21		Alleria	0ı	Omar Adegbola (Ah-DEG-bowl-uh)						ub)		G • 6.4	• 205 •	Fr • Ho	uston, Tex
November 9,	25		SEA	PTS	REB	BLK	FG%	3FG%	FT%	MIN	<ul> <li>Freshman walk-on</li> <li>Averaged 24.6 poi</li> </ul>	from Houstor	n, has elected to	redshirt	
No			B12 CAR	B12         —         —         —         —         • Eclipsed the 30-point mark eigen transference           CAR         —         —         —         —         • Led Montverde's Center for								t mark eight ti enter for Bas	mes, including a s ketball Developr	eason-high 38 a nent to the 202	gainst Palm Beach F 21-22 SIAA champ
		LAST GAME n/a								ship, where he was named the tournament's most valuable player CAREER HIGHS PTS REB AST STL BLK					
2				PTS —	REB —	AST _	STL –	BLK —	MIN _		21	13	2	2	4
J			Ca	alet	) Lo	hne	<b>er</b> (Lo	H-ner)			F ● 6	-8 • 23	5 • Sr. •	Flower N	Nound, Tex
st Noi	33		SEA B12	<b>PTS</b> 0.0	<b>REB</b> 2.0	BLK 0.0	FG% 	3FG% 	FT% 	MIN 12.5 —	<ul> <li>Transfer forward f</li> <li>One of three player</li> <li>Has appeared in 96</li> </ul>	s to play all 34	4 games for the l	Bears in 2022-2	3
			BUCAR Car*	5.6	3.5 5.5	0.1 0.1	.547 .457	.250 .269	.639 .616	12.2 19.4	<ul> <li>Set BU's NCAAT F</li> <li>Played at Wasatch A</li> </ul>				
<b>iS</b> U			* - Include	s BYU (20 PTS 0	21, 21-22, LAS REB 2	T GAME	vs. AU STL O	BURN BLK O	MIN 12:29		Mound HS PTS 20*	CARE REB 14*	ER HIGHS (*- a AST 6*	at BYU) STL 4*	BLK 2*
			Va	anio	s Nr	lion	na		iss JOH	N	E	67 • 2	210 • Er	• Vaoun	de, Camero
2	41		C	PTS	REB	BLK	FG%	3FG%	FT%	MIN	<ul> <li>Suffered a torn ACL</li> </ul>	during practic	e this summer an	d will miss the 2	023-24 season
<b>.0</b> 91			B12 CAR	<ul> <li>– – – – – – – Played his freshman season at New Mexico Military Institute,</li> <li>– – – – – – – points, 8.3 rebounds and 1.2 blocks in 26 games for the Bronco</li> <li>– – – – – – – – In just under 11 minutes per contest, he also made 15 of 36 t</li> <li>Played in the FIBA Africa Champions Clubs Road to B.A.L.</li> </ul>								he Broncos. 15 of 36 three-p	-		
				PTS	REB		AME n/a STL	a BLK	MIN		PTS		AREER HIGHS		BLK
				-	-	-	-	-	-		-	-	-	-	-

Scott Drew Head Coach

21st season at BU

Alvin Brooks III Associate Head Coach 8th season at BU

1

John Jared Jakus Nuness Associate Assistant Head Coach Coach 7th season at BU 14th season at BU



Peterson Special Asst. to the Head Coach 7th season at BU

Luke Simons Director of Basketball Ops 2nd season at BU

Ту Beard Director of Video Ops 7th season at BU 2nd season at BU

Tweety Jason Carter Smith Director of Director of Player Development **Recruiting Ops** 3rd season at BU

Charlie Melton

Strength

Dave Snyder Athletic Trainer

Coach 19th season at BU 7th season at BU