





BIG 12 CONFERENCE



No. 20/17 BAYLOR (0-0, 0-0 Big 12) vs. RV/RV AUBURN (0-0, 0-0 SEC)

Nov. 7, 2023 • 8:01 p.m. CT • Watch: ESPN and ESPN App • Listen: Baylor Sports Media Network via ESPN Central Texas Sioux Falls, S.D. • Sanford Pentagon (3,250) • Social Media: @BaylorMBB | #SicEm | #CultureofJOY

MEDIA INFORMATION

TV: ESPN and ESPN App

Talent: Roxy Bernstein (pxp), Fran Fraschilla (analyst) BU Radio: Baylor Sports Media Network via ESPN Central Texas 1660 AM & 92.3 FM

Talent: John Morris (pxp), Pat Nunley (analyst) Satellite Radio: SiriusXM TBD and on the SXM App Social Media: @BaylorMBB | #SicEm | #CultureofJOY All-Time Series Baylor is 5-2

Drew Era Baylor is 2-0 Waco Baylor is 1-1 Auburn Baylor is 3-1 Neutral Baylor is 1-0

Last Meeting Jan. 30, 2021 — BU 84-72

2023-24 SCHEDULE & RESULTS

2020 24 CONLEGGE & HECCETO								
DATE	BU	OPP	OPPONENT	TV T	IME/SCORE			
N7	20/17	rv/rv	vs. Auburn ¹	ESPN	8 pm			
N9	20/17	_	JOHN BROWN	ESPN+	11 am			
N12	20/17	_	GARDNER-WEBB	ESPN+	4 pm			
N14	_	_	KANSAS CITY	ESPN+	9 pm			
N22	_	_	vs. Oregon State ²	ESPN2	6 pm			
N24	_	_	vs. Florida/Pitt ²	ESPN/2	2 or 4:30 pm			
N28	-	-	NICHOLLS	ESPN+	7 pm			
D2	_	_	NORTHWESTERN STATE	ESPN+	5 pm			
D5	_	_	SETON HALL ³	ESPN2	8 pm			
D16		_	vs. Michigan State⁴	FOX	8 pm			
D20	_	_	vs. Duke ⁵	ESPN	6 pm			
D22	-	_	MISSISSIPPI VALLEY	ESPN+	6 pm			
J2	_	_	CORNELL	ESPN+	7 pm			
J6	_	_	 at Oklahoma State 	ESPN+	2 pm			
J9	_	_	• BYU	ESPN+	8 pm			
J13	_	_	 CINCINNATI 	ESPN2	7 pm			
J16	_	_	 at Kansas State 	ESPN+	7 pm			
J20	_	_	at Texas	ESPN/2/U	TBD			
J27	_	_	• TCU	ESPN2	3 pm			
J31	-	_	• at UCF	ESPN+	6 pm			
F3	_	_	• IOWA STATE	ESPN2	7 pm			
F6	_	_	 TEXAS TECH 	ESPN2	8 pm			
F10	_	_	 at Kansas 	ESPN	5 pm			
F13	_	_	 OKLAHOMA 	ESPN2/U	8 pm			
F17	_	_	 at West Virginia 	ESPN2	5 pm			
F20	_	_	at BYU	ESPN2/U	8 pm			
F24	_	_	 HOUSTON 	CBS	11 am			
F26	-	-	• at TCU	ESPN	8 pm			
M2	_	_	• KANSAS	ESPN	11 am			
M4	_	_	TEXAS	ESPN	8 pm			
M9	_	_	 at Texas Tech 	ESPN2	5 pm			
M13-1	6 —	-	Big 12 Championships ⁶	ESPN/2/U	TBD			

SCHEDULE KEY

- 1 Sioux Falls, S.D. (Sanford Pentagon)
- 2 NIT Season Tip-off (Brooklyn, N.Y.)
- 3 Big East-Big 12 Battle; Waco, Texas (Ferrell Center)
- Continental Tire Motor City Invitational; Detroit, Mich. (Little Caesars Arena)
- 5 Madison Square Garden, New York, NY (Madison Square Garden)
- 6 Big 12 Championship; Kansas City, Kansas City, Mo.

Rankings: AP/Coaches at time of game; All times Central

BAYLOR ATHLETICS COMMUNICATIONS

MATT ROBERTS

Associate Director

254-227-2280 • WM Roberts@baylor.edu

STORY LINES

- No. 20 Baylor opens its season against a power-conference opponent for the first time since 2013 (Colorado).
- BU is 18-2 in season openers under Scott Drew (four-straight wins).
- Tuesday marks BU's eighth all-time meeting with Auburn, with BU holding a 5-2 advantage over the Tigers.
- Auburn is one of six opponents on BU's schedule, that have made a Final Four since 2019.
- BU is playing at the Sanford Pentagon for a second-straight season, after outlasting No. 14 Gonzaga 64-63 in the inaugural Peacock Classic, a rematch of the 2021 national title game.
- The Bears open the season as a ranked team for the fifth-straight season, and 11 of the last 14 seasons since its first preseason ranking in 2010-11.
- The Bears have been ranked in 74 of the last 75 AP Polls.
- BU is 78-20 over the last three seasons, tied for the nation's best record by a Power-6 team in that span.
- Baylor is 104-24 over the last four seasons, the nation's best winning percentage among Power-6 teams in that span.
- BU has won 19 of its last 20 neutral-site games against non-conference opponents (only loss in that span was vs. Virginia 11/18/22).
- The Bears are a nations-best 27-11 vs. AP top-25 teams over the last four years, with 16 of those wins coming away from home.
- Baylor is 77-13 vs. unranked teams over the last four seasons (.855%).
- Baylor is replacing four of its five starters and 68% of its scoring from a season ago.
- BU had a total of 924 games of NCAA experience on the roster last season, and begins this season with just 550.
- The Bears welcome in a top-15 recruiting class, headlined by Preseason Big 12 Freshman of the Year, Ja'Kobe Walter
- Walter is BU's third-straight preseason freshman of the year (Kendall Brown & Keyonte George)
- Walter is joined by a pair of four-star freshmen in Yves Missi and Miro Little
- Walter joined his teammates Jalen Bridges and RayJ Dennis as Preseason All-Big 12 Honorable mention selections
- Dennis played two seasons each at Boise State (2019-21) and Toledo (2021-23)
- The Plainfield, III. native, is coming off MAC Player of the honors last season with the Rockets after averaging 19.5 points, 4.3 rebounds and 5.8 assists per game.
- Baylor was picked fourth in the 2023-24 Big 12 Preseason Coaches' Poll. This marks the 13th time in the last 16 seasons that BU has been picked to finish in the top half of the league. The Bears were picked in the lower half of the league in each of the conference's first 12 seasons.
- BU is one of just five schools to be ranked No. 1 in the AP Poll in at least two of the last four seasons
- Twelve of Baylor's 13 starting point guards during the Drew era have earned All-Big 12 recognition.
- The Bears are 13-3 in the last 16 games against AP Top-10 teams, beating Nos. 5, 9, 6, 6, 10, 6, 1, 6, 8, 5, 8, 9 and 8.
- BU has won 78-straight when shooting a higher percentage than its opponent (last loss March 2, 2019 at K-State).
- BU is playing its 346th game as a ranked team under Scott Drew Baylor was ranked in just two of 2,197 games over the program's 97 seasons prior to Drew.

TEAM INFORMATION			BAYLOR 2022-23 STATS						
BAYLOR (0-0, 0	.0 Rig 12)	#	P	NAME	YR	PPG			MPG
Ranking Head Coach Career Record BU Record vs. Auburn	20 – AP, 17 – Coaches Scott Drew (Butler, 1993) 440-244 (22nd season) 420-233 (21st season) 2-0	2 13	F G G FJ	RayJ Dennis+ Jalen Bridges Jayden Nunn% Langston Love I. Tchamwa Tchatchow Josh Ojianwuna	Sr. Jr. Jr. Fr. Sr. Fr.	19.5 10.3 9.3 6.3 5.1 4.2	4.3 5.6 2.5 2.2 4.8 3.5	5.8 1.0* 1.5 0.8 0.3* 0.4*	33.8 27.3 28.4 16.7 18.5 13.1
AUBURN (0-0,	O-O SEC) RV — AP, RV — Coaches	33 20 1	-	Caleb Lohner Austin Sacks Miro Little	Jr. Jr. Fr.	3.2 0.0 —	3.5 0.0 —	0.3 0.0 —	12.2 0.9 —
Head Coach Career Record Auburn Record vs. Baylor	Bruce Pearl (Boston College — 1982) 635-256 (29th season) 173-111 (10th season) 0-1	4 12 21 25	C	Ja'Kobe Walter Dantwan Grimes Yves Missi Omar Adegbola	Fr. Jr. Fr. Fr.	- - - -	- - - -	_ _ _ _	_ _ _ _
SID	Marlene Navor — mnavor@auburn.edu	* -	bloc	ks per game, +- Transfe	r from	Toledo,	%- Trar	nsfer fro	m VCU

PRONUNCIATIONS

Omar ADEGBOLA
RAYJ Dennis
DANTWAN Grimes
John JAKUS
MIRO Little
YVES MISSI
YANIS NDJONGA
AH-deg-bowl-uh
RAY-jay
DAN-twan
JAYK-us
MER-oh
YVES MEE-see
YANIS NDJONGA
AH-deg-bowl-uh
RAY-jay
DANI-twan
DAN-twan
DAN-t

Caleb **LOHNER** LOH-ner

Josh OJIANWUNA Oh-JON-wuh-nuh
Jonathan TCHAMWA TCHATCHOUA

CHOM-wuh CHAA-chew-wuh

JA'KOBE Walter Juh-COBY

BAYLOR IN THE RANKINGS

 WEEK
 W/L
 AP
 COACHES

 Preseason
 0.0
 20th (431)
 17th (258)

ACTIVE STREAKS

CONSECUTIVE STARTS

- 86 Jalen Bridges (34 at BU)
- 69 RayJ Dennis (O at BU)
- 62 Javden Nunn (O at BU)
- 55 Jauden Nunn (O at BU)

CONSECUTIVE GAMES PLAYED

- 129 RayJ Dennis (O at BU)
- 97 Jalen Bridges (34 at BU)
- 96 Caleb Lohner (34 at BU)
- 55 Jayden Nunn (O at BU)
- 12 Jonathan Tchamwa Tchatchoua

CONSECUTIVE GAMES WITH 3-POINTER

4 RayJ Dennis (0 at BU)

CONSECUTIVE GAMES WITH 10+ POINTS

49 RayJ Dennis (O at BU)

PARTICIPATION

CAREER STARTS

109	RayJ Dennis (0 at BU)
86	Jalen Bridges (34 at BU)
64	Jayden Nunn (0 at BU)
44	Caleb Lohner (O at BU)

11 Jonathan Tchamwa Tchatchoua (0 at BU)

2 Langston Love

CAREER GAMES PLAYED (NCAA)

129 RayJ Dennis (0 at BU)

97 Jonathan Tchamwa Tchatchoua (64 at BU)

96 Caleb Lohner (34 at BU) 95 Jalen Bridges (34 at BU) 66 Jayden Nunn (0 at BU) 30 Langston Love

29 Josh Ojianwuna

8 Austin Sacks

QUICK HITS

- With back-to-back Big 12 titles in 2020-21 & 2021-22, BU became one of just three Big 12 teams to win back-to-back conference titles
- Selected 16th overall by the Utah Jazz in June's NBA Draft, Keyonte George gave BU three-straight lottery picks
 for the first time in program history (Jeremy Sochan 9th overall to San Antonio in 2022 Davion Mitchell 9th
 overall to Sacramento in 2021).
- The Bears have had 11 picks in the last 11 drafts, which is the most in the state of Texas and second-most in the Big 12 since 2012
- Baylor is one of two schools to have three-straight top-20 picks in the NBA Draft.
- Baylor is on a school-record streak of 11-consecutive postseason appearances, the nations fifth-longest active streak
- The Bears have gone to nine NCAA Tournaments and two National Invitation Tournaments since 2012.
- BU is 54-6 in home games over the last four seasons.
- Baylor will play its final games at the famed Ferrell Center this season, before opening up brand new Foster Pavilion in January.
- •The Ferrell Center has been home to Baylor basketball since 1988-89
- Baylor holds 384-169 record with over 3.2 million men's basketball fans coming through the turnstyles in the building's 35-year history.
- Baylor has reached the 25-win milestone in three of the last four seasons and in 7 of the last 14 years. Prior to that, BU reached 25 wins just once in the program's first 103 years (25-5 in 1945-46).
- Baylor is 27-11 against ranked teams over the last four seasons, including a 16-5 mark away from home.
- Baylor's 54-14 Big 12 record over the last four seasons is the best record of any Power-5 team.
- Head coach Scott Drew is in his 21st season at Baylor with a school-record 420 career victories.
- Drew is tied for the eighth longest-tenured head coach in Division I men's college basketball.
- Baylor is playing its 654th game of the 21-year Drew era more than half (346) have been as a ranked team.
- Over the last 4 seasons, Baylor is 83-10 when leading at the half and 103-13 when taking a 2nd-half lead.
- Baylor spent a school-record 54-straight weeks ranked in the top-10 of the AP Poll, from Dec. 16, 2019-Dec 5, 2022.
- BU set a school-record streak of 65-straight weeks ranked in the AP Top 25 (previous record was 25). The streak lasted from Nov. 5, 2019 to Jan 9, 2023 (1,161 Days).
- Baylor has been ranked in all 25 spots in the AP Top 25 at some point in the last 8 years.
- Baylor has been No. 1 ranked in 4 of the last 7 seasons (Gonzaga, Duke and Kansas are only others).
- Baylor and Kansas are the only Power-5 schools to win 18+ games every year since 2008.
- Baylor has built leads of 10+ points in 51 of 74 games since the start of the 2021 NCAA Tournament (48-3 record).
- BU has built double-digit leads in 97 of 128 games over the last four seasons (92-5).
- Baylor has won 89% of its games when leading at the half since 2011-12 (232-28).
- Entering 2023-24, Baylor is 295-117 over the last 12 seasons, averaging 24.5 wins per season since 2011-12.
- Baylor's 295 wins since 2011-12 are second-most in the Big 12 behind only Kansas (332).
- Baylor is 386-164 since 2007-08, the first year Drew's staff had a full allotment of scholarships.
- Twelve of Baylor's 13 starting point guards under Drew have earned All-Big recognition (17 of last 18 seasons).
- Baylor has made at least one 3-point FG made in 1,030 straight games the last time Baylor failed to make a 3-pointer was over 33 years ago, on Feb. 21, 1990 vs. Texas Tech (0-8).
- BU got to .500 as a program on 2/15/2020 with a 70-59 win over West Virginia.

2023-24 BAYLOR BASKETBALL ROSTER

NO.	NAME	POS.	HT.	WT.	CL.	EXP.	HOMETOWN/HIGH SCHOOL (PREVIOUS COLLEGE)
1	Miro Little	G	6-4	185	Fr.	HS	Tampere, Finland/Sunrise Christian
2	Jayden Nunn	G	6-4	190	Jr.	TR	Flint, Mich./ Dream City Christian School (VCU)
4	Ja'Kobe Walter	G	6-5	195	Fr.	HS	McKinney, Texas/ Link Academy
10	RayJ Dennis	G	6-2	185	RSr.	TR	Plainfield, III./ Oswego East (Toledo)
11	Jalen Bridges	F	6-9	225	Sr.	1L	Fairmont, W.Va./Fairmont Senior HS (West Virginia)
12	Dantwan Grimes	G	6-2	190	RJr.#	RS	Ocala, Fla./PHS Academy (Kilgore)
13	Langston Love	G	6-5	210	RSo.^	1L	Universal City, Texas/Montverde Academy
15	Josh Ojianwuna	F	6-10	230	So.	1L	Asaba, Nigeria/NBA Global Academy
20	Austin Sacks	F	6-7	200	Sr.	SQ	Encino, Calif./Oakwood HS (Santa Clara)
21	Yves Missi	C	7-0	235	Fr.	HS	Yaounde, Cameroon/Prolific Prep
23	Jonathan Tchamwa Tchatchoua	a F	6-8	250	RSr. [%]	3L	Douala, Cameroon/NBA Global Academy - Australia (UNLV)
25	Omar Adegbola	G	6-4	205	Fr.	HS	Houston, Texas/Montverde Academy
33	Caleb Lohner	F	6-8	235	Sr.	TR	Flower Mound, Texas/Watsatch Academy (BYU)
41	Yanis Ndjonga	F	6-7	210	Jr.	TR	Yaounde, Cameroon/College François-Xavier Vogt (New Mexico Military Institute)
۰,							11 "

% - sat out 2019-20 season as redshirt

^- sat out 2021-22 as redshirt

- sat out 2022-23 as redshirt

COACHING STAFF

Head Coach: Scott Drew (Butler, 1993), 21st season at Baylor (22nd season as Division I head coach)

Associate Head Coach: Alvin Brooks III (Idaho State, 2002), eighth season at Baylor

Associate Head Coach: John Jakus (Trinity International, 1999), seventh season at Baylor

Assistant Coach: Jared Nuness (Valparaiso, 2001), 14th season at Baylor

Special Assistant to the Head Coach: Bill Peterson (Eckerd, 1979), seventh season at Baylor

Director of Basketball Operations: Luke Simons (Purdue, 2000), second season at Baylor

Director of Video Operations: Ty Beard (Baylor, 2009), seventh season at Baylor

Director of Player Development: Tweety Carter (Baylor, 2010) second season

Director of Recruiting Operations: Jason Smith (Baylor, 2011), third season at Baylor

ONE OF THE GREATEST REBUILDS IN NCAA HISTORY

- Scott Drew became Baylor's head coach in 2003, starting of one of the greatest rebuilds in NCAA history.
- Drew is one of 10 active men's Division I coaches with at least 400 wins at their current school.
- Drew is one of 2 active coaches to have won an NCAA Title and an NIT Title. He is the only active coach to have won both at the same school (John Calipari NCAA: Kentucky, NIT: Memphis).
- Drew was named 2020 NBC Sports National Coach of the Year and 2017 Basketball Times National COY.
- Drew is now in his 21st season at Baylor and is the school's all-time wins leader (420).
- Baylor has a .701 winning percentage (386-164) since Drew's first year with no scholarship restrictions in 2007-08 and a .716 winning percentage (295-117) over the last 12 seasons since 2011-12.
- Drew (52) is the second-youngest active collegiate head coach to win a National Championship.
- In Drew's first 20 seasons at Baylor, 54 players have gone on to professional careers.
- Was announced as a member of the Texas Sports Hall of Fame Class of 2023.
- He is the 23rd BU player or coach to be inducted into the Texas Sports Hall of Fame

NATION'S-BEST 27-11 VS. RANKED TEAMS OVER LAST FOUR SEASONS

- Baylor is a nation's-best 27-11 against AP Top-25 ranked teams since 2019-2020.
- BU is 11-3 at home vs. ranked teams in the last 3 seasons wins vs. #12 Arizona (Dec. 2019), #18 Butler (Dec. 2019), #14 West Virginia (Feb. 2020), #9 Kansas (Jan. 2021), #17 Oklahoma State (March 2021), #18 Texas Tech (March 2021), #6 Villanova (Dec. 2021), #20 Texas (Feb. 2022), #5 Kansas (Feb. 2022), #9 Kansas (Feb. 2023) and #8 Texas (Feb. 2023) and losses by 3 points to #3 Kansas (Feb. 2020) and #19 Texas Tech (Jan. 2022).
- The record includes 16-7 away from home, with neutral wins vs. #17 Villanova (Nov. 2019), vs. #5 Illinois (Nov. 2020), vs. #18 Villanova (March 2021), vs. #10 Arkansas (March 2021), vs. #6 Houston (April 2021), #1 Gonzaga (April 2021), #8 UCLA and #14 Gonzaga, with road wins at #22 Texas Tech (Jan. 2020), at #4 Kansas (Jan. 2020), at #15 Texas Tech (Jan. 2021), at #6 Texas (Feb. 2021), at #6 West Virginia (March 2021), at #8 Iowa State (January 2022), at #21 Texas (Feb. 2022) and at #17 TCU (Feb. 2023).

TIGERS AND BEARS OH MY

- Tuesday marks the third meeting between Baylor and Auburn in the Scott Drew Era, with BU holding a 2-0 mark.
- The two last met in January of 2021, when Baylor topped the Tigers 84-72 in Waco en route to the program's first-ever NCAA title
- Adam Flagler poured in 19 points and Matthew Mayer had a pair of highlight-reel dunks to help the secondranked Bears remain undefeated on their championship run.
- The only other neutral-site meeting between the two was a 59-44 Baylor win in the first round of the All-College Classic on December of 1948, in Oklahoma City.
- Since 2012-13, Scott Drew is 13-7 against SEC foes, including an 8-2 mark in the 10-year run of the Big 12/SEC Challenge.

FAREWELL TO FERRELL

- BU has played in the Ferrell Center since 1988, and holds a 384-169 record all-time.
- LaceDarius Dunn holds the individual scoring record at the Ferrell Center when he scored 43 against Morgan State on 1/4/2011.
- The team record is 118 points by BU against Savannah State on 12/17/2017. The Bears got within one point of that in a 117-52 win over MVSU in the season opener last season (11/7/22).
- Three of the top six crowds in Ferrell Center history have come in the last four seasons (10,628 vs. KU 2/26/22, 10,627 vs. Arkansas 1/28/23 and 10,627 vs. Kansas 2/22/20)

BAYLOR PARTNERS WITH CITY OF WACO ON \$700 MILLION RIVERFRONT PROJECT

- Baylor and the City of Waco have partnered on a \$700 million riverfront development project, headlined by the \$212 million Foster Pavilion, the future home for Baylor's national champion basketball programs.
- Foster Pavilion (capacity 7,500) will be located along the Brazos River on the opposite side of I-35 from McLane Stadium.
- BU is set to begin playing games in the new Pavilion beginning on Jan. 2, 2024, as the Bears welcome in Cornell.
- Development Centers for both basketball programs are included in the 245k square foot Foster Pavilion project and is expectd to be completed in the summer of 2024.

MILESTONE WATCH

- RayJ Dennis will play his 130th game (110th start) on Tuesday, and is just 14 points shy of 1,500 (1,486) and 22 assists shy of 500 (478) for his career.
- Jalen Bridges has 450 rebounds in his career and is 208 points away from 1,000 for his career (792).
- With a game played on Tuesday night, Bridges will be just four games shy of 100 for his career (95).
- Caleb Lohner will play his 97th career game on Tuesday, leaving him three games shy of 100 for his career.
- Jonathan Tchamwa Tchatchoua will play in his 98th career game, leaving him two games shy of 100.
- Tchatchoua is 44 points away from 500 in his Baylor career (456).
- Langston Love is 10-points shy of 200 for his career (190).



SCOTT DREW HEAD COACH 20TH SEASON AT BAYLOR

THE DREW FILE

PERSONAL

Birthdate: Oct. 23, 1970 Birthplace: Kansas City, Mo.

Family: Wife, Kelly; daughter Mackenzie, sons Peyton and Brody

EDUCATION

College: Butler, 1993; Valparaiso, 1994 (Master's)

COACHING EXPERIENCE

1993-01 Valparaiso (assistant coach)
2001-02 Valparaiso (associate head coach)
2002-03 Valparaiso (head coach)
2003-pres. Baylor (head coach)

THE DREW WORKSHEET

YEAR	SCHOOL	OVERALL	CONF.
2002-03	Valparaiso	20-11	12-2
2003-04	Baylor	8-21	3-13
2004-05	Baylor	9-19	1-15
2005-06‡	Baylor	4-13	4-12
2006-07	Baylor	15-16	4-12
2007-08	Baylor ¹	21-11	9-7
2008-09	Baylor ²	24-15	5-11
2009-10	Baylor ¹	28-8	11-5
2010-11	Baylor	18-13	7-9
2011-12	Baylor ¹	30-8	12-6
2012-13*	Baylor ²	23-14	9-9
2013-14	Baylor ¹	26-12	9-9
2014-15	Baylor ¹	24-10	11-7
2015-16	Baylor ¹	22-12	10-8
2016-17	Baylor ¹	27-8	12-6
2017-18	Baylor ²	19-15	8-10
2018-19	Baylor ¹	20-14	10-8
2019-20	Baylor ³	26-4	15-3
2020-21	Baylor ¹	28-2	13-1
2021-22	Baylor ¹	27-7	14-4
2022-23	Baylor ¹	23-11	11-7
TOTAL	21st season	440-244	188-164
BAYLOR	20th season	420-233	176-162

‡ Baylor played no non-conference schedule due to NCAA sanctions.

* Two of Baylor's wins were credited to interim head coach Jerome Tang. ! NCAA Tournament Appearances | ² NIT Appearances | ³ COVID-19 pandemic

DREW VS. 2023-24 OPPONENTS

DREW VS. 2023-24 OPPONENTS	5
OPPONENT	CAREER
Auburn	2-0
BYU	3-0
Cincinnati	0-1
Cornell	0-0
Duke	0-1
Gardner-Webb	0-0
Houston	1-0
Iowa State	20-16
John Brown	1-0
Kansas	8-28
Kansas City	2-1
Kansas State	18-18
Mississippi Valley	2-0
Nicholls	3-0
Northwestern State	4-0
Oklahoma	19-23
Oklahoma State	25-18
Seton Hall	0-0
Texas	21-22
TCU	17-5
Texas Tech	24-15
UCF	0-0
West Virginia	16-8
CAREER W-L TOTAL	440-244

MISCELLANEOUS STATISTICS
Current Streak Lost 1
Current Home StreakLost1
Current Neutral StreakLost 1
Current Road Streak
Last Win March 17 vs. UCSB (74-56)
Last Home Win Feb. 25 vs. No. 8 Texas (81-72)
Last Neutral Win March 17 vs. UCSB (74-56)
Last Road WinFeb. 27 at Oklahoma State (74-68)
Last LossMarch 19 vs. Creighton (85-76)
Last Home Loss March 4 vs. Iowa State (58-73)
Last Neutral LossMarch 19 vs. Creighton (85-76)
Last Road Loss Feb. 21 at No. 14 Kansas State (65-75)

2022-23 RECORD BY STARTING LINEUP

George (g), Flagler (g), Cryer (g), Bridges (f), Thamba (f)19-10	0
Love (g), Flagler (g), Cryer (g), Bridges (f), Thamba (f) 1-	0
George (g), Bonner (g), Love (g), Bridges (f), Thamba (f)1-	0
George (g), Bonner (g), Cryer (g), Bridges (f), Thamba (f) 1-	0
George (g), Flagler (g), Bonner (g), Bridges (f), Thamba (f)1-	1

DECORD WHEN			
RECORD WHEN	202	3-24	DREW
	ALL	3·24 B12	ERA
Leading or tied at halftime	0-0	0-0	341-56
Trailing at halftime	0-0	0-0	81-177
Shoot 50 percent or higher	0-0	0-0	188-12
Shoot lower than 50 percent	0-0	0-0	233-222
Shoot higher pct than opponent	0-0	0-0	355-29
Shoot lower percentage than opp	0-0	0-0	67-204
Opp. shoot lower than 50 percent	0-0	0-0	391-124
Opp. shoot 50 percent or higher	0-0	0-0	31-109
Score fewer than 60 points	0-0	0-0	18-54
Score 60-plus points	0-0	0-0	404-180
Score 70-plus points Score 80-plus points	0-0 0-0	0-0	347-79 179-15
Score 90-plus points	0-0	0-0	72-4
Score 100-plus points	0-0	0-0	27-0
Opp. score fewer than 50 points	0-0	_	44-1
Opp. score fewer than 60 points	0-0		154-9
Opp. score fewer than 70 points Opp. score fewer than 80 points Opp. score 80-plus points Opp. score 90-plus points	0-0 0-0 0-0 0-0	0-0 0-0 0-0	303-57 398-153 21-80 3-22
More rebounds than opponent Equal/fewer rebounds than opp.	0-0	0-0	312-90
	0-0	0-0	110-143
Fewer turnovers than opp.	0-0	0-0	232-78
Equal/more turnovers than opp.	0-0	0-0	190-155
Games decided by 5 or fewer pts	0-0	0-0	83-68
OT games	0-0	0-0	21-7
Games as a ranked team	0-0	0-0	256-87
Games vs. AP ranked opponents	0-0	0-0	68-110
Games following a win	0-0	0-0	296-132
Games following a loss	0-0	0-0	125-101
More points in paint than opp.	0-0	0-0	289-92
Equal/fewer pts in paint than opp.	0-0	0-0	133-141
More points off TO than opp.	0-0	0-0	270-80
Equal/fewer pts off TO than opp.	0-0	0-0	152-153
More bench points than opp.	0-0	0-0	253-116
Equal/fewer bench points than opp.	0-0	0-0	169-117
More 2nd-chance points than opp.	0-0	0-0	256-125
Equal/fewer 2nd-ch. pts than opp.	0-0	0-0	166-108
Playing in November	0-0		90-18
Playing in December	0-0	0-0	94-20
Playing in January	0-0	0-0	97-69
Playing in February Playing in March	0-0 0-0	0-0	81-75 55-51
Playing in April	_	-	4-1

NOTABLE STREAKS

- Baylor has taken a lead in 152-consecutive games (last wire-to-wire loss Dec. 1, 2018 at Wichita State).
- BU has won 78-straight when shooting a higher percentage than its opponent (last loss March 2, 2019 at K-State).
- Baylor has won 44-straight games when shooting 50% or higher (last loss March 18, 2018 vs. Mississippi State).
- Baylor has made 2 or more 3-pointers in 179 consecutive games (last on Jan. 2, 2018 vs. TCU).
- Baylor has made at least one 3-point FG made in 1,030 straight games the last time Baylor failed to make a 3-pointer was over 33 years ago, on Feb. 21, 1990 vs. Texas Tech (0-8).
- BU has appeared in 12-straight AP Polls, the 12th-longest streak in the nation.

WALKED THE WALK, NOW TALKING THE TALK

- Former BU Player Pat Nunley (1978-81) is entering his 43rd season as a radio analyst for Baylor men's basketball.
- Nunley was named to the Baylor Hall of Fame class of 2023, enshrined on Nov. 3, 2023.
- Playing alongside Southwest Conference Hall of Famer Terry Teagle and first-round pick Vinnie Johnson, Nunley averaged a career-best 12.3 points per game as a junior in 1979-80.
- Nunley started for four years with the Bears, and was named the Bill Henderson SWC Sportsman of the year in 1981.
- His fellow 2023 inductees include J.D. Walton (Football), Ken Quesenberry (football), Max Muncy (baseball), Denes
 Lukacs (tennis), Stan Curry (track and field), Sandy Forsythe Massey (track and field) and Tiffany Townsend (track
 and field).

ELEVEN CONSECUTIVE POSTSEASON BERTHS

- Baylor is on a school-record streak of 11-consecutive postseason berths and has appeared in 14 of the last 15
 postseasons. BU made seven postseason appearances in the program's 97 seasons prior to the Scott Drew era.
- Baylor is 1 of 8 teams to appear in every postseason since 2012, joining Gonzaga, Iona, Kansas, Michigan State, Oregon, Saint Mary's and Virginia.
- BU earned NCAA bids in 2012, 2014, 2015, 2016, 2017, 2019, 2021, 2022, and 2023 and NIT bids in 2013 and 2018.
- Baylor has appeared in 13 of 14 postseasons since 2008. Prior to that, Baylor's only postseason berths were in 1946 (NCAA), 1948 (NCAA), 1950 (NCAA), 1987 (NIT), 1988 (NCAA), 1990 (NIT) and 2001 (NIT).

THREE-STRAIGHT TOP-THREE SEEDS

- Last season, Baylor earned its third-straight top-three seed for a third-straight NCAA Tournament joining Kansas, Gonzaga and Purdue as the only four teams to accomplish that.
- 2023 marked the fourth time BU has earned a No. 3 seed after also doing it in 2010, 2012, 2015 and 2017.
- Baylor has earned a top-3 seed in 7 of the last 13 NCAA Tournaments.
- BU is 17-6 in NCAAT games as the higher seed, but 2021 was the first time as a higher seed after the Sweet 16.
- BU is 3-5 in NCAAT games as the lower/same seed, though four of those five losses were to top-2 seeds.

A TOP-25 STAPLE

- BU has now been ranked in 71 of the last 72 AP Polls.
- BU spent a school-record 54 weeks in the AP Top-10 from Dec. 16, 2019-Dec. 5, 2022.
- Baylor set a school-record streak of 65-straight weeks ranked in the AP Top 25 (previous record was 25). The streak lasted from Nov. 5, 2019 to Jan 9, 2023 (1,161 Days).

THE BIG 12'S MOST WINS ON CONFERENCE CHALLENGES

- Baylor is 13-4 in conference challenges 8-2 in Big 12/SEC Challenge, 3-1 in Big 12/Pac-12, 2-1 in Big 12/Big East.
- Baylor's 13-4 record in conference challenges (Big 12-Big East, Big 12/SEC, Big 12/Pac-12) is best in the Big 12, followed by Kansas at 11-7, OSU at 11-7, Texas Tech at 10-8, Iowa State at 9-8, Texas at 8-8, OU at 9-9, TCU at 6-7, K-State at 6-11 and WVU at 5-9.

SUCCESS IN TOURNAMENTS

- Baylor is 40-13 in regular-season tournaments during the Drew era, including titles in 4 of the last 5 tournaments.
- BU is 27-5 in its eight regular-season tournaments since 2013-14, going 3-1, 3-1, 3-1, 4-0, 4-0, 3-1, 3-0, 3-0 and 1-1.
- BU advanced to championship games in the 2007 Paradise Jam (won), 2008 76 Classic (lost), 2011 Las Vegas
 Classic (won), 2013 Maui Invitational (lost), 2014 Las Vegas Invitational (lost), 2016 Battle 4 Atlantis (won), 2017
 Hall of Fame Classic (won), 2019 Myrtle Beach Invitational (won) and 2021 Battle 4 Atlantis (won).
- Baylor has won six regular-season tournament titles under Drew 2021 Battle 4 Atlantis, 2019 Myrtle Beach Invitational, 2017 Hall of Fame Classic, 2016 Battle 4 Atlantis, 2011 Las Vegas Classic and 2007 Paradise Jam.

RANKED IN EVERY AP TOP 25 SPOT IN LAST 8 YEARS

- Baylor has been ranked in every AP Top 25 spot at some point in the last 8 years (since March 2, 2015).
- The Bears were ranked in every AP Top 10 spot at some point over the last three seasons (since Dec. 6, 2021).
 RANK LAST TIME

No. 1 – Jan. 10, 2022 No. 2 – Dec. 6, 2021 No. 3 – March 7, 2022 No. 4 – March 14, 2022 No. 14 - Feb. 6, 2023 No. 15 – Feb. 1, 2016 No. 16 – Oct. 21, 2019 No. 17 – Jan. 23, 2023 No. 5 - Nov. 14, 2022 No. 18 - Dec. 2, 2019 No. 19 – Jan. 2, 2023 No. 20 – Oct. 16, 2023 No. 6 - Nov. 28, 2022 No. 7 – Feb. 27, 2023 No. 8 - Jan. 31, 2022 No. 21 - Jan. 16, 2023 No. 22 – Nov. 20, 2017 No. 23 – Dec. 4, 2017 No. 9 – Feb. 20, 2023 No. 10 - March 6, 2023 No. 11 - March 13, 2023 No. 24 - Nov. 18, 2019 No. 12 - Dec. 26, 2022 No. 25 - Nov. 13, 2017 No. 13 - Jan. 18, 2016

SCOTT DREW COACHING TREE

- Four current Division I head coaches took their first DI head coaching jobs after stints on Scott Drew's BU staff.
- Jerome Tang is in his second year as head coach at Kansas State. He was a member of Drew's original Baylor staff in 2003-04 and spent 19 years with Drew.
- Grant McCasland is in his first season as head coach at Texas Tech. He spent five years as a Baylor assistant before taking over as Arkansas State head coach for one season in 2016-17.
- Matthew Driscoll is in his 15th season as head coach at North Florida after six seasons as a Baylor assistant.
- Paul Mills is in his first season as head coach at Wichita State. He was a member of Drew's original Baylor staff in 2003-04 and spent 14 years with Drew, the final eight as an assistant coach.
- All four former assistants have led their teams to NCAA Tournaments Driscoll led UNF to the 2015 NCAA
 Tournament, while McCasland took UNT to the 2021 Second Round and Mills took ORU to the 2021 Sweet 16.
- Drew is 0-2 all time when facing a former assistant as a head coach.

PROTECTING HALFTIME LEADS

- Baylor is 113-12 when leading at halftime since the start of 2017-18.
- Baylor has won 89% of its games (232-29) when leading at the half in the last 10+ seasons ... 19-5 in 2022-23 20-3 in 2021-22, 24-0 in 2020-21, 21-2 in 2019-20, 15-3 in 2018-19, 15-0 in 2017-18, 18-3 in 2016-17, 18-2 in 2015-16, 21-7 in 2014-15, 18-2 in 2013-14, 17-1 in 2012-13 and 26-1 in 2011-12.
- BU has won 42% of games in which it's been tied or trailing at the half since 2011-12, going 63-86 in those.

SECOND-MOST WINS AMONG BIG 12 TEAMS IN LAST DECADE

- Baylor's 295-117 record since 2011-12 trails only Kansas (332-86) among Big 12 teams.
- Houston (184-118) is third, Cincinnati (282-119) is fourth, BYU (276-131) is fifth, West Virginia (244-161) is sixth, Texas (240-164) is seventh, Iowa State (237-162) is eighth, Oklahoma (229-161) is ninth, Kansas State (232-168) is 10th, UCF (210-163) is 11th, Texas Tech (220-174) is 12th, Oklahoma St. (217-176) is 13th and TCU (207-191) is 14th.
- Baylor has averaged 24.6 wins per season over the last 11 seasons since 2011-12.

NON-CONFERENCE HIGHLIGHTS

- Baylor is 13-2 against the Big East during the Drew era.
- The Bears are 18-11 against the SEC during the Drew era, including 13-7 since 2012-13.
- Baylor is 5-0 against Big Ten teams since 2016 with two wins over Michigan State and Wisconsin, along with a win over Illinois.
- The Bears are 11-1 against their last 12 Pac 12 opponents, with wins in each of their last 6 meetings against teams from out west.
- Drew is 6-6 against the ACC since BU's first year without scholarship restrictions in 2007-08.

POINT GUARDS THRIVE IN DREW'S SYSTEM

- Twelve of Baylor's 13 starting point guards during the **Scott Drew** era have earned All-Big 12 recognition.
- Baylor's starting point guard has earned All-Big 12 recognition in 17 of 18 seasons since 2004-05.
- Adam Flagler (2023), James Akinjo (2022), Jared Butler (2019, 2020, 2021), Davion Mitchell (2020, 2021), Makai Mason (2019), Manu Lecomte (2017, 2018), Lester Medford (2016), Kenny Chery (2014, 2015), Pierre Jackson (2012, 2013), Tweety Carter (2010), Curtis Jerrells (2007, 2008, 2009) and Aaron Bruce (2005, 2006, 2007) have earned All-Big 12 recognition.

2023-24 HONORS

JALEN BRIDGES

Preseason All-Big 12 (Honorable Mention)
Julius Erving Preseason Top-20

RAYJ DENNIS

Preseason All-Big 12 (Honorable Mention)

JA'KOBE WALTER

Preseason Big 12 Freshman of the Year Jerry West Award Preseason Top-20

ADJ. POINTS PE	R POSSESS	SION
GAME	BAYLOR	OPPONENT
vs. Auburn	_	_
John Brown	_	_
Gardner-Webb	_	_
Kansas City	_	_
vs. Oregon State	_	-
vs. Florida/Pitt	_	_
Nicholls	_	_
Northwestern State	_	_
Seton Hall	_	-
vs. Michigan State	_	-
vs. Duke	_	_
Mississippi Valley State	_	-
Cornell	_	_
at Oklahoma State	_	_
BYU	_	_
Cincinnati	_	-
at Kansas State	_	_
at Texas	_	_
TCU	_	_
at UCF	_	-
Iowa State	_	-
Texas Tech	_	_
at Kansas	_	_
Oklahoma	_	_
at West Virginia	_	_
at BYU	_	_
Houston	_	-
at TCU	_	_
Kansas	_	_
Texas	-	-
at Texas Tech	_	_

KENPOM RANKINGS (2023-24 SEASON)						
CATEGORY	NATIONAL	BIG 12				
Team Rankings — +23.13	7th	3rd				
Adj. Offensive Eff. — 112.1	5th	2nd				
Adj. Defensive Eff. — 89.0	20th	7th				

LARGEST	LEADS	& DEFI	CITS	
	W/L	HALFTIME	LARGEST	LARGEST
	SCORE	MARGIN	LEAD	DEFICIT
vs. Auburn	_	_	_	_
JOHN BROWN	_	_	_	_
GARDNER-WEBB	_	_	_	_
KANSAS CITY	_	_	_	_
vs. Oregon State	_	-	-	-
vs. Florida or Pitt	_	-	_	_
NICHOLLS	_	-	_	_
NWST	_	-	_	_
SETON HALL	_	-	_	_
vs. Michigan St.	_	_	-	_
vs. Duke	_	-	_	_
MISS. VALLEY	_	-	_	_
CORNELL	-	-	_	_
at Ok. State	-	-	_	_
BYU	_	-	-	_
CINCINNATI				
at Kansas State	_	_	_	_
at Nansas State	_	_	_	_
TCU	_	_	_	_
	_	_	_	_
at UCF	_	_	_	_
IOWA STATE	_	_	_	_
TEXAS TECH			_	
at Kansas	_	_	_	_
OKLAHOMA			_	
at West Virginia	_	_	_	_
at west virginia	_	_	_	_
at BYU	_	_	_	_
HOUSTON	_	_	_	_
at TCU	_	_	_	_
KANSAS	_	_	_	_
TEXAS	_	_	_	_
at Texas Tech	_	_	_	_

GAME TRE	NDS			
	W/L	TIME	TIME	TIME
	SCORE	LEADING	TRAILING	TIED
vs. Auburn	_	_	_	_
JOHN BROWN	_	_	_	_
GARDNER-WEBB	_	_	_	_
KANSAS CITY	_	_	_	_
vs. Oregon State	_	_	_	_
·				
vs. Florida or Pitt	_	_	_	_
NICHOLLS	_	_	_	_
NWST	_	_	_	_
SETON HALL	_	_	_	_
vs. Michigan St.	_	_	_	_
vs. Duke	_	_	_	_
MISS. VALLEY	-	_	_	_
CORNELL	-	_	_	_
at Oklahoma State	-	_	-	_
BYU	-	_	_	_
CINCINNATI	-	_	_	_
at Kansas State	-	_	_	_
at Texas	_	_	_	_
TCU	-	_	_	_
at UCF	_	_	_	_
IOWA STATE				
TEXAS TECH	_	_	_	_
at Kansas	_	_	_	_
OKLAHOMA	_	_	_	_
at West Virginia	_	_	_	_
at west virginia	_	_	_	_
at BYU	_	_	_	_
HOUSTON	_	_	_	_
at TCU	_	_	_	_
KANSAS	_	_	_	_
TEXAS	_	_	_	_
at Texas Tech	_	_	_	_
TOTAL		0:00 (—%)	0:00 (-%)	0:00 (—%)

54 PRO PLAYERS IN DREW ERA

- In Scott Drew's 20 years at Baylor, 54 of his players have gone on to professional careers.
- Eight Bears are currently on NBA rosters Kendall Brown (Pacers), Jared Butler (Wizards), Keyonte George (Jazz), Davion Mitchell (Kings), Royce O'Neale (Nets), Taurean Prince (Lakers), Jeremy Sochan (Spurs) and Ishmail Wainright (Trail Blazers).
- In addition to the eight current NBA players, eight more of Drew's former players have played in the NBA (most recent team) — Quincy Acy (Raptors), Freddie Gillespie (Raptors), Pierre Jackson (Mavs), Cory Jefferson (Suns), Perry Jones III (Thunder), Quincy Miller (Kings), Johnathan Motley (Clippers) and Ekpe Udoh (Jazz).
- With his selection to the rookie team in the Rising Stars Challenge in 2023, **Jeremy Sochan** became the first player in program history to be a participant in the NBA's All-Star Weekend.

HISTORY OF DEVELOPMENT WITH REDSHIRTS

- Baylor has a track record of success when redshirting players. Adam Flagler, Davion Mitchell, MaCio Teague, Freddie Gillespie, Mark Vital, Ekpe Udoh, Johnathan Motley, Cory Jefferson, Brady Heslip, Jo Lual-Acuil Jr. and Manu Lecomte have all gone on to professional careers after redshirting.
- Jonathan Tchamwa Tchatchoua redshirted in 2019-20 while sitting out to satisfy NCAA transfer rules,
 Langston Love redshirted during the 2021-22 season and Dantwan Grimes elected to redshirt for 2022-23.

BAYLOR BASKETBALL ON THE RADIO

- Baylor basketball is aired live via the Baylor Sports Media Network from Playfly on ESPN Central Texas and Flagship station 1660AM/92.3 FM ESPN Radio (KRZI) in Waco and worldwide on Sirius/XM Radio.
- Games are broadcast by the "Voice of the Bears" John Morris, who was named NSMA 2019 Texas co-Sportscaster of the Year on Jan. 13, 2020, and Baylor Hall of Famer Pat Nunley.
- Morris is in his 40th year doing BU broadcasts (29th full-time), and Nunley is in his 43rd season as analyst.
- All of Baylor's games can be heard live on the Internet at https://www.centexsportsfan.com.

OFFENSIVE REBOUNDING A BAYLOR STAPLE

- BU led the conference (2nd in the nation) in offensive rebound % (34.4%) according to KenPom in 2022-23.
- Baylor has ranked top-13 nationally in offensive rebounding percentage in nine of the last 10 seasons since 2013-14, including six times ranked in the nation's top-5. The Bears only cracked the top-20 once in Drew's first 10 years.
- Baylor finished ranked No. 13 nationally in 2021-22, No. 5 nationally in 2020-21, No. 8 in 2019-20, No. 2 in 2018-19, No. 9 in 2017-18, No. 3 in 2016-17, No. 4 in 2015-16, No. 1 in 2014-15 and No. 3 in 2013-14. Prior to that top-10 streak, BU's best rank was No. 16 in 2011-12.

BREAKTHROUGH IN BIG 12

- BU is 152-92 in Big 12 play in 14 seasons since 2010 after going 59-149 in the league's first 13 seasons.
- BU is 166-110 in Big 12 play in 16 seasons since 2008 after going 45-131 in the league's first 11 seasons.
- Baylor is 71-55 in Big 12 road games since 2012, second-best in the league behind only Kansas (81-47).
- BU has won 8+ Big 12 games in 12-straight seasons after winning 8+ just 3 times in the league's first 15 years.
- BU has double-digit Big 12 wins in five-straight seasons, 8 of the last 9 years and 10 of the last 14 seasons. BU
 didn't reach double-digit Big 12 wins in any of its first 13 years in the league before reaching 10+ for the first
 time in 2010.

DREW IS THIRD BIG 12 COACH TO REACH 150 CONFERENCE WINS

- Scott Drew joined Rick Barnes and Bill Self as the only coaches to reach 150 Big 12 wins on March 4, 2021 vs. OSU.
- Drew needed 136 games over 2,940 days for his first 50 Big 12 wins (50-86), 88 games over 1,821 days for his next 50 Big 12 wins (50-38) and only 77 games over 1,493 days for his next 50 Big 12 wins (50-27).

IMPRESSIVE NON-CONFERENCE NUMBERS AT HOME

- Baylor is 81-4 in its last 85 non-conference home games dating back to Dec. 12, 2012.
- Baylor is 145-16 in non-conference home games in the **Drew era**, including 117-8 since 2007-08.
- Baylor is 61-8 in home games against unranked opponents (including Big 12 play) since 2016-17.

GRADUATING 91 PERCENT OF SENIORS

- Since Scott Drew took over the Baylor Basketball program in 2003, 40 of 44 scholarship players who have
 played their final years of collegiate eligibility under Drew have graduated from Baylor.
- Players recruited by Drew to graduate at Baylor: Tim Bush, Patrick Fields, Aaron Bruce, Mamadou Diene, Delbert Simpson, Curtis Jerrells, Henry Dugat, Kevin Rogers, Tweety Carter, Josh Lomers, Ekpe Udoh, Fred Ellis, Quincy Acy, Anthony Jones, J'mison Morgan, A.J. Walton, Cory Jefferson, Brady Heslip, Gary Franklin, Kenny Chery, Royce O'Neale, Lester Medford, Rico Gathers, Taurean Prince, Al Freeman, Johnathan Motley, Ishmail Wainright, Manu Lecomte, Jo Lual-Acuil Jr., Nuni Omot, Jake Lindsey, King McClure, Freddie Gillespie, Devonte Bandoo, MaCio Teague, Jared Butler, Mark Vital, Flo Thamba, Matthew Mayer and Adam Flagler.

BEST IN TEXAS

- Baylor is 81-22 against in-state opponents since the start of the 2011-12 season, and the Bears have advanced deeper into postseason play than any of Texas' 23 Division I teams in five of the last ten seasons.
- BU is a combined 93-26 against Lone Star State teams over the last 14 seasons after going 10-27 against in-state teams in Scott Drew's first six seasons at Baylor (5-2 in 2022-23, 5-2 in 2021-22, 6-0 in 2020-21, 6-1 in 2019-20, 4-5 in 2018-19, 6-3 in 2017-18, 7-1 in 2016-17, 9-3 in 2015-16, 10-1 in 2014-15, 6-3 in 2013-14, 7-1 in 2012-13, 10-0 in 2011-12, 5-3 in 2010-11 and 9-1 in 2009-10).
- Additionally, 10 of the 30 NBA Draft picks from Texas colleges since 2012 have come from Baylor. Texas (seven), SMU (three), Texas Tech (three), Texas A&M (two), Houston (two), North Texas (one), TCU (one) and UT Arlington (one) have also had players selected in the last 10 NBA Drafts.

BIG 12 BOASTS SOME OF THE BEST

- The Big 12 has won two of the last three NCAA men's basketball national championships, played in three of the last four national championship games and appeared in four of the last five Final Fours.
- It's the only conference to have a representative in the title game in three of the last four seasons.
- in 2021 and 2022, The Big 12 becamse the first conference to win back-to-back national championships since the ACC in 2009 and 2010.
- 57% percent of the current Big 12 institutions have advanced to the Final Four since 2002, the highest percentage among conferences.
- The Big 12 finished first in conference NET average last season and has led the nation in NET/RPI ratings six of the last nine seasons. The Big 12 also led all leagues in strength of schedule.

		GAME 1 — AUBURN
DOUBLE-FIGUR	E GAM	ES
POINTS	23-24	CAREER
RayJ Dennis	_	77 (0 at BU)
Jalen Bridges	_	34 (19 at BU)
Jayden Nunn	_	25 (0 at BU)
Langston Love	_	10
Josh Ojianwuna	_	2
J. Tchamwa Tchatchoua	_	19 (18 at BU)
Caleb Lohner	_	18 (2 at BU)
REBOUNDS	23-24	CAREER
Caleb Lohner	23.24	11 (1 at BU)
J. Tchamwa Tchatchoua	_	11 (9 at BU)
Jalen Bridges	_	5 (1 at BU)
RayJ Dennis	_	4 (0 at BU)
Josh Ojianwuna	_	1
Josh Ojianwuna	_	'
ASSISTS	23-24	CAREER
RayJ Dennis	_	2 (0 at BU)
•		
NOURI F.NOURI FS	23.24	CARFER
DOUBLE-DOUBLES Ray, I Dennis	23-24	CAREER 5 (O at BU)
RayJ Dennis	23-24	5 (0 at BU)
RayJ Dennis J. Tchamwa Tchatchoua	23-24 - - -	5 (0 at BU) 5 (4 at BU)
RayJ Dennis J. Tchamwa Tchatchoua Jalen Bridges	23-24 - - -	5 (0 at BU) 5 (4 at BU) 3 (1 at BU)
RayJ Dennis J. Tchamwa Tchatchoua Jalen Bridges Caleb Lohner	23-24 - - - -	5 (0 at BU) 5 (4 at BU) 3 (1 at BU) 2 (0 at BU)
RayJ Dennis J. Tchamwa Tchatchoua Jalen Bridges	23-24 - - - - -	5 (0 at BU) 5 (4 at BU) 3 (1 at BU)
RayJ Dennis J. Tchamwa Tchatchoua Jalen Bridges Caleb Lohner	23-24 - - - - - - 23-24	5 (0 at BU) 5 (4 at BU) 3 (1 at BU) 2 (0 at BU)
RayJ Dennis J. Tchamwa Tchatchoua Jalen Bridges Caleb Lohner Josh Ojianwuna	- - - -	5 (0 at BU) 5 (4 at BU) 3 (1 at BU) 2 (0 at BU) 1
RayJ Dennis J. Tchamwa Tchatchoua Jalen Bridges Caleb Lohner Josh Ojianwuna	- - - -	5 (0 at BU) 5 (4 at BU) 3 (1 at BU) 2 (0 at BU) 1 CAREER
RayJ Dennis J. Tchamwa Tchatchoua Jalen Bridges Caleb Lohner Josh Ojianwuna 20 + POINTS RayJ Dennis Jalen Bridges Jayden Nunn	- - - -	5 (0 at BU) 5 (4 at BU) 3 (1 at BU) 2 (0 at BU) 1 CAREER 21 (0 at BU) 4 (2 at BU) 4 (0 at BU)
RayJ Dennis J. Tchamwa Tchatchoua Jalen Bridges Caleb Lohner Josh Ojianwuna 20 + POINTS RayJ Dennis Jalen Bridges	- - - -	5 (0 at BU) 5 (4 at BU) 3 (1 at BU) 2 (0 at BU) 1 CAREER 21 (0 at BU) 4 (2 at BU)
RayJ Dennis J. Tchamwa Tchatchoua Jalen Bridges Caleb Lohner Josh Ojianwuna 20 + POINTS RayJ Dennis Jalen Bridges Jayden Nunn	- - - -	5 (0 at BU) 5 (4 at BU) 3 (1 at BU) 2 (0 at BU) 1 CAREER 21 (0 at BU) 4 (2 at BU) 4 (0 at BU)
RayJ Dennis J. Tchamwa Tchatchoua Jalen Bridges Caleb Lohner Josh Ojianwuna 20 + POINTS RayJ Dennis Jalen Bridges Jayden Nunn Langston Love	- - - -	5 (0 at BU) 5 (4 at BU) 3 (1 at BU) 2 (0 at BU) 1 CAREER 21 (0 at BU) 4 (2 at BU) 4 (0 at BU) 1

SPECIALTY STATISTICS [PP - Paint; POT - Turnovers; 2nd - Second chance; BP - Bench, [BAYLOR-OPPONENT] OPPONENT PP POT 2ND BP

UPPUNENI	PP	PUI	2ND	BP	
vs. Auburn	_	_	_	_	_
John Brown	_	_	_	_	
Gardner-Webb	_	_	_	_	
Kansas City	_	_	_	_	
vs. Oregon State	_	_	_	_	
vs. Florida/Pitt	_	_	_	_	
Nicholls	_	_	_	_	
Northwestern State	_	_	_	_	
Seton Hall	_	_	-	_	
vs. Michigan State	_	_	_	_	
vs. Duke	_	_	_	_	
Mississippi Valley	_	_	-	_	
Cornell	_	_	_	_	
at Oklahoma State	_	_	_	_	
BYU	_	_	-	_	
Cincinnati	_	_	_	_	
at Kansas State	_	_	_	_	
at Texas	_	_	_	_	
TCU	_	_	_	_	
at UCF	_	_	_	_	
Iowa State	_	_	_	_	
Texas Tech	_	_	_	_	
at Kansas	_	_	-	_	
Oklahoma	_	_	_	_	
at West Virginia	_	-	-	-	
at BYU	_	_	_	_	
Houston	_	_	_	_	
at TCU	_	_	-	_	
Kansas	_	_	-	_	
Texas	_	_	_	_	
at Texas Tech	_	-	-	-	
BAYLOR TOTAL	0	0	0	0	
Baylor Average	0.0	0.0	0.0	0.0	
		0	•		
OPP TOTAL	0 0.0	0 0.0	0 0.0	0 0.0	
Opp Average	U.U	0.0	0.0	0.0	

RUN TRACKER		
GAME	BAYLOR	OPPONEN
Mississippi Valley State	24-0	5-0
Norfolk State	10-0	6-0
Northern Colorado	13-0	7-0
vs. #16 Virginia	8-0	14-0
vs. #8 UCLA	11-0	10-0
McNeese State	12-0	12-0
Marquette	6-0	14-0
Gonzaga	11-0	11-0
Tarleton	8-0	5-0
Washington State	7-0	6-0
Northwestern State	14-0	8-0
Nicholls	13-0	8-0
Iowa State	8-0	10-0
#17 TCU	7-0	6-0
Kansas State	7-0	9-0
West Virginia	8-0	6-0
Oklahoma State	13-0	10-0
Texas Tech	9-0	7-0
Oklahoma	6-0	7-0
#9 Kansas	9-0	8-0
Arkansas	10-0	13-0
#10 Texas	5-0	8-0
Texas Tech	11-0	6-0
Oklahoma	6-0	6-0
#17 TCU	9-0	6-0
West Virginia	8-0	9-0
#5 Kansas	8-0	13-0
#14 Kansas State	11-0	8-0
#8 Texas	18-0	16-0
Oklahoma State	9-0	9-0
Iowa State 11-0	10-0	
Iowa State	8-0	12-0
UCSB	9-0	9-0
Creighton	7-0	8-0

FERRELL CENTER RECORDS

BAYLOR

INDIVIDUAL

Points, Game: 43 — LaceDarius Dunn vs. Morgan State, 1/4/11

Points, Half: 29 — LaceDarius Dunn vs. Morgan State, 1/4/11 [2nd half]

Field Goals Made: 14 — Makai Mason vs. TCU, 2/2/19 [20 attempts]

Field Goals Attempted: 27 — LaceDarius Dunn vs. Hartford, 11/15/09 [11 made]

Field Goal Percentage (minimum 10 made):

91.7 - Terry Black vs. North Texas, 12/21/99 [11-of-12]

3-Point Field Goals Made: 10 — LaceDarius Dunn vs. Morgan State, 1/4/11 [18 attempts];

MaCio Teague vs. Texas Tech, 3/7/21 [12 attempts]

3-Point Field Goals Attempted: 18, twice — Aundre Branch vs. Tulsa, 1/5/93 [8 made];

LaceDarius Dunn vs. Morgan State, 1/4/11 [10 made]

3-Point Field Goal Percentage (minimum 5 made):

1.000 — John Lucas III vs. Cal State Fullerton, 11/29/01 [5-of-5]

Free Throws Made: 17 — Pierre Jackson vs. Arizona State, 3/22/13 [21 attempts] Free Throws Attempted: 21 — Pierre Jackson vs. Arizona State, 3/22/13 [17 made]

Free Throw Percentage (minimum 12 made):

1.000— David Wesley vs. Arkansas, 2/10/90 [12-of-12]

Rebounds: 28 - Rico Gathers vs. Huston-Tillotson, 1/21/15 Assists: 19 — Nelson Haggerty vs. Oral Roberts, 3/27/93

Blocked Shots: 10, twice - Brian Skinner vs. Eastern Washington, 11/29/97;

Ekpe Udoh vs. Morgan State, 1/6/10

Steals: 8 — Joey Fatta vs. Iowa State, 12/5/90

Turnovers: 9, twice - Terry Black vs. North Texas, 12/21/99;

A.J. Walton vs. Oklahoma State, 1/22/11

TEAM

Points, Game: 118 — vs. Savannah State, 12/17/17

Points, Half: 64 — vs. Oral Roberts, 3/27/93 [1st half]

Points, Combined: 226 - vs. Oral Roberts, 3/27/93

Margin of Victory: 69 — vs. Hardin-Simmons, 1/19/13 [107-38] Margin of Defeat: 31 — vs. Texas Tech, 2/11/95 [91-122]

Points in a Loss: 100 — vs. Texas, 1/23/95 [100-107, 0T]

Field Goals Made: 46, twice — vs. Texas State, 11/28/89 [95 attempts];

vs. Oral Roberts, 2/27/93 [82 attempts]

Field Goals Attempted: 95 - vs. Texas State, 11/28/89 [46 made]

Field Goal Percentage: .661 — vs. Texas Southern, 12/14/17 [41-of-62]

3-Point Field Goals Made: 18 - vs. Central Arkansas, 11/5/19 [33 attempts]

3-Point Field Goals Attempted: 37 — vs. Northwestern State, 11/27/02 [9 made]

3-Point Field Goal Percentage (minimum 10 made):

.706 - vs. Central Arkansas, 11/10/17 [12-of-17]

Free Throws Made: 36 - vs. Texas, 1/5/13 [45 attempts]

Free Throws Attempted: 49 - vs. Rice, 1/23/93 [33 made]

Free Throw Percentage (minimum 10 made): 1.000 - vs. TCU, 1/11/14 [21-of-21]

Rebounds: 69 - vs. North Texas. 12/17/88

Assists: 33 - vs. Oral Roberts, 3/27/93

Blocked Shots: 15 - vs. Morgan State, 1/6/10

Steals: 21 — vs. Iowa State, 12/5/90 Turnovers: 29 - vs. Alaska-Fairbanks, 11/30/99

FERRELL CENTER RECORDS

OPPONENT

INDIVIDUAL

Points, Game: 44 — Michael Beasley, Kansas State (2/23/08)

Points, Half: 28 - Michael Beasley, Kansas State (2/23/08) [1st half]

Field Goals Made: 17 — Ray Thompson, Oral Roberts (2/27/93) [32 attempts]

Field Goals Attempted: 32, twice - Ray Thompson, Oral Roberts (2/27/93) [17 made];

C.J. McCollum, Lehigh (11/9/12) [14 made]

Field Goal Percentage (minimum 10 made):

81.3 - Daniel Gibson, Texas (1/21/06) [13-of-16]

3-Point Field Goals Made: 9 — Daniel Gibson, Texas (1/21/06) [12 attempts]

3-Point Field Goals Attempted: 19 — Cory Carr, Texas Tech (2/15/97) [4 made]

3-Point Field Goal Percentage (minimum 5 made):

100.0, twice - Jeff Hawkins, Kansas (1/25/05) [5-of-5]; Darius Williams, Prairie View A&M (11/12/18) [5-of-5]

Free Throws Made: 15 — Michael Beasley, Kansas State (2/23/08) [15 attempts]

Free Throws Attempted: 19 — Damon Hancock, SMU (11/27/01) [12 made]

Free Throw Percentage (minimum 12 made):

1.000 — Michael Beasley, Kansas State (2/23/08) [15-of-15]

1.000 - Barry Brown, Kansas State (1/22/18) [12-of-12]

Rebounds: 23 - Tony Berg, UMKC (12/3/96)

Assists: 12, twice — last by Andres Torres, Hartford (11/15/09) Blocked Shots: 9 — Sagaba Konate, West Virginia (2/20/18) Steals: 7, several times - last by Xavier Henry, Kansas (1/20/10)

Turnovers: 9, four times - last by Brandon Riley, South Carolina State (11/22/11)

TEAM

Points, Game: 122 - by Texas Tech, 2/11/95 **Points, Half**: 65 — by Texas Tech, 2/11/95 [2nd half] **Points in a Loss**: 102 — by TCU, 2/27/93 [124-102] Field Goals Made: 39 - by Oklahoma, 2/26/05 [59 attempts] Field Goals Attempted: 81 — by Texas Tech, 2/11/95 [37 made] **Field Goal Percentage**: .661 — by Oklahoma, 2/26/05 [39-of-59] 3-Point Field Goals Made: 20 — by Savannah State, 12/17/17 [51 att]

3-Point Field Goals Attempted: 51 — by Savannah State, 12/17/17 [20 made]

3-Point Field Goal Percentage (minimum 10 made):

.625 - by Wichita State, 12/2/17 [10-of-16]

Free Throws Made: 28 — by Arizona, 12/7/19 [34 attempts] Free Throws Attempted: 36 - by South Carolina, 11/12/13 [25 made]

Free Throw Percentage (min. 10 made): .929 [13-of-14] - by Northwestern State, 12/8/15

Rebounds: 53 — by TCU, 12/7/02 Assists: 30 - by Texas Tech, 2/12/02

Blocked Shots: 13 - by West Virginia, 2/20/18 Steals: 18 - by Alaska-Fairbanks, 11/30/99

SERIE	SH	IIST(ORY VS. <i>A</i>	UBURN	
DATE	BU	OPP	LOCATION	W/L	SCORE
D27, 1948	_	_	Oklahoma City	W	59-44
D20, 1957	-	-	Auburn, Ala.	W	62-53
D6, 1958	_	_	Auburn, Ala.	L	60-71
D9, 1995	_	_	Waco, Texas	L	64-83
D14, 1996	-	-	Auburn, Ala.	W	68-63
M24, 2009	_	_	Auburn, Ala.	W	74-72
J30, 2021	2/2	_	Waco, Texas	W	84-72

Home: 1-1; Away: 3-1; Neutral: 1-0

Series Summary

10,094

Texas A&M

2/24/10

FERRELL CENTER

The Ferrell Center, home to Baylor's basketball and volleyball programs for more than 30 years, continues to undergo upgrades to maintain its standard as one of the region's finest facilities. The improvements have given the Bears the type of arena necessary to compete in the Big 12 Conference.

The most recent upgrade to the Ferrell Center was a new hardwood floor installed prior to the 2014-15 season. Baylor also added a state-of-the-art, center-hung video board built by Mitsubishi in October 2010. The video board includes four LED screens, each measuring 8.53 feet by 16.01 feet. The lower LED ring is 2.93 feet by 15.96 feet and the upper LED ring is 2.13 feet by 25.82 feet. Weighing in at nearly 22,000 pounds, the total project cost \$3.2 million. In addition to the center-hung video board, Baylor also installed four upper corner boards that have video capability; those boards display in-game individual and team statistics. Four floorlevel boards were installed as well as 12 upper arena ribbon boards located at each of the arena entrances.

Another major upgrade was the construction of the Lt. Jack Whetsel Jr. Practice Facility. The 42,990 square-foot addition includes the Hawkins practice courts, the Getterman Office Suites for the coaching staffs, and Gray's Gym, named by R.T. Gray in memory of his son, R.B. Gray. Other improvements include the Hall of Honor entry, the Stone Reception Room VIP area, as well as upgrades to the training room, media room and visiting locker room. The \$8 million Whetsel Practice Facility was dedicated on September 8, 2006. Previous upgrades to the Ferrell Center have included: new state-of-the-art locker rooms in 2004.

Built in 1988 at a cost of \$12.5 million, the gold-domed Ferrell Center is located on a 14-acre tract on the corner of University Parks Drive and Texas Highway 6 (LaSalle Avenue).

Capacity for basketball events is 10,284 and 6,000 for volleyball matches, while conventions, concerts, graduation exercises and convocations can seat 12,000.

The Ferrell Center is named in memory of Charles Robert Ferrell, who

died in 1967 during his sophomore year at Baylor. The arena is named in honor of Paul J. Meyer Sr., of Waco.

A major portion of the construction cost was provided by the estate of the late Mr. and Mrs. Monroe Ferrell of Houston, in memory of their son. Monroe Ferrell, a 1938 graduate of Baylor, operated a concrete pipe business in Houston until his death in December 1981, seven years after the death of his wife.

Other significant contributions came from Paul J. Meyer Sr., Emil H. Meyerhoff and the late J.E. and L.E. Mabee Foundation of Tulsa, Okla. Meyer is founder and chairman of the board of Success Motivation International, Inc., and of the Eureka Corporation. The Meyerhoff estate, through the auspices of executor Bill Patterson of McAllen, provided the University with a large gift.

Groundbreaking for the Ferrell Center was held July 1, 1987, and a women's basketball game between Baylor and Texas State on Nov. 25, 1988, was the first sporting event held. The first men's basketball game was Nov. 29, 1988, a loss to San Diego State.

The height of the facility is 111 feet, and the dome covers three acres and weighs 175 tons. Lighting capacity on the floor is 150-foot candles. The arena is designed with 42-tiered levels of seats, including nine rows of retractable seats at courtside. Banquet accommodations can be arranged for 1,000 people on the main floor.

The lower level of the building houses some of the finest basketball locker rooms in the country. Customized wooden cabinet lockers have been built for both the men's and women's locker rooms. Also, on the lower level are visiting team locker rooms, coaches' and officials dressing rooms, a warming kitchen, media room, interview room and general storage.

The Ferrell Center has been the site of Dallas Mavericks exhibition games, and the facility has also hosted the Mavericks' and Phoenix Suns' training camps. Former President Ronald Reagan spoke to a Republican political rally in the first event held under the golden dome in 1988.

3,287

3,998

3,319

5,856

4.835

RECORD

4-11

9-6

11-3

11-3

ATTENDANCE

49,297

59,968

59,092

46,459

81,983

67,693

YEAR-BY-YEAR ATTENDANCE

15

15

14

14

MISCELLANEOUS
SEASON
Most Games Played : 20 — 2012-13
Highest Attendance : 161,047 — 2022-23 [18 games]
Highest Average Attandance : 9,473 — 2022-23 [161,047 in 18 games]
Most Wins : 16 — 2014-15 [16-2]
Most Losses: 11 — twice; 1988-89 [4-11] and 2003-04 [6-11]
Fewest Wins: 4 — twice; 1988-89 [4-11] and 2005-06 [4-4]
Fewest Losses: 0 — 2020-21 [11-0]

Fewe	st Losses : 0 — 20	20-21 [11-0]				1995-96	14	50,586	3,613	7-0 7-7
						1996-97	17	72,860	4,286	14-3
TO	P 30 FERRE	LL CENTER CR	OWDS			1997-98	14	73,290	5,235	10-4
	ATTENDANCE	OPPONENT	DATE	W/L	SCORE	1998-99	15	40,338	2,689	5-10
1.	10,628	Kansas	2/26/22	W	80-70	1999-00	18	58,440	3,247	11-7
2.	10,627	Texas	3/5/11	L	54-60	2000-01	17	91,421	5,378	14-3
	10,627	Oklahoma State	1/7/17	W	61-57	2001-02	16	109,494	6,843	12-4
	10,627	Texas Tech	2/17/18	W	59-57	2002-03	16	108,292	6,768	10-6
	10,627	Kansas	2/22/20	L	61-64	0000.04	47	00.474	4.054	0.11
	10,627	Arkansas	1/28/23	W	67-64	2003-04	17	82,474	4,851	6-11
7.	10,617	Missouri	1/21/12	L	88-89	2004-05 2005-06	17 8	75,044 50,857	4,414 6,357	8-9 4-4
8.	10,596	Kansas	1/17/11	L	65-85	2005-06	o 18	109,174	6,065	13-5
9.	10,562	Texas	3/6/10	W	92-77	2007-08	16	116,015	7,251	12-4
10.	10,545	Texas A&M	3/5/08	L	57-71	2007-00	10	110,010	7,201	12-7
11.	10,521	Texas	2/16/08	L	77-82	2008-09	19	134,256	7,066	14-5
12.	10,499	Texas	2/25/23	W	81-72	2009-10	16	119,305	7,457	15-1
13.	10,496	Texas	1/26/02	L	63-69	2010-11	18	125,899	6,994	15-3
14.	10,475	Kansas	1/11/97	L	68-87	2011-12	17	134,541	7,914	14-3
15.	10,407	Texas A&M	2/14/09	W	72-68	2012-13	20	134,108	6,705	15-5
16.	10,393	Oklahoma	1/26/08	L	71-77	004044	4-	445.000		40.4
17.	10,343	Texas Tech	2/4/23	W	89-62	2013-14	17	115,696	6,806	13-4
18.	10,334	Kansas	2/8/12	L	54-68	2014-15 2015-16	18	119,691	6,650	16-2
19.	10,311	Texas	1/15/03	L	71-82	2016-17	19 17	121,790 120,109	6,410 7,065	14-5 15-2
20.	10,305	West Virginia	2/15/20	W	70-59	2017-18	19	120,703	6,332	14-5
21.	10,299	Texas	1/28/12	W	76-71	2017-10	10	120,004	0,002	14-0
22.	10,287	Kansas State	2/18/12	L	56-57	2018-19	18	111.916	6,218	13-5
23.	10,284	Miss. Valley State	11/7/22	W	117-53	2019-20	15	122,664	8,178	14-1
	10,284	Villanova	12/12/21	W	57-36	2020-21*	11	25,850	2,350	11-0
	10,284	Texas	2/12/22	W	80-63	2021-22	17	143,457	8,438	15-2
26.	10,219	Kansas	1/23/23	W	75-69	2022-23	18	161,047	9,473	15-3
27.	10,206	Oklahoma	1/23/16	L	72-82	Totals	563	3,215,478	5,711	384-169 (.694)
28.	10,193	Washington State	11/30/07	L	64-67					
29.	10,183	Colorado	1/6/01	W	61-56	* - max capa	city of 2,350	O due to COVID-19 restr	rictions	

YEARS

1988-89

1989-90


1990-91

1991-92 1992-93

1994-95

10 BAYLORBEARS.COM

70-66



11 — JALEN BRIDGES

F • 6-9 • 225 • SR. • 1L FAIRMONT, W. VA. (FAIRMONT SENIOR HS / WEST VIRGINIA)

SEASON HIGHS

Points: — FG: — FGA: — 3FG: — 3FGA: — FT: — FTA: — Rebounds: — Assists: — Turnovers: — Blocks: — Steals: — Minutes Played: —

CAREER HIGHS

Points: - 28 vs. lowa State (3/9/23)

FG: — 10 vs. Iowa State (3/9/23)
FGA: — 14 vs. Oklahoma State (1/11/22)
3FG: — 7 vs. Iowa State (3/9/23)
3FGA: — 8 vs. Texas Tech (2/5/22), vs. Iowa State (3/9/23)
FT: — 10 vs. Oklahoma State (1/11/22)
FTA: — 10 vs. Oklahoma State (1/11/22)
Rebounds: — 12 vs. TCU (3/4/21)
Assists: — 4 vs. UCLA (11/20/22), at KSU (2/21/23)
Turnovers: — 3, vs. Syracuse (3/21/21)
Blocks: — 5 vs. Pittsburgh (11/12/21)
Steals: — 3, five times
Minutes Played: — 48 vs. Oklahoma (2/13/21)

MISCELLANEOUS		
	23-24	BU RECORD
Double-Figure Points:	-	15-3
20+ Points:	_	1-1
5+ Assists:	-	_
Led team in Points:	_	3-1
Led team in Rebounds:	_	9-4
Led team in Assists:	-	2-0
Led team in Blocks:	_	14-5
Led team in Bench Points:	_	_

BRIDGES NOTEBOOK

- Transfer from West Virginia, has started 86-straight games dating back to his time at West Virginia
- BU's lone returning starter from last year's team
- Named to the Julius Erving Preseason Top-20
- Preseason All-Big 12 Honorable Mention
- One of two players to start all 34 games for the Bears in 2022-23 (Flo Thamba)
- Led the team in rebounds (192) and blocks (35) in 2022-23
- Averaged 9.5 points and 7.0 rebounds in two NCAA Tournament games at West Virginia.
- Set a career high with 28 points on 10-of-11 shooting setting a Big 12 Tournament Record for 3-pt FG % (7-8, .875)
- Notched a team-high 18 points and pulled down 8 rebounds to lead BU past No. 8 Texas (2/25/23)
- Capped a nine-game double-figure scoring streak with a team-high 18 points against Texas Tech (2/4/23)
- Notched a double-double (10 points & 11 rebs) in return to WVU (1/11/23)
- Was BU's third-leading scorer in Canada Basketball's inaugural GLOBL JAM Tournament (9.8 PPG) in 2022
- Was the only player to start all 33 games for the Mountaineers in 2021-22
- Finished second on the team in rebounds per game (4.6) and fourth in points per game (8.4)
- Notched 11 double-figure scoring games with WVU in 2021-22
- Named to the 2020-21 All-Big 12 Freshman Team after averaging 5.9 points and 3.6 rebounds
- Shot 46.9 percent from the field and 40.9 percent from three-point range as a freshman
- Improved his free throw percentage from .714 in 2020-21 to .823 in 2021-22
- Scored 19 points and grabbed two steals in his first-career start at Oklahoma (1/2/21)
- Set career-highs with 22 points and 12 rebounds in his first career double-double vs. TCU (3/4/21)
- Led Fairmont Senior High School to four-straight state championship games, winning two
- Captain of the Class AA Boys All-State Basketball First Team by the West Virginia Sports Writers Association
- Won the Bill Evans Award in 2019, given annually to the state player of the year in West Virginia

2023-24 GAME-	BY-G/	ME											
OPPONENT	DATE	GS	MIN	FG	3FG	FT	OR-DR-TR	PF	Α	T	В	S	PTS
vs. Auburn	11/7												
JOHN BROWN	11/9												
GARDNER-WEBB	11/12												
KANSAS CITY	11/14												
vs. Oregon State	11/22												
vs. Pitt or Florida	11/24												
NICHOLLS	11/28												
NORTHWESTERN STATE	12/2												
SETON HALL	12/5												
vs. Michigan State	12/16												
vs. Duke	12/20												
MISSISSIPPI VALLEY	12/22												
CORNELL	1/2												
at Oklahoma State	1/6												
BYU	1/9												
CINCINNATI	1/13												
at Kansas State	1/16												
at Texas	1/20												
TCU	1/27												
at UCF	1/31												
IOWA STATE	2/3												
TEXAS TECH	2/6												
at Kansas	2/10												
OKLAHOMA	2/13												
at West Virginia	2/17												
at BYU	2/20												
HOUSTON	2/24												
at TCU	2/26												
KANSAS	3/2												
TEXAS	3/4												
at Texas Tech	3/9												

BR	IDGES	, Jalen)																		
					Field Goals 3-Point		nt	F-Throws		Rebounds									Scoring		
SE	ASON	TEAM	GP-GS	MIN/AVG	FG-FGA	FG%	3FG-3FGA	3FG%	FT-FTA	FT%	OFF	DEF	TOT	AVG	PF-FO	Α	то	BLK	STL	PTS	AVG
20	020-21	WVU	28-19	508/18.1	59-119	.496	27-66	.409	20-28	.714	49	52	101	3.6	46-0	9	14	12	14	165	5.9
20	021-22	WVU	33-33	885/26.8	95-222	.428	37-114	.325	51-62	.823	66	91	157	4.8	65-1	26	24	22	32	278	8.4
20	022-23	Baylor	34-34	927/27.3	125-247	.506	36-111	.324	63-81	.778	81	111	192	5.6	77-1	35	36	35	30	349	10.3
то	TAL FOR	R Baylor	34-34	927/27.3	125-247	.506	36-111	.324	63-81	.778	81	111	192	5.6	77-1	35	36	35	30	349	10.3
	TOT	AL	95-86	2320/24.4	279-588	.474	100-291	.344	134-171	.784	196	254	450	4.7	188-2	70	74	69	76	792	8.3



10 — RAYJ DENNIS

G • 6-2 • 185 • RSR. • TR PLAINFIELD, ILL. (OSWEGO EAST HS / TOLEDO)

SEASON HIGHS

Points: —
FG: —
FGA: —
3FG: —
3FG: —
3FGA: —
FT: —
FTA: —
Rebounds: —
Assists: —
Turnovers: —
Blocks: —
Steals: —
Minutes Played: —

CAREER HIGHS

Points: — 32 at Ball State (3/3/23)
FG: — 10; Four Times
FGA: — 12 vs. Oakland (11/16/22)
3FG: — 4 vs. Utah State (1/18/20)
3FGA: — 10 vs. Kansas City (11/21/22)
FT: — 15 vs. Canisius (12/10/22)
FTA: — 20 vs. Canisius (12/10/22)
Rebounds: — 10; Four Times
Assists: — 12 vs. Oakland (11/16/22)
Turnovers: — 7 vs. Ohio (2/8/22)
Blocks: — 2 vs. Ohio (1/17/23)

Steals: — 4 vs. Weber State (12/13/20); vs. Richmond (11/30/22) Minutes Played: — 39 vs. Central Michigan (3/10/22); vs. Michigan

(3/14/23)

MISCELLANEOUS 23-24 **BU RECORD Double-Figure Points:** 15-3 20+ Points: 1-1 5+ Assists: Led team in Points: 3-1 Led team in Rebounds: 9-4 Led team in Assists: 2-0 Led team in Blocks: 14-5 Led team in Bench Points:

DENNIS NOTEBOOK

- Redshirt senior transfer from Toldeo
- Preseason All-Big 12 Honorable Mention
- · Scored in double figures in 49-straight games
- Unanimous MAC Player of the year in 2022-23 (Avg. 19.5 points (2nd in the MAC), 5.8 Asst. & 1.5 steals per game)
- His 683 points in 2022-23 tied for the second-most in Toledo history
- . 10th nationally in assist-turnover ratio in 2022-23 (3.0)
- Lute Olson Player of the Year and Lou Henson Mid-Major Player of the Year finalist in 2022-23
- MAC All-Tournament Team honoree in 2022-23
- . Helped the Rockets tie a school record with 27 wins en route to a third-straight outright MAC Championship
- · Has appeared in every possible game in four seasons with Boise State (2019-21) and Toledo (2021-23) (129-straight games)
- Ranked third in the MAC with a 1.83 assist-turnover ratio in 2021-22
- Led Boise State in steals (34) and assists per game (2.9) in 2020-21
- Started 15 of 34 games as a true freshman at Boise State in 2019-20
- Three-star recruit out of high school, McDonald's All-America nominee
- · RayJ is an avid golfer
- His dad, Ray, played college baseball at TCU

2023-24 GAME-	RV.C	MIE											
OPPONENT	DATE	GS	MIN	FG	3FG	FT	OR-DR-TR	PF	Α	T	В	S	PTS
vs. Auburn	11/7												
JOHN BROWN	11/9												
GARDNER-WEBB	11/12												
KANSAS CITY	11/14												
vs. Oregon State	11/22												
vs. Pitt or Florida	11/24												
NICHOLLS	11/28												
NORTHWESTERN STATE	12/2												
SETON HALL	12/5												
vs. Michigan State	12/16												
vs. Duke	12/20												
MISSISSIPPI VALLEY	12/22												
CORNELL	1/2												
at Oklahoma State	1/6												
BYU	1/9												
CINCINNATI	1/13												
at Kansas State	1/16												
at Texas	1/20												
TCU	1/27												
at UCF	1/31												
IOWA STATE	2/3												
TEXAS TECH	2/6												
at Kansas	2/10												
OKLAHOMA	2/13												
at West Virginia	2/17												
at BYU	2/20												
HOUSTON	2/24												
at TCU	2/26												
KANSAS	3/2												
TEXAS	3/4												
at Texas Tech	3/9												

DENNIS	, Rayj																			
			Field Go	als	3-Poir	3-Point		F-Throws		Rebounds								Scor	ring	
SEASON	TEAM	GP-GS	MIN/AVG	FG-FGA	FG%	3FG-3FGA	3FG%	FT-FTA	FT%	OFF	DEF	TOT	AVG	PF-FO	Α	то	BLK	STL	PTS	AVG
2019-20	Boise	32-15	559/17.5	42-117	.359	20-77	.260	28-35	.800	4	52	56	1.8	36-0	57	30	2	13	132	4.1
2020-21	Boise	28-25	762/27.2	92-208	.442	23-79	.291	33-48	.688	6	77	83	3.0	58-1	80	40	5	34	240	8.6
2021-22	UT	34-34	1145/33.7	173-344	.503	27-84	.321	58-81	.716	36	156	192	5.6	68-0	139	76	2	29	431	12.7
2022-23	UT	35-35	1184/33.8	265-547	.484	53-145	.366	100-130	.769	28	124	152	4.3	68-0	202	68	6	52	683	19.5
TOTAL FOI	R Baylor	0-0	0/0.0	0-0	.000	0-0	.000	0-0	.000	0	0	0	0.0	0-0	0	0	0	0	0	0.0
тот	AL	129-109	3650/28.3	572-1216	.470	123-385	.319	219-294	.745	74	409	483	3.7	230-1	478	214	15	128	1486	11.5



12 — DANTWAN GRIMES
G • 6-2 • 190 • RJR. • RS
OCALA, FLA.

(PHS ACADEMY / KILGORE)

SEASON/CAREER HIGHS

Points: –
FG: —
FGA: —
3FG: —
3FGA: —
FT: -
FTA: —
Rebounds: -
Assists: -
Turnovers: -
Blocks: -
Steals: -
Minutes Played: –

MISCELLANEOUS		
	2023-24	BU RECORD
Double-Figure Points:	_	_
20+ Points:	_	_
5+ Assists:	_	_
Led team in Points:	_	_
Led team in Rebounds:	_	_
Led team in Assists:	_	_
Led team in Bench Points:	_	_

GRIMES NOTEBOOK

- Redshirt junior transfer guard from Kilgore College
- Elected to take a redshirt year in 2022-23
- Played the third-most minutes at Canada Basketball's inagural GLOBL Jam tournament in July of 2022
- Scored 10 points in the semifinals against Canada and 11 points in the finals against Brazil
- His 4.2 assists in five games in Canada ranked second on the team
- Started 53 games in two seasons with the Rangers
- Second-Team NJCAA All American in 2021-22
- Led the team in points per game (14.1), assists per game (3.2), and was fourth on the team in rebounds per game (4.1)
- Helped the team to a 31-3 (17-2) record, finishing the year as the No. 3-ranked team in Division I
- Led the Rangers to the 2021-22 Region XIV regular-season and tournament championships
- Named 2022 Region XIV Tournament's Most Valuable Player, averaging 14.7 points, 4.7 steals and 1.7 assists
- Averaged 9.5 points, 5.0 rebounds and a team-leading 3.5 assists in two games at the National Tournament
- Started 19 of 23 games in a COVID-shortened season as a freshman at Ranger in 2021
- As a freshman in 2021, he helped the Rangers to a 17-6 record and a return to the National Tournament for the first time since 2013
- Averaged 16.6 points, 3.8 rebounds, 1.8 assists and 1.8 steals in 37 games for Vanguard High School in Ocala, Fla., in 2019.

2023-24 GAME-	BY-G/	AM:											
OPPONENT	DATE	GS	MIN	FG	3FG	FT	OR-DR-TR	PF	Α	T	В	S	PTS
vs. Auburn	11/7												
JOHN BROWN	11/9												
GARDNER-WEBB	11/12												
KANSAS CITY	11/14												
vs. Oregon State	11/22												
vs. Pitt or Florida	11/24												
NICHOLLS	11/28												
NORTHWESTERN STATE	12/2												
SETON HALL	12/5												
vs. Michigan State	12/16												
vs. Duke	12/20												
MISSISSIPPI VALLEY	12/22												
CORNELL	1/2												
at Oklahoma State	1/6												
BYU	1/9												
CINCINNATI	1/13												
at Kansas State	1/16												
at Texas	1/20												
TCU	1/27												
at UCF	1/31												
IOWA STATE	2/3												
TEXAS TECH	2/6												
at Kansas	2/10												
OKLAHOMA	2/13												
at West Virginia	2/17												
at BYU	2/20												
HOUSTON	2/24												
at TCU	2/26												
KANSAS	3/2												
TEXAS	3/4												
at Texas Tech	3/9												



1 - MIRO LITTLE

G • 6-4 • 185 • FR. • HS Tampere, Finland (Sunrise Christian Academy)

SEASON HIGHS

Points: —
FG: —
FGA: —
3FGA: —
3FGA: —
FT:—
FTA: —
Rebounds: —
Assists: —
Turnovers: —
Blocks: —
Steals: —
Minutes Played: —

CAREER HIGHS

Points: —
FG: —
FGA: —
3FG: —
3FG: —
3FGA: —
FT: —
FTA: —
Rebounds: —
Assists: —
Turnovers: —
Steals: —
Minutes Played: —

MISCELLANEOUS		
	23-24	BU RECORD
Double-Figure Points:	_	_
Double-Figure Assists:	_	_
Double-Doubles:	_	_
20 + Points:	_	_
5+ Assists:	_	_
Led team in Points:	_	_
Led team in Rebounds:	_	_
Led team in Assists:	_	_
Led team in Blocks:	_	_
Led team in Bench Points:	_	_

LITTLE NOTEBOOK

- Freshman from Tampere, Finland
- Played five games with the Finnish National team at the 2023 FIBA World Cup
- The youngest player to ever compete for the Finnish National Team
- Averaged 5.0 points and 4.6 assists in 17.5 minutes per game
- Tallied 9 assists in the classification round against Venezuela, and 10 points in the classification round against Cape Verde
- Participated in the 2022 FIBA U18 European Championships, averaging 15.6 points, 4.0 assists and 9.4 rebounds
- Played with the senior team in the 2022 FIBA EuroBasket Championships, helping them to a quarterfinal berth against Spain
- Participated in the 2022 Adidas Next Generation Tournament in Patras, Greece, where he averaged 23 points, 8.3 rebounds and 4.3 assists in four games
- In 2021 at the U18 Nordic Championship, Little averaged 17.8 points, 7.3 rebounds and 4.8 assists.
- A four-star point guard, was one of the most highly regarded internmational prospects in his class
- The third player to sign with Baylor via Sunrise Christian in the last five years, joining Jordan Turner (2019) and 2021 Big 12 Preseason Freshman of the Year Kendall Brown (2021).

2023-24 GAME-	RV.G	AMI:											
OPPONENT	DATE		MIN	FG	3FG	FT	OR-DR-TR	PF	Α	Т	В	S	PTS
vs. Auburn	11/7			. •	0. 0	• •	• •	• •		•	-	•	
JOHN BROWN	11/9												
GARDNER-WEBB	11/12												
KANSAS CITY	11/14												
vs. Oregon State	11/22												
vs. Pitt or Florida	11/24												
NICHOLLS	11/28												
NORTHWESTERN STATE	12/2												
SETON HALL	12/5												
vs. Michigan State	12/16												
vs. Duke	12/20												
MISSISSIPPI VALLEY	12/22												
CORNELL	1/2												
at Oklahoma State	1/6												
BYU	1/9												
CINCINNATI	1/13												
at Kansas State	1/16												
at Texas	1/20												
TCU	1/27												
at UCF	1/31												
IOWA STATE	2/3												
TEXAS TECH	2/6												
at Kansas	2/10												
OKLAHOMA	2/13												
at West Virginia	2/17												
at BYU	2/20												
HOUSTON	2/24												
at TCU	2/26												
KANSAS	3/2												
TEXAS	3/4												
at Texas Tech	3/9												



33 — CALEB LOHNER

F • 6-8 • 235 • SR. • 1L FLOWER MOUND, TEXAS (WASATCH ACADEMY / BYU)

SEASON HIGHS

Points: —
FG: —
FGA: —
3FG: —
3FGA: —
5FTA: —
FTA: —
Rebounds: —
Assists: —
Turnovers: —
Blocks: —
Steals: —
Minutes Played: —

CAREER HIGHS

Points: — 20 vs. Long Beach State (3/16/22)
FG: — 9 vs. Long Beach State (3/16/22)
FGA: — 12 vs. San Diego State (11/12/21)
3FG: — 5, at Pacific (2/18/21)
3FGA: — 6 at Pacific (2/18/21)
FT: — 4 at Pepperdine (1/27/21), at LMU (2/20/21), at Missouri St. (12/4/21)
FTA: — 7, at LMU (2/20/21)
Rebounds: — 14 vs. South Florida (12/22/21)
Assists: — 6 vs. Portland (1/21/22)
Turnovers: — 5 vs. Utah (12/12/20)
Blocks: — 2 vs. UNI (3/19/22)
Steals: — 4 vs. Westminster (UT) (11/25/20)
Minutes Played: — 35 at Pepperdine (2/12/22) vs. UCLA (3/20/21); vs. Pepperdine (3/8/21)

MISCELLANEUUS		
	23-24	BU RECORD
Double-Figure Points:	_	1-1
2+ Blocks:	_	_
Led team in Points:	_	_
Led team in Rebounds:	_	1-0
Led team in Blocks:	_	1-0
Led team in Bench Points:	_	3-2

LOHNER NOTEBOOK

- 6-foot-8 athletic transfer forward from BYU; played in 62 games with 44 starts over two seasons in Provo.
- One of three Bears to appear in all 34 games last season
- Scored a season-high 13 points to help lead Baylor past UCSB in the opening round of the NCAA Tournament (3/17/23)
- Notched his first double-digit scoring effort at BU with 11 points against No. 16 Virginia (11/18/22)
- Set a Baylor career high with 10 rebounds against Northern Colorado (11/14/22)
- Led the Bears with 6.6 rebounds per game in five games at Canada Basketball's GLOBL JAM in July of 2022
- Helped BYU to a 44-18 record during his two years
- Averaged 7.0 points and 6.7 rebounds in two seasons with the Cougars
- Played in 35 games with 31 starts in 2021-22, finishing second on the team with 6.4 rebounds and 7.0 points per game
- Recorded nine double-figure scoring efforts in 2021-22
- . Had nine points and season highs in rebounds (11) and assists (5) in a 77-58 NIT quarterfinal loss to Washington State
- Scored a career-high 20 against Long Beach State in the opening round of the NIT
- Led the team in rebounding 13 times in 2021-22, including six of his seven double-digit rebounding performances
- Pulled down a career-high 14 rebounds against South Florida (12/22/21)
- Played in 27 games with 13 starts as a freshman in 2020-21
- Averaged 7.0 points, 7.1 rebounds and 1.2 blocks per game in 2020-21
- Shot a career-best 33 percent from three-point-range in 23.8 minutes per game
- Scored six points and grabbed a team-leading 10 rebounds in the NCAA First Round against UCLA (3/20/21)
- Played at Wasatch Academy in Utah from 2018-20
- Helped lead the Tigers to a 27-2 record, averaging 14.5 points, 5.8 rebounds, 1.7 assists and 1.3 steals as a senior
- Helped Wasatch to a 26-3 record with a bid to the GEICO High School Nationals
- Played his freshman and sophomore seasons for Flower Mound High School in Flower Mound, Texas

2023-24 GAME-	BY-G/	AME											
OPPONENT	DATE	GS	MIN	FG	3FG	FT	OR-DR-TR	PF	Α	T	В	S	PTS
vs. Auburn	11/7												
JOHN BROWN	11/9												
GARDNER-WEBB	11/12												
KANSAS CITY	11/14												
vs. Oregon State	11/22												
vs. Pitt or Florida	11/24												
NICHOLLS	11/28												
NORTHWESTERN STATE	12/2												
SETON HALL	12/5												
vs. Michigan State	12/16												
vs. Duke	12/20												
MISSISSIPPI VALLEY	12/22												
CORNELL	1/2												
at Oklahoma State	1/6												
BYU	1/9												
CINCINNATI	1/13												
at Kansas State	1/16												
at Texas	1/20												
TCU	1/27												
at UCF	1/31												
IOWA STATE	2/3												
TEXAS TECH	2/6												
at Kansas	2/10												
OKLAHOMA	2/13												
at West Virginia	2/17												
at BYU	2/20												
HOUSTON	2/24												
at TCU	2/26												
KANSAS	3/2												
TEXAS	3/4												
at Texas Tech	3/9												

LOF	HNER	, Caleb)																		
					Field G	oals	3-Poi	nt	F-Thro	ws		Rebo	unds					Scoring			
SE	ASON	TEAM	GP-GS	MIN/AVG	FG-FGA	FG%	3FG-3FGA	3FG%	FT-FTA	FT%	OFF	DEF	тот	AVG	PF-FO	Α	то	BLK	STL	PTS	AVG
202	20-21	BYU	27-13	643/23.8	67-143	.469	19-57	.333	36-54	.667	49	144	193	7.1	69-4	32	43	2	19	189	7.0
202	21-22	BYU	35-31	811/23.2	100-237	.422	13-61	.213	31-56	.554	64	159	223	6.4	98-2	39	59	7	15	244	7.0
202	22-23	Baylor	34-0	416/12.2	41-75	.547	4-16	.250	23-36	.639	38	81	119	3.5	64-1	10	30	1	19	109	3.2
тот	TAL FOI	R Baylor	34-0	416/12.2	41-75	.547	4-16	.250	23-36	.639	38	81	119	3.5	64-1	10	30	1	19	109	3.2
	TOT	AL	96-44	1870/19.5	208-455	.457	36-134	.269	90-146	.616	151	384	535	5.6	231-7	81	132	10	53	542	5.6



13 — LANGSTON LOVE

G • 6-5 • 210 • RSO. • 1L UNIVERSAL CITY, TEXAS (MONTVERDE ACADEMY)

SEASON HIGHS Points: — FG: — FGA: — 3FG: — 3FG: — 3FGA: — FT: — FTA: — Rebounds: — Assists: — Turnovers: — Blocks: — Steals: — Minutes Played: —

CAREER HIGHS

Points: 20 vs. Tarleton (12/6/22)
FG: 7 vs. Tarleton (12/6/22)
FGA: 15 vs. Tarleton (12/6/22)
3FG: 2, six times
3FGA: 6 vs. Tarleton (12/6/22)
FT: 5 vs. Nicholls (12/28/22)
FTA: 7 vs. Oklahoma (2/8/23)
Rebounds: 8 vs. MVSU (11/7/22)
Assists: 4 vs. Texas Tech (2/4/23), vs. WVU (2/13/23)
Turnovers: 3 vs. Tarleton (12/6/22) vs. lowa State (12/31/22)
Blocks: 1, three times
Steals: 2, three times
Minutes Played: 35 vs. Tarleton (12/6/22)


MISCELLANEOUS		
	2023-24	BU RECORD
Double-Figure Points:	_	8-2
20+ Points:	_	1-0
5+ Assists:	_	_
Led team in Points:	_	_
Led team in Rebounds:	_	_
Led team in Assists:	_	_
Led team in Rench Points:	_	7-1

LOVE NOTEBOOK

- Redshirt sophomore guard from Universal City, Texas
- Tallied 11 points on 4-of-7 shooting (.571) in a home win over No. 8 Texas
- Scored 19 points on .778 shooting, including a pair of threes, helping the Bears beat Oklahoma (2/8/23)
- Led the team in bench points for a sixth time with 11 points to help lift BU to a win over Kansas (1/23/23)
- Went 5-of-6 with 17 points to help the short-handed Bears past Nicholls (12/28/22)
- Had a career night in his first career start, scoring 20 points with 6 rebs., 2 assists and 2 steals to lift the short-handed Bears past Tarleton (12/6)
- Notched his third-career game in double figures, scoring 10 points to help lift the Bears over No. 14 Gonzaga (12/2/22)
- Scored 13 points against MVSU (11/7/22), which are the most in a BU debut since LJ Cryer had 17 against UL on 11/28/2020
- Became the first player with 10+ points and 8+ rebounds in his BU debut since MaCio Teague against Central Arkansas (11/5/19)
- Suffered a torn ACL in a private scrimmage prior to 2021-22 and missed the full season
- Four-star guard ranked No. 28 in 2021 recruiting class (ESPN100)
- Attended Montverde Academy in Florida, signed with Baylor in Nov. 2020 as part of highest-ranked recruiting class in program history (No. 4 by ESPN)
- Helped Montverde Academy to a 24-1 record and MaxPreps National Championship as a senior in 2020-21
- Participated in 2021 USA Basketball Men's U19 World Cup Team Training Camp
- Played in 2019 USA Basketball Men's Junior National Team minicamps
- Played first two high school seasons at Cibolo Steele High School before transferring to Montverde
- Averaged 23.1 points and 7.8 rebounds to help Steele to Class 6A state semifinals as a sophomore in 2018-19

2023-24 GAME-	RY-G/	AME											
OPPONENT			MIN	FG	3FG	FT	OR-DR-TR	PF	Α	T	В	S	PTS
vs. Auburn	11/7						****			-	_	-	
JOHN BROWN	11/9												
GARDNER-WEBB	11/12												
KANSAS CITY	11/14												
vs. Oregon State	11/22												
vs. Pitt or Florida	11/24												
NICHOLLS	11/28												
NORTHWESTERN STATE	12/2												
SETON HALL	12/5												
vs. Michigan State	12/16												
vs. Duke	12/20												
MISSISSIPPI VALLEY	12/22												
CORNELL	1/2												
at Oklahoma State	1/6												
BYU	1/9												
CINCINNATI	1/13												
at Kansas State	1/16												
at Texas	1/20												
TCU	1/27												
at UCF	1/31												
IOWA STATE	2/3												
TEXAS TECH	2/6												
at Kansas	2/10												
OKLAHOMA	2/13												
at West Virginia	2/17												
at BYU	2/20												
HOUSTON	2/24												
at TCU	2/26												
KANSAS	3/2												
TEXAS	3/4												
at Texas Tech	3/9												

LOVE, La	ngst	on																		
				Field G	oals	3-Poii	nt	F-Thr	ows	I	Rebo	unds	5						Sco	ring
SEASON T	EAM (GP-GS	MIN/AVG	FG-FGA	FG%	3FG-3FGA	3FG%	FT-FTA	FT%	OFF	DEF	тот	AVG	PF-FO	Α	то	BLK	STL	PTS	AVG
2022-23 Ba	aylor	30-2	501/16.7	64-148	.432	24-66	.364	38-55	.691	27	39	66	2.2	46-0	24	21	4	12	190	6.3
TOTAL		30-2	501/16.7	64-148	.432	24-66	.364	38-55	.691	27	39	66	2.2	46-0	24	21	4	12	190	6.3



21 — YVES MISSI F • 7-0 • 235 • FR. • HS YAOUNDE, CAMEROON (PROLIFIC PREP)

SEASON/CAREER HIGHS

Points: —
FG: —
FGA: —
FGA: —
3FGA: —
5TGA: —
FT: —
FTA: —
Rebounds: —
Assists: —
Turnovers: —
Blocks: —
Steals: —
Minutes Played: —

MISCELLANEOUS		
	2023-24	BU RECORD
Double-Figure Points:	_	_
20+ Points:	_	_
5+ Assists:	_	_
Led team in Points:	_	_
Led team in Rebounds:	_	_
Led team in Assists:	_	_
Led team in Bench Points:	_	_

MISSI NOTEBOOK

- Athletic 7-foot center from Yaounde, Cameroon by way of Prolific Prep in California
- Averaged 9.3 points, 8.7 rebounds and 1.3 blocks per game at Prolific Prep
- The No. 2 prospect in the state of California according to ESPN
- Participated in the 2023 Nike Hoop Summit, where he played with fellow signee Miro Little on the World Select Team
- Missi and Little played against Ja'Kobe Walter and Team USA, with Team USA getting the 90-84 win
- Helped his team win The Grind Session World Championship, earning a spot in the GEICO High School Nationals tournament
- In December, he also helped Prolific Prep win the 2022 John Wall Holiday Invitational
- His brother, Steve Moundou-Missi, was a three-time All-Ivy League selection at Harvard, in addition to being the 2015 Ivy League Defensive Player of the Year

2023-24 GAME-	BY-G/	ME											
OPPONENT	DATE	GS	MIN	FG	3FG	FT	OR-DR-TR	PF	Α	T	В	S	PTS
vs. Auburn	11/7												
JOHN BROWN	11/9												
GARDNER-WEBB	11/12												
KANSAS CITY	11/14												
vs. Oregon State	11/22												
vs. Pitt or Florida	11/24												
NICHOLLS	11/28												
NORTHWESTERN STATE	12/2												
SETON HALL	12/5												
vs. Michigan State	12/16												
vs. Duke	12/20												
MISSISSIPPI VALLEY	12/22												
CORNELL	1/2												
at Oklahoma State	1/6												
BYU	1/9												
CINCINNATI	1/13												
at Kansas State	1/16												
at Texas	1/20												
TCU	1/27												
at UCF	1/31												
IOWA STATE	2/3												
TEXAS TECH	2/6												
at Kansas	2/10												
OKLAHOMA	2/13												
at West Virginia	2/17												
at BYU	2/20												
HOUSTON	2/24												
at TCU	2/26												
KANSAS	3/2												
TEXAS	3/4												
at Texas Tech	3/9												



2 — JAYDEN NUNN
G • 6.4 • 190 • JR. • TR
FLINT, MICH
(DREAM CITY CHRISTIAN SCHOOL/ VCU)

SEASON HIGHS

FG: — FGA: — 3FG: — 3FGA: — FT: — FTA: — Rebounds: — Assists: — Turnovers: — Blocks: — Steals: — Minutes Played: —

CAREER HIGHS

Points: — 31 at Saint Joes (2/21/23) FG: — 12 at Saint Joes (2/21/23) FGA: — 14 vs. UCONN (11/26/21) 3FG: — 7 at Saint Joes (2/21/23)

 $\mathbf{3FGA}: -10$ at Wake Forest (3/19/22)

FT: - 8; twice, vs. Kennesaw St. (11/26/22), vs. Saint Louis (2/28/23)

FTA: — 12 vs. Kennesaw St. (11/26/22) Rebounds: — 8 vs. UCONN (11/26/21) Assists: — 5; four times

Turnovers: - 6 vs. Saint Peters (11/9/21)

Blocks: — 3 vs. Saint Louis (3/11/23)

Steals: — 4; five times

Minutes Played: -37; (three times)


| Company | Comp

NUNN NOTEBOOK

- A 6-foot-4 190-pound transfer guard
- Brings the experience of 66 games and 64 starts over the last two seasons for the VCU Rams
- With VCU, he averaged 9.0 points and 1.7 assists while shooting 42% from the floor and 38.3% from long distance
- Finished fourth in the conference in three-point field goal percentage (.404), and ninth in steals per game (1.5) in 2022-23
- 2021-22 Atlantic 10 All-Rookie team, averaging 8.6 points, 2.5 rebounds and 1.8 assists in 29.1 minutes per game
- Became just the third true freshman since 2009 to start the season opener for the Rams
- Father, Tim, played basketball at Wisconsin-Green Bay after winning a Michigan State High School Championship alongside future NBA star Glen Rice and future NFL star Andre Rison

2023-24 GAME-	BY-G/	AME											
OPPONENT	DATE		MIN	FG	3FG	FT	OR-DR-TR	PF	Α	T	В	S	PTS
vs. Auburn	11/7												
JOHN BROWN	11/9												
GARDNER-WEBB	11/12												
KANSAS CITY	11/14												
vs. Oregon State	11/22												
vs. Pitt or Florida	11/24												
NICHOLLS	11/28												
NORTHWESTERN STATE	12/2												
SETON HALL	12/5												
vs. Michigan State	12/16												
vs. Duke	12/20												
MISSISSIPPI VALLEY	12/22												
CORNELL	1/2												
at Oklahoma State	1/6												
BYU	1/9												
CINCINNATI	1/13												
at Kansas State	1/16												
at Texas	1/20												
TCU	1/27												
at UCF	1/31												
IOWA STATE	2/3												
TEXAS TECH	2/6												
at Kansas	2/10												
OKLAHOMA	2/13												
at West Virginia	2/17												
at BYU	2/20												
HOUSTON	2/24												
at TCU	2/26												
KANSAS	3/2												
TEXAS	3/4												
at Texas Tech	3/9												

NUNN, Ja	yden																			
				Field G	oals	3-Poir	nt	F-Thro	ws		Rebo	unds							Sco	ring
SEASON	TEAM	GP-GS	MIN/AVG	FG-FGA	FG%	3FG-3FGA	3FG%	FT-FTA	FT%	OFF	DEF	TOT	AVG	PF-FO	Α	то	BLK	STL	PTS	AVG
2021-22	VCU	31-29	898/29.0	88-219	.402	32-89	.360	59-78	.756	12	65	77	2.5	46-0	56	51	9	46	267	8.6
2022-23	VCU	35-35	996/28.4	107-247	.433	40-99	.404	70-100	.700	13	75	88	2.5	75-1	53	41	19	51	324	9.3
TOTAL FOR	Baylor	0-0	0/0.0	0-0	.000	0-0	.000	0-0	.000	0	0	0	0.0	0-0	0	0	0	0	0	0.0
TOTA	\L	66-64	1894/28.7	195-466	.418	72-188	.383	129-178	.725	25	140	165	2.5	121-1	109	92	28	97	591	9.0



15 – JOSH OJIANWUNA

F • 6-10 • 230 • SO. • 1L **ASABA, NIGERIA** (NBA GLOBAL ACADEMY)

SEASON HIGHS

Points: -FG: -FGA: -3FG: -3FGA: -FT: -FTA: -Rebounds: -Assists: -Turnovers: -Blocks: -Steals: -Minutes Played:-

CAREER HIGHS

Steals: 2 vs. Arkansas (1/28/23)

Points: 11 vs. Nicholls (12/28/22), vs. TCU (1/4/23) FG: 4, four times FGA: 7 vs. Tarleton (12/6/22), vs. Nicholls (12/28/22) 3FG: -3FGA: -FT: 3. four times FTA: 6 vs. Norfolk State (11/11/22), at Oklahoma (1/21/23) Rebounds: 11 vs. Nicholls (12/28/22) Assists: 2 vs. Nicholls (12/28/22), at Texas Tech (1/17/23) Turnovers: 2, vs. NWST (12/20/22) Blocks: 3 vs. Nicholls (12/28/22)

Minutes Played: 22 vs. Tarleton (12/6/22), at WVU (1/11/23)

MISCELLANEOUS		
	23-24	BU RECORD
Double-Figure Points:	_	2-0
Double-Figure Rebounds:	_	1-0
Double-Doubles:	_	1-0
2+ Blocks:	_	2-0
Led team in Points:	_	_
Led team in Rebounds:	_	4-0
Led team in Blocks:	_	3-0
Led team in Bench Points:	_	7-0

OJIANWUNA NOTEBOOK

- 6-foot-10 sophomore from Asaba, Nigeria, who played at the NBA Global Academy
- Matched his career high with 11 points off the bench against TCU (1/4/23)
- Recorded his career-first double-double with 11 points and 11 rebounds against Nicholls (12/28/22) · Made his debut with the Bears as they represented Team USA in the inaugural GLOBL JAM in Toronto in July of 2021
- · He arrived just hours before BU's game against Team Canada, but played 14 minutes, scoring 6 points and grabbing 4 rebounds
- Finished second on the team with 5.5 rebounds per game in four contests
- Attended NBA Academy Africa in 2017, before transitioning to NBA Global Academy in 2019
- Participated in the NCAA's Next Generation Sunday event at the 2019 Men's Final Four
- Competed for The NBA Academy Africa at the 2019 NBA Academy Games in Atlanta
- Participated in Basketball Without Borders Africa 2019 in Senegal
- Helped his team to a third-place finish in the 2018 NBA Academy Games for NBA Academy Africa
- Competed alongside top prospects from the league's academies in a series of exhibition games at the NBA G League Winter Showcase in Las Vegas in December of 2018

2023-24 GAME-	BY-G/	AME											
OPPONENT	DATE	GS	MIN	FG	3FG	FT	OR-DR-TR	PF	Α	T	В	S	PTS
vs. Auburn	11/7												
JOHN BROWN	11/9												
GARDNER-WEBB	11/12												
KANSAS CITY	11/14												
vs. Oregon State	11/22												
vs. Pitt or Florida	11/24												
NICHOLLS	11/28												
NORTHWESTERN STATE	12/2												
SETON HALL	12/5												
vs. Michigan State	12/16												
vs. Duke	12/20												
MISSISSIPPI VALLEY	12/22												
CORNELL	1/2												
at Oklahoma State	1/6												
BYU	1/9												
CINCINNATI	1/13												
at Kansas State	1/16												
at Texas	1/20												
TCU	1/27												
at UCF	1/31												
IOWA STATE	2/3												
TEXAS TECH	2/6												
at Kansas	2/10												
OKLAHOMA	2/13												
at West Virginia	2/17												
at BYU	2/20												
HOUSTON	2/24												
at TCU	2/26												
KANSAS	3/2												
TEXAS	3/4												
at Texas Tech	3/9												

OJIANW	OJIANWUNA, Josh																			
				Field G	ioals	3-Poir	nt	F-Thr	ows		Rebo	ounds	5						Sco	ring
SEASON	TEAM	GP-GS	MIN/AVG	FG-FGA	FG%	3FG-3FGA	3FG%	FT-FTA	FT%	OFF	DEF	TOT	AVG	PF-FO	Α	то	BLK	STL	PTS	AVG
2022-23	Baylor	29-0	381/13.1	46-78	.590	0-0	.000	29-44	.659	46	55	101	3.5	55-0	7	19	11	11	121	4.2
тот	AL	29-0	381/13.1	46-78	.590	0-0	.000	29-44	.659	46	55	101	3.5	55-0	7	19	11	11	121	4.2



23 — JONATHAN TCHAMWA TCHATCHOUA

F • 6-8 • 250 • SR. • 2L DOUALA, CAMEROON (NBA GLOBAL ACADEMY – AUSTRALIA / UNLV)

SEASON HIGHS

Points: —
FG: —
FGA: —
3FG: —
3FGA: —
3FGA: —
FT: —
FTA: —
Rebounds: —
Assists: —
Turnovers: —
Blocks: —
Steals: —
Minutes Played:—

CAREER HIGHS

Points: — 21 at Kansas State (2/9/22)
FG: — 9 at Kansas State (2/9/22)
FGA: — 10, three times
3FG: — 2, three times
3FGA: — 5 vs. Oklahoma (2/8/23)
FT: — 9 vs. Colorado State (1/2/19)
FTA: — 10 vs. Colorado State (1/2/19)
Rebounds: — 13 vs. UAPB (12/4/21)
Assists: — 2, six times
Turnovers: — 4, four times
Blocks: — 4 at Oklahoma State (1/23/21)
Steals: — 2, 12 times

Minutes Played: - 40 vs. BYU (12/15/18)

MISCELLANEOUS

	23-24	BU CAREER	BU RECOR
Double-Figure Points:	_	19	17-2
Double-Figure Rebounds:	_	9	7-2
Double-Doubles:	_	4	3-1
20+ Points:	_	1	1-0
2+ Blocks:	_	5	5-0
Led team in Points:	_	2	2-0
Led team in Rebounds:	_	25	20-5
Led team in Blocks:	_	16	13-3
Led team in Bench Points:	-	21	17-4

TCHAMWA TCHATCHOUA NOTEBOOK

- Sixth-year senior big man with tremendous athleticism, extremely coachable
- Lost 20 pounds this offseason to improve mobility
- Recorded his first double-double in over a year with 11 points and 12 rebounds at Kansas State (2/21/23)
- Scored in double-figures (11) for the first time since Feb. 9, 2022, against WVU (2/13/23).
- Made his return to the court 357 days after a devastating knee injury and scored 8 points on a career-high two threes vs. Tech (2/4/23)
- Suffered season-ending injury in win over Texas (2/12/22)
- Had a 4 1/2 hour surgery on 2/13 to repair multiple ligaments in left knee
- · Had a second surgery to repair nerve damage in his knee on July 1st
- Honored as 2022 Big 12 Defensive Player of the Year and named to Big 12 All-Defensive Team
- Coaches refer to him as "Everyday Jon," because they know he's going to be the same energy-giving person every day
- Transferred to Baylor after playing one year at UNLV, sat out 2019-20 season and participated on BU practice squad
- Scored in double-figures off bench in 10 of final 20 games in 2021-22; did so in 7 of previous 65 collegiate games
- Has 19 career double-figure scoring games (18 at BU; Bears are 17-1), 11 career double-figure rebounding games (9 at BU)
- Had 11 points and 6 rebounds in 21 minutes of Final Four win vs. Houston (4/3/21), highest-scoring game since Dec. 29, 2020
- Played 31 games (11 starts) as freshman at UNLV, averaging 3.4 PPG, 3.5 RPG, 0.7 BPG in 13.3 MPG
 Recorded career-first double-double with 13 points and 12 rebounds in 16 minutes vs. Colorado State (1/2/19) while at UNLV
- Played 40 minutes in overtime win in first collegiate start vs. BYU (12/15/18) while at UNLV
- Born in Cameroon, moved to Australia and played at NBA Global Academy for final two high school seasons

2021-22 GAME-	BY-G	AMI:											
OPPONENT	DATE	GS	MIN	FG	3FG	FT	OR-DR-TR	PF	Α	T	В	S	PTS
vs. Auburn	11/7												
JOHN BROWN	11/9												
GARDNER-WEBB	11/12												
KANSAS CITY	11/14												
vs. Oregon State	11/22												
vs. Pitt or Florida	11/24												
NICHOLLS	11/28												
NORTHWESTERN STATE	12/2												
SETON HALL	12/5												
vs. Michigan State	12/16												
vs. Duke	12/20												
MISSISSIPPI VALLEY	12/22												
CORNELL	1/2												
at Oklahoma State	1/6												
BYU	1/9												
CINCINNATI	1/13												
at Kansas State	1/16												
at Texas	1/20												
TCU	1/27												
at UCF	1/31												
IOWA STATE	2/3												
TEXAS TECH	2/6												
at Kansas	2/10												
OKLAHOMA	2/13												
at West Virginia	2/17												
at BYU	2/20												
HOUSTON	2/24												
at TCU	2/26												
KANSAS	3/2												
TEXAS	3/4												
at Texas Tech	3/9												

TCHA	۷M۷	/A TCH	ATCH	OUA, Jor	nathan																
					Field G	oals	3-Poi	nt	F-Thro	ws		Rebo	unds	;						Sco	ring
SEAS	ON	TEAM	GP-GS	MIN/AVG	FG-FGA	FG%	3FG-3FGA	3FG%	FT-FTA	FT%	OFF	DEF	TOT	AVG	PF-FO	Α	то	BLK	STL	PTS	AVG
2018	-19	UNLV	31-11	410/13.2	38-80	.475	0-3	.000	30-44	.682	57	50	107	3.5	68-0	6	25	21	7	106	3.4
2020	-21	Baylor	29-0	556/19.2	76-132	.576	0-0	.000	34-44	.773	57	87	144	5.0	63-0	13	27	19	15	186	6.4
2021	-22	Baylor	25-0	523/20.9	88-130	.677	6-13	.462	27-35	.771	54	116	170	6.8	57-2	17	29	9	17	209	8.4
2022	-23	Baylor	12-0	222/18.5	22-46	.478	6-14	.429	11-13	.846	16	41	57	4.8	23-0	6	12	4	4	61	5.1
TOTA	L FOF	R Baylor	66-0	1301/19.7	186-308	.604	12-27	.444	72-92	.783	127	244	371	5.6	143-2	36	68	32	36	456	6.9
	TOTA	AL	97-11	1711/17.6	224-388	.577	12-30	.400	102-136	.750	184	294	478	4.9	211-2	42	93	53	43	562	5.8



4 — JA'KOBE WALTER G • 6-5 • 195 • FR. • HS MCKINNEY, TEXAS

(LINK ACADEMY)

SEASON/CAREER HIGHS

Points: —
FG: —
FGA: —
3FGA: —
3FGA: —
FT: —
FTA: —
Rebounds: —
Assists: —
Turnovers: —
Blocks: —
Steals: —
Minutes Played: —

MISCELLANEOUS		
	2023-24	BU RECORD
Double-Figure Points:	_	_
20+ Points:	_	_
5+ Assists:	_	_
Led team in Points:	_	_
Led team in Rebounds:	_	_
Led team in Assists:	_	_
Led team in Bench Points:	-	_

WALTER NOTEBOOK

- Highly-touted freshman from McKninney, Texas, by way of Link Academy in Branson, Mo.
- Sixth McDonald's All-American in program history
- Poured in 10 points of 4-of-6 shooting in 14 minutes for the West squad in the 2023 McDonald's All-American Game
- Baylor's third-straight Preseason Big 12 Freshman of the Year, following Keyonte George (2022) and Kendall Brown (2021)
- Preseason All-Big 12 Honorable Mention selection
- Jerry West Award (Top Shooting Guard) Preseason Top-20 selection
- ESPN's No. 17-rated player
- Led McKinney to its first-ever state championship game, where he scored a team-high 23 points against Duncanville
- 2021-22 Texas Association of Basketball Coaches All-State Team and the 6A All-State Tournament Team
- Averaged 23.3 points and 7.6 rebounds en route to 5-6A Offensive Player of the Year honors

2023-24 GAME-	BY-G/	AME											
OPPONENT		GS	MIN	FG	3FG	FT	OR-DR-TR	PF	Α	T	В	S	PTS
vs. Auburn	11/7												
JOHN BROWN	11/9												
GARDNER-WEBB	11/12												
KANSAS CITY	11/14												
vs. Oregon State	11/22												
vs. Pitt or Florida	11/24												
NICHOLLS	11/28												
NORTHWESTERN STATE	12/2												
SETON HALL	12/5												
vs. Michigan State	12/16												
vs. Duke	12/20												
MISSISSIPPI VALLEY	12/22												
CORNELL	1/2												
at Oklahoma State	1/6												
BYU	1/9												
CINCINNATI	1/13												
at Kansas State	1/16												
at Texas	1/20												
TCU	1/27												
at UCF	1/31												
IOWA STATE	2/3												
TEXAS TECH	2/6												
at Kansas	2/10												
OKLAHOMA	2/13												
at West Virginia	2/17												
at BYU	2/20												
HOUSTON	2/24												
at TCU	2/26												
KANSAS	3/2												
TEXAS	3/4												
at Texas Tech	3/9												

2022-23 SEASON STATISTICS



2022-23 Baylor Men's Basketball Combined Team Statistics All games

Page 1/1 as of Mar 20, 2023

Game Records				
Record	Overall	Home	Away	Neutral
ALL GAMES	23-11	14-3	5-5	4-3
CONFERENCE	11-7	6-3	5-4	0-0
NON-CONFERENCE	12-4	8-0	0-1	4-3

Score by Periods				
Team	1st	2nd	ОТ	TOT
Baylor	1257	1353	9	2619
Opponents	1111	1267	11	2389

Tea	m Box Score																					
No	Player				Tota	l	3-Poir	nt	F-Thro	ow		Reb	ounds									
NO.	riayei	GP-GS	MIN	AVG	FG-FGA	FG%	3FG-3FGA	3FG%	FT-FTA	FT%	OFF	DEF	TOT	AVG	PF	DQ	Α	то	BLK	STL	PTS	AVG
10	FLAGLER, Adam	32-32	1081:18	33.8	168-394	.426	80-200	.400	83-105	.790	10	67	77	2.4	64	0	148	54	2	39	499	15.6
1	GEORGE, Keyonte	33-33	943:59	28.6	155-412	.376	77-228	.338	119-150	.793	33	104	137	4.2	70	2	91	95	6	37	506	15.3
4	CRYER, LJ	31-31	1001:45	32.3	163-360	.453	80-193	.415	59-66	.894	7	57	64	2.1	44	0	63	49	1	15	465	15.0
11	BRIDGES, Jalen	34-34	926:35	27.3	125-247	.506	36-111	.324	63-81	.778	81	111	192	5.6	77	1	35	36	35	30	349	10.3
13	LOVE, Langston	30-2	500:37	16.7	64-148	.432	24-66	.364	38-55	.691	27	39	66	2.2	46	0	24	21	4	12	190	6.3
23	TCHAMWA TCHATCHOUA, Jonathan	12-0	222:20	18.5	22-46	.478	6-14	.429	11-13	.846	16	41	57	4.8	23	0	6	12	4	4	61	5.1
0	THAMBA, Flo	34-34	721:43	21.2	49-85	.576	0-0	.000	72-112	.643	56	102	158	4.6	102	3	20	49	14	15	170	5.0
3	BONNER, Dale	29-4	562:30	19.4	41-93	.441	16-43	.372	38-51	.745	7	28	35	1.2	37	1	79	34	3	40	136	4.7
15	OJIANWUNA, Josh	29-0	381:20	13.1	46-78	.590	0-0	.000	29-44	.659	46	55	101	3.5	55	0	7	19	11	11	121	4.2
33	LOHNER, Caleb	34-0	416:03	12.2	41-75	.547	4-16	.250	23-36	.639	38	81	119	3.5	64	1	10	30	1	19	109	3.2
32	LOVEDAY, Zach	13-0	39:21	3.0	6-10	.600	0-1	.000	0-3	.000	2	5	7	0.5	6	0	0	2	1	1	12	0.9
5	TURNER, Jordan	7-0	15:15	2.2	0-2	.000	0-0	.000	1-4	.250	4	1	5	0.7	1	0	0	1	0	0	1	0.1
20	SACKS, Austin	1-0	00:54	0.9	0-1	.000	0-1	.000	0-0	.000	0	0	0	0.0	0	0	0	0	0	0	0	0.0
2	YOUNKIN, Jake	8-0	11:20	1.4	0-6	.000	0-5	.000	0-0	.000	0	0	0	0.0	1	0	0	0	0	0	0	0.0
Tea	m										64	73	137					11				
Tot	al	34	6825		880-1957	.450	323-878	.368	536-720	.744	391	764	1155	34.0	590	8	483	413	82	223	2619	77.0
Op	ponents	34	6825		864-1902	.454	234-720	.325	427-595	.718	341	745	1086	31.9	624	17	518	460	97	208	2389	70.3

Team Statistics

·	BAYLOR	OPP
Scoring	2619	2389
Points per game	77.0	70.3
Scoring margin	+6.8	-
Field goals-att	880-1957	864-1902
Field goal pct	.450	.454
3 point fg-att	323-878	234-720
3-point FG pct	.368	.325
3-pt FG made per game	9.5	6.9
Free throws-att	536-720	427-595
Free throw pct	.744	.718
F-Throws made per game	15.8	12.6
Rebounds	1155	1086
Rebounds per game	34.0	31.9
Rebounding margin	+2.0	-
Assists	483	518
Assists per game	14.2	15.2
Turnovers	413	460
Turnovers per game	12.1	13.5
Turnover margin	+1.4	-
Assist/turnover ratio	1.2	1.1
Steals	223	208
Steals per game	6.6	6.1
Blocks	82	97
Blocks per game	2.4	2.9
Winning streak	0	-
Home win streak	0	-
Attendance	161047	116147
Home games-Avg/Game	17-9473	10-11615
Neutral site-Avg/Game	-	7-11492

Team Results

Date	Opponent	nt		Att.
11/07/2022	Mississippi Val.	w	117-53	10284
11/11/2022	Norfolk St.	w	87-70	9728
11/14/2022	Northern Colo.	w	95-62	8548
11/18/2022	vs Virginia	L	79-86	8707
11/20/2022	vs UCLA	w	80-75	7678
11/23/2022	McNeese	w	89-60	8181
11/29/2022	at Marquette	L	70-96	14022
12/02/2022	vs Gonzaga	w	64-63	3448
12/06/2022	Tarleton St.	w	80-57	8527
12/18/2022	vs Washington St.	w	65-59	4200
12/20/2022	Northwestern St.	w	58-48	8200
12/28/2022	Nicholls	w	85-56	8577
12/31/2022	at Iowa St.	L	62-77	14267
01/04/2023	TCU	L	87-88	8710
01/07/2023	Kansas St.	Lot	95-97	9211
01/11/2023	at West Virginia	w	83-78	11815
01/14/2023	Oklahoma St.	w	74-58	9616
01/17/2023	at Texas Tech	w	81-74	14152
01/21/2023	at Oklahoma	w	62-60	8808
01/23/2023	Kansas	w	75-69	10219
01/28/2023	Arkansas	w	67-64	10627
01/30/2023	at Texas	L	71-76	10763
02/04/2023	Texas Tech	w	89-62	10343
02/08/2023	Oklahoma	w	82-72	9861
02/11/2023	at TCU	w	72-68	7055
02/13/2023	West Virginia	w	79-67	9811
02/18/2023	at Kansas	L	71-87	16300
02/21/2023	at Kansas St.	L	65-75	11000
02/25/2023	Texas	w	81-72	10499
02/27/2023	at Oklahoma St.	W	74-68	7965
03/04/2023	Iowa St.	L	58-73	10105
03/09/2023	vs Iowa St.	L	72-78	18034
03/17/2023	vs UC Santa Barbara	w	74-56	19149
03/19/2023	vs Creighton	L	76-85	19229

2022-23 CONFERENCE STATS



2022-23 Baylor Men's Basketball Combined Team Statistics In Conference games

Page 1/1 as of Jul 18, 2023

Game Records									
Record	Overall	Home	Away	Neutral					
ALL GAMES	11-7	6-3	5-4	0-0					
CONFERENCE	11-7	6-3	5-4	0-0					
NON-CONFERENCE	0-0	0-0	0-0	0-0					

,	Score by Periods				
	Team	1st	2nd	ОТ	тот
l	Baylor	667	685	9	1361
l	Opponents	597	713	11	1321

	Score

NI.	Diaves				Tota	I	3-Poir	nt	F-Thro	ow		Rebounds										
NO.	Player	GP-GS	MIN	AVG	FG-FGA	FG%	3FG-3FGA	3FG%	FT-FTA	FT%	OFF	DEF	TOT	AVG	PF	DQ	Α	то	BLK	STL	PTS	AVG
10	FLAGLER, Adam	18-18	632:00	35.1	95-233	.408	43-117	.368	53-66	.803	8	31	39	2.2	41	0	86	31	1	16	286	15.9
1	GEORGE, Keyonte	17-17	488:19	28.7	81-209	.388	39-112	.348	67-88	.761	17	54	71	4.2	37	0	35	47	2	16	268	15.8
4	CRYER, LJ	17-17	565:51	33.3	79-178	.444	44-97	.454	39-44	.886	6	30	36	2.1	20	0	36	22	0	6	241	14.2
11	BRIDGES, Jalen	18-18	546:00	30.3	68-142	.479	20-62	.323	33-43	.767	48	70	118	6.6	42	1	18	23	20	16	189	10.5
23	TCHAMWA TCHATCHOUA, Jonathan	9-0	187:30	20.8	20-39	.513	6-12	.500	11-13	.846	13	34	47	5.2	20	0	5	10	4	4	57	6.3
13	LOVE, Langston	16-1	291:39	18.2	33-75	.440	13-33	.394	16-28	.571	15	19	34	2.1	25	0	14	9	2	5	95	5.9
0	THAMBA, Flo	18-18	373:13	20.7	28-52	.538	0-0	.000	48-66	.727	30	55	85	4.7	62	3	14	27	2	7	104	5.8
15	OJIANWUNA, Josh	14-0	164:42	11.8	19-35	.543	0-0	.000	12-17	.706	20	19	39	2.8	21	0	3	6	1	5	50	3.6
3	BONNER, Dale	13-1	192:33	14.8	13-35	.371	5-16	.313	15-20	.750	0	6	6	0.5	16	0	24	15	1	10	46	3.5
33	LOHNER, Caleb	18-0	169:53	9.4	9-23	.391	1-8	.125	4-9	.444	11	40	51	2.8	20	0	3	13	0	7	23	1.3
32	LOVEDAY, Zach	3-0	03:50	1.3	1-1	1.000	0-0	.000	0-0	.000	0	0	0	0.0	0	0	0	0	0	0	2	0.7
2	YOUNKIN, Jake	3-0	03:33	1.2	0-2	.000	0-2	.000	0-0	.000	0	0	0	0.0	0	0	0	0	0	0	0	0.0
5	TURNER, Jordan	4-0	05:56	1.5	0-0	.000	0-0	.000	0-0	.000	1	1	2	0.5	0	0	0	0	0	0	0	0.0
Tea	ım										37	37	74					6				
Tot	al	18	3625		446-1024	.436	171-459	.373	298-394	.756	206	396	602	33.4	304	4	238	209	33	92	1361	75.6
Op	ponents	18	3625		484-1032	.469	126-403	.313	227-309	.735	175	402	577	32.1	327	9	293	200	58	95	1321	73.4

Team Statistics

·	BAYLOR	OPF
Scoring	1361	1321
Points per game	75.6	73.4
Scoring margin	+2.2	-
Field goals-att	446-1024	484-1032
Field goal pct	.436	.469
3 point fg-att	171-459	126-403
3-point FG pct	.373	.313
3-pt FG made per game	9.5	7.0
Free throws-att	298-394	227-309
Free throw pct	.756	.735
F-Throws made per game	16.6	12.6
Rebounds	602	577
Rebounds per game	33.4	32.1
Rebounding margin	+1.4	-
Assists	238	293
Assists per game	13.2	16.3
Turnovers	209	200
Turnovers per game	11.6	11.1
Turnover margin	-0.5	-
Assist/turnover ratio	1.1	1.5
Steals	92	95
Steals per game	5.1	5.3
Blocks	33	58
Blocks per game	1.8	3.2
Winning streak	0	-
Home win streak	0	-
Attendance	88375	102125
Home games-Avg/Game	9-9819	9-11347
Neutral site-Avg/Game	-	0-0

Team Results

Date	Opponent		Score	Att.
12/31/2022	at Iowa St.	L	62-77	14267
01/04/2023	TCU	L	87-88	8710
01/07/2023	Kansas St.	Lot	95-97	9211
01/11/2023	at West Virginia	w	83-78	11815
01/14/2023	Oklahoma St.	w	74-58	9616
01/17/2023	at Texas Tech	w	81-74	14152
01/21/2023	at Oklahoma	l w	62-60	8808
01/23/2023	Kansas	w	75-69	10219
01/30/2023	at Texas	L	71-76	10763
02/04/2023	Texas Tech	w	89-62	10343
02/08/2023	Oklahoma	w	82-72	9861
02/11/2023	at TCU	w	72-68	7055
02/13/2023	West Virginia	l w	79-67	9811
02/18/2023	at Kansas	L	71-87	16300
02/21/2023	at Kansas St.	L	65-75	11000
02/25/2023	Texas	w	81-72	10499
02/27/2023	at Oklahoma St.	l w	74-68	7965
03/04/2023	Iowa St.	L	58-73	10105

Had 5 Steals

Had 6 Steals

Had 7 Blocked Shots......

THE LAST TIME

THE LAST TIME THE LAST TIME A BAYLOR TEAM		THE LAST TIME A BAYLOR PLAYER	
THE LAST TIME A BAYLOR TEAM Shot 65 pct from floor		Recorded a Triple-Double (Pts/Reb/Ast)	Kenny Chery (20/10/12) vs. Kansas State (2/15/14)
Shot 60 pct from floor	60.8 (31-51) vs. PVAMU (11/12/18)		Ekpe Udoh (18/17/10) vs. Morgan State (1/6/10)
Shot less than 30 pct from floor			King McClure (12p/10r) vs. George Mason (11/24/18) Makai Mason (40) vs. TCU (2/2/19)
Shot 65 pct from 3FGShot 60 pct from 3FG			LJ Cryer (30) vs. Creighton (3/19/23)
Shot less than 15 pct from 3FG			
Shot less than 10 pct from 3FG			King McClure (20) at Oklahoma State (1/14/19)
Made 15 3-point field goals	15 vs. Norfolk State (11/11/22)		Adam Flagler (20) at TCU (2/11/23)
Failed to make a 3FG			Nuni Omot (30) at Kansas State (3/3/18)
Shot 95 pct from FT line			Terry Maston (26) vs. Mississippi State (3/18/18) Adam Flagler (22) vs. Iowa State (2/23/21)
Shot 90 pct from FT lineShot less than 40 pct from FT line	92.3 (12-13) vs. Iowa State (3/9/23)		LJ Cryer (5-7) vs. Kansas (1/23/23)
Had 60 Rebounds	60 vs. Huston-Tillotson (1/21/15)		King McClure (6-7) 1st half at Oklahoma State (1/14/19)
Had 55 Rebounds	58 vs. Savannah State (12/17/17)		LJ Cryer (5-7) vs. WVU (1/13/23)
Had 50 Rebounds			MaCio Teague (7-8) vs. Texas Tech (3/7/21)
Had 25 Offensive Rebounds	26 vs. Kansas (1/12/19)		Jo Lual-Acuil Jr. (20) vs. Savannah State (12/17/17)
Had 20 Offensive Rebounds			Mark Vital (15) vs. Oklahoma State (3/12/21) Mark Vital (8) vs. Gonzaga (4/5/21)
Had 40 Defensive Rebounds Had 30 Assists			
Had 25 Assists			Johnathan Motley (14 in 2nd half) vs. Texas (1/17/17)
Had 25 Turnovers			Mark Vital (11 in 2nd half) vs. Oklahoma State (3/12/21)
Had 20 Turnovers			Jared Butler (13) at Kansas State (12/19/20)
Had fewer than 7 Turnovers			
Had fewer than 6 Turnovers			
Had fewer than 4 Turnovers			Flagler (11 AST/O TO) vs. Northwestern State (12/28/21) Freddie Gillespie (6) vs. TCU (2/1/20)
Had O Live-Ball Turnovers Had 17 Steals			
Had 15 Steals			Dale Bonner (6) vs. Northern Colorado (11/14/22)
Had 12 Blocked Shots			Lester Medford (7) vs. Savannah State (11/23/15)
Had 10 Blocked Shots			Adam Flagler (41) vs. North Carolina (3/19/22)
Had no Blocked Shots			al-Acuil Jr. (48) & Manu Lecomte (46) at Texas (2/12/18)
Had two 20-point scorersAdam Flagle	· •		nes Akinjo (2FG) at Oklahoma State, 66-64 <i>OT</i> (2/21/22) Jo Lual-Acuil Jr. (Dunk) at Texas, 74-73 <i>20T</i> (2/12/18)
Had two 25-point scorers Jo Lual-Acuil Jr. (3 Had seven double-figure scorers	1), Manu Lecomte (25) vs. Savannah State (12/17/17)		Lester Medford (3FG) at Texas Tech, 63-60 (1/16/16)
Had six double-figure scorers			Mario Kegler vs. Texas, 84-83 <i>0T</i> (2/29/19)
Had all five starters score in double figures		THE LAST TIME A BAYLOR OPPONEN	т
Had all five starters score 15+ points		Secred 100 Points	
Had three reserves score in double figures			
Had no players score in double figures			49 at TCU (1/9/21)
Had no starters score in double figures Had four players score 15+ points			48 vs. NWST (12/20/22)
Had five players score 15+ points	vs. Central Arkansas (11/10/17)		
Had four players score 18+ points	vs. Savannah State (12/17/17)		
Had four players with 5+ assists	vs. Savannah State (12/17/17)	Shot less than 25 net from floor	
Had two double-doublesAdam Flagler (2		Shot 55 pct from 3FG	
Had two double-figure rebounders Jeremy Soci		Shot less than 15 pct from 3FG	
Scored 50-plus points in first half Scored 50-plus points in first half on road			
Scored 50-plus points in second half	52 vs Texas (2/25/23)		
Scored 50-plus points in both halves			21.4 (3-14) at Texas (2/2/21) 62 vs. Wake Forest [Anaheim] (11/30/08)
Scored 60-plus points in first half	61 vs. Mississippi Valley (11/7/22)		
Scored 60-plus points in second half			
Scored fewer than 20 points in 1st half			
Scored fewer than 20 points in 2nd half Led wire-to-wire			
Came back from a 20-point deficitvs. North			
Overcame a 20-point deficit to win			
Overcame a 15-pt deficit with less than 10 min left to w			
Overcame a 15-point deficit to win			
Overcame a 15-point halftime deficit to win			vs. Norfolk State (11/11/22)
Overcame a 10-point halftime deficit to win Overcame a 10-point 2nd half deficit to win at hom			Gradey Dick (24), Jalen Wilson (23) vs. Kansas (1/23/23)
Overcame a 10-point 2nd half deficit to win on the		•	rges Niang (24), Monte Morris (20) vs. Iowa State (2/16/16)
Won an OT game			vs. Oklahoma (3/10/22) at Texas (2/12/18)
Lost an OT game	95-97 vs. K-State (1/7/23)		vs. Iowa State (1/15/20)
Won a 20T game		Had two double-figure rebounders David Mo	Cormack (13), Christian Braun (10) vs. Kansas (2/26/22)
Lost a 20T game			
Won a 30T game Lost a 30T game			
Won a 40T game			
Won a 50T game			
•			vs. Oklahoma, 0-12 (2/25/12)
THE LAST TIME AN OPPOSING PLAYER Scored 35 Points			
Scored 30 Points			
Had 20 Rebounds J			
Had 15 Rebounds			
Had 10 Assists Had 8 Turnovers			

24 **BAYLORBEARS.COM**

... Jordan Goldwire (7) at Oklahoma (1/22/22)

.... Jevon Carter (6) vs. West Virginia (3/9/18)

...... Tamin Lipsey (5) vs. Iowa State (3/9/23)

doka Azubuike (7) at Kansas (1/11/20)

2022-23 INDIVIDUAL SUPERLATIVES

CATEGORY	BAYLOR	OPPONENT
Points Scored	32, Keyonte George at West Virginia (1/11)	33, Mike Miles vs. TCU (1/4)
	28, Jalen Bridges vs. Iowa State (3/9)	32, Marquis Nowell vs. K-State (1/7)
	28, Adam Flagler at TCU (2/11)	26, Armaan Franklin vs. Virginia (11/18)
	28, LJ Cryer vs. UCLA (11/20)	
ield Goals Made	10, Keyonte George (1/11)	12, Mike Miles vs. TCU (1/4)
	10, LJ Cryer vs. UCLA (11/20)	11, Keyontae Johnson at KSU (1/21)
Gs Attempted	20 Keyonte George vs. Arkansas (1/28)	28, Ja'Monta Black vs. Northwestern State (12/20)
lighest FG % (min 5 made)	.833 (5-6), Langston Love vs. Nicholls (12/28)	1.000 (6-6), Kadin Shedrick vs. Virginia (11/18)
	.833 (5-6), Dale Bonner vs. Northern Colorado (11/14)	.750 (6-7), David Joplin at Marquette (11/29)
	.833 (5-6), Dale Bonner vs. MVSU (11/7)	
-Point FGs Made	8, LJ Cryer vs. WVU (2/13/23)	6, Gabe Kalscheur vs. Iowa State (3/9)
	7, Jalen Bridges vs. Iowa State (3/9)	5, Gabe Kalscheur at Iowa State (12/31)
	6, Keyonte George vs. Norfolk State (11/11)	5, Caleb Grill at iowa State (12/31)
		5, Ja'Monta Black vs. Northwestern State (12/20)
3-Point FGs Attempted	12, LJ Cryer vs. Norfolk State (11/11)	20, Ja'Monta Black vs. Northwestern State (12/20)
3-Point FG % (min 2 att)	1.000 (4-4), LJ Cryer, at Texas Tech (1/17)	1.000 (2-2), Dajuan Harris at Kansas (2/18)
	1.000 (2-2), Dale Bonner vs. UCSB (3/17)	1.000 (2-2), Reece Beekman vs. Virginia (11/18)
	1.000 (2-2), Langston Love, vs. Oklahoma (2/8)	.800 (4-5), Sir'Jabari Rice at Texas (1/30/23)
	1.000 (2-2), Jonathan Tchamwa Tchatchoua vs. TTU (2/4)	.750 (3-4), Sir'Jabari Rice vs. Texas (2/25)
	1.000 (2-2), Langston Love, vs. Kansas State (1/7)	
	1.000 (2-2), Langston Love vs. TCU (1/4)	
ree Throws Made	12, Keyonte George vs. K-State (1/7)	12, Marquis Nowell vs. K-State (1/7)
ree Throws Attempted	16, Keyonte George vs. TCU (1/7)	13, Marquis Nowell vs. K-State (1/7)
		12, Tre Mitchell at WVU (1/11)
ree Throw % (min 7 made)	1.000 (8-8), Jalen Bridges vs. Norfolk State (11/11)	1.000 (10-10) Markquis Nowell (1/21)
	1.000 (7-7), Keyonte George vs. Tarleton (12/6)	1.000 (8-8), Kevin McCullar vs. Kansas (1/23)
		1.000 (8-8), Kedrian Johnson at WVU (1/11)
Offensive Rebounds	6, Flo Thamba vs. Mississippi Valley (11/7)	6, Tre King vs. Iowa State (3/9)
		6, Anton Watson vs. Gonzaga (12/2)
Defensive Rebounds	8, Josh Ojianwuna vs. Nicholls (12/28)	11, Tamin Lipsey vs. Iowa State (3/9)
	7, Keyonte George vs. West Virginia (2/13)	11, Tre Mitchell at WVU (1/11)
	7, Jalen Bridges vs. NWST (12/20)	10, Kevin McCullar vs. Kansas (1/23)
	40 1 1 7 7 7 1 1 1 1 1 1 1 1 1 1 1 1 1 1	10, Dalton Knecht vs. Northern Colorado (11/14)
Total Rebounds	12, Jonathan Tchamwa Tchatchoua at Kansas State (02/2)	15, Tre Mitchell at WVU (1/11)
	11, Jalen Bridges at WVU (1/11)	13, Jalen Wilson at Kansas (2/18)
	11, Josh Ojianwuna vs. Nicholls (12/28)	13, Anton Watson vs. Gonzaga (12/2)
Assists	12, Dale Bonner vs. McNeese (11/23)	14, Markquis Nowell vs. K-State (1/7)
Turnovers	6, Keyonte George at Kansas (2/18)	6, Dalton Knecht vs. Northern Colorado (11/14)
	6, Keyonte George vs. Nicholls (12/28)	6, Cahiem Brown vs. Norfolk State (11/11)
	6, Keyonte George vs. Tarleton State (12/6)	0.0
Blocked Shots	4, Jalen Bridges vs. Texas (2/25)	3, Demarion Watson vs. Iowa State (3/9)
	3, Jalen Bridges vs. Nicholls (12/28)	3, Makhel Mitchell vs. Arkansas (1/28)
	3, Josh Ojianwuna vs. Nicholls (12/28)	3, Tanner Groves at Oklahoma (1/21)
N1-	0 Dala Danasa va Nasthana 0al 1/40/0\	3, Nae'Qwan Tomlin vs. K-State (1/7)
Steals Minutes Discord	6, Dale Bonner vs. Northern Colorado (12/2)	5, Tamin Lipsey vs. Iowa State (3/9)
Minutes Played	39:46, LJ Cryer, at Oklahoma State (2/27)	43:17, Markquis Nowell vs. K-State (1/7)
	39:12, Adam Flagler at Kansas (2/18)	42:26, Keyontae Johnson vs. K-State (1/7)
aula Drawn	38:38, Adam Flagler at Texas Tech (1/17)	O. Tro Mitchell of MVII (1/11)
ouls Drawn	10, Keyonte George vs. K-State (1/7)	9, Tre Mitchell at WVU (1/11)
No. Minus (min. 15 mm)	FC V	8, Mouhamed Gueye vs. Washington State (12/18)
Plus-Minus (min. 15 mp)	+56, Keyonte George vs. MVSU (11/7)	+34, David Joplin at Marquette (11/29)
	2022-23 TEAM SUPERI	LATIVES
BAYLOR HIGH	BAYLOR LOW CATEGORY	OPPONENT HIGH OPPONENT LO
117 vo MVCII /11/7\	E0 twice lest us ICII (2/4) Deints Coard	07 vs. V State (1/7) 40 vs. Northwestern State (12)5

58 twice, last vs. ISU (3/4) **Points Scored** 97 vs. K-State (1/7) 48 vs. Northwestern State (12/20) 51 at Marquette (11/29) 61 vs. MVSU (11/7) 22 vs. Iowa State (3/4) Points, 1st Half 21 vs. MVSU (11/7) 56 vs. MVSU (11/7) 26 vs. Gonzaga (12/2) Points, 2nd Half 55 at Kansas (2/18) 20 vs. UCSB (3/17) 9 vs. K-State (1/7) 9 vs. K-State (1/7) Points, Overtime 11 vs. K-State (1/7) 11 vs. K-State (1/7) 37 vs. MVSU (11/7) & Northern Colorado (11/14) 19 vs. Iowa State (3/4) 50 last vs. Texas (2/25) 35 at Marquette (11/29) 68 vs. TCU (1/4) 16 vs. MVSU (11/7) Field Goals Made 72 vs. MVSU (11/7) 45 vs. Virginia (11/18) Field Goal Attempts .549 (28-51) vs. UCSB (3/17) .583 (35-60) at Marquette (11/29) .327 (16-49) vs. MVSU (11/7) .339 vs. Arkansas (1/28) FG Percentage 15 vs. Norfolk State (11/11) 5 at Iowa State (12/31) 3-Point FGs Made 12, twice last at TTU (1/17) 2, twice last at TCU (2/11)

117 vs. MVSU (11/7)

38 vs. Norfolk State (11/11)	18 vs. Arkansas (1/28)	3-Point FG Attempts	33, Oklahoma State (1/14)	10 at TCU (2/11)
.519 (14-27) vs. WVU (2/13)	.227 (5-22) at Iowa State (12/31)	3-Point FG Percentage	.643 (9-14) vs. Virginia (11/18)	.111 (2-18) vs. Nicholls (12/28)
29 vs. MVSU (11/7) & TCU (1/7)	7 at Marquette (11/29)	Free Throws Made	27 vs. Virginia (11/18)	3, twice last at OU (1/21)
43 vs. MVSU (11/17)	10 at Marquette (11/29)	Free Throw Attempts	35 vs. Virginia (11/18)	4 at Oklahoma (1/21)
.923 (12-13) at TCU (2/11) vs. ISU (3/9)	.529 (9-17) vs. McNeese State (11/23)	Free Throw Percentage	1.000 (22-22) vs. Creighton (3/19).500	(3-6) vs. Northwestern State (12/20)
22 vs. MVSU (11/7)	5 vs. Iowa State (3/9)	Offensive Rebounds	21 vs. Iowa State (3/9)	3 vs. Texas Tech (2/4)
32 vs. Nicholls (12/28)	12 vs. Iowa State (3/9)	Defensive Rebounds	31 vs. Gonzaga (12/2)	14 vs. Tarleton (12/6)
53 vs. MVSU (11/7)	17 vs. Iowa State (3/9)	Total Rebounds	47 vs. Gonzaga (12/2)	22 at Marquette (11/29)
30 vs. McNeese State (11/23)	5 vs. Arkansas (1/28)	Assists	24 vs. K-State (1/7)	7 vs. Northwestern State (12/20)
21 vs. Texas (2/25)	3 at Texas Tech (1/17)	Turnovers	25 vs. MVSU (11/7)	4, at Kansas (2/18)
7 vs. MVSU (11/7)	0 at Kansas (2/18)	Blocked Shots	6, twice last vs. ARK (1/28)	0 vs. Norfolk State (11/11)
12, three times last vs. Nicholls (12/28)	1 vs. Kansas (2/18)	Steals	12 at Marquette (11/29)	1 at WVU (1/11)
27 at WVU (1/11)	9, twice last at Oklahoma (1/21)	Fouls	26, three times, last at WVU (1/11)	13, twice last at TCU (2/11)





Miro Little (MEER-ohh) G • 6-4 • 185 • Fr. • Tampere, Finland FG% 3FG% FT% MIN Played five games with the Finnish National team at the 2023 FIBA World Cup SFA • The voungest player to ever compete for the Finnish National Team **B12** • Participated in the 2022 FIBA U18 European Championships, averaging 15.6 points, CAR 4.0 assists and 9.4 rebounds • Played with the senior team in the 2022 FIBA EuroBasket Championships, helping Playeu with the comment
 them to a quarterfinal berth against Spain
 CAREER HIGHS 2023-24 LAST GAME n/a PTS REB AST STL BLK MIN **PTS REB** STL **BLK** AST 18 12 Jayden Nunn (JAY-den) G • 6-4 • 190 • Jr. • Flint, Michigan REB BLK FG% 3FG% FT% MIN • Junior transfer guard from VCU SEA • Played 66 games and 64 starts over the last two seasons for the Rams B12 COACHES • Finished fourth in the conference in three-point field goal percentage (.404), and ninth BUCAR in steals per game (1.5) in 2022-23 CAR* 8.3 4.7 0.7 .472 .343 .782 24.4 • 2021-22 Atlantic 10 All-Rookie team, averaging 8.6 pts. 2.5 reb & 1.8 assts in 29.1 mpg NET - Includes VCU (2021-22, 2022-23) CAREER HIGHS (*-at VCU) LAST GAME vs. ST. MARY'S n/a **PTS** REB STL **BLK** AST PTS BLK MIN REB AST STL 32 8* 5* 4* 3* U U 32:00 Ja'Kobe Walter (JUH-Cobv) Preseason Big 12 Freshman of The Year G • 6-5 • 195 • Fr. • McKinney, Texas • Highly-touted freshman from McKninney, Texas by way of Link Academy in Branson, Mo. 3FG% FT% 0 .000 .000 .000 • Sixth McDonald's All-American in program history SFA 0 0 1.4 20/17 BAYLOR vs. RV/RV Auburn November 7, 2023 (Sioux Falls, S.D.) / Sanford B12 Π nnn 1.2 Baylor's third-straight Preseason Big 12 Freshman of the Year Π N nnn nnn • Poured in 10 points of 4-of-6 shooting in 14 minutes for the West squad in the 2023 CAR N N N nnn nnn nnn 1.4 McDonald's All-American Game CAREER HIGHS LAST GAME n/a **PTS REB** STL **BLK AST** AST STL BLK MIN REB RayJ Dennis Preseason All-Big 12 Honorable Mention G • 6-2 • 185 • RSr. • Plainfield, Ohio FG% 3FG% • 5th-year senior transfer from the University of Toledo SEA Preseason All-Big 12 Honorable Mention B12 · Scored in double figures in 49-straight games BUCAR • Unanimous MAC Player of the year in 2022-23 (Avg. 19.5 points, 5.8 Asst. & 1.5 spg CAR* 8.3 4.7 0.7 .472 .343 .782 24.4 • Lute Olson Player of the Year and Lou Henson Mid-Major Player of the Year finalist in - Includes BSU (2019-20, 2020-21) & UT (2021-22, 2022-23) 2022-23 CAREER HIGHS *(at Toledo) **LAST GAME at MICHIGAN REB** STL PTS AST BLK MIN REB AST STL BLK 32* 10* 12* 2* 4* 39:00 U Preseason All-Big 12 Honorable Mention F ● 6-7 ● 225 ● Sr. ● Fairmont W. Va. Jalen Bridges PTS REB BLK FG% 3FG% FT% MIN Senior transfer from West Virginia, with a team-leading 86 consecutive starts Named to the Julius Erving Preseason Top-20 (Nation's top small forward) • The team's leading shot blocker (34) and rebounder (186) in 2022-23 • One of two players to start all 34 games last season for BU **BUCAR** 10.3 5.6 1.0 .506 .324 .778 27.3 • Tied for the conference lead in offensive rebounds per game (2.38) last season CAR* 8.3 4.7 0.7 Includes WVU (2020-21, 2021-22) CAR* .474 .344 .784 24.4 Named to the 2020-21 All-Big 12 Freshman Team @ WVU (5.9 points and 3.6 rebounds) CAREER HIGHS (* - AT WVU) LAST GAME vs. CREIGHTON REB **PTS AST** STL **BLK** BLK MIN REB AST STL 6 0 29:51 28 12* 3 5* Dantwan Grimes G • 6-2 • 190 • RJr. • Ocala, Fla. REB 3FG% MIN • Elected to redshirt for the 2022-23 season AST FG% FT% Transfer guard from Kilgore College; started 53 games in 2 seasons with the Rangers SFA Second-Team NJCAA All-American in 2021-22 **B12** • Led Kilgore in points per game (14.1), and assists per game (3.2) last season CAR 2022 Region XIV Tournament MVP averaging 14.7 points, 4.7 steals and 1.7 assists
 Helped carry the load in for an injury-plauged back court this summer at GLOBL Jam CAREER HIGHS LAST GAME: n/a **PTS REB AST** STL **BLK** REB AST STL BLK MIN Langston Love G • 6-5 • 210 • RSo. • Universal City, Texas PTS REB AST FG% 3FG% FT% MIN · Redshirt Sophomore guard, overcame a pectoral injury this offseason SFA Anneared in 30 names last seasons with two starts **B12** • 1st player with 10+ points & 8+ rebounds in BU debut since Macio Teague vs. UCA (11/5/19) .432 .364 .691 16.7 • 4-star, attended Montverde (Fla.) Academy, where he won 2021 national championship CAR • Ranked No. 28 in class of 2021 by ESPN; played first 2 HS seasons at Cibolo (TX) Steele HS **CAREER HIGHS** LAST GAME vs. UCSB **PTS** REB **AST BLK** BLK MIN PTS REB AST STL 20 F • 6-10 • 230 • So. • Asaba, Nigeria



Josh Ojianwuna (Oh-JON-wu-nuh) PTS REB BLK FG% 3FG% FT% MIN SEA **B12**

13.2

10:41

CAR 4.3 3.5 0.4 .600 .659 AST GAME vs. CREIGHTON **PTS** REB AST STL BLK MIN

N

• Appeared in 29 games and finished third on the team in blocks in 2022-23

• 6-foot-10 Freshman from Asaba, Nigeria, who played at the NBA Global Academy • Notched 1st career double-double (11 pts., 11 rebs.) against Nicholls last season

• Finished 2nd on the team with 5.5 rebounds per game, in four games at GLOBL Jam Attended NBA Academy Africa in 2017, before transitioning to NBA Global Academy in 2019

CAREER HIGHS PTS REB **AST** STL **BLK** 11 11 2 3



2023-24 0-0 **BIG 12** 0-0 AP 20th

COACHES

17th

NET

n/a 20/17 BAYLOR vs. RV/RV Auburn November 7, 2023 (Sioux Falls, S.D.) / Sanford

oadcast Motes





Austin Sacks

	PTS	REB	BLK	FG%	3FG%	FT%	MIN
SEA	_	_	_	_	_	_	_
B12	_	_	_	_	_	_	_
CAR	4.3	3.5	0.4	.600	_	.659	13.2

LAST GAME vs. UCSB REB AST STL BLK MIN 0 0 0:55

F • 6-7 • 200 • Sr. • Los Angeles, Calif.

- Senior walk-on, transferred to BU after redshirting 2020-21 season at Santa Clara
- Made collegiate debut in season opener vs. UIW (11/12), had 1 steal in 1:22 of action
 Led Oakwood School in North Hollywood to 24-5, including 7-0 in league play as HS senior
- All-Independent League first-team honors, averaging 14.7 ppg, 11.0 rpg, 4.5 apg as senior
- First-team all-tournament at 2019 Rancho Mirage Holiday Invitational Tournament

CAREER HIGHS

PTS REB AST STL **BLK** 0 0 0



Yves Missi

	PTS	REB	BLK	FG%	3FG%	FT%	MIN
SEA	_	_	_	_	_	-	_
B12	_	_	_	_	_	-	_
CAR	_	_	_	_	_	-	_

PTS REB BLK MIN C • 7-0 • 235 • Fr. • Yaounde, Cameroon

- Athletic 7-foot center from Yaounde, Cameroon by way of Prolific Prep in California
- Averaged 9.3 points, 8.7 rebounds and 1.3 blocks per game at Prolific Prep
- The No. 2 prospect in the state of California according to ESPN
- Participated in the 2023 Nike Hoop Summit, where he played with Miro Little on the World Select Team

CAREER HIGHS

PTS REB AST STL **BLK**



Jonathan Tchamwa Tchatchoua (CHOM-wuh CHAA-chew-wuh) F • 6-8 • 250 • 5th • Douala, Cameroon

	PTS	REB	BLK	FG%	3FG%	FT%	MIN	
SEA	_	_	_	_	_	_	_	
B12	_	_	_	_	_	_	_	
BUCAR	6.9	5.6	0.5	.604	.444	.783	19.7	
CAR*	5.8	4.9	0.5	.577	.400	.750	17.6	
* - Includes UNLV (18-19)								

LAST GAME vs. CREIGHTON REB AST STL BLK MIN • Lost about 20 pounds this offseason to improve mobility

- Made his return to the court after 357 days & scored 8 pts vs. Tech (2/4/23), after suffering a season-ending injury to left knee (multiple ligaments) on Feb. 12, 2022 vs. Texas
- Notched his first double-double in over a year with 11 pts & 12 rebs @ KSU (2/21/23)
- Had 4 1/2 hour surgery on 2/14/22; had a second surgery to repair nerve damage July 1

	C	AREER HIGHS	;	
PTS	REB	AST	STL	BLK
21	13	2	2	4



Omar Adeqbola (Ah-DEG-bowl-uh)

_					(,,,,,		,
	PTS	REB	BLK	FG%	3FG%	FT%	MIN
SEA	_	_	_	_	_	_	_
B12	_	_	_	_	_	_	_
CAR	_	_	_	_	_	_	_

LAST GAME n/a PTS REB STL BLK MIN AST

 $G \bullet 6-4 \bullet 205 \bullet Fr. \bullet Houston, Texas$

- Freshman walk-on from Houston
- Averaged 24.6 points per game as a senior at Montverde Academy
- Eclipsed the 30-point mark eight times, including a season-high 38 against Palm Beach Prep
- Led Montverde's Center for Basketball Development to the 2021-22 SIAA championship, where he was named the tournament's most valuable player

CAREER HIGHS PTS REB STL **BLK** AST 21 13 2 2 4



Caleb Lohner (LOH-ner)

	PTS	REB	BLK	FG%	3FG%	FT%	MIN
SEA	_	_	_	_	_	_	_
B12	_	_	_	_	_	_	_
BUCAR	3.2	3.5	0.1	.547	.250	.639	12.2
CAR*	5.6	5.6	0.1	.457	.269	.616	19.5
* - Includes	BYU (20-	21, 21-22)					
		LAST (GAME v	s. CREI	GHTON		
	DTC	DEB	ΛCT	CTI	BI K	RAINI	

U 10:09

F • 6-8 • 235 • Sr. • Flower Mound, Texas

- Transfer forward from BYU; played in 62 games with 44 starts for the Cougars
- One of three players to play all 34 games for the Bears in 2022-23
- . Has appeared in 96-Ostraight games dating back to his time with BYU
- Set BU's NCAAT FG% record last season against UCSB (5-5, 1.000%)
- Played at Wasatch Academy in Utah from 2018-20; after freshman and sophomore year at Flower

Mound HS

CAREER HIGHS (*- at BYU) **REB**

PTS AST STL **BLK** 20* 14* 6* 4* 2*



(on.NHOL 22i.NAWY) ANNOINN 2inaY

	uiiio	IWU	ווטן	yu	(TVVAIV-I	22 JUL	เพ-นูบ
	PTS	REB	BLK	FG%	3FG%	FT%	MIN
SEA	_	_	_	_	_	-	_
B12	_	_	_	_	_	-	_
CAR	_	_	_	_	_	-	_

LAST GAME n/a PTS REB AST STL BLK MIN

F • 6-7 • 210 • Fr. • Yaounde, Cameroon

- Suffered a torn ACL during practice this summer and will miss the 2023-24 season
- Played his freshman season at New Mexico Military Institute, where he averaged 13.5 points, 8.3 rebounds and 1.2 blocks in 26 games for the Broncos.
- In just under 11 minutes per contest, he also made 15 of 36 three-point attempts (.417%)
- Played in the FIBA Africa Champions Clubs Road to B.A.L.

CAREER HIGHS

PTS REB STL **BLK** AST



Scott Drew **Head Coach** 21st season at BU



Alvin Brooks III Associate **Head Coach** 8th season at BU



John Jakus Associate **Head Coach**

7th season at BU



Jared Nuness Assistant Coach 14th season at BU 7th season at BU



Bill Peterson Special Asst. to the Head Coach



Luke Simons Director of Basketball Ops 2nd season at BU 7th season at BU



Ty Beard Director of Video Ops



Tweety Carter Director of Player Development

2nd season at BU



Jason Smith Director of Recruiting Ops

3rd season at BU



Charlie Melton Strength Coach



Dave Snyder Athletic Trainer 19th season at BU 7th season at BU