



RYAN WORKMAN
Associate Director
Athletics Communications

Iowa State Athletics Jacobson Athletic Building Ames Towa 50011

(701) 809-6597 rworkman@iastate.edu



IOWA STATE CYCLONES

9-2 overall (0-0 Big 12)

Head Coach: T.J. Otzelberger Polls: (AP/Coaches): RV/RV Overall: 130-78 (7th year) NET/BPI/KENPom: 33/31/46 At ISU: 31-15 (2nd year)





BAYLOR BEARS 10-2 overall (0-0 Big 12)

Head Coach: Scott Drew Overall: 427-235 (21st year) At Baylor: 407-224 (20th year) Polls: (AP/Coaches): 12/13 NET/BPI/KENPom: 18/6/15



Cyclone Radio Network John Walters, pxp Eric Heft, analyst



Rich Hollenberg, pxp Fran Fraschilla, analyst CYCLONES.com

Live Stats at CycloneStats.com

SAT., DEC. 31, 2022 / 1 P.M.

James H. Hilton Coliseum / Ames, Iowa

2022-23 SCHEDULE

NOVEMBER

7	IUPUI (B12N)	W, 88-39
13	NORTH CAROLINA A&T (B12N)	W, 80-43
20	MILWAUKEE (B12N)	W, 68-53
24	+vs. Villanova (ESPN2) W	, 81-79 (OT)
25	+vs. #1 North Carolina (ESPN)	W, 70-65
27	+vs. #20 UConn (ESPN)	L, 53-71
30	NORTH DAKOTA (B12N)	W. 63-44

DECEMBER

4	~ST. JOHN'S (ESPN2)	W, 71-60			
8	at Iowa (FS1)	L, 56-75			
11	MCNEESE (B12N)	W, 77-40			
18	WESTERN MICHIGAN (B12N)	W, 73-57			
21	OMAHA (B12N)	Canceled			
31	*BAYLOR (ESPNU)	1 p.m.			
IANIIADV					

6 p.m.

1 p.m.

JANUARY 4 *at Oklahoma (ESPN2/ESPNU)

*at TCU (ESPNU)

10	*TEXAS TECH (B12N)	7 p.m.
14	*at Kansas (B12N)	3 p.m.
17	*TEXAS (B12N)	7 p.m.
21	*at Oklahoma State (B12N)	1 p.m.
24	*KANSAS STATE (ESPNU)	8 p.m.
28	‡at Missouri (ESPN2/ESPN2/ESPNU)	1 p.m.
30	*at Texas Tech (ESPN/ESPN2)	8 p.m.
FEB	RUARY	
4	*KANSAS (ESPN/ESPN2)	11 a.m.
8	*at West Virginia (ESPN2/ESPNU)	6 p.m.
11	*OKLAHOMA STATE (ESPN2/ESPNU)	5 p.m.
15	*TCU (ESPN2/ESPNU)	8 p.m.
18	*at Kansas State (ESPN2/ESPNU)	5 p.m.
21	*at Texas (LHN)	8 p.m.
25	*OKLAHOMA (ESPN2/ESPNU)	11 a.m.
	14 17 21 24 28 30 FEB 4 8 11 15 18 21	14 *at Kansas (B12N) 17 *TEXAS (B12N) 21 *at Oklahoma State (B12N) 24 *KANSAS STATE (ESPNU) 28 *at Missouri (ESPN2/ESPN2/ESPNU) 30 *at Texas Tech (ESPN/ESPN2) FEBRUARY 4 *KANSAS (ESPN/ESPN2) 8 *at West Virginia (ESPN2/ESPNU) 11 *OKLAHOMA STATE (ESPN2/ESPNU) 15 *TCU (ESPN2/ESPNU) 18 *at Kansas State (ESPN2/ESPNU) 21 *at Texas (LHN)

MARCH

4 *at Baylor (ESPN/ESPN2) 11 a.m./1 p.m. 8-11 ^Phillips 66 Big 12 Championships

All Times Central

- + Phil Knight Invitational
- ~ Big 12/BIG EAST Battle ‡ SEC/Big 12 Challenge
- * Big 12 Game ^ at Kansas City, Mo.

27 *WEST VIRGINIA (ESPN/ESPN2)

B12N = Big 12 Now on ESPN+

LHN = Longhorn Network

ISU BASKETBALL HISTORY

All-Time Record 1,421-1,379 (.508)
Hilton Coliseum Record 589-204 (.743)
NCAA Tournament Appearances 21

THE LEAD

For the second-straight year, Iowa State will open Big 12 play at home against Baylor. Iowa State and Baylor will face each other for the fourth time in the Big 12 opener, with the Bears holding a 3-0 record in previous games.

KEY STORYLINES

- Iowa State is 42-72 all-time in conference openers, including an 11-15 record in Big 12 openers. ISU has lost the last three league openers, including a 77-72 loss against Baylor last year. Iowa State is 7-6 in Big 12 openers in Ames.
- Iowa State has forced 25 or more turnovers in a game three times this season. The Cyclones are one of four schools do have done so and the only Power Six school to do it.
- Tamin Lipsey is averaging 6.1 points, 4.4 assists, 2.6 rebounds, 1.9 steals and 1.6 turnovers per game in the first 11 games. He is the only true freshman in the country averaging those numbers.
- Hason Ward is averaging 3.7 points, 2.7 rebounds and 1.0 steals per game in just 9.9 minutes per game. He is the only player in the nation averaging those numbers in less than 10 minutes per game

- Over the last two seasons, Iowa State is 24-3 against non-conference opponents. The 24 victories is tied for the fourthmost victories during that span, while Iowa State's .889 winning percentage is fourth-best in the nation during that time.
- Iowa State signed the highest-ranked recruiting class in school history this year. The class ranks sixth in the nation by 247Sports and Rivals, while ranking seventh by ESPN. In that signing class, two members were named to the Jersey Mike's Naismith High School Boys Preseason Watch List. Five-star signee Omaha Biliew and four-star signee Milan Momcilovic were named to the list.
- One of the nation's toughest venues, Iowa State calls Hilton Coliseum home. The Cyclones own a .743 winning percentage at Hilton with 589 wins.

POSSIBLE STARTERS (BASED ON LAST GAME)

No. Name	Pos.	Ht.	Wt.	Yr.	Pts.	Reb.	Ast.	FG%	3P %	FT%
2 Caleb Grill	_	6-3			10.0		1.2	.420	.339	.867
Returned to ISU last se	ason ai	fter tro	ansferri	ng to U	INLV his	sophom	nore year	Scored 31	against N	o. 1 UNC
3 Tamin Lipsey The 15th player in scho								. 549 game of his	.286 s career.	.818
13 Jaren Holmes Transfer from St. Bond	_	6-4 eOne				3.5 vith ove		. 390 areer point		.622
5 Aljaž "Jaz" Kunc Transfer from Washingt								. 484 asketball th	. 359 nis year.	.783
21 Osun Osunniyi Transfer from St. Bona					8.4 ve plav		1.5 ne country	. 551 with over	. 400 300 care	.875 er blocks.

FOLLOW THE CYCLONES









/IowaStateMensBasketball

@CycloneMBB @CycloneMBB

HEAD COACH

T.J. OTZELBERGER

2nd season at Iowa St.

College: UW-Whitewater (2001)

Wife: Alison Lacey Children: Son: Jayce;



High School: St. Thomas More



COACHING EXPERIENCE

2001-04	Coach/AD	Catholic Central HS
		(Burlington, Wis.)
2004-05	Asst. Coach	Chipola College
2006-13	Asst. Coach	Iowa State
2013-15	Asst. Coach	Washington
2015-16	Asst. Coach	Iowa State
2016-19	Head Coach	South Dakota State
2019-21	Head Coach	UNLV
2021-pres.	Head Coach	Iowa State

COACH NOTES

- Named 21st head men's basketball coach at Iowa State on March 18, 2021.
- 2018 Summit League Coach of the Year.
- Served as an assistant coach at Iowa State for eight seasons, working under Greg McDermott, Fred Hoiberg and Steve
- Among Cyclones signed and developed: Wesley Johnson (NBA), Justin Hamilton (NBA), Royce White (NBA), Chris Allen, Will Clyburn, Tyrus McGee, Georges Niang (NBA), Monté Morris (NBA), Abdel Nader (NBA), Matt Thomas (NBA), Scott Christopherson, Naz Mitrou-Long (NBA) and Deonte Burton (NBA).
- Three times as a head coach a player was named an All-American.
- Wife, Alison, was a three-time All-Big 12 player for the Cyclones and played for the WNBA's Seattle Storm. She was inducted into the ISU Athletics Hall of Fame in 2022.

MILESTONE WINS

Win	Date	Opponent	Score
1	11-16-16	Wayne State (Neb.)	80-72
25	11-28-17	Ole Miss	99-97 (OT)
50	11-20-18	UTSA	99-79
75	12-21-19	Robert Morris	81-69
100	11-09-21	Kennesaw State	84-73
125	11-24-22	Villanova	81-79 (NT)

2022-23 ROSTER

No.	Name	Pos.	Ht.	Wt.	Year	Hometown (Last School)
0	Tre King	F	6-7	230	Sr.	Lexington, Ky. (Eastern Kentucky)
1	Eli King	G	6-3	190	Fr.	Caledonia, Minn. (Caledonia)
2	Caleb Grill	G	6-3	200	Sr.	Wichita, Kan. (UNLV)
3	Tamin Lipsey	G	6-1	200	Fr.	Ames, Iowa (Ames)
4	Demarion Watson	G	6-6	215	Fr.	Maple Grove, Minn. (Totino-Grace)
5	Aljaž "Jaz" Kunc	F	6-8	225	Sr.	Ljubljana, Slovenia (Washington State)
12	Robert Jones	F	6-10	250	Sr.	Prior Lake, Minn. (Denver)
13	Jaren Holmes	G	6-4	210	Sr.	Romulus, Mich. (St. Bonaventure)
21	Osun Osunniyi	С	6-10	235	Sr.	Pleasantville, N.J. (St. Bonaventure)
22	Gabe Kalscheur	G	6-4	200	Sr.	Edina, Minn. (Minnesota)
23	Conrad Hawley	F	6-5	220	So.	Raymore, Mo. (Peculiar)
24	Hason Ward	F	6-9	225	Sr.	St. Thomas, Barbados (VCU)
25	Jeremiah Williams	G	6-4	177	Jr.	Chicago, Ill. (Temple)

Roster Note: Iowa State is advancing players' classification even though the 2020-21 season did not affect eligibility. Those that wish to take advantage of the extra year will be listed as a senior again after their original eligibility would have been exhausted.

Head Coach: T.J. Otzelberger (2nd Year)

Assistant Coaches: JR Blount (2nd Year); Kyle Green (2nd Year); Nate Schmidt (1st Year)

Director of Basketball Operations: Micah Byars (12th Year) Director of Player Development: Erik Crawford (1st Year) Assistant Director of Player Development: Mo Ba (2nd Year)

Graduate Assistants: Henoc Bienne (1st Year); Carter Mumm (1st Year)

Data Analytics Specialist: Thomas Pollard (1st Year) Strength and Conditioning Coach: Pete Link (2nd Year)

Athletic Trainer: Vic Miller (21st Year)

PRONUNCIATION GUIDE

T.J. Otzelberger	OTTS-ull-burger	Tamin Lipsey	TAY-min
JR Blount	J-R rhymes with count	Osun Osunniyi	Oh-SHOON Oh-SHOON-ee-ee
Jaren Holmes	JARE-in	Hason Ward	Huh-SAHN
Gabe Kalscheur	cal-SURE	Demarion Watsor	n Duh-MAR-ee-in

Aljaž Kunc Ollie-ahj Coon-ce - Also goes by Jaz

IN THE PAST...INTO THE FUTURE

LAST TIME OUT...

■ Iowa State's December 21 game against Omaha was canceled due to weather. The last time Iowa State played was Dec. 18 against Western Michigan. The Cyclones never trailed against the Broncos in a 73-57 victory. Five Cyclones scored in double figures, led by 14 points from Caleb Grill. Tre King and Gabe Kalscheur each had 11 points, while Jaren Holmes and Robert Jones added 10 points apiece.

NEXT UP: AT OKLAHOMA

■ Iowa State will hit the road for the first of back-to-back Big 12 road games next week, traveling to Oklahoma on Wednesday, Jan. 4. Tipoff is set for 6 p.m. on ESPN2 or ESPNU.

OTZELBERGER YEAR-BY-YEAR BREAKDOWN

Year School	Record	Conf.	Postseason	Non-Con	Home	Road	Neutral	vs. Top-25
2016-17 S. Dakota S	tate 18-17	8-8	NCAA First Round	10-9	11-2	3-12	4-3	0-1
2017-18 S. Dakota S	tate 28-7	13-1	NCAA First Round	15-6	15-0	8-4	5-3	0-3
2018-19 S. Dakota S	tate 24-9	14-2	NIT First Round	10-7	14-1	7-6	3-2	0-1
At South Dakota Stat	e 70-33 (.680)	35-11 (.761)	2 NCAA/1 NIT	35-22	40-3	18-22	12-8	0-5
2019-20 UNLV	17-15	12-6	None	5-9	12-7	5-7	0-1	1-1
2020-21 UNLV	12-15	8-10	None	4-5	9-5	3-7	0-3	0-2
At UNLV	29-30 (.492)	20-16 (.556)	None	9-14	21-12	8-14	0-4	1-3
2021-22 Iowa State	22-13	7-11	NCAA Sweet 16	15-1	14-5	4-6	4-2	5-7
2022-23 Iowa State	9-2	0-0	=	9-2	7-0	0-1	2-1	1-1
At Iowa State	31-15 (.674)	7-11 (.389)	1 NCAA	24-3	21-5	4-7	6-3	6-8
Overall	130-78 (625)	65-38 (620)	3 NCAA/1 NTT	68-39	82-20	30-43	18-15	7-16

FROM THE NOTEBOOK

QUICK HITS

- Iowa State is forcing a turnover on 31 percent of opponents possessions this season, the best percentage in the country. ISU is the only school over 30 percent, with UNLV second at 28.6.
- The Cyclones have allowed a blocked shot on just 3.9 percent of their attempts, the nation's second-lowest total.
- The loss to Iowa was the first in the month of December under Otzelberger for the Cyclones. Iowa State is a combined 21-2 in the first two months of the year under Otz.

STREAKS OF NOTE

- 7 ISU has won six consecutive games when shooting 50 percent or better from the field.
- 9 When the Cyclones make 10 or more 3-pointers, ISU has won the last nine games.
- 11 Iowa State has won 11-straight games when leading at the half.
- 13 The Cyclones have won the last 13 games when reaching 40 points before the opponent.
- 13 Iowa State has won the last 13 games when leading with 5:00 left.
- 15 If the Cyclones score in the 80's, Iowa State has won 15-straight games.
- 18 ISU has won 18-straight games at Hilton Coliseum against non-conference opponents.
- 30 Iowa State has won 30-straight games while having the lead with 1:00 remaining in regulation.
- 504 The Cyclones have hit a 3-pointer in 504-straight games.

HOME SWEET HILTON

- Last year, the Cyclones celebrated 50 years of playing in Hilton Coliseum.
- Iowa State will play its 800th game in Hilton later this season.

- The Cyclones are 589-204 all-time at Hilton, including a 7-0 mark this season.
- Over the course of 51 years, Iowa State has only lost seven or more home games four times.

NEW LOOK CYCLONES

- Iowa State will once again welcome a fresh set of faces via the transfer portal and the incoming freshman class.
- The Cyclones added five players from the transfer portal, while welcoming three freshmen and a walk-on.
- Tre King joined the Cyclones at semester last year as a transfer from Georgetown after playing his first three seasons at Eastern Kentucky. The first game he was eligible to return was Dec. 18 against Western Michigan.
- Jaren Holmes and Osun Osunniyi join the Cyclones from a St. Bonaventure team that advanced to the NIT Final Four, while Hason Ward joins them from fellow Atlantic 10 school VCU.
- Jeremiah Williams joins the team from Temple, while lone walk-on Conrad Hawley played football at Kansas last season.
- Tamin Lipsey is the first Ames High School player to be signed to a scholarship at Iowa State out of high school since Ross Marsden in 2005. He is the 15th player to be on an Iowa State men's basketball roster from Ames.
- Lipsey is joined in the freshman class by a pair of Minnesota standouts in Eli King (Caledonia) and Demarion Watson (Maple Grove). Watson helped Totino-Grace to a Minnesota state title last season, while King led Caledonia to a third-place finish.

ON THIS DATE

- Iowa State is 18-5 all-time on Dec. 31.
- This will be the first conference game Iowa State has ever played on New Year's Eve.
- Iowa State won six-straight New Year's Eve games from 2004-2014.
- The last New Year's Eve victory came in 2014, an 83-33 victory over Mississippi Valley State.

QUICK FACTS

Location	Ames, Iowa
Founded	1848
Enrollment	29,969
Nickname	Cyclones
Mascot	Су
Colors	Cardinal & Gold

Affiliation	NCAA Division I
Conference	Big 12
Facility	Hilton Coliseum
Capacity	14,267
President	Dr. Wendy Wintersteen
Director of Athletics	Jamie Pollard

INSIDE THE SERIES







BU LEADS, 24-20

Home: 14-6 Road: 2-17 Neutral: 4-1

In Ames: 14-6

Current Streak: 6 by Baylor

Longest ISU win streak: 4, twice

Longest BU win streak: 6 (2020-pres.)

Overtime: 0-1

Otzelberger vs. Baylor: 0-2

Drew vs. Iowa State: 10-13

Coach Otz vs. Coach Drew: 0-2

Largest Iowa State Winning Margin: 26 in

2005 (77-51)

Most Points By ISU: 91 (2/16/16)

Largest BU Winning Margin: 21 in 2010 (84-63)

Most Points By BU: 100 (2/16/16)

Recent Meetings:

3/5/22	BU, 75,68	Waco
1/1/22	BU, 77-72	Ames
2/23/21	BU, 77-72	Waco
1/2/21	BU, 76-65	Ames
1/29/20	BU, 67-53	Ames
1/15/20	BU, 68-55	Waco

ISU-BAYLOR NOTES

- This will be the 45th game between the Bears and the Cyclones ... It's been a close series, historically, but Baylor has a slight edge over ISU with a 24-20 record.
- Baylor head coach Scott Drew is the Big 12's second longest tenured head coach ... He has faced ISU 23 times since he took over Baylor in 2003 and has a 10-
- Baylor has won 15 of the last 20 games.
- Iowa State holds a 14-6 record at home against Baylor.
- Baylor is currently ranked No. 12 by the Associated Press ... The last time ISU beat a ranked Baylor team was in 2017 when Baylor was ranked ninth in the AP Poll.
- Gabe Kalscheur led Iowa State in scoring in the last game against Baylor ... His 18 points were the second highest tally of any player in that game.
- Hason Ward faced Baylor last year while at VCU, scoring six points and grabbing six rebounds.

FROM THE NOTEBOOK

1.000 POINT CLUB

■ Iowa State has three current players in the 1,000-point club (previous school included) in Kalscheur (1,356), Osunniyi (1,192) and Holmes (1,170). Iowa State is one of 13 NCAA Division I schools and nine Power Six schools with three or more players in the 1,000 point club.

PHIL KNIGHT INVITATIONAL

■ Regarded as one of the toughest tournaments over "Feast Week", Iowa State was the runner-up to No. 20 UConn in the Phil Knight Invitational. The Cyclones defeated Villanova 81-79 in overtime in the quarterfinals and beat No. 1 North Carolina, both teams that advanced to the Final Four last season, in the semifinals. No. 12 Michigan State and No. 18 Alabama were also in the field.

UP FOR A CHALLENGE

- Iowa State will play in a pair of conference challenges this season, starting Dec. 4 with the Big 12/BIG EAST Battle against St. John's. The victory improved ISU to 3-0 in this challenge after the 71-60 victory.
- The SEC/Big 12 Challenge resumes for the 10th-consecutive season. The Cyclones, who are 4-5 in the event, will travel to Missouri on Saturday, Jan. 28. This is the second-straight year Iowa State has faced Mizzou in the challenge, winning 67-50 last year in Ames.

HILTON MAGIC

■ Iowa State is playing its 52nd season at Hilton Coliseum ... the arena opened in 1971 with a win against Arizona in the first game.

- ISU has recorded a 74.3 winning percentage (589-204) at the arena.
- ISU has ranked among the nation's top-30 teams in attendance 16 of the last 17 non-Covid seasons.
- Hilton Magic was coined in 1989 by Des Moines Register sportswriter Buck Turnbull.

IOWA STATE VS. RANKED OPPONENTS

- Iowa State is 116-288 all-time against ranked opponents (at tip).
- ISU has a 26-18 record in its last 44 games against ranked foes in Hilton Coliseum.
- Otzelberger is 6-8 against ranked teams and is tied for the seventh most wins by an ISU coach against ranked foes.
- ISU is 7-10 against ranked nonconference foes at Hilton Coliseum ... The Cyclones have won six of the last seven meetings: 2019-20: #16 Seton Hall; 2014-15: #18 Arkansas; 2013-14: #23 Iowa, #7 Michigan; 2005-06: #12 Iowa; 2004-05: #19 Virginia.

At Home: 73-88 **On Road:** 17-148 **Neutral Site:** 26-52

IOWA STATE QUICK FACTS

- Iowa State is playing its 116th season of men's basketball and the second under head coach T.J. Otzelberger.
- Iowa State's 2022-23 roster includes 13 players from eight different states and two other countries.
- Jaren Holmes is the 25th player in Iowa State history from Michigan, the thirdmost populated state in ISU history behind Iowa and Illinois.

CYCLONES IN THE NBA



Georges Niang Philadelphia 76ers (Seventh Season)

(Seventii Season)				
Stats	Season	Career		
Games	31	336		
PPG	9.5	6.4		
RPG	2.3	2.1		
APG	1.0	0.8		
FG%	43.9	43.7		
3P%	41.1	40.5		
PER	12.1	11.2		



Monté Morris Washington Wizards

(Sixtn Season)					
Stats	Season	Career			
Games	31	311			
PPG	9.8	10.5			
RPG	3.4	2.4			
APG	5.2	3.9			
FG%	45.2	47.8			
3P%	38.1	39.2			
PER	13.9	15.0			



Talen Horton-Tucker Utah Jazz

(Fourth Season)

(Fourth Season)				
Stats	Season	Career		
Games	32	163		
PPG	6.7	8.8		
RPG	2.5	2.7		
APG	2.3	2.6		
FG%	38.2	42.8		
3P%	23.3	26.7		
PER	11.3	11.8		



Tyrese Haliburton Indiana Pacers

(Third Season)				
Stats	Season	Career		
Games	33	168		
PPG	20.5	15.5		
RPG	3.8	3.6		
APG	10.2	7.6		
FG%	48.0	47.4		
3P%	40.0	40.9		
PER	23.5	18.6		



4

Four Cyclones were on NBA opening day rosters, two of which played for ISU when Otzelberger was on staff. 14

Iowa State has won 14 conference championships in school history. 3

Iowa State has three active Cyclones that have tallied over 1,000 points in their careers in Jaren Holmes, Gabe Kalscheur and Osun Osunniyi.



This is the 116th season of Iowa State men's basketball.



FROM THE NOTEBOOK

- Jaz Kunc is the first Cyclone from Slovenia and Hason Ward is the first from Barbados.
- The Cyclone roster has one walk-on: Conrad Hawley.

FEWEST RETURNING POINTS PER GAME

- Iowa State is one of 14 schools in the country that return 25 points per game or less this year. Of those 14, only three are Power Six schools.
- The Cyclones will face three of the schools on the list in IUPUI (9.1), West Virginia (9.1) and Milwaukee (11.2).

Power Six Schools West Virginia: 9.1 Ohio State: 17.3 Iowa State: 24.9

IT'S NOT OLD...IT'S EXPERIENCE

- At the start of the 2022-23 season, Iowa State's average age on the roster is 21.1 years old (Not including three November and a December birthday).
- Iowa State is the second-oldest Power Six roster in the country and the sixtholdest roster overall.

REG COACHES CORNER

- The Renewable Energy Group (REG) Coaches Corner radio show airs from 6:30-8 p.m on Monday night's throughout the season. Three shows will air on Tuesday's due to games.
- The show will be aired on select Cyclone Radio Affiliates as well as on the Iowa State Athletics Facebook page and on Cyclones.tv.
- Voice of the Cyclones John Walters and a guest co-host will be joined weekly by Cyclone head men's basketball coach T.J. Otzelberger from 6:30-7:15 p.m. Cyclone head women's basketball coach Bill Fennelly will join the show from 7:15-8 p.m.
- Otzelberger will be on the show Bec. 5, Bec. 12, Bec. 19, Jan. 9, Jan. 16, Jan. 23, Jan. 31, Feb. 6, Feb. 14, Feb. 28 and March 6.
- This marks the second year that the show will be collaborating with REG.

T.J. OTZELBERGER T.V. SHOW

■ The T.J. Otzelberger Show will air 10 episodes this season. The show airs on Sunday nights on Dec. 11, Jan. 8, Jan. 15, Jan. 22, Jan. 29, Feb. 5, Feb. 12, Feb. 19, Feb. 26 and March 5.

THE FUTURE IS BRIGHT

- The class of 2023 became official Nov. 9, with Iowa State signing the best recruiting class in school history. The Cyclones signed Omaha Biliew (6-8 | Forward | Waukee, Iowa | Waukee HS), Kayden Fish (6-6 | Forward | Kansas City, Mo. | Staley HS), Jelani Hamilton (6-5 | Guard | Marietta, Ga. | Wheeler HS) and Milan Momcilovic (6-8 | Forward | Pewaukee, Wis. | Pewaukee HS).
- The class is rated No. 6 nationally by 247sports and Rivals, while ranking No. 7 by ESPN. It is the top-ranked class in the Big 12 by all three outlets.
- A consensus five-star recruit, Biliew is the highest-ranked signee for Iowa State in the modern era. He is ranked in the top 15 in the country by all three national outlets, ranking as high as ninth on the ESPN Top 100. As a sophomore at Waukee HS, he led the Warriors to the Iowa 4A State Title, averaging 10.9 points, 7.8 rebounds and 3.1 blocks per game. He played his junior year at Link Academy before returning to Waukee for his senior season. He played for MoKan Elite on the AAU circuit, helping the team its third title at the Peach Jam.
- Fish is a three-star recruit, with Rivals listing him as the 30th best power forward in the class. Fish teamed with Biliew on the AAU circuit with MoKan Elite. In the championship game of the Peach Jam, Fish scored a team-high 13 points. He averaged 11 points and five rebounds as a junior, while shooting 60 percent from the field and 40 percent from 3-point range.
- Hamilton is a ranked a four-star recruit by Rivals, landing 96th on their Top 100 list. ESPN and 247 both list him as a threestar, with 247 ranking him the 15th-best recruit in program history. Hamilton is a Cyclone legacy, with both his parents attending Iowa State, while his brother is a manager for the team. Hamilton played for the Georgia Stars, a member of the Nike EYBL Circuit.
- Momcilovic is a consensus four-star recruit, landing in the top 35 by all three national outlets. He is the third-best recruit in program history according to 247. During his junior year, Momcilovic led Pewaukee to its second-straight WIAA Division 2 State Title, scoring 19 points in the championship game. He averaged 18.1 points and 7.7 rebounds per game as a junior, helping the Pirates to a 27-3 record.

STANDINGS (as of 12/29/22)

School Kansas	Big 12 0-0	Overall 11-1
Kansas State	0-0	11-1
TCU	0-0	11-1
Texas	0-0	11-1
Baylor	0-0	10-2
Texas Tech	0-0	10-2
West Virginia	0-0	10-2
Iowa State	0-0	9-2
Oklahoma	0-0	9-3
Oklahoma State	0-0	8-4

IM HONORS

Big 12 Player of Week

Nov. 14 Adam Flagler, Baylor Nov. 21 LJ Cryer, Baylor

Nov. 28 Markquis Nowell, Kansas State

Dec. 5 Jalen Wilson, Kansas Dec. 12 Tre Mitchell, West Virginia Dec. 19 Marcus Carr, Texas

Dec. 27 Emanuel Miller, TCU

Big 12 Newcomer of the Week

Nov. 14 Keyontae Johnson, Kansas State

Nov. 21 Gradey Dick, Kansas

Nov. 28 Jaren Holmes, Iowa State

Dec. 5 Keyonte George, Baylor

Gradey Dick, Kansas
Dec. 12 Grant Sherfield, Oklahoma
Dec. 19 Keyontae Johnson, Kansas State

Dec. 27 Nae'Qwan Tomlin, Kansas State Grant Sherfield, Oklahoma

IN THE POLLS

Week	AP/Coach	Week	AP/Coach
Nov. 14	-/-	Jan. 16	-/-
Nov. 21	-/RV	Jan. 23	-/-
Nov. 28	23/23	Jan. 30	-/-
Dec. 5	20/20	Feb. 6	-/-
Dec. 12	RV/RV	Feb. 13	-/-
Dec. 19	RV/RV	Feb. 20	-/-
Dec. 26	RV/RV	Feb. 27	-/-
Jan. 2	-/-	Mar. 6	-/-
Jan. 9	-/-	Mar. 13	-/-



Category 5 Culture

Gratitude Enthusiasm Toughness Unity Integrity

When T.J. Otzelberger arrived at Iowa State as head coach, one of his first priorities was creating a culture with a number of core values that define Cyclone basketball. Through that process, #C5C was born.

STAT RANKINGS

Category	NCAA	Big 1
Assist/Turnover Ratio	52nd	5th
Assists Per Game	32nd	6th
Bench Points Per Game	117th	4th
Blocks Per Game	303rd	10th
Effective Field Goal Percent	162nd	8th
Fastbreak Points	317th	10th
Field Goal Percentage	118th	8th
Field Goal Percentage Def.	26th	2nd
Fouls Per Game	272nd	9th
Free Throw Att. Per Game	304th	10th
Free Throw Percentage	254th	10th
Free Throws Made Per Game	314th	10th
Rebound Margin	229th	10th
Rebounds (Def.) Per Game	343rd	10th
Rebounds (Off.) Per Game	123rd	5th
Rebounds Per Game	297th	9th
Scoring Defense	9th	lst
Scoring Margin	32nd	8th
Scoring Offense	206th	9th
Steals Per Game	4th	lst
3-Point Attempts Per Game	276th	9th
3-Point Percentage	247th	8th
3-Point Percentage Def.	93rd	6th
3-Pointers Per Game	273rd	9th
Turnover Margin	lst	lst
Turnovers Forced Per Game	lst	lst
Turnovers Per Game	166th	6th
Winning Percentage	36th	8th

Category NCAA Big 12

Tamin Lipsey		
Assist/Turnover Ratio	49th	7th
Steals Per Game	90th	8th
Assists Per Game	101st	4th
Steals	145th	9th
Assists	158th	8th
Gabe Kalscheur		
Steals Per Game	90th	8th

MISC. STATS

Points in the Paint Fastbreak Points

Largest	2022-23	Under Otz
Lead	49 vs. IUPUI (11/7/22)	49 vs. IUPUI (11/7/22)
Margin of Victory	49 vs. IUPUI (11/7/22)	49 vs. IUPUI (11/7/22)
Deficit	29 at Iowa (12/8/22)	33 vs. Texas Tech (3/10/22)
Deficit Overcome to Win	9 vs. #1 North Carolina (11/25/22)	12 vs. West Virginia (2/23/22)
Deficit Overcome to Lead	d 9 vs. #1 North Carolina (11/25/22)	25 at Baylor (3/5/22)
Margin of Defeat	19 at Iowa (12/8/22)	31 vs. Texas Tech (3/10/22)
Halftime Lead	23, twice	24 vs. Grambling (11/21/21)
Halftime Deficit	20 at Iowa (12/8/22)	20 at Iowa (12/8/22)
Iowa State Run	21 vs. IUPUI (11/7/22)	21 vs. IUPUI (11/7/22)
Opponent Run	15 at Iowa (12/8/22)	22 at Baylor (3/5/22)
Most		
Points in a Half	45 vs. IUPUI (11/7/22)	53 vs. West Virginia (2/23/22)
Opp. Points in a Half	40 at Iowa (12/8/22)	47 at Oklahoma (1/8/22)
Points Off Turnovers	36 vs. McNeese (12/11/22)	36 vs. McNeese (12/11/22)
2nd Chance Points	21 vs. #1 North Carolina (11/25/22)	21 vs. #1 North Carolina (11/25/22)

50 vs. IUPUI (11/7/22)

14 vs. #1 North Carolina (11/25/22)

SHOT PERCENT PER HALF

Highest	2022-23	Under Otz		
Iowa State	65.2%	2nd vs. Western Michigan (12/18/22)	76.9%	2nd vs. Southeastern (12/19/21)
Opponent	52.0%	1st at Iowa (12/8/22)	81.8%	2nd at Oklahoma (1/8/22)
Lowest				
Iowa State	32.3%	1st at Iowa (12/8/22)	15.8%	2nd vs. Texas Tech (1/5/22)
Opponent	24.0%	2nd vs. N.C. A&T (11/13/22)	23.1%	2nd vs. Wisconsin (3/20/22)

DOUBLE FIGURE SCORERS

Number	W-L	Under Ot
O Players	0-0	0-1
1 Player	0-0	0-1
2 Players	0-0	10-4
3 Players	5-2	13-9
4 Players	3-0	5-0
5 Players	1-0	3-0

BENCH SCORING				
Team	Points	PPG	Pct.	
Iowa State	233	21.2	29.9	
Opponent	204	18.5	32.6	
Season High -	38, Western	Michigan (.	12/18/22)	

50 vs. IUPUI (11/7/22)

20 vs. Memphis (11/26/21)

High Under Otz - 50 vs. Grambling (11/21/21)
Season Low - 12 vs. No. 20 UConn (11/27/22)
Low Under Otz - 3 at TCU (2/15/22)



Steals

4

145th

9th

Iowa State returns four players from last season's roster. 13

Iowa State's transfer class of Tre King, Jaren Holmes, Osun Osunniyi, Hason Ward and Jeremiah Williams ranked 13th in the country according to 247Sports. 26

26 times Iowa State has had a player named to an All-America team, including seven times in the last 10 seasons.



The Cyclones have made at least one three-point field goal in 504 consecutive games, a streak dating back to the 2007-08 season opener against Winston-Salem State.

SITUATIONAL RECORDS

STIUATIONAL RECORD			
	5055-53	Under Otz	Streak
Against Non-conference opponents	9-2 0-0	24-3 7-12	W2 L3
Against Big 12 opponents At Home:	7-0	21-5	W7
On Road:	0-1	4-7	L2
At Neutral Sites:	2-1	6-3	Ll
Leading at half	7-0	24-3	W11
Trailing at half	1-2	5-12	L2
Tied at half	1-0	2-0	W2
Outrebounds opponent	5-0	18-2	W5
Tied or Outrebounded	4-2	13-13	W2
Make more free throws	3-0	10-3	W3
Make same or fewer free throws	6-2	21-12	W1
Make 15 or more FTs	2-0	10-1	W4
Make Less Than 15 FTs	7-2	21-13	W2
Shooting 50 percent or better	3-0	10-1	W7
Shooting less than 50 percent	6-2 7-0	21-14	L1 W8
Better FG% than opponent Worse FG% than opponent	2-2	24-1 7-14	L2
Makes 10 or more 3-pointers	1-0	9-0	W9
Makes Less Than 10 3-pointers	8-2	22-15	W1
Commit same or more turnovers	0-0	4-5	L2
Commits less turnovers	9-2	27-10	M5
More bench points	7-1	22-6	W1
Same or fewer bench points	2-1	9-9	W1
Score 59 points or less	0-2	5-7	L3
Score 60-69 points	2-0	6-7	W2
Score 70-79 points	4-0	11-1	W7
Score 80-89 points	3-0	9-0	W15
Score 90-99 points	0-0	0-0	W11
Score more than 100 points	0-0	0-0	W12
Allow 59 points or less	6-0	20-2	W8
Allow 60-69 points Allow 70-79 points	2-0 1-2	4-2 5-11	T5 M5
Allow 80-89 points	0-0	2-0	M5
Allow 90-99 points	0-0	0-0	L11
Allowing more than 100 points	0-0	0-0	L16
Reach 40 points first	9-0	28-2	W13
Opponent reach 40 points first	0-2	3-13	L6
Decided by 5 points or less	2-0	9-2	W8
Decided by 6-10 points	0-0	5-3	L3
Decided by 11 points or more	7-2	17-10	W2
Leading with 5:00 left	8-0	28-1	W13
Trailing with 5:00 left	1-2	2-13	L2
Tied with 5:00 left	0-0	1-1	L1
Leading with 1:00 left	9-0	29-0	W30
Trailing with 1:00 left Tied with 1:00 left	0-2 0-2	2-14 0-1	L6 L4
In November	6-1	12-1	W1
In December	3-1	9-1	M5
In January	0-0	4-5	M5
In February	0-0	4-4	W4
In March	0-0	2-4	L1
In April	0-0	0-0	-
In overtime	1-0	2-1	W1
In double overtime	0-0	0-0	W1
As AP Top-25 team	3-1	13-8	W1
Vs. AP Top-25 team	1-1	6-8	L1
Vs. AP Top-15 team	1-0	3-5	W2
Vs. AP Top 10 team	1-0	2-4	W1
On ESPN Network	9-1	28-13	W4
On Turner Networks	0-0	2-1	L1
On Fox Sports	0-1	1-1	L1
White Jersey	4-0 3-0	12-4 7-4	W4 W3
Gold Jersey Cardinal Jersey	3-0 2-1	7-4 11-6	W1
Black Jersey	0-1	0-1	L1
Anthracite Jersey	0-0	1-0	W1
	5.5	10	***

THE LAST TIME

Iowa State had...

 100 points
 104 vs. Alabama (11-28-19)

 F6% 60% or better
 63.3 (31-49) vs. Western Michigan (12-18-22)

 F6% 30% or less
 28.3 (15-53) vs. Oklahoma State (3-2-22)

Made 10 3-pointers 10 vs. McNeese (12-11-22)

Attempted 40 FTs 41 vs. Drake (12-15-09)
Attempted Fewer Than 5 FTs 4 vs. Miami (3-25-22)
Had 50 rebounds 50 vs. Iowa (12-9-21)
Had 60 rebounds 63 vs. The Citadel (11-20-16)

Had 30 assists 32 vs. Mississippi Valley State (11-5-19)
Had 10 steals 11 vs. Western Michigan (12-18-22)

Had 10 blocks 10 vs. Memphis (11-26-21)

Five Players With 10+ pts 5 vs. Western Michigan (12-18-22)

(Grill, T. King, Kalscheur, Holmes, Jones)

Six Players With 10+ pts 7 vs. Miss. Valley State (11-5-19) (Conditt, Griffin, Haliburton, Jacobson, Jackson, Nixon, Young)

Two Players with 20 pts 2 vs. No. 1 North Carolina (11-25-22)

(Grill, 31; Holmes, 22)

Three Players with 20 pts 3 vs. Oklahoma State (1-21-20)

(Young, 27; Bolton, 21; Haliburton, 20)

2 double-doubles 2 vs. Chicago State (12-21-21)

(Brockington, Enaruna)

3 double-doubles 3 vs. Buffalo (12-7-15)

(McKay, Morris, Niang)

A Cyclone had...

30 points 31, Caleb Grill vs. No. 1 North Carolina (11-25-22)
40 points 48, Melvin Ejim vs. TCU (2-8-14)

5 3-pointers 7, Caleb Grill vs. No. 1 North Carolina (11-25-22)
10 rebounds 10, Robert Jones at Iowa (12-8-22)

15 rebounds 16, Mike Jacobson vs. Kansas St. (3-15-19)
20 rebounds 20, Jared Homan vs. No. Carolina (3-20-05)
10 assists 10, Tyrese Hunter vs. Baylor (3-5-22)
5 steals 5, Caleb Grill vs. St. John's (12-4-22)
5 blocks 5, George Conditt vs. Seton Hall (12-8-19)

Double-Double Robert Jones at Iowa (12-8-22)
Triple-Double Tyrese Haliburton vs. TCU (1-4-20)

An Opposing Team had...

 100 points
 105 by Iowa (12-11-20)

 FG% 60% or better
 61.7 (29-47) by Oklahoma (1-8-22)

 FG% 30% or less
 25.6 by N.C. A&T (11-13-22)

 Made 10 3-pointers
 13 by Western Michigan (12-18-22)

Made 0 3-pointersSouthern Miss (11-19-19)Had 50 rebounds51 by TCU (2-9-21)Had 30 assists31 by Texas A6M (1-16-99)Six Players With 10+ pts6 by Oklahoma (2-12-20)

An Opposing Player had...

30 points 32, Nijel Pack, Kansas State (2-26-22) 40 points 40, Devin Smith, Virginia (12-6-04) 53-pointers 6, Lamar Norman Jr., Western Michigan (12-18-22) 10 rebounds 11, Filip Rebraca, Iowa (12-8-22) 15 rebounds 15, Mark Vital, Baylor (2-23-21) 20 rebounds 21, Stacey King, Oklahoma (1-30-88) 10 assists 13, Xavier Simpson, Michigan (11-27-19) 5 steals 5, Avery Anderson, Oklahoma State (3-2-22) 5 blocks 6, Kevin Samuel, TCU (1-4-20)

SPECIALTY STATS

Dunks (at ISU)

Player	2022-23	Career
Ward	12	12
Osunniyi	11	11
Watson	4	4
Grill	2	11
Jones	2	11
Kunc	1	1
T. King	1	1

Charges Taken (at ISU)

Player	5055-53	Career
Kunc	6	25
Osunniyi	6	6
Jones	6	6
Kalscheur	5	32
Holmes	4	4
Lipsey	4	4
Grill	3	6
Hawley	2	2

First Points of a Game (at ISU)

Player	5055-53	Career
Osunniyi	5	5
Grill	3	3
Lipsey	2	2
Kunc	1	3
Kalscheur	0	7

First Sub of a Game (at ISU)

Player	5055-53	Career
Jones	11	24
Kalscheur	6	7
Watson	5	5
Ward	1	1
T. King	1	1
Kunc	0	19
Grill	0	17

20-plus Points in a Game (At ISU)

Player	2022-23	Career
Holmes	2	2
Kalscheur	1	4
Grill	1	2
Kunc	1	2

30-plus Points in a Game (At ISU)

Player	5055-53	Career
Grill	1	1
Kalscheur	0	1

10-plus Rebounds in a Game (At ISU)

Player	5055-53	Career
Kunc	1	1
Watson	1	1
Grill	1	1
Jones	1	1

10-plus Assists in a Game (At ISU) Player 2022-23 Career

Player 2022-23 Career

LED IOWA STATE IN...

	Poi	nts	Rebo	unds	Assists
Player	'22-23	Career	'22-23	Career	'22-23 Career
Grill	3	7	3	6	- 1
Hawley	-	-	-	-	
Holmes	3	3	-	-	2 2
Jones	-	-	1	3	2 4
Kalscheur	2	9	-	3	1 5
E. King	-	-	-	-	
T. King	-	-	-	-	
Kunc	2	4	6	13	3 3
Lipsey	-	-	-	-	6 6
Osunniyi	1	1	-	-	
Ward	-	-	1	1	
Watson	-	-	2	2	
Williams	-	-	-	-	

RECORD BY STARTERS

Starters	W-L
Kunc, Osunniyi, Lipsey, Holmes, Grill	8-2
Kunc, Osunniyi, Lipsey, Holmes, Kalscheur	1-0

WINNING STREAKS

All Opponents

Total: Won 2 Home: Won 7 Road: Lost 2 Neutral: Lost 1

Big 12 Opponents

Total: Lost 3 Home: Lost 1
Road: Lost 1 Neutral: Lost 3

Non-Conference Opponents

Total: Won 2 Home: Won 18 Road: Lost 1 Neutral: Lost 1

A.P. Top-25 Ranked Opponents

Total: Lost 1 Home: Lost 1
Road: Lost 15 Neutral: Lost 1

Last Win Over Ranked Team

Home - #21 Texas (79-70), 1/21/22 Road - #18 Kansas State (78-64), 2/16/19 Neutral - #1 North Carolina (70-65), 11/25/22

Homecourt Win Streaks

39 2/16/99 - 11/30/01 (four seasons)

22 1/18/12 - 2/25/13 (two seasons)

22 2/16/85 - 12/22/86 (three seasons)

21 3/4/92 - 12/21/93 (three seasons)

21 1/25/14 - 2/25/15 (two seasons)

Current streak - 7 (11/7/22-present)

Conference Home Win Streaks

18 2/16/99 - 1/9/02 (four seasons)

14 1/18/12 - 2/5/13 (two seasons)

14 1/25/14 - 2/25/15 (two seasons)

12 2/16/85 - 1/20/87 (three seasons)

Current streak- 0

Non-Conference Home Win Streaks

41 1/2/91 - 12/9/95 (six seasons)

37 12/6/11 - 12/1/16 (six seasons)

28 11/23/98 - 12/1/01 (four seasons)

21 11/28/03 - 11/26/05 (three seasons)

Current streak— 18 (12/20/20-Present)

MOST 3-POINTERS, GAME

1.	18	Kansas	2/4/17
2.	17	Kansas	2/25/13
3.	16	Oklahoma	2/6/21
	16	No. Colorado	11/22/11
4.	15	Alabama	11/28/19
	15	Oklahoma State	2/28/17
	15	Omaha	12/5/16
	15	UNC-Wilmington	11/10/13
	15	Oklahoma	2/4/12
	15	UW-Milwaukee	11/16/08
9.	14	PurFort Wayne	12/22/19
	14	Kansas State	2/16/19
	14	San Diego State	11/21/18
	14	Northern Illinois	12/4/17
	14	Drake	12/17/16
	14	Chattanooga	11/23/15
	14	Oklahoma	2/9/15
	14	Kansas	1/9/13
	14	TCU	2/16/13
	14	West Virginia	3/9/13
	14	Rice	11/26/11
	14	Kansas	2/12/11
	14	Baylor	1/15/11
	14	Drake	11/17/19

DOUBLE-DOUBLES

Aljaž Kunc (1)

vs. N.C. A&T 17 points, 10 rebounds

Robert Jones (1)

at Iowa 11 points, 10 rebounds





	Season	Career
Games	1	93 (1*)
Starts	-	77 (0*)
Double-Figure Points	1	48 (1*)
20+ Points	-	9 (0*)
Double-Figure Rebounds	-	9 (0*)
Double-Doubles	-	8 (0*)
3+ Blocks	-	5 (0*)
*at ISU		

2022-23 PLAYER TRENDS

Team Record w/10+ Points	1-0
Team Record w/20+ Points	-
Team Record w/10+ Rebounds	-
Team Record w/a block	-
Team Record w/multiple blocks	-

UPCOMING MILESTONES

- Seven Games from 100 in his career.
- 12 Field Goals from 400 in his career.
- 16 Points from 1,000 in his career.
- 18 Rebounds from 500 in his career.

BEST PERFORMANCES

- vs. Western Michigan: Scored 11 points off the bench in his Iowa State debut.
- vs. Tennessee Tech: While at Eastern Kentucky, tallied a career-high 29 points, while grabbing nine rebounds, in 2021.
- at Xavier: Turned in his second doubledouble in the first three games of 2020-21 for Eastern Kentucky with 25 points and 13 points.
- vs. Jacksonville State: While at Eastern Kentucky, tallied a career-high four blocks and added 16 points and 10 rebounds in 2021.

SEASON HIGHS

Points:	11 vs.	Western	Michigan	(12-18-6)	22)
FG:	5 vs.	Western	Michigan	(12-18-	22)
FGA:	6 vs.	Western	Michigan	(12-18-	22)
3FG:					-
3FGA:					-
FT:	l vs.	Western	Michigan	(12-18-	22)
FTA:	l vs.	Western	Michigan	(12-18-	22)
Off. Reb:					-
Def. Reb:	2 vs.	Western	Michigan	(12-18-	22)
Reb:	2 vs.	Western	Michigan	(12-18-	22)
Assists:					-
Blocks:					-
Steals:	2 vs.	Western	Michigan	(12-18-	22)
Minutes:	16:22 vs.	Western	Michigan	(12-18-	22)

CAREER HIGHS

Points:	29 vs. Tennessee Tech (1-9-21)
FG:	13 vs. Tennessee Tech (1-9-21)
FGA:	23 vs. Tennessee Tech (1-9-21)
3FG:	3 at Eastern Illinois (1-16-21)
3FGA:	5 vs. Murray State (2-6-21)
FT:	9 at Austin Peay (2-15-20)
FTA:	10 at SIUE (2-8-21)
Off. Reb:	8 vs. Murray State (2-16-19)
Def. Reb:	9, twice
Reb:	13 at Xavier (11-30-20)
Assists:	5 vs. Brescia (12-29-18)
Blocks:	4 vs. Jacksonville State (1-7-21)
Steals:	7 vs. Morehead State (12-7-20)
Minutes:	40 at Xavier (11-30-20)

KING QUICK HITS


- Transferred to Iowa State in December 2021 and sat out the remainder of the season due to NCAA transfer rules. His first game at Iowa State was Dec. 18, 2022 against Western Michigan, where he scored 11 points off the bench.
- A two-time All-Ohio Valley selection during his sophomore and junior seasons at Eastern Kentucky.
- Was a team captain at Hargrave Academy, where he led the Tigers to a 33-4 record, a No. 4 national ranking and an appearance in the National Prep Championship Elite Eight in 2018.

CAREER STATISTICS

KING, Tre

				Field G	oals	3-Poir	nt	F-Thre	ows		Rebo	unds							Sco	ring
SEASON	TEAM	GP-GS	MIN/AVG	FG-FGA	FG%	3FG-3FGA	3FG%	FT-FTA	FT%	OFF	DEF	TOT	AVG	PF-FO	Α	то	BLK	STL	PTS	AVG
2018-19	EKU	31-18	574/18.5	67-145	.462	4-18	.222	47-69	.681	55	82	137	4.4	92-3	25	38	17	25	185	6.0
2019-20	EKU	33-32	807/24.5	146-283	.516	3-23	.130	77-99	.778	63	106	169	5.1	125-9	21	52	25	41	372	11.3
2020-21	EKU	28-27	777/27.7	170-346	.491	19-56	.339	57-84	.679	57	117	174	6.2	97-8	27	56	34	41	416	14.9
2022-23	IowaSt	1-0	16/16.4	5-6	.833	0-0	.000	1-1	1.000	0	2	2	2.0	2-0	0	1	0	2	11	11.0
TOTAL FO	R IowaSt	1-0	16/16.4	5-6	.833	0-0	.000	1-1	1.000	0	2	2	2.0	2-0	0	1	0	2	11	11.0
тот	AL	93-77	2174/23.4	388-780	.497	26-97	.268	182-253	.719	175	307	482	5.2	316-20	73	147	76	109	984	10.6

CAREER STATISTICS VS. BAYLOR



	Season	Career
Games	4	4
Starts	-	-
Double-Figure Points	-	-
20+ Points	-	-
Double-Figure Rebounds	-	-
4+ 3-Pointers Made	-	-
5+ Assists	-	-
Consecutive Games Starte	ed	-
Consecutive Games w/10+	points	-
Consecutive Games w/20+	points	-
Consecutive Games with a	3-pointer	1
Consecutive Free Throws	Made	2

2022-23 PLAYER TRENDS

Team Record w/10+ Points	-
Team Record w/20+ Points	-
Team Record w/10+ Rebounds	-

UPCOMING MILESTONES

_ -

BEST PERFORMANCES

- vs. McNeese: Scored a career-high five points, hitting his first career 3-pointer and a pair of free throws.
- vs. IUPUI: Had two assists and two points in his Cyclone debut.

CAREER HIGHS

Points:	5 vs. McNeese (12/11/22)
FG:	1, twice
FGA:	1, twice
3FG:	1 vs. McNeese (12/11/22)
3FGA:	1 vs. McNeese (12/11/22)
FT:	2 vs. McNeese (12/11/22)
FTA:	2 vs. McNeese (12/11/22)
Off. Reb:	-
Def. Reb:	1, twice
Reb:	1, twice
Assists:	2 vs. IUPUI (11/7/22)
Blocks:	-
Steals:	-
Minutes:	3:44 vs. IUPUI (11/7/22)

KING QUICK HITS

- The 15th-ranked recruit in Iowa State history according to 247 Sports.
- Finalist for Minnesota's Mr. Basketball last season.
- Led Caledonia to a third-place finish at the Minnesota State Tournament last season, finishing with 35 points, 14 rebounds, four assists and eight steals in the third-place game.
- Averaged 19.9 points, 9.7 rebounds, 4.4 assists and 4.2 steals, as he led Caledonia to a 29-2 record last season.
- Scored 1,656 points in his high school career (missed junior season with injury), which ranks third in Caledonia history behind his two older brothers.

CAREER STATISTICS

KING, Eli

				Field (Goals	3-Poi	nt	F-Th	rows		Rebo	und	5						Sco	ring
SEASON	TEAM	GP-GS	MIN/AVG	FG-FGA	FG%	3FG-3FGA	3FG%	FT-FTA	FT%	OFF	DEF	TOT	AVG	PF-FO	Α	то	BLK	STL	PTS	AVG
2022-23	IowaSt	4-0	14/3.5	2-2	1.000	1-1	1.000	2-2	1.000	0	2	2	0.5	3-0	2	1	0	0	7	1.8
тот	AL	4-0	14/3.5	2-2	1.000	1-1	1.000	2-2	1.000	0	2	2	0.5	3-0	2	1	0	0	7	1.8

CAREER STATISTICS VS. BAYLOR



	Season	Career
Games	10	101 (74*)
Starts	10	39 (12*)
Double-Figure Points	4	24 (13*)
20+ Points	1	3 (2*)
Double-Figure Rebounds	1	1 (1*)
4+ 3-Pointers Made	2	12 (8*)
5+ Assists	-	4 (3*)
*at ISU		

Consecutive Games Started	1
Consecutive Games w/10+ points	1
Consecutive Games w/20+ points	-
Consecutive Games with a 3-pointer	1
Consecutive Free Throws Made	4

2022-23 PLAYER TRENDS

leam Record w/10+ Points	4-0
Team Record w/20+ Points	1-0
Team Record w/30+ Points	1-0
Team Record w/multiple 3-pointers made	3-0

UPCOMING MILESTONES

- Six 3-pointers from 150 in his career.
- Seven Assists from 150 in his career.
- 37 Minutes from 2,500 in his career.

BEST PERFORMANCES

- vs. No. 1 North Carolina: Scored a careerhigh 31 points on 7-of-11 3-point shooting in the PKI Semifinals.
- St. John's: Grabbed a career-high 10 rebounds in a win over the Red Storm.
- at Kansas State: Made 6-of-10 3-pointers and finished with 18 points in win at K-State in 2022.
- vs. Alabama: While playing for UNLV, scored a then career-high 27 points while making 7-of-12 threes against the nationally-ranked Crimson Tide.
- at Creighton: Connected on 4-of-4 threes and led the team with 16 points.

SEASON HIGHS

31 vs. No. 1 North Carolina (11/26/22)
11 vs. No. 1 North Carolina (11/26/22)
15 vs. No. 1 North Carolina (11/26/22)
7 vs. No. 1 North Carolina (11/26/22)
11 vs. No. 1 North Carolina (11/26/22)
2, five times
2, seven times
1, five times
9 vs. St. John's (12/4/22)
10 vs. St. John's (12/4/22)
2, three times
1 vs. No. 1 North Carolina (11/26/22)
5 vs. St. John's (12/4/22)
38:13 vs. Villanova (11/24/22)

CAREER HIGHS

Points:	31 vs. No. 1 North Carolina (11/26/22)
FG:	11 vs. No. 1 North Carolina (11/26/22)
FGA:	17 vs. Alabama (12/1/20)
3FG:	7, twice
3FGA:	12 vs. Alabama, 12/1/20
FT:	4, twice
FTA:	5 vs. Montana State (11/25/20)
Off. Reb:	2, three times
Def. Reb:	9 vs. St. John's (12/4/22)
Reb:	10 vs. St. John's (12/4/22)
Assists:	7 at San Jose State (2/21/21)
Blocks:	2 vs. Kansas State (2/12/22)
Steals:	5 vs. St. John's (12/4/22)
Minutes:	39, twice

GRILL QUICK HITS

- Academic All-Big 12 second team.
- Terrific prep athlete, starring in football, track and field and baseball in addition to basketball ... won the Class 5A state title with a high jump of 6-8.
- Originally signed with T.J. Otzelberger and South Dakota State out of high school ...
 re-opened his recruitment after Otzelberger took the UNLV job and ultimately signed
 with the Cyclones and played the 2019-20 season at ISU ... transferred to UNLV for
 the 2020-21 season and then followed Otzelberger back to Ames in 2021.
- One of three Division 1 players at the Power-6 level to transfer back to original school after spending time between at another school ... overall six D1 players transferred back to their original schools.
- The Wichita, Kansas, native tied for the team lead with 27 starts at UNLV and was fourth on the team averaging 9.1 ppg ... he was second on the team with 55 made 3-pointers.
- Son of Chris and Lena ... Chris coached him in high school.

CAREER STATISTICS


GRILL, Caleb

					Field G	oals	3-Poi	nt	F-Thr	ows		Rebo	ounds							Sco	ring
SEAS	ON	TEAM	GP-GS	MIN/AVG	FG-FGA	FG%	3FG-3FGA	3FG%	FT-FTA	FT%	OFF	DEF	TOT	AVG	PF-FO	Α	то	BLK	STL	PTS	AVG
2019	-20	IowaSt	29-2	399/13.7	22-70	.314	13-52	.250	4-7	.571	8	40	48	1.7	35-0	17	16	2	14	61	2.1
2020)-21	UNLV	27-27	898/33.3	86-217	.396	55-161	.342	20-31	.645	7	80	87	3.2	55-1	61	37	3	37	247	9.1
2021	-22	IowaSt	35-0	844/24.1	79-202	.391	57-164	.348	10-16	.625	14	76	90	2.6	71-1	53	21	6	35	225	6.4
2022	2-23	IowaSt	10-10	322/32.2	34-81	.420	19-56	.339	13-15	.867	5	38	43	4.3	17-0	12	14	1	15	100	10.0
TOTA	L FO	R IowaSt	74-12	1565/21.1	135-353	.382	89-272	.327	27-38	.711	27	154	181	2.4	123-1	82	51	9	64	386	5.2
	TOT	AL	101-39	2463/24.4	221-570	.388	144-433	.333	47-69	.681	34	234	268	2.7	178-2	143	88	12	101	633	6.3

CAREER STATISTICS VS. BAYLOR

#2 Caleb Grill - 3.5 ppg, 1.8 rpg, 1.3 apg

Date	MP	FG-Att	Pct	3Pt-Att	Pct	FT-Att	Pct	PF	Off	Def	Tot	Α	TO	BS	S	TP
1/15/20	8	2-4	.500	0-2	.000	0-0	.000	0	0	2	2	1	0	0	0	4
1/29/20	10	0-0	.000	0-0	.000	0-0	.000	0	0	1	1	0	0	0	0	0
1/1/22	26	1-6	.167	1-6	.167	0-0	.000	2	0	2	2	2	1	0	1	3
3/5/22	23	3-7	.429	1-5	.200	0-0	.000	2	0	2	2	2	0	0	1	7
TOTALS	67	6-17	353	2-13	154	n-n	nnn	4	Π	7	7	5	1	Π	2	14



	Season	Career
Games	11	11
Starts	11	11
Double-Figure Points	4	4
20+ Points	-	-
Double-Figure Rebounds	-	-
4+ 3-Pointers Made	-	-
5+ Assists	5	5
Consecutive Games Starte	ed	11
Consecutive Games w/10+	points	-
Consecutive Games w/20+	- points	-
Consecutive Games with a	3-pointer	-
Consecutive Free Throws I	Made	-

2022-23 PLAYER TRENDS

Team Record w/10+ Points	2-2
Team Record w/5+ Assists	4-1
Team Record w/10+ Rebounds	-

UPCOMING MILESTONES

■ Two Assists from 50 this season.

BEST PERFORMANCES

- vs. McNeese: Dished out a career-high eight assists.
- at Iowa: Tallied 11 points and five assists against the Hawkeyes.
- vs. North Carolina A&T: Scored a careerhigh 10 points on 4-of-6 shooting, while also dishing out three assists.
- vs. IUPUI: In his first career start, Lipsey had five assists and no turnovers to go along with a pair of steals.

CAREER HIGHS

Points:	12 vs. No. 20 UConn (11/27/22)
FG:	6 vs. No. 20 UConn (11/27/22)
FGA:	9 vs. No. 20 UConn (11/27/22)
3FG:	1, twice
3FGA:	3 vs. Milwaukee (11/20/22)
FT:	4 vs. Villanova (11/24/22)
FTA:	4 vs. Villanova (11/24/22)
Off. Reb:	3 at Iowa (12/8/22)
Def. Reb:	4 vs. North Carolina A&T (11/13/22)
Reb:	5 at Iowa (12/8/22)
Assists:	8 vs. McNeese (12/11/22)
Blocks:	1 at Iowa (12/8/22)
Steals:	4 vs. North Dakota (11/30/22)
Minutes:	34:59 vs. Milwaukee (11/20/22)

LIPSEY QUICK HITS

- Becomes the 15th player in Iowa State men's basketball history to be on the roster from Ames.
- He is the first Ames High School player to be signed to a scholarship at Iowa State out of high school since Ross Marsden in 2005.
- Named Iowa Mr. Basketball by the Iowa Print Sportswriters Association and the Gatorade Player of the Year during his senior year.
- Tallied a triple-double with 11 points, 11 rebounds and 10 assists in the 2022 Iowa State championship game, as the Little Cyclones beat Johnston.
- Averaged 16.3 points, 5.3 assists, 4.2 rebounds and 2.2 steals per game in his high school career.
- Won a gold medal with USA Basketball at the 2019 FIBA Americas U16 Championship. He averaged 6.0 points, 2.8 rebounds, 3.7 assists and 1.7 steals as the United States went 6-0 to win the gold medal in Brazil.
- Mom played volleyball, while dad played football at Southwest Minnesota State. Both his parents currently work at Iowa State.

CAREER STATISTICS

LIPSEY, Tamin

		Field G	ioals	3-Poir	nt	F-Thr	ows	1	Rebo	und	S						Sco	ring	
SEASON TEAM	GP-GS	MIN/AVG	FG-FGA	FG%	3FG-3FGA	3FG%	FT-FTA	FT%	OFF	DEF	тот	AVG	PF-FO	Α	то	BLK	STL	PTS	AVG
2022-23 IowaS	11-11	300/27.2	28-51	.549	2-7	.286	9-11	.818	9	20	29	2.6	26-0	48	18	1	21	67	6.1
TOTAL	11-11	300/27.2	28-51	.549	2-7	.286	9-11	.818	9	20	29	2.6	26-0	48	18	1	21	67	6.1

CAREER STATISTICS VS. BAYLOR



	Season	Career
Games	11	11
Starts	-	-
Double-Figure Points	-	-
20+ Points	-	-
Double-Figure Rebounds	1	1
4+ 3-Pointers Made	-	-
5+ Assists	-	-
Consecutive Games Starte	ed	-
Consecutive Games w/10+	points	-
Consecutive Games w/20+	points	-
Consecutive Free Throws I	Made	-

2022-23 PLAYER TRENDS

Team Record w/10+ Points	-
Team Record w/20+ Points	-
Team Record w/10+ Rebounds	1-0

UPCOMING MILESTONES

-

BEST PERFORMANCES

- vs. North Dakota: Had a career-high 10 rebounds, including six defensive, in a victory over the Fighting Hawks.
- vs. Milwaukee: Grabbed a then careerhigh eight rebounds, including five on the defensive glass.
- vs. IUPUI: Was 3-of-5 from the field, finishing with seven points and two rebounds in his Cyclone debut.

CAREER HIGHS

Points:	7 vs. IUPUI (11/7/22)
FG:	3 vs. IUPUI (11/7/22)
FGA:	5, twice
3FG:	1, twice
3FGA:	3 vs. North Dakota (11/30/22)
FT:	1, three times
FTA:	2, three times
Off. Reb:	4 vs. North Dakota (11/30/22)
Def. Reb:	6 vs. North Dakota (11/30/22)
Reb:	10 vs. North Dakota (11/30/22)
Assists:	2 vs. Western Michigan (12-18-22)
Blocks:	1, three times
Steals:	1, four times
Minutes:	21:28 vs. North Dakota (11/30/22)

WATSON QUICK HITS

- Helped Totino-Grace to its first Minnesota AAA State Championship, beating De La Salle, 50-44, in the title game, where Watson had three blocked shots.
- Averaged 14.1 points, 6.9 rebounds and 4.1 blocked shots as a senior.
- Played in the Minnesota High School All-Star Game as a senior, where he teamed with future teammate Eli King.
- One of 10 finalists for the Minnesota Mr. Basketball award.
- Ranked as the 14th best recruit in Iowa State history by 247 Sports.

CAREER STATISTICS

WATSON, Demarion

				Field G	ioals	3-Poir	nt	F-Thr	ows	ı	Rebo	unds	5						Sco	ring
SEASON	TEAM	GP-GS	MIN/AVG	FG-FGA	FG%	3FG-3FGA	3FG%	FT-FTA	FT%	OFF	DEF	тот	AVG	PF-FO	Α	то	BLK	STL	PTS	AVG
2022-23 I	lowaSt	11-0	128/11.6	10-27	.370	2-11	.182	3-6	.500	16	21	37	3.4	10-0	4	7	3	4	25	2.3
TOTA	\L	11-0	128/11.6	10-27	.370	2-11	.182	3-6	.500	16	21	37	3.4	10-0	4	7	3	4	25	2.3

CAREER STATISTICS VS. BAYLOR



SEASON HIGHS

Points:	21 vs. McNeese (12/11/22)
FG:	8 vs. McNeese (12/11/22)
FGA:	12 vs. McNeese (12/11/22)
3FG:	3 vs. McNeese (12/11/22)
3FGA:	8 vs. Milwaukee (11/20/22)
FT:	5 vs. St. John's (12/4/22)
FTA:	8 vs. St. John's (12/4/22)
Off. Reb:	5 vs. North Carolina A&T (11/13/22)
Def. Reb:	7, twice
Reb:	10 vs. North Carolina A&T (11/13/22)
Assists:	6 vs. North Dakota (11/30/22)
Blocks:	3 vs. Milwaukee (11/20/22)
Steals:	3 vs. Milwaukee (11/20/22)
Minutes:	35:18 vs. Villanova (11/24/22)

CAREER HIGHS

Points:	21, twice
FG:	8 vs. McNeese (12/11/22)
FGA:	12, three times
3FG:	5, twice
3FGA:	9 vs. Kansas State (2/12/22)
FT:	9 vs. Texas Southern (11/25/20)
FTA:	10 vs. Texas Tech (1/5/22)
Off. Reb:	5, vs. North Carolina A&T (11/13/22)
Def. Reb:	10 at Arizona (2/25/21)
Reb:	14 at Arizona (2/25/21)
Assists:	6 vs. North Dakota (11/30/22)
Blocks:	3, twice
Steals:	4 vs. Stanford (2/20/21)
Minutes:	38 at Arizona State (2/27/21)

PERSONAL BENCHMARKS

	Seasor	Career
Games	11	129 (46*)
Starts	11	46 (20*)
Double-Figure Points	4	24 (12*)
20+ points	1	2 (2*)
Double-Figure Rebounds	1	2 (1*)
5+ Assists	1	1 (1*)
4+ 3-Pointers Made	-	2 (2*)
Double-Doubles	1	1 (1*)
*at ISU		
Canada vitina Canada Charta	٦	10

Consecutive Games Started	13
Consecutive Games w/10+ points	-
Consecutive Games w/20+ points	-
Consecutive Games with a 3-pointer	6
Consecutive Free Throws Made	5

2022-23 PLAYER TRENDS

Team Record w/10+ Points	4-0
Team Record w/20+ Points	1-0
Team Record When Makes 3-Pointer	7-2
Team Record w/10+ Rebounds	1-0

UPCOMING MILESTONES

- Two Minutes from 1.100 at ISU.
- Three Assists from 100 in his career.
- Seven Field Goals from 100 at ISU.

BEST PERFORMANCES

- vs. McNeese: Tied his career-high with 21 points while also grabbing eight rebounds.
- vs. North Carolina AST: Tallied his first career double-double with 17 points and 10 rebounds, while dropping four assists.
- vs. K-State: Hit 5-of-9 3-pointers and scored 19 points against the Wildcats.
- vs. Grambling State: Connected on all seven field goal attempts, including all five 3-pointers, to finish with a career-high 21 points...also had a career-best three assists and pulled down seven boards.

KUNC QUICK HITS

- Washington State transfer Aljaž Kunc was the first player to join Iowa State after T.J. Otzelberger was named head coach ... was limited by an ankle injury in his final season at WSU ... reached double figures in five of the season's final eight games and averaged 8.9 points and 7.4 rebounds during that stretch.
- Provides the Cyclones with length as a skilled frontline player that has proven to have the ability as a Power-5 player to knock down threes and stretch the defense ... a highly active player that can rebound outside his area.
- Competed for Slovenia in the 2016 FIBA U18 European Championships ... hails from same hometown as Luka Doncic.
- Son of Andrej and Karmen Kunc ... attended Elevation Preparatory Academy in Sarasota. Florida.

CAREER STATISTICS


KUNC, Aljaz

				Field G	oals	3-Poir	nt	F-Throws		Rebounds					Scoring					
SEASON	TEAM	GP-GS	MIN/AVG	FG-FGA	FG%	3FG-3FGA	3FG%	FT-FTA	FT%	OFF	DEF	TOT	AVG	PF-FO	Α	то	BLK	STL	PTS	AVG
2018-19	WSU	31-1	360/11.6	30-67	.448	12-34	.353	10-13	.769	10	45	55	1.8	48-0	13	23	8	13	82	2.6
2019-20	WSU	29-18	506/17.5	44-128	.344	21-71	.296	22-31	.710	29	65	94	3.2	41-0	11	14	12	14	131	4.5
2020-21	WSU	23-7	456/19.8	45-107	.421	21-62	.339	34-39	.872	31	67	98	4.3	36-1	12	13	3	15	145	6.3
2021-22	IowaSt	35-10	783/22.4	62-148	.419	37-95	.389	48-67	.716	33	110	143	4.1	82-2	36	20	20	29	209	6.0
2022-23	IowaSt	11-11	315/28.7	31-64	.484	14-39	.359	18-23	.783	17	48	65	5.9	17-0	25	13	4	13	94	8.5
TOTAL FO	R IowaSt	46-21	1098/23.9	93-212	.439	51-134	.381	66-90	.733	50	158	208	4.5	99-2	61	33	24	42	303	6.6
тот	AL	129-47	2420/18.8	212-514	.412	105-301	.349	132-173	.763	120	335	455	3.5	224-3	97	83	47	84	661	5.1

CAREER STATISTICS VS. BAYLOR

#5 Aljaz Kunc - 5.0 ppg, 3.5 rpg, 0.5 apg

Date	MP	FG-Att	Pct :	3Pt-Att	Pct	F1-Att	Pct	ΡF	Utt	Det	lot	Α	ΙU	B2	S	١P
1/1/22	15	0-2	.000	0-1	.000	2-2	1.000	12	0	2	2	0	1	0	0	2
3/5/22	26	3-5	.600	2-4	.500	0-0	.000	2	0	5	5	1	0	0	0	8
TOTALS	41	3-7	.429	2-5	.400	2-2	1.000	14	0	7	7	1	1	0	0	10



	Season	Career
Games	10	90 (44*)
Starts	-	46 (9*)
Double-Figure Points	6	26 (8*)
20+ points	-	0 (0*)
Double-Figure Rebounds	1	3 (1*)
Double-Doubles	1	3 (1*)
4+ Blocks	-	1 (0*)
*at ISU		
Consecutive Games Starte	d	-
Consecutive Games w/10+ p	ooints	1
Consecutive Games w/20+ p	points	-
Consecutive Games w/a blo	ick	-
Consecutive Free Throws M	1ade	1

Team Record w/10+ Rebounds UPCOMING MILESTONES

Team Record w/20+ Points

2022-23 PLAYER TRENDS
Team Record w/10+ Points

- Three Rebounds from 350 in his career.
- Nine Games Played from 100 in his career.
- 22 Minutes from 1,700 in his career.

BEST PERFORMANCES

- at Iowa: Turned in his first double-double at Iowa State with 11 points and 10 rebounds.
- at Baylor: Scored 12 points and was 6-for-8 from the field against the Bears...had five offensive boards.
- at Kansas State: Was 4-for-4 and finished with eight points off the bench...also pulled down four boards.
- vs. Regis: Scored a career-high 23 points while at Denver.
- vs. Omaha: Had 13 points and 10 rebounds against Omaha in the 2020-21 season finale for the Pioneers.

SEASON HIGHS

Points:	11 vs. St. John's (12/4/22)
FG:	5, four times
FGA:	11 vs. No. 1 North Carolina (11/26/22)
3FG:	-
3FGA:	-
FT:	3 vs. St. John's (12/4/22)
FTA:	6 vs. St. John's (12/4/22)
Off. Reb:	4 at Iowa (12/8/22)
Def. Reb:	6 at Iowa (12/8/22)
Reb:	10 at Iowa (12/8/22)
Assists:	5 vs. Western Michigan (12-18-22)
Blocks:	l, four times
Steals:	2, four times
Minutes:	27:10 at Iowa (12/8/22)

CAREER HIGHS

Points:	23 vs. Regis (11/28/20)
FG:	10, twice
FGA:	19 vs. Regis (11/28/20)
3FG:	-
3FGA:	-
FT:	7 at South Dakota (1/5/20)
FTA:	11 at South Dakota (1/5/20)
Off. Reb:	6 vs. South Dakota State (1/8/20)
Def. Reb:	9 vs. Omaha (2/27/21)
Reb:	11 vs. South Dakota State (1/8/20)
Assists:	5, twice
Blocks:	5 vs. Omaha (2/27/21)
Steals:	3 vs. Southeast Missouri State (11/30/19)
Minutes:	35 vs. North Dakota State (3/7/20)

JONES QUICK HITS

- Transfer from Denver where he played in 46 games and made 37 starts.
- Brings a burst of energy to the floor, earning him the nickname "Big Rob Energy."
- Motor. Enthusiasm. Ability to run the floor ... Jones excels in those areas and is a physical defensive presence that proved during the recruiting process that his top priority was impacting a winning culture.
- Connected on nearly 57 percent of his field goal attempts at Denver.
- Son of Kenderick and Laura Jones.

CAREER STATISTICS

JONES, Robert

6-1

0-1

				Field G	oals	3-Poi	nt	F-Throws Rebounds												
SEASON	TEAM	GP-GS	MIN/AVG	FG-FGA	FG%	3FG-3FGA	3FG%	FT-FTA	FT%	OFF	DEF	TOT	AVG	PF-FO	Α	то	BLK	STL	PTS	AVG
2019-20	Denver	31-23	734/23.7	118-204	.578	0-0	.000	44-101	.436	56	91	147	4.7	88-2	25	57	11	25	280	9.0
2020-21	Denver	15-14	316/21.1	56-104	.538	0-0	.000	24-42	.571	20	55	75	5.0	48-5	7	27	14	9	136	9.1
2021-22	IowaSt	34-9	423/12.4	44-88	.500	0-0	.000	11-37	.297	34	49	83	2.4	60-2	28	26	15	13	99	2.9
2022-23	IowaSt	11-0	204/18.6	38-71	.535	0-0	.000	10-26	.385	20	22	42	3.8	33-1	15	14	4	12	86	7.8
TOTAL FO	R IowaSt	45-9	627/13.9	82-159	.516	0-0	.000	21-63	.333	54	71	125	2.8	93-3	43	40	19	25	185	4.1
тот	AL	91-46	1678/18.4	256-467	.548	0-0	.000	89-206	.432	130	217	347	3.8	229-10	75	124	44	59	601	6.6

CAREER STATISTICS VS. BAYLOR

#12 Robert Jones - 8.5 ppg, 4.0 rpg, 0.0 apg

Date	MP	FG-Att	Pct	3Pt-Att	Pct	FT-Att	Pct	PF	Off	Def	Tot	Α	TO	BS	S	TP
1/1/22	9	2-3	.667	0-0	.000	1-3	.333	0	1	1	2	0	1	0	0	5
3/5/22	19	6-8	.750	0-0	.000	0-0	.000	4	5	1	6	0	1	0	1	12
TOTALS	28	8-11	.727	0-0	.000	1-3	.333	4	6	2	8	0	2	0	1	17

Senior, Guard, 6-4, 210 Romulus, Mich. (St. Bonaventure/ Ranger C.C./Romulus HS)



SEASON HIGHS

23 vs. IUPUI (11/7/22)
8, twice
17, twice
3 vs. Milwaukee (11/20/22)
6 vs. Milwaukee (11/20/22)
6 vs. IUPUI (11/7/22)
9 vs. IUPUI (11/7/22)
4 vs. IUPUI (11/7/22)
6 vs. North Carolina A&T (11/13/22)
7 vs. North Carolina A&T (11/13/22)
9 vs. Villanova (11/24/22)
1 vs. Western Michigan (12-18-22)
3, twice
37:30 vs. Villanova (11/24/22)

CAREER HIGHS

Points:	38 vs. Saint Joseph's (1-6-21)
FG:	14 vs. Saint Joseph's (1-6-21)
FGA:	22 vs. Saint Joseph's (1-6-21)
3FG:	8 vs. Saint Joseph's (1-6-21)
3FGA:	12 vs. Saint Joseph's (1-6-21)
FT:	8, three times
FTA:	12 vs. Marquette (11-21-21)
Off. Reb:	4, five times
Def. Reb:	10 vs. Marquette (11-21-21)
Reb:	13 vs. Marquette (11-21-21)
Assists:	9, twice
Blocks:	2, twice
Steals:	4 vs. Richmond (3-4-22)
Minutes:	45 at La Salle (1-11-21)

PERSONAL BENCHMARKS

	Season	Career	
Games	11	89 (11*)	
Starts	11	88 (11*)	
Double-Figure Points	9	63 (9*)	
20+ Points	2	9 (2*)	
4+ 3-Pointers Made	-	7 (0*)	
Double-Figure Rebounds	-	7 (0*)	
*at ISU			
Consecutive Games Started	d	88	
2022-23 PLAYER TREND	S		
Team Record w/10+ Points		8-1	
Team Record w/20+ Points		2-0	

UPCOMING MILESTONES

Team Record w/10+ Rebounds

- Four Assists from 250 in his career.
- 11 Games from 100 in his career.
- 14 steals from 100 in his career.
- 28 Points from 1,200 in his career.

BEST PERFORMANCES

- vs. No. 1 North Carolina: Hit the 20-point mark for the second time this season, scoring 22 points against the Tar Heels.
- vs. IUPUI: Dropped a game-high 23 points on 8-of-16 shooting in his Iowa State debut, while adding three steals and four rebounds.
- vs. Saint Joseph's: Scored a career-high 38 points, while also grabbing 10 rebounds during his junior year at St. Bonaventure.
- at Fordham: Followed up his 38-point performance against Saint Joesph's with 26 points in the next game.
- at Oklahoma: Scored 23 points to lead St.
 Bonaventure to a win over the Sooners in the 2022 NIT.

HOLMES QUICK HITS

- Named to the Phil Knight Invitational All-Tournament team, averaging 15.0 points, 4.7 assists, 3.3 rebounds and 2.0 steals in three games.
- A two-time CoSIDA Academic All-District selection at St. Bonaventure, while also being named to the 2021 NABC Honors Court.
- Earned Atlantic 10 second team all-conference honors in 2021.
- Was a three-time Atlantic 10 All-Academic team selection.
- His brother, William, was drafted as a pitcher by the Los Angeles Angels with the 151st pick in the 2018 MLB Draft. He currently plays for the Inland Empire 66ers, the single A affiliate of the Angels.
- Legally changed his last name prior to the 2020-21 season from English to Holmes to reflect his mother's name, who he will tell you is his best friend.
- During the spring 2020 semester, he took part in a workshop with PolitiFact and coauthored two articles for the nationally-known fact-checking organization.

CAREER STATISTICS

HOLMES, Jaren

				Field G	oals	3-Poir	nt	F-Thro	ws		Rebo	unds	;						Sco	ring
SEASON	TEAM	GP-GS	MIN/AVG	FG-FGA	FG%	3FG-3FGA	3FG%	FT-FTA	FT%	OFF	DEF	TOT	AVG	PF-FO	Α	то	BLK	STL	PTS	AVG
2019-20	SBU	24-23	754/31.4	92-203	.453	24-60	.400	78-104	.750	21	93	114	4.8	53-0	52	37	4	14	286	11.9
2020-21	SBU	21-21	692/32.9	108-256	.422	37-97	.381	36-56	.643	29	82	111	5.3	47-0	41	36	2	19	289	13.8
2021-22	SBU	33-33	1256/38.1	151-385	.392	33-121	.273	110-144	.764	34	131	165	5.0	60-0	119	67	11	37	445	13.5
2022-23	IowaSt	11-11	327/29.7	55-141	.390	14-36	.389	28-45	.622	10	28	38	3.5	28-0	34	28	1	16	152	13.8
TOTAL FO	R IowaSt	11-11	327/29.7	55-141	.390	14-36	.389	28-45	.622	10	28	38	3.5	28-0	34	28	1	16	152	13.8
TOT	AL	89-88	3028/34.0	406-985	.412	108-314	.344	252-349	.722	94	334	428	4.8	188-0	246	168	18	86	1172	13.2

CAREER STATISTICS VS. BAYLOR



	Season	Career
Games	11	122 (11*)
Starts	11	104 (11*)
Double-Figure Points	4	55 (4*)
20+ points	-	5 (0*)
Double-Figure Rebounds	-	36 (0*)
Double-Doubles	-	22 (0*)
4+ Blocks	-	32 (0*)
*at ISU		
Consecutive Games Starte	d	65
Consecutive Games w/10+ p	ooints	-
Consecutive Games w/20+	points	-
Consecutive Games w/a blo	ick	-
2022-23 PLAYER TREND	S	

Toom Doord w/10, Dointo

ream Record W/10+ Points	2-1
Team Record w/20+ Points	-
Team Record w/10+ Rebounds	-

UPCOMING MILESTONES

- One Field Goal from 500 in career.
- Three games from 125 in his career.
- Eight Points from 1,200 in his career.

BEST PERFORMANCES

- vs. North Carolina A&T: Scored 16 points in 16:36 of action in his second game at ISU.
- vs. Akron: Scored a career-high 25 points in the 2020-21 season opener while at St. Bonaventure.
- **at Duquesne:** Grabbed a season-high 17 rebounds last season, to go along with 21 points and six blocked shots.
- vs. Jackson State: In his second career game at St. Bonaventure, he blocked seven shots. He has tied that career-high three times since.
- at Duquesne: Tallied a career-high 22 rebounds during his freshman year, while adding six blocked shots and nine points.

SEASON HIGHS

Points:	17 vs. Villanova (11/24/22)
FG:	8, vs. Villanova (11/24/22)
FGA:	12, twice
3FG:	1, twice
3FGA:	1, five times
FT:	3 vs. No. 20 UConn (11/27/22)
FTA:	3 vs. No. 20 UConn (11/27/22)
Off. Reb:	3, three times
Def. Reb:	3 vs. No. 1 North Carolina (11/26/22)
Reb:	5, twice
Assists:	3 vs. Villanova (11/24/22)
Blocks:	2, twice
Steals:	l, six times
Minutes:	26:51 vs. No. 20 UConn (11/27/22)

CAREER HIGHS

Points:	25 vs. Akron (12-15-20)
FG:	10, twice
FGA:	15, twice
3FG:	1, twice
3FGA:	1, four times
FT:	7, twice
FTA:	9 vs. Akron (12-15-20)
Off. Reb:	13 at Dayton (1-21-22)
Def. Reb:	14 vs. George Mason (1-30-21)
Reb:	22 at Duquesne (2-6-19)
Assists:	7 at Fordham (1-13-21)
Blocks:	7, four times
Steals:	4, twice
Minutes:	43 at La Salle (1-11-21)

OSUNNIYI QUICK HITS

- One of 20 players named to the Kareem Abdul-Jabbar Award Watch List, an award that honors the nation's best center. He was also named to the watch list last season.
- Named the 2021 and 2022 Atlantic 10 Defensive Player of the Year.
- Earned Lefty Driesell Defensive All-America team honors last year at St. Bonaventure.
- Named the 2021 Atlantic 10 Championship Most Outstanding Player.
- A three-time Atlantic 10 all-conference selection, earning second-team honors twice and third-team honors once.
- Was named to the Atlantic 10 All-Defensive team all four years at St. Bonaventure.
- Tabbed to the Atlantic 10 All-Rookie team in 2019.
- Has a 7'8" wingspan, which is two inches less than Mo Bamba, the largest in the NBA.
- Didn't begin seriously playing basketball until his junior year of high school.

CAREER STATISTICS

OSUNNIYI, Osun

				Field G	oais	3-Poli	nτ	F-Inro	ws		керо	unas							Scor	ing
SEASON	TEAM	GP-GS	MIN/AVG	FG-FGA	FG%	3FG-3FGA	3FG%	FT-FTA	FT%	OFF	DEF	TOT	AVG	PF-FO	Α	TO	BLK	STL	PTS	AVG
2018-19	SBU	34-21	927/27.3	105-184	.571	0-0	.000	46-69	.667	100	158	258	7.6	97-2	26	30	92	18	256	7.5
2019-20	SBU	24-19	720/30.0	112-182	.615	0-0	.000	34-59	.576	56	145	201	8.4	63-2	29	29	59	17	258	10.8
2020-21	SBU	21-21	720/34.3	89-156	.571	0-1	.000	47-69	.681	55	143	198	9.4	56-2	50	35	60	17	225	10.7
2021-22	SBU	32-32	983/30.7	155-253	.613	1-2	.500	50-78	.641	87	154	241	7.5	70-1	48	49	94	17	361	11.3
2022-23	IowaSt	11-11	171/15.5	38-69	.551	2-5	.400	14-16	.875	18	13	31	2.8	24-0	16	17	5	6	92	8.4
TOTAL FO	R IowaSt	11-11	171/15.5	38-69	.551	2-5	.400	14-16	.875	18	13	31	2.8	24-0	16	17	5	6	92	8.4
тот	AL	122-104	3521/28.9	499-844	.591	3-8	.375	191-291	.656	316	613	929	7.6	310-7	169	160	310	75	1192	9.8
							-	,										_		

CAREER STATISTICS VS. BAYLOR



SEASON HIGHS

Points:	23 vs. Villanova (11/24/22)
FG:	8 vs. Villanova (11/24/22)
FGA:	19 vs. Villanova (11/24/22)
3FG:	5 vs. Villanova (11/24/22)
3FGA:	15 vs. Villanova (11/24/22)
FT:	3 vs. No. 1 North Carolina (11/26/22)
FTA:	4 vs. No. 1 North Carolina (11/26/22)
Off. Reb:	1, three times
Def. Reb:	4 vs. Villanova (11/24/22)
Def. Reb: Reb:	4 vs. Villanova (11/24/22) 4 vs. Villanova (11/24/22)
Reb:	4 vs. Villanova (11/24/22)
Reb: Assists:	4 vs. Villanova (11/24/22) 5 vs. McNeese (12/11/22)

CAREER HIGHS

Points:	34 vs. Oklahoma State (12/21/19)
FG:	11 vs. Oklahoma State (12/21/19)
FGA:	19, twice
3FG:	8 vs. Nebraska (3/8/20)
3FGA:	15 vs. Villanova (11/24/22)
FT:	8 vs. Kennesaw State (11/9/21)
FTA:	13 vs. Kennesaw State (11/9/21)
Off. Reb:	4 at Wisconsin (12/31/20)
Def. Reb:	8 vs. Memphis (11/26/21)
Reb:	8, three times
Assists:	8 vs. Chicago State (12/21/21)
Blocks:	3 vs. Wisconsin (2/6/19)
Steals:	5, twice
Minutes:	48 at Purdue (1/2/20)

PERSONAL BENCHMARKS

	Seaso	n Career
Games	11	134 (46*)
Starts	1	123 (35*)
Double-Figure Points	5	58 (17*)
20+ Points	1	11 (4*)
30+ Points	-	2 (1*)
4+ 3-Pointers Made	2	15 (4*)
Double-Figure Rebounds	-	- (0*)
*at ISU		
Consecutive Games Starte	d	-
Consecutive Free Throws M	1ade	4

2022-23 PLAYER TRENDS

Consecutive Games w/a 3-pointer

Team Record w/10+ Points	4-1
Team Record w/20+ Points	1-0
Team Record w/30+ Points	-
Team Record w/10+ Rehounds	_

UPCOMING MILESTONES

- Four Games from 50 at ISU.
- 10 Minutes from 1,400 at ISU.

BEST PERFORMANCES

- vs. Memphis: Scored 30 points on 10-of-18 shooting to lead Iowa State past Memphis ... hit 3-of-5 threes and 7-of-9 free throws ... matched career highs with eight boards and five steals.
- vs. Wisconsin: In the 2022 NCAA Tournament, connected on 10-of-19 field goals and scored a team-high 22 points to lift ISU past the Badgers and into the Sweet Sixteen.
- vs. Nebraska: Playing at Minnesota, hit a career-best eight three-pointers on 11 attempts to finish with 26 points against the Huskers.

KALSCHEUR QUICK HITS

- MVP and All-Tournament team at 2021 Upsie NIT Season Tip-Off ... Big 12 Player and Newcomer of the Week (Nov. 29) ... Big 12 Newcomer of the Week (Jan. 17).
- Surpassed 1,000 career points with 30-point outing against Memphis.
- In search of shooting in spring 2021, the Cyclones added the Minnesota transfer who made 180 3-pointers in three seasons while a team captain for the Gophers.
- Started first 88 games of his career until a broken right hand sidelined him for final eight games of 2020-21 season.
- Kalscheur immediately added leadership, toughness, defensive prowess and basketball IQ to team.
- Kalscheur has proven multiple times that when he's hot, you get him the ball ... at Minnesota he hit four or more 3-pointers in 11 games, including games of 8-for-11, 7-for-9, 7-for-12, 6-for-8 and 6-for-6.
- Son of Craig and LeeAnna Kalscheur ... mother played basketball at Nebraska and Cal Poly.

CAREER STATISTICS

KALSCHEUR, Gabe

4

				Field Go	als	3-Point		F-Throws		Rebounds									Scoring	
SEASON	TEAM	GP-GS	MIN/AVG	FG-FGA	FG%	3FG-3FGA	3FG%	FT-FTA	FT%	OFF	DEF	TOT	AVG	PF-FO	Α	то	BLK	STL	PTS	AVG
2018-19	MINN	36-36	1107/30.7	118-283	.417	77-188	.410	48-64	.750	21	50	71	2.0	97-1	41	37	12	28	361	10.0
2019-20	MINN	31-31	1034/33.4	127-338	.376	76-223	.341	31-44	.705	17	67	84	2.7	79-0	46	45	8	31	361	11.6
2020-21	MINN	21-21	646/30.8	59-187	.316	27-110	.245	49-57	.860	24	37	61	2.9	44-1	37	30	3	16	194	9.2
2021-22	lowaSt	35-34	1081/30.9	124-342	.363	40-170	.235	47-71	.662	20	63	83	2.4	109-6	61	93	2	43	335	9.6
2022-23	lowaSt	11-1	309/28.1	39-105	.371	16-59	.271	11-13	.846	3	16	19	1.7	23-1	21	18	1	21	105	9.5
TOTAL FO	R IowaSt	46-35	1390/30.2	163-447	.365	56-229	.245	58-84	.690	23	79	102	2.2	132-7	82	111	3	64	440	9.6
TOT	AL	134-123	4176/31.2	467-1255	.372	236-750	.315	186-249	.747	85	233	318	2.4	352-9	206	223	26	139	1356	10.1

CAREER STATISTICS VS. BAYLOR

#22 Gabe Kalscheur - 9.0 ppg, 1.5 rpg, 1.0 apg

Date	MP	FG-Att	Pct	3Pt-Att	Pct	FT-Att	Pct	PF	Off	Def	Tot	Α	TO	BS	S	TP
1/1/22	25	0-2	.000	0-2	.000	0-0	.000	5	0	1	1	1	6	0	3	0
3/5/22	25	8-13	.615	2-6	.333	0-0	.000	4	1	1	2	1	3	0	0	18
TOTALS	50	8-15	533	2-8	250	N-N	nnn	9	1	2	3	2	9	Π	3	18



Season	Career
4	4
-	-
-	-
-	-
-	-
-	-
-	-
ed	-
points	-
points	-
3-pointer	-
Made	-

2022-23 PLAYER TRENDS

Team Record w/10+ Points	-
Team Record w/20+ Points	-
Team Record w/10+ Rebounds	_

UPCOMING MILESTONES

-

BEST PERFORMANCES

 vs. IUPUI: Grabbed two rebounds off the bench, while also drawing two charges in his Iowa State debut.

CAREER HIGHS

Points:	-
FG:	-
FGA:	2 vs. North Carolina A&T (11/13/22)
3FG:	-
3FGA:	-
FT:	
FTA:	-
Off. Reb:	1 vs. North Carolina A&T (11/13/22)
Def. Reb:	2 vs. IUPUI (11/7/22)
Reb:	2 vs. IUPUI (11/7/22)
Assists:	-
Blocks:	-
Steals:	-
Minutes:	3:44 vs. IUPUI (11/7/22)

HAWLEY QUICK HITS

- Joined team as a walk-on over the summer.
- Designated as the Bench CEO (Chief Energy Officer), Hawley has his own designed seat on the bench.
- Was a member of the Kansas Jayhawk football team as a freshman, where he was a quarterback.
- Helped Raymore-Peculiar HS to a 25-4 record as a junior, winning the district championship.
- Led the Panthers to the Missouri Class 6 Football state championship as a senior. Threw for 2,722 yards and 26 touchdowns as a senior.
- Won the Simone Award, awarded to the best Kansas City metro area football player, as a senior. Was also all-state and the Missouri Offensive Player of the Year.

CAREER STATISTICS

HAWLEY, Conrad

	Field C	Goals	3-Point		F-Throws		Rebounds									Scoring			
SEASON TEAM	GP-GS	MIN/AVG	FG-FGA	FG%	3FG-3FGA	3FG%	FT-FTA	FT%	OFF	DEF	тот	AVG	PF-FO	Α	то	BLK	STL	PTS /	AVG
2022-23 IowaSt	4-0	8/2.1	0-2	.000	0-0	.000	0-0	.000	1	3	4	1.0	0-0	0	0	0	0	0	0.0
TOTAL	4-0	8/2.1	0-2	.000	0-0	.000	0-0	.000	1	3	4	1.0	0-0	0	0	0	0	0	0.0

CAREER STATISTICS VS. BAYLOR



	Season	Career				
Games	11	90 (11*)				
Starts	-	35 (0*)				
Double-Figure Points	-	12 (0*)				
20+ points	-	0 (0*)				
Double-Figure Rebounds	-	6 (0*)				
Double-Doubles	-	5 (0*)				
4+ Blocks	-	12 (0*)				
*at ISU						
Consecutive Games Starte	ed	-				
Consecutive Games w/10+	points	-				
Consecutive Games w/20+	points	-				
Consecutive Games w/a blo	ock	2				

2022-23 PLAYER TRENDS

ream Record W/10+ Points	-
Team Record w/20+ Points	-
Team Record w/10+ Rebounds	-

UPCOMING MILESTONES

- Two Blocks from 125 in his career.
- 10 Games from 100 in his career.

BEST PERFORMANCES

- vs. Saint Peter's: Set a career-high with 14 points in the 2021-22 season opener at VCU with 14 points, while adding nine rebounds and four blocked shots.
- at Richmond: Tied his career-high with 14 points, while tallying his first double-double of the 2021-22 season with 10 rebounds.
- vs. Duquense: Recorded a double-double for the second time in three games with 13 points and 10 rebounds, while adding five blocked shots and two steals.
- vs. La Salle: Had his first career doubledouble as a junior, finishing with 13 points and 10 rebounds on 6-of-7 shooting.

SEASON HIGHS

Points:	6, three times
FG:	3, three times
FGA:	5, twice
3FG:	
3FGA:	1 at Iowa (12/8/22
FT:	1 vs. Milwaukee (11/20/22
FTA:	2, twice
Off. Reb:	4 vs. North Carolina A&T (11/13/22
Def. Reb:	5 vs. IUPUI (11/7/22
Reb:	7, twice
Assists:	1, five times
Blocks:	2 vs. McNeese (12/11/22
Steals:	3 vs. IUPUI (11/7/22
Minutes:	14:16 vs. North Carolina A&T (11/13/22

CAREER HIGHS

Points:	14, twice
FG:	7 at Richmond (1-29-22)
FGA:	10, three times
3FG:	0
3FGA:	1, 12 times
FT:	5 vs. Old Dominion (12-20-20)
FTA:	6, twice
Off. Reb:	7 at St. Bonaventure (1-20-21)
Def. Reb:	8, twice
Reb:	10, six times
Assists:	4, twice
Blocks:	6 vs. St. Bonaventure (3-1-22)
Steals:	4 vs. Florida Atlantic (12-15-21)
Minutes:	35 vs. George Mason (2-20-21)

WARD QUICK HITS

- Named to the 2021 Atlantic 10 All-Defensive team.
- During his junior year, he blocked multiple shots in 11 of his 29 games played.
- Ranked second in the A-10 and 21st nationally in blocked shots per game as a junior.
- Averaged 10.5 points, 6.3 rebounds and 2.2 blocked shots as a senior at Springfield Central (Mass.) High School.
- Helped the Golden Eagles to the MIAA State Division I Quarterfinals.
- Once blocked 22 shots in a game during his junior year of high school.

CAREER STATISTICS

WARD, Hason

			Field G	oals	3-Point		F-Throws		Rebounds									Scoring		
SEASON	TEAM	GP-GS	MIN/AVG	FG-FGA	FG%	3FG-3FGA	3FG%	FT-FTA	FT%	OFF	DEF	TOT	AVG	PF-FO	Α	то	BLK	STL	PTS	AVG
2019-20	VCU	24-0	173/7.2	30-48	.625	0-0	.000	11-16	.688	11	37	48	2.0	30-1	7	11	15	5	71	3.0
2020-21	VCU	26-11	555/21.4	67-115	.583	0-6	.000	33-45	.733	41	92	133	5.1	60-0	26	35	61	16	167	6.4
2021-22	VCU	29-24	592/20.4	84-152	.553	0-6	.000	20-30	.667	43	97	140	4.8	72-3	23	42	43	26	188	6.5
2022-23	IowaSt	11-0	110/10.0	20-31	.645	0-1	.000	1-4	.250	15	15	30	2.7	17-0	5	6	4	11	41	3.7
TOTAL FO	R IowaSt	11-0	110/10.0	20-31	.645	0-1	.000	1-4	.250	15	15	30	2.7	17-0	5	6	4	11	41	3.7
тот	AL	90-35	1430/15.9	201-346	.581	0-13	.000	65-95	.684	110	241	351	3.9	179-4	61	94	123	58	467	5.2

CAREER STATISTICS VS. BAYLOR

 ± 24 Hason Ward - 6.0 ppg, 6.0 rpg, 3.0 apg -- at VCU

Date	MP	FG-Att	Pct	3Pt-Att	Pct	FT-Att	Pct	PF	Off	Def	Tot	Α	TO	BS	S	TP
11/25/21	28	3-8	.375	0-1	.000	0-1	.000	3	3	3	6	3	4	1	1	6
TOTALS	28	3-8	.375	0-1	.000	0-1	.000	3	3	3	6	3	4	1	1	6



	Season	Career
Games	-	38 (0*)
Starts	-	37 (0*)
Double-Figure Points	-	20 (0*)
20+ Points	-	1 (0*)
Double-Figure Rebounds	-	1 (0*)
Double-Figure Assists	-	0 (0*)
*at ISU		

Consecutive Games Started

2022-23 PLAYER TRENDS

Team Record w/10+ Points	-
Team Record w/20+ Points	-
Team Record w/30+ Points	-
Team Record w/10+ Rebounds	-

UPCOMING MILESTONES

-

BEST PERFORMANCES

- vs. Elon: In the fifth game of his sophomore year at Temple, went for a career-high 22 points, while adding eight rebounds and eight assists. Did his damage at the charity stripe, where he was 13-of-14.
- vs. Tulane: Just missed his first career double-double as a freshman, finishing with nine assists and 11 rebounds.
- vs. Tulsa: Recorded four steals for the second-straight game, while adding 13 points and five rebounds.

SEASON HIGHS

Points:	
FG:	
FGA:	
3FG:	
3FGA:	
FT:	
FTA:	
Off. Reb:	
Def. Reb:	
Reb:	
Assists:	
Blocks:	
Steals:	
Minutes:	

CAREER HIGHS

Points:	22 vs. Elon (11-21-21)
FG:	7 at Cincinnati (2-12-21)
FGA:	14 at Saint Joseph's (12-11-21)
3FG:	3 at SMU (1-29-22)
3FGA:	5 vs. Elon (11-21-21)
FT:	13 vs. Elon (11-21-21)
FTA:	14 vs. Elon (11-21-21)
Off. Reb:	3, twice
Def. Reb:	10 vs. Tulane (1-31-21)
Reb:	11 vs. Tulane (1-31-21)
Assists:	9, twice
Blocks:	4 vs. Delaware State (12-22-21)
Steals:	4, twice
Minutes:	42 at Vanderbilt (12-7-21)

WILLIAMS QUICK HITS

- Will miss the 2022-23 season with an Achilles injury.
- Transferred to Iowa State from Temple. Was the first player to announce his transfer to Iowa State this past summer.
- Started 21 of 22 games played at Temple as a sophomore, scoring in double figures in 12 of those 22 games.
- Scored a career-high 22 points against Elon as a sophomore, while entering triple-double talk with eight rebounds and eight assists.
- Earned all-city honors as a senior at Simeon, where he averaged 16.8 points, 8.9 rebounds, 3.7 assists and 1.4 blocked shots as a senior.

CAREER STATISTICS

WILLIAMS, Jeremiah

				Field G	oals	3-Point		F-Throws											Sco	ring
SEASON	I TEAM	GP-GS	MIN/AVG	FG-FGA	FG%	3FG-3FGA	3FG%	FT-FTA	FT%	OFF	DEF	TOT	AVG	PF-FO	Α	то	BLK	STL	PTS	AVG
2020-21	Temple	16-16	520/32.5	53-122	.434	11-34	.324	31-48	.646	13	44	57	3.6	33-1	65	30	5	19	148	9.3
2021-22	Temple	22-21	685/31.1	75-180	.417	12-52	.231	48-76	.632	13	63	76	3.5	31-0	95	49	15	30	210	9.5
TOTAL F	OR IowaSt	0-0	0/0.0	0-0	.000	0-0	.000	0-0	.000	0	0	0	0.0	0-0	0	0	0	0	0	0.0
TO	TAL	38-37	1206/31.7	128-302	.424	23-86	.267	79-124	.637	26	107	133	3.5	64-1	160	79	20	49	358	9.4

CAREER STATISTICS VS. BAYLOR

Official Basketball Box Score - Final IUPUI at Iowa State

NC44

N.C. A&T - 43

NO. Name

12 Austin Johnson
25 Webster Filmore
3 Kam Woods
4 Marcus Watson
24 Demotric Horton

24 Demetric Horton 1 Jeremy Robinson

31 Duncan Powell
2 Love Bettis
5 Tyrese Elliott
0 Kyle Duke

Totals

N.C. A&T at lowa State

27.8% 22.2% 66.7% 24.0% 20.0% 80% 25.6% 20.8% 76.2%

1st FG% 5-18

3PT% FT% d FG% 2-9 4-6 6-25 3PT% 3-15 FT% 12-15

GM FG% 11-43 3PT% 5-24 FT% 16-21

UPU	- 20		Por	ord: 0-															Kelly Self, Bret		
OF U	FG 3P F							Rebounds			Fouls					Blo	cks		Shooti	ng By Pe	eriod
NO.	Name		Min	M-A	M-A	M-A	OR	DR	тот	PF	FD	IP	AS	10	SI	BS	BA	+/-	1 st FG%	7-18	38.9%
23	Chris Osten	F	20:37	1-4	0-0	0-1	3	0	3	2	1	2	0	2	0	1	1	-33	3PT%	2-7	28.6%
0	Jlynn Counter	G	24:35	5-11	0-1	6-7	1	3	4	1	4	16	2	6	1	0	0	-18	FT%	6-9	66.7%
1	Vincent Brady II	G	24:03	1-2	0-1	0-0	1	3	4	3	3	2	0	2	0	1	0	-23	2 nd FG%	7-24	29.2%
5	Amhad Jarrard	G	21:28	0-3	0-0	2-4	0	0	0	3	3	2	1	1	0	0	1	-27	3PT%	0-6	0.0%
12	Armon Jarrard	G	13:04	0-2	0-1	0-0	0	1	1	3	0	0	0	3	1	0	0	-26	FT%	3-7	42.9%
11	Daylan Hamilton		11:50	1-4	1-4	0-0	0	1	1	3	2	3	0	7	2	0	1	-20	GM FG%	14-42	33.3%
13	DJ Jackson		16:19	1-4	0-1	0-0	0	2	2	2	0	2	0	2	0	0	0	-34	3PT%	2-13	15.4%
24	Jonah Carrasco		16:36	1-1	0-0	0-0	1	2	3	1	0	2	0	0	1	0	0	-14	FT%	9-16	56.3%
2	John Egbuta		17:07	3-6	0-1	0-0	0	0	0	3	0	6	0	4	0	0	1	-13	Dead	Ball Rebo	unds: 2, 1
25	Boston Stanton III		09:48	1-2	1-1	0-0	0	2	2	1	2	3	0	0	1	0	0	-1			
10	Cooper Dewitt		09:19	0-1	0-1	0-0	0	0	0	0	0	0	0	0	0	0	0	-24			
22	Kaleb Edwards		04:50	0-1	0-1	0-2	0	0	0	1	1	0	0	0	0	0	0	-4			
55	Marlon Taylor		04:50	0-0	0-0	1-2	0	0	0	0	1	1	0	0	1	0	0	-4			
20	Derek Petersen		02:47	0-0	0-0	0-0	0	0	0	1	1	0	1	1	0	0	0	-2			
30	Caleb Crane		02:47	0-1	0-1	0-0	0	1	1	0	0	0	0	0	0	0	0	-2			
Tear	n						1	3	4			0		1							

14-42	2-13	9-16	7	18	25	24	18	39	4	29	7	2	4	-49	
							Te	chn	ical	Foul	s:Ed	ward	is 2 ⁿ	^d 2:47	

owa	State - 88		Re	cord: 1-	0													
			FG 3P FT		Re	bou	nds	Fo	uls	ΤP	40	то	ст	Blo	cks	+/-		
NO.	Name		Min	M-A	M-A	M-A	OR	DR	TOT	PF	FD	IP	AS	10	31	BS	BA	+/-
5	Aljaz Kunc	Т	22:37	3-4	0-1	3-3	3	4	7	0	3	9	2	1	1	1	0	17
21	Osun Osunniyi	С	18:11	4-6	0-0	2-2	1	1	2	3	1	10	2	2	1	2	0	7
2	Caleb Grill	G	31:34	3-11	1-6	2-2	0	7	7	0	2	9	2	3	2	0	1	40
3	Tamin Lipsey	G	17:21	0-1	0-0	0-0	1	1	2	4	1	0	5	0	2	0	0	23
13	Jaren Holmes	G	24:14	8-16	1-3	6-9	4	0	4	2	8	23	2	4	3	0	1	22
4	Demarion Watson		14:31	3-5	0-2	1-2	1	1	2	1	1	7	1	1	0	0	0	26
12	Robert Jones		16:56	2-4	0-0	2-2	1	1	2	2	1	6	1	3	2	1	0	27
22	Gabe Kalscheur		31:32	5-10	4-7	2-3	0	1	1	2	5	16	2	0	1	0	0	42
24	Hason Ward		12:35	3-4	0-0	0-0	2	5	7	1	0	6	1	0	3	0	0	25
1	Eli King		06:45	1-1	0-0	0-0	0	1	1	3	0	2	2	0	0	0	0	12
23	Conrad Hawley		03:44	0-0	0-0	0-0	0	2	2	0	2	0	0	0	0	0	0	4
Tear	n						2	2	4			0		0				
Tota	ls			32-62	6-19	18-23	15	26	41	18	24	88	20	14	15	4	2	49
													Te	chni	ical	Foul	s::N(ONE

	FT%	14-17	82.4%
)	2 nd FG%	18-31	58.1%
3	3PT%	3-9	33.3%
2	FT%	4-6	66.7%
6	GM FG%	32-62	51.6%
7	3PT%	6-19	31.6%
2	FT%	18-23	78.3%
5	Dead	Ball Rebo	ounds: 1 C

Shooting By Period 1st FG% 14-31 45.2% 3PT% 3-10 30.0%

_	State - 80			cord: 2-	3P	FT	Re	hou	nds	Fο	uls					Rio	cks	
NO.	Name		Min	M-A	M-A	M-A	OR	DR			FD	TP	AS	то	ST	BS	BA	+/-
5	Aljaz Kunc	F	23:03	6-9	2-4	3-3	5	5	10	0	4	17	4	1	2	0	0	43
21	Osun Osunniyi	С	16:36	7-12	1-1	1-2	2	2	4	3	1	16	2	0	0	0	0	29
2	Caleb Grill	G	28:13	1-6	1-6	1-2	0	4	4	2	1	4	1	1	0	0	0	38
3	Tamin Lipsey	G	24:29	4-6	0-0	2-2	0	4	4	2	3	10	3	2	2	0	0	23
13	Jaren Holmes	G	29:39	5-13	1-4	2-2	1	6	7	3	3	13	3	2	0	0	1	21
4	Demarion Watson		11:56	0-2	0-0	1-2	3	1	4	0	1	1	0	0	0	0	0	-2
12	Robert Jones		17:24	3-3	0-0	0-0	1	1	2	3	0	6	0	1	1	1	0	-2
22	Gabe Kalscheur		29:23	3-10	1-5	0-0	0	1	1	3	0	7	1	2	2	0	0	24
24	Hason Ward		14:16	3-5	0-0	0-0	4	3	7	2	2	6	1	2	2	0	0	9
1	Eli King		03:15	0-0	0-0	0-0	0	0	0	0	0	0	0	0	0	0	0	3
23	Conrad Hawley		01:46	0-2	0-0	0-0	1	0	1	0	0	0	0	0	0	0	0	-1
Tear	n						0	0	0			0		0				
Tota	ls			32-68	6-20	10-13	17	27	44	18	15	80	15	11	9	1	1	37

Shooti	ng By Pe	eriod
1st FG%	14-35	40.0%
3PT%	3-11	27.3%
FT%	8-11	72.7%
2 nd FG%	18-33	54.5%
3PT%	3-9	33.3%
FT%	2-2	100%
GM FG%	32-68	47.1%
3PT%	6-20	30.0%
FT%	10-13	76.9%

19	18-23	26	41	18	24	88	20	14	15	4	2	L	
								Te	chni	ical	Fouls:	:N	
ints	s from		IUP	IS	U	Pe	riod	bv F	erio	d Sc	coring	1	
rno	vers		10	3	1	Г	Ť	1st	2n		TOT	i	
int			16	50)	IU			17	. †		i	
cor	nd Chan	ce	4	11	1	IU	יאו	22	17		39		
st E	Breaks		0	7		IS		45	43		88	1	
nch	1		17	3	7	13	Ü	45	4	١.	00		

A D:00)	ISU 40 (2 nd 1:17)	Poi	nts from	NCA	ISU
00:0	40 (9nd 4.47)				
	40 (2 1.17)	Tur	novers	9	23
:14)	17(2 nd 1:17)	Pai	nt	10	46
	0	Sec	cond Chance	6	20
	1	Fas	t Breaks	5	6
10	39:25	Bei	nch	15	20
		0	0 Sec 1 Fas	0 Second Chance 1 Fast Breaks	0 Second Chance 6 1 Fast Breaks 5

ISU

Biggest lead
Best Scoring R
Lead Changes
Times Tied

Time with Lead

| Points from | NCA | ISU | Period by Period Scoring | Turnovers | 9 | 23 | 1st | 2nd | TOT | NCA 16 27 43 ISU 39 41 80

11-43 5-24 16-21 5 20 25 15 18 43 6 19 8 1

Biggest lead

Lead Changes Times Tied

3 (1st 18:21) 49 (2nd 0:42) Best Scoring Run 6(2nd 17:45) 21(2nd 5:02)

Time with Lead 01:37 36:26 Bench

Official Basketball Box Score - Final Milwaukee at Iowa State 20/22 James H. Hilton Coliseum, Ames, Iowa

Game Time: 5:01 PM Game Duration: 1:59

Officials: Gary Maxwell, Chance Moore, Chris Pacsi

Shootii	ng By Pe	eriod
1 st FG%	8-22	36.4%
3PT%	3-9	33.3%
FT%	7-9	77.8%
2 nd FG%	9-21	42.9%
3PT%	4-11	36.4%
FT%	5-9	55.6%
GM FG%	17-43	39.5%
3PT%	7-20	35.0%
FT%	12-18	66.7%
Dead	Ball Rebo	unds: 3, 0
	1st FG% 3PT% FT% 2nd FG% 3PT% FT% GM FG% 3PT% FT%	3PT% 3-9 FT% 7-9 2nd FG% 9-21 3PT% 4-11 FT% 5-9 GM FG% 17-43 3PT% 7-20

NCAA
Iowa St 81
NO Name

Official Basketball Box Score - Final lowa St. at Villanova 11/24/22 Moda Center, Portland 2022-23 Men's Basketball

Game Time: 12:30 PM Game Duration: 2:19

Officials: Gerry Pollard, Bart Lenox, Mike Paulu

Milwa	ukee - 53																	
			F	G	3P	FT	Re	bou	nds	Fo	uls	TP	40	то	СТ	Blo	cks	+/-
NO.	Name	Mi	1 M-	·A	M-A	M-A	OR	DR	тот	PF	FD	IP	AS	10	51	BS	ВА	+/-
20	Vincent Miszkiewicz	F 15:0	4 2-	Ġ	0-1	0-0	1	2	3	1	0	4	1	1	1	0	0	-11
23	Ahmad Rand	F 11:2	6 0-	5	0-1	1-2	2	2	4	2	2	1	0	1	0	1	2	-19
2	Elijah Jamison	3 15:0	6 0-	1	0-0	1-2	1	1	2	5	1	1	1	4	0	0	0	-10
10	BJ Freeman	3 23:4	1 3-	7	1-3	4-5	1	1	2	0	3	11	1	6	0	0	2	-23
12	Kentrell Pullian	3 15:5	0 0-	2	0-1	0-0	0	0	0	2	0	0	0	2	2	1	1	-22
11	Vin Baker Jr.	08:1	3 0-	2	0-1	0-0	0	0	0	0	0	0	1	2	0	0	1	-3
24	Jalen Johnson	21:5	8 2-	5	0-1	4-5	1	2	3	1	5	8	1	0	0	0	0	4
25	Justin Thomas	24:4	4 1-	3	0-0	0-2	0	8	8	0	1	2	0	3	1	0	0	-5
5	Angelo Stuart	11:4	1 1-	4	1-4	0-0	0	0	0	0	0	3	0	2	0	0	0	-3
1	Markeith Browning II	23:3	6 4-	6	1-3	0-0	0	7	7	3	4	9	2	4	0	0	0	4
33	Moses Bol	06:3	6 0-	0	0-0	0-0	0	1	1	0	0	0	0	0	0	1	0	0
3	Zach Howell	14:0	3 2-	3	2-3	2-2	0	0	0	2	1	8	1	0	4	0	0	8
35	Keon Edwards	08:0	2 2-	2	2-2	0-0	0	1	1	0	0	6	0	0	0	0	0	5
Tear	Team								4			0		2				
Tota	otals				7-20	12-18	8	27	35	16	17	53	8	27	8	3	6	-15

•	8	27	35	16	17	53	8	27	8	3	6	-15
	Te	chn	ical F	oul	e-Fi	reem	an 1	st ₁₅ -	44P	ullian	2nd.	15-53

owa.	State - 68		не	cord: 3-			_			_		_	_	_	_	_		_
				FG	3P	FT	Re	bou	nds	Fo	uls	TP	AS	то	ст	Blo	cks	+/
NO.	Name		Min	M-A	M-A	M-A	OR	DR	TOT	PF	FD	11	АЗ	10	31	BS	BA	+/
5	Aljaz Kunc	F	31:57	4-10	2-8	0-0	1	3	4	2	1	10	0	3	3	3	0	7
21	Osun Osunniyi	С	21:06	3-5	0-1	2-2	2	2	4	3	2	8	2	0	0	1	1	2
2	Caleb Grill	G	26:52	4-11	1-8	2-2	1	0	1	4	2	11	0	3	1	0	0	9
3	Tamin Lipsey	G	34:59	1-6	0-3	2-3	1	3	4	1	4	4	4	2	2	0	0	2
13	Jaren Holmes	G	35:37	7-17	3-6	2-4	0	3	3	2	3	19	5	2	2	0	2	15
4	Demarion Watson		21:01	1-3	0-0	0-0	3	5	8	2	0	2	0	1	1	1	0	13
12	Robert Jones		11:59	5-10	0-0	0-1	3	1	4	3	2	10	0	0	0	0	0	5
22	Gabe Kalscheur		05:55	0-3	0-2	1-1	0	0	0	0	0	1	1	0	0	0	0	4
24	Hason Ward		10:34	1-2	0-0	1-2	3	2	5	0	1	3	0	1	2	1	0	14
Tear	n				•		3	2	5			0		2				
Tota	ls			26-67	6-28	10-15	17	21	38	17	15	68	12	14	11	6	3	15

Shooti	ng By Pe	riod
1st FG%	14-30	46.7%
3PT%	6-14	42.9%
FT%	3-3	100%
2 nd FG%	12-37	32.4%
3PT%	0-14	0.0%
FT%	7-12	58.3%
GM FG%	26-67	38.8%
3PT%	6-28	21.4%
FT%	10-15	66.7%

1 /0	10-13	00.77
Dead	Ball Rebo	ounds: 2,

	MKE	ISU
Biggest lead	0 (1st 20:00)	24 (2 nd 13:53)
Best Scoring Run	11(2 nd 4:07)	9(2 nd 14:11)
Lead Changes		0
Times Tied		0
Time with Lead	00:00	39:43
0 N-1 E	MICE NO Louis on	(0.40.0) 4

oints from	MKE	ISU	Period by Period Scoring										
urnovers	8	27		1st	2nd	TOT							
aint	18	36			07								
Second Chance	5	19	MKE	26	27	53							
ast Breaks	5	5	ISU	37	31	68							
Bench	36	16	150	3/	31	68							

Iowa	St 81		Re	cord: 4-	0																
				FG	3P	FT	Re	bou	nds	Fo	uls	Ŧ	40	то	СТ	Blo	cks	+/-	Shooti	ing By Pe	eriod
NO.	Name		Min	M-A	M-A	M-A	OR	DR	тот	PF	FD	IP	AS	10	31	BS	BA	+/-	1 st FG%	14-32	43.8%
5	Aljaz Kunc	F	35:18	2-6	2-5	0-0	0	6	6	1	2	6	2	1	2	0	0	8	3PT%	3-12	25.0%
21	Osun Osunniyi	С	20:43	8-10	0-1	1-1	3	2	5	4	3	17	3	3	1	2	0	17	FT%	3-4	75%
2	Caleb Grill	G	38:13	1-5	1-4	2-2	1	1	2	2	3	5	2	1	2	0	0	18	2 nd FG%	13-30	43.3%
3	Tamin Lipsey	G	16:17	0-0	0-0	4-4	1	2	3	1	3	4	3	4	2	0	0	7	3PT%	3-14	21.4%
13	Jaren Holmes	G	37:30	5-15	0-2	2-3	0	5	5	4	3	12	9	4	3	0	0	-2	FT%	4-5	809
4	Demarion Watson		08:34	0-1	0-1	0-0	2	1	3	1	2	0	0	0	0	0	0	-19	:OTFG%	3-4	75.09
12	Robert Jones		20:12	4-7	0-0	2-3	3	2	5	3	2	10	0	2	1	1	0	-3	3PT%	2-2	100.09
22	Gabe Kalscheur		35:21	8-19	5-15	2-2	0	4	4	5	1	23	3	0	0	0	0	-1	FT%	6-6	1009
24	Hason Ward		12:52	2-3	0-0	0-0	1	1	2	2	0	4	0	1	1	0	0	-15	GM FG%	30-66	45.5%
Tea	m						1	1	2			0		0					3PT%	8-28	28.69
Tota	nls			30-66	8-28	13-15	12	25	37	23	19	81	22	16	12	3	0	2	FT%	13-15	86.7%
						_	-	Tech	nics	al Fo	ule	Kunc	ond-	13:58	Dead	Ball Rebo	ounds: 0,				

														u.o		-	.0.00			
Villar	nova - 79	Re	cord: 2	-3																
			FG	3P	FT	Re	bou	nds	Fo	uls	TD	AS	τ0	СТ	Blo	cks	+/-	Shoot	ing By Pe	eriod
NO.	Name	Min	M-A	M-A	M-A	OR	DR	тот	PF	FD	IP	AS	10	31	BS	BA	+/-	1 st FG%	10-21	47.6%
34	Brandon Slater F	40:29	3-10	2-6	6-7	2	5	7	3	5	14	4	4	3	0	1	0	3PT%	7-15	46.7%
43	Eric Dixon F	38:46	8-16	4-9	1-2	4	6	10	2	2	21	0	3	2	0	1	-2	FT%	7-8	87.5%
4	Chris Arcidiacono G	38:48	2-8	2-7	0-0	0	3	3	3	4	6	5	2	0	0	0	-10	2 nd FG%	9-27	33.3%
14	Caleb Daniels G	41:43	6-12	3-7	10-12	0	7	7	2	8	25	7	2	1	0	1	5	3PT%	5-19	26.3%
15	Jordan Longino G	34:32	2-6	1-4	2-2	1	1	2	3	1	7	0	3	0	0	0	-11	FT%	10-13	76.9%
10	Angelo Brizzi	15:43	1-1	0-0	1-2	0	3	3	2	3	3	1	4	2	0	0	-3	:OTFG%	4-9	44.4%
2	Mark Armstrong	06:49	0-2	0-2	0-0	1	0	1	2	0	0	0	0	0	0	0	8	3PT%	1-2	50.0%
3	Trey Patterson	06:01	0-1	0-0	0-0	0	0	0	1	0	0	0	0	0	0	0	2	FT%	3-4	75%
1	Brendan Hausen	02:09	1-1	1-1	0-0	0	0	0	1	0	3	0	0	0	0	0	1	GM FG%	23-57	40.4%
Tea	m	•	•	•	•	2	1	3			0		0		•			3PT%	13-36	36.1%
Tota	ıls		23-57	13-36	20-25	10	26	36	19	23	79	17	18	8	0	3	-2	FT%	20-25	80.0%
			•	•	•	_			_			Te	chn	ical	Fou	le:·N	ONE	Dead	Ball Rebo	ounds: 3, 0

	ISU	VIL									
	100	VIL	Points from	ISU	VIL	Davi		D	-10	corina	
iggest lead	16 (2 nd 15:11)	0 (481 40-44)				Peri					
.55	10 (2 15.11)	0 (1 13.44)	Turnovers	23	12		1st	2nd	OT1	TOT	
est Scoring Run	10(1st 11:13)	11(1st 15:12)	Paint	40	16						
ead Changes	4		Second Chance	10	14	ISU	34	33	14	81	
imes Tied	4		Fast Breaks	4	0	VIL	34	33	12	79	
ime with Lead	35:34	06:36	Bench	37	6	VIL	34	33	12	79	



Official Basketball Box Score - Final North Carolina at Iowa St. 11/25/22 Veterans Memorial Colseum, Portland 2022-23 Men's Basketball

NCAA

Official Basketball Box Score - Final lowa St. at UConn 11/27/22 Moda Center, Portland 2022-23 Men's Basketball

Officials: Keith Kimble	, Lee	Cassel,	DG	Nels

North	Carolina - 65		Re	cord: 5-	1														
				FG	3P	FT	Re	bou	ınds	Fo	uls	ΤP	AS	Τ0	СТ	Blo	cks		
NO.	Name		Min	M-A	M-A	M-A	OR	DR	TOT	PF	FD	IP	AS	10	31	BS	BA	+/-	ı
5	Armando Bacot	F	37:10	5-6	0-0	3-5	3	6	9	4	7	13	2	5	1	2	0	-2	
32	Pete Nance	F	31:42	3-6	1-3	2-4	1	7	8	3	3	9	3	2	1	0	0	-10	ı
1	Leaky Black	G	31:00	2-4	0-0	2-2	3	2	5	2	1	6	2	1	1	0	0	-11	
2	Caleb Love	G	36:19	4-14	1-7	3-4	0	0	0	2	3	12	3	3	1	0	2	-2	H
4	RJ Davis	G	31:56	5-14	1-7	4-4	1	2	3	3	4	15	1	2	1	0	0	-11	ı
0	Seth Trimble		12:33	0-1	0-0	2-2	0	1	1	1	3	2	0	1	0	0	0	4	
14	Puff Johnson		12:10	2-4	0-1	2-4	2	3	5	2	2	6	1	0	2	0	0	1	ı
11	D'Marco Dunn		07:10	1-1	0-0	0-0	0	0	0	2	0	2	0	0	0	0	0	6	ı
Tear	n			•			2	3	5			0		0					ľ
Tota	ls			22-50	3-18	18-25	12	24	36	19	23	65	12	14	7	2	2	-5	l

Shooting By Period										
1 st FG%	14-28	50.0%								
3PT%	2-10	20.0%								
FT%	4-5	80%								
2 nd FG%	8-22	36.4%								
3PT%	1-8	12.5%								
FT%	14-20	70%								
GM FG%	22-50	44.0%								
3PT%	3-18	16.7%								
FT%	18-25	72.0%								

owa	St 53		Re	cord: 5-	1													
				FG	3P	FT	Re	bou	ınds	Fo	uls	TP	۸.	то	ет	Blo	cks	+/-
NO.	Name		Min	M-A	M-A	M-A	OR	DR	TOT	PF	FD	11-	AS	10	31	BS	BA	+/-
5	Aljaz Kunc	T	24:31	1-1	1-1	0-1	0	5	5	3	2	3	1	1	0	0	0	-6
21	Osun Osunniyi	С	26:51	5-7	1-1	3-3	3	0	3	0	3	14	0	1	1	0	0	-9
2	Caleb Grill	G	27:42	0-5	0-3	1-2	0	2	2	3	1	1	1	1	2	0	0	-17
3	Tamin Lipsey	G	29:02	6-9	0-0	0-0	1	1	2	4	3	12	3	1	2	0	0	-13
13	Jaren Holmes	G	28:24	4-12	1-3	2-4	0	1	1	4	3	11	2	3	1	0	2	-18
4	Demarion Watson		07:05	1-3	0-1	0-0	1	0	1	0	0	2	1	0	1	0	0	-1
12	Robert Jones		12:01	0-2	0-0	0-0	0	1	1	3	0	0	0	0	1	0	0	-7
22	Gabe Kalscheur		32:23	3-13	0-4	0-0	1	1	2	2	2	6	1	2	4	0	0	-11
24	Hason Ward		12:01	2-2	0-0	0-0	1	1	2	2	0	4	0	1	1	0	0	-8
Tear	n						0	0	0			0		2				
Tota	ls			22-54	3-13	6-10	7	12	19	21	14	53	9	12	13	0	2	-18
										•			Т	echi	nical	Fou	ls::N	ION

Shooting By Period											
1 st FG%	12-28	42.9%									
3PT%	1-3	33.3%									
FT%	3-3	100%									
2 nd FG%	10-26	38.5%									
3PT%	2-10	20.0%									
FT%	3-7	42.9%									
GM FG%	22-54	40.7%									
3PT%	3-13	23.1%									
FT%	6-10	60.0%									
Dead Ball Rebounds: 2, 0											

	recillical rouisv
Pagard: E.O	

owa	St 70		Re	cord: 5-	0													
				FG	3P	FT	Re	bou	ınds	Fo	uls	TP	AS	то.	СТ	Blo	cks	
NO.	Name		Min	M-A	M-A	M-A	OR	DR	TOT	PF	FD	IP	AS	10	31	BS	BA	+/-
5	Aljaz Kunc	F	33:19	0-3	0-2	0-0	2	4	6	3	3	0	1	0	0	0	0	16
21	Osun Osunniyi	C	15:01	0-1	0-0	2-2	1	3	4	3	2	2	2	2	0	0	0	3
2	Caleb Grill	G	38:15	11-15	7-11	2-2	0	2	2	2	3	31	1	0	0	1	0	10
3	Tamin Lipsey	G	27:27	1-3	0-0	0-0	1	0	1	2	3	2	6	2	1	0	0	-2
13	Jaren Holmes	G	28:55	8-17	2-4	4-6	0	4	4	4	4	22	3	2	2	0	0	3
12	Robert Jones		19:40	5-11	0-0	0-1	1	1	2	4	1	10	3	1	0	1	2	9
4	Demarion Watson		01:45	0-0	0-0	0-0	0	0	0	0	0	0	0	1	0	0	0	-5
22	Gabe Kalscheur		23:38	0-5	0-3	3-4	1	1	2	4	3	3	1	2	3	0	0	9
24	Hason Ward		12:00	0-2	0-0	0-0	2	2	4	1	0	0	0	0	2	0	0	-18
Tear	n						2	2	4			0		0				
Tota	ıls			25-57	9-20	11-15	10	19	29	23	19	70	17	10	8	2	2	5
													T	echr	ical	Fou	ls::N	ON

Shootii	ng By Pe	riod
1 st FG%	12-30	40.0%
3PT%	6-13	46.2%
FT%	2-2	100%
2 nd FG%	13-27	48.1%
3PT%	3-7	42.9%
FT%	9-13	69.2%
GM FG%	25-57	43.9%
3PT%	9-20	45.0%
FT%	11-15	73.3%
Dead	Ball Rebo	unds: 2, 0

			FG	3P	FT	Re	bου	ınds	Fo	uls	TP	тр	AS	то	ст	Blo	cks	+/-
NO.	Name	Min	M-A	M-A	M-A	OR	DR	TOT	PF	FD	11	AS	10	31	BS	BA	+/-	
11	Alex Karaban F	37:50	4-10	2-6	0-0	3	1	4	1	1	10	1	2	0	0	0	14	
21	Adama Sanogo F	21:32	1-5	0-1	2-2	3	3	6	4	3	4	3	0	1	0	0	5	
2	Tristen Newton G	26:40	3-6	2-4	5-6	3	1	4	2	5	13	3	8	0	0	0	15	
4	Nahiem Alleyne G	17:49	1-3	0-1	0-0	0	3	3	1	1	2	2	3	1	0	0	0	
24	Jordan Hawkins G	05:33	1-4	0-3	0-0	0	0	0	4	0	2	0	1	1	0	0	-3	
44	Andre Jackson Jr.	32:32	3-8	1-3	3-4	3	10	13	0	2	10	5	1	2	1	0	17	
3	Joey Calcaterra	24:25	2-5	1-4	3-3	1	2	3	0	3	8	1	0	0	1	0	23	
5	Hassan Diarra	15:11	2-6	1-4	2-3	1	1	2	1	2	7	1	1	0	0	0	6	
32	Donovan Clingan	18:28	5-6	0-0	5-7	4	6	10	2	4	15	0	1	0	0	0	13	
Tear	n					3	0	3			0		2					
Tota	ls		22-53	7-26	20-25	21	27	48	15	21	71	16	19	5	2	0	18	
										Tec	hnic	al Fo	ouls:	Haw	kins	2 nd 1	19:43	

Shooti	ng By Pe	eriod
1 st FG%	10-29	34.5%
3PT%	3-15	20.0%
FT%	15-20	75%
2 nd FG%	12-24	50.0%
3PT%	4-11	36.4%
FT%	5-5	100%
GM FG%	22-53	41.5%
3PT%	7-26	26.9%
FT%	20-25	80.0%
Dead	Ball Rebo	unds: 3, 0

chnical	Foul	s::

	UNC	IOW	Poir
Biggest lead	9 (1 st 10:19)	7 (2 nd 0:08)	Turi
Best Scoring Run	10(2 nd 6:23)	10(2 nd 0:23)	Pair
Lead Changes		4	Sec
Times Tied		3	Fas
Time with Lead	25:19	07:56	Ben

oints from	UNC	IOW	Period by Period Scoring											
urnovers	6	21		1st	2nd	TOT								
aint	28	26	UNC	34	31	65								
econd Chance	14	6	UNC	34	31	65								
ast Breaks	18	14	IOW	32	38	70								
ench	10	13	IOW	32	30	70								

	ISU	nco	
Biggest lead	4 (1 st 15:21)	18 (2 nd 1:12)	
Best Scoring Run	7(2 nd 10:33)	8(1 st 12:56)	
Lead Changes		1	
Times Tied		1	
Time with Lead	04:52	33:57	

nts from	ISU	UCO	Period by Period Scoring												
novers	17	8		1st	1st 2nd										
nt	30	28	1011		0.5										
ond Chance	11	20	ISU	28	25	53									
t Breaks	4	12	uco	38	33	71									
nch	12	40	UCU	30	33	/1									

Official Basketball Box Score - Final North Dakota at #23 Iowa State 11/30/22 James H. Hilton Colseum, Ames, Iowa 2022-23 Men's Basketball

Official Basketball Box Score - Final St. John's (NY) at #23 lowa State 12/04/22 James H. Hiton Colseum, Ames, Iowa 2022-23 Men's Basketball

			FG	35	г.	neboulius		FU	uis	TD	AS	TO	CT	DIU	CNS	+/-	
NO.	Name	Min	M-A	M-A	M-A	OR	DR	TOT	PF	FD	IP	AS	10	31	BS	ВА	+/-
10	Tsotne Tsartsidze F	18:02	2-7	1-5	0-0	1	1	2	3	2	5	0	2	0	0	0	-11
20	B.J. Omot F	21:14	2-6	0-2	0-0	0	0	0	1	0	4	1	1	0	0	0	-6
21	A'Jahni Levias F	27:42	3-6	2-4	0-0	1	3	4	2	2	8	2	2	2	0	0	-17
2	Matt Norman G	31:33	3-7	3-6	0-0	1	6	7	2	1	9	3	3	0	0	0	-12
4	Jalun Trent G	19:00	0-1	0-0	0-0	0	1	1	2	1	0	2	4	1	0	0	-1
0	Caleb Nero	19:42	0-4	0-2	2-2	1	1	2	1	1	2	0	2	0	0	1	-18
15	Brady Danielson	24:15	1-4	0-3	0-0	2	1	3	1	1	2	1	0	1	0	0	-15
12	Brian Mathews	12:25	1-1	0-0	0-0	2	4	6	1	1	2	1	1	0	1	0	-2
52	Treysen Eaglestaff	09:41	2-6	1-2	0-0	0	1	1	0	0	5	0	2	0	0	0	-7
35	Mitchell Sueker	09:33	3-6	0-2	1-1	0	3	3	1	1	7	0	0	0	0	0	-6
1	Elijah Brooks	05:35	0-0	0-0	0-0	0	0	0	0	0	0	0	1	1	0	0	0
3	Reid Grant	01:18	0-0	0-0	0-0	0	0	0	0	0	0	0	0	0	0	0	0
Tear	n				•	0	0	0			0		2				
Tota	ls		17-48	7-26	3-3	8	21	29	14	10	44	10	20	5	1	1	-19
												1	echi	nical	Fou	le··N	IONE

Sh	ootin	g By Pe	eriod
1 st FC	1%	10-24	41.7%
3P	T%	3-11	27.3%
FT	%	1-1	100%
2 nd FG	ì%	7-24	29.2%
3P	T%	4-15	26.7%
FT	%	2-2	100%
GM FC	1%	17-48	35.4%
3P	T%	7-26	26.9%
l FT	%	3-3	100.0%

,		NO.	Name
,		11	Joel Soriano
,		23	David Jones
,		0	Posh Alexan
,		3	Andre Curbe
,		10	Montez Math
,		24	Rafael Pinzo
,		22	Esahia Nyiw
,		2	AJ Storr
1		Tear	n
		Tota	ıls

NC44

															-								
(NY) - 60		Re	cord: 8-	1																			
			FG	3P	FT	Re	bou	ınds	Fo	uls	ΤP	40	то	ет	Blocks		Blocks		+/-		Shootin	ng By Pe	riod
ne		Min	M-A	M-A	M-A	OR	DR	TOT	PF	FD	11	AS	10	31	BS	BA	+/-	1 st	FG%	6-23	26.1%		
l Soriano	F	28:06	2-6	0-0	3-4	3	9	12	4	2	7	0	2	0	0	0	-14		3PT%	2-8	25.0%		
rid Jones	F	24:27	1-5	0-4	5-5	2	2	4	0	4	7	0	3	0	0	0	-18		FT%	8-11	72.7%		
h Alexander	G	34:57	5-11	0-1	4-5	2	0	2	4	3	14	2	8	3	0	1	-12	2 ^{no}	FG%	13-30	43.3%		
ire Curbelo	G	25:56	3-9	0-1	0-0	1	3	4	5	2	6	2	4	2	0	0	-9		3PT%	1-8	12.5%		
ntez Mathis	G	33:52	3-6	1-3	6-8	0	4	4	2	6	13	0	2	0	1	0	-5		FT%	11-14	78.6%		
ael Pinzon		22:00	5-13	2-5	1-1	2	1	3	0	2	13	1	0	0	0	0	-5	GN	IFG%	19-53	35.8%		
hia Nyiwe		15:44	0-1	0-1	0-2	0	3	3	2	1	0	1	1	1	1	0	-4		3PT%	3-16	18.8%		
Storr		14:58	0-2	0-1	0-0	0	2	2	3	0	0	0	0	0	0	0	12		FT%	19-25	76.0%		
						1	2	3			0		0		•				Dead I	Ball Rebo	unds: 3, 0		
			19-53	3-16	19-25	11	26	37	21	20	60	6	20	6	2	1	-11						
				Tec	hnical	Fo	ıls:(Curbe	elo 1	st11	:310	oach	1 1 st 4	:385	Soria	no 1º	³¹ 3:16						

5	1	1	-19	
	1			

10	2	,		- '	-	
Т	echr	nical	Fou	ıls::N	ONE	

lotais		17-48	7-26	3-3	8	21 29	14	10	44	10	20	n.	-1	-1
·										Т	echr	iical	Fou	ls::N
#23 Iowa State - 63	Re	ord: 6-1												
		FG	3P	FT	Re	ebound	Fo	ouls	ТР	ΔS	τo	ST	Blo	cks

			FG	3P	FT	Re	Rebounds		Fo	uls	TP	۸.	то	ет	Blo	cks	+/-
NO.	Name	Min	M-A	M-A	M-A	OR	DR	TOT	PF	FD	11	AS	10	31	BS	BA	+/-
5	Aljaz Kunc F	24:07	1-4	1-3	3-4	2	3	5	2	2	6	6	1	2	0	0	18
21	Osun Osunniyi C	08:24	2-8	0-0	1-2	3	2	5	0	1	5	0	0	0	0	1	0
2	Caleb Grill G	34:22	6-9	4-5	0-0	1	4	5	0	1	16	1	3	3	0	0	19
3	Tamin Lipsey G	32:14	5-7	1-1	0-0	1	2	3	0	1	11	4	1	4	0	0	21
13	Jaren Holmes G	24:43	1-8	0-1	2-4	0	2	2	4	2	4	1	2	0	0	0	13
4	Demarion Watson	21:28	1-3	1-3	0-0	4	6	10	1	0	3	0	1	1	1	0	12
12	Robert Jones	18:47	5-9	0-0	0-4	3	2	5	2	5	10	0	1	1	0	0	0
22	Gabe Kalscheur	25:24	2-7	0-3	2-2	0	2	2	0	2	6	1	2	1	0	0	10
24	Hason Ward	07:55	1-2	0-0	0-0	1	0	1	1	0	2	1	0	0	0	0	2
1	Eli King	01:18	0-0	0-0	0-0	0	0	0	0	0	0	0	1	0	0	0	0
23	Conrad Hawley	01:18	0-0	0-0	0-0	0	0	0	0	0	0	0	0	0	0	0	0
Tear	[eam					0	0	0			0		0				
Tota	le		24-57	7-16	8-16	15	23	38	10	14	63	14	12	12	1	1	19

	Shooti	ng By Pe	eriod
1 st	FG%	11-34	32.4%
	3PT%	2-7	28.6%
	FT%	2-6	33.3%
2 nd	FG%	13-23	56.5%
	3РТ%	5-9	55.6%
	FT%	6-10	60%
GM	FG%	24-57	42.1%
	3РТ%	7-16	43.8%
	FT%	8-16	50.0%
	Dead	Ball Rebo	unds: 4, 0

#23	Iowa State - 71		Re	cord: 7-	1													
				FG 3P FT Rebounds Fouls TP AS TO		Rebounds		Rebounds Fouls		Rebounds Fouls		ет	ST Block		.,			
NO). Name		Min	M-A	M-A	M-A	OR	DR	TOT	PF	FD	11-	AS	10	31	BS	BA	+/-
5	Aljaz Kunc	F	32:26	3-6	1-4	5-8	1	7	8	1	5	12	3	2	1	0	0	13
21	Osun Osunniyi	С	17:16	3-12	0-1	2-2	2	1	3	1	2	8	2	2	1	0	1	2

NO.	Name		Min	M-A	M-A	M-A	OR	DR	тот	PF	FD		-	_	-	BS	BA	
5	Aljaz Kunc	F	32:26	3-6	1-4	5-8	1	7	8	1	5	12	3	2	1	0	0	13
21	Osun Osunniyi	С	17:16	3-12	0-1	2-2	2	1	3	1	2	8	2	2	1	0	1	2
2	Caleb Grill	G	33:33	2-6	1-3	2-2	1	9	10	3	1	7	2	0	5	0	0	14
3	Tamin Lipsey	G	24:01	3-4	0-0	1-2	0	1	1	3	2	7	2	0	1	0	0	8
13	Jaren Holmes	G	31:42	4-12	2-2	4-6	2	1	3	2	4	14	2	1	0	0	0	5
4	Demarion Watson		15:02	2-5	0-1	1-2	1	2	3	3	1	5	0	1	1	1	1	0
12	Robert Jones		20:29	4-6	0-0	3-6	1	3	4	5	3	11	3	2	2	0	0	13
22	Gabe Kalscheur		23:26	2-4	1-2	0-0	1	0	1	4	0	5	3	4	2	0	0	4
24	Hason Ward		02:05	1-1	0-0	0-0	0	0	0	0	0	2	0	0	0	0	0	-4
Tear	n					•	1	2	3			0		0				
Tota	ls			24-56	5-13	18-28	10	26	36	22	18	71	17	12	13	1	2	11
							To	echi	nical	Fou	ls:L	ipse	v 1 st	11:31	1Kals	sche	ur 1 st	3:16

Shooti	ng By Pe	eriod
1 st FG%	12-27	44.4%
3PT%	3-7	42.9%
FT%	6-8	75%
2 nd FG%	12-29	41.4%
3PT%	2-6	33.3%
FT%	12-20	60%
GM FG%	24-56	42.9%
3PT%	5-13	38.5%
FT%	18-28	64.3%
Dead	Ball Rebo	unds: 6, 0

Technical Fouls::NONE

	UND	ISU		
			Points from	UNI
Biggest lead	2 (1st 16:18)	20 (2 nd 3:29)	Turnovers	9
Best Scoring Run	7(1 st 9:16)	11(2 nd 14:13)	Paint	16
Lead Changes		8	Second Chance	5
Times Tied		6	Fast Breaks	0
Time with Lead	04:37	30:24	Bench	18

UND	ISU	Period	Period by Period Scoring										
9	26		1st	2nd	TOT								
16	32	LINID	0.4	00	44								
5	18	UND	24	20	44								
0	6	ICII	00	07	63								
18	21	150	20	3/	63								
	9 16 5 0	16 32 5 18 0 6	9 26 16 32 5 18 0 6	9 26 1st UND 24 0 6 USU 26	9 26 16 32 5 18 0 6 UND 24 20								

	SJU	ISU							
L			Points from	SJU	ISU	Period	bv P	eriod S	Scorin
	,	17 (1st 8:31)	Turnovers	9	16		1st	2nd	TOT
Best Scoring Run	7(1 st 5:08)	10(1st 10:47)	Paint	28	34				
Lead Changes		0	Second Chance	15	8	SJU	22	38	60
Times Tied		0	Fast Breaks	4	4	ISU	33	38	74
Time with Lead	00:00	38:49	Bench	13	23	150	33	30	/1

Game Notes:Fouled Out: SJU #3 Curbelo (5:18); ISU #12 Jones (2:15) ◆



Official Basketball Box Score - Final **Iowa St. at Iowa**12/08/22 Carver-Hawkeye Arena , Iowa City 2022-23 Men's Basketball

NC44

NO. Name
0 Tyron McMillan
5 Johnathan Massie
15 Zach Scotis
22 Harwin Francois
24 Christian Shumate
1 Trae Engish
12 Dionjahe Thomas
2 Donovan Oday
10 Roberts Berze
3 Rhyjon Blackwell
21 Zach Blackwell

Official Basketball Box Score - Final McNeese at #20 lowa State 2/11/22 James H. Hiton Coliseum, Ames, lo 2/022-23 Men's Basketball

14-38 7-21 5-11 8 21 29 21 14 40 8 30 9 0 2 -37

Game Time: 5:01 PM Game Duration: 2:01 Attendance: 12 886

Shooting By Period

1st FG% 9-19 47.4%
3PT% 4-9 44.4%
FT% 2-4 50%
2nd FG% 5-19 26.3%
3PT% 3-7 42.9%
GM FG% 14-38 36.8%
3PT% 3-7-21 33.3%
FF% 5-11 45.5%
Dead Ball Rebounds: 3,0

Iowa St 56	Record: 7-	į
	FG	Ī

			FG	3P	FT	Re	bou	nds	Fo	uls	ΤP	40	то	ет	Blo	cks	+/-
NO.	Name	Min	M-A	M-A	M-A	OR	DR	TOT	PF	FD	11-	АЗ	10	31	BS	BA	+/-
5	Aljaz Kunc F	27:05	1-4	1-3	2-2	1	2	3	4	2	5	0	1	1	0	0	-18
21	Osun Osunniyi (09:36	2-4	0-0	0-0	1	0	1	4	0	4	1	3	0	0	0	-14
2	Caleb Grill C	30:26	1-6	0-5	0-0	0	4	4	0	1	2	1	1	0	0	0	-15
3	Tamin Lipsey C	32:52	5-8	1-2	0-0	3	2	5	4	1	11	5	2	2	1	0	-15
13	Jaren Holmes C	27:28	3-12	0-3	1-2	0	1	1	2	1	7	2	4	2	0	2	-21
12	Robert Jones	27:10	5-8	0-0	1-2	4	6	10	2	6	11	2	1	0	0	2	-3
22	Gabe Kalscheur	33:02	5-13	1-7	1-1	0	2	2	0	1	12	0	2	3	1	0	-2
4	Demarion Watson	07:06	0-1	0-1	0-0	0	2	2	1	0	0	0	1	0	0	0	-2
24	Hason Ward	05:15	2-3	0-1	0-0	0	1	1	3	0	4	0	0	0	0	0	-5
Tear	n					0	0	0			0		0				
Tota	le		24-59	3-22	5-7	q	20	29	20	12	56	11	15	8	2	4	-19

Shooti	ng By Pe	riod
1 st FG%	10-31	32.3%
3PT%	0-11	0.0%
FT%	0-0	0%
2 nd FG%	14-28	50.0%
3PT%	3-11	27.3%
FT%	5-7	71.4%
GM FG%	24-59	40.7%
3PT%	3-22	13.6%
FT%	5-7	71.4%

3PT%	0-11	0.0%
FT%	0-0	0%
2 nd FG%	14-28	50.0%
3PT%	3-11	27.3%
FT%	5-7	71.4%
GM FG%	24-59	40.7%

lowa	- 75		Re	cord: 7-	2													
				FG	3P	FT	Rebounds Fouls .		TD	۸.	то	ст	Blo	Blocks				
NO.	Name		Min	M-A	M-A	M-A	OR	DR	TOT	PF	FD	11	AS	10	31	BS	BA	+/-
0	Filip Rebraca	F	37:03	9-11	2-2	2-5	5	6	11	2	5	22	4	2	0	3	0	22
22	Patrick McCaffery	F	27:58	5-8	3-5	0-0	0	1	1	1	3	13	1	2	0	0	0	11
1	Ahron Ulis	G	35:46	2-5	2-2	2-2	0	7	7	0	2	8	2	6	2	0	0	18
11	Tony Perkins	G	31:28	3-11	2-4	2-2	0	6	6	4	3	10	3	1	2	1	2	18
30	Connor McCaffery	G	35:42	2-7	2-7	8-8	0	3	3	2	5	14	4	0	2	0	0	18
20	Payton Sandfort		15:53	2-5	1-3	1-2	0	3	3	1	1	6	1	2	0	0	0	9
23	Josh Ogundele		02:57	0-0	0-0	0-0	0	0	0	2	0	0	0	2	0	0	0	-3
5	Dasonte Bowen		02:55	0-0	0-0	0-0	0	1	1	0	1	0	1	2	0	0	0	2
4	Josh Dix		10:18	1-1	0-0	0-0	1	0	1	0	0	2	0	0	0	0	0	0
Tear	n						1	1	2			0		1				
Tota	ils			24-48	12-23	15-19	7	28	35	12	20	75	16	18	6	4	2	19
													Te	chni	cal I	Foul	s::N	ONE

Shooti	ng By Pe	riod
1 st FG%	13-25	52.0%
3PT%	7-14	50.0%
FT%	7-9	77.8%
2 nd FG%	11-23	47.8%
3PT%	5-9	55.6%
FT%	8-10	80%
GM FG%	24-48	50.0%
3PT%	12-23	52.2%
FT%	15-19	78.9%

#20 ld	owa State - 77	Re	cord: 8-	2													
			FG	3P	FT	Re	bοι	ınds	Fo	uls	TP	۸.	то	ет	Blo	cks	+/-
NO.	Name	Min	M-A	M-A	M-A	OR	DR	TOT	PF	FD	ir.	AS	10	31	BS	BA	+/-
5	Aljaz Kunc	34:44	8-12	3-5	2-2	1	7	8	0	2	21	3	2	1	0	0	37
21	Osun Osunniyi (11:21	2-2	0-0	0-0	0	0	0	2	3	4	0	4	1	0	0	14
3	Tamin Lipsey (30:42	2-5	0-1	0-0	0	1	1	2	2	4	8	2	1	0	0	19
13	Jaren Holmes (32:22	6-10	2-3	3-5	2	1	3	1	4	17	3	2	1	0	0	31
22	Gabe Kalscheur (40:00	6-13	3-7	0-0	0	3	3	2	2	15	5	2	3	0	0	37
4	Demarion Watson	15:57	1-2	1-1	0-0	1	2	3	1	1	3	0	1	0	0	0	21
12	Robert Jones	17:59	1-5	0-0	0-3	3	2	5	2	6	2	1	1	2	0	0	7
24	Hason Ward	12:28	3-5	0-0	0-0	1	0	1	4	0	6	1	0	0	2	0	6
1	Eli King	02:53	1-1	1-1	2-2	0	1	1	0	1	5	0	0	0	0	0	9
23	Conrad Hawley	01:34	0-0	0-0	0-0	0	1	1	0	0	0	0	0	0	0	0	4
Tear	n					0	1	1			0		0				
Tota	ils		30-55	10-18	7-12	8	19	27	14	21	77	21	14	9	2	0	37
												T	chn	leni	Foul	eNi	ONE

Shooti	ing By Pe	riod
1st FG%	14-29	48.3%
3PT%	3-7	42.9%
FT%	2-3	66.7%
2 nd FG%	16-26	61.5%
3PT%	7-11	63.6%
FT%	5-9	55.6%
GM FG%	30-55	54.5%
3PT%	10-18	55.6%
FT%	7-12	58.3%

Toohnical	Fouls::NO

	ISU	IOWA	Poi
Biggest lead	0 (1st 20:00)	29 (2 nd 15:36)	Tur
Best Scoring Run	11(2 nd 4:41)	15(1 st 14:36)	Pair
Lead Changes		0	Sec
Times Tied		0	Fas
Time with Lead	00:00	38:49	Ben

				-							
ints from	ISU	IOWA	Period by Period Scoring								
rnovers	14	20			1st	2nd	TOT				
int	38	24		ISU	20	36	56				
cond Chance	10	9		ISU	20	36	56				
st Breaks	8	9		IOWA	40	35	75				
nch	27	8		IOWA	40	33	75				

	MCN	ISU								
D:			Points from	MCN	ISU	Period by Period Scori				
	,	37 (2 nd 0:04)	Lulliovers	9	36		1st	2nd	TOT	
Best Scoring Run	6(1st 12:41)	18(2 nd 13:36)	Paint	10	38					
Lead Changes		0	Second Chance	5	9	MCN	24	16	40	
Times Tied		0	Fast Breaks	0	4	ISU	33	44	77	
Time with Lead	00:00	39:43	Bench	23	16	150	33	44	//	

Iowa State - 73

Official Basketball Box Score - Final **Western Michigan at Iowa State** 12/18/22 James H. Hilton Cofseum, Ames, Iowa 2022-23 Men's Basketball

Officials: Kipp Kissinger, Kelly Self, Brooks Wells

/estern Michigan - 57	Record: 3-8

			FG	3P	FT	Re	bou	nds	Fo	uls	тр	۸.	то	ет	Blo	cks	+/-
NO.	Name	Min	M-A	M-A	M-A	OR	DR	TOT	PF	FD	11-	AS	10	31	BS	BA	+/-
0	Markeese Hastings F	25:25	0-3	0-3	0-0	3	5	8	2	0	0	1	1	3	0	0	-15
22	Titus Wright C	26:04	0-2	0-0	0-0	0	1	1	4	5	0	3	2	0	0	0	-21
2	Tray Maddox Jr. G	32:15	5-14	3-9	0-0	1	4	5	1	0	13	1	2	1	0	1	-6
11	Lamar Norman Jr. G	38:32	8-15	6-13	2-3	0	2	2	0	5	24	2	1	2	0	0	-13
51	Jefferson Monegro G	22:46	1-5	0-1	0-0	0	0	0	2	1	2	1	1	0	0	0	-4
23	Tafari Simms	07:51	0-1	0-0	0-0	1	1	2	1	1	0	0	3	0	0	0	-10
4	JaVaughn Hannah	22:29	4-7	2-4	0-0	2	0	2	0	0	10	1	2	0	0	0	-7
12	Seth Hubbard	01:37	0-0	0-0	0-0	0	0	0	0	0	0	0	1	0	0	0	-3
21	Gus Etchison	12:51	1-2	1-1	0-0	0	0	0	0	1	3	0	1	0	0	1	-11
20	Owen Lobsinger	10:10	1-3	1-3	2-2	1	2	3	1	1	5	1	0	3	0	0	10
Tear	n					3	1	4			0		2				
Tota	ls		20-52	13-34	4-5	11	16	27	11	14	57	10	16	9	0	2	-16

Shooti	ng By Pe	riod
1st FG%	8-26	30.8%
3PT%	6-14	42.9%
FT%	1-1	100%
2 nd FG%	12-26	46.2%
3PT%	7-20	35.0%
FT%	3-4	75%
GM FG%	20-52	38.5%
3PT%	13-34	38.2%
FT%	4-5	80.0%

				FG	3P	FT	Re	bou	nds	Fo	uls					Blo	cks	
NO.	Name		Min	M-A	M-A	M-A	OR	DR	тот	PF	FD	TP	AS	то	ST	BS	ВА	+/-
5	Aljaz Kunc	F	26:13	2-5	1-3	0-0	1	2	3	1	0	5	3	0	0	0	0	3
21	Osun Osunniyi	С	05:49	2-2	0-0	0-0	0	0	0	1	0	4	2	0	1	0	0	4
2	Caleb Grill	G	33:01	5-7	3-5	1-1	1	5	6	1	1	14	1	1	0	0	0	13
3	Tamin Lipsey	G	30:16	1-2	0-0	0-0	0	3	3	3	0	2	5	2	2	0	0	11
13	Jaren Holmes	G	26:00	4-9	2-5	0-0	1	4	5	0	0	10	2	2	2	1	0	7
0	Tre King		16:22	5-6	0-0	1-1	0	2	2	2	4	11	0	1	2	0	0	13
12	Robert Jones		21:43	4-6	0-0	2-4	0	2	2	4	4	10	5	2	2	0	0	7
22	Gabe Kalscheur		28:47	5-8	1-4	0-0	0	1	1	1	1	11	3	2	2	0	0	13
4	Demarion Watson		03:41	1-2	0-1	0-0	0	1	1	0	0	2	2	0	0	0	0	5
24	Hason Ward		80:80	2-2	0-0	0-2	0	0	0	1	1	4	1	1	0	1	0	4
Tean	n						1	2	3			0		0				
Tota	ls			31-49	7-18	4-8	4	22	26	14	11	73	24	11	11	2	0	16

	Shooti	ng By P	eriod
1 st	FG%	16-26	61.5%
	3РТ%	2-8	25.0%
	FT%	3-6	50%
2 nd	FG%	15-23	65.2%
	3РТ%	5-10	50.0%
	FT%	1-2	50%
GM	FG%	31-49	63.3%
	3PT%	7-18	38.9%
	FT%	4-8	50.0%

	WMU	ISU
Biggest lead	0 (1 st 20:00)	22 (2 nd 9:49)
Best Scoring Run	5(2 nd 7:47)	14(1st 11:32)
Lead Changes		0
Times Tied		1
Time with Lead	00:00	38:28

Points from	WMU	ISU	Pe	riod b	y Pe	riod S	coring
Turnovers	10	15			1st	2nd	TOT
Paint	8	44	Ī				
Second Chance	10	5	W	MU	23	34	57
Fast Breaks	2	5		SU	37	36	73
Ronch	18	38		30	31	30	13



2022-23 Iowa St. Men's Basketball Combined Team Statistics All games

Page 1/1 **as of Dec 18, 2022**

Game Records

Overall	Home	Away	Neutral
9-2	7-0	0-1	2-1
0-0	0-0	0-0	0-0
9-2	7-0	0-1	2-1
	9-2 0-0	9-2 7-0 0-0 0-0	9-2 7-0 0-1 0-0 0-0 0-0

Score by Periods				
Team	1st	2nd	ОТ	тот
Iowa St.	364	402	14	780
Opponents	303	311	12	626

Team Box Score

Na	Player				Tota	al	3-Poi	nt	F-Thr	ow		Rebo	unds									
NO.	Player	GP-GS	MIN	AVG	FG-FGA	FG%	3FG-3FGA	3FG%	FT-FTA	FT%	OFF	DEF	TOT	AVG	PF	DQ	Α	то	BLK	STL	PTS	AVG
13	HOLMES, Jaren	11-11	326:33	29.7	55-141	.390	14-36	.389	28-45	.622	10	28	38	3.5	28	0	34	28	1	16	152	13.8
0	KING, Tre	1-0	16:22	16.4	5-6	.833	0-0	.000	1-1	1.000	0	2	2	2.0	2	0	0	1	0	2	11	11.0
2	GRILL, Caleb	10-10	322:11	32.2	34-81	.420	19-56	.339	13-15	.867	5	38	43	4.3	17	0	12	14	1	15	100	10.0
22	KALSCHEUR, Gabe	11-1	308:51	28.1	39-105	.371	16-59	.271	11-13	.846	3	16	19	1.7	23	1	21	18	1	21	105	9.5
5	KUNC, Aljaz	11-11	315:20	28.7	31-64	.484	14-39	.359	18-23	.783	17	48	65	5.9	17	0	25	13	4	13	94	8.5
21	OSUNNIYI, Osun	11-11	170:54	15.5	38-69	.551	2-5	.400	14-16	.875	18	13	31	2.8	24	0	16	17	5	6	92	8.4
12	JONES, Robert	11-0	204:19	18.6	38-71	.535	0-0	.000	10-26	.385	20	22	42	3.8	33	1	15	14	4	12	86	7.8
3	LIPSEY, Tamin	11-11	299:40	27.2	28-51	.549	2-7	.286	9-11	.818	9	20	29	2.6	26	0	48	18	1	21	67	6.1
24	WARD, Hason	11-0	110:10	10.0	20-31	.645	0-1	.000	1-4	.250	15	15	30	2.7	17	0	5	6	4	11	41	3.7
4	WATSON, Demarion	11-0	128:07	11.6	10-27	.370	2-11	.182	3-6	.500	16	21	37	3.4	10	0	4	7	3	4	25	2.3
1	KING, Eli	4-0	14:11	3.5	2-2	1.000	1-1	1.000	2-2	1.000	0	2	2	0.5	3	0	2	1	0	0	7	1.8
23	HAWLEY, Conrad	4-0	08:22	2.1	0-2	.000	0-0	.000	0-0	.000	1	3	4	1.0	0	0	0	0	0	0	0	0.0
Tea	m										10	12	22					4				
Tot	al	11	2225		300-650	.462	70-215	.326	110-162	.679	124	240	364	33.1	200	2	182	141	24	121	780	70.9
Op	ponents	11	2225		203-527	.385	79-257	.307	141-193	.731	108	254	362	32.9	186	2	113	230	17	78	626	56.9

Team Statistics

	IOWAST	OPF
Scoring	780	626
Points per game	70.9	56.9
Scoring margin	+14.0	-
Field goals-att	300-650	203-527
Field goal pct	.462	.385
3 point fg-att	70-215	79-257
3-point FG pct	.326	.307
3-pt FG made per game	6.4	7.2
Free throws-att	110-162	141-193
Free throw pct	.679	.731
F-Throws made per game	10.0	12.8
Rebounds	364	362
Rebounds per game	33.1	32.9
Rebounding margin	+0.2	-
Assists	182	113
Assists per game	16.5	10.3
Turnovers	141	230
Turnovers per game	12.8	20.9
Turnover margin	+8.1	-
Assist/turnover ratio	1.3	0.5
Steals	121	78
Steals per game	11.0	7.1
Blocks	24	17
Blocks per game	2.2	1.5
Winning streak	2	-
Home win streak	7	-
Attendance	87800	14535
Home games-Avg/Game	7-12543	1-14535
Neutral site-Avg/Game	-	3-5222

Team Results

	realli nesults				
	Date	Opponent		Score	Att.
	11/07/2022	IUPUI	W	88-39	12562
1	11/13/2022	N.C. A&T	W	80-43	12731
	11/20/2022	Milwaukee	w	68-53	11785
1	11/24/2022	vs Villanova	Wot	81-79	6229
	11/25/2022	vs North Carolina	l w	70-65	4431
-	11/27/2022	vs UConn	L	53-71	5005
	11/30/2022	North Dakota	l w	63-44	12467
	12/04/2022	St. John's (NY)	w	71-60	13377
	12/08/2022	at Iowa	L	56-75	14535
1	12/11/2022	McNeese	W	77-40	12886
	12/18/2022	Western Mich.	w	73-57	11992





2022-23 Iowa St. Men's Basketball Season/Career Statistics All games

Page 1/1 as of Dec 29, 2022

Summary

,				Seasor	Statis	tics								Career	Statis	tics				
Player	GP-GS	MIN/G	FG%	3FG%	FT%	R/G	A/G	STL	BLK	PTS/G	GP-GS	MIN/G	FG%	3FG%	FT%	R/G	A/G	STL	BLK	PTS/G
GRILL, Caleb	10-10	32.2	.420	.339	.867	4.3	1.2	15	1	10.0	101-39	24.4	.388	.333	.681	2.7	1.4	101	12	6.3
HAWLEY, Conrad	4-0	2.1	.000	.000	.000	1.0	0.0	0	0	0.0	4-0	2.1	.000	.000	.000	1.0	0.0	0	0	0.0
HOLMES, Jaren	11-11	29.7	.390	.389	.622	3.5	3.1	16	1	13.8	89-88	34.0	.412	.344	.722	4.8	2.8	86	18	13.2
JONES, Robert	11-0	18.6	.535	.000	.385	3.8	1.4	12	4	7.8	91-46	18.4	.548	.000	.432	3.8	0.8	59	44	6.6
KALSCHEUR, Gabe	11-1	28.1	.371	.271	.846	1.7	1.9	21	1	9.5	134-123	31.2	.372	.315	.747	2.4	1.5	139	26	10.1
KING, Eli	4-0	3.5	1.000	1.000	1.000	0.5	0.5	0	0	1.8	4-0	3.5	1.000	1.000	1.000	0.5	0.5	0	0	1.8
KING, Tre	1-0	16.4	.833	.000	1.000	2.0	0.0	2	0	11.0	93-77	23.4	.497	.268	.719	5.2	0.8	109	76	10.6
KUNC, Aljaz	11-11	28.7	.484	.359	.783	5.9	2.3	13	4	8.5	129-47	18.8	.412	.349	.763	3.5	0.8	84	47	5.1
LIPSEY, Tamin	11-11	27.2	.549	.286	.818	2.6	4.4	21	1	6.1	11-11	27.2	.549	.286	.818	2.6	4.4	21	1	6.1
OSUNNIYI, Osun	11-11	15.5	.551	.400	.875	2.8	1.5	6	5	8.4	122-104	28.9	.591	.375	.656	7.6	1.4	75	310	9.8
WARD, Hason	11-0	10.0	.645	.000	.250	2.7	0.5	11	4	3.7	90-35	15.9	.581	.000	.684	3.9	0.7	58	123	5.2
WATSON, Demarion	11-0	11.6	.370	.182	.500	3.4	0.4	4	3	2.3	11-0	11.6	.370	.182	.500	3.4	0.4	4	3	2.3

Scoring

			Seas	on Stat	istics						Care	er Stat	istics			
Player	FG-FGA	FG%	3FG-3FGA	3FG%	FT-FTA	FT%	PTS	PTS/G	FG-FGA	FG%	3FG-3FGA	3FG%	FT-FTA	FT%	PTS	PTS/G
GRILL, Caleb	34-81	.420	19-56	.339	13-15	.867	100	10.0	221-570	.388	144-433	.333	47-69	.681	633	6.3
HAWLEY, Conrad	0-2	.000	0-0	.000	0-0	.000	0	0.0	0-2	.000	0-0	.000	0-0	.000	0	0.0
HOLMES, Jaren	55-141	.390	14-36	.389	28-45	.622	152	13.8	406-985	.412	108-314	.344	252-349	.722	1172	13.2
JONES, Robert	38-71	.535	0-0	.000	10-26	.385	86	7.8	256-467	.548	0-0	.000	89-206	.432	601	6.6
KALSCHEUR, Gabe	39-105	.371	16-59	.271	11-13	.846	105	9.5	467-1255	.372	236-750	.315	186-249	.747	1356	10.1
KING, Eli	2-2	1.000	1-1	1.000	2-2	1.000	7	1.8	2-2	1.000	1-1	1.000	2-2	1.000	7	1.8
KING, Tre	5-6	.833	0-0	.000	1-1	1.000	11	11.0	388-780	.497	26-97	.268	182-253	.719	984	10.6
KUNC, Aljaz	31-64	.484	14-39	.359	18-23	.783	94	8.5	212-514	.412	105-301	.349	132-173	.763	661	5.1
LIPSEY, Tamin	28-51	.549	2-7	.286	9-11	.818	67	6.1	28-51	.549	2-7	.286	9-11	.818	67	6.1
OSUNNIYI, Osun	38-69	.551	2-5	.400	14-16	.875	92	8.4	499-844	.591	3-8	.375	191-291	.656	1192	9.8
WARD, Hason	20-31	.645	0-1	.000	1-4	.250	41	3.7	201-346	.581	0-13	.000	65-95	.684	467	5.2
WATSON, Demarion	10-27	.370	2-11	.182	3-6	.500	25	2.3	10-27	.370	2-11	.182	3-6	.500	25	2.3

Totals

lotais																
			S	eason S	tatistic	S					C	areer S	tatistic	5		
Player	O-REB	D-REB	TOTAL	PF	FO	Α	то	A/TO	O-REB	D-REB	TOTAL	PF	FO	Α	то	A/TO
GRILL, Caleb	5	38	43	17	0	12	14	0.9	34	234	268	178	2	143	88	1.6
HAWLEY, Conrad	1	3	4	0	0	0	0	0.0	1	3	4	0	0	0	0	0.0
HOLMES, Jaren	10	28	38	28	0	34	28	1.2	94	334	428	188	0	246	168	1.5
JONES, Robert	20	22	42	33	1	15	14	1.1	130	217	347	229	10	75	124	0.6
KALSCHEUR, Gabe	3	16	19	23	1	21	18	1.2	85	233	318	352	9	206	223	0.9
KING, Eli	0	2	2	3	0	2	1	2.0	0	2	2	3	0	2	1	2.0
KING, Tre	0	2	2	2	0	0	1	0.0	175	307	482	316	20	73	147	0.5
KUNC, Aljaz	17	48	65	17	0	25	13	1.9	120	335	455	224	3	97	83	1.2
LIPSEY, Tamin	9	20	29	26	0	48	18	2.7	9	20	29	26	0	48	18	2.7
OSUNNIYI, Osun	18	13	31	24	0	16	17	0.9	316	613	929	310	7	169	160	1.1
WARD, Hason	15	15	30	17	0	5	6	0.8	110	241	351	179	4	61	94	0.6
WATSON, Demarion	16	21	37	10	0	4	7	0.6	16	21	37	10	0	4	7	0.6

2022-23 lowa St. Men's Basketball Extended Season Box Score All games



Game Records				
Record	Overall	Home	Away	Neutral
ALL GAMES	8-5	7-0	0-1	2-1
CONFERENCE	0-0	0-0	0-0	0-0
NON-CONFERENCE	9-5	7-0	0-1	2-1

Team Box Score Extended

				Total		3-Doint		E-Throw	MC	0	Pahonade	2													
No. Player	CP CS MIN AVC FO FOR FOW DEC 250	MIN	0	200	700		25.0%		è	ב ב	TOT TOT	277	9	2	<	Ų	F	U/OL	Ę	2	2/2/10	E	2/ IT	V OTO	0//
	20-1-0	2		۱ ا	ر و و		000	¥	_						τ	2	2	2		פראם					2
13 HOLMES, Jaren	11-11 37	11-11 326:33 29.7		55-141	.390	14-36	389	28-45	.622	10	28	38 3	3.5 28	0 8	34	3.09	28	2.55	1.21	-	60.0	16	1.45	152 1	13.8
0 KING, Tre	1-0	16:22 16	16.4 5	. 2-6	833	0-0	000.	1-1	1.000	0	7	2 2	0	0	0	0.00	Н	1.00	0.00	0	0.00	7	2.00	11 1	1.0
2 GRILL, Caleb	10-10 37	10-10 322:11 32.2		34-81	420	19-56	.339	13-15	798.	2	38	13 4	3	0 /	12	1.20	14	1.40	98.0	П	0.10	15	1.50	100	0.0
22 KALSCHEUR, Gabe	11-1 30	308:51 28	28.1 39-	39-105	.371	16-59	.271	11-13	.846	ĸ	16	19 1	7 23	3 1	21	1.91	18	1.64	1.17	Н	0.09	21	1.91	105	9.5
5 KUNC, Aljaz	11-11 3.	315:20 28.7		31-64	484	14-39	.359	18-23	.783	17	48	5.	6.	0 /	22	2.27	13	1.18	1.92	4	0.36	13	1.18	94	8.5
21 OSUNNIYI, Osun	11-11 17	170:54 15.5		38-69	.551	2-5	.400	14-16	.875	18	13	31 2	2.8 24	0 +	16	1.45	17	1.55	0.94	Ŋ	0.45	9	0.55	95	8.4
12 JONES, Robert	11-0 20	204:19 18.6		38-71	.535	0-0	000.	10-26	385	20	22 7	42 3.	3.8		15	1.36	14	1.27	1.07	4	0.36	12	1.09	98	7.8
3 LIPSEY, Tamin	11-11 29	299:40 27.2		28-51	.549	2-7	.286	9-11	.818	6	20 2	29 2.	2.6 26	0	48	4.36	18	1.64	2.67	П	0.09	21	1.91	29	6.1
24 WARD, Hason	11-0 1:	110:10 10.0		20-31	.645	0-1	000.	1-4	.250	15	15	30 2	7	0 /	Ŋ	0.45	9	0.55	0.83	4	98.0	11	1.00	41	3.7
4 WATSON, Demarion	11-0	128:07 11.6		10-27	.370	2-11	.182	3-6	.500	16	21	37 3.	3.4 10	0 (4	0.36	7	0.64	0.57	m	0.27	4	98.0	25	2.3
1 KING, Eli	4-0	14:11	3.5 2	2-2 1.	000.1	1-1	000.1	2-2	1.000	0	7	2 0	0.5	0	7	0.50	Н	0.25	2.00	0	0.00	0	0.00	7	1.8
23 HAWLEY, Conrad	4-0	08:22 2	2.1 0	0-5	000	0-0	000	0-0	000.	Н	m	4	0	0	0	0.00	0	00.0	0.00	0	0.00	0	0.00	0	0.0
Total	11	2225	300	300-650	.462	70-215	.326	110-162	629.	124 2	240 364	33.1	1 200	2	182	16.55	141	12.82	1.29	24	2.18	121	11.00 7	780 7	6.07
Opponents	11	2225	203	203-527	.385	79-257	.307	141-193	.731	108 2	254 362	32.9	9 186	2	113	10.27	230	20.91	0.49	17	1.55	. 8/	7.09	626 5	56.9

Score by Periods

Team	1st	2nd	ОТ	TOT
Iowa St.	364	402	14	780
Opponents	303	311	12	626

2022-23 Cyclone Basketball Iowa State Team Game-by-Game Comparison (as of Dec 18, 2022) All games

Opponent	1st 2	3 puz	score	Mar	Total FG	FG Pct	3-Pointers	3FG Pct	Free Throws		Rebou	spu	Assist	T/Over	Block	Steal	Fouls
IUPUI	45/22 43/17 8	3/17	38-39	+49	+49 32-62/14-42	.516/.333	6-19/2-13	.316/.154	18-23/9-16	.783/.563	41/25 +16	+16	20/4		4/2	15/7	18/24
N.C. A&T	39/16 4		80-43	+37	32-68/11-43	.471/.256	6-20/5-24	.300/.208	10-13/16-21	.769/.762	44/25	+19	15/6	11/19	1/1	8/6	18/15
MILWAUKEE	37/26 3		58-53	+15	26-67/17-43	.388/.395	6-28/7-20	.214/.350	10-15/12-18	299./299	38/35	က္	12/8	14/27	6/3	11/8	17/16
Villanova	34/34 3.		81-79	+5	30-66/23-57	.455/.404	8-28/13-36	.286/.361	13-15/20-25	.867/.800	32/36	+	22/17	16/18	3/0	12/8	23/19
North Carolina	32/34 3	38/31	29-02	+5	25-57/22-50	.439/.440	9-20/3-18	.450/.167	11-15/18-25	.733/.720	29/36	(2)	17/12	10/14	2/2	2/8	23/19
UConn	28/38 2		53-71	(18)	22-54/22-53	.407/.415	3-13/7-26	.231/.269	6-10/20-25	008/009	19/48	(53)	9/16	12/19	0/2	13/5	21/15
NORTH DAKOTA	26/24 3		53-44	+19	24-57/17-48	.421/.354	7-16/7-26	.438/.269	8-16/3-3	.500/1000	38/29	<u>ф</u>	14/10	12/20	1/1	12/5	10/14
ST. JOHN'S (NY)	33/22 38	38/38	71-60	+	24-56/19-53	.429/.358	5-13/3-16	.385/.188	18-28/19-25	.643/.760	36/37	Ξ	17/6	12/20	1/2	13/6	22/20
lowa	20/40 3	36/35	26-75	(19)	24-59/24-48	.407/.500	3-22/12-23	.136/.522	5-7/15-19		29/35	(9)	11/16	15/18	2/4	9/8	20/12
MCNEESE	-	44/16	77-40	+37	30-55/14-38	.545/.368	10-18/7-21	.556/.333	7-12/5-11		27/29	(2)	21/8	14/30	2/0	6/6	14/21
WESTERN MICH.		36/34	73-57	+16	31-49/20-52	.633/.385	7-18/13-34	389/.382	4-8/4-5		26/27	£	24/10	11/16	2/0	11/9	14/11

Note: Game totals are displayed in the format TEAM/OPPONENT for each category

#0 KING, Tre

				Tota	al	3-Pointe	ers	Free t	hrows	F	Rebo	unds	5						
Opponent	Date	GS	MIN	FG-FGA	PCT	3FG-3FGA	PCT	FT-FTA	PCT	OFF	DEF	тот	AVG	PF A	\ T(BLK	STL	PTS	AVG
Western Mich.	12/18/2022		16:22	5-6	.833	0-0	.000	1-1	1.000	0	2	2	2.0	2 ()]	. 0	2	11	11.0
Totals		0	16:22	5-6	.833	0-0	.000	1-1	1.000	0	2	2	2.0	2 () 1	. 0	2	11	11.0

Player Averages

Games Played	Minutes/ game	Points/ game	FG Pct	3FG Pct	FT Pct	Rebounds/ game	Assists/ game	Turnovers/ game	Assist/Turnover ratio	Steals/ game	Blocks/ game
1	16.4	11.0	83.3	0.0	100.0	2.0	0.0	1.0	0.0	2.0	0.0

#1 KING, Eli

				Tot	al	3-Point	ers	Free t	hrows	ı	Rebo	unds	;						
Opponent	Date	GS	MIN	FG-FGA	PCT	3FG-3FGA	PCT	FT-FTA	PCT	OFF	DEF	тот	AVG	PF	ΑI	TO BL	K STL	PTS	AVG
IUPUI	11/07/2022		06:45	1-1	1.000	0-0	.000	0-0	.000	0	1	1	1.0	3	2	0	0 0	2	2.0
N.C. A&T	11/13/2022		03:15	0-0	.000	0-0	.000	0-0	.000	0	0	0	0.5	0	0	0	0 0	0	1.0
North Dakota	11/30/2022		01:18	0-0	.000	0-0	.000	0-0	.000	0	0	0	0.3	0	0	1	0 0	0	0.7
McNeese	12/11/2022		02:53	1-1	1.000	1-1	1.000	2-2	1.000	0	1	1	0.5	0	0	0	0 0	5	1.8
Totals		0	14:11	2-2	1.000	1-1	1.000	2-2	1.000	0	2	2	0.5	3	2	1 (0	7	1.8

Player Averages

Games Played	Minutes/ game	Points/ game	FG Pct	3FG Pct	FT Pct	Rebounds/ game	Assists/ game	Turnovers/ game	Assist/Turnover ratio	Steals/ game	Blocks/ game
4	3.5	1.8	100.0	100.0	100.0	0.5	0.5	0.3	2.0	0.0	0.0

#2 GRILL, Caleb

				Tota	al	3-Pointe	ers	Free t	hrows	F	Rebo	unds	5							
Opponent	Date	GS	MIN	FG-FGA	PCT	3FG-3FGA	PCT	FT-FTA	PCT	OFF	DEF	тот	AVG	PF	Α	то	BLK	STL	PTS	AVG
IUPUI	11/07/2022	*	31:34	3-11	.273	1-6	.167	2-2	1.000	0	7	7	7.0	0	2	3	0	2	9	9.0
N.C. A&T	11/13/2022	*	28:13	1-6	.167	1-6	.167	1-2	.500	0	4	4	5.5	2	1	1	0	0	4	6.5
Milwaukee	11/20/2022	*	26:52	4-11	.364	1-8	.125	2-2	1.000	1	0	1	4.0	4	0	3	0	1	11	8.0
vs Villanova	11/24/2022	*	38:13	1-5	.200	1-4	.250	2-2	1.000	1	1	2	3.5	2	2	1	0	2	5	7.3
vs North Carolina	11/25/2022	*	38:15	11-15	.733	7-11	.636	2-2	1.000	0	2	2	3.2	2	1	0	1	0	31	12.0
vs UConn	11/27/2022	*	27:42	0-5	.000	0-3	.000	1-2	.500	0	2	2	3.0	3	1	1	0	2	1	10.2
North Dakota	11/30/2022	*	34:22	6-9	.667	4-5	.800	0-0	.000	1	4	5	3.3	0	1	3	0	3	16	11.0
St. John's (NY)	12/04/2022	*	33:33	2-6	.333	1-3	.333	2-2	1.000	1	9	10	4.1	3	2	0	0	5	7	10.5
at Iowa	12/08/2022	*	30:26	1-6	.167	0-5	.000	0-0	.000	0	4	4	4.1	0	1	1	0	0	2	9.6
Western Mich.	12/18/2022	*	33:01	5-7	.714	3-5	.600	1-1	1.000	1	5	6	4.3	1	1	1	0	0	14	10.0
Totals		10	322:11	34-81	.420	19-56	.339	13-15	.867	5	38	43	4.3	17	12	14	1	15	100	10.0

Player Averages

Games Played	Minutes/ game	Points/ game	FG Pct	3FG Pct	FT Pct	Rebounds/ game	Assists/ game	Turnovers/ game	Assist/Turnover ratio	Steals/ game	Blocks/ game
10	32.2	10.0	42.0	33.9	86.7	4.3	1.2	1.4	0.9	1.5	0.1

#3 LIPSEY, Tamin

				Tota	al	3-Point	ers	Free tl	hrows		Rebo	und	S							
Opponent	Date	GS	MIN	FG-FGA	PCT	3FG-3FGA	PCT	FT-FTA	PCT	OFF	DEF	тот	AVG	PF	Α	то	BLK	STL	PTS	AVG
IUPUI	11/07/2022	*	17:21	0-1	.000	0-0	.000	0-0	.000	1	1	2	2.0	4	5	0	0	2	0	0.0
N.C. A&T	11/13/2022	*	24:29	4-6	.667	0-0	.000	2-2	1.000	0	4	4	3.0	2	3	2	0	2	10	5.0
Milwaukee	11/20/2022	*	34:59	1-6	.167	0-3	.000	2-3	.667	1	3	4	3.3	1	4	2	0	2	4	4.7
vs Villanova	11/24/2022	*	16:17	0-0	.000	0-0	.000	4-4	1.000	1	2	3	3.3	1	3	4	0	2	4	4.5
vs North Carolina	11/25/2022	*	27:27	1-3	.333	0-0	.000	0-0	.000	1	0	1	2.8	2	6	2	0	1	2	4.0
vs UConn	11/27/2022	*	29:02	6-9	.667	0-0	.000	0-0	.000	1	1	2	2.7	4	3	1	0	2	12	5.3
North Dakota	11/30/2022	*	32:14	5-7	.714	1-1	1.000	0-0	.000	1	2	3	2.7	0	4	1	0	4	11	6.1
St. John's (NY)	12/04/2022	*	24:01	3-4	.750	0-0	.000	1-2	.500	0	1	1	2.5	3	2	0	0	1	7	6.3
at Iowa	12/08/2022	*	32:52	5-8	.625	1-2	.500	0-0	.000	3	2	5	2.8	4	5	2	1	2	11	6.8
McNeese	12/11/2022	*	30:42	2-5	.400	0-1	.000	0-0	.000	0	1	1	2.6	2	8	2	0	1	4	6.5
Western Mich.	12/18/2022	*	30:16	1-2	.500	0-0	.000	0-0	.000	0	3	3	2.6	3	5	2	0	2	2	6.1
Totals		11	299:40	28-51	.549	2-7	.286	9-11	.818	9	20	29	2.6	26	48	18	1	21	67	6.1

Games Played	Minutes/ game	Points/ game	FG Pct	3FG Pct	FT Pct	Rebounds/ game	Assists/ game	Turnovers/ game	Assist/Turnover ratio	Steals/ game	Blocks/ game
11	27.2	6.1	54.9	28.6	81.8	2.6	4.4	1.6	2.7	1.9	0.1

#4 WATSON, Demarion

				Tota	al	3-Point	ers	Free th	rows	F	Rebo	unds	5							
Opponent	Date	GS	MIN	FG-FGA	PCT	3FG-3FGA	PCT	FT-FTA	PCT	OFF	DEF	тот	AVG	PF	Α	то	BLK	STL	PTS	AVG
IUPUI	11/07/2022		14:31	3-5	.600	0-2	.000	1-2	.500	1	1	2	2.0	1	1	1	0	0	7	7.0
N.C. A&T	11/13/2022		11:56	0-2	.000	0-0	.000	1-2	.500	3	1	4	3.0	0	0	0	0	0	1	4.0
Milwaukee	11/20/2022		21:02	1-3	.333	0-0	.000	0-0	.000	3	5	8	4.7	2	0	1	1	1	2	3.3
vs Villanova	11/24/2022		08:34	0-1	.000	0-1	.000	0-0	.000	2	1	3	4.3	1	0	0	0	0	0	2.5
vs North Carolina	11/25/2022		01:45	0-0	.000	0-0	.000	0-0	.000	0	0	0	3.4	0	0	1	0	0	0	2.0
vs UConn	11/27/2022		07:05	1-3	.333	0-1	.000	0-0	.000	1	0	1	3.0	0	1	0	0	1	2	2.0
North Dakota	11/30/2022		21:28	1-3	.333	1-3	.333	0-0	.000	4	6	10	4.0	1	0	1	1	1	3	2.1
St. John's (NY)	12/04/2022		15:02	2-5	.400	0-1	.000	1-2	.500	1	2	3	3.9	3	0	1	1	1	5	2.5
at Iowa	12/08/2022		07:06	0-1	.000	0-1	.000	0-0	.000	0	2	2	3.7	1	0	1	0	0	0	2.2
McNeese	12/11/2022		15:57	1-2	.500	1-1	1.000	0-0	.000	1	2	3	3.6	1	0	1	0	0	3	2.3
Western Mich.	12/18/2022		03:41	1-2	.500	0-1	.000	0-0	.000	0	1	1	3.4	0	2	0	0	0	2	2.3
Totals		0	128:07	10-27	.370	2-11	.182	3-6	.500	16	21	37	3.4	10	4	7	3	4	25	2.3

Player Averages

Games Played	Minutes/ game	Points/ game	FG Pct	3FG Pct	FT Pct	Rebounds/ game	Assists/ game	Turnovers/ game	Assist/Turnover ratio	Steals/ game	Blocks/ game
11	11.6	2.3	37.0	18.2	50.0	3.4	0.4	0.6	0.6	0.4	0.3

#5 KUNC, Aljaz

" 5 KONE, An	-																			
				Tot	al	3-Point	ers	Free th	hrows		Rebo	unds	5							
Opponent	Date	GS	MIN	FG-FGA	PCT	3FG-3FGA	PCT	FT-FTA	PCT	OFF	DEF	TOT	AVG	PF	Α	то	BLK	STL	PTS	AVG
IUPUI	11/07/2022	*	22:37	3-4	.750	0-1	.000	3-3	1.000	3	4	7	7.0	0	2	1	1	1	9	9.0
N.C. A&T	11/13/2022	*	23:03	6-9	.667	2-4	.500	3-3	1.000	5	5	10	8.5	0	4	1	0	2	17	13.0
Milwaukee	11/20/2022	*	31:56	4-10	.400	2-8	.250	0-0	.000	1	3	4	7.0	2	0	3	3	3	10	12.0
vs Villanova	11/24/2022	*	35:18	2-6	.333	2-5	.400	0-0	.000	0	6	6	6.8	1	2	1	0	2	6	10.5
vs North Carolina	11/25/2022	*	33:19	0-3	.000	0-2	.000	0-0	.000	2	4	6	6.6	3	1	0	0	0	0	8.4
vs UConn	11/27/2022	*	24:31	1-1	1.000	1-1	1.000	0-1	.000	0	5	5	6.3	3	1	1	0	0	3	7.5
North Dakota	11/30/2022	*	24:07	1-4	.250	1-3	.333	3-4	.750	2	3	5	6.1	2	6	1	0	2	6	7.3
St. John's (NY)	12/04/2022	*	32:26	3-6	.500	1-4	.250	5-8	.625	1	7	8	6.4	1	3	2	0	1	12	7.9
at Iowa	12/08/2022	*	27:05	1-4	.250	1-3	.333	2-2	1.000	1	2	3	6.0	4	0	1	0	1	5	7.6
McNeese	12/11/2022	*	34:44	8-12	.667	3-5	.600	2-2	1.000	1	7	8	6.2	0	3	2	0	1	21	8.9
Western Mich.	12/18/2022	*	26:13	2-5	.400	1-3	.333	0-0	.000	1	2	3	5.9	1	3	0	0	0	5	8.5
Totals		11	315:20	31-64	.484	14-39	.359	18-23	.783	17	48	65	5.9	17	25	13	4	13	94	8.5

Player Averages

Games Played	Minutes/ game	Points/ game	FG Pct	3FG Pct	FT Pct	Rebounds/ game	Assists/ game	Turnovers/ game	Assist/Turnover ratio	Steals/ game	Blocks/ game
11	28.7	8.5	48.4	35.9	78.3	5.9	2.3	1.2	1.9	1.2	0.4

#12 JONES, Robert

				Tot	al	3-Pointe	ers	Free th	irows		Rebo	unds	5							
Opponent	Date	GS	MIN	FG-FGA	PCT	3FG-3FGA	PCT	FT-FTA	PCT	OFF	DEF	тот	AVG	PF	A	то	BLK	STL	PTS	AVG
IUPUI	11/07/2022		16:56	2-4	.500	0-0	.000	2-2	1.000	1	1	2	2.0	2	1	3	1	2	6	6.0
N.C. A&T	11/13/2022		17:24	3-3	1.000	0-0	.000	0-0	.000	1	1	2	2.0	3	0	1	1	1	6	6.0
Milwaukee	11/20/2022		11:59	5-10	.500	0-0	.000	0-1	.000	3	1	4	2.7	3	0	0	0	0	10	7.3
vs Villanova	11/24/2022		20:12	4-7	.571	0-0	.000	2-3	.667	3	2	5	3.3	3	0	2	1	1	10	8.0
vs North Carolina	11/25/2022		19:40	5-11	.455	0-0	.000	0-1	.000	1	1	2	3.0	4	3	1	1	0	10	8.4
vs UConn	11/27/2022		12:01	0-2	.000	0-0	.000	0-0	.000	0	1	1	2.7	3	0	0	0	1	0	7.0
North Dakota	11/30/2022		18:47	5-9	.556	0-0	.000	0-4	.000	3	2	5	3.0	2	0	1	0	1	10	7.4
St. John's (NY)	12/04/2022		20:29	4-6	.667	0-0	.000	3-6	.500	1	3	4	3.1	5	3	2	0	2	11	7.9
at Iowa	12/08/2022		27:10	5-8	.625	0-0	.000	1-2	.500	4	6	10	3.9	2	2	1	0	0	11	8.2
McNeese	12/11/2022		17:59	1-5	.200	0-0	.000	0-3	.000	3	2	5	4.0	2	1	1	0	2	2	7.6
Western Mich.	12/18/2022		21:43	4-6	.667	0-0	.000	2-4	.500	0	2	2	3.8	4	5	2	0	2	10	7.8
Totals		0	204:19	38-71	.535	0-0	.000	10-26	.385	20	22	42	3.8	33	15	14	4	12	86	7.8

Games Played	Minutes/ game	Points/ game	FG Pct	3FG Pct	FT Pct	Rebounds/ game	Assists/ game	Turnovers/ game	Assist/Turnover ratio	Steals/ game	Blocks/ game
11	18.6	7.8	53.5	0.0	38.5	3.8	1.4	1.3	1.1	1.1	0.4

#13 HOLMES, Jaren

				Tota	al	3-Point	ers	Free th	irows	R	ebo	unds	5							
Opponent	Date	GS	MIN	FG-FGA	PCT	3FG-3FGA	PCT	FT-FTA	PCT	OFF [DEF	TOT	AVG	PF	Α	TO	BLK	STL	PTS	AVG
IUPUI	11/07/2022	*	24:14	8-16	.500	1-3	.333	6-9	.667	4	0	4	4.0	2	2	4	0	3	23	23.0
N.C. A&T	11/13/2022	*	29:39	5-13	.385	1-4	.250	2-2	1.000	1	6	7	5.5	3	3	2	0	0	13	18.0
Milwaukee	11/20/2022	*	35:37	7-17	.412	3-6	.500	2-4	.500	0	3	3	4.7	2	5	2	0	2	19	18.3
vs Villanova	11/24/2022	*	37:30	5-15	.333	0-2	.000	2-3	.667	0	5	5	4.8	4	9	4	0	3	12	16.8
vs North Carolina	11/25/2022	*	28:55	8-17	.471	2-4	.500	4-6	.667	0	4	4	4.6	4	3	2	0	2	22	17.8
vs UConn	11/27/2022	*	28:24	4-12	.333	1-3	.333	2-4	.500	0	1	1	4.0	4	2	3	0	1	11	16.7
North Dakota	11/30/2022	*	24:43	1-8	.125	0-1	.000	2-4	.500	0	2	2	3.7	4	1	2	0	0	4	14.9
St. John's (NY)	12/04/2022	*	31:42	4-12	.333	2-2	1.000	4-6	.667	2	1	3	3.6	2	2	1	0	0	14	14.8
at Iowa	12/08/2022	*	27:28	3-12	.250	0-3	.000	1-2	.500	0	1	1	3.3	2	2	4	0	2	7	13.9
McNeese	12/11/2022	*	32:22	6-10	.600	2-3	.667	3-5	.600	2	1	3	3.3	1	3	2	0	1	17	14.2
Western Mich.	12/18/2022	*	26:00	4-9	.444	2-5	.400	0-0	.000	1	4	5	3.5	0	2	2	1	2	10	13.8
Totals		11	326:33	55-141	.390	14-36	.389	28-45	.622	10	28	38	3.5	28	34	28	1	16	152	13.8

Player Averages

Games Played	Minutes/ game	Points/ game	FG Pct	3FG Pct	FT Pct	Rebounds/ game	Assists/ game	Turnovers/ game	Assist/Turnover ratio	Steals/ game	Blocks/ game
11	29.7	13.8	39.0	38.9	62.2	3.5	3.1	2.5	1.2	1.5	0.1

#21 OSUNNIYI, Osun

	•			Tot	al	3-Point	ers	Free t	hrows		Rebo	ınd	<u> </u>							
Opponent	Date	GS	MIN	FG-FGA		3FG-3FGA		FT-FTA			DEF			PF	Α	то	BLK	STL	PTS	AVG
IUPUI	11/07/2022	*	18:11	4-6	.667	0-0	.000	2-2	1.000	1	1	2	2.0	3	2	2	2	1	10	10.0
N.C. A&T	11/13/2022	*	16:36	7-12	.583	1-1	1.000	1-2	.500	2	2	4	3.0	3	2	0	0	0	16	13.0
Milwaukee	11/20/2022	*	21:06	3-5	.600	0-1	.000	2-2	1.000	2	2	4	3.3	3	2	0	1	0	8	11.3
vs Villanova	11/24/2022	*	20:43	8-10	.800	0-1	.000	1-1	1.000	3	2	5	3.8	4	3	3	2	1	17	12.8
vs North Carolina	11/25/2022	*	15:01	0-1	.000	0-0	.000	2-2	1.000	1	3	4	3.8	3	2	2	0	0	2	10.6
vs UConn	11/27/2022	*	26:51	5-7	.714	1-1	1.000	3-3	1.000	3	0	3	3.7	0	0	1	0	1	14	11.2
North Dakota	11/30/2022	*	08:24	2-8	.250	0-0	.000	1-2	.500	3	2	5	3.9	0	0	0	0	0	5	10.3
St. John's (NY)	12/04/2022	*	17:16	3-12	.250	0-1	.000	2-2	1.000	2	1	3	3.8	1	2	2	0	1	8	10.0
at Iowa	12/08/2022	*	09:36	2-4	.500	0-0	.000	0-0	.000	1	0	1	3.4	4	1	3	0	0	4	9.3
McNeese	12/11/2022	*	11:21	2-2	1.000	0-0	.000	0-0	.000	0	0	0	3.1	2	0	4	0	1	4	8.8
Western Mich.	12/18/2022	*	05:49	2-2	1.000	0-0	.000	0-0	.000	0	0	0	2.8	1	2	0	0	1	4	8.4
Totals		11	170:54	38-69	.551	2-5	.400	14-16	.875	18	13	31	2.8	24	16	17	5	6	92	8.4

Player Averages

Games Played	Minutes/ game	Points/ game	FG Pct	3FG Pct	FT Pct	Rebounds/ game	Assists/ game	Turnovers/ game	Assist/Turnover ratio	Steals/ game	Blocks/ game
11	15.5	8.4	55.1	40.0	87.5	2.8	1.5	1.5	0.9	0.5	0.5

#22 KALSCHEUR, Gabe

				Tota	al	3-Pointe	ers	Free ti	hrows		Rebo	unds	5							
Opponent	Date	GS	MIN	FG-FGA	PCT	3FG-3FGA	PCT	FT-FTA	PCT	OFF	DEF	тот	AVG	PF	Α	то	BLK	STL	PTS	AVG
IUPUI	11/07/2022		31:32	5-10	.500	4-7	.571	2-3	.667	0	1	1	1.0	2	2	0	0	1	16	16.0
N.C. A&T	11/13/2022		29:23	3-10	.300	1-5	.200	0-0	.000	0	1	1	1.0	3	1	2	0	2	7	11.5
Milwaukee	11/20/2022		05:55	0-3	.000	0-2	.000	1-1	1.000	0	0	0	0.7	0	1	0	0	0	1	8.0
vs Villanova	11/24/2022		35:21	8-19	.421	5-15	.333	2-2	1.000	0	4	4	1.5	5	3	0	0	0	23	11.8
vs North Carolina	11/25/2022		23:38	0-5	.000	0-3	.000	3-4	.750	1	1	2	1.6	4	1	2	0	3	3	10.0
vs UConn	11/27/2022		32:23	3-13	.231	0-4	.000	0-0	.000	1	1	2	1.7	2	1	2	0	4	6	9.3
North Dakota	11/30/2022		25:24	2-7	.286	0-3	.000	2-2	1.000	0	2	2	1.7	0	1	2	0	1	6	8.9
St. John's (NY)	12/04/2022		23:26	2-4	.500	1-2	.500	0-0	.000	1	0	1	1.6	4	3	4	0	2	5	8.4
at Iowa	12/08/2022		33:02	5-13	.385	1-7	.143	1-1	1.000	0	2	2	1.7	0	0	2	1	3	12	8.8
McNeese	12/11/2022	*	40:00	6-13	.462	3-7	.429	0-0	.000	0	3	3	1.8	2	5	2	0	3	15	9.4
Western Mich.	12/18/2022		28:47	5-8	.625	1-4	.250	0-0	.000	0	1	1	1.7	1	3	2	0	2	11	9.5
Totals		1	308:51	39-105	.371	16-59	.271	11-13	.846	3	16	19	1.7	23	21	18	1	21	105	9.5

Games Played	Minutes/ game	Points/ game	FG Pct	3FG Pct	FT Pct	Rebounds/ game	Assists/ game	Turnovers/ game	Assist/Turnover ratio	Steals/ game	Blocks/ game
11	28.1	9.5	37.1	27.1	84.6	1.7	1.9	1.6	1.2	1.9	0.1

#23 HAWLEY, Conrad

				Tota	ıl	3-Pointe	ers	Free th	rows		Rebou	ınds	5							
Opponent	Date	GS	MIN	FG-FGA	PCT	3FG-3FGA	PCT	FT-FTA	PCT	OFF	DEF 1	ГОТ	AVG	ΡF	Α	то	BLK	STL	PTS	AVG
IUPUI	11/07/2022		03:44	0-0	.000	0-0	.000	0-0	.000	0	2	2	2.0	0	0	0	0	0	0	0.0
N.C. A&T	11/13/2022		01:46	0-2	.000	0-0	.000	0-0	.000	1	0	1	1.5	0	0	0	0	0	0	0.0
North Dakota	11/30/2022		01:18	0-0	.000	0-0	.000	0-0	.000	0	0	0	1.0	0	0	0	0	0	0	0.0
McNeese	12/11/2022		01:34	0-0	.000	0-0	.000	0-0	.000	0	1	1	1.0	0	0	0	0	0	0	0.0
Totals		0	08:22	0-2	.000	0-0	.000	0-0	.000	1	3	4	1.0	0	0	0	0	0	0	0.0

Player Averages

Games	Minutes/	Points/	FG	3FG	FT	Rebounds/	Assists/	Turnovers/	Assist/Turnover ratio	Steals/	Blocks/
Played	game	game	Pct	Pct	Pct	game	game	game		game	game
4	2.1	0.0	0.0	0.0	0.0	1.0	0.0	0.0	0.0	0.0	0.0

#24 WARD, Hason

			Total		3-Pointers		Free throws		Rebounds											
Opponent	Date	GS	MIN	FG-FGA	PCT	3FG-3FGA	PCT	FT-FTA	PCT	OFF	DEF	тот	AVG	PF	Α	то	BLK	STL	PTS	AVG
IUPUI	11/07/2022		12:35	3-4	.750	0-0	.000	0-0	.000	2	5	7	7.0	1	1	0	0	3	6	6.0
N.C. A&T	11/13/2022		14:16	3-5	.600	0-0	.000	0-0	.000	4	3	7	7.0	2	1	2	0	2	6	6.0
Milwaukee	11/20/2022		10:34	1-2	.500	0-0	.000	1-2	.500	3	2	5	6.3	0	0	1	1	2	3	5.0
vs Villanova	11/24/2022		12:52	2-3	.667	0-0	.000	0-0	.000	1	1	2	5.3	2	0	1	0	1	4	4.8
vs North Carolina	11/25/2022		12:00	0-2	.000	0-0	.000	0-0	.000	2	2	4	5.0	1	0	0	0	2	0	3.8
vs UConn	11/27/2022		12:01	2-2	1.000	0-0	.000	0-0	.000	1	1	2	4.5	2	0	1	0	1	4	3.8
North Dakota	11/30/2022		07:55	1-2	.500	0-0	.000	0-0	.000	1	0	1	4.0	1	1	0	0	0	2	3.6
St. John's (NY)	12/04/2022		02:05	1-1	1.000	0-0	.000	0-0	.000	0	0	0	3.5	0	0	0	0	0	2	3.4
at Iowa	12/08/2022		05:15	2-3	.667	0-1	.000	0-0	.000	0	1	1	3.2	3	0	0	0	0	4	3.4
McNeese	12/11/2022		12:28	3-5	.600	0-0	.000	0-0	.000	1	0	1	3.0	4	1	0	2	0	6	3.7
Western Mich.	12/18/2022		08:08	2-2	1.000	0-0	.000	0-2	.000	0	0	0	2.7	1	1	1	1	0	4	3.7
Totals		0	110:10	20-31	.645	0-1	.000	1-4	.250	15	15	30	2.7	17	5	6	4	11	41	3.7

Games Played	Minutes/ game	Points/ game	FG Pct	3FG Pct	FT Pct	Rebounds/ game	Assists/ game	Turnovers/ game	Assist/Turnover ratio	Steals/ game	Blocks/ game
1	10.0	3.7	64.5	0.0	25.0	2.7	0.5	0.5	0.8	1.0	0.4

RADIO/TV CHART

COACHING STAFF/SUPPORT STAFF



T.J. OTZELBERGER **Head Coach** 2nd Year OTTS-ull-burger



JR BLOUNT **Assistant Coach** 2nd year J-R rhymes with count



KYLE GREEN Assistant Coach 2nd year



NATE SCHMIDT Assistant Coach 2nd year



MICAH BYARS Dir. of Operations 12th year



PETE LINK Strength Coach 2nd year



ERIK CRAWFORD Director of Player Development 4th Year



MO BA Assistant Director of Player Development 2nd year



THOMAS POLLARD Data Analytics Specialist 1st year



HENOC BIENNE Graduate Assistant 1st year



CARTER MUMM Graduate Assistant 1st year



VIC MILLER Athletic Trainer 21st year

STUDENT-ATHLETES



Tre King F • 6-7 • 236 • Sr. Lexinaton, Kv.



Eli King G • 6-3 • 182 • Fr. Caledonia, Minn.



Caleb Grill G•6-3•196•Sr. Wichita, Kan.



Tamin Lipsey (TAY-min) G • 6-1 • 200 • Fr. Ames, Iowa



Demarion Watson (Duh-MAR-ee-in) G • 6-6 • 197 • Fr. Maple Grove, Minn.




Aljaž "Jaz" Kunc F • 6-8 • 215 • Sr. Ljublijana, Slovenia



Robert Jones Prior Lake, Minn.



Jaren Holmes (JARE-IN) G • 6-4 • 207 • Sr. Romulus, Mich.



Osun Osunnivi (Oh-SHOON Oh-SHOON-u C • 6-10 • 218 • Sr. Pleasantville, N.J.



Gabe Kalscheur (cal-SURE) G • 6-4 • 194 • Sr. Edina, Minn.



Conrad Hawley • 6-5 • 209 • So. Raymore, Mo.



Hason Ward (Huh-SAHN) F • 6-9 • 215 • Sr. St. Thomas, Barbados



Jeremiah Williams G • 6-4 • 177 • Jr. Chicago, III.

SOCIAL MEDIA DIRECTORY

PLAYER GRILL **HAWLEY** HOLMES **JONES** KALSCHEUR E. KING T. KING KUNC LIPSEY OSUNNIYI WARD WATSON WILLIAMS

TWITTER @caleb_grillO @conradxhawley @3BallJay @robbyj1415 @GabrielKalschel @atgTreking

@AljazKunc @TaminLipsey @Sh00n_ @HasonWard @WatsonDemarion @jeremiah0002

INSTAGRAM @calebgrill3 @rbrtjns12 @atg.treking @aljazkunc @tamin_lipsey

@conradxhawley @jaren.holmes @thegabek @king_eli02 @shoonshoes10 @hasonward @demarion124 @jwilliams3x