

# RGIN

VIRGINIA ATHLETICS MEDIA RELATIONS 295 Massie Road, Room 154 Charlottesville, VA 22904

Men's Basketball Contact: Erich Bacher **0:** (434) 982-5530 **C:** (720) 318-5538

E-mail: bacher@virginia.edu Web: VirginiaSports.com

Twitter: @UVAMensHoops, @ErichJBacher

#### 24 NCAA TOURNAMENT APPEARANCES · 2019 NCAA CHAMPIONS · 3 NCAA FINAL FOURS · 11 ALL-AMERICANS · 27 ALL-ACC FIRST TEAM SELECTIONS

#### **GAME INFORMATION**

Date/Time: Friday, Nov. 18, 2022 / 7 p.m. ET Site: Las Vegas, Nev./T-Mobile Arena (18,000) TV: ESPN2: Online: WatchESPN.com John Schriffen & Fran Fraschilla

Radio: Virginia Sports Radio Network Ben Wilson & Jimmy Miller

Satellite Radio: SiriusXM (84), SXM App (84)

Live Stats: VirginiaSports.com Twitter: @UVAMensHoops Virginia vs. Baylor: 0-1 Charlottesville: 0-0 Waco: 0-0

Neutral: 0-1 (79-61 loss in Greenville, NC)

First Meeting: Dec. 21, 2013 Last Meeting: Dec. 21, 2013 Winning Streak: Baylor, 1 game

#### 2022-23 SCHEDULE/RESULTS - 2-0, 0-0 ACC

	SCHEDULL/ RESULTS -		
Date	Opponent		Time/Result
Nov. 7	[18] NCCU	RSN	W, 73-61
Nov. 11	[18] Monmouth	RSN	W, 89-42
Nov. 14	[18] Northern Iowa	ACCN	Canceled
Nov. 18	[16] vs. Baylor (5) #	ESPN2	7 p.m.
Nov. 20	[16] vs. ILL/UCLA #	ESPN	3/5:30 p.m.
Nov. 25	UMES	ACCN	6 p.m.
Nov. 29	at Michigan %	ESPN	9:30 p.m.
Dec. 3	Florida State *	ESPN2	2 p.m.
Dec. 6	JMU	ACCN	8 p.m.
Dec. 17	Houston	ESPN2	2 p.m.
Dec. 20	at Miami *	ACCN	8:30 p.m.
Dec. 28	UAlbany	ACCN	6 p.m.
Dec. 31	at Georgia Tech *	ACCN	TBA
Jan. 3	at Pittsburgh *	ACCN	9 p.m.
Jan. 7	Syracuse *	ACCN	5 p.m.
Jan. 10	North Carolina *	ESPN/2	9 p.m.
Jan. 14	at Florida State *	ESPN/2	4 p.m.
Jan. 18	Virginia Tech *	ESPN/2/	U 7 p.m.
Jan. 21	at Wake Forest *	ESPN2/U	2 p.m.
Jan. 28	Boston College *	RSN	Noon
Jan. 30	at Syracuse *	ESPN	7 p.m.
Feb. 4	at Virginia Tech *	ESPN/2/U	J Noon
Feb. 7	NC State *	ACCN	9 p.m.
Feb. 11	Duke *	ESPN/2	4 p.m.
Feb. 15	at Louisville *	ESPN/2/U	
Feb. 18	Notre Dame *	ESPN/2/	U Noon
Feb. 22	at Boston College *	RSN	7 p.m.
Feb. 25	at North Carolina *	ESPN	6/8 p.m.
Feb. 28	Clemson *	ACCN	7 p.m.
Mar. 4	Louisville *		L2/2/4 p.m.
Max 7 11	ACC Tallung and ant Cuann	ahaua N.C	

Mar. 7-11 ACC Tournament, Greensboro, N.C.

#### Home games in Bold

All times Eastern

# - Continental Tire Main Event, Las Vegas, Nev.

% - ACC/B1G Challenge

\* - ACC Game

#### PRONUNCIATION GUIDE

Kihei Clark	Key-HEY
Francisco Caffaro	Cuh-FAR-oh
Armaan Franklin	Ar-MAHN
Isaac Traudt	Trout



### [16/14] VIRGINIA CAVALIERS (2-0)

Head Coach: Tony Bennett (Green Bay, 1992)

UVA: 318-117 (14th season), Career: 387-150 (17th season)

VS.



### [5/6] BAYLOR BEARS (3-0)

Head Coach: Scott Drew (Butler, 1993)

Record at Baylor: 400-222 (29th season), Career: 420-233 (21st season)

- · No. 16 Virginia meets No. 5 Baylor for the second time.
- ·The Cavaliers meet their first top-five opponent since dropping a 98-75 decision to then-No. 1 Gonzaga on Dec. 26, 2020.
- The Cavaliers have captured championships in seven of their last eight November tournaments (Emerald Coast Classic, Charleston Classic, Barclays Center Classic, Corpus Christi Challenge, NIT Season Tip-Off, Battle 4 Atlantis and Legends Classic). · UVA is 88-10 at JPJ in non-conference play under Tony Bennett.
- · UVA has made 11 or more 3-pointers in back-to-back games for the first time since Jan. 13-16, 2021 (12 vs. Notre Dame & 15 at Clemson).
- · UVA ranks second nationally in turnovers per game (7), third in assist/turnover ratio (2.79), 11th in 3-point percentage (48%), 16th in 3-pointers per game (12) and 18th in scoring defense (51.5).

#### **LAST TIME VS. BAYLOR**

- · Baylor defeated Virginia 79-61 in a neutral-site tilt on Dec. 28, 1968, in Greenville, N.C.
- · Larry Gatewood scored a game-high 26 points and Richard Scallom added 21 for the Bears.
- · John Gidding led the Cavaliers with 20 points and Mike Wilkes added 12 points.
- · Norm Carmichael chipped in 11 points and 11 rebounds.
- · Baylor shot 45.8 percent from the field, while UVA shot 39.3 percent.
- ·The Bears took advantage of 18 UVA turnovers and converted 25 of 33 free throw attempts.

#### **VIRGINIA VS. THE BIG 12 CONFERENCE**

13 Ryan Dunn (Freeport, N.Y.)

- · Virginia meets its first Big 12 Conference opponent since defeating Texas Tech 85-77 in overtime in the 2019 NCAA championship game at U.S. Bank Stadium in Minneapolis, Minn.
- · UVA is 16-18 all-time against current Big 12 Conference members (9-10 vs. West Virginia, 3-1 vs. Oklahoma, 2-2 vs. Iowa State, 1-0 vs. Texas Tech, 1-2 vs. Kansas, 0-1 vs. Baylor, 0-1 vs. Oklahoma State and 0-1 vs. TCU.
- ·Tony Bennett is 6-5 all-time vs. the Big 12 as head coach at Virginia and Washington State (2-0 vs. Oklahoma, 1-0 vs. Texas Tech, 1-1 vs. Baylor, 1-1 vs. Iowa State, 1-2 vs. West Virginia and 0-1 vs. TCU).

#### **VIRGINIA RANKED NO. 16 IN LATEST AP POLL**

- · UVA is ranked No. 16 in the latest AP national poll.
- ·The Cavaliers were ranked No. 18 in the AP Preseason poll.
- · UVA was ranked in the preseason AP top 25 for the fifth straight year and ninth in the last 10 seasons under Tony Bennett.

#### **LAST TIME OUT**

- · Isaac McKneely scored 15 points to ignite No. 18 Virginia (2-0) to an 89-42 win over Monmouth on Friday, Nov. 11 at John Paul Jones Arena.
- · UVA held Monmouth scoreless for the last 4:33 of the first half and started the second half with a 19-4 run to ice the win.
- · Ryan Dunn added 13 points, six rebounds and three blocks in his collegiate debut.
- · UVA went 13 of 25 from 3-point range and outrebounded Monmouth 35-21.

#### **HOO ARE THESE CAVALIERS?**

- · Virginia returns all five starters from last season's team, which finished 21-14 overall, 12-8 in the ACC (sixth) and advanced to the NIT quarterfinals.
- · We play defense, take quality shots, pass the basketball, limit turnovers and transition points, rebound and play more defense.
- ·The Cavaliers return 91.4 percent of its scoring from last season, most among all NCAA Division I teams (Portland 91.1%, Dayton 89.4% and Penn 88.5%).
- · Returning starters Kihei Clark (8.5 ppg, 6 apg), Reece Beekman (8.5 ppg, 5.5 apg), Jayden Gardner (6 ppg, 7 rpg), Kadin Shedrick (9.5 ppg, 7.0 rpg, 1.0 bpg) and Armaan Franklin (14.5 ppg) lead the way for the Cavaliers.
- ·Transfer Ben Vander Plas (8.5 ppg, 3.5 rpg), freshmen Isaac McKneely and Ryan Dunn (13 ppg, 6 rpg), Francisco Caffaro (10 ppg, 4 rpg) and Taine Murray (3.5 ppg) provide depth.
- · Isaac Traudt and Leon Bond III are redshirting this season.

#### **UVA VS. RANKED OPPONENTS**

- · UVA is 48-41 against ranked foes in the Tony Bennett era.
- · UVA was 1-3 vs. ranked opponents in 2021-22.
- · UVA's 11 ranked wins in 2018-19 marked a school record.
- · UVA is 161-335 vs. ranked opponents since 1953-54.
- · UVA is 1-31 all-time vs. No. 1-ranked opponents (86-73 win vs. No. 1 North Carolina on Jan. 30, 1986).

13 PTS, 6 REB, 3 BLK, 2 AST, 2 STL vs. Monmouth (11/11/22)

VIR	VIRGINIA'S PROBABLE STARTING LINEUP							
Pos	No.	Player (Hometown)	Yr.	Ht.	Wt.	PPG	RPG	NOTES
G	0	Kihei Clark (Woodland Hills, Calif.)	Gr.	5-10	167	8.5	6.0(a)	3rd all-time at UVA in minutes (4,299) & 5th is assists (551)
G	2	Reece Beekman (Baton Rouge, La.)	Jr.	6-3	190	8.5	5.5(a)	5+ assists in last 8 games; 73 steals in 21-22 is school record
G	4	Armaan Franklin (Indianapolis. Ind.)	Sr.	6-4	200	14.5	3.5	7th career 20-pt effort vs. NCCU; 25 of 52 3FGs last 11 games
F	1	Jayden Gardner (Wake Forest, N.C.)	Gr.	6-6	233	6.0	7.0	3-time All-conference player; 40 20-point games (7 at UVA)
F	21	Kadin Shedrick (Holly Springs, N.C.)	R-Jr.	6-11	231	9.5	7.0	10 PTS, 7 REB, 2 STL, 2 BLK vs. NCCU; 2+ BLK in 21 games
0FF	THE	BENCH						
F	5	Ben Vander Plas (Ripon, Wis.)	Gr.	6-8	236	8.5	3.5	Ohio transfer has 1,589 career points, 765 rebounds & 213 3's
G	11	Isaac McKneely (Poca, W.Va.)	Fr.	6-4	179	9.0	1.5	Career-high 15 points (4-6 3FGs) vs. Monmouth (11/11/22)
С	22	Francisco Caffaro (Sante Fe, Argentina)	R-Sr.	7-1	254	10.0	4.0	Had 10 PTS & 4 REB in 10 minutes vs. NCCU (11/7/22)
G	10	Taine Murray (Auckland, N.Z.)	So.	6-5	205	3.5	0.5	7 points vs. Monmouth (11/11/22); 8 of 23 3FGs in 2021-22

6-8 208 13.0 6.0

#### VIRGINIA HEAD COACH TONY BENNETT

- $\cdot$  Dean and Markel Families Head Men's Basketball Coach Tony Bennett has a 318-117 (.731) mark in 14 seasons at UVA and 387-150 (.721) career mark in 17 seasons as a head coach.
- · Bennett needs nine wins to pass Terry Holland (326-173, 16 seasons) as the all-time winningest coach at UVA.
- · Bennett needs 13 wins to reach 400 career wins.
- Bennett has guided the Cavaliers to five ACC regular-season titles (2014, 2015, 2018, 2019 and 2021), two ACC Tournament titles (2014 and 2018) and one NCAA national championship (2019).
- The three-time National (2007, 2015 and 2018) and four-time ACC Coach of the Year (2014, 2015, 2018 and 2019) guided UVA to its 10th consecutive postseason berth in 2021-22.
- · In 2018-19, Bennett led the Cavaliers to their first NCAA national championship, a share of their ninth ACC regular-season title and a school-record 35 wins.
- Bennett is the third coach in ACC men's basketball history to lead his program to 11-straight winning conference seasons, joining North Carolina's Dean Smith (33) and Duke's Mike Krzyzewski (13).
- · He has led UVA to outright ACC regular-season and tournament championships in the same season two times (2014 and 2018).
- · Bennett is the fifth coach in ACC history to win at least three outright ACC regular-season titles (Frank McGuire, Dean Smith, Mike Krzyzewski and Roy Williams).
- · UVA is 161-70 (.700) in ACC play (90-25 at home & 71-45 away), 180-37 (.829) at home and 157-47 (.770) in non-conference action (89-10 at JPJ) under Bennett.
- · Bennett ranks fifth all-time in winning percentage (.700) among ACC head coaches with 100 or more ACC wins.

#### **GRUMPY OLD MEN**

- · UVA's roster includes sixth-year Ben Vander Plas, fifth-years Francisco Caffaro, Kihei Clark and Jayden Gardner, fourth-years Chase Coleman, Armaan Franklin and Kadin Shedrick, and third-year Reece Beekman.
- ·The average age of the Cavaliers is 20.8 years old.
- Gardner ranks first among active Division I players in career free throw attempts (709), third in points (2,011) and free throws made (531), and sixth in rebounds (942) and double-doubles (36).
- · Clark ranks eighth among active DI players in assists (551), and 10th in games (130).
- · Gardner (2,011 points), Vander Plas (1,589 points) and Clark (1,099 points) have played in a combined 372 career games.
- · Clark needs nine games, 23 starts, 127 minutes and 133 assists to become the all-time leader at UVA in those categories.

#### **PLAYER NOTES**

- · Armaan Franklin has made two or more 3-pointers in each of the past five games dating back to last season, and is shooting 20 of 42 (47.6%) during that span.
- · Francisco Caffaro's 10-point effort vs. North Carolina Central marked his fourth career game in double figures.
- · Kihei Clark needs 38 minutes to pass Duke's Shane Battier (4,337 minutes from 1998-01) for 25th on the ACC's Career Minutes Played list.
- · Kadin Shedrick has grabbed seven or more rebounds in each of the last three games dating back to last season.

#### **OUR DEFENSE NEVER RESTS**

- · UVA ranks 25th nationally in scoring defense at 51.5 ppg.
- •The Cavaliers ranked eighth nationally in scoring defense in 2021-22 at 60.1 ppg.
- $\cdot$  UVA has limited its opponents to 40.5 percent field goal shooting, including 36.5 percent from 3-point range.
- •The Cavaliers have forced two shot clock violations and have averaged 28 shot clock violations since 2019.
- · UVA has outrebounded both opponents.
- $\cdot$  In 2021-22, the Cavaliers limited their opponents to 42.5 percent shooting and 33.6 percent from 3-point range.
- · Bennett-coached teams have led the nation in scoring defense seven times and finished in the top-five nationally 11 times.

### NATIONAL DEFENSIVE POINTS PER GAME RANKINGS UNDER TONY BENNETT

Year	School	Pts/Gm	Rank
2006-07	Washington State	59.5	17th
2007-08	Washington State	56.4	3rd
2008-09	Washington State	55.4	1st
2009-10	Virginia	63.6	54th
2010-11	Virginia	62.4	36th
2011-12	Virginia	54.2	2nd
2012-13	Virginia	55.6	5th
2013-14	Virginia	55.7	1st
2014-15	Virginia	51.5	1st
2015-16	Virginia	60.1	2nd
2016-17	Virginia	56.4	1st
2017-18	Virginia	54.0	1st
2018-19	Virginia	56.1	1st
2019-20	Virginia	52.4	1st
2020-21	Virginia	60.5	6th
2021-22	Virginia	60.1	6th
2022-23	Virginia	51.5	18th

#### **ABOUT THE 2022-23 SCHEDULE**

· Seven of Virginia's opponents are ranked in the latest AP Top-25 poll (North Carolina, Houston, Baylor, Duke, UCLA, Illinois and Michigan), while Miami, Florida State, Virginia Tech and Notre Dame received votes.

#### **GARDNER EARNS PRESEASON ALL-ACC HONORS**

- · Jayden Gardner was named to the preseason All-ACC second team for the second consecutive season.
- $\cdot$  Gardner landed on the All-ACC third team in 2021-22 after ranking seventh in the ACC in field goal percentage (50.1%) and free throw percentage (79.3%), 12th in scoring (15.3 ppg) and 17th in rebounding (6.4 rpg).

#### VIRGINIA PICKED THIRD IN THE ACC

- · UVA was selected third in the 2022-23 ACC Preseason Poll.
- · North Carolina is the preseason favorite, followed by Duke, Virginia, Miami and Florida State in the top five.
- · ACC preseason voters selected Notre Dame sixth, followed by Virginia Tech, Syracuse, Wake Forest and NC State. Clemson was picked 11th, while Louisville, Boston College, Pittsburgh and Georgia Tech rounded out the voting.
- $\cdot$  UVA was selected fourth in the 2021-22 preseason rankings and finished sixth in the standings.
- •The Cavaliers have finished at or higher than their predicted finish in 12 of the last 14 seasons.

#### **SUPER 70s AND AWESOME 80s**

- · Virginia is 146-11 when scoring at least 70 or more points under Tony Bennett.
- · UVA is 2-0 when scoring 70 or more points in 2022-23.
- Virginia is 41-1 all-time under when scoring 80 or more points under Bennett with their lone loss a 93-81 setback at North Carolina in 2012-13.
- · Bennett was 4-0 when scoring 80+ points at Washington State.
- UVA scored 100 points against Marshall (2018-19) for the first time under Tony Bennett and added 97 points against Coppin State (2018-19).
- $\cdot$  UVA is 4-0 all-time when scoring 90 or more under Bennett.

#### **WATCH ME NOW**

- · Kihei Clark was named to Bob Cousy Award Top 20 Watch List for the fourth consecutive season.
- · Jayden Gardner was named to Karl Malone Award Top 20 Watch List for the second consecutive season.
- · Gardner was named to the Wooden Award Preseason Top-50 Watch List.

#### **BENNETT/VANDER PLAS CONNECTION**

- $\cdot$  Ohio transfer Bennett (Ben) Vander Plas was named after Tony Bennett's father, Dick Bennett.
- · Vander Plas' father Dean Vander Plas was a collegiate teammate of Tony Bennett for three seasons under Dick Bennett at UW-Green Bay from 1989-91.
- $\cdot$  Vander Plas registered 17 points in Ohio's 62-58 win over Virginia in the first round of the 2021 NCAA Tournament.



### TONY BENNETT

EDUCATION

College: Green Bay, 1992

#### **COACHING EXPERIENCE**

1999-00	Wisconsin (staff volunteer)
2000-01	Wisconsin (assistant coach)
2003-04	Washington State (assistant coach)
2004-06	Washington State (associate head coach)
2006-09	Washington State (head coach)
2009-	Virginia (head coach)

#### THE BENNETT RECORD

Year	School	Record (Conf)	Postseason
2006-07	Washington St.	26-8 (13-5)	NCAA 2nd Round
2007-08	Washington St.	26-9 (11-7)	NCAA Sweet 16
2008-09	Washington St.	17-16 (8-10)	NIT 1st Round
2009-10	Virginia	15-16 (5-11)	
2010-11	Virginia	16-15 (7-9)	
2011-12	Virginia	22-10 (9-7)	NCAA 2nd Round
2012-13	Virginia	23-12 (11-7)	NIT Quarterfinals
2013-14	Virginia	30-7 (16-2)	NCAA Sweet 16
2014-15	Virginia	30-4 (16-2)	NCAA Third Round
2015-16	Virginia	29-8 (13-5)	NCAA Elite Eight
2016-17	Virginia	23-11 (11-7)	NCAA 2nd Round
2017-18	Virginia	31-3 (17-1)	NCAA 1st Round
2018-19	Virginia	35-3 (16-2)	NCAA Champions
2019-20	Virginia	23-7 (15-5)	N/A
2020-21	Virginia	18-7 (13-4)	NCAA First Round
2021-22	Virginia	21-14 (12-8)	NIT Quarterfinals
2022-23	Virginia	2-0 (0-0)	
Total	17 seasons	387-150	
Virginia	14 seasons	318-117	

#### **BENNETT VS. 2022-23 OPPONENTS**

Opponent	Career	Virginia
UAlbany	0-0	0-0
Baylor	1-1	0-0
Boston College	10-4	10-4
UCLA	1-6	0-0
Clemson	14-4	14-4
Duke	5-13	5-13
Florida State	9-11	9-11
Georgia Tech	16-2	16-2
Houston	0-1	0-1
Illinois	0-0	0-0
JMU	3-1	3-1
Louisville	15-2	15-2
Maryland Eastern Shore	1-0	1-0
Miami	12-6	12-6
Michigan	1-0	1-0
Monmouth	2-0	2-0
North Carolina	12-10	12-9
NCCU	1-0	1-0
NC State	14-4	14-4
Northern Iowa	1-0	1-0
Notre Dame	12-2	11-2
Pitt	12-2	12-1
Syracuse	10-3	10-3
Virginia Tech	17-8	17-8
Wake Forest	10-5	10-5

### **VIRGINIA IN THE POLLS**

Preseason 18 18
Nov. 14 16 14

#### **MEET THE ROOKIES**

·The Cavaliers welcome freshmen Isaac McKneely (Mr. Basketball West Virginia), Isaac Traudt (Mr. Basketball Nebraska). Ryan Dunn (brother of MLB pitcher Justin Dunn) and Leon Bond III.

#### LAND OF CHEESE

· In addition to head coach Tony Bennett (Green Bay) and Director of Scouting Brad Soderberg (Stevens Point), UVA's roster includes Wisconsin natives Reece Beekman (Milwaukee), Leon Bond III (Wauwatosa) and Ben Vander Plas (Ripon).

#### **CAVALIERS INK BUCHANAN AND GERTRUDE TO NLIS**

- · UVA signed Blake Buchanan (Coeur d'Alene, Idaho/Lake City), and Elijah Gertrude (Jersey City, N.J./Hudson Catholic Regional) to National Letters of Intent on Nov. 9.
- · Buchanan is a 6-10, 215-pound skilled forward who averaged 13 points and eight rebounds during his junior season at Lake City High School.
- · Buchanan is ranked No. 74 in the On3 rankings.
- · Gertrude is a 6-4, 180-pound athletic guard, who averaged 14.3 points as a junior for Hudson Catholic Regional High School.
- · Gertrude is ranked No. 70 in the On3 rankings.

#### **HOLDING FOES UNDER 50**

- · UVA is 107-2, including a 1-0 mark in 2022-23, when limiting foes to fewer then 50 points during the Tony Bennett era.
- · Bennett-coached teams are 132-3 when holding opponents to fewer than 50 points (25-1 in three years at Washington
- · UVA is 27-0 when limiting opponents to fewer than 40 points under Bennett.

#### **UVA VS. RANKED OPPONENTS**

- · UVA is 48-41 against ranked foes in the Tony Bennett era.
- · UVA was 1-3 vs. ranked opponents in 2021-22.
- · UVA's 11 ranked wins in 2018-19 marked a school record.
- · UVA is 161-335 vs. ranked opponents since 1953-54.
- · UVA is 1-31 all-time vs. No. 1-ranked opponents (86-73 win vs. No. 1 North Carolina on Jan. 30, 1986).

#### REECE IN RARE COMPANY

- · Last season, Reece Beekman became the first ACC player since Grant Hill (1993-94) to register at least 175 assists, 50 steals and 25 blocks in a season.
- · Beekman joined UNC's Ty Lawson (2008-09), NC State's Chris Corchiani (1988-89) and Sidney Lowe (1980-81 & 1982-83), and Wake Forest's Muggsy Bogues (1984-85) to lead the ACC in assists (5.2 apg), steals (2.1 spg) and assistto-turnover ratio (3.62).

#### **THERE'S NO PLACE LIKE HOME**

- ·Virginia is 218-53 (.804), including a 2-0 mark in 2022-23, in 17 seasons at John Paul Jones Arena.
- · UVA was 10-1 at JPJ in 2020-21 and is 180-37 (.829), including a 145-22 (.868) mark the past 11 seasons, under Bennett.
- · UVA is an ACC-leading 78-13 (.857) in league home games over the past 10 seasons. Duke is second at 77-14 (.846).
- · UVA has won 10 or more home games for 13 straight years.

#### **2021-22 SEASON HIGHLIGHTS**

- · Virginia finished the 2021-22 season with a 21-14 record and finished sixth in the ACC at 12-8.
- ·The Cavaliers earned their 14th NIT berth and 10th consecutive postseason berth.
- $\cdot$  UVA won 21 or more games for the 10th time under head coach Tony Bennett.
- · UVA won 12 or more ACC games for the fourth straight year. · UVA advanced to the ACC Tournament guarterfinals.
- · UVA finished with .500 or better road record (7-6) for the sixth straight year.
- · UVA captured the Roman Legends Classic in Newark, N.J.,

defeating Georgia (65-55) and Providence (58-40).

- · UVA posted three quad one wins (Providence, @Duke & @
- · UVA added four quad two wins (@Syracuse, @Clemson, Virginia Tech and Miami).

#### **CAVALIERS IN THE NBA**

- Malcolm Brogdon (Indiana), Mamadi Diakite (Cleveland), Joe Harris (Brooklyn), Anthony Gill (Washington), Sam Hauser (Boston), De'Andre Hunter (Atlanta), Ty Jerome (Golden State), Braxton Key (Detroit) and Trey Murphy III (New Orleans) are former Cavaliers who are currently playing in the NBA.
- · Diakite, Jerome and Key are on two-way contracts.
- · In addition, Indiana head coach Rick Carlisle is a Virginia alum who led Dallas to an NBA title and helped the Cavaliers to an NCAA Final Four in 1984.

#### **ON THE HORIZON**

· No. 18 Virginia battles No. 8 UCLA or No. 19 Illinois in the Continental Tire Main Event on Sunday, Nov. 20 in Las Vegas, Nev. Tipoff at T-Mobile Arena is set for 3 or 5:30 p.m. on

#### RECORDS WATCH

No.	Name	Career Assists
1.	John Crotty (1988-91)	683
2.	Jeff Jones (1979-82)	598
3.	Sean Singletary (2005-08)	587
4.	London Perrantes (2014-17)	569
5.	Kihei Clark (2019-)	551

No.	Name	Career Games
1.	London Perrantes (2014-17)	138
	Mike Tobey (2013-16)	138
3.	Malcolm Brogdon (2012-16)	136
4.	Joe Harris (2011-14)	135
5.	Mamadi Diakite (2017-20)	134
	Evan Nolte (2013-16)	134
	Ricky Stokes (1981-84)	134
8.	Akil Mitchell (2011-14)	133
9.	Isaiah Wilkins (2015-18)	132
	Jim Miller (1982-85)	132
	Ralph Sampson (1980-83)	132
N/A	Kihei Clark (2019-)	130

No.	Name	Career Starts
1.	London Perrantes (2014-17)	132
2.	Joe Harris (2013-14)	128
	Ralph Sampson (1980-83)	128
	Bryant Stith (1989-92)	128
5.	Ted Jeffries (1990-93)	127
6.	Junior Burrough (1992-95)	125
7.	Sean Singletary (2005-08)	123
8.	Jeff Lamp (1978-81)	122
9.	Harold Deane (1994-97)	116
10.	Chris Williams (1999-02)	112
N/A	Kihei Clark (2019-)	110

No.	Name	Career Minutes
1.	London Perrantes (2014-17)	4,425
2.	Bryant Stith (1989-92)	4,391
3.	Kihei Clark (2019-)	4,299
4.	Harold Deane (1994-97)	4,269

No.	Name	Career Points
37.	Jim Miller (1982-85)	1,218
38.	Mike Katos (1966-68)	1,178
39.	Joe Noertker (1947-50)	1,177
40.	Chip Conner (1962-64)	1,157
41.	Olden Polynice (1984-86)	1,151
42.	Paul Adkins (1958-60)	1,150
43.	Devin Smith (2003-05)	1,131
44.	Adam Hall (1999-02)	1,104
45.	Kihei Clark (2019-)	1,099

No.	Name	Career Wins at UVA
1.	Terry Holland (1974-90)	326
2.	Tony Bennett (2009-)	318
3.	Henry Lannigan (1905-29)	254

### **UVA'S RECORD UNDER** TONY BENNETT WHEN..

	All	2022-23
Leading at the half	251-31	2-0
Trailing at the half	57-80	0-0
Tied at the half	10-5	0-0
Playing Overtime	11-10	0-0
Shooting 50% or better	123-11	1-0
Shooting between 40-49.9%	153-43	1-0
Shooting less than 40%	42-63	0-0
Opponents shoot 50% or better	24-32	0-0
Opponents shoot less than 50%	294-85	2-0
UVA outrebounds its opponent	225-37	2-0
Opponent outrebounds UVA	84-77	0-0
Teams are tied in rebounds	9-3	0-0
UVA has 10 or more steals	25-5	0-0
UVA shoots 70% FT or better	199-63	1-0
UVA shoots less than 70% FT	119-55	1-0
Scoring less than 50 points	10-19	0-0
Scoring 50-59 points	46-47	0-0
Scoring 60-69 points	116-39	0-0
Scoring 70-79 points	105-10	1-0
Scoring 80-89 points	37-1	1-0
Scoring more than 90 points	4-0	0-0
Allowing fewer than 50 points	107-2	1-0
Allowing fewer than 40 points	27-0	0-0
Playing in John Paul Jones Arena	180-37	2-0
Playing on the road	85-57	0-0
Playing on a neutral court	53-23	0-0
Game decided by 1-4 points	48-47	0-0
Game decided by 5-10 points	74-30	0-0
Game decided by 11+ points	194-40	1-0
Playing at night	219-81	2-0
Playing in the afternoon	99-36	0-0
Playing on Monday	32-15	1-0
Playing on Tuesday	51-12	0-0
Playing on Wednesday	54-16	0-0
Playing on Thursday	21-10	0-0
Playing on Friday	34-11	1-0
Playing on Saturday	89-43	0-0
Playing on Sunday	37-10	0-0
Playing in November	74-15	2-0
Playing in December	54-15	0-0
Playing in January	76-28	0-0
Playing in February	64-34	0-0
Playing in March	48-25	0-0
Playing in April	2-0	0-0

### CAVALIERS IN THE PROS

Darion Atkins (2012-15), Trento (Italian Serie A)

Malcolm Brogdon (2012-16), Boston (NBA)

Mamadi Diakite (2016-20), Cleveland (NBA/G League)

Anthony Gill (2014-16), Washington (NBA)

Kyle Guy (2017-19), Joventut (Liga ACB)

Devon Hall (2015-18), Milano (Italian Serie A)

Joe Harris (2011-14), Brooklyn (NBA)

Sam Hauser (2021), Boston (NBA)

De'Andre Hunter (2017-19), Atlanta (NBA)

Ty Jerome (2017-19), Golden State (NBA)

Braxton Key (2019-20), Motor City (G League), Detroit (NBA)

Sylvan Landesberg (2009-10), Beijing (Chinese CBA)

Jerome Mevinsse (2007-10), Ironi Hai (Israel Winner)

Laurynas Mikalauskas (2006-08), Telsiai (Lithuanian NKL) Akil Mitchell (2011-14), AEK Athensis (Greek GBL)

Trey Murphy III (2021), New Orleans (NBA)

London Perrantes (2014-17), Hapoel Galil Gilboa (Israeli Winner)

Jack Salt (2016-19), Taylor (New Zealand NBL)

Mike Scott (2008-12), Sluc Nancy Basket Pro (French ProA)

**Kody Stattmann** (2019-22), Brisbane (Australian NBL)

Mike Tobey (2013-16), Barcelona (Liga ACB) Tomas Woldetensae (2020-21), Varese (Italian Serie A2)

#### THE LAST TIME

#### **VIRGINIA INDIVIDUALS**

- Scored 30 points: Kyle Guy vs. Marshall (12/31/18)
- · Scored 40 points: Sean Singletary (41) at Miami (3/1/08)
- Two players with 20 points: Jay Huff (21) and Sam Hauser (21) vs. Syracuse (1/25/21)
- •Three players with **20 points:** Chris Williams (27), Roger Mason, Jr. (22) and Donald Hand (20) vs. Duke (1/5/00)
- Four players with 20 points: Chris Williams (23), Donald Hand (22), Adam Hall (21) and Travis Watson (20) vs.Georgetown (3/15/00)
- A player with back-to-back 25-point games: Joe Harris, 26 vs. Virginia Tech (2/12/13), 27 at North Carolina (2/16/13)
- One player scored in double figures: Jayden Gardner (17) vs. North Carolina (3/10/22)
- No players scored in double figures: vs. Florida (3/18/17)
- Five players scored in double figures: Sam Hauser (14), Tomas Woldetensae (14), Trey Murphy III (13), Kihei Clark (12), Jay Huff (12) at Clemson (1/16/21)
- Six players scored in double figures: Sean Singletary (27), Adrian Joseph (13), Jamil Tucker (13), Mamadi Diane (12), Calvin Baker (11) and Laurynas Mikalauskas (11) vs. Maryland (3/9/08)
- Seven players scored in double figures: Cornel Parker (20), Junior Burrough (15), Ted Jeffries (14), Cory Alexander (13), Jason Williford (12), Yuri Barnes (11) and Doug Smith (11) vs. Clemson (1/13/93)
- · Had 15 rebounds: Mike Tobey (16) vs. Tennessee State (11/25/14)
- Had 20 rebounds: Mike Tobey (20) vs. Louisville (3/5/16)
- Had 25 rebounds: Bob Mortell (25) vs. Washington & Lee (2/27/60)
- Two players with 10 rebounds: Francisco Caffaro (12) and Jayden Gardner (10) at Notre Dame (1/29/22)
- Three players with 10 rebounds: Jay Huff (12), Kihei Clark (11) and Braxton Key (10) at Syracuse (11/6/19)
- **Double-Double:** Reece Beekman (15 points, 12 rebounds, 5 assists, 5 steals) at Louisville (3/5/22)
- **-Two players had a double-double:** Jayden Gardner (22 points, 10 rebounds) and Francisco Caffaro (11 points and 12 rebounds) at Notre Dame (1/29/22)
- Three players had a double-double: Jason Williford (10 pts, 15 rebs), Ted Jeffries (23 pts, 10 rebs), and Cornel Parker (11 pts, 11 rebs) at William & Mary (1/25/93)
- $\cdot$  **Double-Double with points and assists:** Ty Jerome (15 points, 11 assists) at North Carolina (2/11/19)
- •**Triple-Double:** Ralph Sampson (15 pts, 22 rebs, 10 blks) vs. Old Dominion (12/29/79)
- Three Double-Doubles in a row: Sam Hauser [3] (13 pts, 10 rebs) at Notre Dame (12/30/20), (16 pts, 11 rebs) vs. Wake Forest (1/6/21), (17 pts, 10 rebs) at Boston College (1/9/21)
- **20 points and 20 rebounds:** Travis Watson (21 points, 20 rebounds) vs. Wofford (1/2/03)
- 20 points and 10 rebounds: Jayden Gardner (22 points, 10 rebounds) at Notre Dame (1/29/22)
- · 13 assists: Kihei Clark (13) vs. Navy (12/29/19)
- 11 assists: Reece Beekman (11) vs. Louisville (1/24/22)
- •10 assists: Reece Beekman (10) vs. Miami (2/5/22)
- 5 blocked Shots: Kadin Shedrick (6) vs. Clemson (12/22/21)
- 5 steals: Reece Beekman (5) at Louisville (3/5/22)
- Led UVA in points, rebounds and assists: Sam Hauser (15 points, 9 rebounds, 3 assists) vs. Ohio (3/20/21)
- Hit a last second shot to win a game: Reece Beekman at Duke (2/7/22) [3-pointer with 1.1 seconds remaining]
- Played more than 40 minutes: Reece Beekman (45) at North Texas (3/20/22)
- · Played 40 minutes: Kihei Clark (40), vs. St. Bonaventure (3/22/22)

#### **VIRGINIA TEAM**

- Won in Overtime: 71-69 at North Texas (3/20/22)
- Lost in Overtime: 63-55 vs. Syracuse (1/11/20)
- · Played Two Overtimes: at Virginia Tech, 80-78 2 OT (2/12/17)
- Played Three Overtimes: vs. Georgetown, L 115-111 (3/15/00)
- Shot 70 percent for a half: 70.4% (19-27) vs. Austin Peay 1st Half (11/13/17)
- Shot 60 percent in a game: 60% (30-50) vs. Miami (2/5/22)
- Shot less than 30 percent in a game: 29.5% (13-44) vs. VCU (12/9/18)
- Shot 100 percent from the free throw line: 100% (3-3) vs. Miami (2/5/22) & (14-14) vs. NC State (2/24/21)
- Shot 90 percent from the free throw line: 91.3% (21-23) vs. Georgia Tech (2/12/22)
- Shot 70 percent from 3-point line: 72% (18-25) at Syracuse (3/4/19)
- Shot less than 30 percent in a half: 28% (7-25) in 1st Half vs. St. Bonaventure (3/22/22)
- Shot less than 20 percent in a half: 18.5% (5-27) in 1st Half vs. North Carolina (3/10/22)
- Shot 55 percent or better and lost: 58.5% (31-53) at North Carolina (2/16/13)
- Shot 50 percent or better and lost: 52.6% (30-57) vs. lowa (11/29/21)
- Attempted 50 FTs: 52 (made 34) vs. Howard (12/12/94)
- Attempted 35 3-pointers: 38 (11-38) vs. Va. Tech (2/10/18)
- · Did Not Attempt a FT: 0 vs. Wisconsin (11/27/17)
- Made 30 FTs: 31 (31 of 36) vs. Tennessee (3/18/07)
- Made 15 3-pt FGs: 15 at Clemson (1/16/21)
- Failed to make a 3-pt FG: vs. Louisville (0 of 6) (3/9/22)
- Had 50 rebounds: 50 vs. JMU (11/10/19)
- · Had 25 assists: 26 vs. lowa State (3/25/16)
- Had 15 steals: 16 vs. NC State (2/24/08) • Had 10 blocks: 11 vs. Clemson (12/22/22)
- Scored 50 pts in a half: 52 at Clemson, 2nd half (1/16/21)
- Scored 60 pts in a half: 60 vs. Gonzaga, 1st half (1/3/07)
- Scored 70 pts in a half: 70 vs. Coastal Carolina, 2nd half (11/20/00)
- Scored 100 pts (ACC): 103 vs. Maryland (1/16/07)
- Scored 100 pts (non-conf): 100 vs. Marshall (12/31/18)
- Scored under 20 pts in 1st half: 17 vs. St. Bonaventure (3/22/22)
- Scored under 20 pts in 2nd half: 19 at North Carolina (2/18/17)
- Scored under 50 pts in a game: 43 vs. North Carolina (3/10/22)
- **Defeated top-5 opponent:** 61-56 vs. #5 Florida State (1/28/20)
- $\cdot$  Defeated top-5 opponent on the road: 65-63 at #4 Duke (1/27/18)
- **Defeated top-ranked opponent:** 86-73 vs. #1 North Carolina (1/30/86)
- Won when trailing by 16 points: Trailed 32-16 during 63-61 vs. Ohio State (11/30/16)
- Won when trailing by 17 points: Trailed 31-14 during 61-58 overtime win vs. Maryland (3/10/13)

#### OPPONENT INDIVIDUALS

- Scored 30 points: Buddy Boeheim (31), Syracuse (3/11/21)
- Scored 35 points: Carsen Edwards (42), Purdue (3/30/19)
- Scored 40 points: Carsen Edwards (42), Purdue (3/30/19)
- Scored 50 points: Len Chappell (50), Wake (2/12/62)
- Two players with 20 points: Jericole Hellems (21) and Tarquavion Smith (20) at NC State (1/22/22)
- Two players with 25 points: Corey Kispert (32) and Drew Timme (29) vs. Gonzaga (12/26/20)
- Three players with 20 points: Jordan McRae (21), Jarnell Stokes (20), Josh Richardson (20), at Tennessee (12/30/13)
- Two players with 30 points: Trevor Powell (31) and Tony Smith (31) at Marquette (2/3/90)
- · No players scored in double figures: Lehigh (11/26/21)
- Five players scored in double figures: Brandone Francis (17), Davide Moretti (15), Jarrett Culver (15), Kyler Edwards (12) and Matt Mooney (10) vs. Texas Tech (4/8/19)
- Six players scored in double figures: C.J. Harris (15), Ari Stewart (12), Travis McKie (12), J.T. Terrell (11), Ty Walker (11), Gary Clark (10), at Wake Forest (1/29/11)
- Seven players scored in double figures: Stanley Burrell (15), Drew Lavender (13), C.J. Anderson (12), B.J. Raymond (12), Josh Duncan (11), Charles Bronson (11) and Jason Love (10), at Xavier (1/3/08)
- **Double-Double:** Dominick Welch (10 points, 10 rebounds), St. Bonaventure (3/22/22)
- **Double-Double with points and assists:** Keifer Sykes (21 pts, 10 assts), at Green Bay (12/7/13)
- Two players had a double-double: Marvin Bagley III (30 pts, 14 rebs) & Wendell Carter Jr. (14 pts. 15 rebs), Duke (1/27/18)
- Player had 20 points and 20 rebounds: Armando Bacot (29 points, 22 rebounds). UNC (1/8/222)
- · Had 15 rebounds: Amando Bacot (16), No. Carolina (2/20/20)
- Had 20 rebounds: Armando Bacot (22), No. Carolina (1/8/22)
- · Had 10 assists: Keifer Sykes (10), at Green Bay (12/7/13)
- 5 Blocked Shots: Moses Wright (5), Georgia Tech (1/23/21)
- **5 Steals:** Jordan Miller (7), Miami (2/5/22) & Jose Alvarado (6), Georgia Tech (1/23/21)
- Hit a last second shot to win a game: Matthew Cleveland, Florida State (2/26/22), 3-pointer at the end of regulation

#### OPPONENT TEAM

- Shot less than 30 percent in a game: 28.8% (17-59), FDU (12/18/21)
- Shot less than 30 percent in a game (ACC): 27.1% (13-48), Virginia Tech (1/4/20)
- Shot 60 percent in a game: 60% (30-50) at NC State (1/22/22)
- Shot 55 percent or better and lost: 55.3% (26-47), Cleveland State (11/25/09)
- Scored 100 pts: 106, Washington (11/22/10)
- Scored 90 pts in an ACC game: 93, North Carolina (2/16/13)
- Scored 60 pts in a half: 60 at Miami 2nd half (3/1/08)
- Scored 50 pts in a half: 54, vs. Gonzaga, 2nd half (12/26/21)
- Scored 45 pts in the first half: 45, at Florida State (2/15/21)
- Scored under 10 pts in 1st half: 7. at Pitt (2/24/18)
- Scored under 20 pts in 1st half: 19, Georgia Tech (2/12/22)
- Scored under 20 pts in 2nd half: 19, vs. Towson (11/25/20)
- Scored under 40 pts in a game: 39, vs. Virginia Tech (1/4/20)
- Had 25 assists: 27. at Xavier (1/3/08)
- Had 15 steals: 15. VMI (11/16/08)
- Had 10 blocks: 10 at Maryland (3/5/11)
- Failed to make a 3-pt FG: Georgia Tech (1/22/15)

### **JOHN PAUL JONES ARENA RECORDS**

**VIRGINIA PLAYERS** 

VIRGINIA PLAYERS	40.10.0
Points:	
Most 1st Half Points:	
Most 2nd Half Points:	
Rebounds:	
Field Goals:	
Field Goal Attempts:	
Field Goal Pct.:	
3-Point Field Goals:	
3-Point FG Attempts:	
	12, Sean Singletary vs. Georgia Tech, 2/24/07
3-Point FG Pct.:	Malcolm Brogdon vs. Boston College, 2/3/16
1.000 (5-5), Ju	ustin Anderson vs. Tennessee State, 11/25/14
1.000 (4-4),	De'Andre Hunter vs. Coppin State, 11/16/18
1.000	0 (4-4), London Perrantes vs. Miami, 2/26/14
1.0	000 (4-4), Joe Harris vs. Hampton, 11/26/13
Free Throws Made:	. 14, Sean Singletary vs. Hampton, 12/16/06
	Sylven Landesberg vs. Florida State, 1/24/09
Free Throw Attempts:	. 16, Sean Singletary vs. Hampton, 12/16/06
FT Pct.: 1.000 (14-14),	Sylven Landesberg vs. Florida State, 1/24/09
1.000 (12-1	.2), Malcolm Brogdon vs. Villanova, 12/19/15
Assists:	12, Ty Jerome vs. Virginia Tech, 1/15/19
Steals:	
Blocks:	
VIRGINIA TEAM	
Most Points:	
Fewest Points:	38 vs. Wisconsin, 12/4/13
Most 1st Half:	60 vs. Gonzaga, 1/3/07
Fewest 1st Half:	
Most 2nd Half:	
Fewest 2nd Half:	
Rebounds:	
Field Goals:	
Field Goal Attempts:	82 vs. UNC, 1/15/09
Field Goal Pct.:	
3-Pt. FG:	
3-Pt. FG Attempts:	
3-Point FG Pct.:	727 (8-11) vs. North Texas, 11/20/12
Free Throws:	
FT Attempted:	49 vs. Maryland, 1/16/07
Fewest FT Attempted:	0 vs. Wisconsin, 11/27/17
Free Throw Pct.:	
Assists:	
	24 vs. VMI, 11/16/08
Steals:	
Blocks:	13 vs. Duke, 2/29/20
Most Turnovers:	
	21 vs. Hampton, 12/19/07
Fewest Turnovers:	
MISCELLANEOUS	
Biggest Comeback:	
Biggest Lead Given up in a Loss:	14 points vs. Bradley, 3/26/08
Largest Lead:	
	57 points vs. Grambling State, 11/22/16
Biggest Deficit:	
Largest Margin of Victory:	
	56 points vs. Grambling State, 11/22/16
Largest Margin of Defeat:	
Overtime Games (Record):	6-6); Last: 71-64 win vs. Kent State, 12/4/20

OPPONENT PLAYERS         Points:       32, 3x last by DeWayne Jackson, Morgan State, 1         Most 1st Half Points:       19, DeWayne Jackson, Morgan State, 1         Most 2nd Half Points:       28, Talor Battle, Penn State, 1         Rebounds:       16, 2x last by Jamelle Hagins, Delaware, 1         Field Goals:       13, Elijah Millsap, UAB, 1         Field Goal Attempts:       24, Malcolm Delaney, Virginia Tech,         Field Goal Pct.       875 (7-8), Ahmed Grant, UNC Wilmington, (         3-Point Field Goals:       8, K.C. Rivers, Clemson         3-Pt. FG Attempts:       15, Malcolm Delaney, Virginia Tech,         3-Pt. FG Pct.       1.000 (5-5), Tony Dukes, USC Upstate, 1         Free Throws Made:       15, Tyler Hansbrough, North Carolina,         FT Attempted:       17, Tyler Hansbrough, North Carolina,         FT Pct.:       1.000 (8-8), Tyrese Rice, Boston College	12/19/12 11/30/09 11/13/12 12/30/09 1/28/10 1/18/10) 1, 2/7/08 2/19/11 11/15/10 1/15/09 1/15/09 e, 2/4/09
1.000 (8-8), Sean Mosley, Maryland	1, 3/6/10
1.000 (7-7), Roy Devyn Marble, Iowa,	3/27/13
Assists:	n. 2/7/08
Steals:	
Blocks: 6, 2x, last by Mouhamadou Gueye, Stony Brook, 1	2/18/19
	-,,
OPPONENT TEAM	
Most Points:	1/16/08
Fewest Points:	
Most 1st Half:	
Fewest 1st Half:	
Most 2nd Half: 61, Gonzage	
Fewest 2nd Half:	
Rebounds:	
Field Goals:	
Field Goal Attempts:	
Field Goal Pct.:	
3-Pt. FG:	, , ,
3-Pt. FG Attempts:	, ,
3-Point FG Pct.:	
Free Throws:	
FT Attempted:	e, 2/4/09
Free Throw Pct.:	3/27/13
Zero Free Throw Attempts: Miam	i, 2/5/22
Assists:	n, 2/7/08
Steals:	1/16/08
Blocks:	1/21/08
10, North Carolina,	
Most Turnovers:	2/24/08
Fewest Turnovers:	
, , , , , , , , , , , , , , , , , , , ,	,, - <b>-</b>

#### RECORD AT JOHN PAUL JONES ARENA

#### **LONGEST WINNING STREAKS**

24 games from 2/7/15 vs. Louisville through 11/30/16 vs. Ohio State 21 games from 12/21/13 vs. Northern lowa through 1/22/15 vs. Georgia Tech

#### **LONGEST ACC WINNING STREAK**

21 games from 1/6/13 vs. North Carolina through 1/22/15 vs. Georgia Tech

#### **LONGEST LOSING STREAK**

4 games from 2/6/10 vs. Wake Forest through 3/6/10 vs. Maryland



## 2022-23 Virginia Men's Basketball




**0 · KIHEI CLARK** Gr. · G · 5-10 · 167 Woodland Hills, Calif.



1 · JAYDEN GARDNER 5th Year · F · 6-6 · 233 Wake Forest, N.C.




2 · REECE BEEKMAN Jr. · G · 6-3 · 190 Milwaukee, Wis.



4 · ARMAAN FRANKLIN Sr. · G · 6-4 · 200 Indianapolis, Ind.




**5 · BEN VANDER PLAS** Gr. · F · 6-8 · 236 Ripon, Wis.



**10 · TAINE MURRAY** So. · G · 6-5 · 205 Auckland, N.Z.



11 · ISAAC MCKNEELY Fr. · G · 6-4 · 179 Poca, W.Va.



12 · CHASE COLEMAN Sr. · G · 5-10 · 165 Norfolk, Va.



13 · RYAN DUNN Fr. · G · 6-8 · 208 Freeport, N.Y.



21 · KADIN SHEDRICK R-Jr.. · F · 6-11 · 231 Raleigh, N.C.



22 · FRANCISCO CAFFARO R-Sr. · C · 7-1 · 254 Sante Fe, Argentina



23 · ISAAC TRAUDT Fr. · F · 6-10 · 229 Grand Island, Neb.



24 · TRISTAN HOW Jr. · F · 6-7 · 202 Virginia Beach, Va.



**35 · LEON BOND III** Fr. · G/F · 6-5 · 200 Wauwatosa, Wis.



TONY BENNETT Head Coach 14th Season



# O KIHEI CLARK

**Graduate Student • Guard • 5-10 • 167** Woodland Hills, Calif. • Taft Charter

#### 2022-23 HIGHLIGHTS

- Cousy Award Preseason Top-20 Watch List
   Had 9 points, five assists and four rebounds vs. NCCU (11/7/22)
   Recorded eight points, seven assists and two steals vs. Monmouth (11/11/22)

#### **CLARK CAREER STATISTICS**

				Field G	oals	3-Point		F-Throws		Rebounds									Sco	ring
SEASON	TEAM	GP-GS	MIN/AVG	FG-FGA	FG%	3FG-3FGA	3FG%	FT-FTA	FT%	OFF	DEF	TOT	AVG	PF-FO	Α	TO	BLK	STL	PTS	AVG
2018-19	UVa	38-20	1020/26.8	55-157	.350	29-85	.341	33-40	.825	16	73	89	2.3	52-0	97	39	0	28	172	4.5
2019-20	UVa	30-30	1112/37.1	105-280	.375	36-96	.375	78-89	.876	11	114	125	4.2	54-0	176	105	3	37	324	10.8
2020-21	UVa	25-23	850/34.0	85-207	.411	20-62	.323	47-64	.734	6	45	51	2.0	30-0	113	53	0	18	237	9.5
2021-22	UVa	35-35	1263/36.1	117-302	.387	54-156	.346	61-78	.782	12	91	103	2.9	40-0	153	77	4	30	349	10.0
2022-23	UVa	2-2	55/27.3	6-13	.462	4-9	.444	1-4	.250	1	2	3	1.5	2-0	12	2	0	2	17	8.5
TOTA	AL	130-110	4299/33.1	368-959	.384	143-408	.350	220-275	.800	46	325	371	2.9	178-0	551	276	7	115	1099	8.5

#### **Single Game Highs**

Statistic	Value	
Points	25	vs Duke 02/23/22
Rebounds	11	at Syracuse 11/06/19
Assists	13	vs Navy 12/29/19
Steals	3	11 times
Blocks	1	7 times
FG Made	9	vs Duke 02/23/22
FG Attempts	16	vs Florida St. 02/26/22
3FG Made	6	vs Duke 02/23/22
3FG Attempts	11	vs Duke 02/23/22
FT Made	10	vs Boston College 02/01/22
FT Attempts	12	vs Kent St. 12/04/20

#### **CLARK 2022-23 GAME-BY-GAME**

	- 1 - !!				al	3-Pointe	ers	Free th	rows	Rek	ound	S					
Opponent	Date	GS	MIN	FG-FGA	PCT	3FG-3FGA	PCT	FT-FTA	PCT	OFF DE	F TOT	AVG	PF A	\ TO	BLK	STL	PTS AVG
N.C. Central	11/07/2022	*	34:08	3-9	.333	2-6	.333	1-4	.250	0 :	2 2	2.0	1	5 2	0	0	9 9.0
Monmouth	11/11/2022	*	20:26	3-4	.750	2-3	.667	0-0	.000	1 (	) 1	1.5	1	7 0	0	2	8 8.5
Totals		2	54:34	6-13	.462	4-9	.444	1-4	.250	1 :	2 3	1.5	2 1	2 2	0	2	17 8.5

Games Played	Minutes/ game	Points/ game	e FG PCT PCT F1 PCT		Rebounds/ game	Assists/ game	Turnovers/ game	Assist/Turnover ratio	Steals/ game	Blocks/ game	
2	27.3	8.5	46.2	44.4		1.5	6.0	1.0	6.0	1.0	0.0



## **JAYDEN GARDNER**

Fifth Year • Forward • 6-6 • 233 Wake Forest, N.C. • Heritage • East Carolina

### **2022-23 HIGHLIGHTS** • Preseason All-ACC second team

- Malone Award Preseason Top-20 Watch List
- Surpassed 2,000 career points with three points vs. NCCU (11/7/22)

#### **GARDNER CAREER STATISTICS**

				Field Go	Goals 3-Point		F-Throws		Rebounds									Sco	ring	
SEASON	TEAM	GP-GS	MIN/AVG	FG-FGA	FG%	3FG-3FGA	3FG%	FT-FTA	FT%	OFF	DEF	TOT	AVG	PF-FO	Α	то	BLK	STL	PTS	AVG
2018-19	ECU	31-31	948/30.6	166-337	.493	2-10	.200	171-228	.750	93	169	262	8.5	88-3	39	75	14	24	505	16.3
2019-20	ECU	31-30	1066/34.4	223-428	.521	4-20	.200	160-218	.734	91	194	285	9.2	91-4	67	83	15	34	610	19.7
2020-21	ECU	19-18	665/35.0	123-257	.479	3-6	.500	98-133	.737	39	119	158	8.3	42-0	27	45	3	11	347	18.3
2021-22	UVa	35-35	1144/32.7	219-437	.501	3-14	.214	96-121	.793	80	143	223	6.4	74-0	50	52	13	18	537	15.3
2022-23	UVa	2-2	35/17.7	3-11	.273	0-0	.000	6-9	.667	7	7	14	7.0	4-0	1	0	0	0	12	6.0
TOTAL FO			1180/31.9	222-448	.496	3-14	.214	102-130	.785	87	150	237	6.4	78-0	51	52	13	18	549	14.8
TOTA	TOTAL 118-116 3858/32			734-1470	.499	12-50	.240	531-709	.749	310	632	942	8.0	299-7	184	255	45	87	2011	17.0

#### **Single Game Highs**

Ct-ti-ti-	Malara	
Statistic	Value	
Points	35	at UCF 01/13/19
Rebounds	20	at UCF 01/13/19
Assists	4	10 times
Steals	3	at South Fla. 02/26/20, vs Temple 02/23/20, vs Tulane 01/25/20
Blocks	3	vs Georgia Tech 02/12/22, at Miami (FL) 02/19/22
FG Made	14	vs Fairleigh Dickinson 12/18/21
FG Attempts	24	vs Temple 02/23/20
3FG Made	2	vs UCF 03/04/21, vs lowa 11/29/21
3FG Attempts	4	vs SMU 01/11/20, vs Clemson 12/22/21
FT Made	16	vs App State 11/30/18
FT Attempts	19	vs App State 11/30/18

#### **GARDNER 2022-23 GAME-BY-GAME**

				Tota	al	3-Pointe	ers	Free th	rows		Rebo	unds	5							
Opponent	Date	GS	MIN	FG-FGA	PCT	3FG-3FGA	PCT	FT-FTA	PCT	OFF	DEF	тот	AVG	PF	Α٦	го в	LK S	TL P	TS A	۷G
N.C. Central	11/07/2022	*	19:41	0-4	.000	0-0	.000	3-5	.600	4	5	9	9.0	0	0	0	0	0	3 3	₹.0
Monmouth	11/11/2022	*	15:46	3-7	.429	0-0	.000	3-4	.750	3	2	5	7.0	4	1	0	0	0	9 6	5.0
Totals		2	35:27	3-11	.273	0-0	.000	6-9	.667	7	7	14	7.0	4	1	0	0	0	12 6	.0

Games Played	Minutes/ game	Points/ game	FG Pct	3FG Pct	FT Pct	Rebounds/ game	Assists/ game	Turnovers/ game	Assist/Turnover ratio	Steals/ game	Blocks/ game
2	17.7	6.0	27.3	0.0	66.7	7.0	0.5	0.0	1.0	0.0	0.0



## **2 REECE BEEKMAN**

Junior • Guard • 6-3 • 190 Baton Rouge, La. • Scotlandville Magnet

#### 2022-23 HIGHLIGHTS

- Netted 10 points with five assists vs. NCCU (11/7/22)
- Had seven points and six assists vs. Monmouth (11/11/22)

#### **BEEKMAN CAREER STATISTICS**

					Field G	oals	3-Poi	nt	F-Th	rows		Rebo	ounds							Sco	ring
SEASO	ON.	TEAM	GP-GS	MIN/AVG	FG-FGA	FG%	3FG-3FGA	3FG%	FT-FTA	FT%	OFF	DEF	TOT	AVG	PF-FO	Α	то	BLK	STL	PTS	AVG
2020-	21	UVa	25-20	733/29.3	42-110	.382	9-37	.243	25-33	.758	5	66	71	2.8	37-0	75	29	10	30	118	4.7
2021-	22	UVa	35-35	1228/35.1	115-256	.449	22-65	.338	35-46	.761	15	121	136	3.9	62-2	181	50	25	73	287	8.2
2022-	23	UVa	2-2	48/23.8	5-14	.357	3-7	.429	4-4	1.000	1	4	5	2.5	5-0	11	5	2	3	17	8.5
TO	DTA	L	62-57	2009/32.4	162-380	.426	34-109	.312	64-83	.771	21	191	212	3.4	104-2	267	84	37	106	422	6.8

**Single Game Highs** 

Statistic	Value	
Points	20	vs Clemson 12/22/21
Rebounds	12	at Louisville 03/05/22
Assists	11	vs Louisville 01/24/22
Steals	6	vs Navy 11/09/21
Blocks	2	9 times
FG Made	8	at Pittsburgh 01/19/22
FG Attempts	12	at North Carolina 01/08/22
3FG Made	3	vs Clemson 12/22/21, at Pittsburgh 01/19/22, at Louisville 03/05/22
3FG Attempts	5	vs Clemson 12/22/21, at Pittsburgh 01/19/22
FT Made	5	vs Syracuse 01/25/21
FT Attempts	6	vs Syracuse 01/25/21

#### **BEEKMAN 2022-23 GAME-BY-GAME**

				Tota	al	3-Pointe	ers	Free tl	nrows	Re	bou	nds							
Opponent	Date	GS	MIN	FG-FGA	PCT	3FG-3FGA	PCT	FT-FTA	PCT	OFF D	EF T	OT /	٩VG	PF /	4 T(	<b>BLK</b>	STL	PTS	AVG
N.C. Central	11/07/2022	*	26:05	3-7	.429	2-3	.667	2-2	1.000	0	3	3	3.0	3	5 4	1 0	1	10	10.0
Monmouth	11/11/2022	*	21:27	2-7	.286	1-4	.250	2-2	1.000	1	1	2	2.5	2	6	L 2	2	7	8.5
Totals		2	47:32	5-14	.357	3-7	.429	4-4	1.000	1	4	5	2.5	5 1	1 5	5 2	3	17	8.5

Games Played	Minutes/ game	Points/ game	FG Pct	3FG Pct	FT Pct	Rebounds/ game	Assists/ game	Turnovers/ game	Assist/Turnover ratio	Steals/ game	Blocks/ game
2	23.8	8.5	35.7	42.9	100.0	2.5	5.5	2.5	2.2	1.5	1.0



# **4** ARMAAN FRANKLIN

Senior • Guard • 6-4 • 200 Indianapolis, Ind. • Cathedral • Indiana

### **2022-23 HIGHLIGHTS**• Scored game-high 21 points (4-7 3FGs) vs. NCCU (11/7/22)

#### FRANKLIN CAREER STATISTICS

				Field G	oals	3-Poir	nt	F-Thro	ws		Rebo	unds							Sco	ring
SEASON	TEAM	GP-GS	MIN/AVG	FG-FGA	FG%	3FG-3FGA	3FG%	FT-FTA	FT%	OFF	DEF	TOT	AVG	PF-FO	Α	TO	BLK	STL	PTS	AVG
2019-20	IND	32-9	441/13.8	39-112	.348	17-64	.266	24-39	.615	2	50	52	1.6	43-0	41	30	3	8	119	3.7
2020-21	IND	22-20	664/30.2	87-203	.429	36-85	.424	40-54	.741	13	78	91	4.1	61-3	47	48	5	26	250	11.4
2021-22	UVa	35-34	1031/29.5	140-357	.392	53-179	.296	57-75	.760	11	86	97	2.8	71-0	49	43	9	35	390	11.1
2022-23	UVa	2-2	53/26.6	8-15	.533	6-11	.545	7-8	.875	1	6	7	3.5	4-0	1	2	0	0	29	14.5
TOTAL FO	OR UVa	37-36	1084/29.3	148-372	.398	59-190	.311	64-83	.771	12	92	104	2.8	75-0	50	45	9	35	419	11.3
TOTA	AL	91-65	2189/24.0	274-687	.399	112-339	.330	128-176	.727	27	220	247	2.7	179-3	138	123	17	69	788	8.7

Single Game Highs

Single Gaine High	5	
Statistic	Value	
Points	23	at Illinois 12/26/20, at Northwestern 02/10/21, vs Georgia 11/22/21
Rebounds	8	4 times
Assists	8	vs Western III. 11/05/19
Steals	4	at Northwestern 02/10/21, vs Miami (FL) 02/05/22, at Duke 02/07/22
Blocks	1	17 times
FG Made	8	at Illinois 12/26/20, vs Georgia 11/22/21, vs Miami (FL) 02/05/22
FG Attempts	17	vs Northwestern 12/23/20
3FG Made	5	6 times
3FG Attempts	11	vs St. Bonaventure 03/22/22
FT Made	7	at Northwestern 02/10/21, vs N.C. Central 11/07/22
FT Attempts	8	at Northwestern 02/10/21, vs N.C. Central 11/07/22

#### FRANKLIN 2022-23 GAME-BY-GAME

				Tota		3-Pointe						unds	- 1							
Opponent	Date	GS	MIN	FG-FGA	PCT	3FG-3FGA	PCT	FT-FTA	PCT	OFF D	EF	TOT A	<b>AVG</b>	PF	Α	то	BLK	STL	PTS	AVG
N.C. Central	11/07/2022	*	34:52	5-9	.556	4-7	.571	7-8	.875	1	3	4	4.0	1	1	0	0	0	21	21.0
Monmouth	11/11/2022	*	18:22	3-6	.500	2-4	.500	0-0	.000	0	3	3	3.5	3	0	2	0	0	8	14.5
Totals		2	53:14	8-15	.533	6-11	.545	7-8	.875	1	6	7	3.5	4	1	2	0	0	29	14.5

Games Played	Minutes/ game	Points/ game	FG Pct	3FG Pct	FT Pct	Rebounds/ game	Assists/ game	Turnovers/ game	Assist/Turnover ratio	Steals/ game	Blocks/ game
2	26.6	14.5	53.3	54.5	87.5	3.5	0.5	1.0	0.5	0.0	0.0



## **5** BEN VANDER PLAS

Graduate Student • Forward • 6-8 • 236 Ripon, Wis. • Ripon • Ohio University

#### 2022-23 HIGHLIGHTS

- Recorded seven points and four rebounds in UVA debut vs. NCCU (11/7/22)
- Tallied 10 points, three rebounds and three assists vs. Monmouth (11/11/22)

#### **VANDER PLAS CAREER STATISTICS**

				Field Go	als	3-Poi	nt	F-Thro	ws		Rebo	unds							Sco	ring
SEASON	TEAM	GP-GS	MIN/AVG	FG-FGA	FG%	3FG-3FGA	3FG%	FT-FTA	FT%	OFF	DEF	TOT	AVG	PF-FO	Α	то	BLK	STL	PTS	AVG
2018-19	Ohio	31-1	718/23.2	94-231	.407	50-162	.309	29-41	.707	40	122	162	5.2	55-0	48	33	15	28	267	8.6
2019-20	Ohio	31-31	1022/33.0	183-372	.492	41-137	.299	80-135	.593	39	175	214	6.9	84-2	86	89	21	32	487	15.7
2020-21	Ohio	25-25	845/33.8	114-263	.433	51-146	.349	42-55	.764	19	126	145	5.8	60-1	94	58	15	36	321	12.8
2021-22	Ohio	35-35	1237/35.4	166-362	.459	67-198	.338	98-138	.710	40	197	237	6.8	81-3	107	63	16	62	497	14.2
2022-23	UVa	2-0	42/21.0	5-9	.556	4-7	.571	3-5	.600	0	7	7	3.5	2-0	5	0	2	1	17	8.5
TOTAL FO	R UVa	2-0	42/21.0	5-9	.556	4-7	.571	3-5	.600	0	7	7	3.5	2-0	5	0	2	1	17	8.5
TOTA	٨L	124-92	3864/31.2	562-1237	.454	213-650	.328	252-374	.674	138	627	765	6.2	282-6	340	243	69	159	1589	12.8

#### **Single Game Highs**

Single Guille Highs		
Statistic	Value	
Points	30	vs Miami (OH) 02/15/22
Rebounds	13	at Central Mich. 02/16/19, at Western Mich. 01/04/20
Assists	10	vs Central Mich. 02/22/22
Steals	4	10 times
Blocks	2	12 times
FG Made	11	at Buffalo 01/14/20, vs Toledo 03/12/21
FG Attempts	20	at Buffalo 01/14/20
3FG Made	6	at Akron 03/02/19, vs Kent St. 01/07/22
3FG Attempts	11	at Bowling Green 03/01/22
FT Made	9	vs Miami (OH) 02/15/22, at NIU 03/04/22
FT Attempts	12	vs Central Mich. 03/09/20

#### **VANDER PLAS 2022-23 GAME-BY-GAME**

				Tota	al	3-Pointe	ers	Free th	rows	F	Rebou	nds	;						
Opponent	Date	GS	MIN	FG-FGA	PCT	3FG-3FGA	PCT	FT-FTA	PCT	OFF	DEF T	ОΤ	AVG	PF /	A T	O BLI	STL	PTS	AVG
N.C. Central	11/07/2022		22:52	2-5	.400	2-4	.500	1-2	.500	0	4	4	4.0	1	2 (	0 1	. 1	7	7.0
Monmouth	11/11/2022		19:11	3-4	.750	2-3	.667	2-3	.667	0	3	3	3.5	1	3 (	0 1	0	10	8.5
Totals		0	42:03	5-9	.556	4-7	.571	3-5	.600	0	7	7	3.5	2	5 (	0 2	1	17	8.5

Games Played	Minutes/ game	Points/ game	FG Pct	3FG Pct	FT Pct	Rebounds/ game	Assists/ game	Turnovers/ game	Assist/Turnover ratio	Steals/ game	Blocks/ game
2	21.0	8.5	55.6	57.1	60.0	3.5	2.5	0.0	5.0	0.5	1.0



## **10 TAINE MURRAY**

Sophomore • Guard • 6-5 • 205 Auckland, N.Z. • Rosmini College

#### 2022-23 HIGHLIGHTS

• Netted seven points in 16 minutes vs. Monmouth (11/11/22)

#### **MURRAY CAREER STATISTICS**

				Field G	ioals	3-Poir	nt	F-Thr	ows		Rebo	und	5						Sco	ring
SEASON	TEAM	GP-GS	MIN/AVG	FG-FGA	FG%	3FG-3FGA	3FG%	FT-FTA	FT%	OFF	DEF	тот	AVG	PF-FO	A ·	го	BLK	STL	PTS	AVG
2021-22	UVa	19-0	143/7.5	13-33	.394	8-23	.348	4-8	.500	6	11	17	0.9	14-0	2	4	1	2	38	2.0
2022-23	UVa	2-0	18/9.1	3-6	.500	1-3	.333	0-0	.000	0	1	1	0.5	2-0	1	0	1	0	7	3.5
TOTA	٩L	21-0	162/7.7	16-39	.410	9-26	.346	4-8	.500	6	12	18	0.9	16-0	3	4	2	2	45	2.1

#### **Single Game Highs**

omgic dame mg.		
Statistic	Value	
Points	14	vs Iowa 11/29/21
Rebounds	2	6 times
Assists	1	at James Madison 12/07/21, at Syracuse 01/01/22, vs Monmouth 11/11/22
Steals	1	vs Radford 11/12/21, at NC State 01/22/22
Blocks	1	vs Pittsburgh 12/03/21, vs Monmouth 11/11/22
FG Made	5	vs lowa 11/29/21
FG Attempts	7	vs lowa 11/29/21
3FG Made	4	vs Iowa 11/29/21
3FG Attempts	6	vs lowa 11/29/21
FT Made	2	at Clemson 01/04/22
FT Attempts	2	at Houston 11/16/21, at James Madison 12/07/21, at Clemson 01/04/22

#### **MURRAY 2022-23 GAME-BY-GAME**

				Tota	al	3-Pointe	ers	Free th	rows		Rebou	ınds	5						
Opponent	Date	GS	MIN	FG-FGA	PCT	3FG-3FGA	PCT	FT-FTA	PCT	OFF	DEF T	ΌΤ	AVG	PF	Α	то в	BLK	STL I	PTS AVO
N.C. Central	11/07/2022		02:13	0-0	.000	0-0	.000	0-0	.000	0	1	1	1.0	0	0	0	0	0	0 0.0
Monmouth	11/11/2022		16:04	3-6	.500	1-3	.333	0-0	.000	0	0	0	0.5	2	1	0	1	0	7 3.5
Totals		0	18:17	3-6	.500	1-3	.333	0-0	.000	0	1	1	0.5	2	1	0	1	0	7 3.5

Games Played	Minutes/ game	Points/ game	FG Pct	3FG Pct	FT Pct	Rebounds/ game	Assists/ game	Turnovers/ game	Assist/Turnover ratio	Steals/ game	Blocks/ game
2	9.1	3.5	50.0	33.3	0.0	0.5	0.5	0.0	1.0	0.0	0.5



## **ISAAC MCKNEELY**

Freshman • Guard • 6-4 • 179 Poca, W.Va. • Poca

#### 2022-23 HIGHLIGHTS

- Scored three points in collegiate debut vs. NCCU (11/7/22) Game-high 15 points (4 of 6 3FG) vs. Monmouth (11/11/22)

#### **MCKNEELY CAREER STATISTICS**

				Field G	oals	3-Poi	nt	F-Thr	ows	F	Rebo	unds							Sco	ring
SEASON T	EAM G	P-GS	MIN/AVG	FG-FGA	FG%	3FG-3FGA	3FG%	FT-FTA	FT%	OFF	DEF	тот	AVG	PF-FO	Α	то	BLK	STL	PTS	AVG
2022-23 l	UVa	2-0	50/25.2	6-12	.500	5-10	.500	1-3	.333	0	3	3	1.5	1-0	1	1	1	0	18	9.0
TOTAL	-	2-0	50/25.2	6-12	.500	5-10	.500	1-3	.333	0	3	3	1.5	1-0	1	1	1	0	18	9.0

#### **Single Game Highs**

Statistic	Value	
Points	15	vs Monmouth 11/11/22
Rebounds	2	vs Monmouth 11/11/22
Assists	1	vs Monmouth 11/11/22
Blocks	1	vs N.C. Central 11/07/22
FG Made	5	vs Monmouth 11/11/22
FG Attempts	8	vs Monmouth 11/11/22
3FG Made	4	vs Monmouth 11/11/22
3FG Attempts	6	vs Monmouth 11/11/22
FT Made	1	vs Monmouth 11/11/22
FT Attempts	3	vs Monmouth 11/11/22

#### **MCKNEELY 2022-23 GAME-BY-GAME**

				Tota		3-Pointe		Free th			Rebo		-						
Opponent	Date	GS	MIN	FG-FGA	PCT	3FG-3FGA	PCT	FT-FTA	PCT	OFF	DEF	TOT	AVG	PF	A TO	) BLK	STL	PTS	AVG
N.C. Central	11/07/2022		22:42	1-4	.250	1-4	.250	0-0	.000	0	1	1	1.0	1	0 :	l 1	0	3	3.0
Monmouth	11/11/2022		27:36	5-8	.625	4-6	.667	1-3	.333	0	2	2	1.5	0	1 (	0 0	0	15	9.0
Totals		0	50:18	6-12	.500	5-10	.500	1-3	.333	0	3	3	1.5	1	1 1	L 1	0	18	9.0

Games Played	Minutes/ game	Points/ game	FG Pct	3FG Pct	FT Pct	Rebounds/ game	Assists/ game	Turnovers/ game	Assist/Turnover ratio	Steals/ game	Blocks/ game
2	25.2	9.0	50.0	50.0	33.3	1.5	0.5	0.5	1.0	0.0	0.5



## 12 CHASE COLEMAN

Senior • Guard • 5-10 • 165 Norfolk, Va. • Maury

#### 2022-23 HIGHLIGHTS

• Dished two assists in nine minutes vs. Monmouth (11/11/22)

#### **COLEMAN CAREER STATISTICS**

				Field C	Goals	3-Poir	nt	F-Thr	ows	ı	Rebo	und	5						Sco	ring
SEASON	TEAM	GP-GS	MIN/AVG	FG-FGA	FG%	3FG-3FGA	3FG%	FT-FTA	FT%	OFF	DEF	тот	AVG	PF-FO	Α	то	BLK	STL	PTS	AVG
2019-20	UVa	17-0	87/5.1	5-18	.278	2-8	.250	0-0	.000	0	8	8	0.5	9-0	4	7	0	5	12	0.7
2020-21	UVa	5-0	7/1.4	1-1	1.000	0-0	.000	0-0	.000	0	1	1	0.2	1-0	0	0	0	0	2	0.4
2021-22	UVa	4-0	7/1.8	1-2	.500	0-1	.000	0-0	.000	0	0	0	0.0	0-0	0	2	0	1	2	0.5
2022-23	UVa	1-0	9/8.5	0-1	.000	0-1	.000	0-1	.000	0	0	0	0.0	1-0	2	1	0	0	0	0.0
TOTA	<b>AL</b>	27-0	110/4.1	7-22	.318	2-10	.200	0-1	.000	0	9	9	0.3	11-0	6	10	0	6	16	0.6

Single Game Highs

Statistic	Value	
Points	3	vs Virginia Tech 01/04/20, vs Arizona St. 11/24/19
Rebounds	2	vs Massachusetts 11/23/19
Assists	2	vs Monmouth 11/11/22
Steals	1	6 times
FG Made	1	7 times
FG Attempts	3	vs James Madison 11/10/19, vs Arizona St. 11/24/19
3FG Made	1	vs Virginia Tech 01/04/20, vs Arizona St. 11/24/19
3FG Attempts	2	at Boston College 01/07/20, vs Arizona St. 11/24/19
FT Attempts	1	vs Monmouth 11/11/22

#### **COLEMAN 2022-23 GAME-BY-GAME**

				Tota	al	3-Pointe	ers	Free th	rows	Reb	ound	S					
Opponent	Date	GS	MIN	FG-FGA	PCT	3FG-3FGA	PCT	FT-FTA	PCT	OFF DE	F TOT	AVG	PF A	A T	O BLK	STL	PTS AVG
Monmouth	11/11/2022		08:30	0-1	.000	0-1	.000	0-1	.000	0 (	0 0	0.0	1	2	1 0	0	0.0
Totals		0	08:30	0-1	.000	0-1	.000	0-1	.000	0 (	0	0.0	1	2 :	1 0	0	0.0

Games Played	Minutes/ game	Points/ game	FG Pct	3FG Pct	FT Pct	Rebounds/ game	Assists/ game	Turnovers/ game	Assist/Turnover ratio	Steals/ game	Blocks/ game
1	8.5	0.0	0.0	0.0	0.0	0.0	2.0	1.0	2.0	0.0	0.0



## 13 RYAN DUNN

Freshman • Guard • 6-8 • 208 Freeport, N.Y. • Perkiomen School

#### 2022-23 HIGHLIGHTS

• Tallied 13 points, six rebounds, three blocks and two steals in collegiate debut vs. Monmouth (11/11/22)

#### **DUNN CAREER STATISTICS**

			Field C	Goals	3-Poi	nt	F-Thr	ows		Rebo	und	s						Sco	ring
SEASON TE	AM GP-G	S MIN/AVO	FG-FGA	FG%	3FG-3FGA	3FG%	FT-FTA	FT%	OFF	DEF	тот	AVG	PF-FO	Α	то	BLK	STL	PTS	AVG
2022-23 U'	Va 1-0	27/26.7	5-6	.833	1-1	1.000	2-4	.500	1	5	6	6.0	3-0	2	0	3	2	13	13.0
TOTAL	1-0	27/26.7	5-6	.833	1-1	1.000	2-4	.500	1	5	6	6.0	3-0	2	0	3	2	13	13.0

**Single Game Highs** 

Statistic	Value	
Points	13	vs Monmouth 11/11/22
Rebounds	6	vs Monmouth 11/11/22
Assists	2	vs Monmouth 11/11/22
Steals	2	vs Monmouth 11/11/22
Blocks	3	vs Monmouth 11/11/22
FG Made	5	vs Monmouth 11/11/22
FG Attempts	6	vs Monmouth 11/11/22
3FG Made	1	vs Monmouth 11/11/22
3FG Attempts	1	vs Monmouth 11/11/22
FT Made	2	vs Monmouth 11/11/22
FT Attempts	4	vs Monmouth 11/11/22

#### **DUNN 2022-23 GAME-BY-GAME**

				Tota	al	3-Point	ers	Free th	rows	F	Rebo	unds	5						
Opponent	Date	GS	MIN	FG-FGA	PCT	3FG-3FGA	PCT	FT-FTA	PCT	OFF	DEF	тот	AVG	PF A	то	BLK	STL	PTS	AVG
Monmouth	11/11/2022		26:42	5-6	.833	1-1	1.000	2-4	.500	1	5	6	6.0	3 2	0	3	2	13	13.0
Totals		0	26:42	5-6	.833	1-1	1.000	2-4	.500	1	5	6	6.0	3 2	0	3	2	13	13.0

Games Played	Minutes/ game	Points/ game	FG Pct	3FG Pct	FT Pct	Rebounds/ game	Assists/ game	Turnovers/ game	Assist/Turnover ratio	Steals/ game	Blocks/ game
1	26.7	13.0	83.3	100.0	50.0	6.0	2.0	0.0	2.0	2.0	3.0



## **21 KADIN SHEDRICK**

RS Junior • Forward • 6-11 • 231 Holly Springs, N.C. • Holly Springs

#### 2022-23 HIGHLIGHTS

- Tallied 10 points, seven rebounds, two steals and two blocks vs. NCCU (11/7/22)
- Scored nine points along with a game-high seven rebounds vs. Monmouth (11/11/22)

#### **SHEDRICK CAREER STATISTICS**

				Field G	oals	3-Poir	nt	F-Thre	ows		Rebo	unds	i						Sco	ring
SEASON	TEAM	GP-GS	MIN/AVG	FG-FGA	FG%	3FG-3FGA	3FG%	FT-FTA	FT%	OFF	DEF	TOT	AVG	PF-FO	Α	то	BLK	STL	PTS	AVG
2020-21	UVa	11-0	87/7.9	11-21	.524	0-1	.000	6-9	.667	12	12	24	2.2	14-0	3	6	4	2	28	2.5
2021-22	UVa	35-19	727/20.8	91-142	.641	0-1	.000	61-86	.709	55	123	178	5.1	97-2	8	31	67	20	243	6.9
2022-23	UVa	2-2	48/24.1	5-10	.500	0-1	.000	9-10	.900	4	10	14	7.0	5-0	2	1	3	5	19	9.5
TOTA	AL.	48-21	862/18.0	107-173	.618	0-3	.000	76-105	.724	71	145	216	4.5	116-2	13	38	74	27	290	6.0

#### Single Game Highs

g.c -u		
Statistic	Value	
Points	20	at Louisville 03/05/22
Rebounds	13	at Miami (FL) 02/19/22
Assists	2	vs Gonzaga 12/26/20, at Miami (FL) 02/19/22, vs N.C. Central 11/07/22
Steals	3	vs Navy 11/09/21, vs Monmouth 11/11/22
Blocks	6	vs Clemson 12/22/21
FG Made	8	at Duke 02/07/22, at Louisville 03/05/22
FG Attempts	9	at Louisville 03/05/22
3FG Attempts	1	vs San Francisco 11/27/20, at Houston 11/16/21, vs N.C. Central 11/07/22
FT Made	10	vs Radford 11/12/21
FT Attempts	10	vs Radford 11/12/21

#### **SHEDRICK 2022-23 GAME-BY-GAME**

				Tota	al	3-Point	ers	Free tl	nrows	I	Rebo	unds	5						
Opponent	Date	GS	MIN	FG-FGA	PCT	3FG-3FGA	PCT	FT-FTA	PCT	OFF	DEF	тот	AVG	PF	ΑT	O BLI	ST	L PTS	AVG
N.C. Central	11/07/2022	*	27:15	3-6	.500	0-1	.000	4-4	1.000	2	5	7	7.0	3	2	0 2	2	10	10.0
Monmouth	11/11/2022	*	20:54	2-4	.500	0-0	.000	5-6	.833	2	5	7	7.0	2	0	1 1	. 3	9	9.5
Totals		2	48:09	5-10	.500	0-1	.000	9-10	.900	4	10	14	7.0	5	2	1 3	5	19	9.5

	Games Played	Minutes/ game	Points/ game	PCt		FT Pct	Rebounds/ game	Assists/ game	Turnovers/ game	Assist/Turnover ratio	Steals/ game	Blocks/ game
ĺ	2	24.1	9.5	50.0	0.0	90.0	7.0	1.0	0.5	2.0	2.5	1.5



## 22 FRANCISCO CAFFARO

RS Senior • Center • 7-1 • 254 Santa Fe, Argentina • NBA Global Academy

- 2022-23 HIGHLIGHTS

   Tallied 10 points and four rebounds vs. NCCU (11/7/22)

   Missed Monmouth game due to participation with Argentina National Team at World Cup qualifier in the Dominican Republic on Nov. 10

   Scored nine points along with six rebounds for Argentina in a World Cup qualifier vs. the Dominican Republic on Nov. 10

#### **CAFFARO CAREER STATISTICS**

				Field C	Goals	3-Poir	nt	F-Thr	ows		Rebo	unds							Sco	ring
SEASON	TEAM	GP-GS	MIN/AVG	FG-FGA	FG%	3FG-3FGA	3FG%	FT-FTA	FT%	OFF	DEF	TOT	AVG	PF-FO	Α	то	BLK	STL	PTS	AVG
2019-20	UVa	20-2	150/7.5	9-17	.529	0-0	.000	10-15	.667	10	14	24	1.2	24-0	0	9	5	2	28	1.4
2020-21	UVa	17-0	117/6.9	6-12	.500	0-0	.000	8-10	.800	9	12	21	1.2	16-0	2	7	1	0	20	1.2
2021-22	UVa	35-16	620/17.7	55-105	.524	0-0	.000	41-68	.603	55	107	162	4.6	79-3	8	32	11	7	151	4.3
2022-23	UVa	1-0	10/10.2	3-3	1.000	0-0	.000	4-5	.800	1	3	4	4.0	2-0	1	0	0	0	10	10.0
тоти	<b>AL</b>	73-18	897/12.3	73-137	.533	0-0	.000	63-98	.643	75	136	211	2.9	121-3	11	48	17	9	209	2.9

Single Game Highs		
Statistic	Value	
Points	16	vs Virginia Tech 01/12/22
Rebounds	12	at Notre Dame 01/29/22
Assists	1	11 times
Steals	2	at Notre Dame 01/29/22
Blocks	2	vs Fairleigh Dickinson 12/18/21, vs Florida St. 02/26/22
FG Made	5	vs Virginia Tech 01/12/22, at Notre Dame 01/29/22
FG Attempts	9	vs Wake Forest 01/15/22, at Notre Dame 01/29/22
FT Made	6	vs Virginia Tech 01/12/22
FT Attempts	10	vs Virginia Tech 01/12/22

#### **CAFFARO 2022-23 GAME-BY-GAME**

				Tot	al	3-Pointe	ers	Free th	rows		Rebo	unds							
Opponent	Date	GS	MIN	FG-FGA	PCT	3FG-3FGA	PCT	FT-FTA	PCT	OFF	DEF	TOT AV	G PF	Α	то	BLK	STL	PTS	AVG
N.C. Central	11/07/2022		10:12	3-3	1.000	0-0	.000	4-5	.800	1	3	4 4.0	) 2	1	0	0	0	10	10.0
Totals		0	10:12	3-3	1.000	0-0	.000	4-5	.800	1	3	4 4.0	2	1	0	0	0	10	10.0

Games Played	Minutes/ game	Points/ game	FG Pct	3FG Pct	FT Pct	Rebounds/ game	Assists/ game	Turnovers/ game	Assist/Turnover ratio	Steals/ game	Blocks/ game
1	10.2	10.0	100.0	0.0	80.0	4.0	1.0	0.0	1.0	0.0	0.0



## **24 TRISTAN HOW**

Junior • Forward • 6-7 • 202 Virginia Beach, Va. • Norfolk Collegiate

#### **2022-23 HIGHLIGHTS**

• Scored three points along with three rebounds in collegiate debut vs. Monmouth (11/11/22)

#### **HOW CAREER STATISTICS**

				Field (	Goals	3-Poir	nt	F-Thr	ows		Rebo	und	5						Sco	ring
SEASON	I TEAM	GP-GS	MIN/AVG	FG-FGA	FG%	3FG-3FGA	3FG%	FT-FTA	FT%	OFF	DEF	тот	AVG	PF-FO	Α	то	BLK	STL	PTS	AVG
2022-23	UVa	1-0	5/5.0	1-1	1.000	0-0	.000	1-2	.500	1	2	3	3.0	1-0	0	0	0	0	3	3.0
тот	AL	1-0	5/5.0	1-1	1.000	0-0	.000	1-2	.500	1	2	3	3.0	1-0	0	0	0	0	3	3.0

**Single Game Highs** 

Statistic	Value	
Points	3	vs Monmouth 11/11/22
Rebounds	3	vs Monmouth 11/11/22
FG Made	1	vs Monmouth 11/11/22
FG Attempts	1	vs Monmouth 11/11/22
FT Made	1	vs Monmouth 11/11/22
FT Attempts	2	vs Monmouth 11/11/22

#### **HOW 2022-23 GAME-BY-GAME**

				Tot	:al	3-Pointe	ers	Free th	rows	Re	bound	S					
Opponent	Date	GS	MIN	FG-FGA	PCT	3FG-3FGA	PCT	FT-FTA	PCT	OFF D	EF TOT	AVG	PF A	TΟ	BLK S	TL PT	'S AVG
Monmouth	11/11/2022		05:02	1-1	1.000	0-0	.000	1-2	.500	1	2 3	3.0	1 0	0	0	0	3 3.0
Totals		0	05:02	1-1	1.000	0-0	.000	1-2	.500	1	2 3	3.0	1 0	0	0	0	3 3.0

Games Played	Minutes/ game	Points/ game	FG Pct	3FG Pct	FT Pct	Rebounds/ game	Assists/ game	Turnovers/ game	Assist/Turnover ratio	Steals/ game	Blocks/ game
1	5.0	3.0	100.0	0.0	50.0	3.0	0.0	0.0	0.0	0.0	0.0



#### 2022-23 Virginia Men's Basketball Combined Team Statistics All games

Page 1/1 as of Nov 12, 2022

**Game Records** 

Record	Overall	Home	Away	Neutral
ALL GAMES	2-0	2-0	0-0	0-0
CONFERENCE	0-0	0-0	0-0	0-0
NON-CONFERENCE	2-0	2-0	0-0	0-0

**Score by Periods** 

Team	1st	2nd	ОТ	тот
Virginia	80	82	0	162
Opponents	51	52	0	103

#### **Team Box Score**

	DI				Tota	al	3-Poi	nt	F-Th	ow		Rebo	ound	s								
NO.	Player	GP-GS	MIN	AVG	FG-FGA	FG%	3FG-3FGA	3FG%	FT-FTA	FT%	OFF	DEF	тот	AVG	PF	DQ	Α	то	BLK	STL	PTS	AVG
4	FRANKLIN, Armaan	2-2	53:14	26.6	8-15	.533	6-11	.545	7-8	.875	1	6	7	3.5	4	0	1	2	0	0	29	14.5
13	DUNN, Ryan	1-0	26:42	26.7	5-6	.833	1-1	1.000	2-4	.500	1	5	6	6.0	3	0	2	0	3	2	13	13.0
22	CAFFARO, Francisco	1-0	10:12	10.2	3-3	1.000	0-0	.000	4-5	.800	1	3	4	4.0	2	0	1	0	0	0	10	10.0
21	SHEDRICK, Kadin	2-2	48:09	24.1	5-10	.500	0-1	.000	9-10	.900	4	10	14	7.0	5	0	2	1	3	5	19	9.5
11	MCKNEELY, Isaac	2-0	50:18	25.2	6-12	.500	5-10	.500	1-3	.333	0	3	3	1.5	1	0	1	1	1	0	18	9.0
2	BEEKMAN, Reece	2-2	47:32	23.8	5-14	.357	3-7	.429	4-4	1.000	1	4	5	2.5	5	0	11	5	2	3	17	8.5
5	VANDER PLAS, Ben	2-0	42:03	21.0	5-9	.556	4-7	.571	3-5	.600	0	7	7	3.5	2	0	5	0	2	1	17	8.5
0	CLARK, Kihei	2-2	54:34	27.3	6-13	.462	4-9	.444	1-4	.250	1	2	3	1.5	2	0	12	2	0	2	17	8.5
1	GARDNER, Jayden	2-2	35:27	17.7	3-11	.273	0-0	.000	6-9	.667	7	7	14	7.0	4	0	1	0	0	0	12	6.0
10	MURRAY, Taine	2-0	18:17	9.1	3-6	.500	1-3	.333	0-0	.000	0	1	1	0.5	2	0	1	0	1	0	7	3.5
24	HOW, Tristan	1-0	05:02	5.0	1-1	1.000	0-0	.000	1-2	.500	1	2	3	3.0	1	0	0	0	0	0	3	3.0
12	COLEMAN, Chase	1-0	08:30	8.5	0-1	.000	0-1	.000	0-1	.000	0	0	0	0.0	1	0	2	1	0	0	0	0.0
Tea	m										4	1	5					2				
Tot	al	2	400		50-101	.495	24-50	.480	38-55	.691	21	51	72	36.0	32	0	39	14	12	13	162	81.0
Op	ponents	2	400		38-94	.404	11-30	.367	16-29	.552	14	34	48	24.0	46	0	13	29	4	9	103	51.5

#### **Team Statistics**

	UVA	OPF
Scoring	162	103
Points per game	81.0	51.5
Scoring margin	+29.5	-
Field goals-att	50-101	38-94
Field goal pct	.495	.404
3 point fg-att	24-50	11-30
3-point FG pct	.480	.367
3-pt FG made per game	12.0	5.5
Free throws-att	38-55	16-29
Free throw pct	.691	.552
F-Throws made per game	19.0	8.0
Rebounds	72	48
Rebounds per game	36.0	24.0
Rebounding margin	+12.0	-
Assists	39	13
Assists per game	19.5	6.5
Turnovers	14	29
Turnovers per game	7.0	14.5
Turnover margin	+7.5	-
Assist/turnover ratio	2.8	0.4
Steals	13	9
Steals per game	6.5	4.5
Blocks	12	4
Blocks per game	6.0	2.0
Winning streak	2	-
Home win streak	2	-
Attendance	26725	0
Home games-Avg/Game	2-13363	0-0
Neutral site-Avg/Game		0-0

#### **Team Results**

Date	Opponent		Score	Att.
11/07/2022	N.C. Central	W	73-61	13238
11/11/2022	Monmouth	W	89-42	13487





#### 2022-23 Virginia Men's Basketball Team Game-by-Game All games

Page 1/1 as of Nov 12, 2022

					3-Pointe	ers	Free th	rows		Rebo	ound	s							
Opponent	Date	Score	FG-FGA	PCT	3FG-3FGA	PCT	FT-FTA	PCT	OFF	DEF	тот	AVG	PF	Α	то	BLK	STL	PTS	AVG
N.C. Central	11/07/2022	73-61 W	20-47	.426	11-25	.440	22-30	.733	10	27	37	37.0	12	16	8	4	4	73	73.0
Monmouth	11/11/2022	89-42 W	30-54	.556	13-25	.520	16-25	.640	11	24	35	36.0	20	23	6	8	9	89	81.0
Total		162	50-101	.495	24-50	.480	38-55	.691	21	51	72	36.0	32	39	14	12	13	162	81.0
Opponents		103	38-94	.404	11-30	.367	16-29	.552	14	34	48	24.0	46	13	29	4	9	103	51.5

#### Virginia Averages

g										
Games Played	Points/ game	FG Pct	3FG Pct	FT Pct	Rebounds/ game	Assists/ game	Turnovers/ game	Assist/Turnover ratio	Steals/ game	Blocks/ game
2	81.0	49.5	48.0	69.1	36.0	19.5	7.0	2.8	6.5	6.0





#### 2022-23 Virginia Men's Basketball Opponents Game-by-Game All games

Page 1/1 as of Nov 12, 2022

			Tota	ıl	3-Pointe	ers	Free th	rows		Rebo	ound	s							
Opponent	Date	Score	FG-FGA	PCT	3FG-3FGA	PCT	FT-FTA	PCT	OFF	DEF	TOT	AVG	PF	Α	то	BLK	STL	PTS	AVG
N.C. Central	11/07/2022	73-61 W	22-53	.415	8-19	.421	9-14	.643	8	19	27	27.0	25	8	8	4	6	61	61.0
Monmouth	11/11/2022	89-42 W	16-41	.390	3-11	.273	7-15	.467	6	15	21	24.0	21	5	21	0	3	42	51.5
Total		103	38-94	.404	11-30	.367	16-29	.552	14	34	48	24.0	46	13	29	4	9	103	51.5
Virginia		162	50-101	.495	24-50	.480	38-55	.691	21	51	72	36.0	32	39	14	12	13	162	81.0

**Opponents Averages** 

- pp - m - m - m - g - s											
Games Played	Points/ game	FG Pct	3FG Pct	FT Pct	Rebounds/ game	Assists/ game	Turnovers/ game	Assist/Turnover ratio	Steals/ game	Blocks/ game	
2	51.5	40.4	36.7	55.2	24.0	6.5	14.5	0.4	4.5	2.0	





### 2022-23 Virginia Men's Basketball Points-rebounds-assists All games

Page 1/1 as of Nov 12, 2022

Opponent	Date	Score		0	1	2 DEEKMAN DE	4 EDANKLIN A	5 VANDER DI A	10	11	12	13	21	22 CAFFARO.FR
N.C. Central	11/07/2022	73-61	W	9-2-5	3-9-0	10-3-5	21-4-1	7-4-2	0-1-0	3-1-0	DNP	DONN, KTAN DNP	10-7-2	10-4-1
Monmouth	11/11/2022	89-42	W	8-1-7	9-5-1	7-2-6	8-3-0	10-3-3	7-0-1	15-2-1	0-0-2	13-6-2	9-7-0	DNP

Opponent	Date	Score		24 HOW,TRISTA
N.C. Central	11/07/2022	73-61	W	DNP
Monmouth	11/11/2022	89-42	W	3-3-0

