

# BAYLOR

**MEN'S BASKETBALL** 



**BIG 12 CONFERENCE** 

GAME 22

4/4 BAYLOR (18-3, 6-2 Big 12) vs. NR WEST VIRGINIA (13-7, 2-5 Big 12)



Jan. 31, 2022 • 8:00 p.m. CT • Watch: ESPN and ESPN App • Listen: ESPN Central Texas & TuneIn App Waco, Texas • Ferrell Center (10,284) • Social Media: @BaylorMBB | #SicEm | #CultureofJOY

### MEDIA INFORMATION

TV: ESPN and ESPN App

Talent: Jon Sciambi (pxp), Fran Fraschilla (analyst) Kris Budden (reporter)

BU Radio: Learfield / 1660 AM & 92.3 FM Central Texas
Talent: John Morris (pxp), Pat Nunley (analyst)
Satellite Radio: Sirius 84, XM 84, Internet 84

Social Media: @BaylorMBB | #SicEm | #CultureofJOY All-Time Series Baylor is 13-8

Waco Baylor is 5-3
Morgantown Baylor is 6-4
Neutral Baylor is 2-1
Drew Era Baylor is 13-8

First Meeting 12/23/11 – BU 83-81 07 (Las Vegas)
Last Season 3/2/21 – BU 94-89 07 (Morgantown)
This Season 1/18/22 – BU 77-68 (Morgantown)

### 2021-22 SCHEDULE & RESULTS

DATE	BU	OPP	OPPONENT	TV TI	ME/SCORE
N12	8/8	_	INCARNATE WORD	ESPN+	W, 87-60
N15	9/8	_	NICHOLLS STATE	ESPN+	W, 89-60
N17	9/8	_	CENTRAL ARKANSAS	ESPN+	W, 92-47
N20	9/8	_	STANFORD	ESPN+	W, 86-48
N24	6/5	_	vs. Arizona State <sup>1</sup>	ESPN2	W, 75-63
N25	6/5	_	vs. VCU <sup>1</sup>	ESPN	W, 69-61
N26	6/5	rv/rv	vs. Michigan State <sup>1</sup>	ESPN	W, 75-58
D4	4/4	_	ARKANSAS-PINE BLUFF	ESPN+	W, 99-54
D12	2/2	6/6	VILLANOVA <sup>2</sup>	ABC	W, 57-36
D18	1/1	_	at Oregon	ESPN2	W, 78-70
D20	1/1	_	ALCORN STATE	ESPN+	W, 94-57
D28	1/1	-	NORTHWESTERN STATE	ESPN+	W, 104-68
J1	1/1	8/8	• at Iowa State	ESPNU	W, 77-72
J4	1/1	rv/rv	<ul> <li>OKLAHOMA</li> </ul>	ESPN2	W, 84-74
J8	1/1	_	at TCU	ESPN+	W, 76-64
J11	1/1	19/19	<ul> <li>TEXAS TECH</li> </ul>	ESPN2	L, 62-65
J15	1/1	_	<ul> <li>OKLAHOMA STATE</li> </ul>	ESPN	L, 54-61
J18	5/6	rv/rv	<ul> <li>at West Virginia</li> </ul>	ESPN2	W, 77-68
J22	5/6	rv/rv	<ul> <li>at Oklahoma</li> </ul>	ESPN+	W, 65-51
J25	4/4	_	<ul> <li>KANSAS STATE</li> </ul>	ESPN+	W, 74-49
J29	4/4	rv/rv	at Alabama <sup>3</sup>	ESPN	L, 78-87
J31	_	_	WEST VIRGINIA	ESPN	8 pm
F5	_	_	• at Kansas	ESPN	3 pm
F9	_	_	<ul> <li>at Kansas State</li> </ul>	ESPN+	7 pm
F12	_	_	<ul> <li>TEXAS</li> </ul>	ESPN/2	11 am
F16	_	_	<ul> <li>at Texas Tech</li> </ul>	ESPN2/U	8 pm
F19	_	_	• TCU	ESPN/2/U	1 pm
F21	_	_	<ul> <li>at Oklahoma State</li> </ul>	ESPN/2	8 pm
F26	_	_	<ul> <li>KANSAS</li> </ul>	ESPN	7 pm
F28	-	_	• at Texas	ESPN	8 pm
M5	_	_	• IOWA STATE	ESPN2	5 pm
M9-12	_	_	Big 12 Championship <sup>4</sup>	TBD	TBD
			5 Fremenip		

### **SCHEDULE KEY**

- 1 Bad Boy Mowers Battle 4 Atlantis (Paradise Island, Bahamas)
- 2 Big East-Big 12 Battle at Ferrell Center (Waco, Texas)
- 3 Big 12/SEC Challenge at Coleman Coliseum (Tuscaloosa, Ala.)
- 4 Big 12 Championship at T-Mobile Center (Kansas City)
  Rankings: AP/Coaches at time of game; All times Central

# BAYLOR ATHLETICS COMMUNICATIONS DAVID KAYE Assistant AD

254-709-5147 • David\_Kaye@baylor.edu

### STORY LINES

- No. 4 Baylor looks to bounce back from its first non-conference loss in 813 days when it hosts West Virginia for the 95th-anniversary Immortal Ten Game at 8 p.m. CT Monday on ESPN.
- Baylor is 13-8 all-time against West Virginia, including a 5-1 mark over the last 4 seasons (2-0 in Waco).
- BU is looking to sweep the home-and-home with WVU for a 4th time (2013, 2015, 2019).
- The Bears won 77-68 when facing WVU in Morgantown on Jan. 18. James Akinjo and Jeremy Sochan
  missed the game with injuries, but LJ Cryer (25) and Matthew Mayer (20) both scored career-highs.
- Baylor's 18-3 record is its lowest winning percentage through 21 games since 2018-19. BU was 20-1 in 2020 & 2021. The Bears are a combined 58-5 through their first 21 games over the last 3 seasons.
- BU is 33-2 vs. unranked teams over the last 2 seasons (+22.1 avg margin) with all wins by 5+ points.
- Baylor is coming off an 87-78 loss at Alabama on Saturday. BU's allowed 1.26 points-per-possession, its worst since March 14, 2019 vs. Iowa State (1.31 PPP), including 22-of-28 on 2-point field goals.
- BU looks to start 7-2 or better in Big 12 play for a 3rd-straight season (once in first 23 seasons 2012).
- Jeremy Sochan had career-highs of 17 points and 32 minutes and added 8 rebounds at Alabama. The Bears also got a full game from James Akinjo (32 minutes) for the first time since his Jan. 11 injury.
- BU is playing its 299th game as a ranked team under Drew BU was ranked in 2 of 2,197 games over the program's 97 seasons prior to Drew. Since January 2010, BU has been ranked in 284 of 421 games.
- Baylor has been No. 1 ranked in 4 of the last 6 seasons (Gonzaga, Duke and Kansas are only others).
- Baylor's 34-6 Big 12 conference record over the last 3 seasons is the best of any Power-5 team.
- Baylor's 46-5 record over the last 2 seasons is the nation's best among Power-5 teams, and the Bears'
   72-9 record over the last 3 seasons is 2nd-best nationally, trailing only Gonzaga (79-5).
- BU is 15-0 this season when winning points off turnovers and 14-0 when winning points in the paint.
- Baylor is the nation's only team ranked top-40 in scoring offense (30th) and scoring defense (20th).
- Baylor ranks top-25 nationally in scoring margin (5th, +18.0), assists (11th, 17.2), steals (12th, 9.6), rebounding margin (21st, +7.2), turnovers forced (19th, 17.2), turnover margin (23rd, +4.0), offensive rebound percentage (5th, 37.7) FG% (25th, .481) and effective FG% (18th, .552).
- Over the last 3 seasons, Baylor is 61-3 when leading at the half and 72-5 when taking a 2nd-half lead.
- BU has forced 10+ turnovers in 29-straight games, including 12+ TOs in 20 of 21 games this season.
- BU is 21-2 in home games over the last 2 seasons, with an average scoring margin of +24.8.
- Baylor is 35-3 at home over the last 3 seasons, with two losses by 3 points against ranked teams.
- Baylor is on a school-record streak of 41-straight weeks top-10 ranked (top-5 ranked in 38 of those).
- BU is on a school-record streak of 49-straight weeks ranked in the AP Top 25 (previous record was 25). It's the nation's 3rd-longest active streak behind Gonzaga (107) and Villanova (52).
- Baylor has been ranked in all 25 spots in the AP Top 25 at some point in the last 7 years.

TEARA INCORDA A TION

 BU has defeated 3 currently top-25 ranked teams this season – No. 10 Michigan State (75-58 in Battle 4 Atlantis title game), No. 14 Villanova (57-36 in Waco) and No. 23 Iowa State (77-72 in Ames).

TEAM INFORMATION			BAYLOR 2021-22 STATS						
<b>BAYLOR</b> (18-3	0.0 D:- 10)	#	P	NAME	YR	PPG	RPG	APG	MPG
	_	4	G	LJ Cryer	So.	13.9	1.6	1.7	26.5
Ranking	4th — AP, 4th — Coaches	11	G	James Akinjo	Sr.	12.9	2.5	5.7	31.1
Head Coach	Scott Drew (Butler, 1993)	10	G	Adam Flagler	Jr.	12.7	2.2	3.5	28.8
Career Record	408-229 (20th season)	2	G	Kendall Brown	Fr.	10.1	4.7	2.0	25.8
BU Record	388-218 (19th season)	24	F	Matthew Mayer	Sr.	9.9	4.6	1.2	22.3
vs. WVU	13-8	1	F	Jeremy Sochan	Fr.	8.3	5.8	1.9	22.4
		23	F	J. Tchamwa Tchatchou	Jr.	7.9	7.3	0.8	21.2
<b>WEST VIRGI</b>	NIA (13-7, 2-5 Big 12)	0	F	Flo Thamba	Sr.	4.8	4.6	1.0*	17.6
Ranking	NR — AP, NR — Coaches	5	F	Jordan Turner	So.	2.5	1.5	0.6	6.6
Head Coach	Bob Huggins (West Virginia, 1977)	3	G	Dale Bonner	Jr.	2.3	1.1	1.6	13.6
Career Record	913-389 (40th season)	32	F	Zach Loveday	So.	1.2	0.8	0.3*	4.0
WVU Record	323-178 (15th season)	14	G	Mitchell Paul	Sr.	1.2	0.9	0.0	2.0
	8-13	21	G	Kijana Love	Sr.	0.0	0.4	0.2	1.7
vs. Baylor	- · · ·	20	F	Austin Sacks	So.	0.0	0.0	0.0	1.8
SID Bryan I	Messerly — bryan.messerly@mail.wvu.edu	*-	bloc	ks per game					

### **PRONUNCIATIONS**

James AKINJO	uh-KIN-jo
John JAKUS	JAYK-us
KIJANA Love	ki-JAH-na
Matthew MAYER	MYE-er
Jeremy SOCHAN	SO-han
Jonathan TCHAMWA	TCHATCHOUA

CHAM-wuh CHA-chew-wuh

Flo THAMBA THOM-buh

## **BAYLOR IN THE RANKINGS (2021-22)**

DATEO			, (202122)
WEEK	W/L	AP	COACHES
Preseason	0-0	8th (992)	8th (542)
Nov. 15	1-0	9th (1,010)	8th (542)
Nov. 22	4-0	6th (1,154)	5th (635)
Nov. 29	7-0	4th (1,324)	4th (693; 2)
Dec. 6	8-0	2nd (1,421)	2nd (751; 3)
Dec. 13	9-0	1st (1,525; 61)	1st (797; 30)
Dec. 20	10-0	1st (1,524; 60)	1st (800; 32)
Dec. 27	11-0	1st (1,525; 61)	1st (800; 32)
Jan. 3	13-0	1st (1,525; 61)	1st (800; 32)
Jan. 10	15-0	1st (1,525; 61)	1st (800; 32)
Jan. 17	15-2	5th (1,238)	6th (642)
Jan. 24	17-2	4th (1,335)	4th (690)
Jan. 31	18-3		

### 2021-22 HONORS

### **JAMES AKINJO**

Midseason All-America First Team (*Sporting News*) Wooden Award Midseason Top 25

Naismith Trophy Watch List

Lute Olson Award Midseason Watch List 2021 Battle 4 Atlantis MVP

Big 12 Newcomer of the Week (Jan. 10)

Big 12 Player of the Week (Jan. 3)

Preseason All-America Honorable Mention (The Athletic)
Preseason All-Big 12 Honorable Mention

### **KENDALL BROWN**

Big 12 Newcomer of the Week (Dec. 20) 2021 Battle 4 Atlantis All-Tournament Team Preseason Big 12 Freshman of the Year

### **ADAM FLAGLER**

Naismith Trophy Watch List Wooden Award Preseason Top 50 Watch List Big 12 Player of the Week (Jan. 10) Preseason All-America Honorable Mention (The Athletic)

### **MATTHEW MAYER**

Lute Olson Award Watch List

Naismith Trophy Watch List Wooden Award Preseason Top 50 Watch List Preseason All-Big 12 Team

## JONATHAN TCHAMWA TCHATCHOUA

Naismith Defensive Player of the Year Watch List

### **QUICK HITS**

- Baylor has built leads of 11+ points in 25 of 27 games since the start of the 2021 NCAA Tournament.
- BU has built double-digit leads in 70 of 81 games over the last 3 seasons (46 of 51 last 2 seasons).
- Baylor is 4-0 in Big 12 road games this season, while the rest of the league is a combined 12-22.
- For a second-straight season, Baylor was one of the nation's final two undefeated teams.
- BU went 305 days between losses, the longest in program history (March 12, 2021 Jan. 11, 2022).
- BU had a 36-game non-conference winning streak with 813 days between losses (Nov. 8, 2019 Jan. 29, 2022).
- BU went 1,038 days without consecutive losses before dropping back-to-back games Jan. 11 and Jan. 15.
- Baylor became the first program to start consecutive seasons 15-0 since Syracuse in 2010-11 and 2011-12.
- Head coach Scott Drew is in his 19th season at Baylor with a school-record 388 career victories, including a 17-8 mark in NCAA Tournaments, which is the 7th-best mark among active coaches.
- BU ranks 5th nationally in KenPom's offensive rebound pct (37.7), its 8th-straight year ranked top-10.
- Baylor and Kansas are the only Power-5 schools to win 18+ games every year since 2008.
- Baylor's streak of 9 consecutive postseasons is tied as the nation's 7th-longest active streak.
- Baylor has won 20+ games in 12 of the last 14 seasons after recording only three 20-win seasons in the previous 100 years of Baylor Basketball (1946, 1948, 1988).
- Baylor is 91-6 when leading at halftime over the last 5 seasons (61-3 over last 3 seasons, 24-0 last season).
- Baylor has won 90% of its games when leading at the half since 2011-12 (208-22).
- BU is 72-5 when leading at any point in the 2nd half of a game over the last 3 seasons.
- Baylor is 263-102 over the last 10+ seasons, averaging 24.5 wins per season since 2011-12.
- Baylor's 263 wins since 2011-12 are second-most in the Big 12 behind only Kansas (302).
- Baylor is 354-149 since 2007-08, the first year Drew's staff had a full allotment of scholarships.
- Five of Baylor's players have used or are currently using a redshirt year. Two after transferring to BU (Flagler, Tchamwa Tchatchoua), one before transferring (Bonner) and two as freshmen — Turner and Langston Love.
- Ten of Baylor's 11 starting point guards under Drew have earned All-Big recognition (16 of last 17 seasons).
- Baylor is 1 of 10 teams nationally to appear in every postseason since 2012 (7 NCAAs, 2 NITs).
- Baylor has the nation's 9th-longest active streak with at least one 3-point FG made in 983 straight games the last time Baylor failed to make a 3-pointer was more than 30 years ago, on Feb. 21, 1990 vs. Texas Tech (0-8).
- Baylor has won 8 tournament titles under Drew 2007 Paradise Jam, 2011 Las Vegas Classic, 2013 NIT, 2016 & 2021 Battle 4 Atlantis, 2017 Hall of Fame Classic, 2019 Myrtle Beach Invitational and 2021 NCAA Championship.

### **NOTEABLE STREAKS**

- Baylor has taken a lead in 107-consecutive games (last wire-to-wire loss Dec. 1, 2018 at Wichita State).
- BU has won 58-straight when shooting a higher percentage than its opponent (last loss March 2, 2019 at K-State).
- Baylor has won 35-straight games when shooting 50% or higher (last loss March 18, 2018 vs. Mississippi State).
- Baylor has won 34-straight games when scoring 80+ points (last loss Jan. 5, 2019 vs. TCU).
- Baylor has had at least 3 players make 3-pointers in 24-consecutive games (last on March 27, 2021 vs. Villanova).
- Baylor has made 3+ 3-pointers in 110-consecutive games (last on Nov. 23, 2018 vs. Ole Miss).
- Baylor has won 9-consecutive games against AP Top-10 ranked opponents (last loss Feb. 22, 2020 vs. Kansas).
- Baylor has won 9-consecutive neutral-site games (last loss Nov. 8, 2019 vs. Washington in Alaska).
- Baylor has won 21-consecutive non-conference home games (last loss Dec. 18, 2018 vs. SFA).

	20	21-22 BAYLOR BASK	(FIB)	ALL R	OSTE	R		
	NO.	NAME	POS.	HT.	WT.	CL.	EXP.	HOMETOWN/HIGH SCHOOL (PREVIOUS COLLEGE)
	0	Flo Thamba	F	6-10	250	Sr.	3L	Kinshasa, Democratic Republic of Congo/Mountain Mission School
	1	Jeremy Sochan	F	6-9	230	Fr.	HS	Milton Keynes, England/Orange Academy
	2	Kendall Brown	G/F	6-8	205	Fr.	HS	Cottage Grove, Minn./Sunrise Christian
	3	Dale Bonner	G	6-2	170	Jr.#	TR	Shaker Heights, Ohio/Shaker Heights HS (Fairmont State)
	4	LJ Cryer	G	6-1	190	So.	1L	Katy, Texas/Morton Ranch HS
	5	Jordan Turner	G/F	6-8	195	So.#	1L	Houston, Texas/Sunrise Christian
	10	Adam Flagler	G	6-3	185	Jr. <sup>%</sup>	1L	Duluth, Ga./Duluth HS (Presbyterian)
	11	James Akinjo	G	6-1	190	Sr.	TR	Oakland, Calif./Salesian HS (Georgetown/Arizona)
	13	Langston Love	G	6-5	210	Fr.	HS	Universal City, Texas/Montverde Academy
	14	Mitchell Paul	G	6-0	175	Sr.	HS	Leawood, Kan./Kansas City Christian
	20	Austin Sacks	F	6-7	200	So.	TR	Encino, Calif./Oakwood HS (Santa Clara)
	21	Kijana Love	G	6-1	170	Sr.	TR	Universal City, Texas/Steele HS (New Hampshire/St. Edward's)
	23	Jonathan Tchamwa Tchatchou	a F	6-8	250	Jr. <sup>%</sup>	1L	Douala, Cameroon/NBA Global Academy - Australia (UNLV)
	24	Matthew Mayer	G/F	6-9	225	Sr.	3L	Austin, Texas/Westlake HS
	32	Zach Loveday	F	7-0	240	So.	1L	Gallipolis, Ohio/Huntington Prep
П								

# - sat out 2018-19 as redshirt % - sat out 2019-20 season as redshirt

### **COACHING STAFF**

Head Coach: Scott Drew (Butler, 1993), 19th season at Baylor (20th season as Division I head coach)

Associate Head Coach: Jerome Tang (Charter Oak State, 2007), 19th season at Baylor

Assistant Coach: Alvin Brooks III (Idaho State, 2002), 6th season at Baylor

Assistant Coach: John Jakus (Trinity International, 1999), 5th season at Baylor

Special Assistant & Director of Player Development: Jared Nuness (Valparaiso, 2001), 12th season at Baylor

Special Assistant to the Head Coach: Bill Peterson (Eckerd, 1979), 5th season at Baylor Director of Basketball Operations: Aditya Malhotra (Baylor, 2006), 9th season at Baylor

Director of Video Operations: Ty Beard (Baylor, 2009), 5th season at Baylor

Director of Recruiting Operations: Jason Smith (Baylor, 2011), 1st season at Baylor

### REMEMBERING THE IMMORTAL TEN

- BU will honor the 95th anniversary of the 1927 Immortal Ten team. That season was canceled after the team bus
  was hit by a train while traveling to Austin, killing 10 of 22 players, coaches and fans in the Baylor travel party.
- BU players will wear the last names of the Immortal Ten on the backs of their jerseys.
- Jack Castellaw, a senior from Ennis, was the team's official scorekeeper. He loved traveling with the basketball
  team and naturally wouldn't miss this important game. Baylor's Castellaw Communications Center is named for
  him; his friend Dave Cheavens, BA '33, a Lariat editor who was also on the bus that day, dedicated the final years
  of his life to raising money for the building.
- Sam Dillow, a junior from Fort Worth, was a Baylor Chamberman as well as a starting guard who had captained
  the team the year before. Sam's parents, who had attended Baylor as well, were planning to celebrate his 22nd
  birthday with him a week later in Fort Worth when the team played TCU.
- Merle Dudley, a second-year law student from Abilene and the only yell leader who planned to attend that game.
   Merle lived with five of of those on the bus, including three of those who perished (Castellaw, Dillow, and Hannah).
- L.R. "Ivey" Foster, Jr., a freshman from Taylor who had been named sports editor for the Lariat just a week earlier. Ivey had been hitchhiking to Austin through the freezing January rain when the bus driver saw him and picked him up. The Lariat's coverage of the crash had to include the death of their own reporter.
- Robert "Bob" Hailey, a sophomore from Lott and substitute guard. The first in his family to attend college, Bob
  was known as "Smilin' Bob" due to his ever-present grin. He had just joined Baylor Chamber, and was to have been
  initiated the next week.
- Robert "Bob" L. Hannah, Jr., a junior from Waco and starting guard. His parents had relocated to St. Louis for his father's engineering job. His best friend? William Winchester.
- James Clyde "Abe" Kelley, a substitute forward on the basketball team and captain-elect of the football team.
   He was studying business administration and was working at a local fire department to pay for housing. Kelley had seen the train coming just before impact and, rather than save himself, pushed his childhood friend and roommate, Weir Washman, out the window. Abe left behind his parents, nine siblings, and longtime girlfriend Dorris Roberts.
- Willis Murray, a junior from Gatesville, substitute guard and team manager. Though he served as manager most
  of the time, he was happy to be part of the team. Much of his interest in basketball came from his friendship with
  teammate Jim Walker, a high school classmate. Willis had come to Baylor at age 16 and was earning both a bachelor
  of arts and a law degree. He left behind his parents, five siblings, a girlfriend, and his childhood pony, Snip.
- James "Jim" Walker, a junior from Gatesville and a forward on the team. He had come from a large, humble
  family, and his basketball, football and track skills gave him the opportunity to study business administration.
  Unlike his outgoing, prank-playing teammates, Jim was often the quiet one of the group.
- William Winchester, a senior from Waco and substitute center and guard. William was majoring in history and
  French, was in the top 10% of his class, and was a leader in the local Boy Scout order. He left behind at Baylor his
  twin brother, Robert, and their younger brother, Albert.
- One of 12 survivors of the tragedy was John "Killer" Kane, a football and basketball player who graduated in 1928
  and went on to serve as a Colonel in the Army Air Corps in World War II. He was awarded the Medal of Honor after
  leading a daring air raid against Nazi petroleum reserves dubbed Operation Tidal Wave. Four others in the raid were
  awarded the Medal of Honor, making it the most highly-decorated single engagement in the nation's history.

### **PREVIOUS IMMORTAL TEN GAMES**

- Baylor began the annual tradition of playing Immortal Ten Games for the 90th anniversary in 2017. This year's game will mark the fourth time the Bears have been top-10 ranked out of six Immortal Ten Games.
- Jan. 17, 2017 #6 **Baylor** 74, Texas 64
- Jan. 22, 2018 Kansas State 90, Baylor 83
- Jan. 19, 2019 Baylor 73, #8 Texas Tech 62
- Jan. 20, 2020 #1 Baylor 61, Oklahoma 57
- Jan. 27, 2021 #2 Baylor 107, Kansas State 59

### SERIES HISTORY VS. WEST VIRGINIA

- Monday is the 22nd all-time series meeting, all of which have been played since 2011.
- Baylor won seven of the first eight series meetings, but the Bears are 6-7 vs. WVU since then.
- BU leads the series 13-8, including a 5-3 mark in Waco.

### LAST TIME VS. WEST VIRGINIA

- Baylor was without starting point guard James Akinjo (31.1 mpg) and reserve forward Jeremy Sochan (21.9 mpg), but the short-handed Bears fought off a tough West Virginia team for a 77-68 win in Morgantown on Jan. 18.
- LJ Cryer (25) and Matthew Mayer (20) both scored career-highs, while Adam Flagler added 14 points and a game-high 7 assists). That trio combined for 20 points in the final 8 minutes as BU erased WVU's 54-53 lead.
- Dale Bonner contributed 4 assists in a season-high 26 minutes and had a game-high +18 plus-minus.

### BAYLOR PARTNERS WITH CITY OF WACO ON \$700 MILLION RIVERFRONT PROJECT

- Baylor and the City of Waco have partnered on a \$700 million riverfront development project, headlined by the \$185 million Foster Pavilion, the future home for Baylor's national champion basketball programs.
- Foster Pavilion (capacity 7,500) will be located along the Brazos River on the opposite side of I-35 from McLane Stadium.
- Groundbreaking is expected in June 2022, with the pavilion targeted for a January 2024 opening.
- Development Centers for both basketball programs are included in the 245k square foot Foster Pavilion project.



# SCOTT DREW HEAD COACH 19TH SEASON AT BAYLOR

### THE DREW FILE

### PERSONAL

Birthdate: Oct. 23, 1970 Birthplace: Kansas City, Mo.

Family: Wife, Kelly; daughter Mackenzie, sons Peyton and Brody

### **EDUCATION**

College: Butler, 1993; Valparaiso, 1994 (Master's)

### **COACHING EXPERIENCE**

1993-01 Valparaiso (assistant coach)
2001-02 Valparaiso (associate head coach)
2002-03 Valparaiso (head coach)
2003-pres. Baylor (head coach)

### THE DREW WORKSHEET

THE BREW WORKSHEET					
YEAR	SCHOOL	OVERALL	CONF.		
2002-03	Valparaiso	20-11	12-2		
2003-04	Baylor	8-21	3-13		
2004-05	Baylor	9-19	1-15		
2005-06‡	Baylor	4-13	4-12		
2006-07	Baylor	15-16	4-12		
2007-08	Baylor <sup>1</sup>	21-11	9-7		
2008-09	Baylor <sup>2</sup>	24-15	5-11		
2009-10	Baylor <sup>1</sup>	28-8	11-5		
2010-11	Baylor	18-13	7-9		
2011-12	Baylor <sup>1</sup>	30-8	12-6		
2012-13*	Baylor <sup>2</sup>	23-14	9-9		
2013-14	Baylor <sup>1</sup>	26-12	9-9		
2014-15	Baylor <sup>1</sup>	24-10	11-7		
2015-16	Baylor <sup>1</sup>	22-12	10-8		
2016-17	Baylor <sup>1</sup>	27-8	12-6		
2017-18	Baylor <sup>2</sup>	19-15	8-10		
2018-19	Baylor <sup>1</sup>	20-14	10-8		
2019-20	Baylor <sup>3</sup>	26-4	15-3		
2020-21	Baylor <sup>1</sup>	28-2	13-1		
2021-22	Baylor	18-3	6-2		
TOTAL	20th season	408-229	169-155		
BAYLOR	19th season	388-218	157-153		

- ‡ Baylor played no non-conference schedule due to NCAA sanctions.
- \* Tayon played in Individual classified to interim head coach Jerome Tang.

  NCAA Tournament Appearances | 2 NIT Appearances | 3 COVID-19 pandemic

### DDEW VC 2021 22 ODDONENTS

DREW VS. 2021-22 OPPONENTS	
OPPONENT	CAREER
Alabama	1-2
Alcorn State	4-0
Arizona State	5-0
Arkansas-Pine Bluff	3-0
Central Arkansas	4-0
Incarnate Word	1-0
Iowa State	19-13
Kansas	6-26
Kansas State	17-16
Michigan State	2-0
Nicholls State	2-0
Northwestern State	3-0
Oklahoma	17-22
Oklahoma State	21-18
Oregon	3-1
Stanford	1-0
Texas	18-21
TCU	15-4
Texas Tech	22-14
VCU	2-0
Villanova	3-0
West Virginia	13-8
CAREER W-L TOTAL	408-229

MISCELLANEOUS STATISTICS
Current Streak Lost 1
Current Home StreakWon 1
Current Neutral StreakWon 9
Current Road StreakLost 1
Last WinJan. 25 vs. K-State (74-49)
Last Home WinJan. 25 vs. K-State (74-49)
Last Neutral WinNov. 26 vs. Michigan State (75-58)
Last Road WinJan. 22 at Oklahoma (65-51)
Last LossJan. 29 at Alabama (78-87)
Last Home Loss Jan. 15 vs. Oklahoma State (54-61)
Last Neutral Loss March 12 vs. #12 OSU (74-83)
Last Road LossJan. 29 at Alabama (78-87)

### 2021-22 RECORD BY STARTING LINEUP

Akinjo (g), Flagler (g), Brown (g), Mayer (f), Thamba (f)	14-3
Flagler (g), Cryer (g), Brown (g), Mayer (f), Thamba (f)	2-0
Akinjo (g), Cryer (g), Brown (g), Mayer (f), Thamba (f)	1-0
Akinjo (g), Flagler (g), Brown (g), Sochan (f), Thamba (f)	1-0

RECORD WHEN			
HEOOHD WHEIL	202	1-22	DREW
	ALL	B12	ERA
Leading or tied at halftime Trailing at halftime	16-1 2-2	5-1 1-1	317-49 73-169
Shoot 50 percent or higher	10-0	4-0	179-12
Shoot lower than 50 percent	8-3	2-2	211-206
Shoot higher pct than opponent	15-0	5-0	334-29
Shoot lower percentage than opp	3-3	1-2	56-189
Opp. shoot lower than 50 percent	16-1	5-1	364-117
Opp. shoot 50 percent or higher	2-2	1-1	26-101
Score fewer than 60 points	1-1	0-1	17-52
Score 60-plus points	17-2	6-1	373-166
Score 70-plus points	15-1 8-0	5-0 1-0	322-71 164-12
Score 80-plus points Score 90-plus points	8-0 4-0	0-0	70-3
Score 100-plus points	1-0	0-0	26-0
Opp. score fewer than 50 points	4-0	1-0	42-1
Opp. score fewer than 60 points	8-0	2-0	146-9
Opp. score fewer than 70 points	15-2	4-2	280-57
Opp. score fewer than 80 points	18-2	6-2	369-147
Opp. score 80-plus points	0-1	0-0	21-71
Opp. score 90-plus points	0-0	0-0	3-19
More rebounds than opponent	13-2	3-2	291-83
Equal/fewer rebounds than opp.	5-1	3-0	99-135
Fewer turnovers than opp. Equal/more turnovers than opp.	13-0 5-3	2-0 4-2	212-72 178-146
Games decided by 5 or fewer pts	1-1	1-1	75-64
, ,	0-0	0-0	20-5
OT games Games as a ranked team	0-0 18-3	6-2	225-73
Games vs. AP ranked opponents	2-1	1-1	60-103
Games following a win	17-2	5-1	275-121
Games following a loss	1.1	1-1	114-97
More points in paint than opp.	14-0	4-0	274-87
Equal/fewer pts in paint than opp.	4-3	2-2	116-131
More points off TO than opp.	15-0	5-0	249-75
Equal/fewer pts off TO than opp.	3-3	2-2	141-143
More bench points than opp.	14-2	4-2	237-110
Equal/fewer bench points than opp.	4-1	2-0	153-108
More 2nd-chance points than opp.	14-2	3-1	236-113
Equal/fewer 2nd-ch. pts than opp.	4-1	3-1	154-105
Playing in November	7-0	0-0	86-15
Playing in December	5-0	0-0	89-19
Playing in January Playing in February	6-3 0-0	6-2 0-0	90-66 69-71
Playing in March	0-0	0-0	52-46
Playing in April	0-0	0-0	4-1
, • F			=

### **RANKED NO. 1 FOR THIRD-STRAIGHT SEASON**

- Baylor reached No. 1 nationally on Dec. 13, marking a third-straight season with a No. 1 national ranking.
- BU was No. 1 for the first time on Jan. 9, 2017, spent five weeks ranked No. 1 in 2019-20, was No. 1 in the preseason and week 1 coaches' polls last year and has been No. 1 for five weeks in 2021-22.
- Baylor has now been ranked No. 1 in 14 weekly polls all-time. The Bears are 19-4 when playing as a No. 1 team.
- Baylor joins Duke, Gonzaga and Kansas as the only programs ranked No. 1 in four seasons since 2016-17.

### ONE OF THE GREATEST REBUILDS IN NCAA HISTORY

- Scott Drew became Baylor head coach in 2003, starting of one of the greatest rebuilds in NCAA history.
- Drew has swept Big 12 Coach of the Year honors from the league coaches and media each of the last two seasons. He was named 2020 NBC Sports National Coach of the Year and 2017 Basketball Times National COY.
- Drew is now in his 19th season at Baylor and is the school's all-time wins leader (388).
- Drew is coaching his 607th game at Baylor (388-218). His .640 winning pct. is best in BU history among coaches with 40+ games, and he's the program's all-time wins leader with 187 more victories than any other coach.
- Baylor has a .704 winning percentage (354-149) since Drew's first year with no scholarship restrictions in 2007-08 and a .721 winning percentage (263-102) over the last 10+ seasons since 2011-12.
- Drew (51) is the youngest active collegiate head coach to win a National Championship.
- Baylor is playing its 300th game as a ranked team in Drew's 19 seasons. BU was ranked in 2 of 2,197 games over the program's first 97 seasons prior to Drew. Since January 2010, BU has been ranked in 284 of 421 games.
- In Drew's first 18 seasons at Baylor, 48 players have gone on to professional careers.

### **PROGRAM HIGHLIGHTS**

- Drew is in his 19th season at Baylor and is the school's all-time wins leader (388).
- Baylor has had a nation-leading four players selected in the NBA Draft since 2010 who weren't ranked in the ESPN100 out of high school — Quincy Acy, Ekpe Udoh, Pierre Jackson and Taurean Prince.
- Drew has graduated 55 players during his Baylor tenure, averaging 3 graduates per season.
- The Bears have advanced to postseason play in a school-record nine straight seasons (7 NCAA, 2 NIT).
- Baylor is 26-4 in regular-season tournaments since 2013-14, including 5 regular-season tournament titles.
- Drew has won 20+ games in 12 of the last 14 years the Bears had 3 seasons of 20+ wins prior to his arrival.

### FORTY-ONE STRAIGHT WEEKS AP TOP-10 RANKED

- Baylor is ranked No. 4 in the Jan. 24 AP Top 25, extending a school-record streak to 41-straight weeks top-10 ranked.
- BU has been top-5 ranked in 38 of the last 41 weeks (28-week streak was snapped with preseason No. 8 ranking).
- Baylor has been in the AP Top 25 a school-record 49-straight weeks, which is the nation's 3rd-longest active streak behind only Gonzaga (107) and Villanova (52).

### RANKED IN EVERY AP TOP 25 SPOT IN LAST 7 YEARS

- Baylor has been ranked in every AP Top 25 spot at some point in the last 7 years (since March 2, 2015).
- The Bears have been ranked in every AP Top 10 spot at some point in the last 3 years (since Dec. 16, 2019).

KANK - LAST TIME	KANK - LAST TIME
No. 1 – Jan. 10, 2022	No. 14 - March 2, 2015
No. 2 – Dec. 6, 2021	No. 15 - Feb. 1, 2016
No. 3 - March 15, 2021	No. 16 - Oct. 21, 2019
No. 4 – Jan. 24, 2022	No. 17 – Jan. 25, 2016
No. 5 – Jan. 17, 2022	No. 18 - Dec. 2, 2019
No. 6 - Nov. 22, 2021	No. 19 - Nov. 25, 2019
No. 7 - Dec. 23, 2019	No. 20 - Nov. 21, 2016
No. 8 – Oct. 18, 2021	No. 21 - Dec. 11, 2017
No. 9 - Nov. 15, 2021	No. 22 - Nov. 20, 2017
No. 10 - Dec. 16, 2019	No. 23 - Dec. 4, 2017
No. 11 - Dec. 9, 2019	No. 24 - Nov. 18, 2019
No. 12 – March 11, 2017	No. 25 - Nov. 13, 2017
No. 13 – Jan. 18, 2016	

### **NINE CONSECUTIVE WINS OVER TOP-10 TEAMS**

- Baylor is 9-0 against top-10 ranked teams over the last two seasons (4 at neutral sites, 3 on road, 2 at home).
- BU is the 6th team ever to win 9-straight vs. top-10 teams, and joined Villanova (2016-18) as the only since 2000.
- Baylor's 9-straight top-10 wins have come against No. 5 Illinois (n), No. 9 Kansas (h), No. 6 Texas (r), No. 6 West Virginia (r), No. 10 Arkansas (n), No. 6 Houston (n), No. 1 Gonzaga (n), No. 6 Villanova (h) and No. 8 Iowa State (r).

### **BIG 12'S MOST WINS IN CONFERENCE CHALLENGES**

- Baylor is 12-3 in conference challenges 7-2 in Big 12/SEC Challenge, 3-1 in Big 12/Pac-10, 2-0 in Big 12/Big East.
- Baylor's 7-2 Big 12/SEC Challenge record includes wins vs. 7 different teams Kentucky (neutral), Vanderbilt (road), Georgia (home), Ole Miss (road), Alabama (home), Florida (road) and Auburn (home).
- Baylor's 7-2 record is the best record by any team in the Big 12/SEC Challenge. OU, OSU and Texas Tech are 6-3, while Kansas is 5-3, TCU is 5-4, Texas is 4-4, Iowa State is 4-5, K-State is 3-6 and WVU is 2-7.
- Baylor's 12-3 record in conference challenges is best in the Big 12, followed by OSU at 10-6, Kansas at 9-7, Iowa State at 8-7, OU at 8-8, Texas at 7-7, TCU at 6-6, Texas Tech at 7-8, K-State at 5-10 and WVU at 4-8.

### NATION'S-BEST 19-4 VS. RANKED TEAMS OVER LAST THREE SEASONS

- Baylor is 19-4 against AP Top-25 ranked teams over the last 3 seasons.
- BU is 7-2 at home vs. ranked teams in the last 3 seasons wins vs. #12 Arizona (Dec. 2019), #18 Butler (Dec. 2019), #14 WVU (Feb. 2020), #9 Kansas (Jan. 2021), #17 Oklahoma State (March 2021), #18 Texas Tech (March 2021) and #6 Villanova (Dec. 2021), and losses by 3 points to #3 Kansas (Feb. 2020) and #19 Texas Tech (Jan. 2022).
- The record includes 12-2 away from home, with neutral wins vs. #17 Villanova (Nov. 2019), vs. #5 Illinois (Nov. 2020), vs. #18 Villanova (March 2021), vs. #10 Arkansas (March 2021), vs. #6 Houston (April 2021) and #1 Gonzaga (April 2021) and road wins at #22 Texas Tech (Jan. 2020), at #4 Kansas (Jan. 2020), at #15 Texas Tech (Jan. 2021), at #6 Texas (Feb. 2021), at #6 West Virginia (March 2021) and at #8 Iowa State (January 2022).

### **BIG 12'S SECOND-BEST ROAD MARK SINCE 2012**

- Baylor is 52-41 in Big 12 road games since 2012, 2nd-best in the league behind only Kansas (thru 1/30/22).
- BU is 43-32 in Big 12 road games since 2014, which is also second-best in the league behind only Kansas.

LAST 11 YEARS (2012-PRES.)	LAST 9 YEARS (2014-PRE
Kansas — 61-33	Kansas — 48-28
Baylor — 52-41	Baylor — 43-32
West Virginia — 33-50	West Virginia — 30-44
Kansas State — 33-61	Texas — 27-48
Texas — 32-61	Oklahoma — 25-51
Oklahoma — 29-65	Texas Tech — 22-53
Oklahoma State — 28-66	Kansas State — 22-54
Iowa State — 27-67	Oklahoma State — 22-54
Texas Tech — 23-70	Iowa State – 20-56
TCU — 14-69	TCU — 14-60

### **BEARS MAKE BIG 12 HISTORY**

• In the last three seasons, Baylor has recorded the longest winning streak in the Big 12 Conference's 26-year history (23 in 2019-20), the 3rd-longest in Big 12 history (21 in 2021-22) and tied the 5th-longest (18 in 2020-21).

### **LONGEST WINNING STREAKS IN BIG 12 HISTORY**

1. 23 - Baylor, 2019-20 2. 22 - Kansas, 1996-97 3. 21 - Baylor, 2021-22 4. 20 - Kansas, 2007-08

T5. 18 - Baylor, 2020-21; Kansas 2016-17; Kansas 2012-13; Kansas, 2010-11

### SECOND-MOST WINS AMONG BIG 12 TEAMS IN LAST DECADE

- Baylor's 263-102 record since 2011-12 trails only Kansas (302-75) among Big 12 teams (thru 1/28/22).
- West Virginia (224-136) is 3rd, Iowa State (213-140) is 4th, Oklahoma (209-136) is 5th, Texas (205-148) is 6th, Kansas State (201-152) is 7th, Oklahoma St. (194-154) is 8th, Texas Tech (193-154) is 9th and TCU (178-168) is 10th.
- Baylor has averaged 24.5 wins per season over the last 10 full seasons since 2011-12.

### **PROTECTING HALFTIME LEADS**

- Baylor is 91-6 when leading at halftime over the last five seasons since the start of 2017-18.
- Baylor has won 90% of its games (209-22) when leading at the half in the last 10+ seasons ... 16-1 in 2021-22, 24-0 in 2020-21, 21-2 in 2019-20, 15-3 in 2018-19, 15-0 in 2017-18, 18-3 in 2016-17, 18-2 in 2015-16, 21-7 in 2014-15, 18-2 in 2013-14, 17-1 in 2012-13 and 26-1 in 2011-12.
- BU has won 40% of games in which its been tied or trailing at the half since 2011-12, going 54-80 in those.

### **NON-CONFERENCE HIGHLIGHTS**

- Baylor is 13-1 against the Big East during the Drew era, 16-5 vs. the Pac-12 during the Drew era, and 17-11 against the SEC during the Drew era, including 12-6 since 2012-13 and 7-2 in the Big 12/SEC Challenge.
- The Bears are 5-0 against Big Ten teams since 2015, with wins against Michigan State (2016 B4A), Wisconsin (2017 HOF Classic), Illinois (2020 Jimmy V Classic), Wisconsin (2021 NCAAT) and Michigan State (2021 B4A).

### ONE OF FINAL TWO UNDEFEATED TEAMS EACH OF LAST TWO SEASONS

- Baylor was the nation's final undefeated team before suffering its first loss on Jan. 12.
- BU became the first returning national champion to win its first 12 games by 8+ points since 1990-91 UNLV.
- Baylor won its first 17 games by 8 + points last season and was one of the last two undefeated teams (Gonzaga).
- The Bears' 15-0 start tied the 4th-longest winning streak to start a season by a returning national champion 34 by UNLV (1991-92), 18 by Georgetown (1984-85), 17 by Duke (1991-92) and 15 by Duke (2010-11).

### **ENTIRE STAFF BACK FOR FIFTH-STRAIGHT SEASON**

- Scott Drew's entire coaching staff returned for the 2021-22 season, a fifth-straight season of continuity.
- Jerome Tang is in his fifth season as associate head coach and has been on Drew's staff all 19 seasons at Baylor.
- Assistant coaches Alvin Brooks III (sixth season) and John Jakus (fifth season) also return to the bench.
- Special assistant & director of player development Jared Nuness is back for his 12th season, while director of basketball operations Aditya Malhotra returns for his ninth season. Special assistant to the head coach Bill Peterson and director of video operations Tv Beard are both back for their fifth seasons.

		22 – vs. WEST VIRO
DOUBLE-FIGL		
POINTS	21-22	CAREER
Adam Flagler	15	61 (29 at BU)
Kendall Brown	14	14
LJ Cryer	13	15
James Akinjo	12	61 (12 at BU)
Matthew Mayer	10	31
J. Tchamwa Tchatchoua	a 8	15 (14 at BU)
Jeremy Sochan	7	7
Flo Thamba	2	4
Jordan Turner	_	1
Zach Loveday	_	1
REBOUNDS	21-22	CAREER
J. Tchamwa Tchatchoi	ua 6	10 (8 at BU)
Jeremy Sochan	3	3
Flo Thamba	2	3
Kendall Brown	1	1
ASSISTS	21-22	CAREER
James Akinjo	2	3 (2 at BU)
Kendall Brown	1	1
Adam Flagler	1	1 (1 at BU)
DOUBLE-DOUBLES	21-22	CAREER
J. Tchamwa Tchatchoua	2	4 (3 at BU)
Kendall Brown	2	2
James Akinjo	2	2
Adam Flagler	1	2 (1 at BU)
Jeremy Sochan	1	1
20+ POINTS	21-22	CAREER
LJ Cryer	5	5
James Akinjo	3	15 (3 at BU)
Adam Flagler	3	14 (4 at BU)
Matthow Mayor	1	1

LJ Cryer	5	5
James Akinjo	3	15 (3 at BU)
Adam Flagler	3	14 (4 at BU)
Matthew Mayer	1	1

### **ACTIVE STREAKS**

### **CONSECUTIVE STARTS**

Flo Thamba Kendall Brown 21 17 Adam Flagler 9 Matthew Mayer James Akinio

### **CONSECUTIVE GAMES PLAYED**

Flo Thamba 33 Jonathan Tchamwa Tchatchoua 21 Kendall Brown 17 Adam Flagler 9 Matthew Mayer Dale Bonner James Akinjo

### **CONSECUTIVE GAMES WITH 3-POINTER**

12 LJ Cryer 8 Adam Flagler Dale Bonner, Jeremy Sochan 2 Matthew Mayer

### **CONSECUTIVE GAMES WITH 10+ POINTS**

LJ Cryer Adam Flagler 3 Kendall Brown

Matthew Mayer, Jeremy Sochan

LARGEST	LEADS	&	DEFIC	CITS	
	W/L	HAL	FTIME	LARGEST	LARGEST
	SCORE	MA	RGIN	LEAD	DEFICIT
Incarnate Word	W, 87-60	+12	(40-28)	+28	-6
Nicholls State	W, 89-60	+20	(48-28)	+35	_
Central Arkansas	W, 92-47	+23	(43-20)	+46	_
Stanford	W, 86-48	+6	(34-28)	+43	-1
vs. Arizona St.	W, 75-63	+14	(45-31)	+22	-6
vs. VCU	W, 69-61	+2	(29-27)	+11	-3
vs. Michigan St.	W, 75-58	+2	(38-36)	+17	-5
UAPB	W, 99-54	+23	(44-21)	+50	-3
#6 Villanova	W, 57-36	+10	(25-15)	+21	_
at Oregon	W, 78-70	-4	(35-39)	+13	-10
Alcorn State	W, 94-57	+19	(50-31)	+42	_
Northwestern St.	W, 104-68	+28	(58-30)	+48	_
at #8 Iowa St.	W, 77-72	+8	(41-33)	+14	_
Oklahoma	W, 84-74	+9	(45-36)	+14	-1
at TCU	W, 76-64	-6	(31-37)	+14	-9
#19 Texas Tech	L, 62-65	+5	(31-26)	+15	-7
Oklahoma St.	L, 54-61	-12	(22-34)	+1	-18
at West Virginia	W, 77-68	+4	(37-33)	+16	-5
at Oklahoma	W, 65-51	+4	(25-21)	+17	-4
Kansas State	W, 74-49	+18	(39-21)	+29	-3
at Alabama	L, 78-87	-4	(34-38)	+2	-15

GAME TR	ENDS			
	W/L	TIME	TIME	TIME
	SCORE	LEADING	TRAILING	TIED
Incarnate Word	W, 87-60	32:22	5:19	2:19
Nicholls State	W, 89-60	39:44	_	0:16
<b>Central Arkansas</b>	W, 92-47	39:03	_	0:57
Stanford	W, 86-48	37:23	0:23	2:14
vs. Arizona St.	W, 75-63	31:19	7:24	1:17
vs. VCU	W, 69-61	37:27	1:33	1:00
vs. Michigan St.	W, 75-58	26:09	7:55	5:56
UAPB	W, 99-54	37:31	0:12	2:17
#6 Villanova	W, 57-36	39:49	_	0:11
at Oregon	W, 78-70	13:27	24:36	1:57
Alcorn State	W, 94-57	39:36	-	0:24
Northwestern St.	W, 104-68	39:38	_	0:22
at #8 Iowa St.	W, 77-72	39:30	_	0:30
Oklahoma	W, 84-74	36:00	3:40	0:20
at TCU	W, 76-64	30:14	6:19	3:27
#19 Texas Tech	L, 62-65	31:27	6:56	1:37
Oklahoma St.	L, 54-61	0:16	39:29	0:15
at West Virginia	W, 77-68	31:16	8:01	0:43
at Oklahoma	W, 65-51	33:40	4:11	2:09
Kansas State	W, 74-49	37:42	1:36	0:42
at Alabama	L, 78-87	2:16	35:46	1:58
TOTAL		655:49 (78.1%)	153:20 (18.3%)	30:51 (3.7%)

### BEARS WELCOME HIGHEST-RANKED RECRUITING CLASS IN PROGRAM HISTORY FOR 2021-22

- Baylor signed the highest-ranked recruiting class in program history in November 2020, inking a trio of top-40 recruits for the 2021-22 season. BU's 2021 recruiting class was ranked No. 4 nationally by ESPN.
- The Bears signed 5-star forward Kendall Brown, 4-star guard Langston Love and 4-star forward Jeremy Sochan.
- Brown was ranked No. 12 nationally, Love was No. 23 nationally and Sochan was No. 40 nationally.
- Brown and Sochan debuted in the season-opener, but Love is out for the year with a knee injury.

### **ANOTHER STRONG CLASS HEADED TO WACO IN 2022**

- Baylor's three-player 2022 signing class is ranked No. 13 nationally by ESPN.com.
- The Bears signed the highest-ranked recruit in program history with No. 3-ranked Keyonte George (IMG Academy).
- George was recently named a McDonald's All-American, making him the 5th Burger Boy in BU history, joining Tweety Carter, Perry Jones III, Isaiah Austin and Kendall Brown.
- Baylor signed another guard with No. 53-ranked Dillon Hunter (Sunrise Christian) and added 4-star big man prospect Joshua Ojianwuna (NBA Global Academy – Australia).

### ALL FOUR DEPARTED STARTERS NOW PLAYING PROFESSIONALLY

- All four departed starters from last season's National Championship team are now playing professionally.
- Davion Mitchell was drafted No. 9 overall by the Sacramento Kings.
- Jared Butler was drafted No. 40 by the New Orleans Pelicans (traded to Utah Jazz).
- MaCio Teague is playing on the Utah Jazz G-League team.
- Mark Vital is suiting up for the NFL's Kansas City Chiefs.

### POINT GUARDS THRIVE IN DREW'S SYSTEM

- Ten of Baylor's 11 starting point guards during the **Scott Drew** era have earned All-Big 12 recognition.
- Baylor's starting point guard has earned All-Big 12 recognition in 16 of 17 seasons since 2004-05.
- Jared Butler (2019, 2020, 2021), Davion Mitchell (2020, 2021), Makai Mason (2019), Manu Lecomte (2017, 2018), Lester Medford (2016), Kenny Chery (2014, 2015), Pierre Jackson (2012, 2013), Tweety Carter (2010), Curtis Jerrells (2007, 2008, 2009) and Aaron Bruce (2005, 2006, 2007) have earned All-Big 12 recognition.

### SCOTT DREW COACHING TREE

- Three current Division I head coaches took their first DI head coaching jobs after stints on Scott Drew's BU staff.
- Matthew Driscoll is in his 13th season as head coach at North Florida after six seasons as a Baylor assistant.
- Grant McCasland is in his fifth season as head coach at North Texas. He spent five years as a Baylor assistant before taking over as Arkansas State head coach for one season in 2016-17.
- Paul Mills is in his fifth season as head coach at Oral Roberts. He was a member of Drew's original Baylor staff in 2003-04 and spent 14 years with Drew, the final eight as an assistant coach.
- All 3 former assistants have led their teams to NCAA Tournaments Driscoll led UNF to the 2015 NCAA
  Tournament, while McCasland took UNT to the 2021 Second Round and Mills took ORU to the 2021 Sweet 16.

### NINE CONSECUTIVE POSTSEASON BERTHS

- Baylor is on a school-record streak of nine consecutive postseason berths and has appeared in 12 of the last 13
  postseasons. BU made seven postseason appearances in the program's 97 seasons prior to the Scott Drew era.
- Baylor is 1 of 10 teams to appear in every postseason since 2012, joining Gonzaga, Iona, Kansas, Michigan State, North Carolina, Oregon, Saint Mary's, Virginia and Wichita State.
- BU earned NCAA Tournament bids in 2012, 2014, 2015, 2016, 2017, 2019 and 2021 and NIT bids in 2013 and 2018.
- Baylor has appeared in 12 of the last 13 postseasons since 2008. Prior to that, Baylor's only postseason berths were in 1946 (NCAA), 1948 (NCAA), 1950 (NCAA), 1987 (NIT), 1988 (NCAA), 1990 (NIT) and 2001 (NIT).

### BEARS FALL AT ALABAMA IN BIG 12/SEC CHALLENGE

- Baylor suffered only its second loss in nine Big 12/SEC Challenge games when it fell 87-78 at Alabama on Jan. 29.
- The Bears led 32-31 with less than two minutes remaining in the first half, but Alabama closed the half on a 7-2 run and BU wouldn't get closer than 2 points the rest of the way. Alabama shot 79% (22-28) on 2-point field goals.
- BU made a run to cut a 15-point deficit to 4 with 4 minutes left, but Alabama answered with a 6-0 run.
- Leading scorer LJ Cryer missed the game (injury), but Jeremy Sochan had a career-high 17 points in 32 minutes.

### **BU ROLLS PAST K-STATE IN SOCHAN'S RETURN**

- Baylor built an 18-point halftime lead and cruised to a 74-49 win over Kansas State on Jan. 25 in Waco.
- Kendall Brown (10 points, 11 rebounds) and Jonathan Tchamwa Tchatchoua (13 points, 12 rebounds) both posted double-doubles, while Dale Bonner had a season-high 5 assists.
- Jeremy Sochan returned after missing 4.5 games with an injury. He had 5 points, 2 rebounds, 2 steals in 21 minutes.

### **BEARS CLOSE STRONG TO WIN AT OKLAHOMA**

- Baylor used a late 18-4 run to the put the game away in a 65-51 win at Oklahoma on Jan. 22.
- The 51 points BU allowed tied the fewest scored by OU in any game since BU won 77-47 in Norman on Jan. 28, 2019.
- Baylor went on a 16-0 run the final 4 minutes of the first half and first 2 minutes of the second half.
- BU forced 25 turnovers and recorded 16 steals, led by Matthew Mayer and James Akinjo with 4 steals each.

### SHORT-HANDED BEARS BREAK THROUGH AT WEST VIRGINIA

- Baylor was without starting point guard James Akinjo (31.1 mpg) and reserve forward Jeremy Sochan (21.9 mpg), but the short-handed Bears fought off a tough West Virginia team for a 77-68 win in Morgantown on Jan. 18.
- LJ Cryer (25) and Matthew Mayer (20) both scored career-highs, while Adam Flagler added 14 points and a game-high 7 assists). That trio combined for 20 points in the final 8 minutes as BU erased WVU's 54-53 lead.
- Dale Bonner contributed 4 assists in a season-high 26 minutes and had a game-high + 18 plus-minus.

### LATE RALLY FALLS SHORT VS. OKLAHOMA STATE

- Baylor trailed by 17 points with 11 minutes left, then cut the deficit to 55-54 with 1:21 left before falling short in a 61-54 loss to Oklahoma State on Jan. 15. The Bears had two chances to tie or take the lead in the final minute.
- LJ Cryer led the Bears with 18 points. BU was without James Akinjo for the final 9 minutes, as he battled through a bruised tailbone, and Jeremy Sochan missed his second-straight game with a sprained ankle.
- With the loss, Baylor suffered consecutive losses for the first time since March 14, 2019.

### BEARS SUFFER FIRST LOSS TO NO. 19 TEXAS TECH

- Baylor built an early 15-point lead and led for more than 31 minutes of game time, but No. 19 Texas Tech used a late 8-0 run to take the lead for good and hand Baylor its first loss of the season, 65-62, on Jan. 11.
- Adam Flagler and James Akinjo had 17 points apiece, but aside from Flagler's 5-of-8, the rest of the team shot 3-of-16 from 3-point range. The Bears also forced a season-low 12 turnovers and had a season-low 5 steals.
- The loss snapped Baylor's 21-game winning streak (3rd-longest by any team in Big 12 history).

### FLAGLER SPARKS COMEBACK FROM 9 DOWN TO WIN AT TCU

- Baylor trailed TCU by 9 points early in the second half, but the Bears used a 17-0 run to take the lead for good in a 76-64 win in Fort Worth on Jan. 8. Adam Flagler had 18 second-half points (6-of-9 from 3-point range).
- James Akinjo added 20 points, 8 assists and 3 steals to lead the Bears to the comeback victory.
- LJ Cryer contributed 15 points off the bench, giving the guard trio 57 of the team's 76 points.

### AKINJO AND FLAGLER PUSH BEARS PAST OKLAHOMA FOR 20TH-STRAIGHT WIN

- Baylor prevailed 84-74 in a hard-fought battle against Oklahoma on Jan. 4, led by a career-high 27 points from James Akinjo and a Baylor-career high 22 points from Adam Flagler.
- Oklahoma shot 75% (24-of-32) on 2-point field goals, the highest ever by a Big 12 team in a loss, but the Bears
  overcame that by out-rebounding the Sooners 34-16 and recording a 19-0 edge in second-chance points.

### BEARS PREVAIL AT IOWA STATE IN HISTORIC MATCHUP OF UNDEFEATED TEAMS

- Baylor led wire-to-wire and fought off a late comeback in a 77-72 win at No. 8 lowa State on New Year's Day.
- James Akinjo had a team -high 16 points, and Jeremy Sochan and LJ Cryer combined for 25 points off the bench.
- The matchup was the first time two undefeated Big 12 teams met in conference play (min. 10 games), as both teams entered 12-0. It was the 4th time in the last 40 years any two 12-0 or better Division I teams matched up.

### AKINJO, FLAGLER SHINE IN WIN OVER NORTHWESTERN STATE

- Baylor rolled to a 104-68 win over Northwestern State on Dec. 28, led by James Akinjo's career-high 27 points along with 9 assists, and Adam Flagler's 21 points, career-high 11 assists and 0 turnovers.
- Jeremy Sochan made his career-first start and recorded his first double-double with 16 points and 11 boards.

### BEARS SHARE WEATLH IN WIN OVER ALCORN STATE

- Baylor rolled to a 94-57 win over Alcorn State on Dec. 20 in its final game before the Christmas break.
- Nine different Bears combined for 29 assists, and seven different Bears hit 3-pointers in the win.
- Flo Thamba and Jonathan Tchamwa Tchatchoua both posted career-highs of 16 points on a combined 14-14 FGs.

### COMEBACK FROM 10 DOWN IN FIRST ROAD TEST AT OREGON

- Baylor faced a 34-24 deficit 15 minutes into its first road game, but the Bears fought back to take a 42-41 lead with 17 minutes remaining and used a 12-0 run to a break a 51-all tie in a 78-70 win at Oregon on Dec. 18.
- Head coach Scott Drew recorded his 400th career victory (380 at Baylor) in his 20th season as a head coach.
- Kendall Brown scored a team-high 17 points (15 in 2nd half), including 9 as part of the decisive 12-0 run.
- James Akinjo had 17 points and a game-high 6 assists, and Adam Flagler had 16 points with 5 first-half treys.

### **DOMINANT WIN OVER NO. 6 VILLANOVA**

- Baylor put together a dominant defensive performance in a 57-36 win over No. 6 Villanova on Dec. 12.
- The Bears held Villanova to its fewest points since 1979, lowest field goal percentage (.222) of the 21-year Jay Wright era and fewest points by any AP Top 10 team in the shot clock era.
- It was BU's 8th-straight win over top-10 ranked teams and improved BU to 13-1 vs. the Big East in the Drew era.
- James Akinjo had a game-high 16 points along with 7 rebounds and 5 assists, as BU improved to 3-0 vs. Villanova.

### **ANOTHER BATTLE 4 ATLANTIS TITLE**

- Baylor won its second Battle 4 Atlantis title (2016, 2021) with wins over Arizona State, VCU and Michigan State.
   The Bears joined Villanova (2013, 2017) as the only 2-time Battle 4 Atlantis Champions.
- Baylor is now 39-12 in regular-season tournaments during the Drew era, including 26-4 since 2013-14.
- James Akinjo was named 2021 B4A MVP, while Kendall Brown joined him on the All-Tournament Team.
- Baylor defeated VCU, Michigan State and Louisville, respectively, to win the 2016 Battle 4 Atlantis.

### MISCELLANEOUS

### **CHARGES DRAWN**

BU 42. OPP 43

- 9 Flo Thamba, James Akinjo
- 7 Jonathan Tchamwa Tchatchoua
- 5 Adam Flagler
- 4 Matthew Mayer
- 3 Jeremy Sochan, LJ Cryer
- 2 Dale Bonner

### **DUNKS**

BU 88, OPP 53

- O Kendall Brown
- 26 Jonathan Tchamwa Tchatchoua
- 12 Flo Thamba
- 9 Matthew Mayer
- 8 Jeremy Sochan
- 2 Zach Loveday
- 1 Dale Bonner

### PARTICIPATION

### **CAREER STARTS**

- B4 James Akinjo (17 at BU)
- 56 Adam Flagler (20 at BU)
- 51 Flo Thamba
- 50 Dale Bonner (O at BU)
- 21 Kendall Brown
- 20 Matthew Mayer
- 11 Jonathan Tchamwa Tchatchoua (O at BU)
- 3 LJ Cryer
- 1 Jeremy Sochan

### **CAREER GAMES PLAYED (NCAA)**

- 113 Matthew Mayer
- 103 Flo Thamba
- 85 James Akinjo (19 at BU)
- 84 Adam Flagler (48 at BU)
- 31 Jonathan Tchamwa Tchatchoua (50 at BU)
- 68 Dale Bonner (18 at BU)
- 62 Kijana Love (5 at BU)
- 38 LJ Cryer
- 22 Zach Loveday
- 21 Kendall Brown
- 20 Jordan Turner
- 17 Jeremy Sochan
- 6 Austin Sacks, Mitchell Paul

### SPECIALTY STATISTICS

(PP - Paint; POT - Turnovers; 2nd - Second chance; BP - Bench)

	[BAYLOR-0	OPPONEN	T]	
OPPONENT	PP	POT	2ND	BP
Incarnate Word	46-12	33-12	16-3	35-18
Nicholls State	44-26	24-26	14-2	44-17
Central Arkansas	56-20	24-1	15-4	39-26
Stanford	40-26	28-6	13-5	29-28
vs. Arizona State	32-14	16-11	8-5	18-26
vs. VCU	26-30	20-14	15-3	21-14
vs. Michigan State	44-30	22-13	16-14	27-25
UAPB	38-36	28-11	18-10	59-33
#6 Villanova	22-12	12-5	5-7	24-6
at Oregon	28-30	16-10	13-12	23-9
Alcorn State	50-34	25-6	12-9	36-28
Northwestern State	42-20	26-10	13-4	21-29
at #8 Iowa State	28-44	15-17	16-10	29-12
Oklahoma	38-46	17-20	19-0	20-22
at TCU	28-22	26-15	4-8	20-12
#19 Texas Tech	22-36	11-19	6-12	14-12
Oklahoma St.	18-26	6-18	14-7	24-18
at West Virginia	28-18	20-14	5-8	12-22
at Oklahoma	26-20	35-19	5-10	18-11
Kansas State	38-20	13-12	13-8	25-14
at Alabama	30-42	14-24	17-9	29-33
BAYLOR TOTAL	724	431	257	585
Baylor Average	34.5	20.5	12.2	27.9
OPP TOTAL	564	283	147	415
Opp Average	26.9	13.5	7.0	19.8

PUINTS PER PUSS	ESSION	
GAME	BAYLOR	OPPONENT
Incarnate Word	1.23	0.85
Nicholls State	1.16	0.78
Central Arkansas	1.10	0.56
Stanford	1.32	0.74
vs. Arizona State	1.10	0.93
vs. VCU	0.99	0.87
vs. Michigan State	1.17	0.91
UAPB	1.38	0.75
#6 Villanova	0.95	0.60
at Oregon	1.26	1.13
Alcorn State	1.32	0.80
Northwestern State	1.30	0.85
at #8 Iowa State	1.05	0.99
Oklahoma	1.17	1.03
at TCU	1.15	0.97
#19 Texas Tech	0.98	1.03
Oklahoma State	0.83	0.94
at West Virginia	1.13	1.00
at Oklahoma	0.98	0.77
Kansas State	1.19	0.79

1.13

1.26

POINTS PER POSSESSION

at Alahama

### BEARS NOTCH MARQUEE WIN OVER MICHIGAN STATE IN B4A TITLE GAME

- Baylor won the Battle 4 Atlantis title with a 75-58 win over Michigan State on Nov. 26. The 17-point margin of victory was the largest for a non-conference team against Michigan State since Nov. 15, 2016 (Kentucky, 69-48).
- BU faced its largest deficit at 36-31 with 2:20 left in the first half, then went on a 24-6 run and led by double-digits for the final 14 minutes. BU forced 19 turnovers and had 15 more field goal attempts than the Spartans.
- James Akinjo (game-highs 15 pts, 5 assists) was named MVP, and Kendall Brown was named All-Tournament.

### HARD-FOUGHT B4A SEMIFINAL WIN OVER VCU

- . Baylor overcame 13 first-half turnovers in a hard-fought 69-61 win over VCU in the Battle 4 Atlantis semifinals.
- The Bears led 29-27 at the break, then started the second half on a 9-0 run. VCU cut the deficit to 3 points with 11 minutes left, but BU responded with a 6-0 run and led by at least 4 points the rest of the game.
- BU was out-shot (42%-40%), but forced 19 turnovers and out-rebounded VCU 42-33. Matthew Mayer led BU with 15 points, while Kendall Brown added 14, and Jonathan Tchamwa Tchatchoua tied his career-high 13 points.

### BEARS PULL AWAY EARLY IN BATTLE 4 ATLANTIS WIN OVER ARIZONA STATE

- Baylor broke a 23-23 tie with a 19-4 run and led by double-digits for the final 22 minutes in a 75-63 win over Arizona State on Nov. 24 in the Battle 4 Atlantis first round. BU won despite shooting a season-low 42% from the field.
- Flo Thamba posted career-highs with 11 points in 23 minutes, while LJ Cryer (15 points) led the Bears in scoring for a 4th-straight game. Matthew Mayer (14), Adam Flagler (13) and Kendall Brown (10) also scored 10+ points.

### BEARS RETURN SEVEN LETTERWINNERS FROM NATIONAL TITLE TEAM

- Baylor lost four starters from last season's National Championship team, but the Bears returned seven lettermen.
- BU's seven returning lettermen entered this year with a combined 344 games (77 starts) of collegiate experience.
- Matthew Mayer (93 career games), Flo Thamba (82 career games, 30 starts), Adam Flagler (64 career games, 36 starts), Jonathan Tchamwa Tchatchoua (60 career games, 11 starts), LJ Cryer (20 career games), Zach Loveday (13 career games) and Jordan Turner (12 career games) all returned from last year's National Championship team.

### APPEARANCES IN SIX OF LAST SEVEN NCAA TOURNAMENTS

- Baylor appeared in the NCAA Tournament for the sixth time in the last seven tournaments.
- BU is 1 of 16 teams to appear in six NCAA Tournaments since 2014, joining Duke, Gonzaga, Kansas, Kentucky, Michigan, Michigan State, North Carolina, Oklahoma, Oregon, Purdue, VCU, Villanova, Virginia, Wichita State and Wisconsin.

### HISTORY OF DEVELOPMENT WITH REDSHIRTS

- Baylor has a track record of success when redshirting players. Davion Mitchell, MaCio Teague, Freddie Gillespie, Mark Vital, Ekpe Udoh, Johnathan Motley, Cory Jefferson, Brady Heslip, Jo Lual-Acuil Jr. and Manu Lecomte have all gone on to professional careers after redshirting.
- Adam Flagler and Jonathan Tchamwa Tchatchoua redshirted in 2019-20 while sitting out to satisfy NCAA transfer rules, while Jordan Turner elected to redshirt in 2019-20.

### **BAYLOR BASKETBALL ON THE RADIO**


- Baylor basketball is aired live via the Baylor Sports Network from Learfield on ESPN Central Texas and flagship station 1660AM ESPN Radio (KRZI) in Waco and worldwide on Sirius/XM Radio.
- Games are broadcast by the "Voice of the Bears" John Morris, who was named NSMA 2019 Texas co-Sportscaster of the Year on Jan. 13, 2020, and former Baylor basketball standout Pat Nunley.
- Morris is in his 38th year doing BU broadcasts (27th full-time), and Nunley is in his 41st season as analyst.
- All of Baylor's games can be heard live on the Internet at www.BaylorBears.com and via the TuneIn App.

### OFFENSIVE REBOUNDING A BAYLOR STAPLE

- Baylor has ranked top-10 nationally in offensive rebounding percentage in all eight seasons since 2013-14, including six times ranked in the nation's top-5. The Bears only cracked the top-20 once in Drew's first 10 years.
- Baylor's 8-year streak is the nation's best, and West Virginia (7 years) is the only other team with a 4+ year streak.
- Baylor currently ranks 7th nationally in offensive rebounding percentage, grabbing 38% of its missed field goals.
- BU finished No. 5 in 2020-21, No. 8 in 2019-20, No. 2 in 2018-19, No. 9 in 2017-18, No. 3 in 2016-17, No. 4 in 2015-16, No. 1 in 2014-15 and No. 3 in 2013-14. Prior to that top-10 streak, BU's best rank was No. 16 in 2011-12.

### **GRADUATING 91 PERCENT OF SENIORS**

- Since Scott Drew took over the Baylor Basketball program in 2003, 38 of 41 scholarship players who have
  played their final years of collegiate eligibility under Drew have graduated from Baylor.
- Players recruited by Drew to graduate at Baylor: Tim Bush, Patrick Fields, Aaron Bruce, Mamadou Diene, Delbert
  Simpson, Curtis Jerrells, Henry Dugat, Kevin Rogers, Tweety Carter, Josh Lomers, Ekpe Udoh, Fred Ellis, Quincy
  Acy, Anthony Jones, J'mison Morgan, A.J. Walton, Cory Jefferson, Brady Heslip, Gary Franklin, Kenny Chery, Royce
  O'Neale, Lester Medford, Rico Gathers, Taurean Prince, Al Freeman, Johnathan Motley, Ishmail Wainright, Manu
  Lecomte, Jo Lual-Acuil Jr., Nuni Omot, Jake Lindsey, King McClure, Freddie Gillespie, Devonte Bandoo, MaCio Teague,
  Jared Butler, Mark Vital and Flo Thamba.



11 - JAMES AKINJO G • 6-1 • 190 • SR. • TR OAKLAND, CALIF. (SALESIAN HS / GEORGETOWN / ARIZONA)

Points: - 27 vs. Northwestern State (12/28/21); vs. Oklahoma (1/4/22)

3FG: - 3 vs. Northwestern State (12/28/21); vs. Oklahoma (1/4/22) 3FGA: - 8 vs. Northwestern St. (12/28/21); vs. Texas Tech (1/11/22)

**Turnovers:** - 7 vs. VCU (11/25/21); vs. Oklahoma (1/4/22)

Minutes Played: - 37 vs. Oklahoma (1/4/22); vs. TTU(1/11/22)

### AKINJO NOTEBOOK

- Transfer from Arizona, started all 26 games and earned first-team All-Pac 12 honors as junior in 2020-21
- Played first two seasons at Georgetown, named 2019 Big East Freshman of the Year
- Named Midseason First-Team All-American by Sporting News and selected to Wooden Award Midseason Top 25
- Leads Big 12 in assists and ranks 2nd in steals; 17th nationally in assists (5.7/game) and 16th nationally in steals (2.21/game)
- Named Big 12 Player of the Week (Jan. 3) after averaging 21.5 points, 6.0 assists, 3.0 rebounds and 2.5 steals in 2 wins
- Selected as Big 12 Newcomer of the Week (Jan. 10) after averaging 23.5 points, 6.5 assists, 4.0 rebounds, 2.0 steals in 2 wins
- Last 11 Games Played: averaging 15.3 points, 5.4 assists, 2.2 steals; led team in scoring in 6 of last 11 games
- Has posted 5+ assists in 14 of 19 games and recorded at least 1 steal in 18 of 19 games at Baylor
- Played first full game since suffering injury on Jan. 11 in loss at Alabama on Jan. 29 7 assists (6 in 2nd half), 3 steals
- Led comeback from 9 points down in 2nd half with 20 points, 8 assists and 3 steals in win at TCU (1/8)
- Tied career-high with 27 points (10-of-15 FGs) and added 5 assists in win over Oklahoma (1/4)
- Posted career-high 27 points and added 9 assists, 5 rebounds and 4 steals vs. Northwestern State (12/28)
- Scored game-high 17 points and added 6 assists in 29 minutes of win at Oregon (12/18)
- Posted game-high 16 points, career-high 7 rebounds and 5 assists in win over No. 6 Villanova (12/12)
- Named 2021 Battle 4 Atlantis MVP after game-highs 15 points, 5 assists and 3 steals in title game win vs. Michigan St. (11/26) Back-to-back double-doubles with 4 steals in each game in 2 straight games vs. Central Arkansas (11/17) and Stanford (11/20)
- Tied career-high with 11 assists, added 11 points and 4 steals in 32 minutes vs. Stanford (11/20)
- Recorded career-first double-double with 18 points, 10 assists, 6 rebounds and 4 steals in win over Central Arkansas (11/17)
- Scored in double-figures in 61 of 83 collegiate games, including 15 games of 20+ points
- · Ranked No. 90 in class of 2018 by 247Sports; originally committed to UConn, released after coaching change

2021-22 GAM	e Word												
OPPONENT	DATE	GS	MIN	FG	3FG	FT	OR-DR-TR	PF	Α	T	В	S	PTS
Incarnate Word	11/12	*	29	3-7	2-4	1-2	0-2-2	1	6	2	0	1	10
Nicholls State	11/15	*	24	1-6	0-2	0-0	0-1-1	0	5	5	0	2	2
Central Arkansas	11/17	*	30	5-9	2-2	6-8	1-5-6	2	10	3	0	4	18
Stanford	11/20	*	32	5-12	1-3	0-0	0-1-1	2	11	2	0	4	11
vs. Arizona State	11/24	*	33	4-11	1-4	0-0	0-2-2	3	7	2	0	2	9
vs. VCU	11/25	*	29	1-6	0-1	4-4	0-1-1	6	2	7	0	1	6
vs. Michigan State	11/26	*	33	5-14	1-4	4-5	0-1-1	1	5	3	0	3	15
Arkansas Pine-Bluff	12/4	*	26	3-7	2-4	0-0	0-2-2	0	3	2	0	1	8
#6 Villanova	12/12	*	35	6-15	2-7	2-2	0-7-7	2	5	1	0	2	16
at Oregon	12/18	*	29	6-14	2-4	3-4	0-0-0	2	6	3	0	2	17
Alcorn State	12/20	*	31	6-11	2-6	0-0	0-1-1	1	7	4	0	2	14
Northwestern State	12/28	*	31	9-20	3-8	6-7	1-4-5	0	9	3	0	4	27
at #8 Iowa State	1/1	*	33	6-12	2-2	2-5	0-1-1	3	3	4	0	1	16
Oklahoma	1/4	*	37	10-15	3-5	4-6	0-4-4	2	5	7	0	1	27
at TCU	1/8	*	36	9-15	2-4	0-0	0-4-4	1	8	3	0	3	20
#19 Texas Tech	1/11	*	37	5-14	1-8	6-6	1-3-4	0	5	1	0	2	17
Oklahoma State	1/15	*	23	1-8	1-6	0-0	0-2-2	0	0	1	0	0	3
at West Virginia	1/18			DNP									
at Oklahoma	1/22	*	30	1-6	0-2	0-0	0-1-1	1	4	1	0	4	2
Kansas State	1/25			DNP									
at Alabama	1/29	*	32	4-13	0-2	0-0	2-0-2	3	7	6	0	3	8
West Virginia	1/31												
at Kansas	2/5												
at Kansas State	2/9												
Texas	2/12												

# CAREER HIGHS

SEASON HIGHS

FG: - 10 vs. Oklahoma (1/4/22) FGA: - 20 vs. Northwestern State (12/28/21)

FTA: - 8 vs. Central Arkansas (11/17/21) Rebounds: - 7 vs. Villanova (12/12/21) Assists: - 11 vs. Stanford (11/20/21)

FT: - 6, three times

Blocks: -Steals: - 4. four times

Points: - 27 vs. Northwestern State (12/28/21); vs. Oklahoma (1/4/22)

FG: - 10 vs. Oklahoma (1/4/22) FGA: - 20 vs. Northwestern State (12/28/21)

3FG: -5, four times

3FGA: - 9 vs. Grambling (11/27/20); at Arizona State (1/21/21) FT: - 14 vs. UTEP (12/12/20)

FTA: - 14 vs. UTEP (12/12/20)

**Rebounds:** -7, three times

Assists: - 11 vs. Creighton (1/21/19); vs. Stanford (11/20/21)

Turnovers: - 7 vs. VCU (11/25/21); vs. Oklahoma (1/4/22)

**Blocks:** - 1 vs. Seton Hall (3/2/19)

Steals: - 5 vs. Xavier (1/31/19); at Oregon State (1/14/21)

Minutes Played: - 47 vs. Seton Hall (3/2/19); vs. Providence (1/12/20)

MISCELLANEOUS		
	21-22	BU RECORD
Double-Figure Points:	12	11-1
Double-Figure Assists:	2	2-0
Double-Doubles	2	2-0
20+ Points:	3	3-0
5+ Assists:	14	12-2
Led team in Points:	7	6-1
Led team in Rebounds:	_	_
Led team in Assists:	14	13-1

AKINJO,	KINJO, James																			
				Field G	oals	3-Poir	nt	F-Throws		Rebounds									Scoring	
SEASON	TEAM	GP-GS	MIN/AVG	FG-FGA	FG%	3FG-3FGA	3FG%	FT-FTA	FT%	OFF	DEF	TOT	AVG	PF-FO	Α	то	BLK	STL	PTS	AVG
2018-19	GTown	33-32	1044/31.6	128-351	.365	52-133	.391	134-165	.812	7	89	96	2.9	81-1	173	99	1	37	442	13.4
2019-20	GTown	7-7	215/30.7	30-89	.337	8-33	.242	26-32	.813	4	17	21	3.0	12-0	31	16	0	14	94	13.4
2020-21	UA	26-26	908/34.9	124-327	.379	53-130	.408	104-127	.819	8	51	59	2.3	51-0	141	60	0	37	405	15.6
2021-22	Baylor	19-19	591/31.1	91-217	.419	26-76	.342	38-49	.776	5	42	47	2.5	27-0	108	60	0	42	246	12.9
TOTAL FO	R Baylor	19-19	591/31.1	91-217	.419	26-76	.342	38-49	.776	5	42	47	2.5	27-0	108	60	0	42	246	12.9
тот	TOTAL 85-84 2758/32.5				.379	139-372	.374	302-373	.810	24	199	223	2.6	171-1	453	235	1	130	1187	14.0

2/16 2/19

2/21 2/26

2/28

3/5

at Texas Tech

Kansas at Texas

Inwa State

at Oklahoma State



3 - DALE BONNER G • 6-2 • 170 • JR. • TR **SHAKER HEIGHTS, OHIO** (SHAKER HEIGHTS HS / FAIRMONT STATE)

### SEASON HIGHS

Points: - 9 vs. Northwestern State (12/28/21)

FG: - 4 vs. Northwestern State (12/28/21)

FGA: - 6 vs. Northwestern St. (12/28/21); at West Virginia (1/18/22)

3FG: - 2 at Alabama (1/29/22)

3FGA: - 4 vs. Stanford (11/20/21)

FT: - 3 vs. Stanford (11/20/21) FTA: - 4 vs. Stanford (11/20/21)

Rebounds: - 4 vs. Oklahoma State (1/15/22)

Assists: - 5 vs. Kansas State (1/25/22)

Turnovers: - 2 vs. Northwestern State (12/28/21); at TCU (1/8/22)

Blocks: - 1 at Alabama (1/29/22)

Steals: -2, five times

Minutes Played: - 26 at West Virginia (1/18/22)

### CAREER HIGHS

Points: - 35 at Notre Dame (OH) (2/22/21)

FG: - 12 vs. Glenville State (12/15/19)

FGA: - 26 vs. Glenville State (12/15/19)

3FG: -5 vs. Frostburg State (2/27/21) **3FGA:** - 9 vs. Charleston (WV) (3/6/21)

FT: - 11, three times

FTA: - 18 at West Liberty (1/15/20)

Rebounds: - 11 at West Virginia Wesleyan (11/26/19)

Assists: - 11 at Bowie State (11/30/19); vs. Concord (2/8/21)

Turnovers: - 8 vs. West Virginia Wesleyan (2/26/20)

Blocks: - 2 vs. Frostburg State (2/29/20) Steals: - 6 vs. Urbana (1/8/20)

Minutes Played: - 40, four times

### BONNER NOTEBOOK

- Transfer from Division II Fairmont State, started 50 games over 2 seasons with Falcons
- Last 6 Games: 14 assists, 3 turnovers in 109 minutes (18.2 mpg)
- Last 2 Games: 14 points (5-6 FGs, 3-4 3FGs), 6 assists, 3 steals, 1 turnover in 47 minutes
- Posted season-high 5 assists along with 7 points and 2 steals in 24 minutes of win vs. Kansas State (1/25)
- Saw season-high 26 minutes of action in win at West Virginia (1/18), recorded 4 assists, 3 rebounds and 2 points
- Played 17 minutes off bench vs. Oklahoma State (season-high in Big 12 play), recording 4 rebounds and 1 assist
- Scored 9 points in then-season-high 24 minutes off bench vs. Northwestern State (12/28) after 14 points over first 10 games
- Made Baylor debut with 16 minutes off bench vs. UIW (11/12), had 2 assists, 2 steals and team-best +23 plus-minus
- Led Fairmont State in scoring, assists and steals in both seasons, guiding FSU to 38-12 record
- Averaged FSU team-best 20.2 points per game as redshirt sophomore in 2020-21
- Also led Falcons in assists (4.5/game) and steals (2.0 per game) in 2020-21
- Posted 17.8 ppg, 5.3 apg, 2.3 spg as redshirt freshman in 2019-20, leading Fairmont to 23-7 record

2021-22 GAM	E-BY-G <i>A</i>	ME											
OPPONENT	DATE	GS	MIN	FG	3FG	FT	OR-DR-TR	PF	Α	T	В	S	PTS
Incarnate Word	11/12		16	0-4	0-1	0-0	0-0-0	0	2	0	0	2	0
Nicholls State	11/15		10	0-3	0-2	0-0	0-1-1	0	4	0	0	0	0
Central Arkansas	11/17		15	1-2	1-2	0-0	0-0-0	2	0	0	0	0	3
Stanford	11/20		19	1-5	1-4	3-4	1-0-1	2	1	1	0	2	6
vs. Arizona State	11/24		5	0-1	0-1	0-0	2-0-2	0	0	0	0	0	0
vs. VCU	11/25		3	0-0	0-0	0-0	0-0-0	0	1	0	0	0	0
vs. Michigan State	11/26		4	0-0	0-0	1-2	0-0-0	0	0	1	0	0	1
Arkansas Pine-Bluff	12/4		12	0-2	0-1	0-0	0-1-1	1	2	0	0	0	0
#6 Villanova	12/12			DNP									
at Oregon	12/18		5	0-1	0-1	0-0	0-0-0	0	0	0	0	0	0
Alcorn State	12/20		16	2-5	0-1	0-0	1-0-1	1	3	0	0	2	4
Northwestern State	12/28		24	4-6	1-3	0-0	0-1-1	0	1	2	0	2	9
at #8 Iowa State	1/1			DNP									
Oklahoma	1/4			DNP									
at TCU	1/8		7	0-1	0-1	1-2	1-0-1	1	0	2	0	0	1
#19 Texas Tech	1/11		11	0-1	0-0	0-0	2-0-2	0	2	0	0	0	0
Oklahoma State	1/15		17	1-4	0-1	0-1	2-2-4	2	1	0	0	0	2
at West Virginia	1/18		26	1-6	0-2	0-0	1-2-3	2	4	1	0	0	2
at Oklahoma	1/22		8	0-1	0-0	0-0	0-0-0	0	1	1	0	0	0
Kansas State	1/25		24	3-4	1-2	0-0	0-0-0	3	5	1	0	2	7
at Alabama	1/29		23	2-2	2-2	1-2	1-1-2	1	1	0	1	1	7
West Virginia	1/31												
at Kansas	2/5												
at Kansas State	2/9												
Texas	2/12												
at Texas Tech	2/16												
TCU	2/19												
at Oklahoma State	2/21												
Kansas	2/26												
at Texas	2/28												
Iowa State	3/5												

MISCELLANEOUS		
	21-22	BU RECORD
Double-Figure Points:	_	_
20+ Points:	_	_
5+ Assists:	1	1-0
Led team in Points:	_	_
Led team in Rebounds:	_	_
Led team in Assists:	1	1-0
Led team in Blocks:	1	0-1
Led team in Bench Points:	1	1-0

BONNE	R, Dale																			
	Field Goals 3-Point F-Throws Rebounds															Sco	ring			
SEASON	TEAM	GP-GS	MIN/AVG	FG-FGA	FG%	3FG-3FGA	3FG%	FT-FTA	FT%	OFF	DEF	TOT	AVG	PF-FO	Α	то	BLK	STL	PTS	AVG
2019-20	FairSt	30-30	1002/33.4	191-417	.458	39-105	.371	113-166	.681	39	106	145	4.8	72-1	158	93	6	69	534	17.8
2020-21	FairSt	20-20	694/34.7	138-301	.458	45-103	.437	102-128	.797	23	81	104	5.2	36-1	90	58	2	40	423	21.2
2021-22	Baylor	18-0	245/13.6	15-48	.313	6-24	.250	6-11	.545	11	8	19	1.1	15-0	28	9	1	11	42	2.3
TOTAL FO	R Baylor	18-0	245/13.6	15-48	.313	6-24	.250	6-11	.545	11	8	19	1.1	15-0	28	9	1	11	42	2.3
TOTAL 68-50 1940/28.				344-766	.449	90-232	.388	221-305	.725	73	195	268	3.9	123-2	276	160	9	120	999	14.7



### 2 - KENDALL BROWN

G/F • 6-8 • 205 • FR. • HS **COTTAGE GROVE, MINN.** (SUNRISE CHRISTIAN - KS)

### SEASON/CAREER HIGHS

Points: - 19 vs. Central Arkansas (11/17/21) **FG:** — 8 vs. Central Arkansas (11/17/21) FGA: - 13 vs. Central Arkansas (11/17/21)

3FG: - 2 vs. Stanford (11/20/21)

3FGA: - 3 vs. Stanford (11/20/21) FT: - 6 at Oklahoma (1/22/22)

FTA: -6 at Oregon (12/18/21); at Oklahoma (1/22/22) Rebounds: - 11 vs. Kansas State (1/25/22)

Assists: - 10 vs. Nicholls State (11/15/21) Turnovers: - 4 vs. Oklahoma State (1/15/21) Blocks: - 2 vs. Nicholls State (11/15/21)

Steals: - 3 vs. Stanford (11/20/21)

Minutes Played: - 35 at Oklahoma (1/22/22)

MISCELLANEOUS		
	21-22	BU RECORI
Double-Figure Points:	14	13-1
Double-Figure Rebounds:	1	1-0
Double-Figure Assists:	1	1-0
Double-Doubles:	1	1-0
5+ Assists:	2	1-1
Led team in Points:	2	2-0
Led team in Rebounds:	_	_
Led team in Blocks:	2	2-0
Led team in Assists:	3	1.2

### BROWN NOTEBOOK

- 5-star recruit, ranked No. 12 nationally in class of 2021 by 247Sports; 4th 5-star signee in BU history
- Leads team with 30 dunks this season; 4 dunks in a game 4x (UIW, Nicholls, UCA, Oregon)
- Ranks 15th nationally (2nd among freshmen) in effective FG% (.670)
- · Recorded 20 assists over last 7 games (2.9 apg), more than previous 12 games combined (10 assists, 0.8 apg)
- Last 3 Games: averaging 10.0 points, 8.0 rebounds, 2.0 assists in 31.0 minutes per game
- Has scored 10+ points in 14 games this season, 10+ rebounds once and 10+ assists once
- Recorded 2nd double-double with 10 points and season-high 11 rebounds in win vs. Kansas State (1/25)
- Played season-high 35 minutes and had 10 points, 8 rebounds, 3 assists and 2 steals in win at Oklahoma (1/22)
- Led team in scoring for first time with 17 points (15 in 2nd half) on 7-of-8 shooting in win at Oregon (12/18)
- Named to Battle 4 Atlantis All-Tournament Team after averaging 12.0 points and shooting 16-of-21 (76%) from field
- Started in collegiate debut vs. UIW (11/12), had 13 points (4 dunks) and 2 steals in 18 minutes
- Came up 2 rebounds shy of triple double in 2nd collegiate game, posting 13 points (4 dunks), 8 rebounds, 10 assists vs. NSU
- Tabbed as Preseason Big 12 Freshman of the Year, first in Baylor history
- Fourth McDonald's All-American to sign with Baylor (Tweety Carter, Perry Jones III, Isaiah Austin)
- Originally from Minnesota, finished high school career at Sunrise Christian in Bel Air, Kan.
- Participated in 2021 USA Basketball Men's U19 World Cup Team training camp

2021-22 GAM OPPONENT	DATE	GS	MIN	FG	3FG	FT	OR-DR-TR	PF	Α	T	В	S	PTS
Incarnate Word	11/12	*	18	5-8	0-0	3-4	1-1-2	2	1	1	0	2	13
Nicholls State	11/15	*	27	6-7	1-1	0-0	2-6-8	4	10	3	2	1	13
Central Arkansas	11/17	*	22	8-13	0-0	3-4	3-2-5	1	1	1	0	2	19
Stanford	11/20	*	25	6-8	2-3	1-3	1-0-1	2	3	2	1	3	15
vs. Arizona State	11/24	*	26	4-5	1-1	1-1	0-4-4	1	0	0	0	1	10
vs. VCU	11/25	*	30	6-9	0-0	2-2	2-3-5	3	0	1	0	1	14
vs. Michigan State	11/26	*	23	6-7	0-1	0-0	0-1-1	1	1	1	0	1	12
Arkansas Pine-Bluff	12/4	*	20	5-7	0-1	1-1	3-1-4	1	0	2	0	1	11
#6 Villanova	12/12	*	23	2-5	0-1	0-0	0-1-1	4	0	2	0	0	4
at Oregon	12/18	*	18	7-8	0-0	3-6	2-2-4	3	1	0	0	1	17
Alcorn State	12/20	*	26	5-7	1-2	5-5	1-1-2	0	1	1	0	0	16
Northwestern State	12/28	*	26	5-7	0-0	2-4	3-6-9	2	1	2	1	1	12
at #8 Iowa State	1/1	*	30	2-6	0-1	0-0	2-3-5	2	1	1	1	1	4
Oklahoma	1/4	*	22	1-2	0-0	0-0	0-1-1	3	1	2	0	2	2
at TCU	1/8	*	28	4-5	0-0	1-2	2-2-4	1	3	1	0	0	9
#19 Texas Tech	1/11	*	30	2-5	0-1	1-1	0-5-5	2	6	3	0	0	5
Oklahoma State	1/15	*	23	2-4	0-1	0-0	2-5-7	2	3	4	0	2	4
at West Virginia	1/18	*	29	1-3	0-1	0-0	1-5-6	1	2	0	0	0	2
at Oklahoma	1/22	*	35	2-6	0-1	6-6	4-4-8	3	3	3	0	2	10
Kansas State	1/25	*	27	4-5	0-0	2-4	1-10-11	2	2	2	0	0	10
at Alabama	1/29	*	31	3-5	0-0	4-4	4-1-5	3	1	3	0	1	10
West Virginia	1/31												
at Kansas	2/5												
at Kansas State	2/9												
Texas	2/12												
at Texas Tech	2/16												
TCU	2/19												
at Oklahoma State	2/21												
Kansas	2/26												
at Texas	2/28												
lowa State	3/5												

BF	ROWN	I, Ken	dall																		
					Field G	ioals	3-Poii	nt	F-Thr	ows		Rebo	unds	5						Sco	ring
SE	ASON	TEAM	GP-GS	MIN/AVG	FG-FGA	FG%	3FG-3FGA	3FG%	FT-FTA	FT%	OFF	DEF	тот	AVG	PF-FO	Α	то	BLK	STL	PTS	AVG
20	021-22	Baylor	21-21	541/25.8	86-132	.652	5-15	.333	35-47	.745	34	64	98	4.7	43-0	41	35	5	22	212	10.1
	TOT	AL	21-21	541/25.8	86-132	.652	5-15	.333	35-47	.745	34	64	98	4.7	43-0	41	35	5	22	212	10.1



4 - LJ CRYER G • 6-1 • 190 • SO. • 1L KATY, TEXAS (MORTON RANCH HS)

### SEASON HIGHS

Points: - 25 at West Virginia (1/18/22)

FG: - 9 vs. Central Arkansas (11/17/21)

FGA: - 16 at West Virginia (1/18/22)

**3FG:** -5, three times 3FGA: - 9 four times

FT: -4, four times

FTA: - 6 vs. VCU (11/25/21)

Rebounds: - 4 vs. Stanford (11/20/21); vs. Arizona State (11/24/21)

Assists: - 6 vs. Central Arkansas (11/17/21) Turnovers: - 6 vs. Kansas State (1/25/22)

Blocks: - 1 vs. Kansas State (1/25/22) Steals: - 3 at Iowa State (1/1/22)

Minutes Played: - 34 at West Virginia (1/18/22)

### CAREER HIGHS

Points: - 25 at West Virginia (1/18/22)

**FG**: — 9 vs. Central Arkansas (11/17/21)

FGA: - 16 at West Virginia (1/18/22)

3FG: -5, four times 3FGA: - 9, four times

FT: - 4. four times

FTA: - 6 vs. VCU (11/25/21)

**Rebounds:** — 4 vs. Stanford (11/20/21); vs. Arizona State (11/24/21)

Assists: - 6 vs. Central Arkansas (11/17/21)

Turnovers: - 6 vs. Kansas State (1/25/22)

Blocks: - 1 vs. Kansas State (1/25/22)

Steals: - 3 at Iowa State (1/1/22)

Minutes Played: - 34 at West Virginia (1/18/22)

MISCELLANEUUS			
	21-22	CAREER	BU RECORD
Double-Figure Points:	13	15	13-2
20 + Points:	5	5	5-0
5+ Assists:	1	1	1-0
Led team in Points:	8	9	8-1
Led team in Rebounds:	_	_	_
Led team in Assists:	1	1	1-0
Led team in Bench Points:	10	12	10-2

### CRYER NOTEBOOK

- Sophomore guard from Katy, Texas, just 170 miles southeast of Waco
- Appeared in 20 games off bench as true freshman during 2020-21 national championship season
- Had offseason foot surgery, missed final two non-conference games and game at Alabama (1/29) battling soreness
- Leads Big 12 and ranks 7th nationally (1st among high majors) in 3-point percentage (.467)
- Has scored 250 points in 18 games (476 minutes), more than tripling last season's points total (67 points in 197 minutes)
- Scored 13+ points in 12 games this season after posting 2 double-figure scoring games during 2020-21 freshman season
- Has 15 career double-figure scoring games (13 this season), including 10 games with 15+ points (8 this season)
- Led team in scoring 8 times this season, including all 3 starts (21 vs. Stanford, 25 at West Virginia, 14 vs. Kansas State)
- Has 5 20-point games this season vs. Nicholls State (20), Central Arkansas (20), Stanford (21), UAPB (20), at WVU (25)
- Made 2nd career start and posted career-high 25 points, including career-high 5 3FGM, in win at West Virginia (1/18/22)
- Led Bears with 18 points in season-high 32 minutes off bench vs. Oklahoma State (1/15/22)
- Scored 15 points off bench, including 9 points as part of 2nd-half comeback from 9 down in win at TCU (1/8/22)
- Made career-first start and set new career-high with 21 points in 32 minutes vs. Stanford (11/20/21)
- Posted 20 points and added career-high 6 assists and 0 turnovers in 22 minutes vs. UCA (11/17/21)
- Made collegiate debut with 17 points in 15 minutes off bench vs. Louisiana (11/28/20), making 5-of-7 treys and adding 2 steals
- Led team with 15 points in season-high 25 minutes off bench vs. Arkansas-Pine Bluff (12/21/20)
- Scored 3.488 points at Morton Ranch High School, 5th-most all-time in Texas public schools Averaged 34.2 points, 5.3 assists and 2.4 steals as high school senior, earning Class 6A All-State recognition
- Ranked No. 12 PG by ESPN and No. 51 overall by Rivals in 2020 high school class rankings
- Made 145 treys (4.3/game) and scored 1,164 points during pandemic-shortened high school senior season
- Both parents played sports at Grambling, father Lionel Sr. (football) and mother Tamica (volleyball)

2021-22 GAME													
OPPONENT	DATE	GS	MIN	FG	3FG	FT	OR-DR-TR	PF	Α	T	В	S	PTS
Incarnate Word	11/12		22	5-10	2-6	1-1	0-2-2	2	3	2	0	0	13
Nicholls State	11/15		24	7-9	5-6	1-1	0-2-2	3	2	0	0	2	20
Central Arkansas	11/17		22	9-15	2-5	0-0	0-2-2	0	6	0	0	2	20
Stanford	11/20	*	32	8-12	5-9	0-0	1-3-4	1	1	1	0	1	21
vs. Arizona State	11/24		25	6-12	3-5	0-0	0-4-4	4	1	1	0	0	15
vs. VCU	11/25		25	1-6	0-3	4-6	0-0-0	1	2	4	0	1	6
vs. Michigan State	11/26		26	3-7	2-5	0-0	0-1-1	2	1	1	0	2	8
Arkansas Pine-Bluff	12/4		24	7-14	4-9	2-4	0-1-1	0	1	2	0	0	20
#6 Villanova	12/12		23	2-6	2-5	2-2	0-1-1	1	0	1	0	0	8
at Oregon	12/18		28	2-8	1-4	0-2	0-1-1	0	4	1	0	2	5
Alcorn State	12/20			DNP									
Northwestern State	12/28			DNP									
at #8 Iowa State	1/1		20	5-8	3-5	0-0	0-1-1	1	0	2	0	3	13
Oklahoma	1/4		26	1-5	1-4	2-2	0-0-0	0	1	3	0	0	5
at TCU	1/8		28	5-10	4-7	1-3	1-2-3	2	2	0	0	0	15
#19 Texas Tech	1/11		29	4-9	2-4	0-0	0-0-0	1	0	4	0	1	10
Oklahoma State	1/15		32	5-12	4-9	4-4	0-1-1	1	2	1	0	1	18
at West Virginia	1/18	*	34	8-16	5-9	4-4	0-2-2	4	1	1	0	0	25
at Oklahoma	1/22		28	4-9	2-4	4-4	0-2-2	1	0	3	0	0	14
Kansas State	1/25	*	28	4-12	3-8	3-3	0-2-2	1	4	6	1	0	14
at Alabama	1/29			DNP									
West Virginia	1/31												
at Kansas	2/5												
at Kansas State	2/9												
Texas	2/12												
at Texas Tech	2/16												
TCU	2/19												
at Oklahoma State	2/21												
Kansas	2/26												
at Texas	2/28												
Iowa State	3/5												

CRY	ER, I	Lj																			
					Field G	oals	3-Poii	nt	F-Thr	ows	ı	Rebo	unds	5						Sco	ring
SEAS	SON 1	ГЕАМ	GP-GS	MIN/AVG	FG-FGA	FG%	3FG-3FGA	3FG%	FT-FTA	FT%	OFF	DEF	TOT	AVG	PF-FO	Α	то	BLK	STL	PTS	AVG
2020	)-21 E	Baylor	20-0	197/9.9	21-55	.382	16-44	.364	9-14	.643	3	8	11	0.6	7-0	15	9	0	10	67	3.4
2021	22 E	Baylor	18-3	476/26.5	86-180	.478	50-107	.467	28-36	.778	2	27	29	1.6	25-0	31	33	1	15	250	13.9
-	TOTA	.L	38-3	674/17.7	107-235	.455	66-151	.437	37-50	.740	5	35	40	1.1	32-0	46	42	1	25	317	8.3



### 10 — ADAM FLAGLER

G • 6-3 • 185 • JR. • 1L **DULUTH, GA.** (DULUTH HS / PRESBYTERIAN)

### **SEASON HIGHS**

Points: - 22 vs. Oklahoma (1/4/22); at TCU (1/8/22)

FG: -8, three times

FGA: - 14 vs. Oklahoma (1/4/22)

3FG: - 6 at TCU (1/8/22)

3FGA: - 10 vs. Northwestern State (12/28/21); at TCU (1/8/22)

FT: - 5 vs. Alcorn State (12/20/21) FTA: - 6 vs. Alcorn State (12/20/21)

**Rebounds:** -5 vs. Nicholls State (11/15/21); at lowa State (1/1/22)

Assists: - 11 vs. Northwestern State (12/28/21)

Turnovers: - 5 at Iowa State (1/1/22): vs. Oklahoma (1/4/22)

Blocks: -1 vs. Incarnate Word (11/12/21); vs. Kansas State (1/25/22)

**Steals:** - 5 vs. Alcorn State (12/20/21)

Minutes Played: - 37 at Oregon (12/18/21)

### CAREER HIGHS

Points: - 29 at UCLA (11/19/18)

FG: - 11 vs. Winthrop (1/26/19)

FGA: - 19, twice; at UCLA (11/19/18) and at Winthrop (1/26/19)

3FG: - 7 at UCLA (11/19/18) 3FGA: - 14 at UCLA (11/19/18)

FT: - 10 vs. VMI (12/12/18)

FTA: - 10, twice; vs. VMI (12/12/18) and at Robert Morris (3/24/19)

Rebounds: - 10 at UNC Asheville (2/23/19) Assists: - 11 vs. Northwestern State (12/28/21)

Turnovers: - 5 at Iowa State (1/1/22); vs. Oklahoma (1/4/22)

Blocks: - 1, 12 times

Steals: - 5 vs. Alcorn State (12/20/21)

Minutes Played: - 40 vs. Gardner-Webb (2/9/19)


#### MISCELLANEOUS 21-22 BU CARFER BU RECORD **Double-Figure Points:** 15 29 27-2 **Double-Figure Assists:** 1-0 1 Double-Doubles: 1-0 20+ Points: 4-0 3 4 5+ Assists: 7 7-0 6 Led team in Points: 3 8 7-1 Led team in Rebounds: 8 8-0 Led team in Assists: Led team in Bench Points: 12-1

### FLAGLER NOTEBOOK

- Fourth-year junior, sat out and redshirted 2019-20 season after playing freshman year at Presbyterian College
- Came off bench in 28 games of 2020-21 national title season, had 14 double-figure scoring games and led BU in scoring 5 times
- Made 5 + 3-pointers in 4 of last 12 games (45%; 34-of-76 during stretch) after doing so in 6 of first 72 collegiate games
- Last 12 games: averaging 15.3 points, 3.9 assists, 1.4 steals, shooting 45% from 3-point range (34-76)
- Has scored in double-figures in 29 of 48 games played at BU (15 of 20 as starter), including 14 games with 15+ points
- Bears are 27-2 when he scores in double-figures and 7-1 when he leads team in scoring
- Has made multiple 3-pointers in 58 of 84 career games (26 of 48 at Baylor)
- 35 career games with 3+ 3FGs, 16 gms with 4+ 3 FGs, 10 gms with 5+ 3FGs, 5 gms with 6+ 3FGs, 1 gm with 7+ 3FGs
- Has scored in double-figures in 61 of 84 collegiate games; has 14 career 20-point games (4 at Baylor)
- Named Big 12 Player of the Week (1/10/22) after scoring Baylor career-high 22 points in back-to-back games vs. OU and TCU
- Made 6 second-half 3-pointers in comeback from 9 points down at TCU (1/8/22)
- Recorded 1st double double at BU (2nd of career) with 21 points, 11 assists and 0 turnovers vs. Northwestern State (12/28/21)
- Made 5 first-half 3-pointers as part of 16-point, 4-assist effort in win at Oregon (12/18/21)
- Scored 13 points in 21 minutes off bench in national title game win over Gonzaga (4/5/21)
- Led team with 16 points and made 2 of team's 3 treys in Sweet 16 win over No. 18 Villanova (3/27/21)
- Posted game-high 18 points in Bears' win over No. 5 Illinois (12/2/20), including 11 points in 2nd half Earned 2019 Big South Freshman of the Year honors and was 5-time Big South Freshman of the Week
- Posted career-high 29 points at UCLA (11/19/18), including 24 points and 6 treys in 2nd half
- Scored 20+ points 10 times as freshman, including games at Dayton, at UCLA and at Marquette
- Brother, Duvaughn, played football at Gardner-Webb (2004-07) and finished with 188 receptions, 2,552 yards and 31 TDs
- Aspires to become a pediatrician

2021-22 GAME	BY-G/	\MI:											
OPPONENT	DATE	GS	MIN	FG	3FG	FT	OR-DR-TR	PF	Α	T	В	S	PTS
Incarnate Word	11/12	*	21	3-7	2-4	1-2	0-1-1	0	4	0	1	0	9
Nicholls State	11/15	*	25	5-11	2-6	0-0	2-3-5	2	4	3	0	1	12
Central Arkansas	11/17	*	8	1-2	0-1	0-0	0-0-0	0	0	1	0	1	2
Stanford	11/20			DNP									
vs. Arizona State	11/24	*	30	5-13	1-6	2-2	2-2-4	3	1	1	0	1	13
vs. VCU	11/25	*	30	3-9	1-4	2-2	1-2-3	0	2	1	0	1	9
vs. Michigan State	11/26	*	31	4-12	3-9	0-0	1-3-4	1	5	0	0	1	11
Arkansas Pine-Bluff	12/4	*	21	1-7	1-6	0-0	0-1-1	0	2	2	0	1	3
#6 Villanova	12/12	*	28	5-11	0-4	0-0	0-1-1	1	5	1	0	1	10
at Oregon	12/18	*	37	5-11	5-7	1-2	2-1-3	1	4	4	0	2	16
Alcorn State	12/20	*	26	3-6	1-3	5-6	0-1-1	0	5	0	0	5	12
Northwestern State	12/28	*	31	8-13	5-10	0-0	0-1-1	0	11	0	0	1	21
at #8 Iowa State	1/1	*	35	4-11	0-4	2-2	1-4-5	2	4	5	0	0	10
Oklahoma	1/4	*	33	8-14	2-4	4-4	1-2-3	2	2	5	0	1	22
at TCU	1/8	*	33	8-13	6-10	0-0	1-0-1	1	2	3	0	3	22
#19 Texas Tech	1/11	*	28	6-11	5-8	0-2	1-0-1	4	1	2	0	1	17
Oklahoma State	1/15	*	31	1-10	1-4	2-2	0-1-1	1	2	3	0	0	5
at West Virginia	1/18	*	34	5-13	2-7	2-3	1-3-4	1	7	4	0	1	14
at Oklahoma	1/22	*	32	6-13	2-6	2-4	0-1-1	0	3	2	0	2	16
Kansas State	1/25	*	30	6-10	1-5	0-1	0-0-0	1	5	2	1	0	13
at Alabama	1/29	*	34	5-13	4-8	2-2	2-1-3	3	1	2	0	0	16
West Virginia	1/31												
at Kansas	2/5												
at Kansas State	2/9												
Texas	2/12												
at Texas Tech	2/16												
TCU	2/19												
at Oklahoma State	2/21												
Kansas	2/26												
at Texas	2/28												
Iowa State	3/5												

FLAGL	ER, Ada	m																		
				Field G	oals	3-Poir	nt	F-Thro	ws		Rebo	unds							Sco	ring
SEASON	I TEAM	GP-GS	MIN/AVG	FG-FGA	FG%	3FG-3FGA	3FG%	FT-FTA	FT%	OFF	DEF	TOT	AVG	PF-FO	Α	то	BLK	STL	PTS	AVG
2018-19	Presb	36-36	1104/30.7	196-447	.438	108-280	.386	71-85	.835	27	95	122	3.4	61-0	45	42	9	28	571	15.9
2020-21	Baylor	28-0	637/22.8	84-185	.454	46-106	.434	41-47	.872	25	39	64	2.3	43-0	40	21	1	24	255	9.1
2021-22	Baylor	20-20	576/28.8	92-210	.438	44-116	.379	25-34	.735	15	28	43	2.2	23-0	70	41	2	23	253	12.7
TOTAL F	OR Baylor	48-20	1213/25.3	176-395	.446	90-222	.405	66-81	.815	40	67	107	2.2	66-0	110	62	3	47	508	10.6
TC	TAL	84-56	2317/27.6	372-842	.442	198-502	.394	137-166	.825	67	162	229	2.7	127-0	155	104	12	75	1079	12.8



32 — ZACH LOVEDAY F • 7-0 • 240 • SO. • 1L

**GALLIPOLIS, OHIO** (HUNTINGTON PREP)

# SEASON HIGHS

Points: - 5 vs. UAPB (12/4/21)

FG: - 2 vs. UAPB (12/4/21)

FGA: - 4 vs. UAPB (12/4/21)

3FG: - 1 vs. UAPB (12/4/21); vs. Alcorn State (12/20/21) 3FGA: - 2 vs. UAPB (12/4/21); vs. Alcorn State (12/20/21)

FT: - 1 vs. Alcorn State (12/20/21) FTA: - 2 vs. Alcorn State (12/20/21)

Rebounds: - 3 vs. UAPB (12/4/21); vs. Alcorn State (12/20/21)

Assists: -

Turnovers: - 3 vs. Alcorn State (12/20/21)

Blocks: - 2 vs. Northwestern State (12/28/21)

Steals: -

Minutes Played: - 8 vs. UAPB (12/4/21); vs. Alcorn State (12/20/21)

### CAREER HIGHS

**Points:** - 10 vs. Alcorn State (12/30/20)

FG: - 4 vs. UAPB (12/21/20); vs. Alcorn State (12/30/20)

FGA: - 5 vs. UAPB (12/21/20)

3FG: -1, three times

3FGA: - 2 vs. UAPB (12/4/21); vs. Alcorn State (12/20/21)

FT: - 2 vs. Alcorn State (12/30/20)

**FTA:** -2, three times

Rebounds: - 4 vs. UAPB (12/21/20) Assists: - 1 vs. Kansas State (1/27/21)

Turnovers: - 3 vs. Alcorn State (12/20/21)

Blocks: - 2 vs. Alcorn State (12/30/20); vs. NWST (12/28/21)

Steals: - 1 vs. Louisiana-Lafayette (11/28/20) Minutes Played: - 16 vs. UAPB (12/21/20)

#### **MISCELLANEOUS** CARFER BURECORD 21-22 **Double-Figure Points:** 1-0 2+ Blocks: 2 2-0 Led team in Points: Led team in Rebounds: Led team in Blocks: 2 5 5-0 Led team in Bench Points:

# LOVEDAY NOTEBOOK

- Sophomore 7-footer from Ohio, played final two high school seasons at national power Huntington Prep
- Blocked 2 shots in 7 minutes off bench vs. Northwestern State (12/28/21); has 3 blocks in 23 minutes over last 3 games played
- Scored in double-figures for first time with 10 points (4-4 FGs) and added 2 blocks in 10 minutes vs. Alcorn State (12/30/20)
- Made career-first 3-pointer and added assist as part of 6-point effort in 5 minutes off bench vs. K-State (1/27/21)
- Posted 8 points and 4 rebounds and 16 minutes off bench vs. UAPB (12/21)
- Ranked No. 51 overall and No. 12 among centers in 2020 signing class by Rivals
- One of five players from 2019-20 Huntington Prep squad to sign with Division I programs
- Father, Billy Loveday, played basketball at Hanover College

2021-22 GAME	-BY-GA	ME											
OPPONENT	DATE	GS	MIN	FG	3FG	FT	OR-DR-TR	PF	Α	T	В	S	PTS
Incarnate Word	11/12		3	0-1	0-1	0-0	1-1-2	0	0	2	0	0	0
Nicholls State	11/15		3	1-1	0-0	0-0	0-0-0	0	0	0	0	0	2
Central Arkansas	11/17		3	0-0	0-0	0-0	0-2-2	0	0	0	0	0	0
Stanford	11/20		3	0-0	0-0	0-0	0-0-0	0	0	0	0	0	0
vs. Arizona State	11/24			DNP									
vs. VCU	11/25			DNP									
vs. Michigan State	11/26		1	0-0	0-0	0-0	0-0-0	0	0	0	0	0	0
Arkansas Pine-Bluff	12/4		8	2-4	1-2	0-0	1-2-3	2	0	0	1	0	5
#6 Villanova	12/12			DNP									
at Oregon	12/18			DNP									
Alcorn State	12/20		8	1-3	1-2	1-2	2-1-3	2	0	3	0	0	4
Northwestern State	12/28		7	0-0	0-0	0-0	0-1-1	1	0	0	2	0	0
at #8 Iowa State	1/1			DNP									
Oklahoma	1/4			DNP									
at TCU	1/8			DNP									
#19 Texas Tech	1/11			DNP									
Oklahoma State	1/15			DNP									
at West Virginia	1/18			DNP									
at Oklahoma	1/22			DNP									
Kansas State	1/25		2	0-0	0-0	0-0	0-0-0	0	0	0	0	0	0
at Alabama	1/29			DNP									
West Virginia	1/31												
at Kansas	2/5												
at Kansas State	2/9												
Texas	2/12												
at Texas Tech	2/16												
TCU	2/19												
at Oklahoma State	2/21												
Kansas	2/26												
at Texas	2/28												
Iowa State	3/5												

LOVED!	Y, Za	ch																		
				Field G	ioals	3-Poii	nt	F-Thr	ows	F	Rebo	unds	5						Sco	ring
SEASON	TEAM	GP-GS	MIN/AVG	FG-FGA	FG%	3FG-3FGA	3FG%	FT-FTA	FT%	OFF	DEF	тот	AVG	PF-FO	Α	то	BLK	STL	PTS	AVG
2020-21	Baylor	13-0	59/4.6	12-17	.706	1-2	.500	3-4	.750	4	10	14	1.1	8-0	1	1	4	1	28	2.2
2021-22	Baylor	9-0	36/4.0	4-9	.444	2-5	.400	1-2	.500	4	7	11	1.2	5-0	0	5	3	0	11	1.2
тот	AL	22-0	96/4.4	16-26	.615	3-7	.429	4-6	.667	8	17	25	1.1	13-0	1	6	7	1	39	1.8



### 24 — MATTHEW MAYER

G/F • 6-9 • 225 • SR. • 3L AUSTIN, TEXAS (WESTLAKE HS)

### **SEASON HIGHS**

Points: - 20 at West Virginia (1/18/22)

 $\mathbf{FG}$ : - 6, four times

 $\mathbf{FGA:} - 15 \ \mathrm{vs.} \ \mathrm{Central} \ \mathrm{Arkansas} \ (11/17/21)$ 

 $\mathbf{3FG:} - \mathbf{5}$  at West Virginia (1/18/22)

**3FGA:** — 8 at West Virginia (1/18/22)

FT: — 3 at West Virginia (1/18/22)

**FTA**: -4, three times

Rebounds: -7, three times

 $\textbf{Assists:} - 4 \ \text{vs. Nicholls State} \ (11/15/21)$ 

**Turnovers:** -2, six times

Blocks: - 3 vs. Central Arkansas (11/17/21)

Steals: - 5 vs. Central Arkansas (11/17/21)

Minutes Played: - 30 at West Virginia (1/18/22)

# **CAREER HIGHS**

Points: - 20 at West Virginia (1/18/22)

FG: - 7, three times

FGA: - 15 vs. Central Arkansas (11/17/21)

**3FG:** — 5 at West Virginia (1/18/22) **3FGA:** — 8 at West Virginia (1/18/22)

FT: — 5. five times

FTA: — 8 at Texas Tech (2/16/19)

**Rebounds:** — 9 vs. Hartford (3/19/21)

Assists: - 4 vs. Texas State (11/15/19); vs. Nicholls State (11/15/21)

**Turnovers:** — 5 vs. Ole Miss (11/23/18) **Blocks:** — 3 vs. Central Arkansas (11/17/21) **Steals:** — 5 vs. Central Arkansas (11/17/21)

Minutes Played: — 30 vs. Ole Miss (11/23/18); at WVU (1/18/22)


#### MISCELLANEOUS CAREER BU RECORD 21-22 **Double-Figure Points:** 10 31 25-6 20 + Points: 1 1 1-0 Led team in Points: 5 5-0 Led team in Rebounds: 2 6-1 Led team in Blocks: 15 13-2 Led team in Assists: 2 2-0 Led team in Bench Points: 26 18-8

### MAYER NOTEBOOK

- Senior wing with length, range and quick release, played 93 games off bench over first three seasons at BU
- Last 5 Games: 13.6 points, 3.6 rebounds, 2.4 steals, 39% 3FGs (11-of-28) in 25.0 minutes per game
- Reduced turnover rate from 17.6 last season to team-best 11.0 this season; 15 more steals (33) than turnovers committed (18)
- · Scored in double-figures in 10 of 20 games as a starter and 31 of 113 games during collegiate career
- Posted career-first 20-point game, made career-high 5 3FGs and had 4 steals in win at West Virginia (1/18/22)
- Then-season high 16 points and 5 rebounds in 26 minutes vs. Oklahoma State (1/15/22)
- Made career-first start and played 94th career game in season-opener vs. UIW (11/12), posting team-high 14 points
- Recorded career-high 5 steals as part of team's school-record-tying 21 steals in win over Central Arkansas (11/17/21)
- Posted 12 points and 4 rebounds in 19 minutes off bench in Final Four win vs. Houston (4/3/21)
- Led team with 17 points, added 6 rebounds and 2 steals in 24 minutes off bench in NCAAT 2nd Round win (3/21/21)
- Season-highs of 19 points and 7 rebounds in only 21 minutes off bench vs. No. 17 Oklahoma State (3/4/21)
- Then-season-high 18 points in 27 minutes off bench to lead BU to OT win at No. 6 WVU (3/2/21), clinching Big 12 title
- Recorded career-high 19 points on only 6-of-7 shooting in season-high 20 minutes off bench vs. Kansas State (2/25/20)
- Scored 17 points on just 5-of-9 shooting in 14 minutes off bench as freshman at TCU (1/5/19)
- Posted game-high 18 points in just 18 minutes off bench vs. Nicholls State (11/16/18)
- Four-star recruit from Austin's Westlake High School, ranked among top-100 recruits nationally in 2018 class
- Helped Westlake to 36-4 record as senior in 2017-18, playing alongside UTEP's Keonte Kennedy and Texas' Brock Cunningham
- Committed to Baylor in June 2017, more than a year prior to enrolling at BU

2021-22 GAME-	BY-G/	ME											
OPPONENT	DATE	GS	MIN	FG	3FG	FT	OR-DR-TR	PF	Α	T	В	S	PTS
Incarnate Word	11/12	*	21	6-10	2-5	0-0	0-2-2	4	2	2	0	1	14
Nicholls State	11/15	*	20	5-11	2-5	0-0	0-5-5	3	4	2	1	0	12
Central Arkansas	11/17	*	24	5-15	0-6	2-2	1-5-6	2	0	0	3	5	12
Stanford	11/20	*	24	1-7	0-4	2-3	1-3-4	2	1	0	0	2	4
vs. Arizona State	11/24	*	20	6-14	2-4	0-0	1-3-4	1	0	2	0	3	14
vs. VCU	11/25	*	29	5-13	3-5	2-4	2-4-6	3	2	1	1	2	15
vs. Michigan State	11/26	*	24	4-8	0-2	0-0	3-4-7	4	1	2	2	1	8
Arkansas Pine-Bluff	12/4	*	19	4-6	4-5	2-4	1-6-7	1	1	0	1	1	14
#6 Villanova	12/12	*	25	1-8	1-5	0-0	0-3-3	0	0	0	2	2	3
at Oregon	12/18	*	19	2-6	1-4	0-0	2-2-4	2	2	0	0	0	5
Alcorn State	12/20	*	13	0-2	0-1	0-0	0-3-3	5	0	1	0	0	0
Northwestern State	12/28			DNP									
at #8 Iowa State	1/1	*	21	4-10	1-4	0-0	2-2-4	1	3	2	2	1	9
Oklahoma	1/4	*	17	3-6	0-1	1-2	2-4-6	5	1	1	1	1	7
at TCU	1/8	*	20	2-5	1-3	0-0	0-6-6	3	0	2	1	1	5
#19 Texas Tech	1/11	*	25	3-10	0-3	1-4	1-6-7	1	0	0	2	1	7
Oklahoma State	1/15	*	26	6-13	2-6	2-3	2-3-5	2	1	2	0	1	16
at West Virginia	1/18	*	30	6-13	5-8	3-3	1-3-4	4	2	1	0	4	20
at Oklahoma	1/22	*	27	5-11	2-7	0-0	0-2-2	4	0	0	0	4	12
Kansas State	1/25	*	25	3-7	0-3	2-2	0-5-5	3	3	0	0	2	8
at Alabama	1/29	*	17	4-8	2-4	2-3	0-2-2	3	0	0	0	1	12
West Virginia	1/31												
at Kansas	2/5												
at Kansas State	2/9												
Texas	2/12												
at Texas Tech	2/16												
TCU	2/19												
at Oklahoma State	2/21												
Kansas	2/26												
at Texas	2/28												
Iowa State	3/5												

I	MAYER	R, Mat	thew																		
					Field G	oals	3-Poir	nt	F-Thre	ows		Rebo	unds	3						Sco	ring
	SEASON	TEAM	GP-GS	MIN/AVG	FG-FGA	FG%	3FG-3FGA	3FG%	FT-FTA	FT%	OFF	DEF	TOT	AVG	PF-FO	Α	то	BLK	STL	PTS	AVG
	2018-19	Baylor	33-0	389/11.8	51-154	.331	20-65	.308	31-47	.660	24	42	66	2.0	34-0	26	25	8	17	153	4.6
	2019-20	Baylor	30-0	349/11.6	54-128	.422	17-45	.378	20-29	.690	18	39	57	1.9	30-0	23	21	4	15	145	4.8
	2020-21	Baylor	30-0	469/15.6	92-188	.489	30-76	.395	29-49	.592	30	82	112	3.7	44-0	29	35	8	36	243	8.1
	2021-22	Baylor	20-20	446/22.3	75-183	.410	28-85	.329	19-30	.633	19	73	92	4.6	53-2	23	18	16	33	197	9.9
	тот	AL	113-20	1654/14.6	272-653	.417	95-271	.351	99-155	.639	91	236	327	2.9	161-2	101	99	36	101	738	6.5



## 1 — JEREMY SOCHAN

F • 6-9 • 230 • FR. • HS MILTON KEYNES, ENGLAND (ORANGE ACADEMY – GERMANY)

### SEASON/CAREER HIGHS

Points: - 17 at Alabama (1/29/22)

FG: - 6 at Alabama (1/29/22)

FGA: = 10 vs. Nicholls State (11/15/21); vs. NWST (12/28/21)

3FG:-3 vs. Nicholls State (11/15/21); vs. NWST (12/28/21)

**3FGA:** — 6 vs. Nicholls State (11/15/21); vs. NWST (12/28/21) **FT:** — 4 at Alabama (1/29/22)

FTA: - 6 at Alabama (1/29/22)

Rebounds: - 12 vs. Central Arkansas (11/17/21)

Assists: - 7 vs. Alcorn State (12/20/21)

Turnovers: - 4, three times

Blocks: - 3 at lowa State (1/1/22)

MICOELL A NEOLIO

Steals: - 3 vs. Alcorn State (12/20/21)

Minutes Played: - 32 at Alabama (1/29/22)


MISCELLANEOUS		
	21-22	BU RECORE
Double-Figure Points:	7	6-1
Double-Figure Rebounds:	3	3-0
Double-Doubles:	1	1-0
5+ Assists:	1	1-0
2+ Blocks:	2	2-0
Led team in Points:	1	0-1
Led team in Rebounds:	6	5-1
Led team in Blocks:	4	4-0
Led team in Assists:	2	2-0
Led team in Bench Points:	3	2-1

### SOCHAN NOTEBOOK

- True freshman from England, played final high school season at Orange Academy in Germany
- 4-star recruit, ranked No. 40 nationally and No. 11 at PF in Class of 2021 by 247Sports
- Missed 4.5 games with left ankle sprain, returned 1/25 vs. K-State; Bears are 16-1 when he plays and 2-2 when he doesn't
- Career-highs of 17 points and 32 minutes played, added 8 rebounds and 2 steals at Alabama (1/29/22)
- Played 15 + minutes in first 14 games at Baylor before suffering ankle injury early at TCU (1/10/22)
- Posted double-figures in scoring in 7 games and double-figure rebounding in 3 games
- Had 12 points, team-highs 7 rebounds & 3 blocks, 2 assists and 2 steals in 28 minutes off bench in win at No. 8 lowa State (1/1)
- Made first start and recorded career-first double-double with 16 points and 11 rebounds vs. Northwestern State (12/28)
- Finished one point shy of double-double (9 pts, 10 rebs) in win over No. 6 Villanova (12/12)
- Grabbed game-high 12 rebounds and added 6 points, 2 assists and 2 steals in 26 minutes vs. Central Arkansas (11/17)
- Posted 14 points in 21 minutes off bench vs. Nicholls State (11/15), including 3-of-6 from 3-point range
- Recorded 10 points, 5 rebounds, 2 assists, 2 blocks and 1 steal in 23 minutes off bench in collegiate debut vs. UIW (11/12)
- Became youngest player in Polish National Team history during 2022 EuroBasket qualification
- Scored 18 points as 17-year-old in Poland senior national team debut, an 81-80 win over Romania
- Played junior year of high school at La Lumiere in La Porte, Ind.

2021-22 GAME-	BY-G/	4ME											
OPPONENT	DATE	GS	MIN	FG	3FG	FT	OR-DR-TR	PF	Α	T	В	S	PTS
Incarnate Word	11/12		23	5-7	0-1	0-0	2-3-5	0	2	1	2	1	10
Nicholls State	11/15		21	5-10	3-6	1-2	1-3-4	2	2	1	0	1	14
Central Arkansas	11/17		26	3-9	0-3	0-3	4-8-12	3	2	4	1	2	6
Stanford	11/20		19	4-7	0-1	3-4	0-4-4	3	3	1	1	2	11
vs. Arizona State	11/24		22	0-7	0-3	0-0	3-6-9	2	3	0	1	1	0
vs. VCU	11/25		15	0-4	0-1	2-3	4-2-6	3	2	1	0	0	2
vs. Michigan State	11/26		18	3-6	1-4	1-2	3-2-5	2	0	2	1	1	8
Arkansas Pine-Bluff	12/4		18	5-6	0-0	2-5	1-3-4	1	2	3	0	2	12
#6 Villanova	12/12		26	3-4	1-2	2-2	4-6-10	5	1	4	0	1	9
at Oregon	12/18		24	3-4	2-2	0-2	0-2-2	0	1	0	0	0	8
Alcorn State	12/20		27	2-6	1-3	1-2	1-4-5	0	7	1	1	3	6
Northwestern State	12/28	*	28	5-10	3-6	3-4	4-7-11	1	2	0	1	1	16
at #8 Iowa State	1/1		28	4-4	1-1	3-4	0-7-7	4	2	1	3	2	12
Oklahoma	1/4		25	1-4	0-0	1-2	1-3-4	1	1	0	0	0	3
at TCU	1/8		8	1-3	0-1	0-0	1-0-1	0	0	0	0	0	2
#19 Texas Tech	1/11			DNP									
Oklahoma State	1/15			DNP									
at West Virginia	1/18			DNP									
at Oklahoma	1/22			DNP									
Kansas State	1/25		21	2-3	1-2	0-0	1-1-2	1	1	2	1	2	5
at Alabama	1/29		32	6-9	1-3	4-6	2-6-8	4	1	4	0	2	17
West Virginia	1/31												
at Kansas	2/5												
at Kansas State	2/9												
Texas	2/12												
at Texas Tech	2/16												
TCU	2/19												
at Oklahoma State	2/21												
Kansas	2/26												
at Texas	2/28												
Iowa State	3/5												

SOCHAN, J	eremy																		
			Field G	ioals	3-Poii	nt	F-Thr	ows	I	Rebo	und	5						Sco	ring
SEASON TEA	M GP-GS	MIN/AVG	FG-FGA	FG%	3FG-3FGA	3FG%	FT-FTA	FT%	OFF	DEF	тот	AVG	PF-FO	Α	то	BLK	STL	PTS	AVG
2021-22 Bay	or 17-1	380/22.4	52-103	.505	14-39	.359	23-41	.561	32	67	99	5.8	32-1	32	25	12	21	141	8.3
TOTAL	17-1	380/22.4	52-103	.505	14-39	.359	23-41	.561	32	67	99	5.8	32-1	32	25	12	21	141	8.3



# 23 - JONATHAN TCHAMWA TCHATCHOUA

F • 6-8 • 250 • JR. • 1L **DOUALA, CAMEROON** (NBA GLOBAL ACADEMY - AUSTRALIA / UNLV)

### SEASON HIGHS

**Points:** — 16 vs. Alcorn State (12/20/21)

FG: -6, four times

FGA: - 10 vs. Northwestern State (12/28/21)

3FG: - 2 vs. Alcorn State (12/20/21)

3FGA: -2, three times

FT: - 6 vs. UAPB (12/4/21)

FTA: - 6 vs. UAPB (12/4/21) Rehounds: - 13 vs. IJAPB (12/4/21)

Assists: - 2, four times

Turnovers: - 4 vs. Nicholls St. (11/15/21); at West Virginia (1/18/22)

Blocks: - 2 at TCU (1/8/22) Steals: -2, five times

Minutes Played: - 29 at Oregon (12/18/21)

### CAREER HIGHS

**Points:** - 16 vs. Alcorn State (12/20/21)

FG: -6, six times

FGA: - 10 at Kansas State (12/19/20); vs. NWST (12/28/21)

 $\mathbf{3FG:} - 2 \text{ vs. Alcorn State } (12/20/21)$ 

**3FGA:** -2, three times

FT: - 9 vs. Colorado State (1/2/19)

FTA: - 10 vs. Colorado State (1/2/19)

**Rebounds:** - 13 vs. UAPB (12/4/21)

Assists: - 2, five times

**Turnovers:** — 4, three times

Blocks: - 4 at Oklahoma State (1/23/21)

Steals: - 2, 11 times

Minutes Played: - 40 vs. BYU (12/15/18)

# MISCELLANEOUS

	21-22	BU CAREER	BU RECOR
Double-Figure Points:	8	14	14-0
Double-Figure Rebounds:	6	8	7-1
Double-Doubles	2	3	3-0
2+ Blocks:	1	5	5-0
Led team in Points:	1	1	1-0
Led team in Rebounds:	11	20	18-2
Led team in Blocks:	3	11	9-2
Led team in Bench Points:	7	14	13-1

### TCHAMWA TCHATCHOUA NOTEBOOK

- · Fourth-year junior big man with tremendous athleticism, extremely coachable; splits time with Flo Thamba at 5-spot
- Coaches refer to him as "Everyday Jon," because they know he's going to be the same energy giving person every day
- Transferred to Baylor after playing one year at UNLV, sat out 2019-20 season and participated on BU practice squad
- Named to Naismith Defensive Player of the Year Watch List (1 of 15 overall; 1 of 3 from Big 12 Conference)
- 3rd in Big 12 in rebounding (7.3 per game) despite coming off bench; 10+ rebounds off bench in 6 games this season
- Scored in double-figures off bench in 8 of last 16 games; did so in 7 of previous 65 collegiate games
- Has 15 career double-figure scoring games (14 at BU; Bears are 14-0), 10 career double-figure rebounding games (8 at BU)
- Has scored 43% of his field goals on dunks (63-of-147) over 50 games off bench during BU career
- Recorded 4th career double double (3rd at BU) with 13 points and 12 rebounds in 22 minutes off bench vs. K-State (1/25/22)
- Career-high 16 points on perfect 6-of-6 from field, including 2-of-2 from 3-point range, in win over Alcorn State (12/20/21)
- Posted 3rd career double-double (2nd at BU) with career-highs of 14 points and 13 rebounds in 21 minutes vs. UAPB (12/4/21)
- Opened season with 3-straight 10-rebound games; has 8 career double-digit rebounding games (6 at Baylor)
- Had 11 points and 6 rebounds in 21 minutes of Final Four win vs. Houston (4/3/21), highest-scoring game since Dec. 29, 2020
- 2nd career double-double with 13 points and then-career-high 11 boards vs. Central Arkansas (12/29/20)
- Played 31 games (11 starts) as freshman at UNLV, averaging 3.4 PPG, 3.5 RPG, 0.7 BPG in 13.3 MPG
- Recorded career-first double-double with 13 points and 12 rebounds in 16 minutes vs. Colorado State (1/2/19) while at UNLV
- Played 40 minutes in overtime win in first collegiate start vs. BYU (12/15/18) while at UNLV
- Born in Cameroon, moved to Australia and played at NBA Global Academy for final two high school seasons

2021-22 GAME-	BY-G/	MI											
OPPONENT	DATE	GS	MIN	FG	3FG	FT	OR-DR-TR	PF	Α	T	В	S	PTS
Incarnate Word	11/12		21	3-6	0-0	0-0	3-7-10	1	1	0	0	0	6
Nicholls State	11/15		19	4-6	0-0	0-2	4-6-10	2	1	4	0	0	8
Central Arkansas	11/17		19	2-4	0-2	0-1	3-7-10	1	2	1	1	2	4
Stanford	11/20		18	4-4	0-0	1-1	2-5-7	3	0	2	0	0	9
vs. Arizona State	11/24		17	1-3	0-0	1-2	1-4-5	1	2	0	0	0	3
vs. VCU	11/25		24	6-8	1-1	0-0	1-7-8	2	1	1	0	1	13
vs. Michigan State	11/26		25	4-5	0-0	2-2	0-3-3	4	0	0	0	2	10
Arkansas Pine-Bluff	12/4		21	4-6	0-0	6-6	7-6-13	1	2	1	0	1	14
#6 Villanova	12/12		24	3-6	0-0	1-1	1-8-9	3	1	2	0	0	7
at Oregon	12/18		29	4-5	1-1	1-2	4-5-9	3	1	2	0	0	10
Alcorn State	12/20		21	6-6	2-2	2-2	2-7-9	1	2	0	0	0	16
Northwestern State	12/28		18	4-10	0-2	0-0	2-6-8	2	0	0	1	0	8
at #8 Iowa State	1/1		18	2-4	0-0	0-0	2-1-3	5	0	3	0	0	4
Oklahoma	1/4		18	6-7	0-0	0-0	3-3-6	2	0	0	0	2	12
at TCU	1/8		22	1-2	0-1	0-0	0-4-4	3	0	1	2	2	2
#19 Texas Tech	1/11		27	2-4	0-0	0-0	3-7-10	2	0	1	0	0	4
Oklahoma State	1/15		28	1-4	0-1	2-2	1-7-8	2	1	0	1	0	4
at West Virginia	1/18		27	5-6	0-0	0-1	2-5-7	3	1	4	0	2	10
at Oklahoma	1/22		12	2-2	0-0	0-0	0-0-0	1	1	1	0	1	4
Kansas State	1/25		22	6-7	1-1	0-0	5-7-12	2	1	1	0	1	13
at Alabama	1/29		15	1-2	0-0	3-4	1-1-2	2	0	0	1	0	5
West Virginia	1/31												
at Kansas	2/5												
at Kansas State	2/9												
Texas	2/12												
at Texas Tech	2/16												
TCU	2/19												
at Oklahoma State	2/21												
Kansas	2/26												
at Texas	2/28												

TCHAMV	VA TCH	ATCH	OUA, Jon	athan																
				Field G	oals	3-Poi	nt	F-Thre	ows		Rebo	unds							Scor	ring
SEASON	TEAM	GP-GS	MIN/AVG	FG-FGA	FG%	3FG-3FGA	3FG%	FT-FTA	FT%	OFF	DEF	TOT	AVG	PF-FO	Α	то	BLK	STL	PTS	AVG
2018-19	UNLV	31-11	410/13.2	38-80	.475	0-3	.000	30-44	.682	57	50	107	3.5	68-0	6	25	21	7	106	3.4
2020-21	Baylor	29-0	556/19.2	76-132	.576	0-0	.000	34-44	.773	57	87	144	5.0	63-0	13	27	19	15	186	6.4
2021-22	Baylor	21-0	445/21.2	71-107	.664	5-11	.455	19-26	.731	47	106	153	7.3	46-1	17	24	6	14	166	7.9
TOTAL FO	R Baylor	50-0	1000/20.0	147-239	.615	5-11	.455	53-70	.757	104	193	297	5.9	109-1	30	51	25	29	352	7.0
тот	AL	81-11	1410/17.4	185-319	.580	5-14	.357	83-114	.728	161	243	404	5.0	177-1	36	76	46	36	458	5.7

3/5

Iowa State



### 0 - FLO THAMBA F • 6-10 • 250 • SR. • 3L KINSHASA, CONGO (MOUNTAIN MISSION SCHOOL)

### SEASON HIGHS

Points: - 16 vs. Alcorn State (12/20/21)

FG: - 8 vs. Alcorn State (12/20/21) FGA: - 8 vs. Alcorn State (12/20/21)

3FG: -

3FGA: -

FT: - 4 vs. Oklahoma (1/4/22)

FTA: - 5 at Oklahoma (1/22/22)

Rebounds: - 10 vs. UAPB (12/4/21); at Oklahoma (1/22/22)

Assists: - 2 vs. Alcorn State (12/20/21) Turnovers: - 4 at Oklahoma (1/22/22)

**Blocks:** - 3 vs. Incarnate Word (11/12/21); vs. Kansas State (1/25/22)

Steals: - 3 vs. Central Arkansas (11/17/21); at Oklahoma (1/22/22)

Minutes Played: - 28 at Oklahoma (1/22/22)

### CAREER HIGHS

Points: - 16 vs. Alcorn State (12/20/21)

FG: - 8 vs. Alcorn State (12/20/21)

FGA: - 8 vs. Alcorn State (12/20/21)

3FG: -

3FGA: -

FT: - 4, three times

FTA: - 6 vs. UT Martin (12/18/19)

**Rebounds:** — 11 vs. Auburn (1/30/21) Assists: - 3 vs. TCU (2/2/19)

Turnovers: - 4 at Oklahoma (1/22/22)

Blocks: - 4 vs. UT Martin (12/18/19)

Steals: - 3 vs. Central Arkansas (11/17/21); at Oklahoma (1/22/22)

Minutes Played: - 28 at Oklahoma (1/22/22)

#### MISCELLANEOUS CAREER BU RECORD 21-22 Double-Figure Points: 2 4 **4-N Double-Figure Rebounds:** 2 3 3-0 Double-Doubles: 2+ Blocks: 15 12-3 Led team in Points: 1-0 1 Led team in Rehounds: 6 6-0 3 Led team in Blocks: 12 29 25-4

### THAMBA NOTEBOOK

- Senior with 7-foot-5 wingspan, originally from Kinshasa, Congo; splits time with Jonathan Tchamwa Tchatchoua at 5-spot
- Has started 51-consecutive games after entering 2020-21 national championship season with 0 career starts in 52 games played
- Has more steals this season (17 in 370 minutes) than first 3 seasons combined (13 in 952 minutes)
- Posted season-high 10 rebounds along with 7 points and career-highs of 3 steals and 28 minutes in win at Oklahoma (1/22/22)
- First half stat line in win at No. 8 Iowa State: 9 points, 4 offensive rebounds in 11 minutes played
- Perfect 8-of-8 from field for career-high 16 points in just 16 minutes vs. Alcorn State (12/20/21)
- Tied then-career-high with 11 points, added 2 steals and a block in career-high 23 minutes vs. Arizona State (11/24/21)
- Grabbed career-high 11 rebounds in just 17 minutes of win vs. Auburn (1/30/21)
- Posted season-high 10 points in just 13 minutes of win at Iowa State (1/2/21)
- Made pair of clutch free throws to give Bears 1-point lead with 4:55 left in comeback win at Oklahoma State (1/18/20)
- Recorded career-highs with 11 points (4-4 FGs), 8 rebounds, 4 blocks and 21 minutes vs. UT Martin (12/18/19)
- Played off bench in 19 of team's 30 games as sophomore in 2019-20
- . Came off bench in 33 of team's 34 games as freshman in 2018-19, including 15 games with double-digit minutes
- Born in Congo, lived in England, France and South Africa, emigated to United States in 2014
- Averaged 14.0 points, 10.0 rebounds and 1.5 blocks as senior at Mountain Mission School in Grundy, Va.
- Late addition to 2018 signing class, ranked No. 243 overall and No. 34 center by 247Sports

2024 22 CAME	DV C	A VI	-										
2021-22 GAME	DATE	GS	MIN	FG	3FG	FT	OR-DR-TR	PF	Α	T	В	S	PTS
Incarnate Word	11/12	*	15	2-2	0.0	2-2	1-2-3	4	Ô	0	3	0	6
Nicholls State	11/15	*	20	3-5	0-0	0-0	2-3-5	2	1	0	0	1	6
Central Arkansas	11/17	*	18	0-3	0-0	2-3	4-1-5	2	Ö	0	2	3	2
Stanford	11/20	*	20	3-3	0-0	0-2	1-1-2	1	0	0	1	2	6
vs. Arizona State	11/24	*	23	4-5	0-0	3-4	4-1-5	2	0	1	1	2	11
vs. VCU	11/25	*	16	1-2	0-0	2-3	3-1-4	4	0	1	1	1	4
vs. Michigan State	11/26	*	15	1-1	0-0	0-1	2-3-5	3	0	0	0	0	2
Arkansas Pine-Bluff	12/4	*	20	1-3	0-0	2-4	5-5-10	1	1	0	1	1	4
#6 Villanova	12/12	*	16	0-1	0-0	0-0	3-2-5	1	0	0	1	1	0
at Oregon	12/18	*	11	0-0	0-0	0-0	1-1-2	4	0	1	1	0	0
Alcorn State	12/20	*	16	8-8	0-0	0-0	1-3-4	3	2	1	1	1	16
Northwestern State	12/28	*	18	3-5	0-0	1-3	2-3-5	1	0	2	2	0	7
at #8 Iowa State	1/1	*	14	3-5	0-0	3-3	4-0-4	4	0	0	0	0	9
Oklahoma	1/4	*	22	1-2	0-0	4-4	2-4-6	2	1	1	1	1	6
at TCU	1/8	*	18	0-3	0-0	0-0	2-1-3	2	0	0	1	1	0
#19 Texas Tech	1/11	*	13	1-2	0-0	0-0	1-1-2	2	0	0	2	0	2
Oklahoma State	1/15	*	21	1-3	0-0	0-2	2-3-5	2	0	0	0	0	2
at West Virginia	1/18	*	19	2-3	0-0	0-0	2-6-8	1	1	2	0	0	4
at Oklahoma	1/22	*	28	2-4	0-0	3-5	4-6-10	4	0	4	1	3	7
Kansas State	1/25	*	16	1-2	0-0	2-4	3-0-3	2	0	1	3	0	4
at Alabama	1/29	*	16	1-4	0-0	1-1	0-1-1	2	0	1	0	0	3
West Virginia	1/31												
at Kansas	2/5												
at Kansas State	2/9												
Texas	2/12												
at Texas Tech	2/16												
TCU	2/19												
at Oklahoma State	2/21												
Kansas	2/26												
at Texas	2/28												
Iowa State	3/5												

THAME	BA, Flo	)																		
				Field G	oals	3-Poii	nt	F-Thro	ows		Rebo	unds							Sco	ring
SEASON	TEAM	GP-GS	MIN/AVG	FG-FGA	FG%	3FG-3FGA	3FG%	FT-FTA	FT%	OFF	DEF	TOT	AVG	PF-FO	Α	ΤO	BLK	STL	PTS	AVG
2018-19	Baylor	33-0	330/10.0	21-39	.538	0-0	.000	16-30	.533	31	41	72	2.2	57-1	11	24	21	6	58	1.8
2019-20	Baylor	19-0	172/9.1	13-27	.481	0-0	.000	17-30	.567	14	28	42	2.2	33-1	2	7	13	1	43	2.3
2020-21	Baylor	30-30	449/15.0	40-71	.563	0-0	.000	29-47	.617	52	67	119	4.0	76-1	5	19	20	6	109	3.6
2021-22	Baylor	21-21	370/17.6	38-66	.576	0-0	.000	25-41	.610	49	48	97	4.6	49-0	6	15	22	17	101	4.8
тот	AL	103-51	1322/12.8	112-203	.552	0-0	.000	87-148	.588	146	184	330	3.2	215-3	24	65	76	30	311	3.0



## 5 – JORDAN TURNER

G/F • 6-8 • 195 • SO. • 1L HOUSTON, TEXAS (SUNRISE CHRISTIAN - KS)

### SEASON HIGHS

Points: - 6 vs. Alcorn State (12/20/21)

FG: - 2 vs. Alcorn State (12/20/21)

FGA: - 6 vs. Northwestern State (12/28/21)

**3FG:** – 1. four times

3FGA: - 5 vs. Northwestern State (12/28/21)

FT: - 1 vs. Alcorn State (12/20/21); vs. Northwestern State (12/28/21)

FTA: - 2 vs. Alcorn State (12/20/21); vs. NWST (12/28/21)

Rebounds: - 5 vs. Northwestern State (12/28/21)

Assists: - 2 vs. UAPB (12/4/21)

Turnovers: - 1 vs. Central Arkansas (11/17/21)

Blocks: - 1 vs. Central Arkansas (11/17/21)

Steals: -

 $\textbf{Minutes Played:} - 13 \ \text{vs. Northwestern State} \ (12/28/21)$ 

# CAREER HIGHS

**Points:** - 10 vs. Alcorn State (12/30/20)

FG: - 3 vs. Alcorn State (12/30/20)

 $\mathbf{FGA}: -6 \text{ vs. Northwestern State } (12/28/21)$ 

3FG: - 3 vs. Alcorn State (12/30/20)

3FGA: - 5 vs. Northwestern State (12/28/21)

FT: - 4 vs. UAPB (12/21/20)

FTA: - 4 vs. UAPB (12/21/20)

**Rebounds:** - 5 vs. Northwestern State (12/28/21)

Assists: - 2 vs. UAPB (12/21/20); vs. UAPB (12/4/21)

Steals: -

**Blocks:** -1 vs. Central Arkansas (11/17/21)

Turnovers: — 1, three times

Minutes Played: - 14 vs. UAPB (12/21/20)

### TURNER NOTEBOOK

- Third-year sophomore wing from Houston, attended Sunrise Christian in Bel Aire, Kan. for final 2 prep seasons
- Elected to take voluntary redshirt and participate on practice squad during 2019-20 season
- Has combined for 10 points, 6 rebounds and 2 assists in 25 minutes over last 3 games
- Posted 4 offensive rebounds, 2 points and 1 assist in 5 minutes of season-opener vs. Incarnate Word (11/12/21)
- . Combined for 20 points and 15 rebounds in 47 minutes over final 9 games played last season (5-of-8 from 3-point range)
- Posted career-high 10 points (3-3 3FGs), added 3 rebounds in 8 minutes off bench vs. Alcorn State (12/30/20)
- Scored career-first points with 7 points and 4 rebounds in season-high 14 minutes off bench vs. UAPB (12/21/20)
- Played first two collegiate games in Bears' trip to Las Vegas, seeing 2 minutes of late-game action in both games
- Ranked No. 11 recruit in Texas and No. 24 SF nationally in 2019 signing class by ESPN
- Played first two prep seasons at Global Learning Village in Houston
- Twin brother, Jalyn, is junior on Central Oklahoma basketball squad

2021-22 GAME	.RY.GA	ME										
OPPONENT	DATE		IN FG	3FG	FT	OR-DR-TR	PF	Α	T	В	S	PTS
Incarnate Word	11/12		5 1-5	0-1	0-0	4-0-4	0	1	0	0	0	2
Nicholls State	11/15		1 0-3	0-2	0-0	1-0-1	0	0	0	0	0	0
Central Arkansas	11/17	!	5 1-1	0-0	0-0	0-0-0	2	0	1	1	0	2
Stanford	11/20		1 1-2	1-2	0-0	0-0-0	0	0	0	0	0	3
vs. Arizona State	11/24		DNP									
vs. VCU	11/25		DNP									
vs. Michigan State	11/26		DNP									
Arkansas Pine-Bluff	12/4	!	9 1-3	1-3	0-0	1-0-1	0	2	0	0	0	3
#6 Villanova	12/12		DNP									
at Oregon	12/18		DNP									
Alcorn State	12/20	1	0 2-5	1-4	1-2	0-1-1	0	1	0	0	0	6
Northwestern State	12/28	1	3 1-6	1-5	1-2	2-3-5	1	1	0	0	0	4
at #8 Iowa State	1/1		DNP									
Oklahoma	1/4		DNP									
at TCU	1/8		DNP									
#19 Texas Tech	1/11		DNP									
Oklahoma State	1/15		DNP									
at West Virginia	1/18	:	2 0-0	0-0	0-0	0-0-0	0	0	0	0	0	0
at Oklahoma	1/22		DNP									
Kansas State	1/25		DNP									
at Alabama	1/29		DNP									
West Virginia	1/31											
at Kansas	2/5											
at Kansas State	2/9											
Texas	2/12											
at Texas Tech	2/16											
TCU	2/19											
at Oklahoma State	2/21											
Kansas	2/26											
at Texas	2/28											
Iowa State	3/5											

#### **MISCELLANEOUS** 21-22 BU CARFER BU RECORD **Double-Figure Points:** 1 1-0 2+ Blocks: Led team in Points: Led team in Rebounds: Led team in Blocks: Led team in Bench Points:

TURNEI	R, Jord	lan																		
				Field G	ioals	3-Poi	nt	F-Thr	ows	F	lebo	unds	5						Sco	ring
SEASON	TEAM	GP-GS	MIN/AVG	FG-FGA	FG%	3FG-3FGA	3FG%	FT-FTA	FT%	OFF	DEF	тот	AVG	PF-FO	Α	то	BLK	STL	PTS	AVG
2020-21	Baylor	12-0	54/4.5	5-19	.263	5-8	.625	5-6	.833	5	10	15	1.3	11-1	3	2	0	0	20	1.7
2021-22	Baylor	8-0	53/6.6	7-25	.280	4-17	.235	2-4	.500	8	4	12	1.5	3-0	5	1	1	0	20	2.5
тот	AL	20-0	106/5.3	12-44	.273	9-25	.360	7-10	.700	13	14	27	1.4	14-1	8	3	1	0	40	2.0

# 2021-22 SEASON STATISTICS



# 2021-22 Baylor Men's Basketball Combined Team Statistics All games

Page 1/1 as of Jan 29, 2022

 Game Records

 Record
 Overall
 Home
 Away
 Neutral

 ALL GAMES
 18-3
 10-2
 5-1
 3-0

 CONFERENCE
 6-2
 2-2
 4-0
 0-0

 NON-CONFERENCE
 12-1
 8-0
 1-1
 3-0

-	Score by Periods				
4	Team	1st	2nd	ОТ	тот
l	Baylor	794	858	0	1652
١	Opponents	613	660	0	1273

### Team Box Score

<b>.</b>	DI				Tota		3-Poii	nt	F-Thre	ow		Rebo	unds									
NO.	Player	GP-GS	MIN	AVG	FG-FGA	FG%	3FG-3FGA	3FG%	FT-FTA	FT%	OFF	DEF	TOT	AVG	PF	DQ	Α	то	BLK	STL	PTS	AVG
4	CRYER, LJ	18-3	476:26	26.5	86-180	.478	50-107	.467	28-36	.778	2	27	29	1.6	25	0	31	33	1	15	250	13.9
11	AKINJO, James	19-19	591:05	31.1	91-217	.419	26-76	.342	38-49	.776	5	42	47	2.5	27	0	108	60	0	42	246	12.9
10	FLAGLER, Adam	20-20	575:47	28.8	92-210	.438	44-116	.379	25-34	.735	15	28	43	2.2	23	0	70	41	2	23	253	12.7
2	BROWN, Kendall	21-21	541:20	25.8	86-132	.652	5-15	.333	35-47	.745	34	64	98	4.7	43	0	41	35	5	22	212	10.1
24	MAYER, Matthew	20-20	446:17	22.3	75-183	.410	28-85	.329	19-30	.633	19	73	92	4.6	53	2	23	18	16	33	197	9.9
1	SOCHAN, Jeremy	17-1	380:16	22.4	52-103	.505	14-39	.359	23-41	.561	32	67	99	5.8	32	1	32	25	12	21	141	8.3
23	TCHAMWA TCHATCHOUA, Jonathan	21-0	444:36	21.2	71-107	.664	5-11	.455	19-26	.731	47	106	153	7.3	46	1	17	24	6	14	166	7.9
0	THAMBA, Flo	21-21	370:06	17.6	38-66	.576	0-0	.000	25-41	.610	49	48	97	4.6	49	0	6	15	22	17	101	4.8
5	TURNER, Jordan	8-0	52:58	6.6	7-25	.280	4-17	.235	2-4	.500	8	4	12	1.5	3	0	5	1	1	0	20	2.5
3	BONNER, Dale	18-0	244:40	13.6	15-48	.313	6-24	.250	6-11	.545	11	8	19	1.1	15	0	28	9	1	11	42	2.3
42	DAINJA, Dain	3-0	08:26	2.8	2-4	.500	0-0	.000	2-3	.667	2	1	3	1.0	1	0	0	2	1	0	6	2.0
32	LOVEDAY, Zach	9-0	36:23	4.0	4-9	.444	2-5	.400	1-2	.500	4	7	11	1.2	5	0	0	5	3	0	11	1.2
14	PAUL, Mitchell	6-0	12:15	2.0	3-6	.500	0-1	.000	1-2	.500	2	3	5	0.8	2	0	0	0	0	2	7	1.2
21	LOVE, Kijana	5-0	08:32	1.7	0-2	.000	0-1	.000	0-1	.000	0	2	2	0.4	0	0	1	0	0	0	0	0.0
20	SACKS, Austin	6-0	10:55	1.8	0-2	.000	0-2	.000	0-0	.000	0	0	0	0.0	0	0	0	0	0	1	0	0.0
Tea	im										41	37	78					10				
Tot	al	21	4200		622-1294	.481	184-499	.369	224-327	.685	271	517	788	37.5	324	4	362	278	70	201	1652	78.7
Op	ponents	21	4200		475-1133	.419	120-405	.296	203-286	.710	189	447	636	30.3	327	5	253	362	51	147	1273	60.6

### **Team Statistics**

	BAYLOR	OPP
Scoring	1652	1273
Points per game	78.7	60.6
Scoring margin	+18.0	-
Field goals-att	622-1294	475-1133
Field goal pct	.481	.419
3 point fg-att	184-499	120-405
3-point FG pct	.369	.296
3-pt FG made per game	8.8	5.7
Free throws-att	224-327	203-286
Free throw pct	.685	.710
F-Throws made per game	10.7	9.7
Rebounds	788	636
Rebounds per game	37.5	30.3
Rebounding margin	+7.2	-
Assists	362	253
Assists per game	17.2	12.0
Turnovers	278	362
Turnovers per game	13.2	17.2
Turnover margin	+4.0	-
Assist/turnover ratio	1.3	0.7
Steals	201	147
Steals per game	9.6	7.0
Blocks	70	51
Blocks per game	3.3	2.4
Winning streak	0	
Home win streak	1	-
Attendance	94862	66016
Home games-Avg/Game	12-7905	6-11003
Neutral site-Avg/Game	-	3-1027

### **Team Results**

Date	Opponent		Score	Att.
	+ ' '	I		
11/12/2021	Incarnate Word	W	87-60	8895
11/15/2021	Nicholls St.	W	89-60	9307
11/17/2021	Central Ark.	W	92-47	6667
11/20/2021	Stanford	W	86-48	7048
11/24/2021	vs Arizona St.	w	75-63	848
11/25/2021	vs VCU	W	69-61	929
11/26/2021	vs Michigan St.	W	75-58	1305
12/04/2021	ArkPine Bluff	W	99-54	6207
12/12/2021	Villanova	w	57-36	10284
12/18/2021	at Oregon	W	78-70	7682
12/20/2021	Alcorn	W	94-57	6923
12/28/2021	Northwestern St.	W	104-68	6516
01/01/2022	at Iowa St.	W	77-72	14267
01/04/2022	Oklahoma	W	84-74	7523
01/08/2022	at TCU	W	76-64	5562
01/11/2022	Texas Tech	L	62-65	8569
01/15/2022	Oklahoma St.	L	54-61	8861
01/18/2022	at West Virginia	W	77-68	12692
01/22/2022	at Oklahoma	W	65-51	11339
01/25/2022	Kansas St.	W	74-49	8062
01/29/2022	at Alabama	L	78-87	14474

# 2021-22 BIG 12 STATISTICS



# 2021-22 Baylor Men's Basketball Combined Team Statistics In Conference games

Page 1/1 as of Jan 26, 2022

 Game Records

 Record
 Overall
 Home
 Away
 Neutral

 ALL GAMES
 6-2
 2-2
 4-0
 0-0

 CONFERENCE
 6-2
 2-2
 4-0
 0-0

 NON-CONFERENCE
 0-0
 0-0
 0-0
 0-0

Scor	e by Periods				
Tear	m	1st	2nd	OT	тот
Bayl	lor	271	298	0	569
Орр	onents	241	263	0	504

NI -	Places				Tota	ı	3-Poi	nt	F-Thr	ow		Reb	ounds	5								
NO.	Player	GP-GS	MIN	AVG	FG-FGA	FG%	3FG-3FGA	3FG%	FT-FTA	FT%	OFF	DEF	тот	AVG	PF	DQ	Α	то	BLK	STL	PTS	AVG
10	FLAGLER, Adam	8-8	255:21	31.9	44-95	.463	19-48	.396	12-18	.667	5	11	16	2.0	12	0	26	26	1	8	119	14.9
4	CRYER, LJ	8-2	225:07	28.1	36-81	.444	24-50	.480	18-20	.900	1	10	11	1.4	11	0	10	20	1	5	114	14.3
11	AKINJO, James	6-6	195:40	32.6	32-70	.457	9-27	.333	12-17	.706	1	15	16	2.7	7	0	25	17	0	11	85	14.2
24	MAYER, Matthew	8-8	191:24	23.9	32-75	.427	11-35	.314	9-14	.643	8	31	39	4.9	23	1	10	8	6	15	84	10.5
23	TCHAMWA TCHATCHOUA, Jonathan	8-0	174:18	21.8	25-36	.694	1-3	.333	2-3	.667	16	34	50	6.3	20	1	4	11	3	8	53	6.6
2	BROWN, Kendall	8-8	225:11	28.1	18-36	.500	0-5	.000	10-13	.769	12	35	47	5.9	16	0	21	16	1	7	46	5.8
1	SOCHAN, Jeremy	4-0	81:47	20.4	8-14	.571	2-4	.500	4-6	.667	3	11	14	3.5	6	0	4	3	4	4	22	5.5
0	THAMBA, Flo	8-8	151:07	18.9	11-24	.458	0-0	.000	12-18	.667	20	21	41	5.1	19	0	2	8	8	5	34	4.3
3	BONNER, Dale	6-0	92:11	15.4	5-17	.294	1-6	.167	1-3	.333	6	4	10	1.7	8	0	13	5	0	2	12	2.0
5	TURNER, Jordan	1-0	01:45	1.8	0-0	.000	0-0	.000	0-0	.000	0	0	0	0.0	0	0	0	0	0	0	0	0.0
32	LOVEDAY, Zach	1-0	01:32	1.5	0-0	.000	0-0	.000	0-0	.000	0	0	0	0.0	0	0	0	0	0	0	0	0.0
14	PAUL, Mitchell	1-0	01:32	1.5	0-0	.000	0-0	.000	0-0	.000	0	1	1	1.0	1	0	0	0	0	0	0	0.0
21	LOVE, Kijana	1-0	01:32	1.5	0-1	.000	0-0	.000	0-0	.000	0	0	0	0.0	0	0	0	0	0	0	0	0.0
20	SACKS, Austin	1-0	01:32	1.5	0-0	.000	0-0	.000	0-0	.000	0	0	0	0.0	0	0	0	0	0	0	0	0.0
Tea	im										15	10	25					7				
Tot	al	8	1600		211-449	.470	67-178	.376	80-112	.714	87	183	270	33.8	123	2	115	121	24	65	569	71.1
Οp	ponents	8	1600		195-437	.446	39-146	.267	75-104	.721	75	163	238	29.8	120	3	102	123	19	63	504	63.0

### **Team Statistics**

	BAYLOR	OPF
Scoring	569	504
Points per game	71.1	63.0
Scoring margin	+8.1	-
Field goals-att	211-449	195-437
Field goal pct	.470	.446
3 point fg-att	67-178	39-146
3-point FG pct	.376	.267
3-pt FG made per game	8.4	4.9
Free throws-att	80-112	75-104
Free throw pct	.714	.721
F-Throws made per game	10.0	9.4
Rebounds	270	238
Rebounds per game	33.8	29.8
Rebounding margin	+4.0	-
Assists	115	102
Assists per game	14.4	12.8
Turnovers	121	123
Turnovers per game	15.1	15.4
Turnover margin	+0.3	-
Assist/turnover ratio	1.0	0.8
Steals	65	63
Steals per game	8.1	7.9
Blocks	24	19
Blocks per game	3.0	2.4
Winning streak	3	
Home win streak	1	
Attendance	33015	43860
Home games-Avg/Game	4-8254	4-10965
Neutral site-Avg/Game	-	0-0

### **Team Results**

Date	Opponent		Score	Att.
01/01/2022	at Iowa St.	W	77-72	14267
01/04/2022	Oklahoma	W	84-74	7523
01/08/2022	at TCU	W	76-64	5562
01/11/2022	Texas Tech	L	62-65	8569
01/15/2022	Oklahoma St.	L	54-61	8861
01/18/2022	at West Virginia	W	77-68	12692
01/22/2022	at Oklahoma	W	65-51	11339
01/25/2022	Kansas St.	W	74-49	8062

# 2021-22 TEAM GAME-BY-GAME



# 2021-22 Baylor Men's Basketball Team Game-by-Game All games

Page 1/1 as of Jan 29, 2022

				Total		3-Pointe			rows		Rebo	ounds								
Opponent	Date	Score		FG-FGA	PCT	3FG-3FGA	PCT	FT-FTA	PCT	OFF	DEF	тот	AVG	PF	Α	то	BLK	STL	PTS	AVG
Incarnate Word	11/12/2021	87-60	W	35-71	.493	7-22	.318	10-14	.714	17	23	40	40.0	14	22	10	6	8	87	87.0
Nicholls St.	11/15/2021	89-60	W	37-72	.514	13-30	.433	2-5	.400	15	33	48	44.0	19	33	20	4	8	89	88.0
Central Ark.	11/17/2021	92-47	W	37-78	.474	5-21	.238	13-21	.619	17	34	51	46.3	15	21	12	8	21	92	89.3
Stanford	11/20/2021	86-48	W	33-60	.550	10-26	.385	10-17	.588	10	21	31	42.5	16	20	9	3	16	86	88.5
vs Arizona St.	11/24/2021	75-63	W	30-71	.423	8-24	.333	7-9	.778	15	28	43	42.6	17	14	8	2	10	75	85.8
vs VCU	11/25/2021	69-61	W	23-57	.404	5-15	.333	18-24	.750	17	25	42	42.5	19	12	18	2	8	69	83.0
vs Michigan St.	11/26/2021	75-58	W	30-61	.492	7-26	.269	8-12	.667	13	19	32	41.0	18	13	10	3	11	75	81.9
ArkPine Bluff	12/04/2021	99-54	W	35-68	.515	13-32	.406	16-26	.615	20	29	49	42.0	9	16	12	3	10	99	84.0
Villanova	12/12/2021	57-36	W	22-56	.393	6-24	.250	7-7	1.000	10	32	42	42.0	17	12	11	3	7	57	81.0
at Oregon	12/18/2021	78-70	W	29-57	.509	12-23	.522	8-18	.444	13	15	28	40.6	15	19	11	1	7	78	80.7
Alcorn	12/20/2021	94-57	W	35-60	.583	9-24	.375	15-20	.750	10	28	38	40.4	13	29	11	2	13	94	81.9
Northwestern St.	12/28/2021	104-68	W	39-78	.500	13-35	.371	13-20	.650	15	34	49	41.1	8	25	9	7	9	104	83.8
at Iowa St.	01/01/2022	77-72	W	30-60	.500	7-17	.412	10-14	.714	12	20	32	40.4	22	13	19	6	8	77	83.2
Oklahoma	01/04/2022	84-74	W	31-55	.564	6-14	.429	16-20	.800	12	22	34	39.9	17	12	20	2	8	84	83.3
at TCU	01/08/2022	76-64	W	30-57	.526	13-27	.481	3-7	.429	8	20	28	39.1	14	15	12	4	10	76	82.8
Texas Tech	01/11/2022	62-65	L	23-56	.411	8-24	.333	8-13	.615	13	22	35	38.9	12	14	14	4	5	62	81.5
Oklahoma St.	01/15/2022	54-61	L	18-58	.310	8-28	.286	10-14	.714	11	27	38	38.8	12	10	11	1	4	54	79.9
at West Virginia	01/18/2022	77-68	W	28-60	.467	12-27	.444	9-11	.818	10	26	36	38.7	16	18	13	0	7	77	79.7
at Oklahoma	01/22/2022	65-51	W	22-52	.423	6-20	.300	15-19	.789	10	18	28	38.1	14	12	17	1	16	65	78.9
Kansas St.	01/25/2022	74-49	W	29-51	.569	7-21	.333	9-14	.643	11	28	39	38.2	16	21	15	6	7	74	78.7
at Alabama	01/29/2022	78-87	L	26-56	.464	9-19	.474	17-22	.773	12	13	25	37.5	21	11	16	2	8	78	78.7
Total		1652		622-1294	.481	184-499	.369	224-327	.685	271	517	788	37.5	324	362	278	70	201	1652	78.7
Opponents		1273		475-1133	.419	120-405	.296	203-286	.710	189	447	636	30.3	327	253	362	51	147	1273	60.6

# 2021-22 OPPONENT GAME-BY-GAME



# 2021-22 Baylor Men's Basketball Opponents Game-by-Game All games

Page 1/1 as of Jan 29, 2022

	Total 3-Pointers		ers	Free th	rows		Rebo	unds												
Opponent	Date	Score		FG-FGA	PCT	3FG-3FGA	PCT	FT-FTA	PCT	OFF	DEF	тот	AVG	PF	Α	то	BLK	STL	PTS	AVG
Incarnate Word	11/12/2021	87-60	W	20-48	.417	9-22	.409	11-12	.917	4	21	25	25.0	15	11	21	3	5	60	60.0
Nicholls St.	11/15/2021	89-60	W	22-55	.400	7-20	.350	9-16	.563	5	21	26	25.5	14	10	18	1	13	60	60.0
Central Ark.	11/17/2021	92-47	W	18-58	.310	2-14	.143	9-12	.750	8	28	36	29.0	21	9	29	3	6	47	55.7
Stanford	11/20/2021	86-48	W	18-45	.400	4-13	.308	8-16	.500	11	21	32	29.8	18	10	22	3	5	48	53.8
vs Arizona St.	11/24/2021	75-63	W	20-56	.357	10-27	.370	13-16	.813	10	26	36	31.0	11	16	15	3	5	63	55.6
vs VCU	11/25/2021	69-61	W	24-57	.421	6-20	.300	7-13	.538	12	21	33	31.3	19	14	19	5	11	61	56.5
vs Michigan St.	11/26/2021	75-58	W	21-46	.457	4-15	.267	12-19	.632	10	21	31	31.3	13	9	19	2	3	58	56.7
ArkPine Bluff	12/04/2021	99-54	W	22-55	.400	3-25	.120	7-9	.778	6	18	24	30.4	18	10	18	1	5	54	56.4
Villanova	12/12/2021	57-36	W	12-54	.222	6-27	.222	6-10	.600	12	23	35	30.9	13	5	13	2	5	36	54.1
at Oregon	12/18/2021	78-70	W	27-50	.540	8-18	.444	8-12	.667	11	19	30	30.8	19	12	16	3	4	70	55.7
Alcorn	12/20/2021	94-57	W	21-57	.368	4-12	.333	11-16	.688	11	17	28	30.5	14	11	17	0	5	57	55.8
Northwestern St.	12/28/2021	104-68	W	26-66	.394	11-25	.440	5-5	1.000	6	27	33	30.8	13	18	17	3	7	68	56.8
at Iowa St.	01/01/2022	77-72	W	25-53	.472	1-14	.071	21-27	.778	10	20	30	30.7	18	11	17	3	12	72	58.0
Oklahoma	01/04/2022	84-74	W	29-52	.558	5-20	.250	11-13	.846	3	13	16	29.6	19	18	17	1	14	74	59.1
at TCU	01/08/2022	76-64	W	25-56	.446	7-20	.350	7-10	.700	12	20	32	29.8	11	16	18	2	6	64	59.5
Texas Tech	01/11/2022	62-65	L	28-55	.509	4-14	.286	5-7	.714	7	24	31	29.9	13	16	12	4	6	65	59.8
Oklahoma St.	01/15/2022	54-61	L	25-56	.446	5-16	.313	6-8	.750	5	31	36	30.2	16	16	10	5	9	61	59.9
at West Virginia	01/18/2022	77-68	W	24-61	.393	7-21	.333	13-16	.813	13	23	36	30.6	12	10	12	3	4	68	60.3
at Oklahoma	01/22/2022	65-51	W	20-44	.455	5-18	.278	6-10	.600	9	20	29	30.5	16	7	25	1	6	51	59.8
Kansas St.	01/25/2022	74-49	W	19-60	.317	5-23	.217	6-13	.462	16	12	28	30.4	15	8	12	0	6	49	59.3
at Alabama	01/29/2022	78-87	L	29-49	.592	7-21	.333	22-26	.846	8	21	29	30.3	19	16	15	3	10	87	60.6
Total		1273		475-1133	.419	120-405	.296	203-286	.710	189	447	636	30.3	327	253	362	51	147	1273	60.6
Baylor		1652		622-1294	.481	184-499	.369	224-327	.685	271	517	788	37.5	324	362	278	70	201	1652	78.7

# LAST TIME VS. WEST VIRGINIA



Official Basketball Box Score - Final

### **Baylor at West Virginia**

01/18/22 WVU Coliseum, Morgantown. W.Va. 2021-22 Men's Basketball

Game Time: 5:00 PM Game Duration: 2:05 Attendance: 12,692

Officials: Gary Maxwell, Terry Wymer, James Breeding

Baylor - 77	Record: 16-2 (4-2)

			FG	3P	FT			Fo	uls	TP	Λ C	то	٦	Blo	cks	+/-	
NO.	Name	Min	M-A	M-A	M-A	OR	DR	тот	PF	FD	-	2	10	5	BS	ВА	+/-
0	Flo Thamba F	18:56	2-3	0-0	0-0	2	6	8	1	0	4	1	2	0	0	0	-4
2	Kendall Brown F	29:16	1-3	0-1	0-0	1	5	6	1	1	2	2	0	0	0	1	-7
24	Matthew Mayer F	29:37	6-13	5-8	3-3	1	3	4	4	3	20	2	1	4	0	1	11
4	LJ Cryer G	34:13	8-16	5-9	4-4	0	2	2	4	3	25	1	1	0	0	0	17
10	Adam Flagler G	33:34	5-13	2-7	2-3	1	3	4	1	2	14	7	4	1	0	0	6
3	Dale Bonner	25:38	1-6	0-2	0-0	1	2	3	2	0	2	4	1	0	0	1	18
23	Jonathan Tchamwa Tchatchoua	27:01	5-6	0-0	0-1	2	5	7	3	3	10	1	4	2	0	0	8
5	Jordan Turner	01:45	0-0	0-0	0-0	0	0	0	0	0	0	0	0	0	0	0	-4
Tear	n	•				2	0	2			0		0				
Tota	ls		28-60	12-27	9-11	10	26	36	16	12	77	18	13	7	0	3	9

	Shooti	ng By P	eriod
1 <sup>st</sup>	FG%	15-30	50.0%
	3PT%	6-16	37.5%
	FT%	1-2	50%
2 <sup>nd</sup>	FG%	13-30	43.3%
	3PT%	6-11	54.5%
	FT%	8-9	88.9%
GM	FG%	28-60	46.7%
	3PT%	12-27	44.4%
	FT%	9-11	81.8%

Dead Ball Rebounds: 1, 0

Technical Fouls::NONE

West Virginia - 68 Record: 13-4 (2-3)

			FG	3P	FT	Re	bou	ınds	Fo	uls	TP	46	то	ST	Blo	cks	+/-
NO.	Name	Min	M-A	M-A	M-A	OR	DR	тот	PF	FD	IP.	AS	10	31	BS	ВА	+/-
11	Jalen Bridges F	28:22	3-12	1-3	0-0	6	0	6	1	0	7	2	1	0	0	0	-7
13	Isaiah Cottrell F	08:49	1-4	0-1	0-0	1	2	3	1	0	2	0	0	0	1	0	-9
0	Kedrian Johnson G	15:48	0-0	0-0	2-2	0	0	0	2	1	2	1	0	0	0	0	0
12	Taz Sherman G	38:43	5-16	3-11	5-6	0	1	1	0	3	18	3	3	1	0	0	-8
22	Sean McNeil G	39:37	7-13	3-5	0-0	0	5	5	2	2	17	2	0	1	0	0	-9
3	Gabe Osabuohien	22:39	1-2	0-0	1-3	1	4	5	3	5	3	1	3	2	0	0	-9
5	Dimon Carrigan	14:16	0-1	0-0	0-0	0	3	3	1	2	0	0	1	0	1	0	15
1	Pauly Paulicap	02:42	0-1	0-0	0-0	0	0	0	0	0	0	0	2	0	0	0	0
10	Malik Curry	24:12	7-12	0-1	5-5	1	5	6	0	3	19	1	0	0	0	0	-9
23	Seny Ndiaye	03:12	0-0	0-0	0-0	0	0	0	2	0	0	0	1	0	1	0	-8
2	Kobe Johnson	01:40	0-0	0-0	0-0	0	0	0	0	0	0	0	1	0	0	0	-1
Tean	n					4	3	7			0		0				
Tota	ls		24-61	7-21	13-16	13	23	36	12	16	68	10	12	4	3	0	-9

	Shooting By Period						
1 <sup>st</sup>	FG%	10-24	41.7%				
	3PT%	3-9	33.3%				
	FT%	10-10	100%				
2 <sup>nd</sup>	FG%	14-37	37.8%				
	3PT%	4-12	33.3%				
	FT%	3-6	50%				
GM	FG%	24-61	39.3%				
	3PT%	7-21	33.3%				
	FT% 13-16 81.3%						

Dead Ball Rebounds: 1, 0

Technical Fouls::NONE

	BAY WVU				
Biggest lead	16 (1 <sup>st</sup> 8:48)	5 (1 <sup>st</sup> 17:56)			
Best Scoring Run	11(1 <sup>st</sup> 12:40) 14(1 <sup>st</sup> 4:24				
Lead Changes	5				
Times Tied	2				
Time with Lead	31:16 08:01				

Points from	BAY	wvu
Turnovers	20	14
Paint	28	18
Second Chance	5	8
Fast Breaks	16	11
Bench	12	22

Period by Period Scoring						
	1st 2nd TOT					
BAY	37	40	77			
wvu	33	35	68			

# THE LAST TIME ...

THE LAST TIME A BAYLOR TEAM	
	66.1 (41-62) vs. Texas Southern (12/14/17)
Shot 60 pct from floor	
Shot less than 30 pct from floor	
Shot 65 pct from 3FG	
Shot 60 pct from 3FG	
Shot less than 15 pct from 3FG	
Shot less than 10 pct from 3FG	
Made 15 3-point field goals	
Failed to make a 3FGShot 95 pct from FT line	
Shot 90 pct from FT line	
Shot less than 40 pct from FT line	
Had 60 Rebounds	
Had 55 Rebounds	
Had 50 Rebounds	
Had 25 Offensive Rebounds	
Had 20 Offensive Rebounds	
Had 40 Defensive Rebounds	
Had 30 Assists	
Had 25 Assists	
Had 25 Turnovers	
Had 20 Turnovers	
Had fewer than 7 Turnovers	6 vs. Villanova (3/27/21)
Had fewer than 6 Turnovers	4 vs. Wisconsin (3/21/21)
Had fewer than 4 Turnovers	
Had O Live-Ball Turnovers	
Had 17 Steals	
Had 15 Steals	
Had 12 Blocked Shots	
Had 10 Blocked Shots	
Had no Blocked Shots	
Had two 20-point scorersLJ Cryer (25)	
Had two 25-point scorers Jo Lual-Acuil Jr. (31), M	
Had seven double-figure scorersHad six double-figure scorers	
Had all five starters score in double figures	
Had all five starters score 15+ points	us. Control Arkaness (11/10/17)
Had three reserves score in double figures	vs. UAPB (12/4/21)
Had three reserves score in double figuresHad no players score in double figures	vs. UAPB (12/4/21) vs. Texas A&M (3/5/08)
Had three reserves score in double figuresHad no players score in double figuresHad no starters score in double figures	vs. UAPB (12/4/21) vs. Texas A&M (3/5/08) at Kansas State (3/3/18)
Had three reserves score in double figuresHad no players score in double figuresHad no starters score in double figuresHad four players score 15+ points	
Had three reserves score in double figuresHad no players score in double figuresHad no starters score in double figures	
Had three reserves score in double figures  Had no players score in double figures  Had no starters score in double figures  Had four players score 15+ points  Had five players score 15+ points	vs. UAPB (12/4/21) vs. Texas A&M (3/5/08) at Kansas State (3/3/18) vs. Louisiana-Lafayette (11/28/20) vs. Central Arkansas (11/10/17) vs. Savannah State (12/17/17)
Had three reserves score in double figures	
Had three reserves score in double figures	
Had three reserves score in double figures	
Had three reserves score in double figures	vs. UAPB (12/4/21) vs. Texas A&M (3/5/08) at Kansas State (3/3/18) vs. Louisiana-Lafayette (11/28/20) vs. Central Arkansas (11/10/17) vs. Savannah State (12/17/17) vs. Savannah State (12/17/17) a), Jeremy Sochan (16)/11/17 vs. NWST (12/28/21) 2), J. Tchamwa Tchatchoua (10) vs. UCA (11/17/21) 58 vs. Northwestern State (12/28/21)
Had three reserves score in double figures	vs. UAPB (12/4/21) vs. Texas A&M (3/5/08) at Kansas State (3/3/18) vs. Louisiana-Lafayette (11/28/20) vs. Central Arkansas (11/10/17) vs. Savannah State (12/17/17) vs. Savannah State (12/17/17) a), Jeremy Sochan (16p/11r) vs. NWST (12/28/21) 2), J. Tchamwa Tchatchoua (10) vs. UCA (11/17/21) 58 vs. Northwestern State (12/28/21) 56 at Kansas State (12/19/20)
Had three reserves score in double figures	
Had three reserves score in double figures	
Had three reserves score in double figures	
Had three reserves score in double figures	vs. UAPB (12/4/21) vs. Texas A&M (3/5/08) at Kansas State (3/3/18) vs. Louisiana-Lafayette (11/28/20) vs. Central Arkansas (11/10/17) vs. Savannah State (12/17/17) a), Jeremy Sochan (16p/11r) vs. NWST (12/28/21) 2), J. Tchamwa Tchatchoua (10) vs. UCA (11/17/21) 58 vs. Northwestern State (12/28/21)
Had three reserves score in double figures	
Had three reserves score in double figures	
Had three reserves score in double figures	
Had three reserves score in double figures	
Had three reserves score in double figures	vs. UAPB (12/4/21) vs. Texas A&M (3/5/08) at Kansas State (3/3/18) vs. Louisiana-Lafayette (11/28/20) vs. Central Arkansas (11/10/17) vs. Savannah State (12/17/17) a), Jeremy Sochan (16p/11r) vs. NWST (12/28/21) 2), J. Tchamwa Tchatchoua (10) vs. UCA (11/17/21) 58 vs. Northwestern State (12/19/20) 55 vs. UAPB (12/4/21) vs. Kansas State (12/19/20) 55 vs. UAPB (12/4/21) vs. Kansas State (12/17/17) 61 vs. Savannah State (12/17/17) 61 vs. Savannah State (12/17/17) 50 at Iowa State (1/9/16) 15 at Wichita State (12/17/18) 19 vs. Butler (12/20/19) s. Louisville, trailed 32-10, won 66-63 (11/25/16) vs. Texas, trailed 55-36, won 84-83 (2/27/19) lowa State, trailed 39-24, won 66-63 (11/25/16)
Had three reserves score in double figures	
Had three reserves score in double figures	
Had three reserves score in double figures	
Had three reserves score in double figures	
Had three reserves score in double figures	vs. UAPB (12/4/21) vs. Texas A&M (3/5/08) at Kansas State (3/3/18) vs. Louisiana-Lafayette (11/28/20) vs. Central Arkansas (11/10/17) vs. Savannah State (12/17/17) a), Jeremy Sochan (16p/11r) vs. NWST (12/28/21) 2), J. Tchamwa Tchatchoua (10) vs. UCA (11/17/21) 58 vs. Northwestern State (12/19/20) 56 vs. Northwestern State (12/19/20) 55 vs. UAPB (12/4/21) vs. Kansas State (12/17/17) 60 vs. Kansas State (12/17/17) 61 vs. Savannah State (12/17/17) 60 at lowa State (12/17/17) 51 at Wichita State (12/17/18) 19 vs. Butler (12/20/19) s. Louisville, trailed 32-10, won 66-63 (11/25/16) vs. Texas, trailed 35-36, won 84-83 (2/27/19) lowa State, trailed 39-24, won 66-63 (11/25/16) vs. Texas, trailed 40-29, won 84-83 (2/27/19)at OSU, trailed 47-35, won 75-68 (1/18/20) 94-89 at #6 West Virginia (3/2/21) 78-81 vs. TCU (1/2/18)
Had three reserves score in double figures	vs. UAPB (12/4/21) vs. Texas A&M (3/5/08) at Kansas State (3/3/18) vs. Louisiana-Lafayette (11/28/20) vs. Central Arkansas (11/10/17) vs. Savannah State (12/17/17) a), Jeremy Sochan (16/11) vs. NWST (12/28/21) 2), J. Tchamwa Tchatchoua (10) vs. UCA (11/17/21) 58 vs. Northwestern State (12/28/21) 58 vs. Northwestern State (12/28/21) 59 vs. UAPB (12/4/21) vs. Kansas State (12/19/20) 55 vs. UAPB (12/4/21) vs. Kansas State (12/17/17) 60 at lowa State (1/2/17/17) 60 at lowa State (1/2/17/17) 15 at Wichita State (12/11/18) 15 at Wichita State (12/11/18) 19 vs. Butler (12/20/19) Louisville, trailed 32-10, won 66-63 (11/25/16) vs. Texas, trailed 39-24, won 66-63 (11/25/16) vs. Texas, trailed 39-24, won 66-63 (11/25/16) vs. Texas, trailed 40-29, won 84-83 (2/27/19) at OSU, trailed 47-35, won 75-68 (1/18/20) 94-89 at #6 West Virginia (3/2/21) 78-81 vs. TCU (1/2/18) 74-73 at Texas (2/12/18)
Had three reserves score in double figures	
Had three reserves score in double figures	
Had three reserves score in double figures	
Had three reserves score in double figures.  Had no players score in double figures.  Had no starters score in double figures.  Had four players score 15+ points.  Had four players score 15+ points.  Had four players score 18+ points.  Had four players score 18+ points.  Had four players with 5+ assists  Had two double-digure rebounders.  Jeremy Sochan (1 Scored 50-plus points in first half Scored 50-plus points in first half on road.  Scored 50-plus points in second half.  Scored 50-plus points in both halves.  Scored 60-plus points in second half.  Scored 60-plus points in second half.  Scored fewer than 20 points in 1st half Scored fewer than 20 points in 2nd half.  Overcame a 15-point deficit to win.  Vercame a 15-point deficit to win.  Vercame a 15-point deficit to win.  Vercame a 10-point halftime deficit to win.  Vercame a 10-point 2nd half deficit to win on the road.  Won an OT game.  Lost an OT game.  Lost a 20T game.  Won a 30T game.  Lost a 30T game.  Lost a 30T game.  Lost a 40T game.  Lost a 40T game.  Lost a 40T game.  Lost a 40T game.  Won a 50T game.	vs. UAPB (12/4/21) vs. Texas A&M (3/5/08) at Kansas State (3/3/18) vs. Louisiana-Lafayette (11/28/20) vs. Central Arkansas (11/10/17) vs. Savannah State (12/17/17) a. Jeremy Sochan (16p/11r) vs. NWST (12/28/21) 2), J. Tchamwa Tchatchoua (10) vs. UCA (11/17/21) 58 vs. Northwestern State (12/28/21) 58 vs. Northwestern State (12/28/21) 59 vs. UAPB (12/4/21) vs. Kansas State (12/19/20) 55 vs. UAPB (12/4/21) vs. Kansas State (1/2/17/17) 60 at lowa State (1/2/17/17) 60 at lowa State (1/2/17/17) 51 at Wichita State (12/11/18) 15 at Wichita State (12/11/18) 15 at Wichita State (12/17/18) 15 at Wichita State (12/17/19) 15 Louisville, trailed 32-10, won 66-63 (11/25/16) vs. Texas, trailed 39-24, won 66-63 (11/25/16) vs. Texas, trailed 39-24, won 66-63 (11/25/16) vs. Texas, trailed 39-24, won 66-68 (11/25/16) vs. Texas, trailed 47-35, won 75-68 (1/18/20) 34-89 at #6 West Virginia (3/2/21) 78-81 vs. TCU (1/2/18) 74-73 at Texas (2/12/18) 84-91 to Colorado (3/13/08) Never 93-97 at SMU (1/9/88) 96-95 vs. North Texas (4/12/17/88) Never 116-110 at Texas A&M (1/23/08)
Had three reserves score in double figures. Had no players score in double figures. Had no starters score in double figures. Had four players score 15+ points. Had five players score 15+ points. Had four players score 18+ points. Had four players score 18+ points. Had four players with 5+ assists Had two double-figure rebounders	vs. UAPB (12/4/21) vs. Texas A&M (3/5/08) at Kansas State (3/3/18) vs. Louisiana-Lafayette (11/28/20) vs. Central Arkansas (11/10/17) vs. Savannah State (12/17/17) a. Jeremy Sochan (16p/11r) vs. NWST (12/28/21) 2), J. Tchamwa Tchatchoua (10) vs. UCA (11/17/21) 58 vs. Northwestern State (12/28/21) 58 vs. Northwestern State (12/28/21) 59 vs. UAPB (12/4/21) vs. Kansas State (12/19/20) 55 vs. UAPB (12/4/21) vs. Kansas State (1/2/17/17) 60 at lowa State (1/2/17/17) 60 at lowa State (1/2/17/17) 51 at Wichita State (12/11/18) 15 at Wichita State (12/11/18) 15 at Wichita State (12/17/18) 15 at Wichita State (12/17/19) 15 Louisville, trailed 32-10, won 66-63 (11/25/16) vs. Texas, trailed 39-24, won 66-63 (11/25/16) vs. Texas, trailed 39-24, won 66-63 (11/25/16) vs. Texas, trailed 39-24, won 66-68 (11/25/16) vs. Texas, trailed 47-35, won 75-68 (1/18/20) 34-89 at #6 West Virginia (3/2/21) 78-81 vs. TCU (1/2/18) 74-73 at Texas (2/12/18) 84-91 to Colorado (3/13/08) Never 93-97 at SMU (1/9/88) 96-95 vs. North Texas (4/12/17/88) Never 116-110 at Texas A&M (1/23/08)

THE LAST TIME A BAYLOR PLAYER	Venny Chery (20(40(42)) vo. Vennes Chert (0(45))
	Kenny Chery (20/10/12) vs. Kansas State (2/15/1 Ekpe Udoh (18/17/10) vs. Morgan State (1/6/1
	MaCio Teague (35) vs. Texas Tech (3/7/2
	Jared Butler (31) at Kansas (3/9/1
	Nuni Omot (30) at Kansas State (3/3/1
Scored 25 Points off the Bench	Terry Maston (26) vs. Mississippi State (3/18/1
Scored 20 Points off the Bench	Adam Flagler (22) vs. Iowa State (2/23/2
Made 5+ 3-pointers in a 1st Half	Adam Flagler (5-6) at Oregon (12/18/2
Wade 6+ 3-pointers in a 1st Half	King McClure (6-7) 1st half at Oklahoma State (1/14/1
	Adam Flagler (6-9) at TCU (1/8/2
	MaCio Teague (7-8) vs. Texas Tech (3/7/2
	Jo Lual-Acuil Jr. (20) vs. Savannah State (12/17/1
	Johnathan Motley (14 in 2nd half) vs. Texas (1/17/1
	Mark Vital (11 in 2nd half) vs. Oklahoma State (3/12/2 
	ım Flagler (11 AST/O TO) vs. Northwestern State (12/28/2 ım Flagler (11 AST/O TO) vs. Northwestern State (12/28/2
	Freddie Gillespie (6) vs. TCU (2/1/2
	Jo Lual-Acuil Jr. (7) vs. Oklahoma (2/21/1
	Adam Flagler (5) vs. Alcorn State (12/20/2
	Lester Medford (7) vs. Savannah State (11/23/1
Played 45+ MinutesJo	Lual-Acuil Jr. (48) & Manu Lecomte (46) at Texas (2/12/1
Made a Game-Winning Shot	Terry Maston (2FG) vs. Texas Tech, 59-57 (2/17/1
Made a Game-Winning Shot in Final 10 Secon	ds Jo Lual-Acuil Jr. (Dunk) at Texas, 74-73 2ot (2/12/1
Made a Game-Winning FT in Final 10 Seconds FHE LAST TIME A BAYLOR OPPONE	Lester Medford (3FG) at Texas Tech, 63-60 (1/16/1 :
Made a Game-Winning FT in Final 10 Seconds  THE LAST TIME A BAYLOR OPPONE  Scored 100 Points	Lester Medford (3FG) at Texas Tech, 63-60 (1/16/1 Mario Kegler vs. Texas, 84-83 <i>0T</i> (2/29/1 ENT
Made a Game-Winning FT in Final 10 Seconds  FHE LAST TIME A BAYLOR OPPONE Scored 100 Points	Lester Medford (3FG) at Texas Tech, 63-60 (1/16/1
Made a Game-Winning FT in Final 10 Seconds  THE LAST TIME A BAYLOR OPPONE  Scored 100 Points  Scored 90 Points at Home	Lester Medford (3FG) at Texas Tech, 63-60 (1/16/1
Made a Game-Winning FT in Final 10 Seconds  FHE LAST TIME A BAYLOR OPPONE Scored 100 Points  Scored 90 Points  Scored Fewer than 50 Points at Home  Scored Fewer than 50 Points on the Road  Scored Fewer than 40 Points	Lester Medford (3FG) at Texas Tech, 63-60 (1/16/1
Made a Game-Winning FT in Final 10 Seconds  FHE LAST TIME A BAYLOR OPPONE  Scored 100 Points  Scored Fewer than 50 Points at Home  Scored Fewer than 50 Points on the Road  Scored Fewer than 40 Points  Shot 65 pct from floor	Lester Medford (3FG) at Texas Tech, 63-60 (1/16/1  Mario Kegler vs. Texas, 84-83 <i>0T</i> (2/29/1  ENT 102 at Kansas (1/2/1
Made a Game-Winning FT in Final 10 Seconds  FHE LAST TIME A BAYLOR OPPONE Scored 100 Points  Scored Fewer than 50 Points at Home  Scored Fewer than 50 Points on the Road  Scored Fewer than 40 Points  Shot 65 pet from floor	Lester Medford (3FG) at Texas Tech, 63-60 (1/16/1  Mario Kegler vs. Texas, 84-83 <i>0T</i> (2/29/1  ENT
Made a Game-Winning FT in Final 10 Seconds  FHE LAST TIME A BAYLOR OPPONE Scored 100 Points	Lester Medford (3FG) at Texas Tech, 63-60 (1/16/1  Mario Kegler vs. Texas, 84-83 07 (2/29/1  ENT  102 at Kansas (1/2/1
Made a Game-Winning FT in Final 10 Seconds  FHE LAST TIME A BAYLOR OPPONE Scored 100 Points	Lester Medford (3FG) at Texas Tech, 63-60 (1/16/1  Mario Kegler vs. Texas, 84-83 07 (2/29/1  ENT  102 at Kansas (1/2/1
Made a Game-Winning FT in Final 10 Seconds  FHE LAST TIME A BAYLOR OPPONE Scored 100 Points Scored 90 Points Scored Fewer than 50 Points at Home Scored Fewer than 50 Points on the Road Scored Fewer than 40 Points Shot 65 pct from floor Shot 60 pct from floor Shot 1 less than 25 pct from floor Shot 55 pct from 3FG Shot 55 pct from 3FG Shot 1 less than 15 pct from 3FG	Lester Medford (3FG) at Texas Tech, 63-60 (1/16/1  Mario Kegler vs. Texas, 84-83 07 (2/29/1  ENT 102 at Kansas (1/2/1
Made a Game-Winning FT in Final 10 Seconds  FHE LAST TIME A BAYLOR OPPONE Scored 100 Points Scored 90 Points Scored Fewer than 50 Points at Home Scored Fewer than 50 Points on the Road Scored Fewer than 40 Points Shot 65 pct from floor Shot less than 25 pct from floor Shot 155 pct from 3FG Shot less than 15 pct from 3FG Made 15 3-point field goals	Lester Medford (3FG) at Texas Tech, 63-60 (1/16/1  Mario Kegler vs. Texas, 84-83 07 (2/29/1  ———————————————————————————————————
Made a Game-Winning FT in Final 10 Seconds  FHE LAST TIME A BAYLOR OPPONE Scored 100 Points  Scored Fewer than 50 Points at Home Scored Fewer than 50 Points on the Road  Scored Fewer than 40 Points Shot 65 pct from floor Shot 60 pct from floor Shot less than 25 pct from floor Shot less than 25 pct from 3FG Made 15 3-point field goals Shot 95 pct from FT line (min. 10 FTs)	Lester Medford (3FG) at Texas Tech, 63-60 (1/16/1  Mario Kegler vs. Texas, 84-83 07 (2/29/1
Made a Game-Winning FT in Final 10 Seconds  FHE LAST TIME A BAYLOR OPPONE Scored 100 Points.  Scored Fewer than 50 Points at Home Scored Fewer than 50 Points on the Road Scored Fewer than 40 Points Shot 65 pct from floor Shot 65 pct from floor Shot 1ess than 25 pct from floor Shot 55 pct from 3FG Shot 1ess than 15 pct from FT line (min. 10 FTs) Shot 1ess than 40 pct from FT line	Lester Medford (3FG) at Texas Tech, 63-60 (1/16/1  Mario Kegler vs. Texas, 84-83 07 (2/29/1  ENT  102 at Kansas (1/2/1  —————————————————————————————————
Made a Game-Winning FT in Final 10 Seconds  FHE LAST TIME A BAYLOR OPPONE Scored 100 Points.  Scored 90 Points.  Scored Fewer than 50 Points at Home.  Scored Fewer than 50 Points on the Road.  Scored Fewer than 40 Points.  Shot 65 pct from floor.  Shot 65 pct from floor.  Shot 165 pct from 3FG.  Made 15 3-point field goals.  Shot 185 pct from FI line (min. 10 FTs).  Shot 185 pct from FI line (min. 10 FTs).  Shot 185 pct from FI line (min. 10 FTs).  Shot 185 pct from FT line (min. 10 FTs).  Shot 185 pct from FT line (min. 10 FTs).  Shot 185 than 40 pct from FT line.  Had 50 Rebounds	Lester Medford (3FG) at Texas Tech, 63-60 (1/16/1  Mario Kegler vs. Texas, 84-83 07 (2/29/1  ENT  102 at Kansas (1/2/1
Made a Game-Winning FT in Final 10 Seconds  FHE LAST TIME A BAYLOR OPPONE Scored 100 Points Scored 90 Points Scored Fewer than 50 Points at Home Scored Fewer than 50 Points on the Road Scored Fewer than 40 Points Scored Fewer than 40 Points Scored Fewer than 40 Points Scored Fewer than 50 Points Scored Fewer than 40 Points Scored Fewer than 50 From floor Schot 60 pct from 3FG Schot less than 15 pct from 3FG Made 15 3-point field goals Schot 95 pct from FT line (min. 10 FTs) Schot less than 40 pct from FT line Had 50 Rebounds Had fewer than 20 Rebounds	Lester Medford (3FG) at Texas Tech, 63-60 (1/16/1  Mario Kegler vs. Texas, 84-83 07 (2/29/1  ———————————————————————————————————
Made a Game-Winning FT in Final 10 Seconds  FHE LAST TIME A BAYLOR OPPONE Scored 100 Points Scored 90 Points Scored Fewer than 50 Points at Home Scored Fewer than 50 Points on the Road Scored Fewer than 40 Points Scored Fewer than 40 Points Scored Fewer than 40 Points Scored Fewer than 50 Points on the Road Scored Fewer than 40 Points Scored Fewer than 50 Points Scored Fewer than 40 points Scored Fewer than 40 pct from FT line Scored Fewer than 40 Rebounds Had fewer than 20 Rebounds Had 20 Offensive Rebounds	Lester Medford (3FG) at Texas Tech, 63-60 (1/16/1  Mario Kegler vs. Texas, 84-83 07 (2/29/1  ———————————————————————————————————
Made a Game-Winning FT in Final 10 Seconds  FHE LAST TIME A BAYLOR OPPONE Scored 100 Points  Scored 90 Points  Scored Fewer than 50 Points at Home  Scored Fewer than 50 Points on the Road  Scored Fewer than 40 Points  Shot 65 pet from floor  Shot 60 pet from floor  Shot less than 25 pet from floor  Shot less than 25 pet from 3FG  Wade 15 3-point field goals  Shot 95 pet from FT line (min. 10 FTs)  Shot less than 40 pet from FT line  4ad 50 Rebounds  4ad 20 Offensive Rebounds  4ad 20 Offensive Rebounds  4ad 25 Assists	Lester Medford (3FG) at Texas Tech, 63-60 (1/16/1  Mario Kegler vs. Texas, 84-83 07 (2/29/1
Made a Game-Winning FT in Final 10 Seconds  FHE LAST TIME A BAYLOR OPPONE Scored 100 Points.  Scored Fewer than 50 Points at Home Scored Fewer than 50 Points on the Road Scored Fewer than 40 Points Shot 65 pet from floor Shot less than 25 pet from floor Shot less than 25 pet from floor Shot less than 15 pet from 3FG Made 15 3-point field goals Shot 95 pet from FT line (min. 10 FTs) Shot less than 40 pet from FT line Had 50 Rebounds Had fewer than 20 Rebounds Had 20 Offensive Rebounds Had 25 Assists Had 25 Turnovers	Lester Medford (3FG) at Texas Tech, 63-60 (1/16/1  Mario Kegler vs. Texas, 84-83 07 (2/29/1  102 at Kansas (1/2/1  90 vs. Kansas State (1/22/1  49 at TCU (1/9/2  36 vs. Villanova (12/12/2  66.1 (39-59) at Oklahoma (2/26/0  62.0 (31-50) vs. Oklahoma (1/2/3/1  22.2 (12-52) vs. Villanova (12/12/2  55.7 (15-27) vs. Texas (2/27/1  7.1 (1-14) at lowa State (1/1/2  95.7 (22-23) at Ole Miss (1/28/1  21.4 (3-14) at Texas (2/2/2  62 vs. Wake Forest (Anaheim) (11/30/1  16 vs. Oklahoma (1/4/2  20 vs. Wagner (3/13/1  29 vs. Oklahoma (1/23/1  29 vs. Oklahoma (1/23/1  29 vs. Oklahoma (1/3/3)
Made a Game-Winning FT in Final 10 Seconds  IFFE LAST TIME A BAYLOR OPPONE  Scored 100 Points.  Scored Fewer than 50 Points at Home  Scored Fewer than 50 Points on the Road  Scored Fewer than 40 Points  Scored Fewer than 40 Form FT Score  Made 15 3-point field goals  Schot 95 pct from FT line (min. 10 FTs)  Schot 18 Scored Than 40 pct from FT line  Had 50 Rebounds  Had 25 Rebounds  Had 25 Assists  Had 25 Turnovers  Had fewer than 5 Turnovers	Lester Medford (3FG) at Texas Tech, 63-60 (1/16/1  Mario Kegler vs. Texas, 84-83 07 (2/29/1  102 at Kansas (1/2/1  90 vs. Kansas State (1/22/1  49 at TCU (1/9/2  36 vs. Villanova (12/12/2  66.1 (39-59) at Oklahoma (2/26/0  62.0 (31-50) vs. Oklahoma (1/23/1  22.2 (12-52) vs. Villanova (12/12/2  55.7 (15-27) vs. Texas (2/27/1  7.1 (1-14) at lowa State (1/28/1  95.7 (22-23) at Ole Miss (1/28/1  95.7 (22-23) at Ole Miss (1/28/1  21.4 (3-14) at Texas (2/2/2  62 vs. Wake Forest [Anaheim] (11/30/0  16 vs. Oklahoma (1/4/2  29 vs. Oklahoma (1/23/1  29 vs. Oklahoma (1/23/1  25 at Oklahoma (1/22/2
Made a Game-Winning FT in Final 10 Seconds  FHE LAST TIME A BAYLOR OPPONE Scored 100 Points	Lester Medford (3FG) at Texas Tech, 63-60 (1/16/1  Mario Kegler vs. Texas, 84-83 0T (2/29/1  ———————————————————————————————————
Made a Game-Winning FT in Final 10 Seconds  FHE LAST TIME A BAYLOR OPPONE Scored 100 Points  Scored 90 Points  Scored Fewer than 50 Points at Home  Scored Fewer than 50 Points on the Road  Scored Fewer than 40 Points  Shot 65 pet from floor  Shot 60 pet from floor  Shot less than 25 pet from floor  Shot less than 25 pet from 3FG  Wade 15 3-point field goals  Shot 95 pet from FT line (min. 10 FTs)  Shot less than 40 pet from FT line  4ad 50 Rebounds  4ad 20 Offensive Rebounds  4ad 220 Offensive Rebounds  4ad 25 Turnovers  4ad fewer than 5 Turnovers  4ad 13 Steals  4ad 12+ Blocked Shots	Lester Medford (3FG) at Texas Tech, 63-60 (1/16/1  Mario Kegler vs. Texas, 84-83 07 (2/29/1
Made a Game-Winning FT in Final 10 Seconds  FHE LAST TIME A BAYLOR OPPONE Scored 100 Points  Scored 90 Points  Scored Fewer than 50 Points at Home  Scored Fewer than 50 Points on the Road  Scored Fewer than 40 Points  Shot 65 pet from floor  Shot 60 pet from floor  Shot less than 25 pet from floor  Shot less than 25 pet from floor  Shot less than 15 pet from 3FG  Made 15 3-point field goals.  Shot less than 40 pet from FT line  Lad 50 Rebounds  Lad 50 Rebounds  Lad 620 Argentia Rebounds  Lad 620 Offensive Rebounds  Lad 20 Offensive Rebounds  Lad 25 Assists  Lad 25 Turnovers  Lad 13 Steals  Lad 13 Steals  Lad 10 + Blocked Shots  Lad 10 + Blocked Shots  Lad 10 + Blocked Shots	Lester Medford (3FG) at Texas Tech, 63-60 (1/16/1  Mario Kegler vs. Texas, 84-83 07 (2/29/1
Made a Game-Winning FT in Final 10 Seconds  FHE LAST TIME A BAYLOR OPPONE Scored 100 Points.  Scored 90 Points.  Scored Fewer than 50 Points at Home Scored Fewer than 50 Points on the Road Scored Fewer than 40 Points Shot 65 pct from floor Shot less than 25 pct from floor Shot less than 25 pct from floor Shot less than 15 pct from 3FG Made 15 3-point field goals Shot 95 pct from FT line (min. 10 FTs) Shot less than 40 pct from FT line Had 50 Rebounds Had 20 Offensive Rebounds Had 25 Assists Had 25 Turnovers Had 13 Steals Had 0 Steals Had 0 Steals Had 12 Blocked Shots Had 10 Blocked Shots Had no Blocked Shots Had no Blocked Shots	Lester Medford (3FG) at Texas Tech, 63-60 (1/16/1  Mario Kegler vs. Texas, 84-83 07 (2/29/1  ENT  102 at Kansas (1/2/1  90 vs. Kansas State (1/22/1  49 at TCU (1/9/2)  36 vs. Villanova (12/12/2)  66.1 (39-59) at Oklahoma (2/26/0  62.0 (31-50) vs. Oklahoma (1/2/3/1  22.2 (12-52) vs. Villanova (12/12/2  555.7 (15-27) vs. Texas (2/27/1  7.1 (1-14) at lowa State (1/1/2  95.7 (22-23) at Ole Miss (1/28/1  21.4 (3-14) at Texas (2/2/2  62 vs. Wake Forest [Anaheim] (11/30/1)  29 vs. Oklahoma (1/4/2  20 vs. Wagner (3/13/1)  29 vs. Oklahoma (1/22/2  4 at West Virginia (2/22/1  14 vs. Oklahoma (1/2/2)  13 vs. West Virginia (2/20/1)  10 at Kansas (1/11/2  vs. Kansas State (1/25/2
Made a Game-Winning FT in Final 10 Seconds  IF LAST TIME A BAYLOR OPPONE  Scored 100 Points.  Scored 90 Points.  Scored Fewer than 50 Points at Home.  Scored Fewer than 50 Points on the Road.  Scored Fewer than 40 Points.  Scored Fewer than 50 Foints on the Road.  Scored Fewer than 40 Points.  Scored Fewer than 40 Points.  Scored Fewer than 40 Points.  Scored Fewer than 75 For from floor.  Scored Fewer than 75 For from FT Scored For FT Scored For FT Scored For FT Scored F	Lester Medford (3FG) at Texas Tech, 63-60 (1/16/1  Mario Kegler vs. Texas, 84-83 07 (2/29/1  ———————————————————————————————————
Made a Game-Winning FT in Final 10 Seconds  IFHE LAST TIME A BAYLOR OPPONE  Scored 100 Points	Lester Medford (3FG) at Texas Tech, 63-60 (1/16/1  Mario Kegler vs. Texas, 84-83 07 (2/29/1  ———————————————————————————————————
Made a Game-Winning FT in Final 10 Seconds  FHE LAST TIME A BAYLOR OPPONE Scored 100 Points  Scored 90 Points  Scored Fewer than 50 Points at Home Scored Fewer than 50 Points on the Road  Scored Fewer than 40 Points Scored Fewer than 50 Points on the Road  Scored Fewer floor  Scored Fewer floor  Scored Fewer floor  Scored Fewer than 50 Points on the Road  Scored Fewer floor  Scored Fewer	Lester Medford (3FG) at Texas Tech, 63-60 (1/16/1  Mario Kegler vs. Texas, 84-83 07 (2/29/1  ———————————————————————————————————
Made a Game-Winning FT in Final 10 Seconds  FHE LAST TIME A BAYLOR OPPONE Scored 100 Points.  Scored 90 Points.  Scored Fewer than 50 Points at Home Scored Fewer than 50 Points on the Road.  Scored Fewer than 40 Points Shot 65 pet from floor Shot 65 pet from floor Shot less than 25 pet from floor Shot less than 25 pet from floor Shot less than 15 pet from 3FG Shot less than 15 pet from 3FG Made 15 3-point field goals Shot 95 pet from FT line (min. 10 FTs) Shot less than 40 pet from FT line Had 50 Rebounds Had 10 Rebounds Had 25 Assists Had 25 Assists Had 25 Turnovers Had 13 Steals Had 13 Steals Had 10 + Blocked Shots Had 10 + Blocked Shots Had no Blocked Shots Had three 20-point scorers Had five double-figure scorers Had five double-figure scorers Had four 15+ point scorers Had four 15+ point scorers	Lester Medford (3FG) at Texas Tech, 63-60 (1/16/1  Mario Kegler vs. Texas, 84-83 07 (2/29/1  ———————————————————————————————————
Made a Game-Winning FT in Final 10 Seconds  FHE LAST TIME A BAYLOR OPPONE Scored 100 Points.  Scored 90 Points.  Scored Fewer than 50 Points at Home Scored Fewer than 50 Points on the Road Scored Fewer than 40 Points Shot 65 pct from floor Shot 165 pct from floor Shot 165 pct from 3FG Shot less than 25 pct from floor Shot 153 points field goals Shot 95 pct from FT line (min. 10 FTs) Shot less than 20 Rebounds Had 50 Rebounds Had 50 Rebounds Had 25 Assists Had 25 Turnovers Had 124 Sasists Had 25 Turnovers Had 125 Hocked Shots Had 10+ Blocked Shots Had 10+ Blocked Shots Had 10+ Blocked Shots Had two 20-point scorers Had five double-figure scorers Had four 15+ point scorers Had four 15+ point scorers Had no double-figure scorers Had no double-figure scorers Had no double-figure scorers	Lester Medford (3FG) at Texas Tech, 63-60 (1/16/1  Mario Kegler vs. Texas, 84-83 07 (2/29/1  ———————————————————————————————————
Made a Game-Winning FT in Final 10 Seconds  FHE LAST TIME A BAYLOR OPPONE  Scored 100 Points.  Scored 90 Points.  Scored Fewer than 50 Points at Home.  Scored Fewer than 50 Points on the Road.  Scored Fewer than 40 Points.  Shot 65 pct from floor.  Shot 165 pct from floor.  Shot 165 pct from 3FG.  Made 15 3-point field goals.  Shot 155 pct from FT line (min. 10 FTs).  Shot less than 40 pct from FT line.  Had 50 Rebounds.  Had 50 Rebounds.  Had 25 Assists.  Had 25 Assists.  Had 25 Assists.  Had 13 Steals.  Had 13 Steals.  Had 14 Blocked Shots.  Had 10 Blocked Shots.  Had 10 Blocked Shots.  Had 10 Blocked Shots.  Had 10 Web Shots.  Had 10 Blocked Shots.  Had 10 Blocked Shots.  Had 10 Blocked Shots.  Had 10 Blocked Shots.  Had 10 Web Shots.  Had 1	Lester Medford (3FG) at Texas Tech, 63-60 (1/16/1  Mario Kegler vs. Texas, 84-83 07 (2/29/1  ———————————————————————————————————
Made a Game-Winning FT in Final 10 Seconds  THE LAST TIME A BAYLOR OPPONE Scored 100 Points	Lester Medford (3FG) at Texas Tech, 63-60 (1/16/1  Mario Kegler vs. Texas, 84-83 07 (2/29/1  ———————————————————————————————————
Made a Game-Winning FT in Final 10 Seconds  THE LAST TIME A BAYLOR OPPONE Scored 100 Points.  Scored 90 Points.  Scored Fewer than 50 Points at Home Scored Fewer than 50 Points on the Road.  Scored Fewer than 40 Points Shot 65 pet from floor Shot 60 pet from floor Shot 55 pet from floor Shot 55 pet from floor Shot 16s than 25 pet from floor Shot 16s than 15 pet from 3FG Made 15 3-point field goals Shot 95 pet from FT line (min. 10 FTs) Shot 16s than 40 pet from FT line Had 50 Rebounds Had 20 Offensive Rebounds Had 125 Assists Had 12 Strain 15 Purnovers Had 13 Steals Had 12 Blocked Shots Had 10 Blocked Shots Had twe 20-point scorers Had three 20-point scorers Had five double-figure scorers Had four 15+ point scorers Had two double-figure scorers Had two double-figure scorers Had two double-figure pooreds	Lester Medford (3FG) at Texas Tech, 63-60 (1/16/1  Mario Kegler vs. Texas, 84-83 07 (2/29/1  ———————————————————————————————————
Made a Game-Winning FT in Final 10 Seconds  FHE LAST TIME A BAYLOR OPPONE Scored 100 Points.  Scored 90 Points.  Scored Fewer than 50 Points at Home Scored Fewer than 50 Points on the Road.  Scored Fewer than 40 Points Scored Fewer than 40 Points Scored Fewer than 40 Points Scored Fewer than 50 Foints on the Road.  Scored Fewer than 40 Points Scored Fewer than 40 Points Scored Fewer than 75 Foints Scored Spet from Floor Schot 18s than 25 pet from floor Schot 18s than 15 pet from 3FG Schot 18s than 15 pet from 3FG Schot 18s than 15 pet from FT line Schot 18s than 15 pet from FT line Schot 18s than 10 pet from FT line Scored 50 Rebounds Scored 50 Folia Scorers Scored 50 Folia Scorers Scored 50 Folia Scorers Scored 50 Folia Spoints in 1st half Scored 20 points or fewer in 1st half at home	Lester Medford (3FG) at Texas Tech, 63-60 (1/16/1  Mario Kegler vs. Texas, 84-83 07 (2/29/1  ———————————————————————————————————
Made a Game-Winning FT in Final 10 Seconds  THE LAST TIME A BAYLOR OPPONE Scored 100 Points.  Scored 90 Points.  Scored Fewer than 50 Points at Home Scored Fewer than 50 Points on the Road Scored Fewer than 40 Points Shot 65 pct from floor Shot 65 pct from floor Shot 18s than 25 pct from floor Shot 18s than 25 pct from floor Shot 18s than 15 pct from 3FG Made 15 3-point field goals Shot 95 pct from FT line (min. 10 FTs) Shot 18s than 40 pct from FT line Had 50 Rebounds Had 20 Offensive Rebounds Had 25 Assists Had 25 Turnovers Had 124 Blocked Shots Had 124 Blocked Shots Had 124 Blocked Shots Had 125 Holcked Shots Had 126 Holcked Shots Had 127 Blocked Shots Had 128 Holcked Shots Had 129 Foint scorers Had 104 Blocked Shots Had 105 Holcked Shots Had 106 Holcked Shots Had 107 Holcked Shots Had 107 Holcked Shots Had 108 Holcked Shots Had 108 Holcked Shots Had 109 Holcked Sh	Lester Medford (3FG) at Texas Tech, 63-60 (1/16/1  Mario Kegler vs. Texas, 84-83 07 (2/29/1  ———————————————————————————————————

# THE LAST TIME A BAYLOR OPPOSING PLAYER

Scored 30 Points	Brandon Clarke (36) vs. Gonzaga (3/23/19)
Had 20 Rebounds	Jamahl Mosley (20) vs. Colorado [Kansas City] (3/8/01)
Had 15 Rebounds	Udoka Azubuike (19) vs. Kansas (2/22/20)
Had 10 Assists	
Had 8 Turnovers	Trae Young (8) vs. Oklahoma (2/27/18)
Had 7 Turnovers	Jordan Goldwire (7) at Oklahoma (1/22/22)
Had 8 Blocked Shots	Sagaba Konate (9) vs. West Virginia (2/20/18)
Had 7 Blocked Shots	Udoka Azubuike (7) at Kansas (1/11/20)
Had 5 Steals	Pierce Spencer (5) vs. Nicholls State (11/15/21)
Had 6 Steals	Jevon Carter (6) vs. West Virginia (3/9/18)

# **2021-22 INDIVIDUAL SUPERLATIVES**

27, James Akinjo vs. Oklahoma (1/4)   9, Mike Mike Goals Made   10, James Akinjo vs. Oklahoma (1/4)   9, Mike Mike Goals Made   20, James Akinjo vs. NWST (12/28)   16, Mike Goals Highest FG % (min 5 made)   1.000 (8-8), Flo Thamba vs. Alcorn State (12/20)   .875 (7-8)   1.000 (6-6), Jonathan Tchamwa Tchatchoua vs. Alcorn State (12/20)   3-Point FGs Made   6, Adam Flagler at TCU (1/8)   6, Carvel 3-Point FGs Attempted   10, Adam Flagler vs. NWST (12/28) & at TCU (1/8)   10, Carvel 3-Point FG % (min 5 att)   .833 (5-6), LJ Cryer vs. UIW (11/12)   .667 (6-9)   .677 (6-9)   .777 (6-9)	Miles at TCU (1/8)
Field Goals Made         10, James Akinjo vs. Oklahoma (1/4)         9, Mike M           FGs Attempted         20, James Akinjo vs. NWST (12/28)         16, Mike 16, Taz S           Highest FG % (min 5 made)         1.000 (8-8), Flo Thamba vs. Alcorn State (12/20)         .875 (7-8 1.000 (6-6), Jonathan Tchamwa Tchatchoua vs. Alcorn State (12/20)           3-Point FGs Made         6, Adam Flagler at TCU (1/8)         6, DJ Hoto 6, Carvel           3-Point FGs Attempted         10, Adam Flagler vs. NWST (12/28) & at TCU (1/8)         10, Carvel 3-Point FG % (min 5 att)           3-Point FG % (min 5 att)         .833 (5-6), LJ Cryer vs. UIW (11/12)         .667 (6-9 6-9 6-9 6)           Free Throws Made         6, James Akinjo, three times 6, Jonathan Tchamwa Tchatchoua vs. UAPB (12/4) 8, Jaden 6, Kendall Brown at Oklahoma (1/22)         8, James Akinjo vs. UCA (11/17)         10, Jaden	F1 TOU (410)
FGs Attempted 20, James Akinjo vs. NWST (12/28) 16, Mike 16, Taz S Highest FG % (min 5 made) 1.000 (8-8), Flo Thamba vs. Alcorn State (12/20) .875 (7-8 1.000 (6-6), Jonathan Tchamwa Tchatchoua vs. Alcorn State (12/20) 6, Carvel 3-Point FGs Attempted 10, Adam Flagler vs. NWST (12/28) & at TCU (1/8) 10, Carvel 3-Point FG % (min 5 att) .833 (5-6), LJ Cryer vs. UIW (11/12) .667 (6-9 Free Throws Made 6, Jonathan Tchamwa Tchatchoua vs. UAPB (12/4) 8, Jaden 6, Kendall Brown at Oklahoma (1/22)  Free Throws Attempted 8, James Akinjo vs. UCA (11/17) 10, Jaden	4'I ( TOU /4/0)
Highest FG % (min 5 made)  1.000 (8-8), Flo Thamba vs. Alcorn State (12/20)  1.000 (6-6), Jonathan Tchamwa Tchatchoua vs. Alcorn State (12/20)  3-Point FGs Made  6, Adam Flagler at TCU (1/8)  6, Carvel  3-Point FGs Attempted  10, Adam Flagler vs. NWST (12/28) & at TCU (1/8)  10, Carvel  3-Point FG % (min 5 att)  833 (5-6), LJ Cryer vs. UIW (11/12)  Free Throws Made  6, James Akinjo, three times  6, Jonathan Tchamwa Tchatchoua vs. UAPB (12/4)  6, Kendall Brown at Oklahoma (1/22)  Free Throws Attempted  8, James Akinjo vs. UCA (11/17)  10, Jaden	Miles at TCU (1/8)
Highest FG % (min 5 made)	Miles at TCU (1/8)
1.000 (6-6), Jonathan Tchamwa Tchatchoua vs. Alcorn State (12/20)   3-Point FGs Made	Sherman at West Virginia (1/18)
3-Point FGs Made 6, Adam Flagler at TCU (1/8) 6, DJ Hot 6, Carvel  3-Point FGs Attempted 10, Adam Flagler vs. NWST (12/28) & at TCU (1/8) 10, Carvel  3-Point FG % (min 5 att) 833 (5-6), LJ Cryer vs. UIW (11/12) .667 (6-9)  Free Throws Made 6, James Akinjo, three times 8, Izaiah 6, Jonathan Tchamwa Tchatchoua vs. UAPB (12/4) 8, Jaden 6, Kendall Brown at Oklahoma (1/22)  Free Throws Attempted 8, James Akinjo vs. UCA (11/17) 10, Jaden	), Juwan Gary at Alabama (1/29)
3-Point FGs Attempted   10, Adam Flagler vs. NWST (12/28) & at TCU (1/8)   10, Carvel	
3-Point FGs Attempted       10, Adam Flagler vs. NWST (12/28) & at TCU (1/8)       10, Carve 3-Point FG % (min 5 att)       .833 (5-6), LJ Cryer vs. UIW (11/12)       .667 (6-9)         3-Point FG % (min 5 att)       .833 (5-6), LJ Cryer vs. UIW (11/12)       .667 (6-9)         Free Throws Made       6, James Akinjo, three times       8, Izaiah         6, Jonathan Tchamwa Tchatchoua vs. UAPB (12/4)       8, Jaden         6, Kendall Brown at Oklahoma (1/22)       10, Jaden         Free Throws Attempted       8, James Akinjo vs. UCA (11/17)       10, Jaden	rne vs. Arizona State (11/24)
3-Point FG % (min 5 att)       .833 (5-6), LJ Cryer vs. UIW (11/12)       .667 (6-9)         Free Throws Made       6, James Akinjo, three times       8, Izaiah         6, Jonathan Tchamwa Tchatchoua vs. UAPB (12/4)       8, Jaden         6, Kendall Brown at Oklahoma (1/22)       10, Jaden         Free Throws Attempted       8, James Akinjo vs. UCA (11/17)       10, Jaden	l Teasett vs. Northwestern State (12/28)
Free Throws Made 6, James Akinjo, three times 8, Izaiah 6, Jonathan Tchamwa Tchatchoua vs. UAPB (12/4) 8, Jaden 6, Kendall Brown at Oklahoma (1/22)  Free Throws Attempted 8, James Akinjo vs. UCA (11/17) 10, Jaden	ell Teasett vs. Northwestern State (12/28)
6, Jonathan Tchamwa Tchatchoua vs. UAPB (12/4) 8, Jaden 6, Kendall Brown at Oklahoma (1/22)  Free Throws Attempted 8, James Akinjo vs. UCA (11/17) 10, Jaden	), DJ Horne vs. Arizona State (11/24)
6, Kendall Brown at Oklahoma (1/22) Free Throws Attempted 8, James Akinjo vs. UCA (11/17) 10, Jaden	Brockington at Iowa State (1/1)
Free Throws Attempted 8, James Akinjo vs. UCA (11/17) 10, Jadet	Shackelford at Alabama (1/29)
Free Throw % (min 7 att) .857 (6-7), James Akinjo vs. Northwestern State (12/28) 1.000 (8-7)	n Shackelford at Alabama (1/29)
	8), Izaiah Brockington at Iowa State (1/1)
Offensive Rebounds 7, Jonathan Tchamwa Tchatchoua vs. UAPB (12/4) 6, Jalen I	Bridges at West Virginia (1/18)
Defensive Rebounds 10, Kendall Brown vs. Kansas State (1/25) 11, Marro	eon Jackson vs. Arizona State (11/24)
Total Rebounds 13, Jonathan Tchamwa Tchatchoua vs. UAPB (12/4) 11, Marro	eon Jackson vs. Arizona State (11/24)
Assists 11, James Akinjo vs. Stanford (11/20) 10, Marro	eon Jackson vs. Arizona State (11/24)
11, Adam Flagler vs. Northwestern State (12/28)	
Turnovers 7, James Akinjo vs. VCU (11/25) 7, Damio	n Baugh at TCU (1/8)
7, James Akinjo vs. Oklahoma (1/4) 7, Jordan	Goldwire at Oklahoma (1/22)
Blocked Shots 3, Flo Thamba vs. UIW (11/12) & vs. K-State (1/25) 2, eight p	olayers
3, Matthew Mayer vs. UCA (11/17)	
3, Jeremy Sochan at Iowa State (1/1)	
Steals 5, Matthew Mayer vs. UCA (11/17) 5, Pierce	Spencer vs. NSU (11/15)
5, Adam Flagler vs. Alcorn State (12/20)	
Minutes Played 36:45, Adam Flagler at Oregon (12/18) 39:37, So	ean McNeil at West Virginia (1/18)
Fouls Drawn 8, James Akinjo vs. Oklahoma (1/4) 8, Jaden	
Plus-Minus (min. 15 mp) +43, Adam Flagler vs. Northwestern State (12/28) +15, Jac	Shackelford at Alabama (1/29)

# **2021-22 TEAM SUPERLATIVES**

BAYLOR HIGH	<b>BAYLOR LOW</b>	CATEGORY	OPPONENT HIGH	OPPONENT LOW
104 vs. NWST (12/28)	54 vs. Oklahoma State (1/15)	Points Scored	87 at Alabama (1/29)	36 vs. Villanova (12/12)
58 vs. NWST (12/28)	22 vs. Oklahoma State (1/15)	Points, 1st Half	39 at Oregon (12/18)	15 vs. Villanova (12/12)
55 vs. UAPB (12/4)	30 vs. Arizona State (11/24)	Points, 2nd Half	49 at Alabama (1/29)	20 vs. Stanford (11/20)
_	_	Points, Overtime	_	_
39 vs. NWST (12/28)	18 vs. Oklahoma State (1/15)	Field Goals Made	29 vs. Oklahoma (1/4) & at Alabama (1/29)	12 vs. Villanova (12/12)
78 vs. UCA (11/17) & vs. NWST (12/28)	51 vs. Kansas State (1/25)	Field Goal Attempts	66 vs. NWST (12/28)	44 at Oklahoma (1/22)
.583 (35-60) vs. Alcorn State (12/20)	.310 (18-58) vs. OSU (1/15)	FG Percentage	.592 (29-49) at Alabama (1/29)	.222 (12-54) vs. Villanova (12/12)
13, four times	5 vs. UCA (11/17) & vs. VCU (11/25)	3-Point FGs Made	11 vs. NWST (12/28)	1 at Iowa State (1/1)
35 vs. NWST (12/28)	14 vs. Oklahoma (1/4)	3-Point FG Attempts	27 vs. ASU (11/24) & vs. Villanova (12/12)	12 vs. Alcorn State (12/20)
.522 (12-23) at Oregon (12/18)	.238 (5-21) vs. UCA (11/17)	3-Point FG Percentage	.444 (8-18) at Oregon (12/18)	.071 (1-14) at Iowa State (1/1)
18 vs. VCU (11/25)	2 vs. NSU (11/15)	Free Throws Made	22 at Alabama (1/29)	5 vs. NWST (12/28) & vs. TTU (1/11)
26 vs. UAPB (12/4)	5 vs. NSU (11/15)	Free Throw Attempts	27 at Iowa State (1/1)	5 vs. NWST (12/28)
1.000 (7-7) vs. Villanova (12/12)	.400 (2-5) vs. NSU (11/15)	Free Throw Percentage	1.000 (5-5) vs. NWST (12/28)	.462 (6-13) vs. Kansas State (1/25)
20 vs. UAPB (12/4)	8 at TCU (1/8)	Offensive Rebounds	16 vs. Kansas State (1/25)	3 vs. Oklahoma (1/4)
34 vs. UCA (11/17) & vs. NWST (12/28)	13 at Alabama (1/29)	<b>Defensive Rebounds</b>	31 vs. Oklahoma State (1/15)	12 vs. Kansas State (1/25)
51 vs. UCA (11/17)	25 at Alabama (1/29)	Total Rebounds	36, four times	16 vs. Oklahoma (1/4)
33 vs. NSU (11/15)	10 vs. Oklahoma State (1/15)	Assists	18 vs. NWST (12/28) & vs. OU (1/4)	5 vs. Villanova (12/12)
20 vs. NSU (11/15) & vs. OU (1/4)	8 vs. Arizona State (11/24)	Turnovers	29 vs. UCA (11/17)	10 vs. Oklahoma State (1/15)
8 vs. UCA (11/17)	O at West Virginia (1/18)	Blocked Shots	5 vs. VCI (11/25) & vs. OSU (1/15)	0 vs. ASU (12/20) & vs. KSU (1/25)
21 vs. UCA (11/17)	4 vs. Oklahoma State (1/15)	Steals	14 vs. Oklahoma (1/4)	3 vs. Michigan State (11/26)
22 at Iowa State (1/1)	8 vs. NWST (12/28)	Fouls	21 vs. UCA (11/17)	11 vs. ASU (11/24) & at TCU (1/8)



2021-22 18-3 **BIG 12** 6-2 AP 4th

COACHES

4th

NET

4th

Jan. 31, 2022 (Waco, Texas / Ferrell Center) GAME 22 #4/4 BAYLOR vs. WEST VIRGINIA



-	
1-	7
2	
1	

CAR 3.0 3.2 0.7

FI	o T	nba	(THON	1-buh)	
	PTS	REB	BLK	FG%	3FG%
SEA	4.8	4.6	1.0	.576	.000
R12	13	F 1	1 በ	450	nnn

FT% MIN .610 17.6 .667 18.9 .000 .588 12.8

F • 6-10 • 250 • Sr. • Kinshasa, Democratic Rep. of Congo Senior big man with 7-foot-5 wingspan, from Democratic Republic of the Congo
 Started 51-straight games after 0 starts first 2 years; lone returning starter from title team

Posted season-high 10 rebounds, 7 points and 3 steals in career-high 28 min 1/22 at OU

• Ranks 19th nationally in offensive rebound pct. (15.5%), 5th in Big 12 in blocks (1.1/gm) • More steals this season (17 in 369 mins) than first 3 years combined (13 in 952 mins) Born in Congo, lived in England, France and South Africa, emigated to U.S. in 2014

LAST GAME at ALABAMA (Jan. 29) PTS REB AST STL BLK MIN N N N 16:05

.552

CAREER HIGHS **PTS REB AST** STL 16 3 4 11



### **Jeremy Sochan** (SO-han)

AST FG% 3FG% FT% MIN SEA 8.3 5.8 1.9 .505 .359 .561 22.4 **B12** 5.5 571 500 667 20.4 3.5 1.0 CAR 8.3 5.8 1.9 .505 .359 .561 22.4

> LAST GAME at ALABAMA (Jan. 29) AST BLK MIN REB STL

# F • 6-9 • 230 • Fr. • Milton Keynes, England

- True freshman from England, played final HS season at Orange Academy in Germany 4-star recruit, ranked No. 40 nationally and No. 11 at PF in Class of 2021 by 247Sports
- Career-highs of 17 points and 32 minutes, added 8 rebounds Saturday at Alabama
- Became youngest player in Polish National Team history in 2022 EuroBasket qualification
- . Scored 18 points as 17-year-old in Poland national team debut, 81-80 win over Romania

• Double-figures in scoring (6 games) and rebounding (3 games), 2+ assts (10 games)

**CAREER HIGHS** REB **AST** STL **BLK** 17 12 3 3

REB

9





# Kendall Brown

PTS RFR AST FG% 3FG% FT% MIN SFA 10.1 4.7 333 745 25.8 2.0 652 **B12** 5.8 5.9 2.6 .500 .000 .769 28.1 CAR 10.1 4.7 2.0 .652 .333 .745 25.8

> LAST GAME at ALABAMA (Jan. 29) BLK MIN STL 0 31:21

# G/F • 6-8 • 205 • Fr. • Cottage Grove, Minn.

• 5-star, ranked No. 12 in class of 2021 by 247Sports; 4th 5-star signee in BU history

Ranks 2nd among freshmen and 15th nationally in effective FG% (.670)

• 20 assists over last 7 gms (2.9 apg), after 10 in previous 12 gms combined (0.8 apg) • 10+ points in 14 games this year; 30 dunks lead team, season-high of 4 dunks in 4x

• 17 points (15 in 2nd half) in comeback from 10 down to win at Oregon (12/18)

• Finished 2 rebs shy of triple-double (13p/8r/10a) in 2nd collegiate game vs. Nicholls **CAREER HIGHS AST** 

10

# Dale Bonner

PTS RFR AST FG% 3FG% FT% MIN SEA .250 13.6 2.3 1.1 1.6 .313 .545 R12 2 በ 17 22 294 167 333 15.4 BUCAR 2.3 1.1 1.6 .313 250 545 13.6 CAR\* 14.7 3.9 4.1 .449 .388 .725 28.5 Includes Fairmont State (19-20, 20-21)

> LAST GAME at ALABAMA (Jan. 29) REB AST STL

# G • 6-2 • 170 • Jr. • Shaker Heights, Ohio

3

**BLK** 

- Transfer from Division II Fairmont State, started 50 games over 2 seasons with Falcons
- . Last 6 Games: 14 assists, 3 turnovers in 109 minutes off bench (18.2 mpg)
- 2 Games Last Week: 14 points (5-6 FG), 6 assists, 3 steals, 1 turnover in 47 minutes
- Season-high 5 assists, added 7 points, 2 steals in 24 minutes Tuesday vs. K-State
- Led Fairmont State in scoring, assists and steals in both seasons; FSU went 38-12
- Averaged FSU team-best 20.2 points per game as redshirt sophomore in 2020-21 CAREER HIGHS (BAYLOR ONLY)

PTS REB **AST** STL **BLK** BLK MIN 9

**PTS** 

19





# LJ Cryer

PTS RFR AST FG% 3FG% FT% MIN SFA 13.9 1.6 1.7 478 467 778 26.5 B12 14.3 1.3 .444 .480 .900 28.1 CAR 8.3 1.1 1.2 .455 .437 .740 17.7

> LAST GAME vs. KANSAS STATE (Jan. 25) STL BLK MIN

# G • 6-1 • 190 • So. • Katy, Texas

• Sat out Saturday's game at Alabama (foot injury); 3rd game missed this season • Leads Big 12 and 7th nationally at 46.7% from 3-point range (50-of-107)

- Last 6 Games: 16.0 ppg, 49% 3FGs (20-41); led BU in scoring in all 3 starts this season
- Led team in scoring 8x this season; 5 games with 20+ points, 8 games with 15+ points
- Made a 3FG in 12-straight games (45%: 33-of-73 during streak): 2+ 3FGs in 14 gms
- Has 250 pts in 18 games this season, tripling last season's total (67 pts in 20 gms) CAREER HIGHS

**REB** STL PTS **AST BLK** 25



# **Jordan Turner**

PTS RFR FG% AST 3FG% FT% MIN SEA 2.5 1.5 0.6 .280 .235 .500 6.6 B12 0.0 0.0 0.0 .000 .000 .000 1.8 CAR 2.0 1.4 0.4 .273 .360 .700 5.3

> LAST GAME at WEST VIRGINIA (Jan. 18) REB STL BLK

 $G/F \bullet 6-8 \bullet 195 \bullet So. \bullet Houston, Texas$ 

• Third-year sophomore wing from Houston, attended Sunrise Christian in Bel Aire, Kan. Took voluntary redshirt during 2019-20 season, participated on team's practice squad • Saw first action in Big 12 play this season with 2 minutes off bench Tuesday at WVU

Combined for 10 points, 6 rebounds and 2 assists in 25 minutes over last 3 gms played

• Ranked No. 11 recruit in Texas and No. 24 SF nationally in 2019 signing class by ESPN

Twin brother, Jalyn, is junior on Central Oklahoma basketball squad

**CAREER HIGHS PTS REB** AST

STL **BLK** 10

# Adam Flagler

PTS RFR AST FG% 3FG% FT% MIN SEA 12.7 2.2 3.5 .438 .379 .735 28.8 **B12** 14.9 2.0 3.3 463 396 667 31.9 BUCAR 10.6 2.2 2.3 .446 .405 .815 25.3 CAR \* 12.8 2.7 .442 .394 27.6 1.8 .825 Includes Preshyterian (18-19)

LAST GAME at ALABAMA (Jan. 29) STL BLK MIN REB AST 34:08 N

# G • 6-3 • 185 • Jr. • Duluth, Ga.

• Fourth-year junior, transfer from Presbyterian; led PC with 15.9 PPG as freshman in 2018-19 • Last 12 Games: 45% 3FGs (34-76), averaging 15.3 points, 3.9 assists, 1.4 steals Started 2 of last 4 Games at PG: averaging 14.8 points, 4.0 assists in last 4 games

• Made 5+ 3 pointers in 4 of last 12 games after doing so in 6 of first 72 games

• Big 12 Player of Week (1/10); tied BU-career high with 22 pts vs. OU and 22 at TCU • 10+ pts in 61 of 84 games, including 29 of 47 at Baylor (14 gms at BU with 15+ points)

CAREER HIGHS (\* - AT PRESBYTERIAN) **PTS** RFR **AST** STI **BIK** 

0

29\*



#### James Akın **0** (uh-KIN-jo)

PTS REB AST FG% 3FG% FT% MIN SFA 12.9 2.5 5.7 .419 .342 .776 31.1 B12 14 2 2.7 4.2 457 .333 .706 32.6 **BUCAR** 12.9 2.5 5.7 .419 .342 .776 31.1 CAR\* 14.0 2.6 5.3 .379 .374 .810 32.5 - Includes Georgetown (18-19 19-20) & Arizona (20-21)

> LAST GAME at ALABAMA (Jan. 29) PTS REB STL BLK MIN AST 2 31:53 3 0

### G • 6-1 • 190 • Sr. • Oakland, Calif.

First-Team All-Pac 12, started all 26 games as junior at Arizona in 2020-21

 Midseason All-America 1st Team (Sporting News): Wooden Award Midseason Top 25 Battling lower back injury; played first full game Sat. at Alabama since injury on 1/11

• Last 11 Games: 15.3 points, 5.4 assists, 2.2 steals; led team in scoring in 6 of 11

• Leads Big 12 in asts (5.7/gm; 17th nationally), 2nd in steals (2.2/gm; 16th nationally) • Named Big 12 Player of Wk (1/3) and Big 12 Newcomer of Wk (1/10) in consecutive weeks CAREER HIGHS (\* - AT ARIZONA: ^ - AT GEORGETOWN)

**PTS BLK** REB AST STL 27 5^\* 7 11 1^



2021-22 18-3 **BIG 12** 6-2 AP

4th COACHES 4th NET

4th

Jan. 31, 2022 (Waco, Texas / Ferrell Center) #**4/4 Baylor** vs. West Virginia| game 22

oadcast Notes

Langston Love

PTS	REB	AST	FG%	3FG%	FT%	MIN
_	_	_	_	_	-	_
_	_	_	_	_	-	_
-	_	_	_	_	-	_
	PTS -	PTS REB	PTS REB AST		PTS REB AST FG% 3FG%	PTS REB AST FG% 3FG% FT%

G • 6-5 • 210 • Fr. • Universal City, Texas

• True freshman guard, will miss season after knee injury in private scrimmage vs. Texas A&M

Posted 13 points and 2 steals in 17 minutes before suffering injury vs. TAMU

· 4-star, attended Montverde (Fla.) Academy, where he won 2021 national championship • Ranked No. 28 in class of 2021 by ESPN; played first 2 HS seasons at Cibolo (TX) Steele HS

• Participated in 2021 USA Basketball Men's U19 World Cup Team training camp

**CAREER HIGHS** 

**PTS REB** STL **BLK** AST



Mitchell Paul

AST FG% 3FG% FT% MIN 0.8 0.0 .500 .000 .500 2.0 B12 0.0 1.0 0.0 .000 .000 .000 1.5 CAR .500 .000 .500 2.0 1.2 0.8 0.0

LAST GAME vs. KANSAS STATE (Jan. 25) REB STL BLK MIN AST N 1:32 G • 6-0 • 175 • Sr. • Leawood, Kan.

**BLK** 

**BLK** 

• Senior walk-on guard from Leawood, Kan.; played HS ball at Kansas City Christian School

Joined Bears in fall 2021; working on Master's in Accounting, has interned for KPMG
 Posted career-high 5 points in 3 minutes off bench vs. UAPB (12/4)

· Scored first collegiate points with late bucket in Nov. 17 win over Central Arkansas

• 3-time all-conference at K.C. Christian, leading KCCS to No. 4 state ranking as senior

Won a high school state championship in tennis, also played soccer at KCCS

CAREER HIGHS **PTS REB AST** 5



**Austin Sacks** 

	PTS	REB	AST	FG%	3FG%	FT%	MIN				
SEA	0.0	0.0	0.0	.000	.000	.000	1.8				
B12	0.0	0.0	0.0	.000	.000	.000	1.5				
CAR	0.0	0.0	0.0	.000	.000	.000	1.8				

AST GAME vs. KANSAS STATE (Jan. 25) BLK MIN AST REB STL 0 0 0 1:32

F • 6-7 • 200 • So. • Encino, Calif. • Sophomore walk-on, transferred to BU after redshirting 2020-21 season at Santa Clara

• Made collegiate debut in season opener vs. UIW (11/12), had 1 steal in 1:22 of action

• Led Oakwood School in North Hollywood to 24-5, including 7-0 in league play as HS senior All-Independent League first-team honors, averaging 14.7 ppg, 11.0 rpg, 4.5 apg as senior

AST

• First-team all-tournament at 2019 Rancho Mirage Holiday Invitational Tournament **CAREER HIGHS** 

**REB** 

**PTS** 



Kiiana Love (ki-JAH-na)

	PTS	REB	AST	FG%	3FG%	FT%	MIN			
SEA	0.0	0.4	0.2	.000	.000	.000	1.7			
B12	0.0	0.0	0.0	.000	.000	.000	1.5			
BUCAR	0.0	0.4	0.2	.000	.000	.000	1.7			
CAR*	3.0	0.6	0.5	.385	.315	.577	10.5			
* Includes New Hampshire (16-17 & 18-19) & St. Edward's (20-21)										

LAST GAME vs. KANSAS STATE (Jan. 25) PTS REB AST STL BLK MIN PTS AST STL

G • 6-1 • 170 • Sr. • Universal City, Texas

STL

1

• Senior walk-on, joined team on Nov. 17 and debuted later that night vs. Central Arkansas

Originally served as grad assistant for 2021-22 BU team, but added to roster after 2 gms

• Older brother of BU freshman Langston Love, who is out for season with knee injury Previously played at New Hampshire (2016-17 & 2018-19) and St. Edward's (2020-21)

Played in 18 games off bench for St. Edward's in 2020-21; 4.9 ppg, 1.0 apg in 17.4 mpg

CAREER HIGHS (\* - AT NEW HAMPSHIRE)

**PTS** AST **BLK REB** STL 9\*



Jonathan Tchamwa Tchatchoua (CHAM-wuh CHA-chew-wuh) REB FG% 3FG% FT% MIN

SEA .664 .455 .731 21.2 7.9 7.3 0.8 B12 6.6 6.3 0.5 .694 .333 .667 21.8 **BUCAR** 7.0 .455 .757 20.0 5.9 0.6 .615 CAR\* .357 5.0 .580 .728 17.4 5.7 0.4 Includes UNLV (18-19)

LAST GAME at ALABAMA (Jan. 29) PTS BLK MIN REB AST STL U 14:52

 $F \bullet 6-8 \bullet 250 \bullet Jr. \bullet Douala, Cameroon$ • Fourth-year junior, transferred to BU after one season at UNLV; redshirted in 2019-20

• 1 of 15 players on Naismith Defensive Player of Year watch list (1 of 3 in Big 12) • 3rd in Big 12 in rebounding (7.3) despite coming off bench; 8+ boards in 12 of 21 gms

Had 4th career double-double with 13 pts. 12 rebs in 22 min Tuesday vs. K-State

• 10+ pts off bench 8 of last 16 games; 10+ pts in 7 of 65 prior collegiate games

Worked on 3-pt range during offseason – 5-of-11 this season after 0 attempts in 2020-21

**CAREER HIGHS PTS REB** STL **BLK AST** 2 16 13 4



Matthew Mayer (MYE-er)

REB **AST** 3FG% FT% MIN PTS FG% SFA 99 4.6 410 329 633 22.3 1.2 **B12** 10.5 4.9 1.3 427 314 643 23.9 CAR 6.5 2.9 0.9 .417 .351 .639 14 6

> LAST GAME at ALABAMA (Jan. 29) PTS BLK MIN REB AST STL 12 2 0 17:16

 $G/F \bullet 6-9 \bullet 225 \bullet Sr. \bullet Austin, Texas$ • Senior wing with quick release, came off bench in 93 games over first 3 seasons

 Last 5 Games: 13.6 points, 3.6 rebounds, 2.4 steals, 39% 3FGs (11-28) in 25.0 mpg • Reduced turnover rate to team-best 11.0 this season (down from 17.6 last year)

• Has 15 more steals this year (33) than TOs (18); entered season with 68 stls, 81 TOs

• 10+ pts 31 times in career, including 10 of 20 as starter this year (21 of 93 off bench)

• 15+ pts off bench 4x last season (16 vs. OU, 18 at WVU, 19 vs. OSU, 17 vs Wisc)

**CAREER HIGHS** 

**PTS REB AST** STL **BLK** 20 4 5



Zach Loveday

PTS REB RIK FG% 3FG% FT% MIN SFA 400 12 1.2 0.3 444 500 4 N **B12** 0.0n n n n nnn nnn nnn 1.5 CAR 1.8 1.1 0.3 .615 .429 .667 4.4

> GAME vs. KANSAS STATE (Jan. 25) PTS REB AST STL BLK MIN 0 0 1:32

 $F \bullet 7-0 \bullet 240 \bullet So. \bullet Gallipolis, Ohio$ 

• Sophomore 7-footer from Ohio, played final two HS seasons at Huntington Prep in W.Va. . Combined for 9 points, 7 rebounds and 3 blocks over 25 minutes in last 4 gms played

• Ranked No. 51 player nationally and No. 12 among centers in 2020 class by Rivals

• Career-high 10 points (4-4 FGs), 2 blocks in 8 minutes vs. Alcorn State (12/30/20)

• 1 of 5 players on 2019-20 Huntington Prep squad to sign with Division I programs

• Father, Billy Loveday, played basketball at Hanover College

**CAREER HIGHS PTS REB** AST 10



Scott Drew **Head Coach** 19th season at BU



Jerome Tang Brooks III **Associate** Assistant **Head Coach** 19th season at BU 6th season at BU



Coach

John Jakus

Assistant

Coach

5th season at BU



Jared

Personnel

12th season at BU

Nuness Special Asst. & Dir. of Player



Bill Peterson Special Asst. to the Head Coach 5th season at BU 9th season at BU



Aditya Malhotra Director of Basketball Ops



Ty Beard Director of Video Ops 5th season at BU



Jason Smith Director of Recruiting Ops

1st season at BU



Charlie Melton Strength Coach



3

**BLK** 

2

Dave Snyder Athletic Trainer 17th season at BU 5th season at BU