# BAYLOR

BASKETBALL GAME NOTES



Follow Baylor Basketball on Twitter, Instagram and Facebook: @BaylorMBB

GAME 25

No. 1 BAYLOR (22-2, 13-1 Big 12) vs. No. 16 HARTFORD (15-8, 8-6 America East)

March 19, 2021 • 2:30 p.m. CT • Watch: truTV, March Madness App • Listen: ESPN Central Texas Indianapolis, Ind. • Lucas Oil Stadium – Unity [South] (70,000) • Social Media: @BaylorMBB



### MEDIA INFORMATION

TV: truTV and March Madness App

Talent: Lisa Byington (pxp), Steve Smith (analyst), AJ Ross (reporter)

BU Radio: Baylor Sports Network / ESPN Central Texas Talent: John Morris (pxp), Pat Nunley (analyst)

National Radio: Westwood One

Talent: Bill Rosinski (pxp), Will Perdue (analyst)
Satellite Radio: Sirius 135, XM 202, Internet 965

Social Media: @BaylorMBB | #SicEm All-Time Series Baylor is 2-0

1st Meeting Baylor won 75-59 in Waco (12/22/08)
2nd Meeting Baylor won 71-69 in Waco (11/15/09)

### 2020-21 SCHEDULE & RESULTS

202	0 2		THE DOLL & HE	OULI	U
DATE	BU	OPP	OPPONENT	TV	TIME/SCORE
N28	2/1	_	vs. Louisiana-Lafayette <sup>1</sup>	FloHoops	W, 112-82
N29	2/1	_	vs. Washington¹	FloHoops	W, 86-52
D2	2/1	5/10	vs. Illinois <sup>2</sup>	ESPN	W, 82-69
D9	2 2	_	SFA	ESPN+	W, 83-52
D19	2/2	_	<ul> <li>at Kansas State</li> </ul>	ESPN+	W, 100-69
D21	2/2	_	UAPB	ESPN+	W, 99-42
D29	2/2	_	CENTRAL ARKANSAS	ESPN+	W, 93-56
D30	2/2	-	ALCORN STATE	ESPN+	W, 105-76
J2	2/2	_	• at Iowa State	ESPN+	W, 76-65
J6	2/2	_	<ul> <li>OKLAHOMA</li> </ul>	ESPN2	W, 76-61
J9	2/2	_	<ul><li>at TCU</li></ul>	ESPN	W, 67-49
J16	2/2	15/15	<ul> <li>at Texas Tech</li> </ul>	ESPN	W, 68-60
J18	2/2	9/9	<ul> <li>KANSAS</li> </ul>	ESPN	W, 77-69
J23	2/2	rv/rv	<ul> <li>at Oklahoma State</li> </ul>	CBS	W, 81-65
J27	2/2	_	<ul> <li>KANSAS STATE</li> </ul>	ESPN2	W, 107-59
J30	2 2	_	AUBURN <sup>3</sup>	ESPN	W, 84-72
F2	2/2	6/6	• at Texas	ESPN	W, 83-69
F23	2/2	_	<ul> <li>IOWA STATE</li> </ul>	ESPN+	W, 77-72
F27	2/2	17/19	<ul><li>at Kansas</li></ul>	ESPN	L, 58-71
M2	3/3	6/5	• at West Virginia	ESPN	W, 94-89 <i>OT</i>
M4	3/3	17/17	<ul> <li>OKLAHOMA STATE</li> </ul>	ESPN2	W, 81-70
M7	3/3	18/18	<ul> <li>TEXAS TECH</li> </ul>	ESPN	W, 88-73
M11	2/2	_	vs. Kansas State <sup>4</sup>	ESPN	W, 74-68
M12	2/2	12/14	vs. Oklahoma State <sup>4</sup>	ESPN	L, 74-83
M19	3/3	_	vs. Hartford <sup>5</sup>	truTV	2:30 pm

### **SCHEDULE KEY**

- 1 Vegas Bubble at T-Mobile Arena (Las Vegas, Nev.)
- 2 Jimmy V Classic at Bankers Life Arena (Indianapolis, Ind.)
- 3 Big 12/SEC Challenge at Ferrell Center (Waco, Texas)
  4 Big 12 Championship at T-Mohile Center (Kansas City)
- Big 12 Championship at 1-Mobile Center (Kansas City)
   NCAA Tournament (Lucas Oil Stadium Indianapolis, Ind.)
- 5 NGAA Tournament (Lucas Oil Stadium Indianapolis, Ind. Rankings: AP/Coaches at time of game; All times Central

# BAYLOR ATHLETICS COMMUNICATIONS DAVID KAYE Assistant AD

254-709-5147 • David Kave@baylor.edu

### STORY LINES

- Baylor is appearing in the NCAA Tournament for the sixth time in the last seven tournaments.
- Baylor is 14-14 in 13 all-time NCAA Championships, including an 11-8 record in the **Scott Drew** era.
- BU is appearing in the NCAA postseason for a school-record 9th consecutive season (7 NCAA, 2 NIT).
- Baylor's streak of 9 consecutive postseasons is tied as the nation's 7th-longest active streak.
- Baylor is making its 10th NCAA Tournament appearance in the modern tournament era. BU's first three
   NCAA Tournament appearances in 1946, 1948 and 1950 were in an eight-team, unseeded bracket.
- Baylor has played in two Final Fours (1948 and 1950) when it was an eight-team bracket and one national championship game (lost to Kentucky in 1948 title game).
- Baylor has played 11 of its 22 games (9-2) vs. seven different NCAA Tournament teams this season.
- Baylor won the Big 12 for the first time and claimed its first conference title since 1950.
- The conference title is the 6th in program history and the 4th outright title (1932, 1946, 1948, 2021).
- Baylor and Hartford are meeting for the 3rd time BU won both meetings in Waco in 2008 and 2009.
- Baylor is 34-21 in postseason tournaments (conference, national) over the last 13 seasons.
- Baylor is 7-2 vs. AP Top 25 teams this season, including 4-0 against AP Top 10 teams.
- BU leads the nation in 3-point percentage (.418) and is top-10 nationally in scoring margin (3rd, +18.0), scoring (3rd, 84.4), effective FG% (3rd, 57.5), defensive turnover pct. (3rd, 24.6), offensive rebound pct. (4th, 37.5), turnover margin (6th, +4.9), turnovers forced (9th, 17.3) and steals (10th, 9.0).
- BU has led by at least 10 points in 21 of 24 games this year (4 of 7 games since the pause).
- Baylor has led by at least 4 points in all 54 games over the last 2 seasons (double-digit leads in 45 of 54).
- Baylor's current .418 team 3FG% is the 4th-best mark by any team in the Big 12's 25-year history.
- Baylor is guaranteed to finish with its fewest losses since going 13-0 in 1911-12.
- Jared Butler (Cousy, Wooden, Naismith semi/finalist), MaCio Teague (West Award finalist), Davion Mitchell & Mark Vital (Naismith Defensive POY Semifinalists) are all national award candidates.
- Butler is AP Big 12 Player of the Year, Baylor's first conference POY since David Wesley (1992 SWC).
- Butler (1st Team) and Mitchell (3rd Team) were both named Sporting News All-Americans, and Teague (3rd Team) was named a NCAA.com All-American, giving BU 3 All-America honorees.
- Mitchell (coaches) and Vital (The Athletic) both earned Big 12 Defensive Player of the Year honors.
- For a second-straight year, BU has 60% of the Big 12 All-Defensive Team (Vital, Mitchell and Butler).
- **Butler** leads the Big 12 in 3-pointers made (2.6/game), 3-point percentage (.429) and steals (2.0), ranks 2nd in assists (4.8), 3rd in scoring (17.1), 4th in FG% (.488) and 9th in ast-to ratio (1.56).
- Teague was named AP 2nd Team All-Big 12 and has been all-conference in all 4 collegiate seasons.
- Teague leads the 5 West Award finalists in career ppg, assists, steals, 3-pointers, FTM and FT%.
- Scott Drew earned AP and coaches' Big 12 Coach of the Year for a second-consecutive season.
- Six Baylor players are shooting at least 39% on 3FGs and averaging at least one 3FG made per game: Mitchell (46%), Butler (43%), Teague (39%), Mayer (42%), Flagler (39%) and Cryer (41%).

TEA	M INFORMATION			BAYLOR 20	020	-21	STA	ATS	
BAYLOR (22	·2, 13-1 Big 12)	#	P	NAME		PPG			MPG
Ranking Head Coach Career Record BU Record	3rd – AP, 3rd – Coaches Scott Drew (Butler, 1993) 384-226 (19th season) 364-215 (18th season)	12 31 45 10 24	G G G	Jared Butler MaCio Teague Davion Mitchell Adam Flagler Matthew Mayer	Jr. Sr. Jr. So. Jr.	17.1 16.2 14.1 8.7 8.0	3.3 4.2 2.6 2.4 3.5	4.8 1.7 5.4 1.5 1.0	29.9 31.6 32.7 22.6 14.8
Ranking Head Coach Career Record UH Record vs. Baylor	2-0 (15-8, 8-6 America East) NR — AP, NR — Coaches John Gallagher (Saint Joseph's, 1999) 157-186 (11th season) 157-186 (11th season) 0-0	5 35 13	F G F F G F	J. Tchamwa Tchatchor Mark Vital LJ Cryer Flo Thamba Zach Loveday Jordan Turner Mark Paterson Jackson Moffatt	ua So. Sr. Fr. Jr. Fr. RFr. Sr.	6.7 6.0 4.1 3.5 3.1 2.5 1.3 0.0	5.3 6.8 0.6 4.0 1.6 1.6 0.9 0.6	0.8* 1.0* 0.9 0.7* 0.3* 0.4 0.0 0.1	19.8 24.2 11.8 14.5 6.0 5.9 2.2 2.4
SID	Sarah Boissonneault — boissy@hartford.edu	* -	bloc	ks per game					

### **PRONUNCIATIONS**

JAYK-us John JAKUS Matthew MAYER MYE-er **DAVION Mitchell** DAY-vee-ahn Jonathan TCHAMWA TCHATCHOUA

CHAWM-wuh CHAT-chew-wuh

may-SEE-oh **MACIO** Teague Mark VITAL VYE-tuhl

## BAYLOR CONFERENCE TITLES

1932 Southwest Conference (10-2) 1946 Southwest Conference (11-1) 1948 Southwest Conference (11-1) 1949 Southwest Conference (9-3, co-champs) 1950 Southwest Conference (8-4, co-champs)

2021 Big 12 Conference (13-1)

### BAYLOR IN THE RANKINGS

DVIEG		IL HANKING	
WEEK	W/L	AP	COACHES
Preseason	0-0	2nd (1540; 24)	1st (764; 12)
Nov. 30	2-0	2nd (1513; 6)	1st (764; 12)
Dec. 7	3-0	2nd (1470; 7)	2nd (774; 8)
Dec. 14	4-0	2nd (1491; 7)	2nd (772; 6)
Dec. 21	5-0	2nd (1538; 3)	2nd (725; 5)
Dec. 28	6-0	2nd (1538; 2)	2nd (771; 3)
Jan. 4	9-0	2nd (1537; 1)	2nd (771; 3)
Jan. 11	11-0	2nd (1536; 1)	2nd (771; 3)
Jan. 18	12-0	2nd (1538; 2)	2nd (747; 3)
Jan. 25	14-0	2nd (1539; 3)	2nd (771; 3)
Feb. 1	16-0	2nd (1539; 3)	2nd (772; 4)
Feb. 8	17-0	2nd (1520; 8)	2nd (772; 4)
Feb. 15	17-0	2nd (1541; 5)	2nd (772; 4)
Feb. 22	17-0	2nd (1540; 4)	2nd (771; 4)
March 1	18-1	3rd (1450)	3rd (733)
March 8	21-1	2nd (1510; 2)	2nd (740)
March 15	22-2	3rd (1397)	3rd (737)

### MILESTONE WATCH

Butler - 24 points for 14th all-time at BU (Doug Brandt) Vital - starting 100th game - 6th all-time BU player Vital - 26 rebounds for 800 career - 8th BU player

### MISCELLANEOUS

CHA	RGES DRAWN	BU	67,	OPP	36
23	Davion Mitchell				
12	Jonathan Tchamwa Tchatchoua				
8	Mark Vital				
7	Matthew Mayer				
6	Flo Thamba				
4	Jared Butler				
3	Adam Flagler				
2	MaCio Teague				
1	LJ Cryer, Mark Paterson				

### **DUNKS** BU 73. OPP 44

Jonathan Tchamwa Tchatchoua

Flo Thamba

9 Mark Vital

8 Matthew Mayer

Zach Loveday, MaCio Teague 5

4 Jared Butler

2 **Davion Mitchell** 

Adam Flagler 1

### FIRST CONFERENCE TITLE IN 71 YEARS

- Baylor won its first conference championship in 71 seasons (1950 Southwest Conference).
- Baylor has won six league titles in programs history, four of them outright 1932 (10-2), 1946 (11-1), 1948 (11-1), 1949 (9-3), 1950 (8-4) and 2021 (13-1). The 1949 and 1950 titles were co-championships.
- Baylor's best previous Big 12 finish was outright 2nd-place last season. BU also tied for 2nd in 2010 and 2017.
- Baylor's 15 Big 12 wins last season were the most ever by a team that didn't claim the Big 12 title.

### QUICK HITS

- Baylor has been top-5 ranked for 28-straight weeks. BU was top-5 for 12 weeks all-time prior to this streak.
- BU's streak of 36-straight AP polls ranked is the nation's 3rd-longest active streak and longest in BU history.
- Baylor is 1 of 3 Power-5 schools (Kansas, Michigan State) to win 18+ games every year since 2008.
- Baylor is 48-6 since MaCio Teague and Davion Mitchell became eligible at the start of 2019-20.
- Mark Vital holds the BU record for career Big 12 wins at 45-22. The previous record was A.J. Walton's 39.
- Baylor became the first team since UNLV in 1990-91 to win its first 17 games by 8+ points.
- Baylor joins Duke, Gonzaga and Kansas as the only programs ranked No. 1 in 3 of the last 5 seasons.
- Head coach Scott Drew is in his 18th season in Waco and is BU's all-time wins leader (364-215).
- Baylor is 25-1 at home over the last 2 seasons, with the lone loss by 3 points to Kansas on 2/22/20.
- BU is 14-3 in Big 12 road games over the last 2 seasons (rest of league is 59-99 in B12 road games).
- Baylor's 18-game winning streak tied the 4th-longest in the Big 12's 25-year history. The Bears set the record with 23 straight last season, while Kansas had the 2nd and 3rd-longest streaks – 22 in 1997 and 20 in 2008.
- Baylor signed the highest-ranked recruiting class in program history (No. 4) in November. BU inked 5-star Kendall Brown, 4-star Langston Love and 4-star Jeremy Sochan for the 2021-22 season.
- Baylor won double-digit Big 12 games for the 8th time (2010, 2012, 2015, 2016, 2017, 2019, 2020, 2021).
- Baylor is 70-5 when leading at halftime over the last 4 seasons (40-2 over last 2 seasons, 19-0 this season).
- Baylor has won 90% of its games when leading at the half since 2011-12 (188-21).
- BU is 48-4 when leading at any point in the 2nd half of a game over the last 2 seasons (136-23 last 6 seasons).
- Baylor has won 20+ games in 12 of the last 14 seasons after recording only three 20-win seasons in the previous 100 years of Baylor Basketball (1946, 1948, 1988).
- Baylor is 239-99 over the last 10 seasons, averaging 24 wins per season since 2011-12.
- Baylor's 239 wins since 2011-12 are second-most in the Big 12 behind only Kansas (284).
- Baylor is 330-146 since 2007-08, the first year Drew's staff had a full allotment of scholarships.
- Eight of Baylor's players either have used or are currently using a redshirt year. Four after transferring to BU Flagler, Mitchell, Tchamwa Tchatchoua and Teague, and four as freshmen — Moffatt, Turner, Vital and Dainja.
- Ten of Baylor's 11 starting point guards under Drew have earned All-Big recognition (16 of last 17 seasons).
- Baylor is 1 of 10 teams nationally to appear in every postseason since 2012 (7 NCAAs, 2 NITs).
- Baylor has the nation's 10th-longest active streak with at least one 3-point FG made in 956 straight games the last time Baylor failed to make a 3-pointer was more than 30 years ago, on Feb. 21, 1990 vs. Texas Tech (0-8).

### SERIES HISTORY

2020-21 BAYLOR BASKETBALL ROSTER

• Friday is the third series meeting between Baylor and Hartford and the first outside of Waco.

BU won both previous meetings in Waco in 2008 and 2009 non-conference play.

DATE	LOCATION	WINNER	SCORE	BU LEADING SCORER	UH LEADING SCORER
D22, 2008	Waco, Texas	BU	74-59	Curtis Jerrells-17	Jaret Von Rosenberg-19
N15, 2009	Waco, Texas	BU	71-69	LaceDarius Dunn-29	Joe Zeglinski-23

### NO. NAME HT. WT. CL. WING. HOMETOWN/HIGH SCHOOL (PREVIOUS COLLEGE) Flo Thamba, F 6-10 245 Kinshasa, Democratic Republic of Congo/Mountain Mission Jr. 7-5 LJ Crver. G 185 6-3 Katy, Texas/Morton Ranch HS 4 6-1 Fr. 5 Jordan Turner, G/F 6-8 195 Fr.% 7-0 Houston, Texas/Sunrise Christian 10 Adam Flagler, G 6-3 180 So.<sup>%</sup> 6-3 Duluth, Ga./Duluth HS (Presbyterian) Mark Vital, G/F 250 6-9 Lake Charles, La./Advanced Prep International 11 6-5 Sr. 12 Jared Butler, G 6-3 195 Jr. 6-3 Reserve, La./Riverside Academy Jackson Moffatt, G/F 6-7 200 So. 6-7 Magnolia, Texas/Magnolia HS 23 Jonathan Tchamwa Tchatchoua, F 6-8 245 Sn 9 7-3 Douala, Cameroon/NBA Global Academy - Australia (UNLV) Austin, Texas/Westlake HS Matthew Mayer, G/F 6-9 225 Jr. 6-8 6-11 Cincinnati, Ohio/Walnut Hills HS (UNC Asheville) 31 MaCio Teague, G 6-4 195 Sr.# Zach Loveday, F 7-0 Gallipolis, Ohio/Huntington Prep 32 7-0 215 Fr. Mark Paterson, G 6-1 180 Sr. 6-0 Dallas, Texas/Trinity Christian Addison (St. Edward's) 42 Dain Dainja, F 6-9 270 Fr. 7-7 Brooklyn Park, Minn./Park Center HS 45 Davion Mitchell, G 6-2 205 Jr.# 6-3 Hinesville, Ga./Liberty County HS (Auburn) ^ - sat out 2016-17 as redshirt \* - sat out 2017-18 as redshirt # - sat out 2018-19 as redshirt % - sat out 2019-20 season as redshirt

### **COACHING & SUPPORT STAFF**

Head Coach: Scott Drew (Butler, 1993), 17th season at Baylor (18th season as Division I head coach)

Associate Head Coach: Jerome Tang (Charter Oak State, 2007), 17th season at Baylor

Assistant Coach: Alvin Brooks III (Idaho State, 2002), 4th season at Baylor

Assistant Coach: John Jakus (Trinity International, 1999), 3rd season at Baylor

Special Assistant & Director of Player Development: Jared Nuness (Valparaiso, 2001), 10th season at Baylor

Special Assistant to the Head Coach: Bill Peterson (Eckerd, 1979), 3rd season at Baylor

Director of Basketball Operations: Aditya Malhotra (Baylor, 2006), 7th season at Baylor

Director of Video Operations: Ty Beard (Baylor, 2009), 3rd season at Baylor

### **BAYLOR VS. 2021 NCAA TOURNAMENT FIELD**

- Baylor has played half of its 22 games this season against NCAA Tournament teams.
- The Bears are 9-2 against teams in the 2021 NCAA Tournament field, including 4-1 vs. top-3 seeds.
- BU has played seven 2021 NCAA Tournament teams No. 1 Illinois (1-0), No. 3 Kansas (1-1), No. 3 Texas (1-0), No. 3 West Virginia (1-0), No. 4 Oklahoma State (2-1), No. 6 Texas Tech (2-0) and No. 8 Oklahoma (1-0).

### **BAYLOR IN NCAA TOURNAMENTS**

- Baylor is making its 13th NCAA Tournament appearance, and the Bears have lost to the eventual national champion four times (1946, 1948, 2010 and 2012).
- Baylor's 1946 team lost to Oklahoma A&M in the regional semifinals in Kansas City, Mo.
- . Baylor's 1948 squad lost to Kentucky in the national title game at New York's Madison Square Garden,
- Baylor's 2010 team lost to Duke in the Elite Eight at Houston's Reliant Stadium.
- Baylor's 2012 team lost to Kentucky in the Elite Eight at Atlanta's Georgia Dome.
- Baylor's first eight NCAA bids all came in even-numbered years —1946, 1948, 1950, 1988, 2008, 2010, 2012 and 2014. BU has appeared in six of the last seven NCAA Tournaments (2014, 2015, 2016, 2017, 2019, 2021).
- Baylor played in three tournaments in a five-year span between 1946-1950 under head coach Bill Henderson, including Final Four appearances in 1948 and 1950.

### FIRST TIME AS NO. 1 SEED

- Baylor's No. 1 seed is the highest in program history. The previous high was No. 3 in 2010, 2012, 2015 and 2017.
- This marks the fifth time in the last 11 NCAA Tournaments Baylor has earned a top-3 seed.
- BU is 9-4 in NCAA Tournament games as the higher seed, including 4-3 in first-round games.
- BU is 2-5 in NCAA Tournament games as the lower seed, though four of those five losses were to top-2 seeds.

YEAR - ROUND	MATCHUP	WINNER	SCORE	SITE
1988 First Round	No. 8 Baylor vs. No. 9 Memphis	Memphis	75-60	South Bend, Ind.
2008 First Round	No. 6 Purdue vs. No. 11 Baylor	Purdue	79-60	Washington, D.C.
2010 First Round	No. 3 Baylor vs. No. 14 Sam Houston St.	Baylor	68-59	New Orleans, La.
2010 Second Round	No. 3 Baylor vs. No. 11 Old Dominion	Baylor	76-68	New Orleans, La.
2010 Sweet 16	No. 3 Baylor vs. No. 10 Saint Mary's	Baylor	72-49	Houston, Texas
2010 Elite Eight	No. 1 Duke vs. No. 3 Baylor	Duke	78-71	Houston, Texas
2012 First Round	No. 3 Baylor vs. No. 14 South Dakota State	Baylor	68-60	Albuquerque, N.M.
2012 Second Round	No. 3 Baylor vs. No. 11 Colorado	Baylor	80-63	Albuquerque, N.M.
2012 Sweet 16	No. 3 Baylor vs. No. 10 Xavier	Baylor	75-70	Atlanta, Ga.
2012 Elite Eight	No. 1 Kentucky vs. No. 3 Baylor	Kentucky	82-70	Atlanta, Ga.
2014 First Round	No. 6 Baylor vs. No. 11 Nebraska	Baylor	74-60	San Antonio, Texas
2014 Second Round	No. 3 Creighton vs. No. 6 Baylor	Baylor	85-55	San Antonio, Texas
2014 Sweet 16	No. 2 Wisconsin vs. No. 6 Baylor	Wisconsin	69-52	Anaheim, Calif.
2015 First Round	No. 3 Baylor vs. No. 14 Georgia State	Georgia State	57-56	Jacksonville, Fla.
2016 First Round	No. 5 Baylor vs. No. 12 Yale	Yale	79-75	Providence, R.I.
2017 First Round	No. 3 Baylor vs. No. 14 New Mexico State	Baylor	91-73	Tulsa, Okla.
2017 Second Round	No. 3 Baylor vs. No. 11 USC	Baylor	82-78	Tulsa, Okla.
2017 Sweet 16	No. 3 Baylor vs. No. 7 South Carolina	South Carolina	70-50	New York, N.Y.
2019 First Round	No. 8 Syracuse vs. No. 9 Baylor	Baylor	78-69	Salt Lake City, Utah
2019 Second Round	No. 1 Gonzaga vs. No. 9 Baylor	Gonzaga	83-71	Salt Lake City, Utah

### APPEARANCES IN SIX OF LAST SEVEN NCAA TOURNAMENTS

- Baylor is appearing in the NCAA Tournament for the sixth time in the last seven tournaments.
- BU is 1 of 16 teams to appear in six NCAA Tournaments since 2014, joining Duke, Gonzaga, Kansas, Kentucky, Michigan, Michigan State, North Carolina, Oklahoma, Oregon, Purdue, VCU, Villanova, Virginia, Wichita State and Wisconsin.

### FIVE BEARS WITH PREVIOUS NCAA TOURNAMENT EXPERIENCE

- Five Baylor players have previous NCAA Tournament, four of which were with Baylor in the 2019 Tournament.
- . Jared Butler, Matthew Mayer, Flo Thamba and Mark Vital all played two games in the 2019 Tournament. Butler and Vital started both games, as the Bears defeated Syracuse and lost to No. 1 seed Gonzaga.
- Davion Mitchell came off the bench in two games in the 2018 Tournament while at Auburn.

### **SCOTT DREW IN NCAA TOURNAMENTS**

- Head coach Scott Drew has an 11-8 record over eight previous NCAA Tournament appearances.
- Drew has guided Baylor to nine of the last 12 NCAA Tournaments. Prior to Drew's arrival, Baylor had been to only four NCAA Tournaments, including just once in the 53 seasons preceding his arrival in 2003-04.
- Drew was a major factor in Valparaiso's six NCAA appearances (1996, 1997, 1998, 1999, 2000, 2002) while an assistant on his father Homer's staff.
- In 2008, Drew guided Baylor to its first NCAA Championship appearance in 20 seasons (since 1988) and just its second appearance in 58 seasons since going to the eight-team tournament in 1950.

### **BAYLOR FAMILY WELL-REPRESENTED AT 2021 BIG DANCE**

- Baylor has connections to the head coaches of three additional 2021 NCAA Tournament teams.
- Grand Canyon head coach Bryce Drew is Scott's younger brother, Oral Roberts head coach Paul Mills was an assistant on Drew's staff throughout Drew's first 14 seasons at Baylor (2004-17) and North Texas head coach Grant McCasland was on Drew's Baylor staff for five seasons (2012-16).

### GAME 25 - NCAA TOURNAMENT FIRST ROUND



HEAD COACH

18TH SEASON AT BAYLOR

### THE DREW FILE

### **PERSONAL**

Birthdate: Oct. 23, 1970 Birthplace: Kansas City, Mo.

Family: Wife, Kelly; daughter Mackenzie, sons Peyton and Brody

### **EDUCATION**

College: Butler, 1993: Valparaiso, 1994 (Master's)

### **COACHING EXPERIENCE**

1993-01 Valparaiso (assistant coach) 2001-02 Valparaiso (associate head coach) 2002-03 Valparaiso (head coach) 2003-pres. Baylor (head coach)

### THE DREW WORKSHEET

YEAR	SCHOOL	OVERALL	CONF.
2002-03	Valparaiso	20-11	12-2
2003-04	Baylor	8-21	3-13
2004-05	Baylor	9-19	1-15
2005-06‡	Baylor	4-13	4-12
2006-07	Baylor	15-16	4-12
2007-08	Baylor <sup>1</sup>	21-11	9-7
2008-09	Baylor <sup>2</sup>	24-15	5-11
2009-10	Baylor <sup>1</sup>	28-8	11-5
2010-11	Baylor	18-13	7-9
2011-12	Baylor <sup>1</sup>	30-8	12-6
2012-13*	Baylor <sup>2</sup>	23-14	9-9
2013-14	Baylor <sup>1</sup>	26-12	9-9
2014-15	Baylor <sup>1</sup>	24-10	11-7
2015-16	Baylor <sup>1</sup>	22-12	10-8
2016-17	Baylor <sup>1</sup>	27-8	12-6
2017-18	Baylor <sup>2</sup>	19-15	8-10
2018-19	Baylor <sup>1</sup>	20-14	10-8
2019-20	Baylor <sup>3</sup>	26-4	15-3
2020-21	Baylor	22-2	13-1
TOTAL	19th season	384-226	163-153
BAYLOR	18th season	364-215	151-151

‡ Baylor played no non-conference schedule due to NCAA sanctions.

Two of Baylor's wins were credited to interim head coach Jerome Tang.

<sup>1</sup> NCAA Tournament Appearances | <sup>2</sup> NIT Appearances | <sup>3</sup> COVID-19 pandemic

### DREW VS 2020-21 OPPONENTS

OPPONENT	CAREER
Alcorn State	3-0
Arkansas-Pine Bluff	2-0
Auburn	2-0
Central Arkansas	3-0
Hartford	2-0
Illinois	1-1
Iowa State	18-13
Louisiana-Lafayette	2-0
Kansas	6-26
Kansas State	16-16
Oklahoma	15-22
Oklahoma State	21-17
SFA	3-2
Texas	18-21
TCU	14-4
Texas Tech	22-13
Washington	
West Virginia	12-8
CAREER W-L TOTAL	

### GAME 25 - NCAA TOURNAMENT FIRST ROUND

MISCELLANEOUS STATISTICS
Current Streak Lost 1
Current Home Streak
Current Neutral StreakLost 1
Current Road StreakWon 1
Last WinMarch 11 vs. K-State (74-68)
Last Home WinMarch 7 vs. #18 Texas Tech (88-73)
Last Neutral WinMarch 11 vs. K-State (74-68)
Last Road WinMarch 2 at #6 West Virginia (94-89)
Last LossMarch 12 vs. #12 Oklahoma State (74-83)
Last Home Loss Feb. 22, 2020 vs. #3 Kansas (61-64)
Last Neutral Loss March 12 vs. #12 OSU (74-83)
Last Road LossFeb. 27 at #17 Kansas (58-71)

### 2020-21 RECORD BY STARTING LINEUP

Mitchell (g), Butler (g), Teague (g), Vital (f), Thamba (f)......22-2

witchell (g), Dutiel (g), Teague (g), Vital (	1, 11101111.	Ja (1/	22-2
<b>RECORD WHEN</b>			
	202	0-21	DREW
	ALL	B12	ERA
Leading or tied at halftime	19-0	10-0	296-48
Trailing at halftime	3-2	3-1	70-167
Shoot 50 percent or higher	13-0	7-0	168-12
Shoot lower than 50 percent	9-2	6-1	198-203
Shoot higher pct than opponent	19-0	10-0	314-29
Shoot lower percentage than opp	3-2	3-1	52-186
Opp. shoot lower than 50 percent	19-1	11-0 2-1	343-116 23-99
Opp. shoot 50 percent or higher	3-1		
Score fewer than 60 points	0-1	0-1	16-51
Score 60-plus points	22-1	13-0 11-0	350-164
Score 70-plus points Score 80-plus points	20-1 15-0	7-0	302-70 154-12
Score 90-plus points	7-0	3-0	66-3
Score 100-plus points	4-0	2-0	25-0
Opp. score fewer than 50 points	2-0	1-0	38-1
Opp. score fewer than 60 points	6-0	2-0	135-9
Opp. score fewer than 70 points	15-0	9-0	261-55
Opp. score fewer than 80 points	20-1	12-1	345-145
Opp. score 80-plus points	2-1	1-0	21-70
Opp. score 90-plus points	0-0	0-0	3-19
More rebounds than opponent	15-1	8-0	274-81
Equal/fewer rebounds than opp.	6-1	4-1	91-134
Fewer turnovers than opp.	16-2	9-1	193-72
Equal/more turnovers than opp.	6-0	4-0	173-143
Games decided by 5 or fewer pts	2-0	2-0	74-63
OT games	1-0	1-0	20-5
Games as AP ranked team	22-2 7-2	13-1	196-69 54-102
Games vs. AP ranked opponents		6-1	
Games following a loss	2-0	1-0	112-96
Games following a win	20-2	12-1	253-119
More points in paint than opp.	14-1	8-0	257-87
Equal/fewer pts in paint than opp.	8-1	5-1	109-128
More points off TO than opp.	18-2	10-1	228-75
Equal/fewer pts off TO than opp.	4-0	3-0	138-140
More bench points than opp.	16-0	8-0	217-108
Equal/fewer bench points than opp.	6-2	5-1	149-107
More 2nd-chance points than opp.	19-1	11-0	219-111
Equal/fewer 2nd-ch. pts than opp.	3-1	2-1	147-104
Playing in November	2-0	0-0	79-15
Playing in December	6-0	1-0	84-19
Playing in January	8-0	7-0	84-63
Playing in February Playing in March	2-1 4-1	2-1 3-0	69-71 48-46
Playing in March	4-1 0-0	0-0	48-46 2-1
raying in April	0-0	0.0	2-1

4

### **NINE CONSECUTIVE POSTSEASON BERTHS**

- Baylor is on a school-record streak of nine consecutive postseason berths and has appeared in 12 of the last 13
  postseasons. BU made seven postseason appearances in the program's 97 seasons prior to the Scott Drew era.
- Baylor is 1 of 10 teams to appear in every postseason since 2012, joining Gonzaga, Iona, Kansas, Michigan State, North Carolina, Oregon, Saint Mary's, Virginia and Wichita State.
- BU earned NCAA Tournament bids in 2012, 2014, 2015, 2016, 2017, 2019 and 2021 and NIT bids in 2013 and 2018.
- Baylor has appeared in 12 of the last 13 postseasons since 2008. Prior to that, Baylor's only postseason berths were in 1946 (NCAA), 1948 (NCAA), 1950 (NCAA), 1987 (NIT), 1988 (NCAA), 1990 (NIT) and 2001 (NIT).
- Baylor is 21-10 in postseason national tournaments during the Drew era after going 3-9 prior to Drew's arrival.

### **BAYLOR 20-WIN SEASONS**

- Baylor notched the 15th 20-win season in program history.
- In the program's first 101 seasons, Baylor posted 20+ wins just three times 1945-46, 1947-48 and 1987-88.
- In the last 14 seasons, Baylor has 12 20-win campaigns.

SEASON	RECORD	COACH	POSTSEASON
1945-46	25-5	Bill Henderson	NCAA West Regional
1947-48	24-8	Bill Henderson	NCAA Runner-Up
1987-88	23-11	Gene Iba	NCAA First Round
2007-08	21-11	Scott Drew	NCAA First Round
2008-09	24-15	Scott Drew	NIT Runner-Up
2009-10	28-8	Scott Drew	NCAA Elite Eight
2011-12	30-8	Scott Drew	NCAA Elite Eight
2012-13	23-14	Scott Drew	NIT Champions
2013-14	26-12	Scott Drew	NCAA Sweet 16
2014-15	24-9	Scott Drew	NCAA Tournament
2015-16	22-11	Scott Drew	NCAA Tournament
2016-17	27-8	Scott Drew	NCAA Sweet 16
2018-19	20-13	Scott Drew	NCAA Second Round
2019-20	26-4	Scott Drew	Postseason Canceled
2020-21	22-2	Scott Drew	NCAA Tournament

### **BUTLER AND DREW LEAD GROUP OF SIX BIG 12 HONOREES**

- Jared Butler was named AP Big 12 Player of the Year, while Scott Drew earned Big 12 Coach of the Year.
- Butler became Baylor's first conference Player of the Year since David Wesley in the 1992 SWC.
- Drew, a National Coach of the Year candidate, earned his second-consecutive Big 12 Coach of the Year award.
- Six from the Baylor program earned Big 12 honors, led by Butler's unanimous All-Big 12 First Team selection.
   Davion Mitchell (First Team), MaCio Teague (Second Team) and Mark Vital (HM) were also recognized.
- Jonathan Tchamwa Tchatchoua was named to the All-Newcomer Team.
- For a second-straight season, BU had 60% of the Big 12 All-Defensive Team (Butler, Mitchell, Vital).

### TRIO OF BAYLOR GUARDS NAMED ALL-AMERICANS

- Jared Butler (First Team) and Davion Mitchell (Third Team) were named Sporting News All-Americans, while MaCio Teague (Third Team) was an NCAA.com All-American. It's the first time BU has had 3 All-Americans.
- Butler joined Hubert Kirkpatrick (Helms Foundation 1938) as the only First-Team All-Americans in BU history.
- Butler is now a 2-time All-American (Third Team last season), Baylor's first since Micheal Williams in 1987-88.
- Baylor has now had 11 different All-Americans in the Drew era Curtis Jerrells, Ekpe Udoh, Tweety Carter,
   LaceDarius Dunn, Pierre Jackson, Perry Jones III, Rico Gathers, Johnathan Motley, Butler, Mitchell and Teague.
- Butler was named AP Big 12 Player of the Year. He is Baylor's third conference player of the year, joining Terry Teagle (1980 Southwest Conference) and David Wesley (1992 Southwest Conference).

### NATION'S-BEST 13-3 VS. RANKED TEAMS OVER LAST TWO SEASONS

- Baylor is 13-3 against AP Top-25 ranked teams over the last two seasons. BU became the first team since Indiana
  in 1974-76 to win 10 of 11 games against ranked opponents before the Feb. 27 loss at Kansas ended the run.
- The 13-3 record includes 7-2 away from home, with neutral wins vs. #17 Villanova (Nov. 2019) and #5 Illinois (Nov. 2020) and road wins at #22 Texas Tech (Jan. 2020), at #4 Kansas (Jan. 2020), at #15 Texas Tech (Jan. 2021), at #6 Texas (Feb. 2021) and at #6 West Virginia (March 2021).
- BU is 6-1 at home vs. ranked teams in the last 2 seasons wins vs. #12 Arizona (Dec. 2019), #18 Butler (Dec. 2019), #14 West Virginia (Feb. 2020), #9 Kansas (Jan. 2021), #17 Oklahoma State (March 2021) and #18 Texas Tech (March 2021), and the lone loss by 3 points to #3 Kansas (Feb. 2020).

### **BUTLER A NATIONAL PLAYER OF THE YEAR CANDIDATE**

- Jared Butler is a Bob Cousy Point Guard Award finalist (1 of 5), a Naismith Trophy Semifinalist (1 of 10), and he's on the Wooden Award National Ballot (1 of 15) and Lute Olson Award midseason watch list.
- Regarded as "the nation's best 2-way player," Butler was also 1 of 15 on the Naismith Defensive POY watch list.
- Butler leads the Big 12 Conference in steals (2.0), 3FG% (.429) and 3FGs made (2.6). He ranks 3rd in the league in scoring (17.1), 2nd in assists (4.8), 4th in FG% (.488) and 9th in assist-to-turnover ratio (1.56).
- Butler has posted 20-point games on the road against 8 of 9 Big 12 opponents over the last 2 seasons.
- Butler is on track to graduate in May, less than 3 years after enrolling at Baylor in August 2018. He also serves as a student-athlete representative on the NCAA Division I Men's Basketball Oversight Committee.

### **ONE OF THE GREATEST REBUILDS IN NCAA HISTORY**

- Scott Drew became Baylor head coach in 2003, starting of one of the greatest rebuilds in NCAA history.
- Drew was named 2020 NBC Sports National Coach of the Year and 2017 Basketball Times National COY.
- Drew is now in his 18th season at Baylor and is the school's all-time wins leader (364).
- Drew is coaching his 580th game at Baylor (364-215). His .629 winning pct. is best in BU history among coaches with 40+ games, and he's the program's all-time wins leader with 163 more victories than any other coach.
- Baylor has a .693 winning percentage (330-146) since Drew's first year with no scholarship restrictions in 2007-08 and a .707 winning percentage (239-99) over the last 10 seasons since 2011-12.
- Drew (50) is the youngest of 12 coaches nationally to take his current program to four Sweet 16s since 2010.
- Baylor is playing its 266th game as a ranked team in Drew's 18 seasons. BU was ranked in 2 of 2,197 games over the program's first 97 seasons prior to Drew. Since 2008-09, BU has been ranked in 263 of 445 games.
- BU is 1 of 3 Power-5 schools (Kansas, Michigan State) with 18+ wins in every season since 2008.
- In Drew's first 17 seasons at Baylor, 44 players have gone on to professional careers.

### TWO NAISMITH DEFENSIVE PLAYER OF THE YEAR SEMIFINALISTS

- For the second straight season, Baylor is the only team with two Naismith Defensive Player of the Year semifinalists.
- Davion Mitchell and Mark Vital have been semifinalists two straight years, and Vital was a finalist last year.
- Both Mitchell (coaches) and Vital (The Athletic) earned Big 12 Defensive Player of the Year honors.
- "The nation's best on-ball defender," **Mitchell** has earned the nickname "Off Night" for his habit of forcing the player he's defending into having an off night. He ranks 2nd in the Big 12 with 2.0 steals per game.
- "The nation's more versatile defender," Vital has earned a reputation for his ability to guard any position the floor.

### **BUTLER AND TEAGUE FINALISTS FOR POSITIONAL AWARDS**

- Jared Butler and MaCio Teague have been named finalists for Basketball Hall of Fame Starting 5 Awards.
- Butler is 1 of 5 finalists for the Bob Cousy Point Guard of the Year Award. He is up against Illinois' Ayo Dosunmu, OSU's Cade Cunningham, Gonzaga's Jalen Suggs and Villanova's Collin Gillespie.
- Butler has led the Bears to a 6-1 record vs. the teams of the other finalists over the last 2 seasons.
- **Teague** is 1 of 5 finalists for the Jerry West Shooting Guard of the Year Award. He is up against Gonzaga's Joel Ayayi, Houston's Quentin Grimes, Iowa's Joe Wieskamp and Oregon's Chris Duarte.
- Among the 5 finalists, Teague leads in career points per game, assists, steals, 3-pointers, free throws and FT%.

### **BIG 12 INDIVIDUAL RANKINGS (ENTERING NCAA TOURNAMENT)**

- Jared Butler 1st steals (2.0), 1st 3FG% (.429), 1st 3FGs (2.6), 2nd assists (4.9), 3rd scoring (17.1), 4th FG% (.488), 9th A-T ratio (1.56), 3rd 20-point games (8)
- Davion Mitchell 1st assists (5.4), 1st FG% (.515), 2nd steals (2.0), 2nd A-T ratio (2.06), 5th 3-pointers (2.3), 13th scoring (14.1), 15th minutes (32.7)
- MaCio Teague 4th scoring (16.2), 5th FG% (.486), 10th 3-pointers (2.0)
- Jonathan Tchamwa Tchatchoua 14th rebounds (5.4), 14th blocks (0.8)
- Mark Vital 5th rebounds (6.8), 8th blocks (1.0), 14th steals (1.2), 3rd offensive reb. (3.0)

### THIRTY-SIX WINS VS. RANKED TEAMS IN LAST SEVEN SEASONS

- Baylor has gone 36-35 against ranked teams since the start of the 2014-15 season (13-3 last 2 seasons).
- BU is 54-75 against AP-ranked teams since 2007-08 after going 17-122 in the program's first 101 seasons.
- Baylor has won multiple games vs. AP Top 25 teams in each of the last 14 seasons (including this season).
- The Bears have defeated at least five ranked teams in six of the last eight seasons.

### TWENTY-EIGHT STRAIGHT WEEKS AP TOP-5 RANKED

- BU is ranked No. 3 in the March 15 AP Top 25, extending its school-record streak to 28 straight weeks top-5 ranked. The Bears were top-5 ranked in 12 total weeks in program history prior to the current streak.
- Baylor has been in the AP Top 25 a school-record 37-straight weeks, which is the nation's 3rd-longest active streak behind only Gonzaga (95) and Villanova (40).
- Baylor's 5-week streak at No. 1 last season was the longest since Kentucky in 2015.

### ONE OF FOUR PROGRAMS RANKED NO. 1 THREE TIMES SINCE 2017

- Baylor joins Duke, Gonzaga and Kansas as the only programs ranked No. 1 in three seasons since 2017.
- BU was No. 1 for the first time on Jan. 9, 2017, spent five weeks ranked No. 1 in 2020 and was No. 1 in the preseason and week 1 coaches' polls this year. All told, BU has been No. 1 for eight weeks since 2017.
- The Bears have been ranked in 24 of 25 AP Top 25 spots during the Drew era (all since 2008). The only spot Baylor hasn't been ranked in the AP poll is No. 8.

### **SCOTT DREW COACHING TREE**

- Three current Division I head coaches took their first DI head coaching jobs after stints on Scott Drew's BU staff.
- Matthew Driscoll is in his 12th season as head coach at North Florida after six seasons as a Baylor assistant.
- Grant McCasland is in his fourth season as head coach at North Texas. He spent five years as a Baylor assistant before taking over as Arkansas State head coach for one season in 2016-17.
- Paul Mills is in his fourth season as head coach at Oral Roberts. He was a member of Drew's original Baylor staff
  in 2003-04 and spent 14 years with Drew, the final eight as an assistant coach.
- All 3 former assistants have led their teams to NCAA Tournaments Driscoll led UNF to the 2015 NCAA Tournament, while McCasland (UNT) and Mills (ORU) both earned 2021 NCAA Tournament berths.

### GAME 25 - NCAA TOURNAMENT FIRST ROUND

DOUBLE-FIG		
POINTS	20-21	CAREER
MaCio Teague	22	98 (54 at UNC Asheville)
Jared Butler	21	64
Davion Mitchell	18	35 (2 at Auburn)
Adam Flagler	10	42 (32 at Presbyterian)
Matthew Mayer	9	19
J. Tchamwa Tchatcho	ua 5	6 (1 at UNLV)
Mark Vital	2	26
LJ Cryer	2	2
Flo Thamba	1	2
Jordan Turner	1	1
Zach Loveday	1	1
REBOUNDS	20-21	CAREER
Mark Vital	6	18
J. Tchamwa Tchatcho	ua 2	4 (2 at UNLV)
MaCio Teague	1	5 (3 at UNC Asheville)
Flo Thamba	1	1
DOUBLE-DOUBLES	20-21	CAREER
MaCio Teague	1	5 (3 at UNC Asheville)
Mark Vital	1	3
J. Tchamwa Tchatcho	ua 1	2 (1 at UNLV)
Davion Mitchell	1	2
Jared Butler	1	1
20+ POINTS	20-21	CAREER
Jared Butler	8	18
MaCio Teague	5	28 (20 at UNC Asheville)
Davion Mitchell	5	5
Adam Flagler	1	11 (10 at Presbyterian)
30+ POINTS	20-21	CAREER
Jared Butler	1	3
MaCio Teague	1	3 (2 at UNC Asheville)

### ACTIVE STREAKS

## **CONSECUTIVE STARTS**

- 74 Jared Butler
- 54 Davion Mitchell29 MaCio Teague
- 25 Mark Vital
- 24 Flo Thamba

### **CONSECUTIVE GAMES PLAYED**

- 88 Jared Butler
- 88 Davion Mitchell (34 at Auburn)
- 58 Matthew Mayer
- 29 MaCio Teague
- 26 Flo Thamba25 Mark Vital
- 25 Mark Vital18 Adam Flagler
- O Audili Flaglei
- 6 Jonathan Tchamwa Tchatchoua

### **CONSECUTIVE GAMES WITH 3-POINTER**

- 4 Jared Butler
- 13 Davion Mitchell
- 6 MaCio Teague
- 2 Matthew Mayer

### **CONSECUTIVE GAMES WITH 10+ POINTS**

- 10 MaCio Teague B Davion Mitchell
- 5 Jared Butler

### GAME 25 - NCAA TOURNAMENT FIRST ROUND

LARGEST	「LEADS	&	DEFIC	CITS	
-	W/L	HAL	FTIME	LARGEST	LARGEST
	SCORE	MA	RGIN	LEAD	DEFICIT
vs. Louisiana	W, 112-82	+13	(53-40)	+33	-4
vs. Washington	W, 86-52	+14	(38-24)	+37	_
vs. #5 Illinois	W, 82-69	+1	(31-30)	+16	-2
SFA	W, 83-52	+16	(38-22)	+37	-2
at K-State	W, 100-69	+29	(56-27)	+32	_
UAPB	W, 99-42	+43	(55-12)	+58	_
Central Ark.	W, 93-56	+18	(53-35)	+43	_
Alcorn St.	W, 105-76	+32	(59-27)	+44	-4
at Iowa St.	W, 76-65	+4	(36-32)	+13	-3
Oklahoma	W, 76-61	+17	(42-25)	+19	_
at TCU	W, 67-49	-1	(29-28)	+18	-4
at #15 TTU	W, 68-60	+8	(26-18)	+10	-3
#9 Kansas	W, 77-69	+13	(41-28)	+16	_
at Oklahoma St.	W, 81-65	-4	(32-36)	+18	-9
K-State	W, 107-59	+28	(56-24)	+52	_
Auburn	W, 84-72	+5		+21	-2
at #6 Texas	W, 83-69	+7		+15	-2
Iowa St.	W, 77-72	-5	(32-37)	+5	-17
at #17 Kansas	L, 58-71	-3		+4	-13
at #6 WVU	W, 94-89 <i>OT</i>	+4	(35-31)	+12	-7
#17 Oklahoma St	. W, 81-70	+11		+14	-1
#18 Texas Tech	W, 88-73	+2	,	+22	_
vs. Kansas St.	W, 74-68	+2	(36-34)	+12	-1
#12 Oklahoma St	L, 74-83	-5	(30-35)	+8	-9

GAME TE	RENDS				
	W/L	TIME	TIME	TIME	
	SCORE	LEADING	TRAILING	TIED	
vs. Louisiana	W, 112-82	37:27	1:32	1:01	
vs. Washington	W, 86-52	38:15	_	1:45	
vs. #5 Illinois	W, 82-69	24:48	6:43	8:29	
SFA	W, 83-52	36:56	0:54	2:10	
at K-State	W, 100-69	39:20	_	0:40	
UAPB	W, 99-42	38:51	_	1:09	
Central Ark.	W, 93-56	39:41	_	0:19	
Alcorn State	W, 105-76	35:59	2:40	1:21	
at Iowa St.	W, 76-65	34:53	1:33	3:34	
Oklahoma	W, 76-61	39:25	-	0:35	
at TCU	W, 67-49	31:06	5:45	3:09	
at #15 TTU	W, 68-60	30:14	4:47	4:59	
#9 Kansas	W, 77-69	39:43	_	0:17	
at Oklahoma St.	W, 81-65	16:11	20:26	3:23	
K-State	W, 107-59	37:55	-	2:05	
Auburn	W, 84-72	35:27	1:01	3:32	
at #6 Texas	W, 83-69	36:45	1:08	2:07	
lowa St.	W, 77-72	4:01	33:39	2:20	
at #17 Kansas	L, 58-71	4:49	31:53	3:18	
at #6 WVU	W, 94-89 <i>0T</i>	25:50	15:11	3:59	
#17 Oklahoma St	. W, 81-70	38:42	0:58	0:20	
#18 Texas Tech	W, 88-73	38:36	_	1:24	
vs. Kansas St.	W, 74-68	37:08	1:29	1:23	
#12 Oklahoma St	L, 74-83	19:33	17:29	2:58	
TOTAL		761:35	147:08	56:17	

### "OFF NIGHT" MITCHELL NAMED ALL-AMERICAN AND BIG 12 DEFENSIVE POY

- Davion Mitchell was named Sporting News Third-Team All-America and picked up Big 12 Defensive Player of the Year from the league's coaches. He averaged 15.4 ppg in Big 12 play, up from 11.0 ppg in non-conference play.
- Regarded as "the nation's best on-ball defender," Mitchell is 1 of 10 semifinalists for Naismith Defensive POY.
- In conference games, Mitchell led the Big 12 in 3FG% (.449), ranked 2nd in ast-to ratio (1.80), 3rd in assists (4.5), 3rd in FG% (.500), 3rd in 3-pointers made (2.5), 5th in steals (1.6), 9th in scoring (15.4) and 5th in minutes (34.8).
- Mitchell's last 10 games: 17.8 ppg, 50% 3FGs (31-of-62), 4.7 apg, 1.7 spg, 2.32 AST-T0 ratio (47 ast/21 TOs).
- Mitchell has started all 54 games at BU after coming off the bench in all 34 games as an Auburn freshman (2017-18).
- Baylor is 48-6 with Mitchell in the lineup, including a league-best 28-4 mark in Big 12 play over the last 2 seasons.
- When Mitchell has played 20+ minutes, his collegiate teams are 60-6 (12-0 at Auburn, 48-6 at Baylor).
- When Mitchell scores 10+ points, his collegiate teams are 32-3 (2-0 at Auburn, 30-3 at Baylor).

## TEAGUE RECORDS FOURTH ALL-CONFERENCE SEASON

- MaCio Teague has earned all-conference honors in all 4 collegiate seasons All-Big South First Team in 2017 and 2018 at UNC Asheville and All-Big 12 Second Team in 2020 & 2021 at Baylor.
- Teague was named a Third-Team All-American by NCAA.com, becoming the 11th All-American of the Drew era.
- Teague ranks 4th in the Big 12 in scoring (16.2), 5th in field goal percentage (.486) and 10th in 3-pointers (2.0).
- Teague is the nation's only active player with 1,500+ career points (1,855), 500+ rebounds (529), 250+ assists (267), 125+ steals (138) and 250+ made 3-pointers (276).
- Teague tied the school-record with 10 made 3-pointers on March 7 vs. Texas Tech the most ever by a Baylor player in a conference game and the 2nd-most by any Big 12 Conference player in the league's 25-year history.
- The Bears have gone 48-6 since Teague's first game at Baylor, including 28-4 in Big 12 play.
- Teague has started all but 3 games (Nov. 20, 2016, Feb. 18, 2020, Feb. 22, 2020) in his career.
- Baylor is 41-3 when Teague scores 10+ points and 17-2 when he leads the team in scoring.

### **VITAL TO BEARS' SUCCESS**

- Mark Vital is back after being named one of 4 Naismith Defensive Player of the Year Award finalists in 2020.
- . "The nation's most versatile defender" Vital is again among 10 semifinalists for Naismith Defensive POY.
- Vital has played in 45 career Big 12 wins (45-22), passing A.J. Walton (39-29) for the school record.
- Vital was unanimously selected to the Big 12 All-Defensive Team for a second-straight season and earned All-Big 12 honors for the third time in his career (2019 honorable mention, 2020 Third Team, 2021 honorable mention).
- Vital had his first double-double of the year (10 pts, 15 rebs) in a senior night win on March 7 vs. Texas Tech.
- Vital posted a career-high 19 points on 8-of-9 from the field in the Jan. 23 win at Oklahoma State.
- In Baylor's Nov. 29, 2020 game vs. Washington, Vital's 15 rebounds matched all Washington players combined (15). That was the second time Vital accompished the feat, after doing so for the first time at Arizona in 2018.

### **BENCH TRIO SCORING WITH EFFICIENCY**

- Adam Flagler, Matthew Mayer and LJ Cryer give the Bears a trio of efficient shooters off the bench.
- All 3 are shooting at least 39% from 3-point range Mayer (.421), Flagler (.386), Cryer (.410) and combined they've shot .402 from behind the arc (74-of-184) and averaged 3.1 made 3-pointers per game.
- Flagler has scored in double-figures in 10 of 22 games played this season, including six games with 15+ points, Mayer has 10+ points in 9 of 24 games, and Cryer has twice scored 15+ points off the bench.
- Flagler has made at least one 3-pointer in 50 of 58 collegiate games. He's made multiple 3-pointers in 43 of 58 career games, including 27 games with 3+ made treys.
- Mayer has scored in double-figures in 8 of the last 19 games and has 3 games this seaosn with 15+ points. He's shooting 55% inside the arc (48-88) and is 2nd on the team with 21.5 points per 40 minutes.
- Cryer has made a 3-pointer in 8 of 10 games with an attempt and is shooting .410 from 3-point range.

### TCHAMWA TCHATCHOUA PROVIDING SPARK OFF BENCH

- Jonathan Tchamwa Tchatchoua missed the Feb. 23 game vs. Iowa State due to COVID protocols, but he has played 11+ minutes off the bench in every other game this season, including 12 games with 20+ minutes.
- "Every Day Jon" earned Big 12 All-Newcomer Team honors after playing 19.8 minutes per game off the bench.
- Tchamwa Tchatchoua leads all Big 12 reserves with 5.4 rebounds per game, which ranks 14th overall.
- Tchamwa Tchatchoua has made 48% of his FGs on dunks (30-of-63), including all 5 in the win over Washington.

### BEARS INK HIGHEST-RANKED RECRUITING CLASS IN PROGRAM HISTORY FOR 2021-22

- Baylor signed the highest-ranked recruiting class in program history in November, inking a trio of top-40 recruits for the 2021-22 season. BU's 2021 recruiting class was ranked No. 4 nationally by ESPN.
- The Bears signed 5-star forward Kendall Brown, 4-star guard Langston Love and 4-star forward Jeremy Sochan.
- Brown is ranked No. 12 nationally, Love is ranked No. 23 nationally and Sochan is ranked No. 40 nationally.
- Brown attends Sunrise Christian Academy in Bel Aire, Kan. and is a Cottage Grove, Minn. native.
- Love attends Montverde Academy in Florida and is a University City, Texas native.
- Sochan attends Orange Academy in Germany and is a Southampton, United Kingdom native. He debuted Feb. 20 for the Poland Senior National Team, becoming the youngest Polish National Team player in program history.

### **PROGRAM HIGHLIGHTS**

- Drew is in his 18th season at Baylor and is the school's all-time wins leader (364).
- Baylor has had a nation-leading four players selected in the NBA Draft since 2010 who weren't ranked in the ESPN100 out of high school — Quincy Acy, Ekpe Udoh, Pierre Jackson and Taurean Prince.
- Drew has graduated 52 players during his Baylor tenure, averaging 3 graduates per season.
- The Bears have advanced to postseason play in a school-record eight straight seasons (6 NCAA, 2 NIT).
- Baylor is 23-4 in regular-season tournaments since 2013-14, including 4 regular-season tournament titles.
- Drew has won 20+ games in 12 of the last 14 years the Bears had 3 seasons of 20+ wins prior to his arrival.

### 44 PRO PLAYERS IN DREW ERA

- In Scott Drew's 17 years at Baylor, 44 of his players have gone on to professional careers.
- Six of Drew's players have been in the NBA recently, and they all graduated from Baylor Quincy Acy (Suns), Johnathan Motley (Suns), Royce O'Neale (Jazz), Taurean Prince (Cavs), Ekpe Udoh (Jazz) and Freddie Gillespie (Mavs).

### **BREAKTHROUGH IN BIG 12**

- BU is 127-81 in Big 12 play in 12 seasons since 2010 after going 59-149 in the league's first 13 seasons.
- BU is 141-98 in Big 12 play in 14 seasons since 2008 after going 45-131 in the league's first 11 seasons.
- Baylor is 48-41 in Big 12 road games since 2012, second-best in the league behind only Kansas (58-32).
- BU has won 8+ Big 12 games in 10 straight seasons after winning 8+ just 3 times in the league's first 15 years.
- BU has double-digit Big 12 wins in 6 of the last 7 years and 8 of the last 12 seasons. BU didn't reach double-digit Big 12 wins in any of its first 13 years in the league before reaching 10+ for the first time since 2010.

### PROTECTING HALFTIME LEADS

- BU is 73-5 in its last 78 games when leading at halftime 19-0 in 2021, 21-2 in 2020, 15-3 in 2019 and 15-0 in 2018.
- Baylor has won 90% of its games (188-21) when leading at the half in the last 10 seasons (19-0 in 2021, 21-2 in 2020, 15-3 in 2019, 15-0 in 2018, 18-3 in 2017, 18-2 in 2016, 21-7 in 2015, 18-2 in 2014, 17-1 in 2013 and 26-1 in 2012).
- BU has won 40% of games in which its been tied or trailing at the half since 2011-12, going 51-78 in those.

### **BEARS FALL IN BIG 12 CHAMPIONSHIP SEMIFINAL**

- Baylor went 1-1 at the 2021 Big 12 Championship, notching a 74-68 quarterfinal win against Kansas State and falling 83-74 in a semifinal game against No. 12-ranked Oklahoma State.
- MaCio Teague was named to the All-Tournament Team after averaging 20.5 points and 4.5 rebounds per game.

### MEMORABLE SENIOR NIGHT VICTORY OVER TEXAS TECH GIVES BU 7TH RANKED WIN

- Baylor put together a memorable senior night with an 88-73 win over No. 18 Texas Tech on March 7.
- MaCio Teague tied a school record with 10 made 3-pointers (10-of-12) and his 35 points tied the 4th-most points in a Big 12 game in BU history. He tied the 2nd-most made 3-pointers by any player in the Big 12's 25-year history.
- Fellow senior Mark Vital had his first double-double of the season with 10 points and 15 rebounds.

### BU DEFEATS OKLAHOMA STATE FOR 6TH RANKED WIN OF SEASON

- Baylor controlled throughout in an 81-70 win over No. 17 Oklahoma State in Waco on March 4.
- The Bears built an 11-point halftime lead and led for 38:42 of game time, never trailing by more than 1 point.
- Jared Butler led with 22 points, while Matthew Mayer added a season-high 19 points off the bench.
- Baylor's three starting guards combined for 17 assists Davion Mitchell (7), Butler (5) and MaCio Teague (5).

### BEARS CLINCH FIRST CONFERENCE TITLE IN 71 YEARS IN OT WIN AT NO. 6 WEST VIRGINIA

- Baylor clinched its first conference title since 1950 by earning a dramatic 94-89 overtime victory at No. 6 West Virginia on March 2. The win improved the Bears to 4-0 vs. AP Top 10 teams this season.
- The Bears trailed 50-43 with 13:54 left, but the Bears regained the lead with a 12-4 run.
- BU was led by 25 points from Jared Butler, while Davion Mitchell added 20 and Matthew Mayer had 18.
- Butler sent the game to OT with a driving layup with 2 seconds left and Mitchell put the Bears in front for good on a layup with 57 seconds left in overtime. The Bears held WVU to 1 point in the final 2 minutes of OT.

### **BU SUFFERS FIRST LOSS OF SEASON AT NO. 17 KANSAS**

- Baylor suffered its first loss of the season on Feb. 27 at No. 17 Kansas, 71-58. It was the first time BU trailed
  inside the final 4 minutes of a game this season and ended the 2nd-longest winning streak in BU history at 18.
- The Bears were held to a season-low 58 points, 9 points fewer than any previous game.
- BU was 6-of-26 on 3-pointers and 6-of-16 on free throws, but committed the fewest turnovers of the Drew era (3).

### BEARS RETURN AFTER 21 DAYS, OVERCOME 17-POINT DEFICIT TO BEAT IOWA STATE

- Baylor played its first game in 21 days on Feb. 23 vs. Iowa State. The Bears fell behind 32-15 with 6:20 left in the first half, but they cut the deficit to 5 points at half and rallied to win 77-72.
- The 5-point win was the first time Baylor won by fewer than 8 points all season and the first time the Bears didn't lead throughout the final 7 minutes of a game all season. BU took its first lead with 4:26 left and didn't trail again.
- Adam Flagler stepped up with 22 points off the bench, and Mark Vital had 15 rebounds and 3 blocks.

### **BU PREVAILS IN TOP-10 BATTLE AT TEXAS**

- Baylor pulled away for an 83-69 win at No. 6 Texas on Feb. 2, matching the best start in program history at 17-0.
- Davion Mitchell posted 27 points, while Jared Butler added 21 points and 4 steals.
- The Bears shot a blistering 59% from the field and won despite Texas shooting 55%, including 46% on 3FGs.

### GAME 25 - NCAA TOURNAMENT FIRST ROUND

### 2020-21 SEASON HONORS

Wooden Award Finalist (1 of 15)

### **JARED BUTLER**

Naismith Trophy Semifinalist (1 of 10)
Bob Cousy Point Guard Award Finalist (1 of 5)
All-America First Team (AP, Sporting News, NCAA.com)
Big 12 Player of the Year (AP; The Athletic)
All-Big 12 First Team – unanimous (coaches; AP)
Big 12 All-Defensive Team
USBWA District VII Player of the Year
USBWA District VII All-District Team
NABC All-District 8 First Team
Naismith Trophy Defensive POY Watch List (1 of 15)
Lute Olson Award Midseason Watch List
NCAA National Player of the Week (Jan. 25)
Naismith Trophy Player of the Week (Jan. 26)
Big 12 Player of the Week (Jan. 25)

### **SCOTT DREW**

Big 12 Coach of the Year (second-straight year)
USBWA Henry Iba Award Finalist (1 of 4)
Naismith Men's Coach of the Year Semifinalist (1 of 10)
NABC District 8 Coach of the Year
USBWA District VII Coach of the Year

### **DAVION MITCHELL**

Naismith Trophy Defensive POY Semifinalist (1 of 10)
All-America Third Team (AP, Sporting News)
Big 12 Defensive Player of the Year
All-Big 12 First Team (coaches)
All-Big 12 Second Team (AP)
Big 12 All-Defensive Team (unanimous)
NABC All-District 8 First Team
USBWA District VII All-District Team
Naismith Trophy Midseason Team (1 of 30)
Big 12 Player of the Week (Feb. 1)

### **JONATHAN TCHAMWA TCHATCHOUA**

Jerry West Shooting Guard Award Finalist (1 of 5)

Big 12 All-Newcomer Team

### **MACIO TEAGUE**

All-America Third Team (NCAA.com)
All-America Honorable Mention (AP)
All-Big 12 Second Team (AP)
All-Big 12 Third Team (coaches)
Big 12 All-Tournament Team
USBWA District VII All-District Team
NCAA National Player of the Week (March 8)
Big 12 Player of the Week (March 8)

### **MARK VITAL**

Naismith Trophy Defensive POY Semifinalist (1 of 10) Big 12 Defensive Player of the Year (The Athletic) All-Big 12 Honorable Mention Big 12 All-Defensive Team (unanimous) Karl Malone Power Forward of the Year Watch List

7

### 2020-21 BAYLOR BASKETBALL GAME NOTES

### SPECIALTY STATISTICS

[PP - Paint; POT - Turnovers; 2nd - Second chance; BP - Bench]

[BAYLOR-OPPONENT]					
OPPONENT	PP	POT	2ND	BP	
vs. Louisiana-Lafayette	52-40	30-15	19-7	45-4	
vs. Washington	34-26	11-9	24-7	37-26	
vs. #5 Illinois	38-30	17-8	24-7	34-26	
SFA	32-34	40-10	9-12	43-13	
at Kansas State	38-34	21-8	14-13	33-34	
UAPB	48-16	28-4	21-4	55-0	
Central Arkansas	40-14	31-9	8-6	46-13	
Alcorn State	40-24	31-17	18-17	47-46	
at Iowa State	38-26	23-20	13-8	13-7	
Oklahoma	32-28	12-22	16-8	40-9	
at TCU	36-16	19-9	14-9	6-10	
at #15 Texas Tech	16-22	22-12	11-5	26-5	
#9 Kansas	34-30	26-23	12-11	13-17	
at Oklahoma State	32-38	19-5	20-16	22-4	
Kansas State	44-22	34-17	23-9	33-34	
Auburn	32-44	14-15	20-15	38-16	
at #6 Texas	36-32	20-14	2-5	17-4	
Iowa State	38-30	10-10	8-6	26-7	
at #17 Kansas	32-42	18-4	15-17	5-12	
at #6 West Virginia	42-20	18-16	13-10	28-27	
#17 Oklahoma State	34-40	26-18	8-11	24-20	
#18 Texas Tech	26-30	13-15	17-15	8-23	
vs. Kansas State	26-28	18-17	8-13	5-7	
vs. #12 Oklahoma State	42-38	14-11	19-17	15-20	
BAYLOR TOTAL	862	515	356	659	
Baylor Average	35.9	21.5	14.8	27.5	
OPP TOTAL	704	308	248	384	
Opp Average	29.3	12.8	10.3	16.0	

POINTS PER POSS	SESSION	
GAME	BAYLOR	OPPONENT
vs. Louisiana-Lafayette	1.38	1.01
vs. Washington	1.28	0.78
vs. #5 Illinois	1.21	1.01
Stephen F. Austin	1.06	0.67
at Kansas State	1.47	1.01
Arkansas-Pine Bluff	1.39	0.59
Central Arkansas	1.18	0.71
Alcorn State	1.46	1.06
at Iowa State	1.00	0.86
Oklahoma	1.15	0.92
at TCU	1.03	0.75
at #15 Texas Tech	0.97	0.86
#9 Kansas	1.18	1.06
at Oklahoma State	1.19	0.97
Kansas State	1.37	0.76
Auburn	1.17	1.00
at #6 Texas	1.24	1.03
Iowa State	1.10	1.03
at #17 Kansas	0.94	1.15
at #6 West Virginia	1.25	1.19
#17 Oklahoma State	1.17	1.01
#18 Texas Tech	1.38	1.14
vs. Kansas State	1.09	1.00
vs. #12 Oklahoma State	0.99	1.11

8

### BENCH SPARKS BEARS PAST AUBURN IN BIG 12/SEC CHALLENGE

- BU used a 20-7 second-half run to pull away in an 84-72 win over Auburn on Jan. 30 in the Big 12/SEC Challenge.
- Adam Flagler posted a game-high 19 points off the bench, while Matthew Mayer added 13 points, including 10 points as part of the 20-7 run. Jared Butler, Davion Mitchell and MaCio Teague combined for 44 points.

### BEARS TOP 100 AGAIN IN SWEEP OF K-STATE

- Baylor cruised to a 107-59 victory over K-State on Jan. 27. BU also scored 100 in the win in Manhattan earlier in the season, and those two wins are the only times a Bruce Weber-coached team has allowed 100 + points.
- This was the second time in BU history to score 100 points twice in a season vs. an opponent (1979 vs. TCU).
- It was BU's most points in regulation of a Big 12 game and 2nd-largest margin-of-victory in a conference game.
- Davion Mitchell posted a career-high 31 points, including 22 points in just 12 second-half minutes.

### STRONG SECOND HALF THE DIFFERENCE IN WIN AT OKLAHOMA STATE

- Baylor trailed 34-25 late in the first half, the first time the Bears faced a deficit greater than 4 points all season, but
  the Bears turned up the intensity in the second half and pulled away for an 81-66 win at Oklahoma State on Jan. 23.
- BU trailed 50-48 with 12 minutes left, then went on a 19-1 run and led by double-digits the rest of the way.
- Jared Butler hit 3-pointers on 3-consecutive trips to turn a 3-point lead into a 12-point lead with 8 minutes left.
- Butler finished with 22 points, while Mark Vital had a career-high 19 points on 8-of-9 from the field.

### **BUTLER'S 30 LEAD BEARS PAST NO. 9 KANSAS**

- Baylor jumped out to an 11-2 lead and led wire-to-wire in a 77-69 victory over No. 9 Kansas on Jan. 18.
- The Bears got 30 points from Jared Butler, who made 7-of-9 from 3-point range and added 8 assists.
- BU took a 41-28 halftime lead and led by at least 5 points for the final 36 minutes of game time.
- Mark Vital contributed 10 rebounds and a highlight-reel block, while MaCio Teague added 13 points.

### DEFENSE STANDS TALL, OFFENSE SHINES LATE IN ROAD WIN AT NO. 15 TEXAS TECH

- Baylor held No. 15 Texas Tech to a season-low 18 first-half points, but the Bears trailed 45-44 with 7:14 left before
   oing on a 17-6 run over the next 4:23 to pull away late in a 68-60 win in Lubbock on Jan. 16.
- Adam Flagler posted 15 points off the bench, including the go-ahead jumper to spark the late 17-6 run.
- Davion Mitchell led the Bears with 17 points, while MaCio Teague added 14 points.
- Jared Butler scored his only 7 points over a 70-second stretch in the final 5 minutes, including a pair of 3-pointers.

### BEARS SHAKE OFF SLOW START TO RECORD ROAD WIN AT TCU

- Baylor faced a halftime deficit for the first time all season after Mike Miles hit a buzzer-beating 60-footer to give TCU
  a 28-27 lead at the break, but the Bears responded and led for the final 19:39 in a 67-49 win over TCU on Jan. 9.
- The Bears shot just 1-of-10 from 3-point range in the first half, but went 5-of-9 in the second half. Baylor's
  defense held TCU to 33% shooting in both halves and forced 22 turnovers.

### BU HOLDS SOONER OFFENSE IN CHECK FOR 10TH-STRAIGHT WIN

- Baylor jumped out to a 16-2 lead and Oklahoma never got closer than 5 points the rest of the way, as the Bears held the Sooners to a season-low scoring output in a 76-61 win on Jan. 6 in Waco.
- BU's bench out-scored OU's 40-9, led by 16 points from Matthew Mayer and 15 points from Adam Flagler.

### BEARS FIGHT FOR TOUGH ROAD WIN AT IOWA STATE

- Despite season-lows of 76 points and 10 assists, BU held on for a hard-fought 76-65 win at lowa State on Jan. 2.
- Baylor committed 17 turnovers, but forced 21 ISU turnovers. BU shot a season-wost 4-for-19 from distance.
- Jared Butler led BU with 21 points, 5 assists and 4 steals, while Mitchell and Teague added 13 points apiece.

### BU TOPS CENTURY MARK FOR THIRD TIME IN WIN OVER ALCORN

- Playing its second game in as many days, the Bears rolled to a 105-76 win over Alcorn State on Dec. 30.
- The Bears' three starting guards combined for 45 points (13-22 FGs, 13-13 FTs), 16 assists and only 4 turnovers, led by **Davion Mitchell**, who posted his second-career double-double with 10 points and 10 assists.
- Six Bears scored in double-figures, including career-highs of 10 points for **Jordan Turner** and **Zach Loveday**.

### BEARS ROAR BACK FROM BREAK IN WIN OVER CENTRAL ARKANSAS

- Baylor returned from its Christmas break with a 93-56 win over Central Arkansas on Dec. 29.
- The Bears posted 25 assists against only 10 turnovers, including a career-high 12 assists from Davion Mitchell.
- Jonathan Tchamwa Tchatchoua had his first double-double of the season with 13 points and 11 boards.

## BENCH TAKES CARE OF BUSINESS VS. UAPB

- Baylor's bench scored more points than the entire UAPB team in the Bears' 99-42 win on Dec. 21. The BU bench out-scored UAPB's bench 55-0, with a team-high 15 points from freshman LJ Cryer.
- BU committed only 5 turnovers, forced 23 turnovers and had 25 assists on 37 made field goals.

### NO RUST FOR BU OFFENSE IN BIG 12 OPENER AT K-STATE

- Despite going 9 days without a game and having only two days of practice before its Big 12 opener at Kansas State, BU rolled to a 100-69 victory on Dec. 19, becoming the first team to score 100 in Manhattan since 1992.
- Two Baylor guards posted double-doubles, with MaCio Teague's 23 points and 10 rebounds and Jared Butler's 14 points and career-high 13 assists. Davion Mitchell added a career-high 20 points.

### **BU FORCES 35 TURNOVERS IN DOMINANT WIN OVER SFA**

- Baylor forced a Ferrell Center-record 35 turnovers and rolled to an 83-52 win over SFA in its Dec. 9 home opener.
- The Bears snapped SFA's 18-game winning streak (which was the nation's 2nd-longest active streak) and handed SFA its largest margin-of-defeat in more than two years a 38-point loss at Miami on Nov. 13, 2018.

### BEARS NOTCH TOP-5 WIN OVER ILLINOIS IN JIMMY V CLASSIC

- Baylor recorded its first ranked win of the season by beating No. 5 Illinois 82-69 in the Jimmy V Classic on Dec. 2.
- Four BU guards all scored in double-figures and combined for 56 points, led by Adam Flagler's 18 off the bench.
- There were 10 lead changes in the game, and score was tied 43-43 with 13:16 left. BU used a 6-0 run to take the lead for good, and put the game away with a 9-0 run over 75 seconds to take a 65-61 lead with 7 minutes left.
- After being out-rebounded 25-18 in the first half, Baylor out-rebounded the Illini 20-10 after the break.

### TWO 30-POINT WINS IN VEGAS TO OPEN SEASON

- Baylor's season started three days later than expected, but the Bears came out strong scoring 112 points in a 30-point win over Louisiana-Lafayette and then taking down Washington 86-52 the following day.
- The Bears drained 15 treys and had 25 assists on their way to 112 points in the opener vs. Louisiana-Lafayette.
- BU out-rebounded Washington 50-19, with Mark Vital (15) recording as many rebounds as all Washington players combined (15 + 4 team rebounds). It was the second time Vital accomplished that feat (2018-19 at Arizona).

### POINT GUARDS THRIVE IN DREW'S SYSTEM

- Ten of Baylor's 11 starting point guards during the Scott Drew era have earned All-Big 12 recognition.
- Baylor's starting point guard has earned All-Big 12 recognition in 16 of 17 seasons since 2004-05.
- Jared Butler (2019, 2020, 2021), Davion Mitchell (2020, 2021), Makai Mason (2019), Manu Lecomte (2017, 2018), Lester Medford (2016), Kenny Chery (2014, 2015), Pierre Jackson (2012, 2013), Tweety Carter (2010), Curtis Jerrells (2007, 2008, 2009) and Aaron Bruce (2005, 2006, 2007) have earned All-Big 12 recognition.

### PLAYER DEVELOPMENT - FROM UNRANKED TO NBA DRAFT PICKS

- Baylor has had a nation-leading four players selected in the NBA Draft since 2010 who weren't ranked in the ESPN100 out of high school.
- The only other schools with three such players were Colorado, Marquette, Missouri, New Mexico and Connecticut.
- Baylor developed **Quincy Acy, Ekpe Udoh, Pierre Jackson** and **Taurean Prince** into NBA Draft picks after joining the program as unranked recruits.

### HISTORY OF DEVELOPMENT WITH REDSHIRTS

- Baylor has a track record of success when redshirting players. Ekpe Udoh, Johnathan Motley, Cory Jefferson,
   Brady Heslip, Jo Lual-Acuil Jr. and Manu Lecomte have all gone on to professional careers after redshirting.
- Mark Vital, Freddie Gillespie, MaCio Teague and Davion Mitchell have earned All-Big 12 honors after redshirting.
- Adam Flagler and Jonathan Tchamwa Tchatchoua redshirted last season while sitting out to satisfy NCAA transfer rules, while freshman Jordan Turner elected to redshirt last year. Dain Dainja is redshirting in 2020-21.

### **BAYLOR BASKETBALL ON THE RADIO**

- Baylor basketball is aired live via the Baylor Sports Network from Learfield IMG College on ESPN Central Texas and flagship station 1660AM ESPN Radio (KRZI) in Waco and worldwide on Sirius/XM Radio.
- Games are broadcast by the "Voice of the Bears" John Morris, who was named NSMA 2019 Texas co-Sportscaster of the Year on Jan. 13, 2020, and former Baylor basketball standout Pat Nunley.
- Morris is in his 37th year doing BU broadcasts (26th full-time), and Nunley is in his 40th season as analyst.
- All of Baylor's games can be heard live on the Internet at www.BaylorBears.com and via the TuneIn App.

### **OFFENSIVE REBOUNDING A BAYLOR STAPLE**

- Baylor has ranked top-10 nationally in offensive rebounding percentage in every season since 2013-14, including five times ranked in the nation's top-4. The Bears only cracked the top-20 once in Drew's first 10 years.
- Baylor's 7-year streak is the nation's best, and West Virginia (6 years) is the only other team with a 3+ year streak.
- Baylor currently ranks 4th nationally in offensive rebounding percentage, grabbing 37.5% of its missed field goals.
- Baylor finished ranked No. 8 nationally in 2019-20, No. 2 in 2018-19, No. 9 in 2017-18, No. 3 in 2016-17, No. 4 in 2015-16, No. 1 in 2014-15 and No. 3 in 2013-14. Prior to that top-10 streak, BU's best rank was No. 16 in 2011-12.

### **GRADUATING 91 PERCENT OF SENIORS**

- Since **Scott Drew** took over the Baylor Basketball program in 2003, 34 of 37 scholarship players who have played their fourth years of collegiate eligibility under Drew have graduated from Baylor.
- Players recruited by Drew to graduate at Baylor: Tim Bush, Patrick Fields, Aaron Bruce, Mamadou Diene, Delbert
   Simpson, Curtis Jerrells, Henry Dugat, Kevin Rogers, Tweety Carter, Josh Lomers, Ekpe Udoh, Fred Ellis, Quincy Acy,
   Anthony Jones, J'mison Morgan, A.J. Walton, Cory Jefferson, Brady Heslip, Gary Franklin, Kenny Chery, Royce O'Neale,
   Lester Medford, Rico Gathers, Taurean Prince, Al Freeman, Johnathan Motley, Ishmail Wainright, Manu Lecomte, Jo Lual-Acuil Jr., Nuni Omot, Jake Lindsey, King McClure, Freddie Gillespie and Devonte Bandoo.

### SECOND-MOST WINS AMONG BIG 12 TEAMS IN LAST DECADE

- Baylor's 239-99 record since 2011-12 trails only Kansas (284-71) among Big 12 teams (thru 3/16/21).
- West Virginia (210-128) is 3rd, Iowa State (197-135) is 4th, Oklahoma (195-127) is 5th, Kansas State (191-142) is 6th, Texas (189-142) is 7th, Oklahoma St. (183-143) is 8th, Texas Tech (176-148) is 9th and TCU (164-164) is 10th.

### GAME 25 - NCAA TOURNAMENT FIRST ROUND

## SINGLE-SEASON RECORDS WATCH

### 3-POINT FIFID GOAL PERCENTAGE

J	31 OIM I TIELD GOAL I EIIOEM AGE						
SEA	SON LEADERS	MINIMUM 75 A	TTEMPTS				
	PLAYER	SEASON	3FM	3FA	PCT		
1.	Mark Buchanan	1986-87	55	113	.487		
2.	Melvin Hunt	1990-91	45	96	.468		
3.	Brady Heslip	2013-14	118	254	.465		
4.	<b>Davion Mitchel</b>	2020-21	55	119	.462		
5.	Brady Heslip	2011-12	100	220	.455		
6.	Royce O'Neale	2014-15	49	112	.438		
7.	Nuni Omot	2017-18	52	120	.433		
8.	Jared Butler	2020-21	63	147	.429		
9.	Damond Mannon	1995-96	40	95	.421		
10.	LaceDarius Dunn	2009-10	116	277	.419		
11.	LaceDarius Dunn	2007-08	74	178	.416		
12.	Pierre Jackson	2011-12	69	169	.408		

### TEAM FIELD GOAL PERCENTAGE

1.	.511	[928-of-1,817]	1978-79
2.	.509	[903-of-1,774]	1987-88
3.	.493	[746-of-1,513]	2020-21
4.	.487	[993-of-2,040]	2009-10
5.	.483	[740-of-1,531]	1981-82
6.	.481	[756-of-1,573]	1990-91
7.	.476	[764-of-1,604]	1986-87
8.	.475	[903-of-1,900]	1976-77
9.	.474	[872-of-1,839]	1977-78
10.	.474	[731-of-1,542]	1979-80
11.	.473	[696-of-1,471]	1980-81

### **TEAM 3-POINT FIELD GOAL PERCENTAGE**

.418	[248-of-593]	2020-21
.386	[280-of-725]	2013-14
.385	[255-of-662]	2009-10
.385	[90-of-234]	1986-87
.384	[147-of-383]	1989-90
.383	[259-of-676]	2011-12
.381	[150-of-394]	1990-91
.378	[275-of-727]	2007-08
.377	[236-of-626]	2014-15
.372	[134-of-360]	2005-06
.367	[210-of-572]	2015-16
	.386 .385 .385 .384 .383 .381 .378 .377	.386 [280-of-725] .385 [255-of-662] .385 [90-of-234] .384 [147-of-383] .383 [259-of-676] .381 [150-of-394] .378 [275-of-727] .377 [236-of-626] .372 [134-of-360]

### **BIG 12 CONFERENCE 3FG% TEAM RECORDS**

DIG	12 001	II LIILINUL JI U /U I LAI	VI IILUUIIDU
1.	.426	Oklahoma State, 2005	240-of-564
2.	.4216	Oklahoma, 2016	382-of-906
3.	.4215	Texas A&M, 2007	215-of-510
4.	.4182	Baylor, 2021	248-of-593
5.	.4179	Kansas, 2002	224-of-536
6.	.4176	Kansas, 2016	304-of-728
7.	.4174	Iowa State, 2001	182-of-436
8.	.412	Texas Tech, 2007	208-of-505
9.	.406	Texas Tech, 1997	201-of-495
10.	.4043	Kansas, 2010	262-of-648
11.	.4040	Kansas, 2017	318-of-787
12.	.402	Oklahoma State, 2017	294-of-732
13.	.4014	Kansas, 2018	391-of-974
14.	.4005	Iowa State, 1997	149-of-372
15.	.4000	Iowa State, 2017	344-of-860

PAR	TICIPATION
CARE	ER STARTS
118	MaCio Teague (66 at UNC Asheville)
99	Mark Vital
75	Jared Butler
54	Davion Mitchell
36	Adam Flagler (36 at Presbyterian)
24	Flo Thamba
11	Jonathan Tchamwa Tchatchoua (11 at UNLV)

24	FIU I IIdiiiud
11	Jonathan Tchamwa Tchatchoua (11 at UNLV)
CARE	ER GAMES PLAYED (NCAA)
120	Mark Vital
119	MaCio Teague (67 at UNC Asheville)
88	Davion Mitchell (34 at Auburn)
88	Jared Butler
87	Matthew Mayer
76	Flo Thamba
58	Adam Flagler (36 at Presbyterian)
54	Jonathan Tchamwa Tchatchoua (31 at UNLV)
16	LJ Cryer
14	Jackson Moffatt
9	Zach Loveday
8	Mark Paterson, Jordan Turner

WINS (ONLY INCLUDES GAMES PLAYED)					
REER LEADERS AI	LL GAMES				
PLAYER	SEASONS	G	W		
A.J. Walton	2009-13	141	98		
Quincy Acy	2008-12	139	97		
Cory Jefferson	2009-14	130	95		
Rico Gathers	2012-16	141	93		
Anthony Jones	2008-12	129	91		
Ishmail Wainright	2013-17	131	90		
LaceDarius Dunn	2007-11	134	87		
Taurean Prince	2012-16	129	86		
Mark Vital	2017-	120	85		
Josh Lomers	2006-10	129	82		
King McClure	2015-19	129	82		
REER LEADERS BI	G 12 ONLY				
PLAYER	SEASONS	G	W		
Mark Vital	2017-	67	45		
A.J. Walton	2009-13	68	39		
<b>Matthew Mayer</b>	2018-	49	38		
Jared Butler	2018-	50	38		
Cory Jefferson	2009-13	64	37		
Rico Gathers	2012-16	70	37		
Ishmail Wainright	2013-17	66	37		
Quincy Acy	2008-12	66	35		
Taurean Prince	2012-16	62	35		
King McClure	2015-19	64	34		
LaceDarius Dunn	2007-11	64	32		
Terry Maston	2014-18	56	32		
i Giry iviastori	2017-10	30	32		
	REER LEADERS AND PLAYER A.J. Walton Quincy Acy Cory Jefferson Rico Gathers Anthony Jones Ishmail Wainright LaceDarius Dunn Taurean Prince Mark Vital Josh Lomers King McClure REER LEADERS BI PLAYER Mark Vital A.J. Walton Matthew Mayer Jared Butler Cory Jefferson Rico Gathers Ishmail Wainright Quincy Acy Taurean Prince King McClure LaceDarius Dunn	REER LEADERS         ALL GAMES           PLAYER         SEASONS           A.J. Walton         2009-13           Quincy Acy         2008-12           Cory Jefferson         2009-14           Rico Gathers         2012-16           Anthony Jones         2008-12           Ishmail Wainright         2013-17           LaceDarius Dunn         2007-11           Taurean Prince         2012-16           Mark Vital         2017-           Josh Lomers         2006-10           King McClure         2015-19           REER LEADERS         BIG 12 ONLY           PLAYER         SEASONS           Mark Vital         2017-           A.J. Walton         2009-13           Matthew Mayer         2018-           Jared Butler         2018-           Cory Jefferson         2009-13           Rico Gathers         2012-16           Ishmail Wainright         2013-17           Quincy Acy         2008-12           Taurean Prince         2012-16           King McClure         2015-19           LaceDarius Dunn         2007-11	REER LEADERS ALL GAMES PLAYER SEASONS G A.J. Walton 2009-13 141 Quincy Acy 2008-12 139 Cory Jefferson 2009-14 130 Rico Gathers 2012-16 141 Anthony Jones 2008-12 129 Ishmail Wainright 2013-17 131 LaceDarius Dunn 2007-11 134 Taurean Prince 2012-16 129 Mark Vital 2017- 120 Josh Lomers 2006-10 129 King McClure 2015-19 129 REER LEADERS BIG 12 ONLY PLAYER SEASONS G Mark Vital 2017- 67 A.J. Walton 2009-13 68 Matthew Mayer 2018- Jared Butler 2018- Cory Jefferson 2009-13 64 Rico Gathers 2012-16 70 Ishmail Wainright 2013-17 66 Quincy Acy 2008-12 66 Taurean Prince 2012-16 62 King McClure 2015-19 64 LaceDarius Dunn 2007-11 64		

	CORDS WA	TCH			
	NTS				
	EER LEADERS				
-	PLAYER	SEASONS	G	AVG	PTS
	LaceDarius Dunn	2007-11 1979-82	134 110	17.1 19.9	2,285
	Terry Teagle Micheal Williams	1985-88	115	16.1	2,189 1,854
	Curtis Jerrells	2005-09	119	15.3	1,820
	Brian Skinner	1994-98	103	16.5	1,702
3. E	Darryl Middleton	1985-88	109	15.4	1,677
7. <i>l</i>	Aundre Branch	1991-95	102	16.3	1,666
	Tweety Carter	2006-10	131	11.0	1,447
	Kevin Rogers	2005-09	118	11.6	1,371
	Darrell Hardy	1965-67	72	18.9	1,360
	Quincy Acy	2008-12	139	9.8	1,360
	Aaron Bruce Taurean Prince	2004-08 2012-16	106 129	12.5 10.2	1,330 1,321
	Doug Brandt	1993-97	109	11.6	1,263
	Jared Butler	2018-	88	14.1	1,239
	Pierre Jackson	2011-13	74	16.7	1,235
	Vinnie Johnson	1977-79	51	24.1	1,231
	Henry Dugat	2005-09	117	10.5	1,229
	Johnathan Motley	2014-17	102	12.0	1,229
0. [	David Wesley ,	1989-92	72	17.0	1,224
	Willie Sublett	1990-94	109	11.2	1,223
	Rico Gathers	2012-16	141	8.6	1,208
	Cory Jefferson	2009-14	130	8.9	1,159
	Brady Heslip	2011-14	112	10.2	1,140
. I	Larry Gatewood	1967-70	72	15.6	1,120
Δ Ν.	MES STARTED	)			
		L GAMES			
	PLAYER	SEASONS	GP	GS	
	Curtis Jerrells	2005-09	119	119	
	Doug Brandt	1994-97	109	108	
	Micheal Williams	1985-88	115	104	
. E	Brian Skinner	1995-96	103	102	
. ł	Kevin Rogers	2005-09	118	101	
. 1	Mark Vital	2017-	120	99	
	Aaron Bruce	2004-08	106	98	
	Jay Shakir	1980-83	110	96	
	Pat Nunley	1979-82	106	93	
	Robert McLemore	1985-88	110	92	
E	Brady Heslip	2011-14	112	92	
N	NES STARTED	)			
==		G 12 ONLY			
I	PLAYER	SEASONS	GP	GS	
. (	Curtis Jerrells	2005-09	64	64	
	Mark Vital	2017-	67	64	
	Aaron Bruce	2005-08	62	56	
	Tweety Carter	2006-10	64	49	
	Jared Butler	2018-	50	48	
	Kevin Rogers	2005-09	63	47	
	Brady Heslip	2011-14	54	47	
	Jamie Kendrick	1997-2000	64	46	
	Johnathan Motley	2014-17	54	42	
	Leon Morris	1997-99	48	39	
I	A.J. Walton	2009-13	68	39	
ΕB	OUNDS				
_	ER LEADERS				
	PLAYER	SEASONS	G	AVG	REB
. F	Rico Gathers	2012-16	141	8.0	1,134
E	Brian Skinner	1994-98	103	8.9	915
	Jerry Mallett	1955-57	69	12.7	877
	Kevin Rogers	2005-09	118	7.3	865
i. [	Darrell Hardy	1965-67	72	11.6	836
i. (	Quincy Acy	2008-12	139	6.0	828
	Terry Teagle	1979-82	110	7.3	805
	Mark Vital	2017-	120	6.5	774
). [	Darryl Middleton	1985-88	109	6.7	730
	Doug Brandt	1993-97	102	7.1	726
. (	Cory Jefferson	2009-14	130	5.6	722

	2020-21 BAYI Point Field Go			GAME I	VOTES
CA	REER LEADERS				
	PLAYER	SEASONS	PCT	3FA	3FM
1.	LaceDarius Dunn	2007-11	.394	985	388
2.	Brady Heslip	2011-13	.433	689	301
3.	Tweety Carter	2006-10	.384	713	274
4.	•	1991-95	.359	744	267
5.		1994-98	.351	618	217
٥.	Aaron Bruce	2004-08	.390	556	217
	Curtis Jerrells		.357	607	217
		2005-09			
8.		2018-	.385	520	200
9.		2016-18	.392	413	162
10.	Henry Dugat	2005-09	.367	431	158
	OINT FIELD GO				
CA		INIMUM 200 A			
	PLAYER	SEASON	3FM	3FA	PCT
1.	Brady Heslip	2011-13	301	689	.437
2.	Davion Mitchell	2019-	89	224	.397
3.	LaceDarius Dunn	2007-11	388	985	.394
4.	Manu Lecomte	2016-17	162	413	.3923
	R.T. Guinn	2001-04	103	263	.3916
6.		2019-20	91	233	.391
7.	- 1 -1 -	2001-03	105	269	.3903
8.		2004-08	217	556	.3902
9.	Jared Butler	2018-	200	520	.385
10.	Tweety Carter	2006-10	274	713	.38429
11.	Pierre Jackson	2011-13	157	414	.379
12.		1989-92	123	326	.377
	EE THROW PER			020	.077
_		INIMUM 100 M			
	PLAYER	SEASONS	FTM	FTA	PCT
1.	Manu Lecomte	2016-18	194	224	.866
2.	Kenny Chery	2013-15	163	190	.858
3.		2019-	144	170	.847
4.	•	2007-11	449	537	.836
5.		2007-11	104	125	.832
6.	,	2011-14	121	146	.829
7.		1989-92	365	441	.828
8.	Pat Nunley	1978-81	118	143	.825
9.	Steve Bartels	1966-69	216	262	.824
10.	Aaron Bruce	2004-07	178	218	.817
_	EALS				
υAl	REER LEADERS	05100	_		
	PLAYER	SEASONS	G	AVG	STL
1.	Micheal Williams	1985-88	115	2.45	282
2.	A.J. Walton	2009-13	141	1.59	224
3.	Curtis Jerrells	2005-09	119	1.34	159
4.	LaceDarius Dunn	2007-11	134	1.18	158
5.		2006-10	131	1.17	153
٥.	Terry Black	1999-01	60	2.55	153
7	Henry Dugat				
	- / - 0	2005-09	117	1.30	152
8.		1999-02	87	1.74	151
9.	,	1990-92	72	2.01	145
10.	Mark Vital	2017-	120	1.17	140
11.	Jared Butler	2018-	88	1.49	131
	EALS PER GAN				
CAI		INIMUM 75 ST		CTI	AVC
	PLAYER	SEASONS	G	STL	AVG
1.	- /	1999-01	60	153	2.55
2.		1985-88	115	282	2.45
3.	David Wesley	1990-92	72	145	2.01
4.	Julius Denton	1988-90	57	110	1.93
5.		1999-02	87	151	1.74
6.		2002-03	56	96	1.71
7.					
		2019-	54	91	1.69
8.		2011-12	74	122	1.65
9.	A.J. Walton	2009-13	141	224	1.59
10.	Lester Medford	2014-16	68	105	1.54
10.	Lester Medford Jared Butler	2014-16 <b>2018</b> -	68 <b>88</b>	105 <b>131</b>	1.54 <b>1.49</b>
10. <b>11.</b>					



12 — JARED BUTLER G • 6-3 • 195 • JR. • 2L RESERVE, LA. (RIVERSIDE ACADEMY)

### SEASON HIGHS

**Points:** — 30 vs. Kansas (1/18/21) **FG:** — 11 at TCU (1/9/21)

FGA: — 21 at West Virginia (3/2/21) 3FG: — 7 vs. Kansas (1/18/21) 3FGA: — 11 at West Virginia (3/2/21)

FT: - 6 vs. Texas Tech (3/7/21) FTA: - 8 vs. Iowa State (2/23/21)

**Rebounds:** — 8 at TCU (1/9/21) **Assists:** — 13 at Kansas State (12/19/20)

 $\begin{aligned} & \textbf{Turnovers:} - 7, \text{ three times} \\ & \textbf{Blocks:} - 1, 10 \text{ times} \\ & \textbf{Steals:} - 5 \text{ at TCU } (1/9/21) \end{aligned}$ 

Minutes Played: - 39 at TCU (1/9/21); at West Virginia (3/2/21)

## CAREER HIGHS

**Points:** — 31 at Kansas (3/9/19)

**FG:** — 11 at TCU (1/9/21) **FGA:** — 21, three times

 $\mathbf{3FG:} - \mathbf{8}$  vs. Central Arkansas (11/5/19)

3FGA: - 13 at Oklahoma (2/18/20)

FT: - 8 at Kansas (3/9/19); at West Virginia (3/7/20)

FTA: — 10 at Kansas (3/9/19); at West Virginia (3/7/20)

**Rebounds:** — 9 at TCU (2/29/20)

**Assists:** — 13 at Kansas State (12/19/20)

**Turnovers:** — 7, three times

Blocks: -1, 17 times

 $\begin{array}{l} \textbf{Steals:} - 5 \text{ vs. Ohio } (11/21/19); \text{ at TCU } (1/9/21) \\ \textbf{Minutes Played:} - 40 \text{ vs. Texas Tech } (3/2/20) \\ \end{array}$ 

### MISCELLANEOUS 20-21 CAREER **BU RECORD** Double-Figure Points: 21 64 51-13 Double-Figure Assists: 1 1 1-0 Double-Doubles: 1-0 1 20+ Points: 8 18 16-2 30 + Points: 3 2-1 5+ Assists: 28 26-2 13 Led team in Points: 30 23-7 Led team in Rehounds: 3 3 3.0 Led team in Assists: 27 22-5 8 Led team in Blocks: 8 8-0 Led team in Bench Points: 5-1


### BUTLER NOTEBOOK

- 2021 All-America First Team honoree, AP Big 12 Player of the Year, Big 12 All-Defensive Team selection
- Second player in program history to earn All-America First-Team honors (Hubert Kirkpatrick, 1938 Helms Foundation First Team)
- Two-time All-American (2020-3rd, 2021-1st), Baylor's first since Micheal Williams in 1987 & 1988
- Third player in program history named conference POY, first in Big 12 (Terry Teagle 1980 SWC, David Wesley 1992 SWC)
- Over last 2 seasons, has 9 Big 12 road games with 20+ points vs. 8 different teams at KU, KSU, OU, WVU (2), ISU, TCU, OSU, UT
- Played in all 88 games during BU career, including starts in last 74 games (entered starting lineup for final 20 games freshman year)
- USBWA National Player of the Week on Jan. 26 after averaging 26.0 ppg and 7.0 apg, shooting 13-16 on 3FGs in wins vs. KU and at OSU
- Had team-highs of 25 points and 6 assists to lead Bears to OT win at No. 6 WVU (3/2/21), clinching first conference title since 1950
- Posted 3rd career 30-point game by recording 30 points and shooting 7-of-9 on 3FGs in win over No. 9 Kansas (1/18/21)
- Joined Kevin Durant as only players with two 30-point games vs. Kansas; 31 at KU as freshman in 2019, 30 vs. KU in 2021
- Double-double (14 points/13 assists) at K-State (12/19/20) most assts by any player in a B12 Conf game since Trae Young in 2018
- Named 2019 Myrtle Beach Invitational MVP after scoring 10 points in final 6 minutes of championship game vs. Villanova
- Led team in scoring in 24 of 54 games since start of 2019-20 sophomore season (30 of 88 career games)
- 18 career games with 20+ pts 22 vs. PVAMU, 31 at Kansas, 31 vs. UCA, 22 vs. Villanova, 20 vs. UMES, 22 at KU, 20 at K-State, 21 vs. WVU, 22 at OU, 21 at WVU, 20 vs. UW, 21 at lowa St., 28 at TCU, 30 vs. Kansas, 22 at OSU, 21 at UT, 25 at WVU, 22 vs. OSU
- Exploded for career-high 31 points (including 23 in 2nd half), 6 rebounds and 3 assists in 36 minutes at No. 13 Kansas (3/9/19)
- Posted 15 points (5 in OT) in win vs. Texas (2/27); hit team's last 2 regulation FGs, game-tying FG with 28 secs left to force OT
- Originally enrolled at Alabama in summer 2018, but transferred to Baylor in August and received immediate eligibility
- From same hometown as former Baylor stars Tweety Carter and Rico Gathers

2020-21 GAME-	RV.G	MI:											
OPPONENT	DATE	GS	MIN	FG	3FG	FT	OR-DR-TR	PF	Α	T	В	S	PTS
vs. Louisiana-Lafayette	11/28	*	28	7-13	3-5	0-0	0-3-3	2	4	2	1	3	17
vs. Washington	11/29	*	26	8-12	4-7	0-0	0-3-3	3	5	3	1	2	20
vs. #5 Illinois	12/2	*	30	6-18	0-4	0-1	2-3-5	1	3	3	1	3	12
SFA	12/9	*	24	3-7	2-3	4-4	0-2-2	0	7	3	0	1	12
at Kansas State	12/19	*	30	4-8	2-6	4-6	0-5-5	1	13	1	1	1	14
Arkansas Pine-Bluff	12/21	*	23	6-14	1-3	1-2	0-4-4	0	7	1	0	2	14
Central Arkansas	12/29	*	22	6-11	3-5	2-2	1-2-3	0	5	2	0	1	17
Alcorn State	12/30	*	21	6-8	3-4	2-2	0-0-0	2	3	1	0	1	17
at Iowa State	1/2	*	35	7-15	3-9	4-5	0-1-1	2	5	7	1	4	21
Oklahoma	1/6	*	29	2-10	0-4	4-4	0-4-4	1	3	2	1	3	8
at TCU	1/9	*	39	11-17	4-8	2-4	2-6-8	3	4	2	0	5	28
at #15 Texas Tech	1/16	*	31	2-11	2-7	1-4	0-5-5	5	3	7	1	4	7
#9 Kansas	1/18	*	34	10-14	7-9	3-3	0-1-1	3	8	4	0	1	30
at Oklahoma State	1/23	*	35	8-13	6-7	0-0	0-1-1	2	6	2	0	1	22
Kansas State	1/27	*	25	5-9	1-4	2-2	2-5-7	1	5	3	0	3	13
Auburn	1/30	*	34	6-18	1-8	3-4	1-2-3	2	5	2	1	2	16
at #6 Texas	2/2	*	29	8-15	3-8	2-2	0-1-1	3	3	2	0	4	21
Iowa State	2/23	*	31	5-10	3-5	5-8	0-3-3	4	2	3	0	3	18
at #17 Kansas	2/27	*	29	2-9	1-7	0-0	0-2-2	5	2	1	0	0	5
at #6 West Virginia	3/2	*	39	10-21	5-11	0-1	1-2-3	5	6	2	1	0	25
#17 Oklahoma State	3/4	*	32	8-14	4-7	2-2	1-2-3	2	5	5	0	3	22
#18 Texas Tech	3/7	*	29	5-7	2-4	6-6	0-4-4	3	5	4	0	0	18
vs. Kansas State	3/11	*	30	6-12	2-5	4-4	0-4-4	4	4	7	1	2	18
vs. #12 Oklahoma State	3/12	*	30	6-15	1-7	3-3	0-3-3	4	1	4	0	0	16

<b>BUTLER'S</b>	CAREE	R STATS															
YEAR	GP-GS	MIN-AVG	FG-A	PCT	3FG-A	PCT	FT-A	PCT	OFF-DEF-TOT	AVG	PF-D	Α	TO	В	S	TP	AVG
2018-19 (FR.)	34-21	910-26.8	117-296	.395	60-171	.351	54-68	.794	22-84-106	3.1	77-2	93	67	3	33	348	10.2
2019-20 (SO.)	30-30	912-30.4	167-397	.421	77-202	.381	69-89	.775	15-82-97	3.2	74-2	94	73	4	49	480	16.0
2020-21 (JR.)	24-24	717-29.9	147-301	.488	63-147	.429	54-69	.783	10-68-78	3.3	58-3	114	73	10	49	411	17.1
CAREER	88-75	2539-28.9	431-994	.434	200-520	.385	177-226	.783	47-234-281	3.2	209-7	301	213	17	131	1239	14.1

### GAME 25 - NCAA TOURNAMENT FIRST ROUND



4 — LJ CRYER G • 6-1 • 185 • FR. • HS KATY, TEXAS (MORTON RANCH HS)

## SEASON/CAREER HIGHS

$$\label{eq:points:-17} \begin{split} \textbf{Points:} &- 17 \text{ vs. Louisiana-Lafayette } (11/28/20) \\ \textbf{FG:} &- 6 \text{ vs. Louisiana-Lafayette } (11/28/20) \\ \textbf{FGA:} &- 9 \text{ vs. Louisiana-Lafayette } (11/28/20) \\ \textbf{3FG:} &- 5 \text{ vs. Louisiana-Lafayette } (11/28/20) \\ \textbf{3FGA:} &- 7 \text{ vs. Louisiana-Lafayette } (11/28/20) \\ \textbf{FT:} &- 3 \text{ vs. SFA } (12/9/20); \text{ vs. UAPB } (12/21/20) \end{split}$$

**FTA:** -4, three times **Rebounds:** -2, three times

**Assists:** -3 vs. SFA (12/9/20); at Kansas State (12/19/20)

Turnovers: - 4 vs. Alcorn State (12/30/20)

Blocks: -

Steals: — 2 vs. Louisiana-Lafayette (11/28/20); vs. UAPB (12/21/20)

Minutes Played: - 25 vs. UAPB (12/21/20)

MISCELLANEOUS		
	20-21	BU RECOR
Double-Figure Points:	2	2-0
5+ Assists:	_	_
Led team in Points:	1	1-0
Led team in Rebounds:	_	_
Led team in Assists:	_	_
Led team in Bench Points:	2	2-0

## CRYER NOTEBOOK

- True freshman guard from Katy, Texas, just 170 miles southeast of Waco
- Made collegiate debut with 17 points in 15 minutes off bench vs. Louisiana (11/28), making 5-of-7 treys and adding 2 steals
- Led team with 15 points in season-high 25 minutes off bench vs. Arkansas-Pine Bluff (12/21)
- Scored 3,488 points at Morton Ranch High School, 5th-most all-time in Texas public schools
- Averaged 34.2 points, 5.3 assists and 2.4 steals as high school senior, earning Class 6A All-State recognition
- Ranked No. 12 PG by ESPN and No. 51 overall by Rivals in 2020 high school class rankings
- Made 145 treys (4.3/game) and scored 1,164 points during pandemic-shortened high school senior season
- Both parents played sports at Grambling, father Lionel Sr. (football) and mother Tamica (volleyball)

2020-21 GAME	·BY-G/	AME											
OPPONENT	DATE	GS	MIN	FG	3FG	FT	OR-DR-TR	PF	Α	T	В	S	PTS
vs. Louisiana-Lafayette	11/28		15	6-9	5-7	0-0	0-2-2	0	1	0	0	2	17
vs. Washington	11/29		10	0-0	0-0	0-0	0-0-0	1	0	0	0	0	0
vs. #5 Illinois	12/2			DNP									
SFA	12/9		18	1-3	1-3	3-4	1-1-2	2	3	1	0	1	6
at Kansas State	12/19		19	3-5	2-4	0-0	0-1-1	0	3	1	0	1	8
Arkansas Pine-Bluff	12/21		25	4-7	4-6	3-4	0-0-0	2	2	0	0	2	15
Central Arkansas	12/29		22	3-8	1-5	0-0	0-0-0	0	2	1	0	1	7
Alcorn State	12/30		18	0-6	0-5	2-4	1-0-1	1	2	4	0	1	2
at Iowa State	1/2			DNP									
Oklahoma	1/6		9	1-1	1-1	0-0	0-2-2	0	0	0	0	0	3
at TCU	1/9		5	0-0	0-0	0-0	0-0-0	0	0	0	0	0	0
at #15 Texas Tech	1/16		2	0-0	0-0	0-0	0-0-0	0	0	0	0	0	0
#9 Kansas	1/18			DNP									
at Oklahoma State	1/23		7	1-4	1-4	0-0	0-0-0	0	0	0	0	0	3
Kansas State	1/27		17	1-3	1-2	0-0	0-1-1	0	2	1	0	1	3
Auburn	1/30		6	0-0	0-0	0-0	0-0-0	0	0	0	0	0	0
at #6 Texas	2/2			DNP									
Iowa State	2/23		10	1-3	0-2	0-0	0-0-0	0	0	1	0	0	2
at #17 Kansas	2/27		6	0-0	0-0	0-0	0-0-0	1	0	0	0	1	0
at #6 West Virginia	3/2			DNP									
#17 Oklahoma State	3/4			DNP									
#18 Texas Tech	3/7		2	0-1	0-0	0-0	0-0-0	0	0	0	0	0	0
vs. Kansas State	3/11			DNP									
vs. #12 Oklahoma State	3/12			DNP									

CRYER'S	CAREER	STATS															
YEAR	GP-GS	MIN-AVG	FG-A	PCT	3FG-A	PCT	FT-A	PCT	OFF-DEF-TOT	AVG	PF-D	Α	TO	В	S	TP	AVG
2020-21 (FR.)	16-0	189-11.8	21-50	.420	16-39	.410	8-12	.667	2-7-9	0.6	7-0	15	9	0	10	66	4.1
CAREER	16-0	189-11.8	21-50	.420	16-39	.410	8-12	.667	2-7-9	0.6	7-0	15	9	0	10	66	4.1



### 10 — ADAM FLAGLER

G • 6-3 • 180 • SO. • SO DULUTH, GA. (PRESBYTERIAN)

### SEASON HIGHS

Points: - 22 vs. Iowa State (2/23/21)

**FG**: — 8 vs. Auburn (1/30/21)

FGA: - 15 vs. lowa State (2/23/21)

3FG: - 5 vs. Washington (11/29/20)

3FGA: - 10 vs. Iowa State (2/23/21)

**FT:** -4, three times **FTA:** -4, five times

**Rebounds:** - 8 vs. Auburn (1/30/21)

Assists: - 7 vs. Louisiana-Lafayette (11/28/20)

Turnovers: - 3 vs. SFA (12/9/20); vs. Oklahoma (1/6/21)

Blocks: -

Steals: - 3 vs. SFA (12/9/20); at Oklahoma State (1/23/21)

Minutes Played: - 29 vs. Illinois (12/2/20)

## CAREER HIGHS

**Points:** — 29 at UCLA (11/19/18)

**FG**: — 11 vs. Winthrop (1/26/19)

FGA: — 19, twice; at UCLA (11/19/18) and at Winthrop (1/26/19)

**3FG:** - 7 at UCLA (11/19/18) **3FGA:** - 14 at UCLA (11/19/18)

FT: - 10 vs. VMI (12/12/18)
FTA: - 10, twice; vs. VMI (12/12/18) and at Robert Morris (3/24/19)

Rebounds: - 10 at UNC Asheville (2/23/19)

Assists: - 7 vs. Campbell (2/16/19); vs. Louisiana-Lafayette (11/28/20) Turnovers: - 4, twice; at Radford (1/12/19) and at Marshall (3/26/19)

Blocks: -1, nine times

**Steals:** - 3, three times

NCAA CAREER 58-36

Minutes Played: - 40 vs. Gardner-Webb (2/9/19)

MISCELLANEOUS		
	20-21	BU RECORD
Double-Figure Points:	10	10-0
20+ Points:	1	1-0
5+ Assists:	1	1-0
Led team in Points:	4	4-0
Led team in Rebounds:	_	_
Led team in Assists:	1	1-0
Led team in Bench Points:	9	8-1

1602-27.6

263-598

.440

142-368

.386

### FLAGLER NOTEBOOK

- Third-year sophomore, sat out and redshirted 2019-20 season after playing freshman year at Presbyterian College
- Has 6 games this season with 15+ points off the bench and has scored 10+ off bench in 10 of 22 games played
- Recorded season-high 22 points in 28 minutes off bench vs. lowa State (2/23/21) 11th career 20-point game (1st at BU)
- Posted season and game-high 19 points and added season-high 8 rebounds in 24 minutes off bench vs. Auburn (1/30/21)
- Hit go-ahead bucket to gives Bears lead for good with 7:04 left as part of 15 point effort in win at No. 15 Texas Tech (1/16/21)
- Provided spark off bench with 15 points on 6-of-8 shooting in 21 minutes of win vs. Oklahoma (1/6/21)
- Posted game-high 18 points in Bears' win over No. 5 Illinois (12/2/20), including 11 points in 2nd half
- Had nation's 4th-longest active streak having made a 3-pointer in 42 straight games before streak was snapped at ISU (1/2/21)
- Has scored in double-figures in 43 of 58 collegiate games (32 of 36 at Presbyterian); has 11 career 20-point games
- Has made multiple 3-pointers in 43 of 58 career games (11 of 22 this season)
- 27 career games with 3+ 3FGs, 11 gms with 4+ 3 FGs, 6 gms with 5+ 3FGs, 4 gms with 6+ 3FGs, 1 gm with 7+ 3FGs
- Earned 2019 Big South Freshman of the Year honors and was 5-time Big South Freshman of the Week
- Led Presbyterian in scoring as freshman wiht 15.9 points per game, started all 36 games and scored 10+ pts in 32 of 36 games
- Posted career-high 29 points at UCLA (11/19/18), including 24 points and 6 treys in 2nd half
- Scored 20+ points 10 times as freshman, including games at Dayton, at UCLA and at Marquette
- Brother, Duvaughn, played football at Gardner-Webb (2004-07) and finished with 188 receptions, 2,552 yards and 31 TDs
- Aspires to become a pediatrician

2020-21 GAME	-BY-G/	AME											
OPPONENT	DATE	GS	MIN	FG	3FG	FT	OR-DR-TR	PF	Α	T	В	S	PTS
vs. Louisiana-Lafayette	11/28		28	5-9	2-5	0-0	1-2-3	2	7	0	0	0	12
vs. Washington	11/29		24	6-11	5-9	0-0	2-1-3	1	1	1	0	0	17
vs. #5 Illinois	12/2		29	6-11	2-6	4-4	1-2-3	3	3	0	0	0	18
SFA	12/9		23	4-7	3-5	3-4	0-2-2	1	1	3	0	3	14
at Kansas State	12/19			DNP									
Arkansas Pine-Bluff	12/21			DNP									
Central Arkansas	12/29		16	4-7	2-5	0-0	0-0-0	2	3	1	0	2	10
Alcorn State	12/30		22	2-6	1-2	0-0	2-1-3	1	0	1	0	1	5
at Iowa State	1/2		26	0-3	0-3	0-0	0-0-0	1	1	1	0	0	0
Oklahoma	1/6		22	6-8	3-5	0-0	0-0-0	3	0	3	0	0	15
at TCU	1/9		11	0-3	0-1	0-1	0-1-1	1	1	0	0	1	0
at #15 Texas Tech	1/16		27	5-8	3-6	2-4	0-3-3	3	1	1	0	0	15
#9 Kansas	1/18		25	2-6	0-4	1-1	1-0-1	0	1	1	0	1	5
at Oklahoma State	1/23		25	3-8	2-3	2-2	0-3-3	3	2	0	0	3	10
Kansas State	1/27		14	2-5	1-2	0-0	0-1-1	1	1	1	0	1	5
Auburn	1/30		24	8-12	3-5	0-0	4-4-8	2	0	0	0	0	19
at #6 Texas	2/2		28	3-5	2-4	0-0	0-1-1	1	3	1	0	1	8
Iowa State	2/23		28	7-15	4-10	4-4	1-1-2	0	0	0	0	1	22
at #17 Kansas	2/27		28	1-8	1-5	0-0	0-2-2	1	1	0	0	0	3
at #6 West Virginia	3/2		20	1-4	0-1	4-4	3-0-3	0	1	1	0	0	6
#17 Oklahoma State	3/4		15	1-3	0-0	1-2	3-3-6	3	1	0	0	1	3
#18 Texas Tech	3/7		23	0-4	0-2	0-0	1-2-3	2	1	1	0	0	0
vs. Kansas State	3/11		21	0-0	0-0	0-0	0-1-1	0	1	0	0	0	0
vs. #12 Oklahoma State	3/12		20	1-8	0-5	2-2	0-3-3	2	2	1	0	0	4

FLAGLER'	S PRESE	BYTERIAN S	TATS														
YEAR	GP-GS	MIN-AVG	FG-A	PCT	3FG-A	PCT	FT-A	PCT	OFF-DEF-TOT	AVG	PF-D	Α	T0	В	S	TP	AVG
2018-19 (FR.)	36-36	1105-30.7	196-447	.438	108-280	.386	71-85	.835	27-95-122	3.4	61-0	45	42	9	28	571	15.9
FLAGLER'	S BAYLO	OR STATS															
YEAR	GP-GS	MIN-AVG	FG-A	PCT	3FG-A	PCT	FT-A	PCT	OFF-DEF-TOT	AVG	PF-D	Α	TO	В	S	TP	AVG
2020 21 (00 )	22.0	400 22 0	C7 1E1	444	24.00	200	22.20	021	10 00 E0	2.4	22.0	22	17	0	15	101	0 -

@BAYLORMBB 13

.832

46-128-174

3.0

94-0

77 59


9 43

13.1

762

94-113

### **GAME 25 - NCAA TOURNAMENT FIRST ROUND**



32 - ZACH LOVEDAY F • 7-0 • 215 • FR. • HS **GALLIPOLIS, OHIO (HUNTINGTON PREP)** 

## SEASON/CAREER HIGHS

**Points:** -10 vs. Alcorn State (12/30/20)

FG: - 4 vs. UAPB (12/21/20); vs. Alcorn State (12/30/20)

**FGA:** — 5 vs. UAPB (12/21/20)

3FG: - 1 vs. Kansas State (1/27/21)

3FGA: - 1 vs. Central Arkansas (12/29/20); vs. Kansas State (1/27/21)

FT: - 2 vs. Alcorn State (12/30/20)

FTA: -2 vs. Alcorn State (12/30/20); vs. Kansas State (1/27/21)

**Rebounds:** - 4 vs. UAPB (12/21/20) Assists: - 1 vs. Kansas State (1/27/21)

Turnovers: - 1 vs. Alcorn State (12/30/20) Blocks: - 2 vs. Alcorn State (12/30/20)

Steals: - 1 vs. Louisiana-Lafayette ( 11/28/20)Minutes Played: - 16 vs. UAPB (12/21/20)

MISCELLANEOUS		
	20-21	BU RECOR
Double-Figure Points:	1	1-0
2+ Blocks:	1	1-0
Led team in Points:	_	_
Led team in Rebounds:	_	_
Led team in Blocks:	2	2-0
Led team in Bench Points:	_	_

## **LOVEDAY NOTEBOOK**

- True freshman 7-footer from Ohio, played final two high school seasons at national power Huntington Prep
- Scored in double-figures for first time with 10 points (4-4 FGs) and added 2 blocks in 10 minutes vs. Alcorn State (12/30)
- Made career-first 3-pointer and added assist as part of 6-point effort in 5 minutes off bench vs. K-State (1/27)
- Posted 8 points and 4 rebounds and 16 minutes off bench vs. UAPB (12/21)
- Ranked No. 51 overall and No. 12 among centers in 2020 signing class by Rivals
- One of five players from 2019-20 Huntington Prep squad to sign with Division I programs
- Father, Billy Loveday, played basketball at Hanover College

2020-21 GAME-	BY-G/	ME											
OPPONENT	DATE	GS	MIN	FG	3FG	FT	OR-DR-TR	PF	Α	T	В	S	PTS
vs. Louisiana-Lafayette	11/28		4	1-1	0-0	0-0	0-0-0	0	0	0	0	1	2
vs. Washington	11/29		2	0-0	0-0	0-0	0-1-1	0	0	0	0	0	0
vs. #5 Illinois	12/2			DNP									
SFA	12/9		3	0-0	0-0	0-0	0-1-1	1	0	0	0	0	0
at Kansas State	12/19		3	1-1	0-0	0-0	0-2-2	2	0	0	0	0	2
Arkansas Pine-Bluff	12/21		16	4-5	0-0	0-0	1-3-4	0	0	0	0	0	8
Central Arkansas	12/29		8	0-3	0-1	0-0	0-2-2	0	0	0	0	0	0
Alcorn State	12/30		10	4-4	0-0	2-2	0-1-1	4	0	1	2	0	10
at Iowa State	1/2			DNP									
Oklahoma	1/6			DNP									
at TCU	1/9			DNP									
at #15 Texas Tech	1/16			DNP									
#9 Kansas	1/18			DNP									
at Oklahoma State	1/23			DNP									
Kansas State	1/27		5	2-3	1-1	1-2	2-0-2	1	1	0	0	0	6
Auburn	1/30			DNP									
at #6 Texas	2/2			DNP									
Iowa State	2/23			DNP									
at #17 Kansas	2/27			DNP									
at #6 West Virginia	3/2			DNP									
#17 Oklahoma State	3/4			DNP									
#18 Texas Tech	3/7		1	0-0	0-0	0-0	1-0-1	0	0	0	1	0	0
vs. Kansas State	3/11			DNP									
vs. #12 Oklahoma State	3/12			DNP									

LOVEDAY	'S CAREI	ER STATS															
YEAR	GP-GS	MIN-AVG	FG-A	PCT	3FG-A	PCT	FT-A	PCT	OFF-DEF-TOT	AVG	PF-D	Α	TO	В	S	TP	AVG
2020-21 (FR.)	9-0	54-6.0	12-17	.706	1-2	.500	3-4	.750	4-10-14	1.6	8-0	1	1	3	1	28	3.1
CAREER	9-0	54-6.0	12-17	.706	1-2	.500	3-4	.750	4-10-14	1.6	8-0	1	1	3	1	28	3.1



## 24 — MATTHEW MAYER

G/F • 6-9 • 225 • JR. • 2L **AUSTIN, TEXAS (WESTLAKE HS)** 

### SEASON HIGHS

Points: - 19 vs. Oklahoma State (3/4/21)

FG: - 7 at West Virginia (3/2/21); vs. Oklahoma State (3/4/21)

FGA: - 13 vs. Oklahoma State (3/4/21)

3FG: - 3 vs. Auburn (1/30/21); at West Virginia (3/2/21)

**3FGA**: - 6 vs. Auburn (1/30/21)

FT: - 4 vs. Oklahoma State (3/4/21)

FTA: -7 vs. Oklahoma State (3/4/21)

**Rebounds:** -7, three times Assists: -3, three times

Turnovers: - 3, three times

Blocks: - 2 vs. Illinois (12/2/20); vs. SFA (12/9/20)

Steals: - 4 vs. Central Arkansas (12/29/20); at West Virginia (3/2/21)

Minutes Played: - 27 at West Virginia (3/2/21)

### CAREER HIGHS

Points: - 19 vs. Kansas State (2/25/20); vs. Oklahoma State (3/4/21)

FG: - 7, three times

FGA: - 13 vs. Oklahoma State (3/4/21)

**3FG**: -3, three times

3FGA: - 6 vs. Nicholls (11/16/18); vs. Auburn (1/30/21)

FT: - 5. four times

FTA: - 8 at Texas Tech (2/16/19)

Rebounds: - 8 vs. West Virginia (2/15/20)

Assists: - 4 vs. Texas State (11/15/19)

Turnovers: - 5 vs. Ole Miss (11/23/18)

**Blocks:** -2, three times

Steals: - 4. three times

Minutes Played: - 30 vs. Ole Miss (11/23/18)

### MISCELLANEOUS 20-21 CAREER BU RECORD Double-Figure Points: 9 19 15-4 Led team in Points: 2 2-0 Led team in Rebounds: 2 4 3-1 Led team in Blocks: 5 8 7-1 Led team in Assists: 1-0 Led team in Bench Points: 24 16-8


### MAYER NOTEBOOK

- Junior wing with length, range and quick release, provides instant offense off bench
- Appeared off bench all but one of teams' 88 games during BU career, including 19 games with 10+ points
- Double-figure scoring off bench in 9 of 24 games this season after doing so in 10 of previous 63 games previous 2 years
- Season-highs of 19 points and 7 rebounds in only 21 minutes off bench vs. No. 17 Oklahoma State (3/4/21)
- Then-season-high 18 points in 27 minutes off bench to lead BU to OT win at No. 6 WVU (3/2/21), clinching Big 12 title
- Posted 13 points in 15 minutes off bench vs. Auburn (1/30/21), including 10 points as part of 20-7 second-half run
- Scored then-season-high 16 points, had 6 rebounds and 3 assists in 21 minutes off bench vs. Oklahoma (1/6/21) Posted 14 points and added 5 rebounds in 16 mintues off bench vs. Alcorn State (12/30)
- Recorded career-high 19 points on only 6-of-7 shooting in season-high 20 minutes off bench vs. Kansas State (2/25/20)
- Scored 10 first-half points off bench vs. Villanova (11/24) and vs. Kansas (2/22) last season
- Scored 17 points on just 5-of-9 shooting in 14 minutes off bench as freshman at TCU (1/5/19)
- Posted game-high 18 points in just 18 minutes off bench vs. Nicholls State (11/16/18)
- Four-star recruit from Austin's Westlake High School, ranked among top-100 recruits nationally in 2018 class
- Helped Westlake to 36-4 record as senior in 2017-18, playing alongside UTEP's Keonte Kennedy and Texas' Brock Cunningham
- · Committed to Baylor in June 2017, more than a year prior to enrolling at BU

2020-21 GAME	-BY-G	AME											
OPPONENT	DATE	GS	MIN	FG	3FG	FT	OR-DR-TR	PF	Α	T	В	S	PTS
vs. Louisiana-Lafayette	11/28		13	4-10	0-1	0-0	2-1-3	0	1	1	0	0	8
vs. Washington	11/29		11	2-4	1-2	1-2	2-2-4	1	2	1	0	0	6
vs. #5 Illinois	12/2		14	3-6	1-1	0-2	1-6-7	0	0	0	2	1	7
SFA	12/9		16	3-6	2-3	2-2	0-0-0	3	1	2	2	2	10
at Kansas State	12/19		16	3-8	0-3	2-2	1-4-5	2	1	1	0	0	8
Arkansas Pine-Bluff	12/21		19	5-9	1-3	1-2	1-2-3	1	3	1	0	1	12
Central Arkansas	12/29		14	4-6	2-3	3-4	0-1-1	2	0	0	1	4	13
Alcorn State	12/30		16	5-7	2-3	2-2	3-2-5	1	1	0	0	1	14
at Iowa State	1/2		14	2-3	0-0	2-4	0-4-4	0	0	1	0	2	6
Oklahoma	1/6		21	6-10	2-4	2-2	1-5-6	2	3	1	0	1	16
at TCU	1/9		15	1-1	0-0	0-0	0-2-2	2	3	1	1	0	2
at #15 Texas Tech	1/16		12	1-4	1-3	1-2	1-2-3	0	0	0	0	0	4
#9 Kansas	1/18		11	0-2	0-0	0-0	1-2-3	1	0	1	0	1	0
at Oklahoma State	1/23		10	2-8	0-3	1-2	2-5-7	2	0	3	0	2	5
Kansas State	1/27		15	4-7	2-3	0-1	1-2-3	4	2	1	0	2	10
Auburn	1/30		15	5-9	3-6	0-2	2-4-6	2	2	2	0	1	13
at #6 Texas	2/2		16	3-3	1-1	0-0	0-3-3	2	0	3	0	3	7
Iowa State	2/23		15	1-2	0-0	0-0	1-2-3	0	1	2	0	0	2
at #17 Kansas	2/27		5	0-1	0-1	0-2	0-1-1	3	0	0	0	0	0
at #6 West Virginia	3/2		27	7-12	3-5	1-1	2-3-5	2	0	2	0	4	18
#17 Oklahoma State	3/4		21	7-13	1-4	4-7	2-5-7	0	1	1	0	0	19
#18 Texas Tech	3/7		14	1-5	0-2	1-2	0-1-1	4	1	3	0	0	3
vs. Kansas State	3/11		15	1-3	1-2	0-0	0-3-3	0	0	1	1	0	3
vs. #12 Oklahoma State	3/12		12	2-6	1-4	0-0	0-0-0	1	2	1	0	2	5

MAYER'S	CAREER	STATS															
YEAR	GP-GS	MIN-AVG	FG-A	PCT	3FG-A	PCT	FT-A	PCT	OFF-DEF-TOT	AVG	PF-D	Α	TO	В	S	TP	AVG
2018-19 (FR.)	33-0	388-11.8	51-154	.331	20-65	.308	31-47	.660	24-42-66	2.0	34-0	26	25	8	17	153	4.6
2019-20 (SO.)	30-0	348-11.6	54-128	.422	17-45	.378	20-29	.690	18-39-57	1.9	30-0	23	21	4	15	145	4.8
2020-21 (JR.)	24-0	356-14.8	72-145	.497	24-57	.421	23-41	.561	23-62-85	3.5	35-0	24	29	7	27	191	8.0
CAREER	87-0	1084-12.6	177-427	.415	61-167	.365	74-117	.632	65-143-208	2.4	99-0	73	75	19	59	489	5.6

### GAME 25 - NCAA TOURNAMENT FIRST ROUND



# **45 — DAVION MITCHELL**

G • 6-2 • 205 • JR. • 1L HINESVILLE, GA. (AUBURN)

### SEASON HIGHS

**Points:** — 31 vs. Kansas State (1/27/21)

 $\mathbf{FG:} - 12 \ vs. \ Kansas \ State (1/27/21)$ 

FGA: - 16 vs. Kansas State (1/27/21); at Texas (2/2/21)

 $\textbf{3FG:} - 7 \ \text{vs.} \ \text{Kansas State} \ (1/27/21)$ 

**3FGA:** — 10 at Kansas State (12/19/20)

FT: — 5 vs. Kansas State (3/11/21)

FTA: - 6 at TCU (1/9/21); vs. Kansas State (3/11/21)

Rebounds: - 6 vs. Central Arkansas (12/29/20)

Assists: - 12 vs. Central Arkansas (12/29/20)

**Turnovers:** — 7 vs. Kansas (1/18/21)

Blocks: - 2 vs. Alcorn State (12/30/20)

Steals: - 4 vs. SFA (12/9/20); at Iowa State (1/2/21)

Minutes Played: — 43 at West Virginia (3/2/21)

### CAREER HIGHS

Points: - 31 vs. Kansas State (1/27/21)

FG: — 12 vs. Kansas State (1/27/21)

 $\mathbf{FGA:} - 16 \text{ vs. Kansas State } (1/27/21); \text{ at Texas } (2/2/21)$ 

**3FG:** — 7 vs. Kansas State (1/27/21)

3FGA: — 10 at Kansas State (12/19/20)

FT: - 7 at Florida (1/25/20)

 $\mathbf{FTA:} - 10 \ \mathrm{vs.} \ \mathrm{Oklahoma} \ \mathrm{State} \ (2/8/20)$ 

**Rebounds:** — 6 at Texas (2/10/20); vs. Central Arkansas (12/29/20)

Assists: - 12 vs. Central Arkansas (12/29/20)

**Turnovers:** -7 vs. Kansas (1/18/21) **Blocks:** -2, three times

Steals: — 4. five times

Minutes Played: - 43 at West Virginia (3/2/21)

# MISCELLANEOUS

	20-21	RO CAREER	RO KECOKE
Double-Figure Points:	18	33	30-3
Double-Figure Assists:	2	3	3-0
Double-Doubles	1	2	2-0
20+ Points:	5	5	5-0
30 + Points:	1	1	1-0
5+ Assists:	14	25	25-0
Led team in Points:	3	5	5-0
Led team in Rebounds:	1	2	2-0
Led team in Assists:	16	31	28-3
Led team in Blocks:	3	6	5-1

### MITCHELL NOTEBOOK

- Lightning quick junior point guard, transferred to Baylor from Auburn and sat out 2018-19 season
- 2021 All-America Third-Team honoree (AP, SN), Big 12 Defensive POY, All-Big 12 First Team & All-Defensive Team
- Selected as Naismith Defensive Player of the Year semifinalist (1 of 10) in each of last 2 seasons
- Named 2020 Big 12 Newcomer of the Year, All-Big 12 Second Team and Big 12 All-Defensive Team
- Nicknamed "Off Night" for reputation of forcing player he's defending into having an off night
- Posted 6+ assists in 12 of 24 games this season (6+ asts in 6 of 64 career games entering this season)
- Has started all 54 games at Baylor (48-6 record) after coming off bench in all 34 games as freshman at Auburn in 2017-18
- Posted 23 points in Big 12 Championship Quarterfinal win vs. Kansas State (3/11/21), 3rd game with 20 + vs. K-State
- Scored 20 points, including game-winning bucket in OT, as Bears clinched Big 12 title in win at No. 6 West Virginia (3/2/21)
- Recorded game-high 27 points and added 4 assists in win at No. 6 Texas (2/2/21)
- Erupted for career-high 31 points vs. K-State (1/27/21), including 22 points (8-9 FGs) in 12 minutes in 2nd half
- Posted team-highs of 17 points and 5 rebounds in win at No. 15 Texas Tech (1/16/21)
- 2nd career double-double with 10 points, 10 assists vs. Alcorn (12/30), one day after career-high 12 assists vs. UCA (12/29)
- Scored then-career-high 20 points and made career-best 6-of-10 from 3-point range in win at Kansas State (12/19/20)
- Made then-career-high 4-of-5 from 3-point range as part of 15-point, 7-assist effort in win over No. 5 Illinois (12/2/20)
- Teams are 60-6 in games in which he's played 20+ minutes (12-0 at Auburn, 48-6 at Baylor)
- Teams are 32-3 in games in which he's scored 10+ points (2-0 at Auburn, 30-3 at Baylor)
- Averaging 12.3 ppg over last 50 games (616 pts) after posting 4.0 ppg over first 38 collegiate games (153 pts)
- Had career-first double-double with 14 points and career-high 10 assists in 33 minutes vs. Kansas State (2/25/20)
- Came off bench in all 34 games as freshman at Auburn in 2017-18, helping Tigers to 26-8 record and SEC title
- Has team-high 41-inch max vertical, 33.5-inch no-step vertical

OPPONENT	DATE	GS	MIN	FG	3FG	FT	OR-DR-TR	PF	Α	T	В	S	PTS
vs. Louisiana-Lafayette	11/28	*	27	7-9	2-2	2-4	0-4-4	3	6	1	0	3	18
vs. Washington	11/29	*	31	2-8	1-5	1-2	1-3-4	1	7	4	0	1	6
vs. #5 Illinois	12/2	*	31	5-8	4-5	1-2	1-3-4	4	7	3	0	2	15
SFA	12/9	*	31	4-6	1-2	2-2	1-2-3	1	7	3	1	4	11
at Kansas State	12/19	*	32	7-12	6-10	0-0	0-3-3	3	3	4	0	2	20
Arkansas Pine-Bluff	12/21	*	24	4-7	1-4	0-0	0-1-1	3	6	1	1	2	9
Central Arkansas	12/29	*	24	2-3	2-2	0-0	2-4-6	1	12	4	0	3	6
Alcorn State	12/30	*	28	3-5	1-2	3-3	1-2-3	3	10	3	2	3	10
at Iowa State	1/2	*	28	6-13	0-4	1-1	1-2-3	4	2	2	0	4	13
Oklahoma	1/6	*	32	4-10	0-4	0-0	0-1-1	3	4	2	0	1	8
at TCU	1/9	*	38	3-9	0-4	4-6	0-0-0	4	6	3	0	1	10
at #15 Texas Tech	1/16	*	31	6-12	3-6	2-4	0-5-5	3	1	4	0	0	17
#9 Kansas	1/18	*	32	2-5	2-2	4-4	0-0-0	2	3	7	0	3	10
at Oklahoma State	1/23	*	37	3-9	1-5	1-2	1-2-3	1	9	1	1	1	8
Kansas State	1/27	*	28	12-16	7-9	0-0	0-2-2	2	5	2	0	3	31
Auburn	1/30	*	31	4-9	3-6	2-2	1-2-3	3	7	1	0	1	13
at #6 Texas	2/2	*	37	11-16	5-7	0-0	0-1-1	3	4	1	0	1	27
Iowa State	2/23	*	37	4-12	1-4	0-0	2-2-4	2	4	0	0	2	9
at #17 Kansas	2/27	*	38	5-15	1-5	2-4	0-2-2	3	3	2	0	2	13
at #6 West Virginia	3/2	*	43	7-14	4-7	2-2	0-3-3	4	5	3	0	0	20
#17 Oklahoma State	3/4	*	38	4-10	2-8	2-2	1-1-2	1	7	3	1	2	12
#18 Texas Tech	3/7	*	36	6-7	3-3	2-5	0-3-3	2	7	1	1	1	17
vs. Kansas State	3/11	*	38	7-13	4-8	5-6	0-2-2	2	2	6	0	3	23
vs. #12 Oklahoma State	3/12	*	34	6-13	1-5	0-2	0-1-1	1	3	2	0	2	13

MITCHELL	L'S AUB	URN STATS															
YEAR	GP-GS	MIN-AVG	FG-A	PCT	3FG-A	PCT	FT-A	PCT	OFF-DEF-TOT	AVG	PF-D	Α	T0	В	S	TP	AVG
2017-18 (FR.)	34-0	582-17.1	45-105	.429	15-52	.288	21-31	.677	9-30-39	1.1	73-1	63	38	1	18	126	3.7
MITCHELL	L'S BAYI	LOR STATS															
YEAR	GP-GS	MIN-AVG	FG-A	PCT	3FG-A	PCT	FT-A	PCT	OFF-DEF-TOT	AVG	PF-D	Α	T0	В	S	TP	AVG
2019-20 (SO.)	30-30	973-32.4	105-257	.409	34-105	.324	53-80	.663	10-71-81	2.7	82-1	114	67	11	44	297	9.9
2020-21 (JR.)	24-24	785-32.7	124-241	.515	55-119	.462	36-53	.679	12-51-63	2.6	59-0	130	63	7	47	339	14.1
<b>BU CAREER</b>	54-54	1758-32.6	229-498	.460	89-224	.397	89-133	.669	22-122-144	2.7	141-1	244	130	18	91	636	11.8
	R 88-54	2340-26.6	274-603	.454	104-276	.377	110-164	.671	31-152-183	2.1	214-2	307	168	19	109	762	8.7



# 23 - JONATHAN **TCHAMWA TCHATCHOUA**

F • 6-8 • 245 • SO. • SQ **DOUALA, CAMEROON (UNLV)** 

### SEASON HIGHS

Points: - 13, three times

FG: - 6 at Kansas State (12/19/20); vs. Central Arkansas (12/29/20) FGA: - 10 at Kansas State (12/19/20)

3FG: -

3FGA: -

FT: - 5 vs. Illinois (12/2/20)

FTA: - 6 vs. Illinois (12/2/20)

Rebounds: - 11 vs. Central Arkansas (12/29/20)

Assists: - 1, eight times

Turnovers: -3 at Iowa State (1/2/21); vs. Oklahoma State (3/12/21)

Blocks: - 4 at Oklahoma State (1/23/21)

**Steals:** -2, four times

Minutes Played: - 27 vs. Oklahoma State (3/12/21)

### CAREER HIGHS

Points: - 13, four times

FG: - 6 at Kansas State (12/19/20); vs. Central Arkansas (12/29/20)

FGA: - 10 at Kansas State (12/19/20)

3FG: -

3FGA: - 1, three times

FT: - 9 vs. Colorado State (1/2/19)

FTA: - 10 vs. Colorado State (1/2/19)

Rebounds: - 12 vs. Colorado State (1/2/19) Assists: - 2 vs. Indiana State (12/23/18)

Turnovers: - 4 vs. New Mexico (1/8/19)

Blocks: - 4 at Oklahoma State (1/23/21)

Steals: - 2, six times

2020-21 (SO.)

23-0

455-19.8

Minutes Played: - 40 vs. BYU (12/15/18)

### MISCELLANEOUS 20-21 **BU RECORD Double-Figure Points:** 5 Double-Figure Rebounds: 2-0 Double-Doubles: 1-0 2+ Blocks: 4-0 Led team in Points: Led team in Rebounds: 8 8-0 Led team in Blocks: 8-0 Led team in Bench Points: 6-1

.589

.540

0-0

.000

63-107

### TCHAMWA TCHATCHOUA NOTEBOOK

- Third-year sophomore big man with tremendous athleticism, extremely coachable; splits time with Flo Thamba at 5-spot
- Coaches refer to him as "Everyday Jon," because they know he's going to be the same energy-giving person every day
- Transferred to Baylor after playing one year at UNLV, sat out 2019-20 season and participated on BU practice squad
- Has scored 48% of his field goals on dunks (30 of 62) over first 23 games played at Baylor
- Blocked 16 shots in last 15 games (1.1 bpg) after recording 2 blocks over season's first 8 games (0.3 bpg)
- 2nd career double-double with 13 points and career-high 11 boards vs. Central Arkansas (12/29/20)
- Matched career-high with 13 points (all in first half), including 3 alley-oop dunks in 24 minutes off bench at K-State (12/19/20)
- Scored career-high 13 points and added team-high 6 rebounds in 21 minutes off bench vs. SFA (12/9/20)
- Posted 9 points and 9 rebounds in 24 minutes off bench in win over No. 5 Illinois (12/2/20)
- Nearly posted double-double in second game with Bears, 12 points and 9 rebounds in 19 minutes off bench vs. Washington
- Played 31 games (11 starts) as freshman at UNLV, averaging 3.4 PPG, 3.5 RPG, 0.7 BPG in 13.3 MPG
- Recorded career-first double-double with 13 points and 12 rebounds in 16 minutes vs. Colorado State (1/2/19) while at UNLV
- Played 40 minutes in overtime win in first collegiate start vs. BYU (12/15/18) while at UNLV
- Born in Cameroon, moved to Australia and played at NBA Global Academy for final two high school seasons

2020-21 GAME	-BY-G <i>i</i>	AME											
OPPONENT	DATE	GS	MIN	FG	3FG	FT	OR-DR-TR	PF	Α	T	В	S	PTS
vs. Louisiana-Lafayette	11/28		16	2-5	0-0	2-2	1-6-7	3	0	2	0	0	6
vs. Washington	11/29		19	5-9	0-0	2-2	4-5-9	2	1	1	1	0	12
vs. #5 Illinois	12/2		24	2-4	0-0	5-6	6-3-9	4	0	1	0	0	9
SFA	12/9		21	5-6	0-0	3-4	1-5-6	3	0	0	1	0	13
at Kansas State	12/19		24	6-10	0-0	1-2	3-1-4	2	1	0	0	2	13
Arkansas Pine-Bluff	12/21		18	5-8	0-0	0-0	4-4-8	4	1	0	0	0	10
Central Arkansas	12/29		21	6-6	0-0	1-2	1-10-11	0	0	1	0	0	13
Alcorn State	12/30		18	3-5	0-0	0-1	3-5-8	0	0	1	0	0	6
at Iowa State	1/2		26	2-2	0-0	3-3	2-8-10	1	0	3	2	0	7
Oklahoma	1/6		24	2-3	0-0	2-2	1-3-4	2	0	2	1	0	6
at TCU	1/9		20	2-6	0-0	0-0	2-1-3	3	1	1	1	1	4
at #15 Texas Tech	1/16		17	2-7	0-0	3-4	3-2-5	0	0	0	0	0	7
#9 Kansas	1/18		23	4-5	0-0	0-0	2-3-5	3	0	2	2	1	8
at Oklahoma State	1/23		17	2-4	0-0	0-0	1-3-4	1	0	2	4	0	4
Kansas State	1/27		14	3-4	0-0	1-2	2-1-3	4	1	1	0	0	7
Auburn	1/30		21	2-4	0-0	2-3	3-3-6	1	1	0	3	1	6
at #6 Texas	2/2		26	1-2	0-0	0-0	0-6-6	2	0	0	0	1	2
Iowa State	2/23			DNP									
at #17 Kansas	2/27		11	1-3	0-0	0-0	0-0-0	2	0	0	0	0	2
at #6 West Virginia	3/2		17	2-3	0-0	0-0	1-0-1	4	0	0	0	2	4
#17 Oklahoma State	3/4		24	1-2	0-0	0-0	0-2-2	1	0	2	1	2	2
#18 Texas Tech	3/7		17	2-4	0-0	0-0	1-2-3	2	1	1	0	2	4
vs. Kansas State	3/11		12	1-1	0-0	0-0	0-3-3	4	0	2	1	0	2
vs. #12 Oklahoma State	3/12		27	2-4	0-0	2-2	5-1-6	2	1	3	1	0	6

5.3

4.3

50-0

8 25 18 12

> 39 19

153

6.7

46-77-123

TCHAMW	A TCHA	TCHOUA'S U	NLV STA	TS													
YEAR	GP-GS	MIN-AVG	FG-A	PCT	3FG-A	PCT	FT-A	PCT	OFF-DEF-TOT	AVG	PF-D	Α	TO	В	S	TP	AVG
2018-19 (FR.)	31-11	412-13.3	38-80	.475	0-3	.000	30-44	.682	57-50-107	3.5	68-0	6	25	21	7	106	3.4
TCHAMW	A TCHA	TCHOUA'S B	AYLOR S	TATS													
YEAR	GP-GS	MIN-AVG	FG-A	PCT	3FG-A	PCT	FT-A	PCT	OFF-DEF-TOT	AVG	PF-D	Α	TO	В	S	TP	AVG

27-35

NCAA CAREER 54-11 865-16.0 101-187 0-3 .000 57-79 .722 103-127-230 118-0 14 50 259 4.8 @BAYLORMBB 17

.771



31 — MACIO TEAGUE G • 6-4 • 195 • SR. • 1L **CINCINNATI, OHIO (UNC ASHEVILLE)** 

# SEASON HIGHS

**Points:** — 35 vs. Texas Tech (3/7/21) FG: - 11 vs. Texas Tech (3/7/21) FGA: - 20 at Kansas (2/27/21) 3FG: - 10 vs. Texas Tech (3/7/21) 3FGA: - 12 vs. Texas Tech (3/7/21) FT: - 8 vs. Alcorn State (12/30/20)

FTA: - 8 vs. Alcorn State (12/30/20); at Iowa State (1/2/21)

Rebounds: - 10 at Kansas State (12/19/20)

Assists: - 5 vs. Kansas State (1/27/21); vs. Oklahoma State (3/4/21)

Turnovers: — 4 at West Virginia (3/2/21) Blocks: - 2 at Oklahoma State (1/23/21)

Steals: - 3 at Iowa State (1/2/21); vs. Kansas (1/18/21)

Minutes Played: - 37 at K-State (12/19/20); at Texas Tech (1/16/21)

### CAREER HIGHS

Points: - 36 at Campbell (2/1/18)\* FG: - 14 at Campbell (2/1/18)\* FGA: - 24 vs. USC (3/13/18)\* 3FG: - 10 vs. Texas Tech (3/7/21) 3FGA: - 15 at Campbell (2/1/18)\* FT: - 12 at Charleston Southern (1/14/17)\*

FTA: - 14 vs. High Point (1/27/18)\*

Rebounds: - 11 at UNC Greensboro (12/19/17)\*

Assists: - 8 vs. Wofford (11/26/17)\* Turnovers: - 8 at Rhode Island (11/10/17)\* **Blocks:** - 2 at Oklahoma State (1/23/21)

Steals: - 5 at Coastal Carolina (12/3/16)\*

Minutes Played: - 49 vs. USC (3/13/18)\*

### MISCELLANEOUS 20-21 BU CAREER BU RECORD **Double-Figure Points:** 22 44 41-3 **Double-Figure Rebounds:** 2 1 2-0 Double-Doubles: 2 2-0 20 + Points: 5 8-0 30+ Points: 1-0 5+ Assists: 2 5 4-1 Led team in Points: 17-2 9 19 Led team in Rebounds: 3 7 6-1 Led team in Assists: 4 3-1 Led team in Blocks: 3-0

### TEAGUE NOTEBOOK

- Fifth-year senior guard, earned All-Big 12 Second Team honors both seasons at BU; played 2 years at UNC Asheville
- Third-Team All-American (NCAA.com) and 1 of 5 finalists for 2021 Jerry West Shooting Guard of the Year Award
- Has earned All-Conference honors all 4 seasons (1st Team All-Big South 2017 & 2018, 2nd Team All-Big 12 2020 & 2021)
- Nation's only player with 1,500 career points (1,855), 500 rebounds (529), 250 assists (267), 125 steals (138) and 250 3FGs (276)
- Led Bears in scoring in 15 of last 36 games played and 19 times over 2 seasons (Bears are 17-2 when he leads team in scoring)
- Named to 2021 Big 12 All-Tournament Team after averaging 20.5 points and 4.5 rebounds across two games
- School-record 10 made 3FGs in 35-point outburst on senior night vs. Texas Tech (3/7/21) t-2nd most ever by any B12 player
- Led BU in scoring for 2nd straight game with 24 points on 15 field goal attempts in Big 12 Champ. win vs. K-State (3/11/21)
- Scored game-high 23 points and added 10 rebounds for 5th career double double (2nd at BU) in win at Kansas State (12/19/20)
- Led Bears with 21 points, 7 rebounds and 4 assists in 32 minutes of season-opener vs. Louisiana (11/28/20)
- Has 8 career games with 6+ made 3FGs, 14 games with 5+ made 3FGs and 45 games with 3+ made 3FGs Scored in double-figures in 44 of 52 games at Baylor and in 98 of 119 games during collegiate career
- Has 5 career double-doubles, including 23 points and 10 rebounds in this season's Big 12 opener at Kansas State (12/19/20)
- Career .408 3-point shooter, averaging 2.3 made 3s per games (276-of-676 over 119 games)
- Played in 90 consecutive games (89 starts) to start collegiate career before sitting out 2 games with broken wrist
- Led team in scoring in 6 straight games with 15+ points in each before suffering broken wrist at Texas (2/10/20)
- Had 4th career double-double with 18 points and 10 rebounds in Baylor debut vs. Central Arkansas (11/5/19)
- Earned Myrtle Beach Invitational All-Tournament honors after leading Bears with 18.7 points per game (17+ points all 3 games) • Scored 1,078 points over 2 seasons at UNCA, 4th player in Big South history to reach 1k as soph.

2020-21 GAME	-BY-G <i>i</i>	AME											
OPPONENT	DATE	GS	MIN	FG	3FG	FT	OR-DR-TR	PF	Α	T	В	S	PTS
vs. Louisiana-Lafayette	11/28	*	32	9-18	3-7	0-0	2-5-7	0	4	2	0	0	21
vs. Washington	11/29	*	29	6-12	2-6	1-2	3-3-6	0	1	2	0	0	15
vs. #5 Illinois	12/2	*	32	4-10	0-2	3-4	1-1-2	0	0	0	0	0	11
SFA	12/9	*	25	2-6	0-3	5-5	1-1-2	1	1	2	0	0	9
at Kansas State	12/19	*	37	8-14	5-9	2-3	4-6-10	0	2	1	0	1	23
Arkansas Pine-Bluff	12/21	*	28	3-6	2-3	5-5	3-1-4	0	2	1	0	0	13
Central Arkansas	12/29	*	26	9-13	2-5	0-0	0-3-3	0	1	1	0	2	20
Alcorn State	12/30	*	20	4-9	2-7	8-8	2-0-2	0	3	0	0	1	18
at Iowa State	1/2	*	36	3-11	1-3	6-8	1-3-4	0	0	1	1	3	13
Oklahoma	1/6	*	34	6-11	4-6	1-2	0-4-4	3	0	1	1	0	17
at TCU	1/9	*	31	5-14	2-6	0-0	2-0-2	0	2	1	0	1	12
at #15 Texas Tech	1/16	*	37	6-11	0-2	2-2	1-3-4	0	1	2	1	1	14
#9 Kansas	1/18	*	32	5-12	0-4	3-3	0-1-1	1	1	2	0	3	13
at Oklahoma State	1/23	*	33	4-10	0-2	0-0	2-1-3	3	1	0	2	1	8
Kansas State	1/27	*	23	6-11	4-6	2-2	0-6-6	2	5	1	0	1	18
Auburn	1/30	*	31	6-13	1-5	2-3	1-3-4	0	0	2	0	1	15
at #6 Texas	2/2	*	30	4-7	0-1	2-2	1-2-3	2	2	3	0	0	10
Iowa State	2/23	*	29	5-13	0-4	4-4	0-5-5	0	3	2	0	1	14
at #17 Kansas	2/27	*	36	7-20	3-8	1-1	4-4-8	3	1	0	0	0	18
at #6 West Virginia	3/2	*	33	5-11	1-7	0-0	1-3-4	1	2	4	0	0	11
#17 Oklahoma State	3/4	*	35	7-12	2-3	3-5	2-2-4	0	5	1	0	2	19
#18 Texas Tech	3/7	*	36	11-16	10-12	3-4	1-2-3	0	1	0	0	1	35
vs. Kansas State	3/11	*	36	10-15	2-7	2-2	1-2-3	1	1	0	0	1	24
vs. #12 Oklahoma State	3/12	*	36	7-17	3-7	0-0	2-4-6	2	1	0	0	1	17

TEAGUE'S	S UNC AS	SHEVILLE S	TATS														
YEAR	GP-GS	MIN-AVG	FG-A	PCT	3FG-A	PCT	FT-A	PCT	OFF-DEF-TOT	AVG	PF-D	Α	T0	В	S	TP	AVG
2016-17 (FR.)	33-32	1124-34.1	169-361	.468	70-154	.455	101-114	.886	18-133-151	4.6	46-0	90	31	7	36	509	15.4
2017-18 (SO.)	34-34	1200-35.3	181-433	.418	97-228	.425	110-127	.866	17-132-149	4.4	57-0	85	70	4	54	569	16.7
CAREER	67-66	2324-34.7	350-794	.441	167-382	.437	211-241	.876	35-265-300	4.5	103-0	175	101	11	90	1078	16.1
TEAGUE'S	BAYLO	R STATS															
YEAR	GP-GS	MIN-AVG	FG-A	PCT	3FG-A	PCT	FT-A	PCT	OFF-DEF-TOT	AVG	PF-D	Α	T0	В	S	TP	AVG

IEAUUE	O DATLU	NOIAIO															
YEAR	GP-GS	MIN-AVG	FG-A	PCT	3FG-A	PCT	FT-A	PCT	OFF-DEF-TOT	AVG	PF-D	Α	TO	В	S	TP	AVG
2019-20 (JR.)	28-28	913-32.6	120-300	.400	60-169	.355	89-105	.848	29-100-129	4.6	36-0	52	35	5	27	389	13.9
2020-21 (SR.)	24-24	758-31.6	141-292	.486	49-125	.392	55-65	.846	35-65-100	4.2	19-0	40	29	5	21	388	16.2
<b>BU CAREER</b>	52-52	1674-32.2	262-592	.443	109-294	.371	144-170	.847	64-165-229	4.4	55-0	92	64	10	48	777	14.9
NCAA CAR.	119-118	3998-33.6	612-1386	.442	276-676	.408	355-411	.864	99-430-529	4.4	158-0	267	165	21	138	1855	15.6

<sup>\* -</sup> while at UNC Asheville



## 0 - FLO THAMBA

F • 6-10 • 245 • JR. • 2L

KINSHASA, CONGO (MOUNTAIN MISSION SCHOOL)

### SEASON HIGHS

Points: - 10 at Iowa State (1/2/21)

FG: - 4 at Kansas (2/27/21)

FGA: - 5 vs. Iowa State (2/23/21) 3FG: -

3FGA: -

FT: - 4 vs. Alcorn State (12/30/20); at Iowa State (1/2/21)

FTA: - 5 vs. Alcorn State (12/30/20); at Iowa State (1/2/21)

**Rebounds:** — 11 vs. Auburn (1/30/21)

Assists: -1, four times

Turnovers: - 3 at Kansas State (12/19/20)

Blocks: - 3 vs. Kansas State (1/27/21); vs. Oklahoma State (3/12/21)

Steals: - 1 vs. UAPB (12/21/20); at TCU (1/9/21)

Minutes Played: - 21 vs. Kansas State (1/27/21)

### CAREER HIGHS

Points: - 11 vs. UT Martin (12/18/19)

FG: - 4 vs. UT Martin (12/18/19); at Kansas (2/27/21)

FGA: - 5 vs. Kansas (1/12/19); vs. Iowa State (2/23/21)

3FGA: -

FT: - 4 vs. Alcorn State (12/30/20); at Iowa State (1/2/21)

FTA: - 6 vs. UT Martin (12/18/19) **Rebounds:** — 11 vs. Auburn (1/30/21) Assists: - 3 vs. TCU (2/2/19)

Turnovers: - 3 at Kansas State (12/19/20)

Blocks: - 4 vs. UT Martin (12/18/19)

Steals: - 1, nine times

Minutes Played: - 21, four times

### **MISCELLANEOUS** 20-21 CAREER BU RECORD Double-Figure Points: 2 2-0 Double-Figure Rebounds: 1 1-0 Double-Doubles: 2+ Blocks: 10 8-2 Led team in Points: Led team in Rebounds: 2 3 3-0 Led team in Blocks: 8 16 13-3 Led team in Bench Points: 2-1

### THAMBA NOTEBOOK

- Junior with 7-foot-5 wingspan, originally from Kinshasa, Congo; splits time with Jonathan Tchamwa Tchatchoua at 5-spot
- Has started all 24 games this season after playing 19 of 30 games last season, all off bench (11 DNPs)
- Already has twice as many points & rebounds (85 pts, 96 rebs) as last season (43 pts, 42 rebs)
- Grabbed career-high 11 rebounds in just 17 minutes of win vs. Auburn (1/30/21)
- Posted season-high 10 points in just 13 minutes of win at Iowa State (1/2/21)
- Recorded 7 rebounds (6 offensive) in 18 minutes of BU win at Kansas State (12/19/20)
- Saw 15 minutes of action in season finale last year at West Virginia, most in any Big 12 game last season
- Made pair of clutch free throws to give Bears 1-point lead with 4:55 left in comeback win at Oklahoma State (1/18/20)
- Recorded career-highs with 11 points (4-4 FGs), 8 rebounds, 4 blocks and 21 minutes vs. UT Martin (12/18/19)
- . Came off bench in 33 of 34 games as freshman in 2018-19, including 15 games with double-digit minutes
- Born in Congo, lived in England, France and South Africa, emigated to United States in 2014
- Averaged 14.0 points, 10.0 rebounds and 1.5 blocks as senior at Mountain Mission School in Grundy, Va.
- Late addition to 2018 signing class, ranked No. 243 overall and No. 34 center by 247Sports

OPPONENT	DATE	GS	MIN	FG	3FG	FT	OR-DR-TR	PF	Α	T	В	S	PTS
vs. Louisiana-Lafayette	11/28	*	20	2-4	0-0	2-4	5-2-7	2	0	1	0	0	6
vs. Washington	11/29	*	15	0-1	0-0	0-2	1-1-2	2	0	0	1	0	0
vs. #5 Illinois	12/2	*	13	2-2	0-0	0-3	0-0-0	3	0	0	0	0	4
SFA	12/9	*	11	1-1	0-0	2-2	1-0-1	4	0	1	0	0	4
at Kansas State	12/19	*	18	1-1	0-0	1-2	6-1-7	2	1	3	0	0	3
Arkansas Pine-Bluff	12/21	*	16	2-3	0-0	0-0	2-6-8	1	1	1	1	1	4
Central Arkansas	12/29	*	14	1-1	0-0	0-0	0-6-6	0	0	0	1	0	2
Alcorn State	12/30	*	16	2-3	0-0	4-5	2-4-6	3	0	0	1	0	8
at Iowa State	1/2	*	13	3-3	0-0	4-5	1-3-4	3	0	0	0	0	10
Oklahoma	1/6	*	13	1-2	0-0	0-0	4-2-6	3	0	0	1	0	2
at TCU	1/9	*	16	1-1	0-0	0-2	1-6-7	3	0	0	1	1	2
at #15 Texas Tech	1/16	*	13	0-1	0-0	0-0	1-0-1	3	0	0	0	0	0
#9 Kansas	1/18	*	14	3-3	0-0	1-2	3-1-4	3	0	1	0	0	7
at Oklahoma State	1/23	*	9	0-0	0-0	2-2	0-1-1	4	0	1	0	0	2
Kansas State	1/27	*	21	1-2	0-0	2-2	3-3-6	1	0	0	3	0	4
Auburn	1/30	*	17	0-4	0-0	0-0	4-7-11	2	1	0	1	0	0
at #6 Texas	2/2	*	10	1-3	0-0	0-0	0-2-2	2	0	1	1	0	2
Iowa State	2/23	*	18	3-5	0-0	1-2	1-2-3	3	0	2	1	0	7
at #17 Kansas	2/27	*	20	4-4	0-0	1-1	2-2-4	3	0	0	1	0	9
at #6 West Virginia	3/2	*	12	1-1	0-0	1-2	0-2-2	3	0	1	0	0	3
#17 Oklahoma State	3/4	*	8	0-1	0-0	0-0	0-1-1	3	0	1	0	1	0
#18 Texas Tech	3/7	*	9	0-0	0-0	0-0	0-0-0	3	1	1	0	0	0
vs. Kansas State	3/11	*	20	1-2	0-0	0-0	0-2-2	3	0	2	1	0	2
vs. #12 Oklahoma State	3/12	*	12	1-2	0-0	2-2	3-2-5	4	0	0	3	0	4

THAMBA'S	S CARE	ER STATS															
YEAR	GP-GS	MIN-AVG	FG-A	PCT	3FG-A	PCT	FT-A	PCT	OFF-DEF-TOT	AVG	PF-D	Α	TO	В	S	TP	AVG
2018-19 (FR.)	33-0	331-10.0	21-39	.538	0-0	.000	16-30	.533	31-41-72	2.2	57-1	11	24	21	6	58	1.8
2019-20 (SO.)	19-0	172-9.1	13-27	.481	0-0	.000	17-30	.567	14-28-42	2.2	33-1	2	7	13	1	43	2.3
2020-21 (JR.)	24-24	348-14.5	31-50	.620	0-0	.000	23-39	.590	40-56-96	4.0	63-0	4	16	17	3	85	3.5
CAREER	76-24	851-11.2	65-116	.560	0.0	.000	56-99	.566	85-125-210	2.8	153-2	17	47	51	10	186	2.4

### GAME 25 - NCAA TOURNAMENT FIRST ROUND



5 — JORDAN TURNER G/F • 6-8 • 195 • RFR. • SQ HOUSTON, TEXAS (SUNRISE CHRISTIAN)

### SEASON/CAREER HIGHS

**Points:** — 10 vs. Alcorn State (12/30/20)

FG: - 3 vs. Alcorn State (12/30/20)

FGA: - 5 vs. UAPB (12/21/20)

**3FG:** — 3 vs. Alcorn State (12/30/20)

**3FGA:** — 3 vs. UAPB (12/21/20); vs. Alcorn State (12/30/20)

FT: — 4 vs. UAPB (12/21/20) FTA: — 4 vs. UAPB (12/21/20) Rebounds: — 4 vs. UAPB (12/21/20) Assists: — 2 vs. UAPB (12/21/20)

Steals: – Blocks: –

Turnovers: - 1 vs. SFA (12/9/20); vs. Kansas State (1/27/21)

Minutes Played: - 14 vs. UAPB (12/21/20)

MISCELLANEOUS		
	20-21	BU RECORD
Double-Figure Points:	1	1-0
Double-Figure Rebounds:	-	_
Double-Doubles:	_	_
2+ Blocks:	-	_
Led team in Points:	_	_
Led team in Rebounds:	_	_
Led team in Blocks:	-	_
Led team in Assists:	-	_

### TURNER NOTEBOOK

- Redshirt freshman wing from Houston, attended Sunrise Christian in Bel Aire, Kan. for final 2 prep seasons
- Elected to take voluntary redshirt and participate on practice squad during 2019-20 season
- Combined for 20 points and 13 rebounds in 39 minutes over last 5 games played (5-of-8 from 3-point range)
- Posted career-high 10 points (3-3 3FGs), added 3 rebounds in 8 minutes off bench vs. Alcorn State (12/30/20)
- Scored career-first points with 7 points and 4 rebounds in season-high 14 minutes off bench vs. UAPB (12/21/20)
- Played first two collegiate games in Bears' trip to Las Vegas, seeing 2 minutes of late-game action in both games
- Ranked No. 11 recruit in Texas and No. 24 SF nationally in 2019 signing class by ESPN
- Played first two prep seasons at Global Learning Village in Houston
- Twin brother, Jalyn, is sophomore on Central Oklahoma basketball squad

2020-21 GAME	.RV.G	MI:											
OPPONENT	DATE	GS	MIN	FG	3FG	FT	OR-DR-TR	PF	Α	T	В	S	PTS
vs. Louisiana-Lafayette	11/28		2	0-0	0-0	0-0	0-0-0	0	0	0	0	0	0
vs. Washington	11/29		2	0-0	0-0	0-0	0-0-0	0	0	0	0	0	0
vs. #5 Illinois	12/2			DNP									
SFA	12/9		4	0-1	0-0	0-0	0-0-0	1	0	1	0	0	0
at Kansas State	12/19			DNP									
Arkansas Pine-Bluff	12/21		14	1-5	1-3	4-4	1-3-4	2	2	0	0	0	7
Central Arkansas	12/29		7	1-3	1-2	0-0	1-2-3	1	0	0	0	0	3
Alcorn State	12/30		8	3-4	3-3	1-2	1-2-3	5	1	0	0	0	10
at Iowa State	1/2			DNP									
Oklahoma	1/6			DNP									
at TCU	1/9			DNP									
at #15 Texas Tech	1/16			DNP									
#9 Kansas	1/18			DNP									
at Oklahoma State	1/23			DNP									
Kansas State	1/27		8	0-3	0-0	0-0	1-2-3	2	0	1	0	0	0
Auburn	1/30			DNP									
at #6 Texas	2/2			DNP									
Iowa State	2/23			DNP									
at #17 Kansas	2/27			DNP									
at #6 West Virginia	3/2			DNP									
#17 Oklahoma State	3/4			DNP									
#18 Texas Tech	3/7		2	0-1	0-0	0-0	0-0-0	0	0	0	0	0	0
vs. Kansas State	3/11			DNP									
vs. #12 Oklahoma State	3/12			DNP									

TURNER'S	TURNER'S CAREER STATS																
YEAR	GP-GS	MIN-AVG	FG-A	PCT	3FG-A	PCT	FT-A	PCT	OFF-DEF-TOT	AVG	PF-D	Α	TO	В	S	TP	AVG
2020-21 (RFR.)	) 8-0	47-5.9	5-17	.294	5-8	.625	5-6	.833	4-9-13	1.6	11-1	3	2	0	0	20	2.5
CAREER	8-0	47-5.9	5-17	.294	5-8	.625	5-6	.833	4-9-13	1.6	11-1	3	2	0	0	20	2.5



### 11 — MARK VITAL

G/F • 6-5 • 250 • SR. • 3L

LAKE CHARLES, LA. (ADVANCED PREP INT'L [TEXAS])

### SEASON HIGHS

Points: - 19 at Oklahoma State (1/23/21)

**FG**: — 8 at Oklahoma State (1/23/21)

 $\mathbf{FGA:} - 10 \ \mathrm{vs.} \ \mathrm{Oklahoma} \ \mathrm{State} \ (3/12/21)$ 

3FG: -

**3FGA**: - 2 vs. Central Arkansas (12/29/20)

FT: - 5 at TCU (1/9/21)

FTA: — 8 at Kansas (2/27/21) Rebounds: — 15, four times

Assists: - 6 vs. Kansas State (3/11/21)

Turnovers: - 4 vs. Washington (11/29/20); vs. SFA (12/9/20)

Blocks: - 3 vs. Washington (11/29/20); vs. Iowa State (2/23/21)

**Steals:** -3, four times

Minutes Played: - 34 at West Virginia (3/2/21)

### CAREER HIGHS

Points: - 19 at Oklahoma State (1/23/21)

FG: - 8 at Oklahoma State (1/23/21)

**FGA:** — 13 vs. Kansas (1/12/19)

3FG: -1, seven times

3FGA: — 4 vs. Jackson State (12/30/19)

FT: - 7 vs. Texas (2/27/19)

FTA: - 10 vs. Prairie View A&M (11/12/18); vs. Nicholls (11/16/18)

**Rebounds:** — 17 at Arizona (12/15/18) **Assists:** — 8 vs. Oklahoma State (1/15/18) **Turnovers:** — 7 vs. Kansas (2/10/18)

Blocks: — 3, seven times

Steals: - 5 vs. SFA (12/18/18)

Minutes Played: - 41 vs. Texas (2/27/19)

### MISCELLANEOUS CARFER BU RECORD 20.21 Double-Figure Points: 27 17-10 Double-Figure Rebounds: ĥ 18 14-4 Double-Doubles: 3 3-0 15+ Rebounds: 4-1 5 5+ Assists: 8-1 9 2+ Blocks 26 21-5 Led team in Points: 3 0-3 Led team in Rebounds: 10 43 31-12 Led team in Assists: 21 13-8 Led team in Blocks: 29 9 22-7 Led team in Bench Points: 8 7-1

### VITAL NOTEBOOK

- Bruising senior guard/forward from Lake Charles, La., sat out 2016-17 season before debuting in 2017-18
- Three-time All-Big 12 honoree (3rd Team in 2020, HM in 2019 & 2021) and three-time Big 12 All-Defensive Team selection
- Named 1 of 10 Naismith Defensive POY Semifinalists for 2nd straight season (advanced as 1 of 4 finalists last season)
- Tabbed as 2021 Big 12 Defensive Player of the Year by The Athletic
- Holds BU record with 45 career Big 12 victories (45-22), passing A.J. Walton (39-29); 10th all-time at BU with 140 steals
- Posted 15 rebounds for 4th time this season (3rd time in 7-game stretch) in Big 12 Championship semifinal vs. OSU (3/12/21)
- Recorded 10 rebounds and season-high 6 assists in Big 12 Championship quarterfinals win vs. K-State (3/11/21)
- Had memorable senior night with first double-double of season (10 pts/15 rebs) in win over No. 21 Texas Tech (3/7/21)
- Posted season-highs of 15 rebounds, 3 blocks and 32 minutes vs. lowa State (2/23/21) in first game back from 21-day break
- Scored career-high 19 points (8-9 FGs) in comeback from 9 points down to win at Oklahoma State (1/23/21)
- Grabbed 10 rebounds and had highlight-reel chasedown block in win over No. 9 Kansas (1/18/21)
- Posted 15 rebounds, 8 points, 4 assists and 3 blocks in 27 minutes vs. Washington (11/29/20)
- Twice has posted as many rebounds as all opposing players combined 11/29/20 vs. Washington (15-15), 12/15/18 at Arizona (17-14)
- Has scored in double-figures 27 times during BU career, has 18 games with double-digit rebounds and 3 double-doubles
- · Has started 88 of team's last 98 games, across small forward, power forward and small-ball center
- Appeared in team-high 87 consecutive games before missing game vs. Texas Tech (3/2/20) due to knee injury late last season
- Tied career-high with 3 blocks, including potential go-ahead layup with 1.5 seconds left in win over No. 18 Butler (12/10/19)
- Had then-career-high 17 points with 8 rebounds in 29 minutes of 2019 NCAA Tournament 2nd Round vs. Gonzaga
- Went perfect 7-for-7 at foul line and posted 13 points, 8 rebounds and 3 assists in 84-83 OT win vs. Texas (2/27/17)
- Posted 2nd career double-double with career-high 15 points, 14 rebounds, 2 assists and 2 blocks in win vs. West Virginia (2/23/19)
- Had career-high 17 rebounds (9 offensive) in win at Arizona (12/15/18), out-rebounding all 9 Arizona players combined (14 rebounds)
- Played in all but one game vs. NCAA teams during BU career (missed vs. Randall in 2017-18 and vs. TTU in 2018-19)
- Committed to Baylor in September 2013, more than two years before signing day

2020-21 GAME	-BY-G/	ME											
OPPONENT	DATE	GS	MIN	FG	3FG	FT	OR-DR-TR	PF	Α	Т	В	S	PTS
vs. Louisiana-Lafayette	11/28	*	15	2-2	0-0	1-3	1-1-2	3	2	1	0	3	5
vs. Washington	11/29	*	27	4-8	0-0	0-0	7-8-15	2	4	4	3	0	8
vs. #5 Illinois	12/2	*	27	2-7	0-0	2-2	4-3-7	1	1	0	1	1	6
SFA	12/9	*	22	2-6	0-1	0-0	1-5-6	4	0	4	0	3	4
at Kansas State	12/19	*	19	3-4	0-0	1-2	2-0-2	2	0	1	0	2	7
Arkansas Pine-Bluff	12/21	*	11	2-5	0-0	0-0	1-4-5	0	1	0	2	1	4
Central Arkansas	12/29	*	20	1-7	0-2	0-0	0-1-1	3	2	0	1	0	2
Alcorn State	12/30	*	17	2-5	0-1	1-2	1-0-1	2	2	0	0	2	5
at Iowa State	1/2	*	22	3-5	0-0	0-3	1-4-5	4	2	1	2	0	6
Oklahoma	1/6	*	16	0-3	0-0	1-2	2-6-8	0	3	1	1	0	1
at TCU	1/9	*	25	2-4	0-0	5-6	2-4-6	4	0	2	0	0	9
at #15 Texas Tech	1/16	*	30	1-1	0-0	2-2	2-3-5	4	0	2	1	3	4
#9 Kansas	1/18	*	29	2-5	0-0	0-0	1-9-10	4	1	0	1	0	4
at Oklahoma State	1/23	*	27	8-9	0-0	3-6	3-2-5	3	1	0	2	2	19
Kansas State	1/27	*	24	4-6	0-1	0-0	1-4-5	1	1	1	1	3	8
Auburn	1/30	*	21	0-3	0-0	2-4	1-1-2	3	1	1	2	1	2
at #6 Texas	2/2	*	24	3-7	0-0	0-0	3-3-6	3	1	1	0	0	6
Iowa State	2/23	*	32	1-2	0-0	1-3	8-7-15	2	0	2	3	2	3
at #17 Kansas	2 27	*	27	3-6	0-0	2-8	5-1-6	2	3	0	0	2	8
at #6 West Virginia	3/2	*	34	3-4	0-0	1-4	5-3-8	3	2	0	2	2	7
#17 Oklahoma State	3/4	*	27	2-4	0-0	0-0	1-3-4	4	1	0	1	0	4
#18 Texas Tech	3/7	*	28	4-8	0-0	2-3	5-10-15	2	2	0	0	0	10
vs. Kansas State	3/11	*	28	0-3	0-0	2-2	7-3-10	3	6	3	0	2	2
vs. #12 Oklahoma State	3/12	*	29	4-10	0-0	1-2	8-7-15	4	1	1	0	0	9

VITAL'S	CAREER:	STATS															
YEAR	GP-GS	MIN-AVG	FG-A	PCT	3FG-A	PCT	FT-A	PCT	OFF-DEF-TOT	AVG	PF-D	Α	TO	В	S	TP	AVG
2016-17 (FR	.)	-redshirt-															
2017-18 (RF	R.) 33-18	786-23.8	87-181	.481	1-10	.100	47-93	.505	75-109-184	5.6	73-0	71	68	21	26	222	6.7
2018-19 (SO	.) 34-34	943-27.7	89-192	.464	4-22	.182	64-121	.529	121-124-245	7.2	99-4	68	61	31	35	246	7.2
2019-20 (JR	.) 29-23	755-26.0	73-159	.459	2-17	.118	28-67	.418	85-96-181	6.2	78-3	53	41	17	50	176	6.1
2020-21 (SR	.) 24-24	582-24.2	58-124	.468	0-5	.000	27-54	.500	72-92-164	6.8	63-0	37	25	23	29	143	6.0
CAREER	120-99	3066-25.6	307-656	.468	7-54	.130	166-335	.496	353-421-774	6.5	313-7	229	195	92	140	787	6.6

# 2020-21 SEASON STATISTICS



## 2020-21 Baylor Men's Basketball Combined Team Statistics All games

Page 1/1 **as of Mar 13, 2021** 

Game Records				
Record	Overall	Home	Away	Neutral
ALL GAMES	22-2	11-0	7-1	4-1
CONFERENCE	13-1	6-0	7-1	0-0
NON-CONFERENCE	9-1	5-0	0-0	4-1

Score by Periods				
Team	1st	2nd	ОТ	тот
Baylor	956	1056	13	2025
Opponents	707	879	8	1594

					Total		3-Poi	nt	F-Thre	ow		Rebo	unds									
NO.	Player	GP-GS	MIN	AVG	FG-FGA	FG%	3FG-FGA	3FG%	FT-FTA	FT%	OFF	DEF	TOT	AVG	PF	DQ	Α	то	BLK	STL	PTS	AVG
12	BUTLER, Jared	24-24	716:33	29.9	147-301	.488	63-147	.429	54-69	.783	10	68	78	3.3	58	3	114	73	10	49	411	17.1
31	TEAGUE, MaCio	24-24	758:15	31.6	142-292	.486	49-125	.392	55-65	.846	35	65	100	4.2	19	0	40	29	5	21	388	16.2
45	MITCHELL, Davion	24-24	785:29	32.7	124-241	.515	55-119	.462	36-53	.679	12	51	63	2.6	59	0	130	63	7	47	339	14.1
10	FLAGLER, Adam	22-0	498:13	22.6	67-151	.444	34-88	.386	23-28	.821	19	33	52	2.4	33	0	32	17	0	15	191	8.7
24	MAYER, Matthew	24-0	355:46	14.8	72-145	.497	24-57	.421	23-41	.561	23	62	85	3.5	35	0	24	29	7	27	191	8.0
23	TCHAMWA TCHATCHOUA, Jonathan	23-0	454:39	19.8	63-107	.589	0-0	.000	27-35	.771	46	77	123	5.3	50	0	8	25	18	12	153	6.7
11	VITAL, Mark	24-24	581:33	24.2	58-124	.468	0-5	.000	27-54	.500	72	92	164	6.8	63	0	37	25	23	29	143	6.0
4	CRYER, LJ	16-0	188:55	11.8	21-50	.420	16-39	.410	8-12	.667	2	7	9	0.6	7	0	15	9	0	10	66	4.1
0	THAMBA, Flo	24-24	347:51	14.5	31-50	.620	0-0	.000	23-39	.590	40	56	96	4.0	63	0	4	16	17	3	85	3.5
32	LOVEDAY, Zach	9-0	54:04	6.0	12-17	.706	1-2	.500	3-4	.750	4	10	14	1.6	8	0	1	1	3	1	28	3.1
5	TURNER, Jordan	8-0	46:56	5.9	5-17	.294	5-8	.625	5-6	.833	4	9	13	1.6	11	1	3	2	0	0	20	2.5
35	PATERSON, Mark	8-0	17:56	2.2	4-9	.444	1-1	1.000	1-2	.500	3	4	7	0.9	6	0	0	1	0	1	10	1.3
13	MOFFATT, Jackson	8-0	18:49	2.4	0-9	.000	0-2	.000	0-1	.000	2	3	5	0.6	0	0	1	2	0	0	0	0.0
Tea	am										37	29	66					6				
To	tal	24	4825		746-1513	.493	248-593	.418	285-409	.697	309	566	875	36.5	412	4	409	298	90	215	2025	84.4
Op	ponents	24	4825		575-1329	.433	155-456	.340	289-421	.686	254	515	769	32.0	401	10	297	416	92	148	1594	66.4

### **Team Statistics**

	BAYLOR	OPF
Scoring	2025	1594
Points per game	84.4	66.4
Scoring margin	+18.0	-
Field goals-att	746-1513	575-1329
Field goal pct	.493	.433
3 point fg-att	248-593	155-456
3-point FG pct	.418	.340
3-pt FG made per game	10.3	6.5
Free throws-att	285-409	289-421
Free throw pct	.697	.686
F-Throws made per game	11.9	12.0
Rebounds	875	769
Rebounds per game	36.5	32.0
Rebounding margin	+4.4	-
Assists	409	297
Assists per game	17.0	12.4
Turnovers	298	416
Turnovers per game	12.4	17.3
Turnover margin	+4.9	-
Assist/turnover ratio	1.4	0.7
Steals	215	148
Steals per game	9.0	6.2
Blocks	90	92
Blocks per game	3.8	3.8
Winning streak	0	-
Home win streak	11	-
Attendance	23500	19589
Home games-Avg/Game	11-2136	8-2449
Neutral site-Avg/Game	-	5-1358

### **Team Results**

Date	Opponent		Score	Att.
11/28/2020	vs Louisiana	W	112-82	0
11/29/2020	vs Washington	W	86-52	0
12/02/2020	vs Illinois	w	82-69	0
12/09/2020	SFA	W	83-52	2350
12/19/2020	at Kansas St.	w	100-69	848
12/21/2020	ArkPine Bluff	W	99-42	2350
12/29/2020	Central Ark.	w	93-56	0
12/30/2020	Alcorn	W	105-76	2350
01/02/2021	at Iowa St.	w	76-65	1318
01/06/2021	Oklahoma	W	76-61	2350
01/09/2021	at TCU	w	67-49	1891
01/16/2021	at Texas Tech	l w	68-60	4250
01/18/2021	Kansas	w	77-69	2350
01/23/2021	at Oklahoma St.	w	81-66	3350
01/27/2021	Kansas St.	w	107-59	2350
01/30/2021	Auburn	W	84-72	2350
02/02/2021	at Texas	w	83-69	2532
02/23/2021	Iowa St.	W	77-72	2350
02/27/2021	at Kansas	L	58-71	2600
03/02/2021	at West Virginia	Wot	94-89	2800
03/04/2021	Oklahoma St.	w	81-70	2350
03/07/2021	Texas Tech	w	88-73	2350
03/11/2021	vs Kansas St.	W	74-68	3491
03/12/2021	vs Oklahoma St.	L	74-83	3298

# **2020-21 BIG 12 STATISTICS**



## 2020-21 Baylor Men's Basketball Combined Team Statistics In Conference games

Page 1/1 as of Mar 13, 2021

Game Records				
Record	Overall	Home	Away	Neutral
ALL GAMES	13-1	6-0	7-1	0-0
CONFERENCE	13-1	6-0	7-1	0-0
NON-CONFERENCE	0-0	0-0	0-0	0-0

. :	Score by Periods				
[	Team	1st	2nd	ОТ	тот
	Baylor	528	592	13	1133
H	Opponents	418	516	8	942

	BI				Tota	ı	3-Poi	nt	F-Thro	w		Rebo	ounds									
NO.	Player	GP-GS	MIN	AVG	FG-FGA	FG%	3FG-FGA	3FG%	FT-FTA	FT%	OFF	DEF	тот	AVG	PF	DQ	Α	то	BLK	STL	PTS	AVG
12	BUTLER, Jared	14-14	447:29	32.0	87-173	.503	43-96	.448	35-47	.745	6	42	48	3.4	40	3	70	45	5	32	252	18.0
31	TEAGUE, MaCio	14-14	463:08	33.1	82-173	.474	32-73	.438	29-36	.806	19	42	61	4.4	15	0	26	19	5	15	225	16.1
45	MITCHELL, Davion	14-14	487:21	34.8	80-160	.500	35-78	.449	20-30	.667	5	27	32	2.3	37	0	63	35	3	23	215	15.4
24	MAYER, Matthew	14-0	212:34	15.2	38-79	.481	10-29	.345	14-25	.560	12	41	53	3.8	24	0	12	20	1	15	100	7.1
10	FLAGLER, Adam	13-0	289:38	22.3	31-80	.388	16-46	.348	14-18	.778	9	17	26	2.0	19	0	14	10	0	9	92	7.1
11	VITAL, Mark	14-14	362:57	25.9	39-68	.574	0-1	.000	18-39	.462	41	59	100	7.1	38	0	17	11	14	16	96	6.9
23	TCHAMWA TCHATCHOUA, Jonathan	13-0	259:06	19.9	30-55	.545	0-0	.000	10-13	.769	18	32	50	3.8	27	0	4	14	11	11	70	5.4
0	THAMBA, Flo	14-14	193:40	13.8	19-27	.704	0-0	.000	13-21	.619	22	26	48	3.4	39	0	2	11	8	2	51	3.6
32	LOVEDAY, Zach	3-0	09:46	3.3	3-4	.750	1-1	1.000	1-2	.500	3	2	5	1.7	3	0	1	0	1	0	8	2.7
4	CRYER, LJ	9-0	76:16	8.5	7-17	.412	5-13	.385	0-0	.000	0	4	4	0.4	1	0	5	3	0	3	19	2.1
35	PATERSON, Mark	3-0	06:58	2.3	2-3	.667	0-0	.000	1-2	.500	2	2	4	1.3	2	0	0	0	0	0	5	1.7
5	TURNER, Jordan	2-0	10:08	5.1	0-4	.000	0-0	.000	0-0	.000	1	2	3	1.5	2	0	0	1	0	0	0	0.0
13	MOFFATT, Jackson	3-0	05:59	2.0	0-2	.000	0-1	.000	0-0	.000	1	1	2	0.7	0	0	0	2	0	0	0	0.0
Tea	am										27	19	46					5				
Tot	tal	14	2825		418-845	.495	142-338	.420	155-233	.665	166	316	482	34.4	247	3	214	176	48	126	1133	80.9
Op	ponents	14	2825		342-766	.446	95-272	.349	163-238	.685	148	298	446	31.9	236	5	176	228	55	88	942	67.3

### **Team Statistics**

	BAYLOR	OPP
Scoring	1133	942
Points per game	80.9	67.3
Scoring margin	+13.6	-
Field goals-att	418-845	342-766
Field goal pct	.495	.446
3 point fg-att	142-338	95-272
3-point FG pct	.420	.349
3-pt FG made per game	10.1	6.8
Free throws-att	155-233	163-238
Free throw pct	.665	.685
F-Throws made per game	11.1	11.6
Rebounds	482	446
Rebounds per game	34.4	31.9
Rebounding margin	+2.6	-
Assists	214	176
Assists per game	15.3	12.6
Turnovers	176	228
Turnovers per game	12.6	16.3
Turnover margin	+3.7	-
Assist/turnover ratio	1.2	0.8
Steals	126	88
Steals per game	9.0	6.3
Blocks	48	55
Blocks per game	3.4	3.9
Winning streak	3	-
Home win streak	6	-
Attendance	14100	19589
Home games-Avg/Game	6-2350	8-2449
Neutral site-Avg/Game	-	0-0

### **Team Results**

Date	Opponent		Score	Att.
12/19/2020	at Kansas St.	W	100-69	848
01/02/2021	at Iowa St.	W	76-65	1318
01/06/2021	Oklahoma	W	76-61	2350
01/09/2021	at TCU	W	67-49	1891
01/16/2021	at Texas Tech	W	68-60	4250
01/18/2021	Kansas	W	77-69	2350
01/23/2021	at Oklahoma St.	W	81-66	3350
01/27/2021	Kansas St.	W	107-59	2350
02/02/2021	at Texas	W	83-69	2532
02/23/2021	Iowa St.	W	77-72	2350
02/27/2021	at Kansas	L	58-71	2600
03/02/2021	at West Virginia	Wot	94-89	2800
03/04/2021	Oklahoma St.	W	81-70	2350
03/07/2021	Texas Tech	W	88-73	2350

# **2021 BIG 12 CHAMPIONSHIP STATISTICS**



## 2020-21 Baylor Men's Basketball Combined Team Statistics Specific games

Page 1/1 as of Mar 13, 2021

ame Records

Record	Overall	Home	Away	Neutral
ALL GAMES	1-1	0-0	0-0	1-1
CONFERENCE	0-0	0-0	0-0	0-0
NON-CONFERENCE	1-1	0-0	0-0	1-1

Score by Periods

Team	1st	2nd	ОТ	тот
Baylor	66	82	0	148
Opponents	69	82	0	151

**Team Box Score** 

Na	Player				Tota	al	3-Poi	int	F-Th	row		Rebo	und	S								
NO.	riayer	GP-GS	MIN	AVG	FG-FGA	FG%	3FG-FGA	3FG%	FT-FTA	FT%	OFF	DEF	тот	AVG	PF	DQ	Α	то	BLK	STL	PTS	AVG
31	TEAGUE, MaCio	2-2	72:03	36.0	17-32	.531	5-14	.357	2-2	1.000	3	6	9	4.5	3	0	2	0	0	2	41	20.5
45	MITCHELL, Davion	2-2	71:17	35.6	13-26	.500	5-13	.385	5-8	.625	0	3	3	1.5	3	0	5	8	0	5	36	18.0
12	BUTLER, Jared	2-2	60:55	30.5	12-27	.444	3-12	.250	7-7	1.000	0	7	7	3.5	8	0	5	11	1	2	34	17.0
11	VITAL, Mark	2-2	57:29	28.7	4-13	.308	0-0	.000	3-4	.750	15	10	25	12.5	7	0	7	4	0	2	11	5.5
23	TCHAMWA TCHATCHOUA, Jonathan	2-0	39:08	19.6	3-5	.600	0-0	.000	2-2	1.000	5	4	9	4.5	6	0	1	5	2	0	8	4.0
24	MAYER, Matthew	2-0	26:21	13.2	3-9	.333	2-6	.333	0-0	.000	0	3	3	1.5	1	0	2	2	1	2	8	4.0
0	THAMBA, Flo	2-2	32:18	16.2	2-4	.500	0-0	.000	2-2	1.000	3	4	7	3.5	7	0	0	2	4	0	6	3.0
10	FLAGLER, Adam	2-0	40:29	20.2	1-8	.125	0-5	.000	2-2	1.000	0	4	4	2.0	2	0	3	1	0	0	4	2.0
Tea	am										1	3	4									
Tot	tal	2	400		55-124	.444	15-50	.300	23-27	.852	27	44	71	35.5	37	0	25	33	8	13	148	74.0
Op	ponents	2	400		50-113	.442	14-35	.400	37-46	.804	22	44	66	33.0	26	0	26	30	8	16	151	75.5

### **Team Statistics**

	BAYLOR	OPP
Scoring	148	151
Points per game	74.0	75.5
Scoring margin	-1.5	-
Field goals-att	55-124	50-113
Field goal pct	.444	.442
3 point fg-att	15-50	14-35
3-point FG pct	.300	.400
3-pt FG made per game	7.5	7.0
Free throws-att	23-27	37-46
Free throw pct	.852	.804
F-Throws made per game	11.5	18.5
Rebounds	71	66
Rebounds per game	35.5	33.0
Rebounding margin	+2.5	-
Assists	25	26
Assists per game	12.5	13.0
Turnovers	33	30
Turnovers per game	16.5	15.0
Turnover margin	-1.5	-
Assist/turnover ratio	0.8	0.9
Steals	13	16
Steals per game	6.5	8.0
Blocks	8	8
Blocks per game	4.0	4.0
Winning streak	0	-
Home win streak	0	-
Attendance	0	0
Home games-Avg/Game	0-0	0-0
Neutral site-Avg/Game	-	2-3395

### **Team Results**

Date	Opponent		Score	Att.
03/11/2021	vs Kansas St.	w	74-68	3491
03/12/2021	vs Oklahoma St.	L	74-83	3298

# 2020-21 TEAM GAME-BY-GAME



## 2020-21 Baylor Men's Basketball Team Game-by-Game All games

Page 1/1 as of Mar 13, 2021

				Total		3-Point	ers	Free th	rows		Rebo	ounds	}							
Opponent	Date	Score		FG-FGA	PCT	3FG-FGA	PCT	FT-FTA	PCT	OFF	DEF	тот	AVG	PF	Α	то	BLK	STL	PTS	AVG
vs Louisiana	11/28/2020	112-82	W	45-80	.563	15-27	.556	7-13	.538	15	26	41	41.0	15	25	10	1	12	112	112.0
vs Washington	11/29/2020	86-52	W	34-67	.507	13-29	.448	5-11	.455	21	29	50	45.5	14	21	16	6	3	86	99.0
vs Illinois	12/02/2020	82-69	W	30-66	.455	7-18	.389	15-24	.625	16	22	38	43.0	16	14	7	4	7	82	93.3
SFA	12/09/2020	83-52	W	25-51	.490	9-20	.450	24-27	.889	7	21	28	39.3	22	20	20	4	14	83	90.8
at Kansas St.	12/19/2020	100-69	W	37-64	.578	15-32	.469	11-18	.611	16	25	41	39.6	14	24	12	1	9	100	92.6
ArkPine Bluff	12/21/2020	99-42	W	37-71	.521	11-23	.478	14-17	.824	13	29	42	40.0	14	25	5	4	9	99	93.7
Central Ark.	12/29/2020	93-56	W	37-74	.500	13-30	.433	6-8	.750	9	34	43	40.4	9	25	10	3	14	93	93.6
Alcorn	12/30/2020	105-76	W	34-63	.540	12-28	.429	25-31	.806	18	19	37	40.0	23	23	12	5	10	105	95.0
at Iowa St.	01/02/2021	76-65	W	26-55	.473	4-19	.211	20-29	.690	9	25	34	39.3	15	10	17	6	13	76	92.9
Oklahoma	01/06/2021	76-61	W	28-58	.483	10-24	.417	10-12	.833	12	29	41	39.5	17	13	13	5	5	76	91.2
at TCU	01/09/2021	67-49	W	25-55	.455	6-19	.316	11-19	.579	9	23	32	38.8	20	17	10	3	10	67	89.0
at Texas Tech	01/16/2021	68-60	W	23-55	.418	9-24	.375	13-22	.591	12	25	37	38.7	18	6	16	3	8	68	87.3
Kansas	01/18/2021	77-69	W	28-52	.538	9-19	.474	12-13	.923	10	19	29	37.9	17	14	18	3	10	77	86.5
at Oklahoma St.	01/23/2021	81-66	W	31-65	.477	10-24	.417	9-14	.643	13	21	34	37.6	19	19	10	9	10	81	86.1
Kansas St.	01/27/2021	107-59	W	41-71	.577	17-28	.607	8-11	.727	13	28	41	37.9	20	23	13	4	14	107	87.5
Auburn	01/30/2021	84-72	W	31-72	.431	11-30	.367	11-18	.611	17	26	43	38.2	15	17	9	7	7	84	87.3
at Texas	02/02/2021	83-69	W	34-58	.586	11-21	.524	4-4	1.000	5	21	26	37.5	18	13	12	1	10	83	87.0
Iowa St.	02/23/2021	77-72	W	27-62	.435	8-25	.320	15-21	.714	14	22	36	37.4	11	10	12	4	9	77	86.4
at Kansas	02/27/2021	58-71	L	23-66	.348	6-26	.231	6-16	.375	13	15	28	36.9	23	10	3	1	5	58	84.9
at West Virginia	03/02/2021	94-89	Wot	36-70	.514	13-31	.419	9-14	.643	14	17	31	36.6	22	16	14	3	8	94	85.4
Oklahoma St.	03/04/2021	81-70	W	30-59	.508	9-22	.409	12-18	.667	12	20	32	36.4	14	20	14	3	11	81	85.2
Texas Tech	03/07/2021	88-73	W	29-55	.527	15-24	.625	15-22	.682	14	26	40	36.5	19	19	12	2	4	88	85.3
vs Kansas St.	03/11/2021	74-68	W	26-49	.531	9-22	.409	13-14	.929	8	22	30	36.3	17	14	21	4	8	74	84.8
vs Oklahoma St.	03/12/2021	74-83	L	29-75	.387	6-28	.214	10-13	.769	19	22	41	36.5	20	11	12	4	5	74	84.4
Total		2025		746-1513	.493	248-593	.418	285-409	.697	309	566	875	36.5	412	409	298	90	215	2025	84.4
Opponents		1594		575-1329	.433	155-456	.340	289-421	.686	254	515	769	32.0	401	297	416	92	148	1594	66.4

# 2020-21 OPPONENT GAME-BY-GAME



## 2020-21 Baylor Men's Basketball Opponents Game-by-Game All games

Page 1/1 as of Mar 13, 2021

				Total		3-Point	ers	Free thr	ows		Rebo	ounds								
Opponent	Date	Score		FG-FGA	PCT		PCT	FT-FTA	PCT	OFF		TOT	AVG	PF	Α	то	BLK	STL	PTS	AVG
vs Louisiana	11/28/2020	112-82	W	32-61	.525	6-19	.316	12-16	.750	6	23	29	29.0	15	12	19	3	5	82	82.0
vs Washington	11/29/2020	86-52	W	19-52	.365	5-24	.208	9-12	.750	5	14	19	24.0	14	12	14	6	8	52	67.0
vs Illinois	12/02/2020	82-69	W	26-59	.441	7-18	.389	10-16	.625	11	24	35	27.7	20	16	12	4	3	69	67.7
SFA	12/09/2020	83-52	W	18-44	.409	1-9	.111	15-27	.556	12	21	33	29.0	26	4	35	4	10	52	63.8
at Kansas St.	12/19/2020	100-69	W	28-59	.475	6-21	.286	7-15	.467	12	13	25	28.2	13	18	14	0	7	69	64.8
ArkPine Bluff	12/21/2020	99-42	W	15-53	.283	3-11	.273	9-13	.692	12	23	35	29.3	17	8	23	3	1	42	61.0
Central Ark.	12/29/2020	93-56	W	21-60	.350	12-26	.462	2-5	.400	7	28	35	30.1	11	16	24	4	5	56	60.3
Alcorn	12/30/2020	105-76	W	24-53	.453	6-17	.353	22-33	.667	14	14	28	29.9	21	10	18	1	9	76	62.3
at Iowa St.	01/02/2021	76-65	W	26-54	.481	6-15	.400	7-11	.636	6	24	30	29.9	26	9	21	3	11	65	62.6
Oklahoma	01/06/2021	76-61	W	22-61	.361	4-24	.167	13-14	.929	11	19	30	29.9	15	14	10	4	8	61	62.4
at TCU	01/09/2021	67-49	W	15-45	.333	6-19	.316	13-18	.722	11	27	38	30.6	16	10	22	3	8	49	61.2
at Texas Tech	01/16/2021	68-60	W	22-62	.355	6-24	.250	10-14	.714	18	24	42	31.6	20	5	20	9	8	60	61.1
Kansas	01/18/2021	77-69	W	25-52	.481	10-19	.526	9-12	.750	9	14	23	30.9	16	18	15	3	5	69	61.7
at Oklahoma St.	01/23/2021	81-66	W	23-54	.426	4-10	.400	16-25	.640	15	22	37	31.4	13	12	16	6	6	66	62.0
Kansas St.	01/27/2021	107-59	W	18-52	.346	5-21	.238	18-24	.750	5	18	23	30.8	16	10	21	0	8	59	61.8
Auburn	01/30/2021	84-72	W	28-68	.412	6-25	.240	10-15	.667	17	26	43	31.6	15	17	13	4	3	72	62.4
at Texas	02/02/2021	83-69	W	28-51	.549	10-22	.455	3-14	.214	8	19	27	31.3	9	13	17	5	6	69	62.8
Iowa St.	02/23/2021	77-72	W	29-60	.483	10-21	.476	4-5	.800	9	26	35	31.5	22	15	17	4	6	72	63.3
at Kansas	02/27/2021	58-71	L	25-49	.510	3-16	.188	18-26	.692	14	34	48	32.4	15	11	14	7	1	71	63.7
at West Virginia	03/02/2021	94-89	Wot	26-56	.464	9-23	.391	28-32	.875	13	23	36	32.6	17	14	16	5	6	89	65.0
Oklahoma St.	03/04/2021	81-70	W	28-52	.538	7-19	.368	7-11	.636	7	18	25	32.2	17	14	18	1	3	70	65.2
Texas Tech	03/07/2021	88-73	W	27-59	.458	9-18	.500	10-17	.588	10	17	27	32.0	21	13	7	5	5	73	65.6
vs Kansas St.	03/11/2021	74-68	W	22-54	.407	8-20	.400	16-20	.800	13	15	28	31.8	15	15	17	0	11	68	65.7
vs Oklahoma St.	03/12/2021	74-83	L	28-59	.475	6-15	.400	21-26	.808	9	29	38	32.0	11	11	13	8	5	83	66.4
Total		1594		575-1329	.433	155-456	.340	289-421	.686	254	515	769	32.0	401	297	416	92	148	1594	66.4
Baylor		2025		746-1513	.493	248-593	.418	285-409	.697	309	566	875	36.5	412	409	298	90	215	2025	84.4

# **CAREER NCAA POSTSEASON STATS**

<b>JARED</b> E	BUTLER															В	AYLOR
YEAR	GP-GS	MIN-AVG	FG-A	PCT	3FG-A	PCT	FT-A	PCT	OFF-DEF-TOT	AVG	PF-D	Α	T0	В	S	TP	AVG
2019 (NCAA)	2-2	65-32.5	9-24	.375	5-17	.294	2-4	.500	1-7-8	4.0	4-0	5	4	0	3	25	12.5
CAREER	2-2	65-32.5	9-24	.375	5-17	.294	2-4	.500	1-7-8	4.0	4-0	5	4	0	3	25	12.5
MATTHE	W MA	YER														В	AYLOR
YEAR	GP-GS	MIN-AVG	FG-A	PCT	3FG-A	PCT	FT-A	PCT	OFF-DEF-TOT	AVG	PF-D	Α	TO	В	S	TP	AVG
2019 (NCAA)	2-0	7-3.5	1-1	1.000	0-0	.000	0-0	.000	0-0-0	0.0	0-0	0	1	0	0	2	1.0
CAREER	2-0	7-3.5	1.1	1.000	0-0	.000	0-0	.000	0-0-0	0.0	0-0	0	1	0	0	2	1.0
DAVION	MITCH	IELL														Α	UBURN
YEAR	GP-GS	MIN-AVG	FG-A	PCT	3FG-A	PCT	FT-A	PCT	OFF-DEF-TOT	AVG	PF-D	Α	T0	В	S	TP	AVG
2018 (NCAA)	2-0	37-18.5	3-8	.375	0-3	.000	0-2	.000	0-1-1	0.5	5-0	2	0	0	1	6	3.0
CAREER	2-0	37-18.5	3-8	.375	0-3	.000	0-2	.000	0-1-1	0.5	5-0	2	0	0	1	6	3.0
FLO THA	MBA															В	AYLOR
YEAR	GP-GS	MIN-AVG	FG-A	PCT	3FG-A	PCT	FT-A	PCT	OFF-DEF-TOT	AVG	PF-D	Α	T0	В	S	TP	AVG
2019 (NCAA)	2-0	11-5.5	0-0	.000	0-0	.000	0-0	.000	1-0-1	0.5	2-0	1	0	1	0	0	0.0
CAREER	2-0	11-5.5	0-0	.000	0-0	.000	0-0	.000	1-0-1	0.5	2-0	1	0	1	0	0	0.0
MARK V	ITAL															В	AYLOR
YEAR	GP-GS	MIN-AVG	FG-A	PCT	3FG-A	PCT	FT-A	PCT	OFF-DEF-TOT	AVG	PF-D	Α	T0	В	S	TP	AVG
2018 (NIT)	2-2	46-23.0	2-6	.333	0-2	.000	2-4	.500	5-7-12	6.0	4-0	3	2	0	0	6	6.0
2019 (NCAA)	2-2	53-26.5	9-11	.818	0-0	.000	3-4	.750	9-5-14	7.0	9-1	4	2	1	2	21	10.5
CAREER-NCA	A 2-2	53-26.5	9-11	.818	0-0	.000	3-4	.750	9-5-14	7.0	9-1	4	2	1	2	21	10.5
CAREER-ALL	4-4	99-24.8	11-17	.647	0-2	.000	5-8	.625	14-12-26	6.5	13-1	7	4	1	2	27	6.8

## NCAA TOURNAMENT RECORDS

## **BAYLOR INDIVIDUAL**

### **GAME**

Minutes: 39, three times - Darryl Middleton vs. Memphis, 3/17/88;

Brady Heslip vs. South Dakota State, 3/15/12;

Brady Heslip vs. Colorado, 3/17/12

**Points**: 28 - Taurean Prince vs. Yale, 3/17/16

Field Goals Made: 12 — Taurean Prince vs. Yale, 3/17/16 Field Goals Attempted: 24 — Taurean Prince vs. Yale, 3/17/16

Field Goal Percentage (min. 5 made): 87.5 — Perry Jones III vs. Xavier, 3/23/12 [7-of-8]

3-Point Field Goals Made: 9 — Brady Heslip vs. Colorado, 3/17/12

**3-Point Field Goals Attempted**: 12 — Brady Heslip vs. Colorado, 3/17/12 [9 made] **3-Point Percentage (min. 4 made)**: 80.0 — Kenny Chery vs. Creighton, 3/23/14 [4-of-5]

Free Throws Made: 10 — Brady Heslip vs. Nebraska, 3/21/14 [10 attempts]
Free Throws Attempted: 10 — Brady Heslip vs. Nebraska, 3/21/14 [10 made]

Free Throw Percentage (min 8 attempts):

100.0 - Brady Heslip vs. Nebraska, 3/21/14 [10-of-10]

100.0 — Curtis Jerrells vs. Purdue, 3/20/08 [9-of-9]

100.0 — Quincy Acy vs. Kentucky, 3/25/12 [8-of-8]

Rebounds: 15, twice — Quincy Acy vs. Xavier, 3/23/11; Taurean Prince vs. Georgia State, 3/19/15

Offensive Rebounds: 7 — Ekpe Udoh vs. Duke, 3/28/10

Defensive Rebounds: 13 — Quincy Acy vs. Xavier, 3/23/11

Assists: 10, twice - Pierre Jackson vs. Colorado, 3/17/12; Pierre Jackson vs. Xavier, 3/23/12

**Blocked Shots**: 5 — Ekpe Udoh vs. Duke, 3/28/10 **Steals**: 5 — Pierre Jackson vs. Colorado, 3/17/12

Turnovers: 6 — LaceDarius Dunn vs. Old Dominion, 3/20/10

### **CAREER**

Games: 8, four times — Quincy Acy, 2008-12; Anthony Jones, 2008-12; A.J. Walton, 2009-13; Ishmail Wainright, 2013-17

Games Started: 7 - Brady Heslip, 2011-14

Minutes: 222 — Quincy Acy, 2008-12 [eight games]

Minutes Per Game (min. 2 games): 35.5 — Tweety Carter, 2006-10 [142 minutes in four games]

Points: 99 — LaceDarius Dunn, 2007-11 [five games]

Points Per Game (min. 2 games): 19.8 — LaceDarius Dunn, 2007-11 [99 points in five games]

Field Goals Made: 34, twice — LaceDarius Dunn, 2007-11; Quincy Acy, 2008-12

Field Goals Attempted: 67 — LaceDarius Dunn, 2007-11

Field Goal Percentage (min. 5 made/game): 56.1 — Johnathan Motley, 2014-17 [32-of-57]

**3-Point Field Goals Made**: 22 — Brady Heslip, 2011-14 [44 attempts]

3-Point Field Goals Attempted: 44 — Brady Heslip, 2011-14 [22 attempts]

 $\textbf{3-Point Percentage (min. 2 made/game)}: 50.0- Brady \ \textit{Heslip, 2011-14}\ [22-\textit{of-44}]$ 

Free Throws Made: 23 — Quincy Acy, 2008-12 [25 attempts]

 $\textbf{Free Throws Attempted: } 25-\text{Quincy Acy, } 2008\text{-}12\ [23\ \text{made}]$ 

 $\textbf{Free Throw Percentage (min. 2.5 made/game)}: 92.0 - \textit{Quincy Acy, } 2008-12 \ [23-of-25]$ 

Rebounds: 59 — Quincy Acy, 2008-12

Rebounds Per Game: 9.5 — Ekpe Udoh, 2009-10 [38 rebounds in four games]

Assists: 27 — Pierre Jackson, 2011-13

Assists Per Game (min. 2 games): 6.8 — Pierre Jackson, 2011-13 [27 assists in four games]

Blocked Shots: 9 — Ekpe Udoh, 2009-10

 $\textbf{Blocked Shots Per Game (min. 2 games)}: 2.3-\texttt{Ekpe Udoh}, 2009-10 \ [9 \ \texttt{blocks in four games}]$ 

Steals: 11 - Pierre Jackson, 2011-13

 $\textbf{Steals Per Game (min. 2 games)}: 2.8 - Pierre \ Jackson, \ 2011\cdot13\ [11\ steals\ in\ four\ games]$ 

Turnovers: 15 — Johnathan Motley, 2014-17 Personal Fouls: 24 — Quincy Acy, 2008-12

Foul Outs: 2, twice — Josh Lomers, 2006-10; Johnathan Motley, 2014-17

### **BAYLOR TEAM**

### GAME

Points: 91 - vs. New Mexico State, 3/17/17

**Field Goals Made**: 35 — vs. New Mexico State, 3/17/17 **Field Goals Attempted**: 69 — vs. Purdue, 3/20/08

Field Goal Percentage: 63.8 — vs. Creighton, 3/23/14 [30-of-47]
3-Point Field Goals Made: 16 — vs. Syracuse, 3/21/19 [34 attempts]
3-Point Field Goals Attempted: 34 — vs. Syracuse, 3/21/19 [16 made]
3-Point Percentage (min. 10 made): 61.1 — vs. Creighton, 3/23/14 [11-of-18]

Free Throws Made: 38 — vs. Nebraska [48 attempted]
Free Throws Attempted: 48 — vs. Nebraska [38 made]

Free Throw Percentage (min. 10 made): .895 - vs. New Mexico State, 3/17/17 [17-of-19]

**Rebounds**: 47 - vs. Sam Houston State, 3/18/10

Offensive Rebounds: 17, twice - vs. Duke, 3/28/10; vs. Colorado, 3/17/12

**Defensive Rebounds**: 39 — vs. Sam Houston State, 3/18/10

Assists: 21 - vs. Xavier, 3/23/12Blocked Shots: 8 - vs. Duke, 3/28/10

Steals: 9, four times — vs. Memphis, 3/17/88; vs. Purdue, 3/20/08; vs. Colorado, 3/17/12;

vs. Yale, 3/17/16

Turnovers: 23 — vs. Memphis, 3/17/88 Personal Fouls: 32 — vs. Kentucky, 3/25/12

**NOTE:** NCAA Tournament Modern Era only. Baylor has played 20 NCAA Tournament games in the Modern Era — 1988 (one), 2008 (one), 2010 (four), 2012 (four), 2014 (three), 2015 (one), 2016 (one), 2017 (three) and 2019 (two).

# NCAA TOURNAMENT INDIVIDUAL HIGHS

# NCAA TOURNAMENT (MODERN ERA) BAYLOR INDIVIDUAL

### **POINTS**

- 1. 28 Taurean Prince vs. Yale, 3/17/16
- 2. 27 Brady Heslip vs. Colorado, 3/17/12
  - 27 Curtis Jerrells vs. Purdue, 3/20/08
- 26 LaceDarius Dunn vs. ODU, 3/20/10
- 5. 23 LaceDarius Dunn vs. SMC, 3/26/10

### FIELD GOALS MADE

- 1. 12 Taurean Prince vs. Yale, 3/17/16
- 2. 10 Darryl Middleton vs. Memphis, 3/17/88
- 3. 9 Johnathan Motley vs. USC, 3/19/17
  - 9 Terry Maston vs. New Mexico State, 3/17/17
  - 9 Pierre Jackson vs. Kentucky, 3/25/12
  - 9 Brady Heslip vs. Colorado, 3/17/12
  - 9 LaceDarius Dunn vs. ODU, 3/20/10
  - 9 Ekpe Udoh vs. Sam Houston State, 3/18/10

### **3-POINT FIELD GOALS MADE**

- 1. 9 Brady Heslip vs. Colorado, 3/17/12
- 2. 5 King McClure vs. USC, 3/19/17
  - 5 Brady Heslip vs. Creighton, 3/23/14
  - 5 Brady Heslip vs. South Dakota St., 3/15/12
- 5. 4 Jared Butler vs. Syracuse, 3/21/19
  - 4 Makai Mason vs. Syracuse, 3/21/19
  - 4 Taurean Prince vs. Yale, 3/17/16
  - 4 Kenny Chery vs. Creighton, 3/23/14
  - 4 LaceDarius Dunn vs. Saint Mary's, 3/26/10
  - 4 LaceDarius Dunn vs. Old Dominion, 3/20/10
  - 4 Curtis Jerrells vs. Purdue, 3/20/08

### **FREE THROWS MADE**

- 1. 10 Brady Heslip vs. Nebraska, 3/21/14
- 2. 9 Curtis Jerrells vs. Purdue, 3/20/08
- 3. 8 Isaiah Austin vs. Nebraska, 3/21/14
  - 8 Quincy Acy vs. Kentucky, 3/25/12
- 5. 7 Kenny Chery vs. Wisconsin, 3/27/14

## **REBOUNDS**

- 1. 15 Taurean Prince vs. Georgia State, 3/19/15
  - 15 Quincy Acy vs. Xavier, 3/23/12
- 3. 13 Ekpe Udoh vs. Sam Houston State, 3/18/10
- . 11 Perry Jones III vs. South Dakota State, 3/15/12
- 11 Ekpe Udoh vs. Saint Mary's, 3/26/10
- 6. 10 Johnathan Motley vs. USC, 3/19/17
  - 10 Johnathan Motley vs. NMSU, 3/17/17
  - 10 Rico Gathers vs. Georgia State, 3/19/15
  - 10 Royce O'Neale vs. Creighton, 3/23/14
  - 10 Quincy Acy vs. Colorado, 3/17/12
  - 10 Ekpe Udoh vs. Duke, 3/28/10

### **ASSISTS**

- 1. 10 Pierre Jackson vs. Xavier, 3/23/12
- 10 Pierre Jackson vs. Colorado, 3/17/12
- 3. 8 Royce O'Neale vs. Creighton, 3/23/14
  - 8 Tweety Carter vs. Old Dominion, 3/20/10
  - 8 Curtis Jerrells vs. Purdue, 3/20/08

### **BLOCKED SHOTS**

- 1. 5 Ekpe Udoh vs. Duke, 3/28/10
- 2. 3 Jo Lual-Acuil Jr. vs. NMSU, 3/17/17
  - 3 Josh Lomers vs. Old Dominion, 3/20/10

### **STEALS**

- 1. 5 Pierre Jackson vs. Colorado, 3/17/12
- 2. 4 Josh Lomers vs. Old Dominion, 3/20/10
- 3. 3 Makai Mason vs. Syracuse, 3/21/19
  - 3 Ishmail Wainright vs. Yale, 3/17/16

# NCAA TOURNAMENT (MODERN ERA)

# OPPONENT INDIVIDUAL

### **POINTS**

- 1. 36 Brandon Clarke, Gonzaga, 3/23/19
- 2. 31 Makai Mason, Yale, 3/17/16
- 3. 29 Nolan Smith, Duke, 3/28/10
- 4. 28 Chimezie Metu, USC, 3/19/17
- 5. 24 Sindarius Thornwell, South Carolina, 3/24/17

### **FIELD GOALS MADE**

- 1. 15 Brandon Clarke, Gonzaga, 3/23/19
- 2. 11 Chimezie Metu, USC, 3/19/17
- 3. 10 Gilberto Clavell, Sam Houston State, 3/18/10
  - 10 Rodney Douglas, Memphis, 3/17/88
- 5. 9 Makai Mason, Yale, 3/17/16
  - 9 Nolan Smith, Duke, 3/28/10

### 3-POINT FIELD GOALS MADE

- 1. 6 Elijah Hughes, Syracuse, 3/21/19
- 2. 5 Chad White, South Dakota State, 3/15/12
  - 5 Jon Scheyer, Duke, 3/28/10
- 4. 4 Corey Kispert, Gonzaga, 3/23/19
  - 4 Sindarius Thornwell, South Carolina, 3/24/17
  - 4 Bennie Boatwright, USC, 3/19/17
  - 4 Nolan Smith, Duke, 3/28/10

### **FREE THROWS MADE**

- 1. 11 Makai Mason, Yale, 3/17/16
- 2. 9 Tu Holloway, Xavier, 3/23/12
- 3. 8 Sindarius Thornwell, South Carolina, 3/24/17
  - 8 Terran Petteway, Nebraska, 3/21/14
- 5. 7 Doron Lamb, Kentucky, 3/25/12
  - 7 Nolan Smith, Duke, 3/28/10
  - 7 Gerald Lee, Old Dominion, 3/20/10

## **REBOUNDS**

- 1. 12 Josten Crow, Sam Houston State, 3/18/10
- 2. 11 Anthony Davis, Kentucky, 3/25/12
- 3. 9 Terrence Jones, Kentucky, 3/25/12
  - 9 Lance Thomas, Duke, 3/28/10
  - 9 Omar Samhan, Saint Mary's, 3/26/10
  - 9 Brian Zoubek, Duke, 3/28/10

### **ASSISTS**

5.

- 1. 8 Corey Allmond, Sam Houston State, 3/18/10
- 2. 7 Jemerrio Jones, New Mexico State, 3/17/17
  - 7 Matthew Dellavedova, Saint Mary's, 3/26/10
  - 7 Kent Bazemore, Old Dominion, 3/20/10
  - 6 Josh Perkins, Gonzaga, 3/23/196 Jordan McLaughlin, USC, 3/19/17
  - 6 Terrence Jones, Kentucky, 3/25/12
    - Ashton Mitchell, Sam Houston State, 3/18/10

### **BLOCKED SHOTS**

- 6 Frank Kaminsky, Wisconsin, 3/27/14
  - 6 Anthony Jones, Kentucky, 3/25/12
- 3. 5 Brandon Clarke, Gonzaga, 3/23/19
  - De'Anthony Melton, USC, 3/19/17
     Terrence Jones, Kentucky, 3/25/12

### **STEALS**

4.

- 1. 5 Josten Crow, Sam Houston State, 3/18/10
- 2. 4 Andre Roberson, Colorado, 3/17/12
- 3. 3 nine players

Note: Active Baylor players in bold

40.0 vs. South Dakota St.

40.0 vs. Old Dominion

3/15/12

3/20/10

3/28/10 3/17/17 3/20/10 3/25/12 3/21/19 3/17/12

3/17/16 3/17/12 3/20/08 3/19/17 3/28/10 3/26/10 3/20/10 3/18/10

3/25/12 3/17/16 3/28/10 3/23/19 3/24/17 3/17/88

# **NCAA TOURNAMENT TEAM HIGHS**

NC.	AA TO	DURNAMENT (MODERN	ERA)	FREE	<b>THRO</b>	WS MADE		BLOC	KED :	SHOTS
POIN			<u> </u>	1.	38	vs. Nebraska	3/21/14	1.	8	vs. Duke
1.	91	vs. New Mexico State	3/17/17	2.	17	vs. Gonzaga	3/23/19	2.	7	vs. New Mexico Stat
2.	85	vs. Creighton	3/23/14		17	vs. New Mexico State	3/17/17	3.	6	vs. Old Dominion
3.	82	vs. USC	3/23/14	4.	16	vs. Kentucky	3/25/12	4.	5	vs. Kentucky
				5.	15	vs. Purdue	3/20/08	5.	4	vs. Syracuse
4.	80	vs. Colorado	3/17/12						4	vs. Colorado
5.	79	vs. Purdue	3/20/08	FRFF	THRN	WS ATTEMPTED				
				1.	48	vs. Nebraska	3/21/14	STEA	LS	
		LS MADE		2.	22	vs. Gonzaga	3/23/19	1.	9	vs. Yale
1.	35	vs. New Mexico State	3/17/17	3.	21	vs. Creighton	3/23/14		9	vs. Colorado
2.	31	vs. USC	3/19/17	4.	20	vs. South Carolina	3/24/17		9	vs. Purdue
3.	30	vs. Yale	3/17/16		20	vs. South Dakota St.	3/15/12	4.	8	vs. USC
	30	vs. Creighton	3/23/14		20	vs. Purdue	3/20/08	٦.	8	vs. Duke
5.	29	vs. Xavier	3/23/12		20	va. i uruue	3/20/00		8	vs. Saint Mary's
				ET DE	DOEN	TAOF (8418) 40 ATTER	IDTO)		8	vs. Old Dominion
IELD	GOA	LS ATTEMPTED				TAGE (MIN. 10 ATTEN			8	vs. Sam Houston St.
1.	69	vs. Purdue	3/20/08	1.	89.5		3/17/17		U	vo. oum mouston ot.
2.	68	vs. Yale	3/17/16	2.		vs. USC	3/19/17	DEDC	O NI A I	EUIII G
3.	64	vs. Kentucky	3/25/12	3.		vs. Xavier	3/23/12			L FOULS
	64	vs. Colorado	3/17/12	4.		vs. Georgia State	3/19/15	1.	32	vs. Kentucky
5.	61	vs. USC	3/19/17	5.	84.2	vs. Kentucky	3/25/12	2.	24	vs. Yale
٥.	61	vs. New Mexico State	3/17/17					3.	21	vs. Duke
	61	vs. Saint Mary's	3/26/10	REB0	UNDS			4.	20	vs. Gonzaga
	01	vs. Callit Waly s	3/20/10	1.	47	vs. Sam Houston St.	3/18/10		20	vs. USC
		DEDOCRITAGE		2.	41	vs. Colorado	3/17/12		20	vs. Memphis
		L PERCENTAGE			41	vs. Saint Mary's	3/26/10			
1.		vs. Creighton	3/23/14	4.	40	vs. Georgia State	3/19/15			
2.		vs. New Mexico State	3/17/17	5.	39	vs. New Mexico State	3/17/17			
3.	53.8	vs. Syracuse	3/21/19	٥.	00	vo. New Mexico Otate	0/17/17			
4.		vs. Old Dominion	3/20/10	A C C I	СТС					
5.	51.1	vs. Memphis	3/17/88	ASSI		v ·	0/00/40			
				1.	21	vs. Xavier	3/23/12			
-POI	NT FI	ELD GOALS MADE		2.	20	vs. Syracuse	3/21/19			
1.	16	vs. Syracuse	3/21/19	3.	19	vs. Creighton	3/23/14			
2.	11	vs. Creighton	3/23/14	4.	18	vs. Sam Houston St.	3/18/10			
	11	vs. Colorado	3/17/12	5.	16	vs. USC	3/19/17			
4.	8	vs. South Dakota St.	3/15/12		16	vs. Yale	3/17/16			
	8	vs. Saint Mary's	3/26/10							
	8	vs. Old Dominion	3/20/10	TURN	OVER	S				
	8	vs. Purdue	3/20/10	1.	23	vs. Memphis	3/17/88			
	U	vo. i uluut	3/20/00	2.	21	vs. Georgia State	3/19/15			
D0:	BIT			3.	16	vs. USC	3/24/17			
		ELD GOALS ATTEMPTED		4.	14	vs. Kentucky	3/25/12			
1.	34	vs. Syracuse	3/21/19		14	vs. Sam Houston St.	3/18/10			
2.	28	vs. Purdue	3/20/08		• •		5,10,10			
3.	21	vs. Gonzaga	3/23/19							
4.	20	vs. Colorado	3/17/12							
	20	vs. South Dakota St.	3/15/12							
	20	vs. Old Dominion	3/20/10							
	20	vs. Sam Houston St.	3/18/10							
EC I	EBLE	NTAGE (MIN. 10 ATTEM	DTC)							
<u>ги г</u> 1.		vs. Creighton	3/23/14							
		•								
2.		vs. Colorado	3/17/12							
3.		vs. Syracuse	3/21/19							
_		vs. Saint Mary's	3/26/10							
h		un South Hakata Ct	2174177							

## THE LAST TIME ...

THE LAST TIME	
THE LAST TIME A BAYLOR TEAM	
Shot 65 pct from floor	
Shot 60 pct from floor	
Shot 65 pct from 3FG	
Shot 60 pct from 3FG	
Shot less than 15 pct from 3FG	
Shot less than 10 pct from 3FG	
Made 15 3-point field goals	
Failed to make a 3FG	0-8 at Texas Tech (2/21/90)
Shot 95 pct from FT line	
Shot 90 pct from FT line	
Shot less than 40 pct from FT line	
Had 60 Rebounds	
Had 55 Rebounds	
Had 25 Offensive Rebounds	• • • • • •
Had 20 Offensive Rebounds	
Had 40 Defensive Rebounds	
Had 35 Assists	
Had 30 Assists	
Had 25 Assists	
Had 25 Turnovers	
Had 20 Turnovers	
Had fewer than 7 Turnovers	
Had 16 Steals	
Had 15 Steals	
Had 12 Steals	
Had 12 Blocked Shots	
Had 10 Blocked Shots	
Had no Blocked Shots	
Had two 20-point scorersMaCio Teague (24),	
Had two 25-point scorers Jo Lual-Acuil Jr. (31), Ma	
Had seven double-figure scorersHad six double-figure scorers	
Had all five starters score in double figures	
Had all five starters score 15+ points	
Had no players score in double figures	
Had no starters score in double figures	at Kansas State (3/3/18)
Had four players score 15+ points	
Had five players score 15+ points	
Had four players score 18+ points Had four players with 5+ assists	
Had two double-doublesMaCio Teague (23p/10r), Ja	
Had two double-figure rebounders Mark Vital (1-	
Scored 50-plus points in first half	
Scored 50-plus points in first half on road	56 at Kansas State (12/19/20)
Scored 50-plus points in second half	
Scored 50-plus points in both halves	
Scored 60-plus points in first half	
Scored 60-plus points in second half	
Scored fewer than 20 points in 1st half	
Secret fewer than 20 noints in 2nd half	19 vs. Rutlar (12/20/19)
Scored fewer than 20 points in 2nd half	
Scored fewer than 20 points in 2nd half	Louisville, trailed 32-10, won 66-63 (11/25/16)
Overcame a 20-point deficit to winvs.	Louisville, trailed 32-10, won 66-63 (11/25/16) vs. Texas, trailed 55-36, won 84-83 (2/27/19)
Overcame a 20-point deficit to winvs. Overcame a 15-pt deficit with less than 10 min left to win Overcame a 15-point deficit to winvs. Overcame a 15-point halftime deficit to winvs.	Louisville, trailed 32-10, won 66-63 (11/25/16) vs. Texas, trailed 55-36, won 84-83 (2/27/19) lowa State, trailed 32-15, won 77-72 (2/23/21) Louisville, trailed 39-24, won 66-63 (11/25/16)
Overcame a 20-point deficit to winvs. Overcame a 15-pt deficit with less than 10 min left to win Overcame a 15-point deficit to winvs. Overcame a 15-point halftime deficit to winvs. Overcame a 10-point halftime deficit to win	Louisville, trailed 32-10, won 66-63 (11/25/16) vs. Texas, trailed 55-36, won 84-83 (2/27/19) lowa State, trailed 32-15, won 77-72 (2/23/21) Louisville, trailed 39-24, won 66-63 (11/25/16) vs. Texas, trailed 40-29, won 84-83 (2/27/19)
Overcame a 20-point deficit to winvs. Overcame a 15-point deficit to winvs. Overcame a 15-point deficit to winvs. Overcame a 15-point halftime deficit to winvs. Overcame a 10-point halftime deficit to winvs. Overcame a 10-point 2nd half deficit to win on the road	Louisville, trailed 32-10, won 66-63 (11/25/16) vs. Texas, trailed 55-36, won 84-83 (2/27/19) lowa State, trailed 32-15, won 77-72 (2/23/21) Louisville, trailed 39-24, won 66-63 (11/25/16)vs. Texas, trailed 40-29, won 84-83 (2/27/19)at OSU, trailed 47-35, won 75-68 (1/18/20)
Overcame a 20-point deficit to win	Louisville, trailed 32-10, won 66-63 (11/25/16) vs. Texas, trailed 55-36, won 84-83 (2/27/19) lowa State, trailed 32-15, won 77-72 (2/23/21) Louisville, trailed 39-24, won 66-63 (11/25/16)vs. Texas, trailed 40-29, won 84-83 (2/27/19) at 0SU, trailed 47-35, won 75-68 (1/18/20) 94-89 at #6 West Virginia (3/2/21)
Overcame a 20-point deficit to win	Louisville, trailed 32-10, won 66-63 (11/25/16) vs. Texas, trailed 55-36, won 84-83 (2/27/19) lowa State, trailed 32-15, won 77-72 (2/23/21) Louisville, trailed 39-24, won 66-63 (11/25/16) vs. Texas, trailed 40-29, won 84-83 (2/27/19)at OSU, trailed 47-35, won 75-68 (1/18/20)
Overcame a 20-point deficit to win	Louisville, trailed 32-10, won 66-63 (11/25/16)vs. Texas, trailed 55-36, won 84-83 (2/27/19) lowa State, trailed 32-15, won 77-72 (2/23/21) Louisville, trailed 39-24, won 66-63 (11/25/16)vs. Texas, trailed 40-29, won 84-83 (2/27/19)at OSU, trailed 47-35, won 75-68 (1/18/20)94-89 at #6 West Virginia (3/2/21)78-81 vs. TCU (1/2/18)
Overcame a 20-point deficit to win	Louisville, trailed 32-10, won 66-63 (11/25/16)vs. Texas, trailed 55-36, won 84-83 (2/27/19) lowa State, trailed 32-15, won 77-72 (2/23/21) Louisville, trailed 39-24, won 66-63 (11/25/16) .vs. Texas, trailed 40-29, won 84-83 (2/27/19)at OSU, trailed 47-35, won 75-68 (1/18/20)94-89 at #6 West Virginia (3/2/21)94-81 vs. TCU (1/2/18)74-73 at Texas (2/12/18)84-91 to Colorado (3/13/08)
Overcame a 20-point deficit to win	Louisville, trailed 32-10, won 66-63 (11/25/16) vs. Texas, trailed 55-36, won 84-83 (2/27/19) lowa State, trailed 32-15, won 77-72 (2/23/21) Louisville, trailed 39-24, won 66-63 (11/25/16) vs. Texas, trailed 40-29, won 84-83 (2/27/19)at OSU, trailed 47-35, won 75-68 (1/18/20)94-89 at #6 West Virginia (3/2/21)78-81 vs. TCU (1/2/18)74-73 at Texas (2/12/18)84-91 to Colorado (3/13/08)
Overcame a 20-point deficit to win	Louisville, trailed 32-10, won 66-63 (11/25/16)
Overcame a 20-point deficit to win	Louisville, trailed 32-10, won 66-63 (11/25/16) vs. Texas, trailed 55-36, won 84-83 (2/27/19) lowa State, trailed 32-15, won 77-72 (2/23/21) Louisville, trailed 39-24, won 66-63 (11/25/16) vs. Texas, trailed 40-29, won 84-83 (2/27/19) at OSU, trailed 47-35, won 75-68 (1/18/20) 94-89 at #6 West Virginia (3/2/21) 78-81 vs. TCU (1/2/18) 74-73 at Texas (2/12/18) 84-91 to Colorado (3/13/08) Never 93-97 at SMU (1/9/88) 96-95 vs. North Texas (12/17/88) Never
Overcame a 20-point deficit to win	Louisville, trailed 32-10, won 66-63 (11/25/16) vs. Texas, trailed 55-36, won 84-83 (2/27/19) lowas State, trailed 32-15, won 77-72 (2/23/21) Louisville, trailed 39-24, won 66-63 (11/25/16) vs. Texas, trailed 40-29, won 84-83 (2/27/19) at OSU, trailed 47-35, won 75-88 (1/18/20) 94-89 at #6 West Virginia (3/2/21) 78-81 vs. TCU (1/2/18) 74-73 at Texas (2/12/18) 84-91 to Colorado (3/13/08) Never 93-97 at SMU (1/9/88) 96-95 vs. North Texas (12/17/88) Never 116-110 at Texas A&M (1/23/08)
Overcame a 20-point deficit to win	Louisville, trailed 32-10, won 66-63 (11/25/16) vs. Texas, trailed 55-36, won 84-83 (2/27/19) lowas State, trailed 32-15, won 77-72 (2/23/21) Louisville, trailed 39-24, won 66-63 (11/25/16) vs. Texas, trailed 40-29, won 84-83 (2/27/19) at OSU, trailed 47-35, won 75-88 (1/18/20) 94-89 at #6 West Virginia (3/2/21) 78-81 vs. TCU (1/2/18) 74-73 at Texas (2/12/18) 84-91 to Colorado (3/13/08) Never 93-97 at SMU (1/9/88) 96-95 vs. North Texas (12/17/88) Never 116-110 at Texas A&M (1/23/08)

THE LAST TIME A BAYLOR PLAYER.	
Recorded a Triple-Double (Pts/Reb/Ast)	
	Ekpe Udoh (18/17/10) vs. Morgan State (1/6/10)
Recorded a Double-Double Before Halftime	King McClure (12p/10r) vs. George Mason (11/24/18)
Scored 40 Points	Makai Mason (40) vs. TCU (2/2/19)
Scored 30 Points	MaCio Teague (35) vs. Texas Tech (3/7/21)
Scored 30 Points in a Road Game	Jared Butler (31) at Kansas (3/9/19)
Scored 20 Points in a 1st Half	King McClure (20) at Oklahoma State (1/14/19)
Scored 20 Points in a 2nd Half	
Scored 30 Points off the Bench	Nuni Omot (30) at Kansas State (3/3/18)
Scored 25 Points off the Bench	Terry Maston (26) vs. Mississippi State (3/18/18)
Scored 20 Points off the Bench	
	King McClure (6-7) at Oklahoma State (1/14/19)
Made 5+ 3-pointers in a 2nd Half	
Had 20 Rebounds	Jo Lual-Acuil Jr. (20) vs. Savannah State (12/17/17)
Had 15 Rebounds	
	Mark Vital (8) vs. Oklahoma State (3/12/21)
	Johnathan Motley (14 in 2nd half) vs. Texas (1/17/17)
	Mark Vital (11 in 2nd half) vs. Oklahoma State (3/12/21)
	Jared Butler (13) at Kansas State (12/19/20)
	Davion Mitchell (12) vs. Central Arkansas (12/29/20)
	Jake Lindsey (11 AST/O TO) vs. Kansas State (3/9/17)
	Freddie Gillespie (6) vs. TCU (2/1/20)
	Jo Lual-Acuil Jr. (7) vs. Oklahoma (2/21/17)
	Jared Butler (5) at TCU (1/9/21)
	Lester Medford (7) vs. Savannah State (11/23/15)
	Davion Mitchell (43) at #6 West Virginia (3/2/21)
	Lual-Acuil Jr. (48) & Manu Lecomte (46) at Texas (2/12/18)
	Terry Maston (2FG) vs. Texas Tech, 59-57 (2/17/18)
	<b>Is</b> Jo Lual-Acuil Jr. (Dunk) at Texas, 74-73 <i>2ot</i> (2/12/18)
	Lester Medford (3FG) at Texas Tech, 63-60 (1/16/16)
Made a Game-Winning FT in Final 10 Seconds.	Mario Kegler vs. Texas, 84-83 <i>0T</i> (2/29/19)
THE LAST TIME A BAYLOR OPPONE	NT
Scored 100 Points	
Scored 90 Points	
0 IF 4 F0 B 1 4 4 H	40 . TOU (4/0/04)

Scored 100 Points	102 at Kansas (1/2/16)
Scored 90 Points	
Scored Fewer than 50 Points at Home	49 at TCU (1/9/21)
Scored Fewer than 50 Points on the Road	42 vs. UAPB (12/21/20)
Scored Fewer than 40 Points	39 vs. McNeese State (11/14/14)
Won by 30 Points	40 at Oklahoma (1/20/07)
Shot 65 pct from floor	66.1 (39-59) at Oklahoma (2/26/05)
Shot 60 pct from floor6	
Shot less than 25 pct from floor	
Shot 55 pct from 3FG	55.7 (15-27) vs. Texas (2/27/19)
Shot less than 15 pct from 3FG	111 (1-9) vs. SFA (12/9/20)
Made 15 3-point field goals	15 vs. Texas (2/27/19)
Shot 95 pct from FT line	95.7 (22-23) at Ole Miss (1/28/17)
Shot less than 40 pct from FT line	
Had 50 Rebounds	. Wake Forest [Anaheim] (11/30/08)
Had fewer than 20 Rebounds	19 vs. Washington (11/29/20)
Had 20 Offensive Rebounds	20 vs. Wagner (3/13/18)
Had 25 Assists	
Had 25 Turnovers	35 vs. SFA (12/9/20)
Had fewer than 5 Turnovers	
Had 13 Steals	
Had 12 Steals	
Had 12+ Blocked Shots	
Had 10+ Blocked Shots	10 at Kansas (1/11/20)
Had no Blocked Shots	
Had two 20-point scorers Cade Cunningham (25), Avery Anderson	
Had three 20-point scorers Abdel Nader (26), Georges Niang (24), Mont	
Had five double-figure scorers	
Had four 15+ point scorers	
Had no double-figure scorers	
Had two double-figure rebounders Kenrich Williams (12), Vlac	
Scored 50-plus points in 1st half	
Scored 50-plus points in 2nd half	
Scored 20 points or fewer in 1st half at home	
Scored 20 points or fewer in 1st half on road	
Scored 20 points or fewer in 2nd half	
Failed to make a 3FG	vs. Oklahoma, 0-12 (2/25/12)

### THE LAST TIME A BAYLOR OPPOSING PLAYER

THE EAST THREE A DATEON OF	TOOME TEATER
Scored 30 Points	Brandon Clarke (36) vs. Gonzaga (3/23/19)
Had 20 Rebounds	
Had 15 Rebounds	Udoka Azubuike (19) vs. Kansas (2/22/20)
Had 10 Assists	Courtney Ramey (10) vs. Texas (2/27/19)
Had 8 Turnovers	Trae Young (8) vs. Oklahoma (2/27/18)
Had 7 Turnovers	Roti Ware (7) vs. SFA (12/9/20)
Had 8 Blocked Shots	Sagaba Konate (9) vs. West Virginia (2/20/18)
Had 7 Blocked Shots	Udoka Azubuike (7) at Kansas (1/11/20)
Had 5 Steals	Dedric Lawson (5) vs. Kansas (1/12/19)
Had 6 Steals	Jevon Carter (6) vs. West Virginia (3/9/18)

# 2020-21 INDIVIDUAL SUPERLATIVES

CATEGORY	BAYLOR	OPPONENT
Points Scored	35, MaCio Teague vs. Texas Tech (3/7)	26, Cedric Russell vs. ULL (11/28)
		26, Taz Sherman at West Virginia (3/2)
Field Goals Made	12, Davion Mitchell vs. K-State (1/27)	10, four players
FGs Attempted	21, Jared Butler at West Virginia (3/2)	20, Shaun Doss vs. UAPB (12/21)
Highest FG % (min 5 made)	1.000 (6-6), Jonathan Tchamwa Thcatchoua vs. UCA (12/29)	1.000 (9-9), Theo Akwuba vs. ULL (11/28)
	.889 (8-9), Mark Vital at Oklahoma State (1/23)	1.000 (9-9), Antonio Gordon at K-State (12/19)
3-Point FGs Made	10, MaCio Teague vs. Texas Tech (3/7)	6, Deandre Jones vs. Central Arkansas (12/29)
		6, Nijel Pack vs. Kansas State (3/11)
3-Point FGs Attempted	12, MaCio Teague vs. Texas Tech (3/7)	11, Mac McClung at Texas Tech (1/16)
3-Point FG % (min 5 att)	.857 (6-7), Jared Butler at Oklahoma State (1/23)	.833 (5-6), Christian Braun vs. Kansas (1/18)
	.833 (10-12), MaCio Teague vs. Texas Tech (3/7)	
	.800 (4-5), Davion Mitchell vs. Illinois (12/2)	
Free Throws Made	8, MaCio Teague vs. Alcorn State (12/30)	9, Derek Culver at West Virginia (3/2)
Free Throws Attempted	8, MaCio Teague vs. ASU (12/30) & at ISU (1/2)	12, Isaac Likekele at Oklahoma State (1/23)
	8, Jared Butler vs. Iowa State (2/23)	
	8, Mark Vital at Kansas (2/27)	
Free Throw % (min 7 att)	1.000 (8-8), MaCio Teague vs. Alcorn State (12/30)	1.000 (8-8), Mike Miles at TCU (1/9)
Offensive Rebounds	8, Mark Vital vs. ISU (2/23) & vs. OSU (3/12)	7, Marcus Santos-Silva at Texas Tech (1/16)
Defensive Rebounds	10, Jonathan Tchamwa Tchatchoua vs. UCA (12/29)	11, Jalen Wilson at Kansas (2/27)
	10, Mark Vital vs. Texas Tech (3/7)	
Total Rebounds	15, Mark Vital, four times	14, Jalen Wilson at Kansas (2/27)
Assists	13, Jared Butler at K-State (12/19)	8, Byron Joshua vs. Alcorn State (12/30)
	12, Davion Mitchell vs. UCA (12/29)	8, Marcus Garrett vs. Kansas (1/18)
		8, Miles McBride at West Virginia (3/2)
Turnovers	7, Jared Butler, three times	7, Roti Ware vs. SFA (12/9)
	7, Davion Mitchell vs. Kansas (1/18)	7, Dequan Morris vs. UAPB (12/21)
Blocked Shots	4, Jonathan Tchamwa Tchatchoua at Oklahoma State (1/23)	6, Kalib Boone vs. Oklahoma State (3/12)
Steals	5, Jared Butler at TCU (1/9)	4, three players
Minutes Played	43, Davion Mitchell at West Virginia (3/2)	40, Miles McBride at West Virginia (3/2)
Fouls Drawn	7, Davion Mitchell vs. Kansas State (3/11)	9, Isaac Likekele at Oklahoma State (1/23)
Plus-Minus (min. 15 mp)	+44, MaCio Teague vs. K-State (1/27)	+21, Jalen Wilson at Kansas (2/27)
	+44, Davion Mitchell vs. K-State (1/27)	

# **2020-21 TEAM SUPERLATIVES**

BAYLOR HIGH	BAYLOR LOW	CATEGORY	OPPONENT HIGH	OPPONENT LOW
112 vs. ULL (11/28)	58 at Kansas (2/27)	Points Scored	89 at WVU (3/2)	42 vs. UAPB (12/21)
59 vs. Alcorn State (12/30)	27 at Texas Tech (1/16)	Points, 1st Half	40 vs. ULL (11/28)	12 vs. UAPB (12/21)
59 vs. ULL (11/28)	28 at Kansas (2/27)	Points, 2nd Half	50 at WVU (3/2)	21 vs. UCA (12/29) & at TCU (1/9)
13 at WVU (3/2)	13 at WVU (3/2)	Points/Overtime	8 at WVU (3/2)	8 at WVU (3/2)
45 vs. ULL (11/28)	23 at Texas Tech (1/16) & at Kansas (2/27)	Field Goals Made	32 vs. ULL (11/28)	15 vs. UAPB (12/21) & at TCU (1/9)
80 vs. ULL (11/28)	49 vs. Kansas State (3/11)	Field Goal Attempts	68 vs. Auburn (1/30)	44 vs. SFA (12/9)
.586 (34-58) at Texas (2/2)	.348 (23-66) at Kansas (2/27)	FG Percentage	.549 (28-51) at Texas (2/2)	.283 (15-53) vs. UAPB (12/21)
17 vs. K-State (1/27)	4 at Iowa State (1/2)	3-Point FGs Made	12 vs. UCA (12/29)	1 vs. SFA (12/9)
32 at K-State (12/19)	18 vs. Illinois (12/2)	3-Point FG Attempts	26 vs. UCA (12/29)	9 vs. SFA (12/9)
.625 (15-24) vs. Texas Tech (3/7)	.211 (4-19) at Iowa State (1/2)	3-Point FG Percentage	.529 (10-19) vs. Kansas (1/18)	.111 (1-9) vs. SFA (12/9)
25 vs. Alcorn State (12/30)	4 at Texas (2/2)	Free Throws Made	28 at WVU (3/2)	2 vs. UCA (12/29)
31 vs. Alcorn State (12/30)	4 at Texas (2/2)	Free Throw Attempts	33 vs. Alcorn State (12/30)	5 vs. UCA (12/29) & vs. ISU (2/23)
1.000 (4-4) at Texas (2/2)	.375 (6-16) at Kansas (2/27)	Free Throw Percentage	.929 (13-14) vs. Oklahoma (1/6)	.214 (3-14) at Texas (2/2)
21 vs. Washington (11/29)	5 at Texas (2/2)	Offensive Rebounds	18 at Texas Tech (1/16)	5 vs. UW (11/29) & vs. KSU (1/27)
34 vs. UCA (12/29)	15 at Kansas (2/27)	<b>Defensive Rebounds</b>	34 at Kansas (2/27)	13 at K-State (12/19)
50 vs. Washington (11/29)	26 at Texas (2/2)	<b>Total Rebounds</b>	48 at Kansas (2/27)	19 vs. Washington (11/29)
25, three times	6 at Texas Tech (1/16)	Assists	18 at K-State (12/19) & vs. Kansas (1/18)	4 vs. SFA (12/9)
21 vs. Kansas State (3/11)	3 at Kansas (2/27)	Turnovers	35 vs. SFA (12/9)	7 vs. Texas Tech (3/7)
9 at Oklahoma State (1/23)	1, four times	Blocked Shots	9 at Texas Tech (1/16)	0 vs. K-State (1/27 & 3/11)
14, three times	3 vs. Washington (11/29)	Steals	11 at ISU (1/2) & vs. K-State (3/11)	1 vs. UAPB (12/21) & at Kansas (2/27)
23 vs. ASU (12/30) & at KU (2/27)	9 vs. UCA (12/29)	Fouls	26 vs. SFA (12/9) & at ISU (1/2)	9 at Texas (2/2)



2020-21 22-2 **BIG 12** 13-1 AP 3rd COACHES 3rd

NET

2nd (Indianapolis, Ind. / Lucas Oil Stadium – Unity) #3/3 BAYLOR vs. HARTFORD

S	23
Vote	24
cast l	31
nade	32
r Bri	35
VIO	45

	Flo Thamba							
		MIN	PTS	REB	BLK	FG%	3FG%	
	SEA	14.5	3.5	4.0	0.8	.620	.000	
NAME OF TAXABLE PARTY.	B12	13.8	3.6	3.4	0.6	.704	.000	
	CAR	11.2	2.4	2.8	0.7	.560	.000	
	LJ	Cry	/er					

4.1 0.6 0.9

			F ● 6-1U ● 245 ● Jr. ● Kinshasa, Congo
1%	3FG%	FT%	<ul> <li>Junior big man with 7-foot-5 wingspan, originally from Democratic Republic of the Congo</li> </ul>
20	.000	.590	<ul> <li>Started all 24 games this season after playing 19 of 30 games off bench last year (11 DNPs)</li> </ul>
	000	040	<ul> <li>Twice as many points &amp; rehounds this season (85 pts. 96 rehs) as all of last season (43 pts. 42 rehs).</li> </ul>

619

.566

.667

.000

	•	0			01.	itilioliuou, ooligo
Junior big man v	with 7-fo	ot-5 w	ingspan, ori	ginally f	rom Democrat	ic Republic of the Congo
<ul> <li>Started all 24 g</li> </ul>	ames this	s seaso	on after play	ing 19 c	of 30 games o	ff bench last year (11 DNPs)
<ul> <li>Twice as many j</li> </ul>	oints &	reboun	ds this seaso	n (85 pt	s, 96 rebs) as	all of last season (43 pts, 42 rebs)
<ul> <li>Splitting time w</li> </ul>	ith Tcha	tchoua	at 5-spot; p	layed in	52 games off	bench (12 DNPs) over first 2 seasons

## Born in Congo, lived in England, France and South Africa, emigated to United States in 2014 G • 6-1 • 185 • Fr. • Katy, Texas

Congo

• True freshman guard from Katy, Texas, ranked as nation's No. 12 PG in 2020 HS class by ESPN . Came off bench for 17 points and 2 steals in 15 minutes of first collegiate game vs. Louisiana Scored 3,488 points over high school career, 5th-most all-time in Texas public schools

 Averaged 34.2 points, 5.3 assists and 2.4 steals as HS senior, earning Class 6A All-State honors · Scored 1,164 points during pandemic-shortened senior season, including 145 3FGs (4.3/game)

### Jordan T urner PTS MIN REB SEA 5.9 2.5 1.6 B12 5.1 0.0 1.5 CAR 5.9 2.5 1.6

SEA 11.8

B12 8.5 2.1

CAR 11.8

MIN PTS

### 3FG% FT% AST FG% 0.4 .294 .625 .833 0.0 .000 .000 .000 0.4 .294 .625

.420

.412 .385

.420

.410

.410 .667

REB AST FG% 3FG% FT%

0.6 0.9

0.4 0.6

## $G/F \bullet 6-8 \bullet 195 \bullet RFr. \bullet Houston, Texas$ • Redshirt freshman wing from Houston, attended Sunrise Christian in Bel Aire, Kan.

 Took voluntary redshirt during 2019-20 season, participated on team's practice squad Last 5 Games Played: Combined for 20 points, 13 rebounds in 39 minutes off bench (5-of-8 on 3FGs) Ranked No. 11 recruit in Texas and No. 24 SF nationally in 2019 signing class by ESPN

.833 Twin brother, Jalyn, is sophomore on Central Oklahoma basketball squad

### Adam Flagler MIN PTS RFR

FG% 3FG% AST FT% 22.6 8.7 2.4 1.5 .444 .386 .821 **B12** 22.3 7.1 2.0 1.1 .388 .348 .778 27.6 3.0 .386 832 CAR 13.1 1.3 .440

# G • 6-3 • 180 • So. • Duluth, Ga.

• Third-year sophomore, transfer from Presbyterian; led PC with 15.9 PPG as freshman in 2018-19 • Scored season-high 22 points in 28 minutes off bench 2/23 vs. lowa State (11th career 20-pt gm)

• 15+ pts off bench 6x this yr (17 vs UW, 18 vs Illinois, 15 vs OU, 15 at TTU, 19 vs AUB, 22 vs. ISU) 10+ points off bench in 10 of 22 games at Baylor; has scored 10+ points in 42 of 58 career games Made multiple 3-pointers in 43 of 58 career games – 3+ 3FGs 27 times, 4+ 11x, 5+ 6x, 6+ 4x

### Mark VITAI (VYE-tuhl) (Big 12 Defensive POY - The Athletic) MIN PTS RFR BLK FG% 3FG% FT% SFA 6.0 500

24.2 6.8 1.0 .468 .000 **B12** 25.9 1.0 .574 .000 .462 CAR 25.6 6.6 6.5 8.0 .468 .130 .496

 $G/F \bullet 6-5 \bullet 250 \bullet Sr. \bullet Lake Charles, La.$  Bruising 5th-year forward, 3-time All-Big 12 honoree and 3-time Big 12 All-Defensive Team selection • 1 of 10 semifinalists for Naismith Defensive Player of the Year (was 1 of 4 finalists last season)

• Elected to return for final year to complete college degree, will become family's first college graduate • Broke Baylor's Big 12 wins record (45-22), passing A.J. Walton (39-29); 10th at BU with 143 steals Memorable Senior Night – 10 pts, 15 rebs (1st D-D of season, 3rd career) vs. No. 18 Texas Tech (3/7)



### Jared Butler (AP Big 12 POY; 1st Team All-American)

AST FG% 3FG% FT% SEA 29.9 17.1 3.3 4.8 .488 .429 .783 **B12** 32.0 .503 .448 .745 18.0 3.4 5.0 CAR 28.9 14.1 3.2 3.4 .434 .385 .783

# G • 6-3 • 195 • Jr. • Reserve, La.

• National POY candidate, up for Wooden Award, Naismith Trophy, Cousy Award, Lute Olson Award · Will graduate in May, less than 3 yrs after enrolling in August 2018; serves on NCAA MBB Oversight Cmte 2nd player in program history named 1st Team A-A (Hubert Kirknatrick-1938): 2x 1st Team All-Big 12

• Top-4 in Big 12 in steals (1st), 3FG% (1st), 3FGs (1st), points (3rd), assists (2nd), FG% (4th) • 20-pt games on ROAD vs 8 Big 12 teams in last 2 seasons (at KU, KSU, OU, WVUx2, ISU, TCU, OSU, UT)



# Jackson Mottatt

3FG% PTS REB AST FG% FT% 2.4 0.0 0.6 0.1 .000 .000 .000 B12 .000 .000 2.0 0.0 0.7 0.0 .000 CAR nnn nnn 2.3 N N N 4 0.1 nnn

# $G/F \bullet 6-7 \bullet 200 \bullet So. \bullet Magnolia. Texas$

• Third-year sophomore walk-on wing from Magnolia High School; took voluntary redshirt in 2018-19 Has appeared in 14 career games, totaling 6 rebounds, 1 assist and 1 steal in 31 minutes

 Scored 2.066 points during prep career, becoming Magnolia's all-time leading scorer 3-time first-team All-District 20-5A honoree and 2-time TABC All-Region selection

• Holds MHS record for single-game scoring with 45-point game

### MIN PTS REB BLK FG% 3FG% FT% 19.8 6.7 5.3 8.0 .589 .000

SEA .771 B12 19.9 5.4 3.8 .545 .000 .769 0.8 .540 CAR 16.0 4.8 4.3 0.7 .000 .722

### (Big 12 All-Newcomer Team) Jonathan Tchamwa Tchatchoua (cHAWM-wuh CHAT-chew-wuh) F • 6-8 • 245 • So. • Douala, Cameroon . Third-year sophomore big man, transferred to BU after one season at UNLV; on practice squad last season

• Made 48% of field goals on dunks this season (30-of-63); leads Big 12 reserves with 5.3 rebs/gm • At least 6 pts/4 rebs off bench in 14 of 23 games; 10+ points in 5 games, 10+ rebounds in 2 games

 Born in Cameroon, moved to Australia for final two years of high school (NBA Global Academy) • Played 31 games (11 starts) as freshman at UNLV, averaged 3.4 ppg, 3.5 rpg, 0.7 bpg in 13.3 mpg



### Ma Matthew ver (MYE-er)

3FG% MIN PTS REB FG% AST FT% SFA 148 8.0 3.5 1.0 497 421 561 **B12** 15.2 7.1 3.8 0.9 .481 .345 .560 CAR 12.6 2.4 8.0 .415 .365 .632

# G/F • 6-9 • 225 • Jr. • Austin, Texas

 Junior wing with length, range and guick release, provides instant offense off bench • Scored 18 pts (15 in 2nd half) in 3/2 win at WVU, then season-high 19 pts in 3/4 win over OSU • 2nd on team with 21.5 points per 40 minutes; shooting 55% on 2-point field goals (48-of-88) 10+ nts 8x this year (10 SFA, 12 UAPB, 13 UCA, 14 ASU, 16 OU, 10 KSU, 13 AUB, 18 at WVU, 19 OSU)

# (NCAA com Third-Team All-American

REB MIN AST FG% SEA 31.6 16.2 4.2 1.7 .486 .392 .846 .474 .806 B12 33.1 16.1 4.4 1.9 .438 CAR 33.6 15.6 44 .442 .408 .864

## MaCio Teague (may-SEE-oh) AP All-Big 12 2nd Team; West Award Finalist) G ● 6-4 ● 195 ● Sr. ● Cincinnati, Ohio All-conference in all 4 seasons (Big South 1st team in 17 & 18, Big 12 2nd team in 20 & 21)

• Nation's only active player with 1500+ career pts, 500+ rebs, 250+ assists, 125+ stls, 250+ 3FGs Tied BU record & 2nd-most ever by B12 player with 10 made 3FGs on way to 35 pts vs. TTU (3/7) • 1 of 5 finalists for Jerry West SG Award - leads candidates in career PTS, ASTS, STLS, 3FGM & FT%

• 10+ points off bench in 9 of 24 games this season after doing so in 10 of 63 games over first 2 yrs

BU is 48-6 since he joined team, 41-3 when he scores 10+ points, 17-2 when he leads team in pts

# .ovedav

BLK FG% 3FG% FT% SEA 6.0 3.1 .706 .500 .750 1.6 0.3 **B12** 3.3 2.7 0.3 750 1.000 500 1.7 CAR 6.0 3.1 1.6 0.3 .706 .500 .750

### $F \bullet 7-0 \bullet 215 \bullet Fr. \bullet Gallipolis, Ohio$ • True freshman 7-footer from Ohio, played final two HS seasons at Huntington Prep in West Virginia

• Posted season-high 10 points (4-of-4 FGs) and added 2 blocks in 8 minuts vs. Alcorn State (12/30) Ranked No. 51 player nationally and No. 12 among centers in 2020 class by Rivals

• 1 of 5 players on 2019-20 Huntington Prep squad to sign with Division I programs

• Father, Billy Loveday, played basketball at Hanover College

### **Paterson** Mark

MIN PTS RFR AST FG% 3FG% FT% SEA 2.2 1.3 0.9 0.0 .444 1.000 .500 B12 2.3 1.7 1.3 0.0 .667 .000 .500 0.9 0.0 .444 1.000

### G • 6-1 • 180 • Sr. • Dallas, Texas Walk-on in first season with Bears, played 2017 & 2018 seasons at D2 St. Edward's in Austin, Texas

 Appeared off bench in 8 games this season, posting 10 points and 7 rebounds in 17 minutes . Scored Bears' 100th point in win at K-State, becoming first team to score 100 in Manhattan since 1992

. Appeared in 55 games at St. Edward's, averaging 2.3 ppg, 1.7 rpg, 1.0 apg in 11.1 mpg Played on same team as brother, Matthew, while at St. Edward's

### **Davion Mitchell** (DAY-vee-ahn) (3rd Team All-American; B12 DPOY) G • 6-2 • 205 • Jr. • Hinesville, Ga.

MIN PTS REB AST 3FG% FG% 32.7 14.1 2.6 5.4 .515 .462 .679 B12 34.8 4.5 .500 .449 .667 15.4 2.3 CAR 454 377 .671 26.6 8.7 3.5 2.1

- Nicknamed "Off Night" from reputation of forcing player he's defending to have an off night BU's 1st B12 Def POY: 1 of 10 Naismith Defensive POY semifinalists for 2nd consecutive season Last 10 Games: 17.8 ppg, 50% 3FGs (31-62), 4.7 assists/gm, 1.7 steals/gm, 2.24 A-T ratio (47A/21T)
- Leads Big 12 in assists (5.4) & FG% (.515), 2nd in steals (2.0), 2nd in A-T ratio (2.06), 5th 3FGs (2.3) • 74-14 record during collegiate career, including 60-6 when playing more than half the game (20+ min.)

Head Coach: Scott Drew (18th season at Baylor) Associate Head Coach: Jerome Tang (18th season at Baylor) Assistant Coach: Alvin Brooks III (5th season at Baylor) Assistant Coach: John Jakus (4th season at Baylor)

Special Assistant & Director of Player Personnel: Jared Nuness Special Assistant to the Head Coach: Bill Peterson Director of Basketball Operations: Aditya Malhotra Director of Video Operations: Ty Beard Athletic Trainer: Dave Snyder Strength Coach: Charlie Melton