BAYLOR

BASKETBALL GAME NOTES



Follow Baylor Basketball on Twitter, Instagram and Facebook: @BaylorMBB



2/2 **BAYLOR** (10-0, 3-0 Big 12) at NR/NR **TCU** (9-3, 2-2 Big 12)

Jan. 9, 2021 • 2:00 p.m. CT • Watch: ESPN and ESPN App • Listen: ESPN Central Texas & TuneIn App Fort Worth, Texas • Schollmaier Arena (8,500) • Social Media: @BaylorMBB | #SicEm

MEDIA INFORMATION

TV: ESPN and ESPN App

Talent: Dan Shulman (pxp), Fran Fraschilla (analyst) BU Radio: Baylor Sports Network / ESPN Central Texas

Talent: John Morris (pxp), Pat Nunley (analyst)
Satellite Radio: Sirius 135, XM 199, Internet 953

Social Media: @BaylorMBB | #SicEm All-Time Series Baylor is 102-85

 Waco
 Baylor is 56-39

 Fort Worth
 Baylor is 541-43

 Neutral
 Baylor is 5-3

 Drew Era
 Baylor is 13-4

First Meeting 12/18/1908 — BU 37-6 (Waco)
Last Season 2/1/20 — BU 68-52 (Waco)
2/29/20 — TCU 75-72 (Fort Worth)

2020-21 SCHEDULE & RESULTS

DATE	BU	OPP	OPPONENT	TV TIM	E/SCORE
N28	2/1	_	vs. Louisiana-Lafayett	e ¹ FloHoops V	V, 112-82
N29	2/1	-	vs. Washington ¹	FloHoops	W, 86-52
D2	2/1	5/10	vs. Illinois²	ESPN	W, 82-69
D9	2/2	_	SFA	ESPN+	W, 83-52
D13	2/2	13/12	TEXAS	ESPN	PPD
D19	2/2	_	 at Kansas State 	ESPN+	W, 100-69
D21	2/2	_	UAPB	ESPN+	W, 99-42
D29	2/2	_	CENTRAL ARKANSAS	ESPN+	W, 93-56
D30	2/2	-	ALCORN STATE	ESPN+ V	V, 105-76
J2	2/2	_	at Iowa State	ESPN+	W, 76-65
J6	2/2	_	 OKLAHOMA 	ESPN2	W, 76-61
J9	2/2	_	at TCU	ESPN	2 pm
J12	_	_	 WEST VIRGINIA 	ESPN/ESPN2	8 pm
J16	_	_	 at Texas Tech 	ESPN/ESPN2	3 pm
J18	_	_	 KANSAS 	ESPN	8 pm
J23	_	_	• at Oklahoma State	CBS	1 pm
J27	_	_	 KANSAS STATE 	ESPN2	8 pm
J30	-	-	AUBURN ³	ESPN/ESPN2	1/3 pm
F2	_	_	• at Texas	ESPN/ESPN2	8 pm
F6	_	_	• TCU	Big 12 Now/ESPN+	3 pm
F10	_	_	 at Oklahoma 	ESPN2	TBD
F13	_	_	 TEXAS TECH 	ESPN/ESPN2 1	1am/1pm
F15	_	_	 at West Virginia 	ESPN	8 pm
F20	_	_	 OKLAHOMA STATE 	ESPN/ESPN2	3/5 pm
F23	_	_	 IOWA STATE 	Big 12 Now/ESPN+	7 pm
F27	_	_	• at Kansas	ESPN	7 pm
M10-13	3		Big 12 Championship ⁴	ESPN/2/U	TBD

SCHEDULE KEY

- 1 Vegas Bubble at T-Mobile Arena (Las Vegas, Nev.)
- 2 Jimmy V Classic at Bankers Life Arena (Indiananolis, Ind.)
- 3 Big 12/SEC Challenge at Ferrell Center (Waco, Texas)
- 4 Big 12 Championship at T-Mobile Center (Kansas City)

Rankings: AP/Coaches at time of game; All times Central

BAYLOR ATHLETICS COMMUNICATIONS DAVID KAYE Assistant AD

DAVID KAYE 254-709-5147 • David Kaye@baylor.edu

STORY LINES

- No. 2 Baylor heads to Fort Worth to face TCU at 2 pm CT Saturday on ESPN.
- Saturday is the 188th series meeting BU leads 102-85, including a 41-43 mark in Fort Worth.
- Baylor is 13-4 against TCU as Big 12 rivals. The Bears won the first 11 Big 12 series meetings.
- BU is 5-3 in games at TCU as Big 12 rivals, but TCU has won the last 3 meetings in Fort Worth.
- Baylor is 1 of 6 undefeated teams (min. 3 gms) and joins Michigan as the only undefeated Power-5 teams.
- BU leads the nation in 3FG% (.436) and scoring margin (+28.8), ranks 4th nationally in assists (20.0/gm), 4th in effective FG% (.597), 4th in offensive rehound not (.436), 5th in scoring (91.2), 8th in turnover
- 4th in effective FG% (.597), 4th in offensive rebound pct. (.436), 5th in scoring (91.2), 8th in turnover margin (+6.8), 9th in steal pct. (13.2), 10th in A-T ratio (1.64) & 10th in 3-pointers made (10.9/gm).
- Baylor has won a school-record 10 consecutive games by double-digits (previous record 8 in 2011-12).
- Baylor is the nation's only team to win every game by 8+ points this season (min. 4 games played).
- BU has led by at least 13 points in every game this season and has led by 13+ at halftime in 8 of 10.
- Baylor's largest deficit this season is 4 points, and BU has trailed for only 13:22 of 400 minutes (3.3%).
- Baylor, Gonzaga and LSU are the only teams to score 75+ points in every game this season (min. 8 gms).
- With a win, BU will start a season 11-0 for the 5th time in program history (1912, 2001, 2012, 2017).
- Baylor looks to start 4-0 in Big 12 play for the 5th time in program history (1998, 2008, 2012, 2020).
- abytot tooks to start 4-0 iii big 12 play for the 5th time ii program history (1990, 2000, 2012
- Baylor needs a win to tie the 6th-longest winning streak in program history at 11-straight.
- BU's bench is out-scoring opposing benches 39-18 on average and has scored 33+ points in 9 of 10 games.
- Four members of the BU bench average 7 + ppg Flagler (11), Tchatchoua (10), Mayer (10), Cryer (7).
- Six Bears are averaging at least one made 3-pointer per game and shooting at least 40% from 3-point range: Mayer (48), Flagler (45), Mitchell (45), Cryer (45), Butler (42), Teague (41).
- Head coach **Scott Drew** is in his 18th season in Waco and is BU's all-time wins leader (352-213).
- With Wednesday's win vs. OU, Drew passed his father Homer's DI wins total (371 in 22 years at Valpo).
- Baylor is playing its 252nd game as a ranked team under Drew BU was ranked in 2 of 2197 games over the program's 97 seasons prior to Drew. Since 2008-09, BU has been ranked in 249 of 431 games.
- Baylor has been top-5 ranked for 18-straight weeks. BU was top-5 for 12 weeks all-time prior to this streak.
- BU's streak of 27-straight AP polls ranked is the nation's 5th-longest active streak and longest in BU history.
- Baylor has led by at least 5 points in all 40 games since the start of 2019-20 (double-digit lead in 34 of 40).
- Baylor is 43-40 in Big 12 road games over the last 10 seasons, second-best behind Kansas (55-27).
- BU is 9-2 in Big 12 road games over the last 2 seasons (rest of league is 35-63 in B12 road games).
- Baylor's defense forced 15+ turnovers in 24 of 40 games since the start of the 2019-20 season.
- BU became the first team since 1992 to score 100 points in Manhattan in the Dec. 19 win at K-State.
- Baylor returned four All-Big 12 players from a 2019-20 team which went 26-4 and spent five weeks ranked No. 1 nationally. The Bears finished last season ranked No. 4 in the coaches poll (No. 5 in AP).
- Baylor joins Duke, Gonzaga and Kansas as the only programs ranked No. 1 in 3 of the last 5 seasons.
- BU is 1 of 5 Power-5 schools (Duke, Kentucky, UNC, Michigan St.) to win 18+ every year since 2008.

TEAN	/ INFORMATION			BAYLOR 2	020	-21	STA	\TS	
BAYLOR (10-0,	3-0 Bin 12)	#	P	NAME				APG	MPG
Ranking	2nd — AP, 2nd — Coaches	31		MaCio Teague	Sr.	16.0	4.4	1.4	29.9
Head Coach	Scott Drew (Butler, 1993)	12		Jared Butler	Jr.	15.2	3.0	5.5	26.8
Career Record	372-224 (19th season)	45		Davion Mitchell	Jr.	11.6	3.2	6.4	28.8
BU Record	352-213 (18th season)	10 24		Adam Flagler Matthew Mayer	So. Jr.	11.4 10.0	1.8 3.8	2.0	23.8 15.4
vs. TCU	13-4	23	-	J. Tchamwa Tchatcho		9.5	7.6	0.5*	21.1
		4	G	LJ Cryer	Fr.	7.3	1.0	1.6	17.0
TCU (9-3, 2-2 Big	g 12)	1 11		Mark Vital	Sr.	4.8	5.2	1.7	19.6
Ranking	NR — AP, NR — Coaches	0	F	Flo Thamba	Jr.	4.3	4.7	0.5*	14.9
Head Coach	Jamie Dixon (TCU, 1987)	5	F	Jordan Turner	RFr.	3.3	1.7	0.5	6.2
Career Record	421-183 (18th season)	32	F	Zach Loveday	Fr.	3.1	1.6	0.3*	6.6
TCU Record	93-60 (5th season)	35	G	Mark Paterson	Sr.	1.2	0.7	0.0	2.0
vs. Baylor	4-4	13	F	Jackson Moffatt	So.	0.0	0.5	0.2	2.3
SID Steven	Schoon — S.Schoon@tcu.edu	* -	bloc	ks per game					

PRONUNCIATIONS

JAYK-us John JAKUS Matthew MAYER MYE-er **DAVION Mitchell** DAY-vee-ahn Jonathan TCHAMWA TCHATCHOUA

CHAWM-wuh CHAT-chew-wuh

MACIO Teague may-SEE-oh Mark VITAL VYE-tuhl

BAYLOR IN THE RANKINGS

			•
WEEK	W/L	AP	COACHES
Preseason	0-0	2nd (1540; 24)	1st (764; 12)
Nov. 30	2-0	2nd (1513; 6)	1st (764; 12)
Dec. 7	3-0	2nd (1470; 7)	2nd (774; 8)
Dec. 14	4-0	2nd (1491; 7)	2nd (772; 6)
Dec. 21	5-0	2nd (1538; 3)	2nd (725; 5)
Dec. 28	6-0	2nd (1538; 2)	2nd (771; 3)
Jan. 4	9-0	2nd (1537; 1)	2nd (771;3)

SCHEDULE WATCH

CCD/PPD GAMES

REPLACEMENT GAMES

vs. Arizona State (11/25) vs. Villanova/BC (11/26) at Seton Hall (11/29)

vs. Louisiana-Lafavette (11/28) vs. Washington (11/29) vs. SFA (12/9)

vs. Gonzaga (12/5) vs. Nicholls State (12/8) vs. Tarleton State (12/15) vs. Alcorn State (12/30)

vs. Texas (12/13) vs. Tarleton State (12/15)

vs. Texas (TBD)

MILESTONE WATCH

Jared Butler - needs 8 assists for 250 in career **Jared Butler** – needs 20 points for 1,000 in career Davion Mitchell - needs 9 assists for 250 in career **J. Tchatchoua** – needs 17 rebounds for 200 in career MaCio Teague - needs 1 steal for 125 in career MaCio Teague - needs 2 3FGM for 250 in career MaCio Teague - needs 9 assists for 250 in career Mark Vital - needs 2 steals for 125 in career

MISCELLANEOUS

CHARGES DRAWN BU 32, OPP 11

Davion Mitchell 12

6 Jonathan Tchamwa Tchatchoua

5 Mark Vital

2 Matthew Mayer

2 Flo Thamba

1 Jared Butler

1 LJ Cryer

1 Adam Flagler

1 Mark Paterson

DUNKS BU 41, OPP 15

Jonathan Tchamwa Tchatchoua

5 Flo Thamba

4 Zach Loveday

4 Matthew Mayer

4 Mark Vital

2 MaCio Teague

Jared Butler 1

1 Adam Flagler

GAME-BY-GAME

- Baylor opened with a 112-82 win over ULL on Nov. 28. BU's 112 points were its most since 2017.
- BU then beat Washington 86-52 on Nov. 29 in Las Vegas, out-rebounding the Huskies 50-19.
- Baylor won 82-69 over No. 5 Illinois in Indianapolis on Dec. 2, recording the 9th top-5 win in program history.
- BU defeated SFA 83-52 on Dec. 9, turning a Ferrell Center-record 35 turnovers into 40 points off turnovers.
- Baylor won at K-State 100-69 on Dec. 19, becoming the first team to score 100 in Manhattan since 1992.
- The Bears rolled to a 99-42 win over UAPB on Dec. 21, with Baylor's bench out-scoring UAPB's 55-0.
- BU returned from break with a 93-56 win over UCA on Dec. 29, led by Davion Mitchell's career-high 12 assists.
- Baylor wrapped up 2020 with a 105-76 win over Alcorn State on Dec. 30, scoring a season-high 59 first-half points.
- Baylor earned a hard-fought 76-65 win at lowa State on Jan. 2, despite season-lows of 76 points and 10 assists.
- BU improved to 10-0 with a 76-61 win over Oklahoma on Jan. 6. BU's defense held OU to a season-low 61 points.

- BU was picked to win the Big 12 in the league's preseason coaches' poll for the first time.
- Baylor is 61-5 when leading at halftime over the last 4 seasons (31-2 last 2 seasons, 10-0 this season).
- Baylor has won 90% of its games when leading at the half since 2011-12 (179-21).
- BU is 124-23 since 2015-16 when leading at any point in the 2nd half of a game (36-3 last 2 seasons).
- Baylor's 23-game winning streak last season was the longest ever by a Big 12 team (previously 22 by 1996-97 KU).
- BU's 13-game conference winning streak last year was the longest in school history (previously 11 in 1946 SWC).
- Baylor has won 20+ games in 11 of the last 13 seasons after recording only three 20-win seasons in the previous 100 years of Baylor Basketball (1946, 1948, 1988).
- Baylor is 227-97 over the last 10 seasons, averaging 24 wins per season since 2011-12.
- Baylor's 227 wins since 2011-12 are second-most in the Big 12 behind only Kansas (273).
- Baylor is 318-144 since 2007-08, the first year Drew's staff had a full allotment of scholarships.
- Eight of Baylor's players either have used or are currently using a redshirt year. Four after transferring to BU Flagler, Mitchell, Tchamwa Tchatchoua and Teague, and four as freshmen — Moffatt, Turner, Vital and Dainia.
- Nine of Baylor's 10 starting point guards under Drew have earned All-Big recognition (15 of last 16 seasons).
- Baylor is 1 of 14 teams nationally to appear in every postseason since 2012 (6 NCAAs, 2 NITs).
- Baylor has the nation's 10th-longest active streak with at least one 3-point FG made in 942 straight games the last time Baylor failed to make a 3-pointer was more than 30 years ago, on Feb. 21, 1990 vs. Texas Tech (0-8).

ONE OF THE GREATEST REBUILDS IN NCAA HISTORY

- Scott Drew became Baylor head coach in 2003, starting of one of the greatest rebuilds in NCAA history.
- Drew was named 2020 NBC Sports National Coach of the Year and 2017 Basketball Times National COY.
- Drew is now in his 18th season at Baylor and is the school's all-time wins leader (352).
- Drew is coaching his 566th game at Baylor (352-213). His .623 winning pct. is best in BU history among coaches with 40+ games, and he's the program's all-time wins leader with 151 more victories than any other coach.
- Baylor has a .688 winning percentage (318-144) since Drew's first year with no scholarship restrictions in 2007-08 and a .701 winning percentage (227-97) over the last 10 seasons since 2011-12.
- Drew (50) is the youngest of 12 coaches nationally to take his current program to four Sweet 16s since 2010.
- Baylor is playing its 252nd game as a ranked team in Drew's 18 seasons. BU was ranked in 2 of 2,197 games over the program's first 97 seasons prior to Drew. Since 2008-09, BU has been ranked in 249 of 431 games.
- BU is 1 of 5 Power-5 schools (Duke, Kentucky, UNC, Michigan State) with 18+ wins in every season since 2008.
- In Drew's first 17 seasons at Baylor, 44 players have gone on to professional careers.

20	20-21 BAYLOR BASKETE	BALL	ROST	ER		
NO.	NAME	HT.	WT.	CL.	WING.	HOMETOWN/HIGH SCHOOL (PREVIOUS COLLEGE)
0	Flo Thamba, F	6-10	245	Jr.	7-5	Kinshasa, Democratic Republic of Congo/Mountain Mission
4	LJ Cryer, G	6-1	185	Fr.	6-3	Katy, Texas/Morton Ranch HS
5	Jordan Turner, G/F	6-8	195	Fr.%	7-0	Houston, Texas/Sunrise Christian
10	Adam Flagler, G	6-3	180	So.%	6-3	Duluth, Ga./Duluth HS (Presbyterian)
11	Mark Vital, G/F	6-5	250	Sr.^	6-9	Lake Charles, La./Advanced Prep International
12	Jared Butler, G	6-3	195	Jr.	6-3	Reserve, La./Riverside Academy
13	Jackson Moffatt, G/F	6-7	200	So.	6-7	Magnolia, Texas/Magnolia HS
23	Jonathan Tchamwa Tchatchoua, F	6-8	245	So. [%]	7-3	Douala, Cameroon/NBA Global Academy - Australia (UNLV)
24	Matthew Mayer, G/F	6-9	225	Jr.	6-8	Austin, Texas/Westlake HS
31	MaCio Teague, G	6-4	195	Sr.#	6-11	Cincinnati, Ohio/Walnut Hills HS (UNC Asheville)
32	Zach Loveday, F	7-0	215	Fr.	7-0	Gallipolis, Ohio/Huntington Prep
35	Mark Paterson, G	6-1	180	Sr.	6-0	Dallas, Texas/Trinity Christian Addison (St. Edward's)
42	Dain Dainja, F	6-9	270	Fr.	7-7	Brooklyn Park, Minn./Park Center HS
45	Davion Mitchell, G	6-2	205	Jr.#	6-3	Hinesville, Ga./Liberty County HS (Auburn)
^ - sa	at out 2016-17 as redshirt * - sat o	ut 2017	7-18 as r	edshirt	# - sat	out 2018-19 as redshirt % - sat out 2019-20 season as redshirt

COACHING & SUPPORT STAFF

Head Coach: Scott Drew (Butler, 1993), 17th season at Baylor (18th season as Division I head coach)

Associate Head Coach: Jerome Tang (Charter Oak State, 2007), 17th season at Baylor

Assistant Coach: Alvin Brooks III (Idaho State, 2002), 4th season at Baylor

Assistant Coach: John Jakus (Trinity International, 1999), 3rd season at Baylor

Special Assistant & Director of Player Development: Jared Nuness (Valparaiso, 2001), 10th season at Baylor

Special Assistant to the Head Coach: Bill Peterson (Eckerd, 1979), 3rd season at Baylor Director of Basketball Operations: Aditya Malhotra (Baylor, 2006), 7th season at Baylor

Director of Video Operations: Ty Beard (Baylor, 2009), 3rd season at Baylor

A WIN WOULD ...

- Be Drew's 353rd win at Baylor and improve Baylor's record to 319-144 since 2007-08.
- Tie the 6th-longest winning streak in program history and mark the 9th time BU has was 11-straight games.
- Make Baylor 11-0 for the fifth time in program history (1912, 2001, 2012, 2017, 2021).
- Mark the fifth time Baylor has started Big 12 play 4-0 (1998, 2008, 2012, 2020, 2021).
- Give Baylor a 14-4 record against TCU as Big 12 rivals, including a 6-3 mark in Fort Worth.
- Improve Baylor to 39-10 all-time when playing as an AP Top 5 team.

SERIES HISTORY

- Saturday is the 188th all-time series meeting and the 18th as Big 12 Conference members.
- Baylor leads the series 102-84, including a 41-43 mark in Fort Worth and a 13-4 record in the Drew era.
- Since TCU joined the Big 12, Baylor is 13-4 in the series with an average scoring margin of +13.4 points per game.
- The Bears' 7 Big 12 home wins over TCU have been by at least 11 points and by an average of 20.3 points.
- The Bears are 5-3 against TCU in Fort Worth as Big 12 rivals, with an scoring margin of +9.1 points per game.
- BU beat TCU in Fort Worth by 26 in 2013, by 33 in 2014, by 7 (0T) in 2015, by 15 in 2016 and by 9 in 2017.
- The Bears lost at TCU by 10 in 2018, by 4 in 2019 and by 3 in 2020.

LAST SEASON VS. TCU

- Baylor broke a school-record with its 18th-straight win in a 68-52 victory over TCU on Feb. 1 in Waco.
- The game was tied 17-17 with 8 minutes left in the first half, then BU went on a 14-0 run and led by at least 6 points the rest of the game. BU led 60-52 with 3:42 left, then closed the game on an 8-0 run to win 68-52.
- Baylor saw its 9-game road winning streak end after TCU rallied from 12 down to win 75-72 in Fort Worth on Feb. 29.
- The Bears led 28-21 at the half and extended to 39-27 with 16:25 left, but TCU went on a 23-10 run to take its first lead of the second half with 8 minutes remaining. BU went back ahead 54-50, but TCU went on an 18-1 run.

UP NEXT

- The Bears return home to host No. 14 West Virginia at 8 pm CT Tuesday on ESPN or ESPN2.
- BU then goes back on the road for a third-consecutive Saturday road game at No. 18 Texas Tech on Jan. 16.

FOUR ALL-BIG 12 PLAYERS RETURN

- All five Baylor starters were named to 2020 All-Big 12 teams, making BU the first team in the league's 24-year history with five players on All-Big 12 teams, and four of those players returned for the 2020-21 season.
- Jared Butler became Baylor's first underclassman named first-team All-Conference since Terry Teagle in 1980, and he was named a consensus third-team All-American. He's the Bears' first AP Preseason All-American.
- MaCio Teague has been all-conference in all three of his previous seasons. He was a first-team All-Big South
 honoree while at UNC Asheville in 2017 and 2018 and earned second-team All-Big 12 honors in 2020.
- Mark Vital and Davion Mitchell were both third-team All-Big 12 and Big 12 All-Defensive Team choices.

BIG 12 INDIVIDUAL RANKINGS

- Davion Mitchell 1st assists (6.4), 1st steals (2.5), 6th A-T ratio (2.37), 12th 3FGs (1.8)
- Jared Butler 2nd assists (5.5), 2nd steals (2.1), 6th scoring (15.2), 7th FG% (.474), 8th 3FGs (2.1), 8th A-T ratio (2.20)
- MaCio Teague 3rd scoring (16.0), 4th FG% (.491), 6th FT% (.838), 8th 3FGs (2.1)
- Jonathan Tchamwa Tchatchoua 6th rebounds (7.6), 6th offensive reb. (2.6), 7th defensive reb. (5.0)
- Mark Vital 7th blocks (1.0), 13th offensive reb. (2.0), 18th rebounds (5.2)
- Flo Thamba 10th offensive reb. (2.2)
- Adam Flagler 5th 3FGs (2.3)
- LJ Cryer 13th 3FGs (1.8)

ONE OF FOUR PROGRAMS RANKED NO. 1 THREE TIMES SINCE 2017

- Baylor joins Duke, Gonzaga and Kansas as the only programs ranked No. 1 in three seasons since 2017.
- BU was No. 1 for the first time on Jan. 9, 2017, spent five weeks ranked No. 1 in 2020 and was No. 1 in the preseason and week 1 coaches' polls this year. All told, BU has been No. 1 for eight weeks since 2017.
- The Bears have been ranked in 24 of 25 AP Top 25 spots during the Drew era (all since 2008). The only spot Baylor hasn't been ranked in the AP poll is No. 8.

EIGHTEEN STRAIGHT WEEKS AP TOP-5 RANKED

- BU is No. 2 in this week's AP Top 25, extending its school-record streak to 18 straight weeks top-5 ranked. The Bears were top-5 ranked in 12 total weeks in program history prior to the current streak.
- Baylor's 5-week streak at No. 1 last season was the longest since Kentucky in 2015.
- Baylor has been in the AP Top 25 a school-record 27-straight weeks, which is the nation's 5th-longest active streak behind only Kansas (226), Duke (89), Gonzaga (84) and Villanova (29).

BREAKTHROUGH IN BIG 12

- BU is 117-80 in Big 12 play in 12 seasons since 2010 after going 59-149 in the league's first 13 seasons.
- BU is 131-97 in Big 12 play in 14 seasons since 2008 after going 45-131 in the league's first 11 seasons.
- Baylor is 43-40 in Big 12 road games since 2012, second-best in the league behind only Kansas (56-27).
- BU has won 8+ Big 12 games in 9 straight seasons after winning 8+ just 3 times in the league's first 15 years.
- BU has recorded double-digit Big 12 wins in 5 of the last 6 years and 7 of the last 11 seasons.



SCOTT DREW HEAD COACH 18TH SEASON AT BAYLOR

THE DREW FILE

PERSONAL

Birthdate: Oct. 23, 1970 Birthplace: Kansas City, Mo.

Family: Wife, Kelly; daughter Mackenzie, sons Peyton and Brody

EDUCATION

College: Butler, 1993; Valparaiso, 1994 (Master's)

COACHING EXPERIENCE

1993-01 Valparaiso (assistant coach)
2001-02 Valparaiso (associate head coach)
2002-03 Valparaiso (head coach)
2003-pres. Baylor (head coach)

THE DREW WORKSHEET

YEAR	SCHOOL	OVERALL	CONF.
2002-03	Valparaiso	20-11	12-2
2003-04	Baylor	8-21	3-13
2004-05	Baylor	9-19	1-15
2005-06‡	Baylor	4-13	4-12
2006-07	Baylor	15-16	4-12
2007-08	Baylor ¹	21-11	9-7
2008-09	Baylor ²	24-15	5-11
2009-10	Baylor ¹	28-8	11-5
2010-11	Baylor	18-13	7-9
2011-12	Baylor ¹	30-8	12-6
2012-13*	Baylor ²	23-14	9-9
2013-14	Baylor ¹	26-12	9-9
2014-15	Baylor ¹	24-10	11-7
2015-16	Baylor ¹	22-12	10-8
2016-17	Baylor ¹	27-8	12-6
2017-18	Baylor ²	19-15	8-10
2018-19	Baylor ¹	20-14	10-8
2019-20	Baylor ³	26-4	15-3
2020-21	Baylor	10-0	3-0
TOTAL	19th season	372-224	153-152
BAYLOR	18th season	352-213	141-150

- ‡ Baylor played no non-conference schedule due to NCAA sanctions.
- * Two of Baylor's wins were credited to interim head coach Jerome Tang.
- NCAA Tournament Appearances | 2 NIT Appearances | 3 COVID-19 pandemic

DREW VS 2020-21 OPPONENTS

OPPONENT	CAREER
Alcorn State	3-0
Arkansas-Pine Bluff	2-0
Central Arkansas	3-0
Illinois	
Iowa State	17-13
Louisiana-Lafayette	2-0
Kansas	
Kansas State	14-16
Oklahoma	15-22
Oklahoma State	19-16
SFA	3-2
Texas	17-21
TCU	13-4
Texas Tech	20-13
Washington	1-1
West Virginia	11-8
CAREER W-L TOTAL	

MISCELLANEOUS STATISTICS Current Streak Won 10 Current Home Streak Won 7 Current Road/Neutral Streak Won 5 Last Win Jan. 7 vs. Oklahoma (76-61) Last Home Win Jan. 2 at lowa State (76-65) Last Away Win Jan. 2 at lowa State (76-65) Last Loss March 7 at West Virginia (64-76) Last Home Loss Feb. 22 vs. #3 Kansas (61-64)

2020-21 RECORD BY STARTING LINEUP

Mitchell (g), Butler (g), Teague (g), Vital (f), Thamba (f)...... 10-0

Last Away LossMarch 7 at West Virginia (64-76)

RECORD WHEN			
		0-21	DREW
	ALL	B12	ERA
Leading or tied at halftime	10-0	3-0	287-48
Trailing at halftime	0-0	0-0	67-165
Shoot 50 percent or higher	6-0	1-0	161-12
Shoot lower than 50 percent	4-0	2-0	193-201
Shoot higher pct than opponent	9-0	2-0	304-29
Shoot lower percentage than opp	1-0	1-0	50-184
Opp. shoot lower than 50 percent	9-0	3-0	333-115
Opp. shoot 50 percent or higher	1-0	0-0	21-98
Score fewer than 60 points	0-0	0-0	16-50
Score 60-plus points	10-0	3-0	338-163
Score 70-plus points	10-0	3-0	292-69
Score 80-plus points	8-0	1-0	147-12
Score 90-plus points	5-0	1-0	64-3
Score 100-plus points	3-0	1-0	24-0
Opp. score fewer than 50 points	1-0	0-0	37-1
Opp. score fewer than 60 points	4-0	0-0	133-9
Opp. score fewer than 70 points	8-0	3-0	254-55
Opp. score fewer than 80 points	9-0	3-0	334-144
Opp. score 80-plus points	1-0	0-0	20-69
Opp. score 90-plus points	0-0	0-0	3-19
More rebounds than opponent	9-0	3-0	268-80
Equal/fewer rebounds than opp.	1-0	0-0	86-133
Fewer turnovers than opp.	8-0	2-0	185-70
Equal/more turnovers than opp.	2-0	1-0	169-143
Games decided by 5 or fewer pts	0-0	0-0	72-63
OT games	0-0	0-0	19-5
Games as AP ranked team	10-0	3-0	184-67
Games vs. AP ranked opponents	1-0	0-0	48-100
Games following a loss	1-0	0-0	111-96
Games following a win	9-0	3-0	242-117
More points in paint than opp.	9-0	3-0	252-86
Equal/fewer pts in paint than opp.	1-0	0-0	102-127
More points off TO than opp.	9-0	2-0	219-73
Equal/fewer pts off TO than opp.	1-0	1-0	135-140
More bench points than opp.	9-0	2-0	210-108
Equal/fewer bench points than opp.	1-0	1-0	144-105
More 2nd-chance points than opp. Equal/fewer 2nd-ch. pts than opp.	9-0 1-0	3-0 0-0	209-110 145-103
Playing in November	2-0	0-0	79-15
Playing in December	6-0	1-0	84-19
Playing in January	2-0 0-0	2-0 0-0	78-63
Playing in February Playing in March	0-0	0-0	67-70 44-45
Playing in March	0-0	0-0	2-1
r raying iii Aprii	0-0	0-0	2-1

PROGRAM HIGHLIGHTS

- Drew is in his 18th season at Baylor and is the school's all-time wins leader (352).
- Baylor has had a nation-leading four players selected in the NBA Draft since 2010 who weren't ranked in the ESPN100 out of high school — Quincy Acy, Ekpe Udoh, Pierre Jackson and Taurean Prince.
- Drew has graduated 52 players during his Baylor tenure, averaging 3 graduates per season.
- The Bears have advanced to postseason play in a school-record eight straight seasons (6 NCAA, 2 NIT).
- Baylor is 23-4 in regular-season tournaments since 2013-14, including 4 regular-season tournament titles.
- Drew has won 20+ games in 11 of the last 13 years the Bears had 3 seasons of 20+ wins prior to his arrival.

PROTECTING HALFTIME LEADS

- BU is 64-5 in its last 69 games when leading at halftime 10-0 in 2021, 21-2 in 2020, 15-3 in 2019 and 15-0 in 2018.
- Baylor has won 90% of its games (179-21) when leading at the half since 2011-12 (10-0 in 2021, 21-2 in 2020, 15-3 in 2019, 15-0 in 2018, 18-3 in 2017, 18-2 in 2016, 21-7 in 2015, 18-2 in 2014, 17-1 in 2013 and 26-1 in 2012).
- BU has won 39% of games in which its been tied or trailing at the half since 2011-12, going 48-76 in those.

SECOND-MOST WINS AMONG BIG 12 TEAMS SINCE 2011-12

- Baylor's 227-97 record since 2011-12 trails only Kansas (273-65) among Big 12 teams (thru 1/8/21).
- West Virginia (199-123) is 3rd, Iowa State (197-118) is 4th, Kansas State (187-129) is 5th, Oklahoma (186-120) is 6th, Texas (179-136) is 7th, Oklahoma St. (169-138) is 8th, Texas Tech (168-140) is 9th and TCU (161-153) is 10th.
- Baylor has averaged 24.1 wins per season over the last nine full seasons since 2011-12.

BUTLER BACK AFTER ALL-AMERICA SOPHOMORE SEASON

- Jared Butler was named to the Sporting News All-America Third Team and All-Big 12 First Team, becoming Baylor's first underclassman to earn All-America or All-Conference first team honors since Terry Teagle in 1980.
- Butler ranks top-10 in the Big 12 in assists (2nd), steals (2nd), scoring (6th), FG% (7th) and A-T ratio (8th).
- Butler led Baylor in scoring in 17 of 30 games last season after doing so in 6 of 34 games as a freshman.
- Butler has 12 career games with 20+ points, including 2 games with 30+ points 22 vs. PVAM, 31 at Kansas, 30 vs. UCA, 22 vs. Villanova, 20 vs. UMES, 22 at Kansas, 20 at K-State, 21 vs. WVU, 22 at Oklahoma, 21 at WVU, 20 vs. Washington and 21 at Iowa State.

TEAGUE LOOKING FOR FOURTH ALL-CONFERENCE SEASON

- MaCio Teague has earned all-conference honors in all 3 collegiate seasons All-Big South First Team in 2017 and 2018 at UNC Asheville and All-Big 12 Second Team in 2020 at Baylor.
- Teague ranks 3rd in the Big 12 in scoring, 4th in the league in FG% and 6th in FT%.
- Teague is the nation's only active player with 1,500+ career points (1,627), 400+ rebounds (473), 225+ assists (241), 120+ steals (124) and 200+ made 3-pointers (248).
- Teague has led the Bears in scoring in 11 of his last 22 games played (5 of 10 this season).
- Teague played in 90 consecutive games and made 86 consecutive starts before sitting out two games with a broken wrist. He has started all but 3 games (Nov. 20, 2016, Feb. 18, 2020, Feb. 22, 2020) in his career.
- Baylor is 30-1 when Teague scores 10+ points he's averaging 9.5 ppg in 4 losses while at Baylor (8, 8, 13, 9).

MITCHELL RETURNS AS STARTING POINT GUARD

- Davion Mitchell was named Big 12 Newcomer of the Year, selected to the All-Big 12 Third Team and Big 12 All-Defensive Team and was a unanimous choice on the Big 12 All-Newcomer Team.
- Mitchell leads the Big 12 in assists and steals and ranks 6th in assist-to-turnover ratio.
- Mitchell has started all 40 games at BU after coming off the bench in all 34 games as an Auburn freshman (2017-18).
- Mitchell has made a 3-pointer in 29 of the last 36 games and is shooting 38% on 3FGs in that stretch (50-of-132). Prior to that stretch, he shot .264 (19-of-72) from downtown over his first 38 collegiate games.
- When Mitchell has played 20+ minutes, his collegiate teams are 47-4 (12-0 at Auburn, 35-4 at Baylor).
- When Mitchell scores 10+ points, his collegiate teams are 22-1 (2-0 at Auburn, 20-1 at Baylor).

BENCH TRIO SCORING WITH EFFICIENCY

- Adam Flagler, Matthew Mayer and LJ Cryer give the Bears a trio of efficient scorers off the bench.
- All 3 are shooting at least 45% from 3-point range Mayer (.478), Cryer (.452), Flagler (.450) and combined they've shot .457 from behind the arc (43-of-94) and averaged 4.3 made 3-pointers per game.
- Flagler has scored in double-figures in 6 of 8 games played this season, including three games with 15+ points, Mayer has 10+ points in 5 of 10 games, and Cryer has twice scored 15+ points off the bench.
- Flagler has made at least one 3-pointer in 43 of 44 collegiate games. He's made multiple 3-pointers in 38 of 44 career games, including 24 games with 3+ made treys.
- Mayer has scored in double-figures in 4 of the last 5 games (12.2 ppg) and has posted at least 6 points off the bench in every game this season. He's shooting 57% inside the arc and leads the team with 26.3 points per 40 minutes.
- Cryer has made a 3-pointer in 6 of 7 games with an attempt and is shooting .452 from 3-point range.

TCHAMWA TCHATCHOUA PROVIDING SPARK OFF BENCH

- **Jonathan Tchamwa Tchatchoua** has played 15+ minutes off the bench in every game this season, including 6 games with 20+ minutes. He's had at least 6 points and 4 rebounds in every game.
- Tchamwa Tchatchoua has made 53% of his FGs on dunks (20-of-38), including all 5 in the win over Washington.
- Tchamwa Tchatchoua leads the Bears and ranks 6th in the Big 12 with 7.8 rebounds per game.

VITAL TO BEARS' SUCCESS

- Mark Vital is back after being named one of 4 Naismith Defensive Player of the Year Award finalists in 2020.
- He was named to the All-Big 12 Third Team and was a unanimous All-Defensive Team selection.
- In Baylor's Nov. 29, 2020 game vs. Washington, Vital's 15 rebounds matched all Washington players combined (15). That was the second time Vital accompished the feat, after doing so for the first time at Arizona in 2018.
- Vital did not attempt a field goal in the Feb. 1, 2020 win over TCU, but he had a + 13 plus-minus in 22 minutes.

BU HOLDS SOONER OFFENSE IN CHECK FOR 10TH-STRAIGHT WIN

- Baylor jumped out to a 16-2 lead and Oklahoma never got closer than 5 points the rest of the way, as the Bears held the Sooners to a season-low scoring output in a 76-61 win on Jan. 6 in Waco.
- BU's bench out-scored OU's 40-9, led by 16 points from Matthew Mayer and 15 points from Adam Flagler.

BEARS FIGHT FOR TOUGH ROAD WIN AT IOWA STATE

- Despite season-lows of 76 points and 10 assists, BU held on for a hard-fought 76-65 win at lowa State on Jan. 2.
- Baylor committed 17 turnovers, but forced 21 ISU turnovers. BU shot a season-wost 4-for-19 from distance.
- Jared Butler led BU with 21 points, 5 assists and 4 steals, while Mitchell and Teague added 13 points apiece.

BU TOPS CENTURY MARK FOR THIRD TIME IN WIN OVER ALCORN

- Playing its second game in as many days, the Bears rolled to a 105-76 win over Alcorn State on Dec. 30.
- The Bears' three starting guards combined for 45 points (13-22 FGs, 13-13 FTs), 16 assists and only 4 turnovers, led by Davion Mitchell, who posted his second-career double-double with 10 points and 10 assists.
- Six Bears scored in double-figures, including career-highs of 10 points for Jordan Turner and Zach Loveday.

BEARS ROAR BACK FROM BREAK IN WIN OVER CENTRAL ARKANSAS

- Baylor returned from its Christmas break with a 93-56 win over Central Arkansas on Dec. 29.
- The Bears posted 25 assists against only 10 turnovers, including a career-high 12 assists from Davion Mitchell.
- Jonathan Tchamwa Tchatchoua had his first double-double of the season with 13 points and 11 boards.

BENCH TAKES CARE OF BUSINESS VS. UAPB

- Baylor's bench scored more points than the entire UAPB team in the Bears' 99-42 win on Dec. 21. The BU bench out-scored UAPB's bench 55-0, with a team-high 15 points from freshman LJ Cryer.
- BU committed only 5 turnovers, forced 23 turnovers and had 25 assists on 37 made field goals.

NO RUST FOR BU OFFENSE IN BIG 12 OPENER AT K-STATE

- Despite going 9 days without a game and having only two days of practice before its Big 12 opener at Kansas State, BU rolled to a 100-69 victory on Dec. 19, becoming the first team to score 100 in Manhattan since 1992.
- Two Baylor guards posted double-doubles, with MaCio Teague's 23 points and 10 rebounds and Jared Butler's 14 points and career-high 13 assists. Davion Mitchell added a career-high 20 points.

BU FORCES 35 TURNOVERS IN DOMINANT WIN OVER SFA

- Baylor forced a Ferrell Center-record 35 turnovers and rolled to an 83-52 win over SFA in its Dec. 9 home opener.
- The Bears snapped SFA's 18-game winning streak (which was the nation's 2nd-longest active streak) and handed SFA its largest margin-of-defeat in more than two years a 38-point loss at Miami on Nov. 13, 2018.

BEARS NOTCH TOP-5 WIN OVER ILLINOIS IN JIMMY V CLASSIC

- Baylor recorded its first ranked win of the season by beating No. 5 Illinois 82-69 in the Jimmy V Classic on Dec. 2.
- Four BU guards all scored in double-figures and combined for 56 points, led by Adam Flagler's 18 off the bench.
- There were 10 lead changes in the game, and score was tied 43-43 with 13:16 left. BU used a 6-0 run to take the lead for good, and put the game away with a 9-0 run over 75 seconds to take a 65-61 lead with 7 minutes left.
- After being out-rebounded 25-18 in the first half, Baylor out-rebounded the Illini 20-10 after the break.

TWO 30-POINT WINS IN VEGAS TO OPEN SEASON

- Baylor's season started three days later than expected, but the Bears came out strong scoring 112 points in a 30-point win over Louisiana-Lafayette and then taking down Washington 86-52 the following day.
- The Bears drained 15 treys and had 25 assists on their way to 112 points in the opener vs. Louisiana-Lafayette.
- BU out-rebounded Washington 50-19, with Mark Vital (15) recording as many rebounds as all Washington players combined (15 + 4 team rebounds). It was the second time Vital accomplished that feat (2018-19 at Arizona).

BEARS ARE 7-1 VS. RANKED TEAMS OVER LAST TWO SEASONS

- Baylor is 7-1 against top-25 ranked teams since the start of the 2019-20 season. The Bears last loss against a ranked team before that stretch was to No. 4-ranked Gonzaga in the 2019 NCAA Tournament second round.
- BU is 3-0 away from home against ranked teams over the last two seasons. BU defeated No. 17 Villanova in the 2019 Myrtle Beach Invitational, then recorded road wins at No. 22 Texas Tech and No. 4 Kansas in January 2020.

THIRTY WINS VS. RANKED TEAMS IN LAST FIVE SEASONS

- Baylor has gone 30-33 against ranked teams since the start of the 2014-15 season (6-1 last season).
- BU is 48-73 against AP-ranked teams since 2007-08 after going 17-122 in the program's first 101 seasons.
- Baylor has won multiple games vs. AP Top 25 teams in each of the last 13 seasons entering 2020-21. The Bears have defeated at least five ranked teams in five of the last seven seasons dating back to 2013-14.

DOUBLE-FIGU	IRE G	AMES
POINTS	20-21	CAREER
MaCio Teague	9	85 (54 at UNC Asheville)
Jared Butler	9	52
Adam Flagler	6	38 (32 at Presbyterian)
Davion Mitchell	6	23 <i>(2 at Auburn)</i>
Matthew Mayer	5	15
J. Tchamwa Tchatchoua	5	6 <i>(1 at UNLV)</i>
LJ Cryer	2	2
Flo Thamba	1	2
Jordan Turner	1	1
Zach Loveday	1	1
Mark Vital	_	24
REBOUNDS	20-21	CAREER
J. Tchamwa Tchatchoua	2	4 (2 at UNLV)
Mark Vital	1	13
MaCio Teague	1	5 (3 at UNC Asheville)
	20-21	CAREER
MaCio Teague	1	5 (3 at UNC Asheville)
J. Tchamwa Tchatchoua		2 (1 at UNLV)
Davion Mitchell	1	2
Jared Butler	1	1
Mark Vital	-	2
20+ POINTS	20-21	CAREER
MaCio Teague	3	26 (20 at UNC Asheville)
Jared Butler	2	12
Davion Mitchell	1	1
Adam Flagler	_	10 <i>(10 at Presbyterian)</i>
Additi i lugiti		10 10 at 1 163by terially
30+ POINTS	20-21	CAREER
Jared Butler	_	2
MaCio Teague	_	2 (2 at UNC Asheville)

ACTIVE STREAKS

CONSECUTIVE STARTS

- 60 Jared Butler
- 40 Davion Mitchell15 MaCio Teague
- 11 Mark Vital
- 10 Flo Thamba

CONSECUTIVE GAMES PLAYED

- 74 Jared Butler
- 74 Davion Mitchell (34 at Auburn)
- 44 Matthew Mayer
- 41 Jonathan Tchamwa Tchatchoua (31 at UNLV)
- 15 MaCio Teague
- 12 Flo Thamba
- 11 Mark Vital
- 4 Adam Flagler
- 1 LJ Cryer

CONSECUTIVE GAMES WITH 3-POINTER

- 6 MaCio Teague
- 1 LJ Cryer, Adam Flagler, Matthew Mayer

CONSECUTIVE GAMES WITH 10+ POINTS

- 6 MaCio Teague
- Adam Flagler, Matthew Mayer

PARTICIPATION

CAREER STARTS

- MaCio Teague (66 at UNC Asheville)
- 85 Mark Vital
- 61 Jared Butler
- 40 **Davion Mitchell**
- 36 Adam Flagler (36 at Presbyterian)
- 11 Jonathan Tchamwa Tchatchoua (11 at UNLV)
- 10 Flo Thamba

CAREER GAMES PLAYED (NCAA)

- Mark Vital
- 105 MaCio Teague (67 at UNC Asheville)
- 74 Davion Mitchell (34 at Auburn)
- 74 Jared Butler
- 73 Matthew Mayer
- 62 Flo Thamba
- 44 Adam Flagler (36 at Presbyterian)
- 41 Jonathan Tchamwa Tchatchoua (31 at UNLV)
- 12 Jackson Moffatt
- 8 LJ Cryer

Alcorn State

at Iowa State

Oklahoma

6

- 7 Zach Loveday
- 6 Mark Paterson, Jordan Turner

Mitchell

Mitchell

Mitchell

GAME-BY-GAME STARTERS							
	1	2	3	4	5		
vs. Louisiana	Mitchell	Butler	Teague	Vital	Thamba		
vs. Washington	Mitchell	Butler	Teague	Vital	Thamba		
vs. #5 Illinois	Mitchell	Butler	Teague	Vital	Thamba		
SFA	Mitchell	Butler	Teague	Vital	Thamba		
at Kansas State	Mitchell	Butler	Teague	Vital	Thamba		
UAPB	Mitchell	Butler	Teague	Vital	Thamba		
Central Ark.	Mitchell	Butler	Teague	Vital	Thamba		

Butler

Butler

Butler

Teague

Teague

Teague

Vital

Vital

Vital

Thamba

Thamha

Thamba

LARGEST	LEADS	ايخ	DEFIC	HS	
	W/L	HAL	FTIME	LARGEST	LARGEST
	SCORE	MA	RGIN	LEAD	DEFICIT
vs. Louisiana	W, 112-82	+13	(53-40)	+33	-4
vs. Washington	W, 86-52	+14	(38-24)	+37	_
vs. #5 Illinois	W, 82-69	+ 1	(31-30)	+16	-2
SFA	W, 83-52	+16	(38-22)	+37	-2
at K-State	W, 100-69	+29	(56-27)	+32	_
UAPB	W, 99-42	+43	(55-12)	+58	_
Central Ark.	W, 93-56	+18	(53-35)	+43	_
Alcorn St.	W, 105-76	+32	(59-27)	+44	-4
at Iowa St.	W, 76-65	+4	(36-32)	+13	-3
Oklahoma	W, 76-61	+17	(42-25)	+19	-

GAME TF	RENDS			
	W/L	TIME	TIME	TIME
	SCORE	LEADING	TRAILING	TIED
vs. Louisiana	W, 112-82	37:27	1:32	1:01
vs. Washington	W, 86-52	38:15	_	1:45
vs. #5 Illinois	W, 82-69	24:48	6:43	8:29
SFA	W, 83-52	36:56	0:54	2:10
at K-State	W, 100-69	39:20	-	0:40
UAPB	W, 99-42	38:51	_	1:09
Central Ark.	W, 93-56	39:41	-	0:19
Alcorn State	W, 105-76	35:59	2:40	1:21
at Iowa St.	W, 76-65	34:53	1:33	3:34
Oklahoma	W, 76-61	39:25	-	0:35
TOTAL		365:35	13:22	21:03

BEARS INK HIGHEST-RANKED RECRUITING CLASS IN PROGRAM HISTORY FOR 2021-22

- Baylor signed the highest-ranked recruiting class in program history in November, inking a trio of top-40 recruits for the 2021-22 season. BU's 2021 recruiting class was ranked No. 4 nationally by ESPN.
- The Bears signed 5-star forward Kendall Brown, 4-star guard Langston Love and 4-star forward Jeremy Sochan.
- Brown is ranked No. 12 nationally, Love is ranked No. 23 nationally and Sochan is ranked No. 40 nationally.
- Brown attends Sunrise Christian Academy in Bel Aire, Kan. and is a Cottage Grove, Minn. native.
- Love attends Montverde Academy in Florida and is a University City, Texas native.

Sochan attends Orange Academy in Germany and is a Southampton, United Kingdom native.

BIG 12'S SECOND-BEST ROAD MARK SINCE 2012

Baylor is 43-40 in Big 12 road games since 2012, 2nd-best in the league behind only Kansas (thru 1/8/21).

BU is 34-31 in Big 12 road games since 2014, which is also second-best in the league behind only Kansas.

LAST 10 YEARS (2012-PRES.) LAST 8 YEARS (2014-PRES.) Kansas - 56-27 Kansas - 44-22 Baylor - 43-40 Baylor - 33-31 Kansas State - 31-52 West Virginia - 25-41 West Virginia - 28-47 Oklahoma - 21-44 Iowa State - 26-57 Texas - 20-44 Texas - 25-57 Kansas State - 20-45 Oklahoma - 25-58 Iowa State - 19-46 Oklahoma State - 23-60 Texas Tech — 17-47 Texas Tech - 18-64 Oklahoma State - 17-48 TCU - 11-63 TCU - 11-54

NON-CONFERENCE HIGHLIGHTS

- Baylor is 13-5 vs. the Pac-12 during the Drew era, 11-1 against the Big East during the Drew era and 16-10 against the SEC during the Drew era, including 11-5 since 2012-13 and 6-1 in the Big 12/SEC Challenge.
- Baylor is 52-11 in games against non-Big 12 teams over the last 5 seasons, including home wins against No. 4 Oregon, No. 7 Xavier, No. 12 Arizona, No. 18 Butler, Oregon and Alabama, neutral site wins vs. No. 5 Illinois, vs. No. 10 Louisville, vs. No. 17 Villanova, vs. No. 24 Michigan State, vs. VCU, vs. USC, vs. Wisconsin, vs. Creighton, vs. Syracuse and vs. Washington and road wins at Arizona, at Ole Miss and at Florida.

EIGHT CONSECUTIVE POSTSEASON BERTHS

- Baylor is on a school-record streak of eight consecutive postseason berths, surpassing the total number of postseason berths in the program's 97 seasons prior to the Scott Drew era.
- Baylor is 1 of 14 teams to appear in every postseason since 2012, joining Cincinnati, Duke, Gonzaga, Iona, Kansas, Kentucky, Michigan State, New Mexico State, North Carolina, Oregon, Saint Mary's, Virginia and Wichita State.
- BU earned NCAA Tournament bids in 2012, 2014, 2015, 2016, 2017 and 2019 and NIT bids in 2013 and 2018.
- Baylor has made postseason appearances in 11 of 12 seasons since 2008. Prior to that, Baylor's only postseason berths were in 1946 (NCAA), 1948 (NCAA), 1950 (NCAA), 1987 (NIT), 1988 (NCAA), 1990 (NIT) and 2001 (NIT).
- Baylor is 21-10 in postseason national tournaments during the Drew era after going 3-9 prior to Drew's arrival.

FIVE MARCH MADNESS APPEARANCES IN LAST SIX TOURNAMENTS

- Baylor has appeared in five of the last six NCAA Tournaments dating back to 2014.
- BU is 1 of 22 teams (1 of 15 in Power-5) to appear in five NCAA Tournaments since 2014, joining Arizona, Cincinnati, Duke, Gonzaga, Iowa State, Kansas, Kentucky, Michigan, Michigan State, New Mexico State, North Carolina, Oklahoma, Oregon, Providence, Purdue, VCU, Villanova, Virginia, Wichita State, Wisconsin and Xavier.

POINT GUARDS THRIVE IN DREW'S SYSTEM

- Nine of Baylor's 10 starting point guards during the Scott Drew era have earned All-Big 12 recognition.
- Baylor's starting point guard has earned All-Big 12 recognition in 15 of 16 seasons since 2004-05.
- Davion Mitchell (2020), Makai Mason (2019), Manu Lecomte (2017, 2018), Lester Medford (2016), Kenny Chery (2014, 2015), Pierre Jackson (2012, 2013), Tweety Carter (2010), Curtis Jerrells (2007, 2008, 2009) and Aaron Bruce (2005, 2006, 2007) have earned All-Big 12 recognition.

44 PRO PLAYERS IN DREW ERA

- In Scott Drew's 17 years at Baylor, 44 of his players have gone on to professional careers.
- Six of Drew's players have been in the NBA recently, and they all graduated from Baylor Quincy Acy (Suns), Johnathan Motley (Suns), Royce O'Neale (Jazz), Taurean Prince (Nets), Ekpe Udoh (Jazz) and Freddie Gillespie (Mavs).

PLAYER DEVELOPMENT — FROM UNRANKED TO NBA DRAFT PICKS

- Baylor has had a nation-leading four players selected in the NBA Draft since 2010 who weren't ranked in the ESPN100 out of high school.
- The only other schools with three such players were Colorado, Marguette, Missouri, New Mexico and Connecticut.
- Baylor developed Quincy Acy, Ekpe Udoh, Pierre Jackson and Taurean Prince into NBA Draft picks after joining the program as unranked recruits.

HISTORY OF DEVELOPMENT WITH REDSHIRTS

- Baylor has a track record of success when redshirting players. Ekpe Udoh, Johnathan Motley, Cory Jefferson,
 Brady Heslip, Jo Lual-Acuil Jr. and Manu Lecomte have all gone on to professional careers after redshirting.
- Mark Vital, Freddie Gillespie, MaCio Teague and Davion Mitchell have earned All-Big 12 honors after redshirting.
- Adam Flagler and Jonathan Tchamwa Tchatchoua redshirted last season while sitting out to satisfy NCAA transfer rules, while freshman Jordan Turner elected to redshirt last year. Dain Dainja is redshirting in 2020-21.

BIG 12'S MOST WINS IN CONFERENCE CHALLENGES

- Baylor is 10-2 in conference challenges 6-1 in Big 12/SEC Challenge, 3-1 in Big 12/Pac-10, 1-0 in Big 12/Big East.
- BU's 6-1 Big 12/SEC Challenge mark includes wins over Kentucky, Vanderbilt, Georgia, Ole Miss, Alabama and Florida.
- Baylor's 6-1 record is the best by any team in the Big 12/SEC Challenge. Kansas, Oklahoma and Oklahoma State are 5-2, while TCU and Texas Tech are 4-3, K-State, Texas and Iowa State are 3-4 and West Virginia is 2-5.
- Baylor's 10-2 record in conference challenges is best in the Big 12, followed by Oklahoma State at 8-4, Kansas and Oklahoma at 7-5, Texas and Iowa State at 6-6, K-State and Texas Tech at 5-7, TCU at 4-4 and West Virginia at 2-6.

OFFENSIVE REBOUNDING BECOMING A BAYLOR STAPLE

- Baylor has ranked top-10 nationally in offensive rebounding percentage in every season since 2013-14, including five times ranked in the nation's top-4. The Bears only cracked the top-20 once in Drew's first 10 years.
- Baylor's 7-year streak is the nation's best, and West Virginia (6 years) is the only other team with a 3+ year streak.
- Baylor finished ranked No. 8 nationally in 2019-20, No. 2 in 2018-19, No. 9 in 2017-18, No. 3 in 2016-17, No. 4 in 2015-16, No. 1 in 2014-15 and No. 3 in 2013-14. Prior to that top-10 streak, BU's best rank was No. 16 in 2011-12.

BAYLOR BASKETBALL ON THE RADIO

- Baylor basketball is aired live via the Baylor Sports Network from Learfield IMG College on ESPN Central Texas and flagship station 1660AM ESPN Radio (KRZI) in Waco and worldwide on Sirius/XM Radio.
- Games are broadcast by the "Voice of the Bears" John Morris, who was named NSMA 2019 Texas co-Sportscaster of the Year on Jan. 13, 2020, and former Baylor basketball standout Pat Nunley.
- Morris is in his 37th year doing BU broadcasts (26th full-time), and Nunley is in his 40th season as analyst.
- All of Baylor's games can be heard live on the Internet at www.BaylorBears.com and via the TuneIn App.

SCOTT DREW COACHING TREE

- Three current Division I head coaches took their first DI head coaching jobs after stints on Scott Drew's BU staff.
- Matthew Driscoll is in his 12th season as head coach at North Florida after six seasons as a Baylor assistant.
- Grant McCasland is in his fourth season as head coach at North Texas. He spent five years as a Baylor assistant before taking over as Arkansas State head coach for one season in 2016-17.
- Paul Mills is in his fourth season as head coach at Oral Roberts. He was a member of Drew's original Baylor staff
 in 2003-04 and spent 14 years with Drew, the final eight as an assistant coach.

GRADUATING 91 PERCENT OF SENIORS

- Since **Scott Drew** took over the Baylor Basketball program in 2003, 34 of 37 scholarship players who have played their fourth years of collegiate eligibility under Drew have graduated from Baylor.
- Players recruited by Drew to graduate at Baylor: Tim Bush, Patrick Fields, Aaron Bruce, Mamadou Diene, Delbert Simpson, Curtis Jerrells, Henry Dugat, Kevin Rogers, Tweety Carter, Josh Lomers, Ekpe Udoh, Fred Ellis, Quincy Acy, Anthony Jones, J'mison Morgan, A.J. Walton, Cory Jefferson, Brady Heslip, Gary Franklin, Kenny Chery, Royce O'Neale, Lester Medford, Rico Gathers, Taurean Prince, Al Freeman, Johnathan Motley, Ishmail Wainright, Manu Lecomte, Jo Lual-Acuil Jr., Nuni Omot, Jake Lindsey, King McClure, Freddie Gillespie and Devonte Bandoo.

ENTIRE STAFF RETURNS

- Scott Drew's entire coaching staff returns for the 2020-21 season, a fourth-straight season of continuity.
- Jerome Tang is in his fourth season as associate head coach and has been on Drew's staff all 18 seasons at Baylor.
- Assistant coaches Alvin Brooks III (fifth season) and John Jakus (fourth season) also return to the bench.
- Special assistant & director of player development Jared Nuness is back for his 11th season, while director of basketball operations Aditya Malhotra returns for his 8th season. Special assistant to the head coach Bill Peterson and director of video operations Ty Beard are both back for their fourth seasons.

2020-21 SEASON HONORS

JARED BUTLER

Wooden Award Midseason Top 25 Watch List
Naismith Trophy Preseason Watch List
Bob Cousy Point Guard of the Year Award Watch List
Preseason All-America Team (Associated Press)
Preseason Big 12 Player of the Year
Preseason All-Big 12 Team (unanimous)
No. 5 on CBS Sports Top 101 Players in CBB
No. 2 on The Athletic's Top 20 Guards in CBB

DAVION MITCHELL

No. 67 on CBS Sports Top 101 Players in CBB No. 10 on The Athletic's Top 20 Guards in CBB

MACIO TEAGUE

Preseason All-Big 12 honorable mention
Naismith Trophy Preseason Watch List
Wooden Award Preseason Top 50 Watch List
Jerry West Shooting Guard of the Year Award Watch List
No. 24 on CBS Sports Top 101 Players in CBB
No. 12 on The Athletic's Top 20 Wings in CBB

MARK VITAL

Preseason All-Big 12 honorable mention Karl Malone Power Forward of the Year Watch List No. 71 on CBS Sports Top 101 Players in CBB

SPECIALTY STATISTICS

[PP - Paint; POT - Turnovers; 2nd - Second chance; BP - Bench]

[B	AYLUK-U	JPPUNEN	IJ	
OPPONENT	PP	POT	2ND	BP
vs. Louisiana-Lafayette	52-40	30-15	19-7	45-4
vs. Washington	34-26	11-9	24-7	37-26
vs. #5 Illinois	38-30	17-8	24-7	34-26
SFA	32-34	40-10	9-12	43-13
at Kansas State	38-34	21-8	14-13	33-34
UAPB	48-16	28-4	21-4	55-0
Central Arkansas	40-14	31-9	8-6	46-13
Alcorn State	40-24	31-17	18-17	47-46
at Iowa State	38-26	23-20	13-8	13-7
Oklahoma	32-28	12-22	16-8	40-9
BAYLOR TOTAL	392	244	166	393
Baylor Average	39.2	24.4	16.6	39.3
OPP TOTAL	272	122	89	178
Opp Average	27.2	12.2	8.9	17.8



12 — JARED BUTLER G • 6-3 • 195 • JR. • 2L RESERVE, LA. (RIVERSIDE ACADEMY)

SEASON HIGHS

Points: — 21 at Iowa State (1/2/21) **FG:** — 8 vs. Washington (11/29/20)

FGA: — 18 vs. Illinois (12/2/20)

3FG: — 4 vs. Washington (11/29/20) **3FGA:** — 9 at lowa State (1/2/21)

FT: — 4, four times

ri: - 4, iour tille

FTA: - 6 at Kansas State (12/19/20)

Rebounds: - 5 vs. Illinois (12/2/20); at Kansas State (12/19/20)

Assists: — 13 at Kansas State (12/19/20) Turnovers: — 7 at Iowa State (1/2/21)

Blocks: -1, six times

Steals: - 4 at Iowa State (1/2/21)

Minutes Played: - 35 at Iowa State (1/2/21)

CAREER HIGHS

Points: - 31 at Kansas (3/9/19)

FG: — 10 at Kansas (3/9/19); vs. Central Arkansas (11/5/19)

FGA: — 21 at Kansas (3/9/19); at TCU (2/29/20)

 $\mathbf{3FG:} - \mathbf{8} \ \text{vs. Central Arkansas} \ (11/5/19)$

3FGA: — 13 at Oklahoma (2/18/20)

FT: — 8 at Kansas (3/9/19); at West Virginia (3/7/20)

FTA: — 10 at Kansas (3/9/19); at West Virginia (3/7/20)

Rebounds: — 9 at TCU (2/29/20)

Assists: — 13 at Kansas State (12/19/20)

Turnovers: — 7 at Texas Tech (2/16/19); at Iowa State (1/2/21)

Blocks: - 1, 13 times

Steals: - 5 vs. Ohio (11/21/19)

MICCELLANEOUS

Minutes Played: - 40 vs. Texas Tech (3/2/20)

MISCELLANEOUS			
	20-21	CAREER	BU RECORD
Double-Figure Points:	9	52	40-12
Double-Figure Assists:	1	1	1-0
Double-Doubles:	1	1	1-0
20+ Points:	2	12	10-2
30 + Points:	_	2	1-1
5+ Assists:	6	21	19-2
Led team in Points:	_	24	17-7
Led team in Rebounds:	_	-	_
Led team in Assists:	4	23	18-5
Led team in Blocks:	3	6	6-0
Led team in Bench Points:	_	6	5-1

BUTLER NOTEBOOK

- 2020 All-America Third-Team honoree, first player in program history named to AP Preseason All-America Team (2021)
- First BU underclassman to earn All-Big 12 First Team honors (2020) since Terry Teagle in 1980
- Scored in double-figures in career-long streak of 16-consecutive games before being limited to 8 points in win vs. Oklahoma (1/6/21)
- Played in all 74 games during BU career, including starts in last 60 games (entered starting lineup for final 20 games freshman year)
- Double-double (14 points/13 assists) at K-State (12/19/20) most assts by any player in a B12 Conf game since Trae Young in 2018
- Named 2019 Myrtle Beach Invitational MVP after scoring 10 points in final 6 minutes of championship game vs. Villanova
- Led team in scoring in 19 of 40 games since start of 2019-20 sophomore season (25 of 74 career games)
- 12 career games with 20+ pts (22 vs. PVAMU, 31 at Kansas, 31 vs. UCA, 22 vs. Villanova, 20 vs. UMES, 22 at Kansas, 20 at K-State, 21 vs. WVU, 22 at Oklahoma, 21 at WVU, 20 vs. Washington, 21 at lowa State)
- Averaging 21.5 points in 4 career games vs. Kansas (14 in Waco, 31 at KU in 2019; 22 at KU, 19 in Waco in 2020)
- Scored 10 consecutive points in final 8 minutes as Baylor won at No. 3 Kansas for the first time (1/11/20), finished with 22 pts
- Exploded for career-high 31 points (including 23 in 2nd half), 6 rebounds and 3 assists in 36 minutes at No. 13 Kansas (3/9/19)
- Posted 15 points (5 in OT) in win vs. Texas (2/27); hit team's last 2 regulation FGs, game-tying FG with 28 secs left to force OT
- Originally enrolled at Alabama in summer 2018, but transferred to Baylor in August and received immediate eligibility
- From same hometown as former Baylor stars Tweety Carter and Rico Gathers

2020-21 GAME	.RV.C	MI:											
OPPONENT	DATE	GS	MIN	FG	3FG	FT	OR-DR-TR	PF	Α	T	В	S	PTS
vs. Louisiana-Lafayette	11/28	*	28	7-13	3-5	0-0	0-3-3	2	4	2	1	3	17
vs. Washington	11/29	*	26	8-12	4-7	0-0	0-3-3	3	5	3	1	2	20
vs. #5 Illinois	12/2	*	30	6-18	0-4	0-1	2-3-5	1	3	3	1	3	12
SFA	12/9	*	24	3-7	2-3	4-4	0-2-2	0	7	3	0	1	12
at Kansas State	12/19	*	30	4-8	2-6	4-6	0-5-5	1	13	1	1	1	14
Arkansas Pine-Bluff	12/21	*	23	6-14	1-3	1-2	0-4-4	0	7	1	0	2	14
Central Arkansas	12/29	*	22	6-11	3-5	2-2	1-2-3	0	5	2	0	1	17
Alcorn State	12/30	*	21	6-8	3-4	2-2	0-0-0	2	3	1	0	1	17
at Iowa State	1/2	*	35	7-15	3-9	4-5	0-1-1	2	5	7	1	4	21
Oklahoma	1/6	*	29	2-10	0-4	4-4	0-4-4	1	3	2	1	3	8
at TCU	1/9												
West Virginia	1/12												
at Texas Tech	1/16												
Kansas	1/18												
at Oklahoma State	1/23												
Kansas State	1/27												
Auburn	1/30												
at Texas	2/2												
TCU	2/6												
at Oklahoma	2/10												
Texas Tech	2/13												
at West Virginia	2/15												
Oklahoma State	2/20												
Iowa State	2/23												
at Kansas	2/27												

BUTLER'S	CAREE	R STATS															
YEAR	GP-GS	MIN-AVG	FG-A	PCT	3FG-A	PCT	FT-A	PCT	OFF-DEF-TOT	AVG	PF-D	Α	TO	В	S	TP	AVG
2018-19 (FR.)	34-21	910-26.8	117-296	.395	60-171	.351	54-68	.794	22-84-106	3.1	77-2	93	67	3	33	348	10.2
2019-20 (SO.)	30-30	912-30.4	167-397	.421	77-202	.381	69-89	.775	15-82-97	3.2	74-2	94	73	4	49	480	16.0
2020-21 (JR.)	10-10	268-26.8	55-116	.474	21-50	.420	21-26	.808	3-27-30	3.0	12-0	55	25	6	21	152	15.2
CAREER	74-61	2090-28.2	339-809	.419	158-423	.374	144-183	.787	40-193-233	3.1	163-4	242	165	13	103	980	13.2

PTS

17

0

6

8

15

7

2

3

В S

0

N

0 N

1

1

Т 0 0 2

0

0 0 2

1 0 1

4 0

0 0 0



4 — LJ CRYER G • 6-1 • 185 • FR. • HS KATY, TEXAS (MORTON RANCH HS)

SEASON/CAREER HIGHS

Points: - 17 vs. Louisiana-Lafayette (11/28/20) FG: - 6 vs. Louisiana-Lafayette (11/28/20) FGA: - 9 vs. Louisiana-Lafayette (11/28/20) 3FG: - 5 vs. Louisiana-Lafayette (11/28/20) 3FGA: - 7 vs. Louisiana-Lafayette (11/28/20) FT: - 3 vs. SFA (12/9/20); vs. UAPB (12/21/20)

FTA: -4, three times **Rebounds:** -2, three times

Assists: - 3 vs. SFA (12/9/20); at Kansas State (12/19/20)

Turnovers: - 4 vs. Alcorn State (12/30/20)

Blocks: -

Steals: - 2 vs. Louisiana-Lafayette (11/28/20); vs. UAPB (12/21/20)

Minutes Played: - 25 vs. UAPB (12/21/20)

MISCELLANEOUS		
	20-21	BU RECORD
Double-Figure Points:	2	2-0
5+ Assists:	_	_
Led team in Points:	1	1-0
Led team in Rebounds:	_	_
Led team in Assists:	_	_
Led team in Bench Points:	2	2-0

CRYER NOTEBOOK


at Kansas

- True freshman guard from Katy, Texas, just 170 miles southeast of Waco
- Made collegiate debut with 17 points in 15 minutes off bench vs. Louisiana (11/28), making 5-of-7 treys and adding 2 steals
- Led team with 15 points in season-high 25 minutes off bench vs. Arkansas-Pine Bluff (12/21)
- Scored 3,488 points at Morton Ranch High School, 5th-most all-time in Texas public schools
- Averaged 34.2 points, 5.3 assists and 2.4 steals as high school senior, earning Class 6A All-State recognition
- Ranked No. 12 PG by ESPN and No. 51 overall by Rivals in 2020 high school class rankings
- Made 145 treys (4.3/game) and scored 1,164 points during pandemic-shortened high school senior season
- Both parents played sports at Grambling, father Lionel Sr. (football) and mother Tamica (volleyball)

2020-21 GAME-	BY-G/	AME							
OPPONENT	DATE	GS	MIN	FG	3FG	FT	OR-DR-TR	PF	Α
vs. Louisiana-Lafayette	11/28		15	6-9	5-7	0-0	0-2-2	0	1
vs. Washington	11/29		10	0-0	0-0	0-0	0-0-0	1	0
vs. #5 Illinois	12/2			DNP					
SFA	12/9		18	1-3	1-3	3-4	1-1-2	2	3
at Kansas State	12/19		19	3-5	2-4	0-0	0-1-1	0	3
Arkansas Pine-Bluff	12/21		25	4-7	4-6	3-4	0-0-0	2	2
Central Arkansas	12/29		22	3-8	1-5	0-0	0-0-0	0	2
Alcorn State	12/30		18	0-6	0-5	2-4	1-0-1	1	2
at Iowa State	1/2			DNP					
Oklahoma	1/6		9	1-1	1-1	0-0	0-2-2	0	0
at TCU	1/9								
West Virginia	1/12								
at Texas Tech	1/16								
Kansas	1/18								
at Oklahoma State	1/23								
Kansas State	1/27								
Auburn	1/30								
at Texas	2/2								
TCU	2/6								
at Oklahoma	2/10								
Texas Tech	2/13								
at West Virginia	2/15								
Oklahoma State	2/20								
Iowa State	2/23								

CRYER'S	CAREER	STATS															
YEAR	GP-GS	MIN-AVG	FG-A	PCT	3FG-A	PCT	FT-A	PCT	OFF-DEF-TOT	AVG	PF-D	Α	TO	В	S	TP	AVG
2020-21 (FR.)	8-0	136-17.0	18-39	.462	14-31	.452	8-12	.667	2-6-8	1.0	6-0	13	7	0	8	58	7.3
CAREER	8-0	136-17.0	18-39	.462	14-31	.452	8-12	.667	2-6-8	1.0	6-0	13	7	0	8	58	7.3

2|27



10 — ADAM FLAGLER

G • 6-3 • 180 • SO. • SQ DULUTH, GA. (PRESBYTERIAN)

SEASON HIGHS

Points: - 18 vs. Illinois (12/2/20)

FG: -6, three times

FGA: - 11 vs. Washington (11/29/20); vs. Illinois (12/2/20)

3FG: - 5 vs. Washington (11/29/20) **3FGA:** - 9 vs. Washington (11/29/20)

3FGA: — 9 Vs. Wasnington (11/2)

FT: - 4 vs. Illinois (12/2/20)

FTA: - 4 vs. Illinois (12/2/20); vs. SFA (12/9/20)

Rebounds: -3, four times

Assists: - 7 vs. Louisiana-Lafayette (11/28/20)

Turnovers: - 3 vs. SFA (12/9/20); vs. Oklahoma (1/6/21)

Blocks: -

Steals: - 3 vs. SFA (12/9/20)

Minutes Played: - 29 vs. Illinois (12/2/20)

CAREER HIGHS

Points: - 29 at UCLA (11/19/18)

FG: — 11 vs. Winthrop (1/26/19)

FGA: - 19, twice; at UCLA (11/19/18) and at Winthrop (1/26/19)

3FG: - 7 at UCLA (11/19/18) **3FGA:** - 14 at UCLA (11/19/18) **FT:** - 10 vs. VMI (12/12/18)

FTA: - 10, twice; vs. VMI (12/12/18) and at Robert Morris (3/24/19)

Rebounds: - 10 at UNC Asheville (2/23/19)

Assists: - 7 vs. Campbell (2/16/19); vs. Louisiana-Lafayette (11/28/20)
Turnovers: - 4, twice; at Radford (1/12/19) and at Marshall (3/26/19)

Blocks: — 1, nine times

Steals: - 3 vs. UNC Asheville (2/7/19); vs. SFA (12/9/20)

Minutes Played: — 40 vs. Gardner-Webb (2/9/19)

MISCELLANEOUS 20-21 **BU RECORD Double-Figure Points:** 6 6-0 5+ Assists: 1-0 Led team in Points: 2 2-0 Led team in Rebounds: 1-0 Led team in Assists: Led team in Bench Points: 3 3-0


FLAGLER NOTEBOOK

- Third-year sophomore, sat out and redshirted 2019-20 season after playing freshman year at Presbyterian College
- Candidate for national Sixth Man of the Year, has scored 10+ points off bench in 6 of 8 games played this season
- Had nation's 4th-longest active streak having made a 3-pointer in 42 straight games before streak was snapped at ISU (1/2/21)
- Provided spark off bench with 15 points on 6-of-8 shooting in 21 minutes of win vs. Oklahoma (1/6/21)
- Posted game-high 18 points in Bears' win over No. 5 Illinois (12/2/20), including 11 points in 2nd half
- Came off bench for first time in career vs. Louisiana (11/28/20), posting 12 points, 7 assists and 0 turnovers in 28 minutes
- Has scored in double-figures in 38 of 44 collegiate games (32 of 36 at Presbyterian); has 10 career 20-point games
- Made multiple 3-pointers in 11 of last 13 games and 38 of 44 career games
- 24 career games with 3+ 3FGs, 10 gms with 4+ 3 FGs, 6 gms with 5+ 3FGs, 4 gms with 6+ 3FGs, 1 gm with 7+ 3FGs
- Earned 2019 Big South Freshman of the Year honors and was 5-time Big South Freshman of the Week
- Led Presbyterian in scoring as freshman wiht 15.9 points per game, started all 36 games and scored 10+ pts in 32 of 36 games
- Posted career-high 29 points at UCLA (11/19/18), including 24 points and 6 treys in 2nd half
- Scored 20+ points 10 times as freshman, including games at Dayton, at UCLA and at Marquette
- Brother, Duvaughn, played football at Gardner-Webb (2004-07) and finished with 188 receptions, 2,552 yards and 31 TDs
- · Aspires to become a pediatrician

2020-21 GAME-	·BY-G/	ME											
OPPONENT	DATE	GS	MIN	FG	3FG	FT	OR-DR-TR	PF	Α	T	В	S	PTS
vs. Louisiana-Lafayette	11/28		28	5-9	2-5	0-0	1-2-3	2	7	0	0	0	12
vs. Washington	11/29		24	6-11	5-9	0-0	2-1-3	1	1	1	0	0	17
vs. #5 Illinois	12/2		29	6-11	2-6	4-4	1-2-3	3	3	0	0	0	18
SFA	12/9		23	4-7	3-5	3-4	0-2-2	1	1	3	0	3	14
at Kansas State	12/19			DNP									
Arkansas Pine-Bluff	12/21			DNP									
Central Arkansas	12/29		16	4-7	2-5	0-0	0-0-0	2	3	1	0	2	10
Alcorn State	12/30		22	2-6	1-2	0-0	2-1-3	1	0	1	0	1	5
at Iowa State	1/2		26	0-3	0-3	0-0	0-0-0	1	1	1	0	0	0
Oklahoma	1/6		22	6-8	3-5	0-0	0-0-0	3	0	3	0	0	15
at TCU	1/9												
West Virginia	1/12												
at Texas Tech	1/16												
Kansas	1/18												
at Oklahoma State	1/23												
Kansas State	1/27												
Auburn	1/30												
at Texas	2/2												
TCU	2/6												
at Oklahoma	2/10												
Texas Tech	2/13												
at West Virginia	2/15												
Oklahoma State	2/20												
Iowa State	2/23												
at Kansas	2/27												

FLAGLER'	S PRESE	BYTERIAN S	TATS														
YEAR	GP-GS	MIN-AVG	FG-A	PCT	3FG-A	PCT	FT-A	PCT	OFF-DEF-TOT	AVG	PF-D	Α	TO	В	S	TP	AVG
2018-19 (FR.)	36-36	1105-30.7	196-447	.438	108-280	.386	71-85	.835	27-95-122	3.4	61-0	45	42	9	28	571	15.9
FLAGLER'	S BAYLO	OR STATS															

FLAGLER'S	S BAYLO	OR STATS															
YEAR	GP-GS	MIN-AVG	FG-A	PCT	3FG-A	PCT	FT-A	PCT	OFF-DEF-TOT	AVG	PF-D	Α	TO	В	S	TP	AVG
2020-21 (SO.)	8-0	190-23.8	33-62	.532	18-40	.450	7-8	.875	6-8-14	1.8	14-0	16	10	0	6	91	11.4
NCAA CAREER	44-36	1295-29.4	229-509	.450	126-320	.394	78-93	.839	33-103-136	3.1	75-0	61	59	9	34	662	15.0



32 — ZACH LOVEDAY F • 7-0 • 215 • FR. • HS GALLIPOLIS, OHIO (HUNTINGTON PREP)

SEASON/CAREER HIGHS

Points: -10 vs. Alcorn State (12/30/20)

 $\textbf{FG:}-4\ \text{vs.}$ UAPB (12/21/20); vs. Alcorn State (12/30/20)

FGA: - 5 vs. UAPB (12/21/20)

3FG: -

3FGA: - 1 vs. Central Arkansas (12/29/20)

FT: – 2 vs. Alcorn State (12/30/20)

FTA: - 2 vs. Alcorn State (12/30/20)

Rebounds: - 4 vs. UAPB (12/21/20)

Assists: -

 $\textbf{Turnovers:} - 1 \ \text{vs. Alcorn State (12/30/20)}$

Blocks: - 2 vs. Alcorn State (12/30/20)

Steals: - 1 vs. Louisiana-Lafayette (11/28/20)

Minutes Played: - 16 vs. UAPB (12/21/20)

MISCELLANEOUS		
	20-21	BU RECORD
Double-Figure Points:	1	1-0
2+ Blocks:	1	1-0
Led team in Points:	_	_
Led team in Rebounds:	_	_
Led team in Blocks:	1	1-0
Led team in Bench Points:	_	_

LOVEDAY NOTEBOOK

- True freshman 7-footer from Ohio, played final two high school seasons at national power Huntington Prep
- Scored in double-figures for for first time with 10 points (4-4 FGs) and added 2 blocks in 10 minutes vs. Alcorn State (12/30)
- Posted 8 points and 4 rebounds and 16 minutes off bench vs. UAPB (12/21)
- Ranked No. 51 overall and No. 12 among centers in 2020 signing class by Rivals
- One of five players from 2019-20 Huntington Prep squad to sign with Division I programs
- Father, Billy Loveday, played basketball at Hanover College

2020-21 GAME	BV C	. W. I -											
OPPONENT	DATE	GS	MIN	FG	3FG	FT	OR-DR-TR	PF	Α	T	В	S	PTS
vs. Louisiana-Lafayette	11/28		4	1-1	0-0	0-0	0-0-0	0	0	0	0	1	2
vs. Washington	11/29		2	0-0	0-0	0-0	0-1-1	0	0	0	0	0	0
vs. #5 Illinois	12/2			DNP									
SFA	12/9		3	0-0	0-0	0-0	0-1-1	1	0	0	0	0	0
at Kansas State	12/19		3	1-1	0-0	0-0	0-2-2	2	0	0	0	0	2
Arkansas Pine-Bluff	12/21		16	4-5	0-0	0-0	1-3-4	0	0	0	0	0	8
Central Arkansas	12/29		8	0-3	0-1	0-0	0-2-2	0	0	0	0	0	0
Alcorn State	12/30		10	4-4	0-0	2-2	0-1-1	4	0	1	2	0	10
at Iowa State	1/2			DNP									
Oklahoma	1/6			DNP									
at TCU	1/9												
West Virginia	1/12												
at Texas Tech	1/16												
Kansas	1/18												
at Oklahoma State	1/23												
Kansas State	1/27												
Auburn	1/30												
at Texas	2/2												
TCU	2/6												
at Oklahoma	2/10												
Texas Tech	2/13												
at West Virginia	2/15												
Oklahoma State	2/20												
Iowa State	2/23												
at Kansas	2/27												

LOVEDAY	S CARE	ER STATS															
YEAR	GP-GS	MIN-AVG	FG-A	PCT	3FG-A	PCT	FT-A	PCT	OFF-DEF-TOT	AVG	PF-D	Α	TO	В	S	TP	AVG
2020-21 (FR.)	7-0	46-6.6	10-14	.714	0-1	.000	2-2	1.000	1-10-11	1.6	7-0	0	1	2	1	22	3.1
CAREER	7-0	46-6.6	10-14	.714	0-1	.000	2-2	1.000	1-10-11	1.6	7-0	0	1	2	1	22	3.1



24 — MATTHEW MAYER

G/F • 6-9 • 225 • JR. • 2L AUSTIN, TEXAS (WESTLAKE HS)

SEASON HIGHS

Points: — 16 vs. Oklahoma (1/6/21)

FG: - 6 vs. Oklahoma (1/6/21)

FGA: - 10 vs. Louisiana-Lafayette (11/28/20); vs. Oklahoma (1/6/21)

3FG: -2, four times

3FGA: - 4 vs. Oklahoma (1/6/21)

 \mathbf{FT} : -3 vs. Central Arkansas (12/29/20)

FTA: - 4 vs. Central Arkansas (12/29/20); at lowa State (1/2/21)

Rebounds: - 7 vs. Illinois (12/2/20)

Assists: - 3 vs. UAPB (12/21/20); vs. Oklahoma (1/6/21)

Turnovers: - 2 vs. SFA (12/9/20)

Blocks: -2 vs. Illinois (12/2/20); vs. SFA (12/9/20)

Steals: - 4 vs. Central Arkansas (12/29/20)

Minutes Played: - 21 vs. Oklahoma (1/6/21)

CAREER HIGHS

Points: - 19 vs. Kansas State (2/25/20)

FG: - 7 vs. Nicholls (11/16/18)

FGA: — 12 vs. Nicholls (11/16/18)

3FG: — 3 vs. Nicholls (11/16/18)

3FGA: - 6 vs. Nicholls (11/16/18)

FT: -5, four times

FTA: — 8 at Texas Tech (2/16/19)

Rebounds: — 8 vs. West Virginia (2/15/20)

Assists: - 4 vs. Texas State (11/15/19)

Turnovers: — 5 vs. Ole Miss (11/23/18)

Blocks: -2, three times

Steals: - 4 at Oklahoma (1/28/19), vs. Central Arkansas (12/29/20)

Minutes Played: - 30 vs. Ole Miss (11/23/18)


MISCELLANEOUS 20-21 CAREER BU RECORD **Double-Figure Points:** 5 15 11-4 5+ Assists: Led team in Points: 2 2-0 Led team in Rebounds: 1-1 Led team in Blocks: 5-1 6 Led team in Assists: 1-0 Led team in Bench Points: 20 12-8

MAYER NOTEBOOK

- Junior wing with length, range and quick release, provides instant offense off bench
- Played off bench in 73 of 74 games during BU career, including 15 games with 10+ points
- Last 5 Games: averaging 12.2 points, 4.0 rebounds and 1.8 steals in 16.8 mpg; shooting 68% on 2FGs (15-22), 54% on 3FGs (7-13)
- Last 17 Games: 9.6 ppg in 15.5 mpg, shooting 54% (61-of-112) from field, including 62% (45-of-73) on 2-point field goals
- . Double-figure scoring off bench in 8 of last 17 games (9.6 ppg) after doing so in 7 of previous 56 games played
- Scored season-high 16 points and added 6 rebounds and 3 assists in season-high 21 minutes off bench vs. Oklahoma (1/6/21)
- Posted 14 points and added 5 rebounds in 16 mintues off bench vs. Alcorn State (12/30)
- Recorded career-high 19 points on only 6-of-7 shooting in season-high 20 minutes off bench vs. Kansas State (2/25/20)
- Scored 10 first-half points off bench vs. Villanova (11/24) and vs. Kansas (2/22) last season
- Scored 17 points on just 5-of-9 shooting in 14 minutes off bench as freshman at TCU (1/5/19)
- Posted game-high 18 points in just 18 minutes off bench vs. Nicholls State (11/16/18)
- Four-star recruit from Austin's Westlake High School, ranked among top-100 recruits nationally in 2018 class
- Helped Westlake to 36-4 record as senior in 2017-18, playing alongside UTEP's Keonte Kennedy and Texas' Brock Cunningham
- Committed to Baylor in June 2017, more than a year prior to enrolling at BU

2020-21 GAME	BY-G/	AMI:											
OPPONENT	DATE	GS	MIN	FG	3FG	FT	OR-DR-TR	PF	Α	T	В	S	PTS
vs. Louisiana-Lafayette	11/28		13	4-10	0-1	0-0	2-1-3	0	1	1	0	0	8
vs. Washington	11/29		11	2-4	1-2	1-2	2-2-4	1	2	1	0	0	6
vs. #5 Illinois	12/2		14	3-6	1-1	0-2	1-6-7	0	0	0	2	1	7
SFA	12/9		16	3-6	2-3	2-2	0-0-0	3	1	2	2	2	10
at Kansas State	12/19		16	3-8	0-3	2-2	1-4-5	2	1	1	0	0	8
Arkansas Pine-Bluff	12/21		19	5-9	1-3	1-2	1-2-3	1	3	1	0	1	12
Central Arkansas	12/29		14	4-6	2-3	3-4	0-1-1	2	0	0	1	4	13
Alcorn State	12/30		16	5-7	2-3	2-2	3-2-5	1	1	0	0	1	14
at Iowa State	1/2		14	2-3	0-0	2-4	0-4-4	0	0	1	0	2	6
Oklahoma	1/6		21	6-10	2-4	2-2	1-5-6	2	3	1	0	1	16
at TCU	1/9												
West Virginia	1/12												
at Texas Tech	1/16												
Kansas	1/18												
at Oklahoma State	1/23												
Kansas State	1/27												
Auburn	1/30												
at Texas	2/2												
TCU	2/6												
at Oklahoma	2/10												
Texas Tech	2/13												
at West Virginia	2/15												
Oklahoma State	2/20												
Iowa State	2/23												
at Kansas	2/27												

MAYER'S	CAREER	STATS															
YEAR	GP-GS	MIN-AVG	FG-A	PCT	3FG-A	PCT	FT-A	PCT	OFF-DEF-TOT	AVG	PF-D	Α	TO	В	S	TP	AVG
2018-19 (FR.)	33-0	388-11.8	51-154	.331	20-65	.308	31-47	.660	24-42-66	2.0	34-0	26	25	8	17	153	4.6
2019-20 (SO.)	30-0	348-11.6	54-128	.422	17-45	.378	20-29	.690	18-39-57	1.9	30-0	23	21	4	15	145	4.8
2020-21 (JR.)	10-0	154-15.4	37-69	.536	11-23	.478	15-22	.682	11-27-38	3.8	12-0	12	8	5	12	100	10.0
CAREER	73-0	890-12.2	142-351	.405	48-133	.361	66-98	.673	53-108-161	2.2	76-0	61	54	17	44	398	5.5



45 — DAVION MITCHELL

G • 6-2 • 205 • JR. • 1L HINESVILLE, GA. (AUBURN)

SEASON HIGHS

Points: - 20 at Kansas State (12/19/20)

FG: - 7 vs. Louisiana-Lafayette (11/28/20); at Kansas State (12/19/20)

FGA: – 13 at Iowa State (1/2/21)

3FG: - 6 at Kansas State (12/19/20)

3FGA: - 10 at Kansas State (12/19/20)

FT: - 3 vs. Alcorn State (12/30/20)

FTA: - 4 vs. Louisiana-Lafayette (11/28/20)

Rebounds: - 6 vs. Central Arkansas (12/29/20)

Assists: - 12 vs. Central Arkansas (12/29/20)

Turnovers: -4, three times

Blocks: - 2 vs. Alcorn State (12/30/20)

Steals: - 4 vs. SFA (12/9/20); at Iowa State (1/2/21)

Minutes Played: - 32 at K-State (12/19/20); vs. Oklahoma (1/6/21)

CAREER HIGHS

Points: - 20 at Kansas State (12/19/20)

FG: - 9 vs. UT Martin (12/18/19)

FGA: - 13, three times

3FG: - 6 at Kansas State (12/19/20)

3FGA: - 10 at Kansas State (12/19/20)

FT: - 7 at Florida (1/25/20)

 ${f FTA}:-10\ {
m vs.}\ {
m Oklahoma}\ {
m State}\ (2/8/20)$

Rebounds: - 6 at Texas (2/10/20); vs. Central Arkansas (12/29/20)

Assists: - 12 vs. Central Arkansas (12/29/20)

Turnovers: - 5 at Texas (2/10/20); vs. West Virginia (2/15/20)

Blocks: -2, three times Steals: - 4. five times

Minutes Played: - 41 vs. Texas Tech (3/2/20)

MISCELLANEOUS 20-21 BU CAREER BU RECORD **Double-Figure Points:** ĥ 21 20-1 **Double-Figure Assists:** 3 2 Double-Doubles 2 2-0 20 + Points: 1-0 5+ Assists: 18-N 18 Led team in Points: 2 2-0 Led team in Rebounds: 1-0 Led team in Assists: 21 20-1 Led team in Blocks: 3-1

MITCHELL NOTEBOOK

- Lightning quick junior point guard, transferred to Baylor from Auburn and sat out 2018-19 season
- Named 2020 Big 12 Newcomer of the year, All-Big 12 Second Team and Big 12 All-Defensive Team
- One of 10 finalists for 2020 Naismith Trophy Defensive Player of the Year (joining Mark Vital)
- Tabbed as No. 10 guard in college basketball by The Athletic entering 2020-21 season
- Posted 6+ assists in 7 of 10 games this season (6+ asts in 6 of 64 career games entering this season)
- Has started all 40 games at Baylor after coming off bench in all 34 games as freshman at Auburn in 2017-18
- 2nd career double-double with 10 points, 10 assists vs. Alcorn (12/30), one day after career-high 12 assists vs. UCA (12/29)
- Scored career-high 20 points and made career-best 6-of-10 from 3-point range in win at Kansas State (12/19/20)
- Made then-career-high 4-of-5 from 3-point range as part of 15-point, 7-assist effort in win over No. 5 Illinois (12/2/20)
- Teams are 48-4 in games in which he's played 20+ minutes (12-0 at Auburn, 36-4 at Baylor)
- Teams are 22-1 in games in which he's scored 10+ points (2-0 at Auburn, 20-1 at Baylor)
- Last 23 Games: averaging 5.6 assists and 2.0 steals per game; has 2.20 assist-to-turnover ratio (130 assists, 59 turnovers)
- Last 31 Games: 11.0 ppg, 4.9 apg, 2.0 spg; shooting 46% (124-of-268) from field, 39% (43-110) on 3FGs in 31.8 minutes/game
- Averaging 10.9 ppg over last 36 games after posting 4.0 ppg over first 38 collegiate games
- Had career-first double-double with 14 points and career-high 10 assists in 33 minutes vs. Kansas State (2/25/20)
- Came off bench in all 34 games as freshman at Auburn in 2017-18, helping Tigers to 26-8 record and SEC title
- Has team-high 41-inch max vertical. 33.5-inch no-step vertical

2020-21 GAME	·BY-G/	AME											
OPPONENT	DATE	GS	MIN	FG	3FG	FT	OR-DR-TR	PF	Α	T	В	S	PTS
vs. Louisiana-Lafayette	11/28	*	27	7-9	2-2	2-4	0-4-4	3	6	1	0	3	18
vs. Washington	11/29	*	31	2-8	1-5	1-2	1-3-4	1	7	4	0	1	6
vs. #5 Illinois	12/2	*	31	5-8	4-5	1-2	1-3-4	4	7	3	0	2	15
SFA	12/9	*	31	4-6	1-2	2-2	1-2-3	1	7	3	1	4	11
at Kansas State	12/19	*	32	7-12	6-10	0-0	0-3-3	3	3	4	0	2	20
Arkansas Pine-Bluff	12/21	*	24	4-7	1-4	0-0	0-1-1	3	6	1	1	2	9
Central Arkansas	12/29	*	24	2-3	2-2	0-0	2-4-6	1	12	4	0	3	6
Alcorn State	12/30	*	28	3-5	1-2	3-3	1-2-3	3	10	3	2	3	10
at Iowa State	1/2	*	28	6-13	0-4	1-1	1-2-3	4	2	2	0	4	13
Oklahoma	1/6	*	32	4-10	0-4	0-0	0-1-1	3	4	2	0	1	8
at TCU	1/9												
West Virginia	1/12												
at Texas Tech	1/16												
Kansas	1/18												
at Oklahoma State	1/23												
Kansas State	1/27												
Auburn	1/30												
at Texas	2/2												
TCU	2/6												
at Oklahoma	2/10												
Texas Tech	2/13												
at West Virginia	2/15												
Oklahoma State	2/20												
Iowa State	2/23												
at Kansas	2/27												

MITCHELL	'S AUB	URN STATS															
YEAR	GP-GS	MIN-AVG	FG-A	PCT	3FG-A	PCT	FT-A	PCT	OFF-DEF-TOT	AVG	PF-D	Α	TO	В	S	TP	AVG
2017-18 (FR.)	34-0	582-17.1	45-105	.429	15-52	.288	21-31	.677	9-30-39	1.1	73-1	63	38	1	18	126	3.7
MITCHELL	'S BAY	LOR STATS															
YEAR	GP-GS	MIN-AVG	FG-A	PCT	3FG-A	PCT	FT-A	PCT	OFF-DEF-TOT	AVG	PF-D	Α	T0	В	S	TP	AVG
2019-20 (SO.)	30-30	973-32.4	105-257	.409	34-105	.324	53-80	.663	10-71-81	2.7	82-1	114	67	11	44	297	9.9
2020-21 (JR.)	10-10	288-28.8	44-81	.543	18-40	.450	10-14	.714	7-25-32	3.2	26-0	64	27	4	25	116	11.6
BU CAREER	40-40	1261-31.5	149-338	.441	52-145	.359	63-94	.670	17-96-113	2.8	108-1	178	94	15	69	413	10.3
NCAA CAREEI	R 74-40	1843-24.9	194-443	.438	67-197	.340	84-125	.672	26-126-152	2.1	181-2	241	132	16	87	539	7.3



23 — JONATHAN TCHAMWA TCHATCHOUA

F • 6-8 • 245 • SO. • SQ DOUALA, CAMEROON (UNLV)

SEASON HIGHS

Points: - 13, three times

FG: — 6 at Kansas State (12/19/20); vs. Central Arkansas (12/29/20) FGA: — 10 at Kansas State (12/19/20)

FGA: — 10 at Kansas State (12/19/2 3FG: —

3FGA: -

FT: - 5 vs. Illinois (12/2/20)

FTA: - 6 vs. Illinois (12/2/20)

Rebounds: - 11 vs. Central Arkansas (12/29/20)

Assists: -1, three times

Turnovers: -3 at lowa State (1/2/21) Blocks: -2 at lowa State (1/2/21)

Steals: - 2 at Kansas State (12/19/20)

Minutes Played: — 26 at lowa State (1/2/21)

CAREER HIGHS

 $\textbf{Points:} - 13, \, \text{four times}$

FG: - 6 at Kansas State (12/19/20); vs. Central Arkansas (12/29/20)

FGA: - 10 at Kansas State (12/19/20)

3FG: -

 $\textbf{3FGA:} - 1, \, \text{three times} \\$

FT: - 9 vs. Colorado State (1/2/19)

FTA: — 10 vs. Colorado State (1/2/19)

Rebounds: — 12 vs. Colorado State (1/2/19) **Assists:** — 2 vs. Indiana State (12/23/18)

Turnovers: — 2 vs. Indiana State (12/23/18

Blocks: - 3 vs. San Jose State (1/19/19)

Steals: - 2 , three times

Minutes Played: — 40 vs. BYU (12/15/18)

MISCELLANEOUS 20-21 **BU RECORD Double-Figure Points:** 5 Double-Figure Rebounds: 2-0 Double-Doubles: 1-0 2+ Blocks: 1-0 Led team in Points: Led team in Rebounds: 6 6-0 Led team in Blocks: Led team in Bench Points: 3-0


TCHAMWA TCHATCHOUA NOTEBOOK

- Third-year sophomore big man with tremendous athleticism, extremely coachable; splits time with Flo Thamba at 5-spot
- · Coaches refer to him as "Everyday Jon," because they know he's going to be the same energy-giving person every day
- Transferred to Baylor after playing one year at UNLV, sat out 2019-20 season and participated on BU practice squad
- . Has scored 53% of his field goals on dunks (20 of 38) over first 10 games at Baylor
- Last 5 Games: averaging 8.4 points and 8.2 rebounds 21.4 minutes per game
- 2nd career double-double with 13 points and career-high 11 boards vs. Central Arkansas (12/29/20)
- Matched career-high with 13 points (all in first half), including 3 alley-oop dunks in 24 minutes off bench at K-State (12/19/20)
- Scored career-high 13 points and added team-high 6 rebounds in 21 minutes off bench vs. SFA (12/9/20)
- Posted 9 points and 9 rebounds in 24 minutes off bench in win over No. 5 Illinois (12/2/20)
- . Nearly posted double-double in second game with Bears, 12 points and 9 rebounds in 19 minutes off bench vs. Washington
- Played 31 games (11 starts) as freshman at UNLV, averaging 3.4 PPG, 3.5 RPG, 0.7 BPG in 13.3 MPG
- Recorded career-first double-double with 13 points and 12 rebounds in 16 minutes vs. Colorado State (1/2/19) while at UNLV
- Played 40 minutes in overtime win in first collegiate start vs. BYU (12/15/18) while at UNLV
- Born in Cameroon, moved to Australia and played at NBA Global Academy for final two high school seasons

2020-21 GAME-	BY-G/	ME											
OPPONENT	DATE	GS	MIN	FG	3FG	FT	OR-DR-TR	PF	Α	T	В	S	PTS
vs. Louisiana-Lafayette	11/28		16	2-5	0-0	2-2	1-6-7	3	0	2	0	0	6
vs. Washington	11/29		19	5-9	0-0	2-2	4-5-9	2	1	1	1	0	12
vs. #5 Illinois	12/2		24	2-4	0-0	5-6	6-3-9	4	0	1	0	0	9
SFA	12/9		21	5-6	0-0	3-4	1-5-6	3	0	0	1	0	13
at Kansas State	12/19		24	6-10	0-0	1-2	3-1-4	2	1	0	0	2	13
Arkansas Pine-Bluff	12/21		18	5-8	0-0	0-0	4-4-8	4	1	0	0	0	10
Central Arkansas	12/29		21	6-6	0-0	1-2	1-10-11	0	0	1	0	0	13
Alcorn State	12/30		18	3-5	0-0	0-1	3-5-8	0	0	1	0	0	6
at Iowa State	1/2		26	2-2	0-0	3-3	2-8-10	1	0	3	2	0	7
Oklahoma	1/6		24	2-3	0-0	2-2	1-3-4	2	0	2	1	0	6
at TCU	1/9												
West Virginia	1/12												
at Texas Tech	1/16												
Kansas	1/18												
at Oklahoma State	1/23												
Kansas State	1/27												
Auburn	1/30												
at Texas	2/2												
TCU	2/6												
at Oklahoma	2/10												
Texas Tech	2/13												
at West Virginia	2/15												
Oklahoma State	2/20												
Iowa State	2/23												
at Kansas	2/27												

TCHAMW	A TCHA	TCHOUA'S U	NLV STA	TS													
YEAR	GP-GS	MIN-AVG	FG-A	PCT	3FG-A	PCT	FT-A	PCT	OFF-DEF-TOT	AVG	PF-D	Α	TO	В	S	TP	AVG
2018-19 (FR.)	31-11	412-13.3	38-80	.475	0-3	.000	30-44	.682	57-50-107	3.5	68-2	6	25	21	7	106	3.4
TCHAMW	A TCHA	TCHOUA'S B	AYLOR S	TATS													

ICHAIVIW	A I CHAI	ICHUUA 2 B	AYLUK 5	IAI5													
YEAR	GP-GS	MIN-AVG	FG-A	PCT	3FG-A	PCT	FT-A	PCT	OFF-DEF-TOT	AVG	PF-D	Α	TO	В	S	TP	AVG
2020-21 (SO.)	10-0	211-21.1	38-58	.655	0-0	.000	19-24	.792	26-50-76	7.6	21-0	3	11	5	2	95	9.5
NCAA CAREE	R 41-11	623-15.2	76-138	.551	0-3	.000	49-68	.721	83-100-183	4.5	89-2	9	36	26	9	201	4.9



31 — MACIO TEAGUE G • 6-4 • 195 • SR. • 1L CINCINNATI, OHIO (UNC ASHEVILLE)

SEASON HIGHS

Points: - 23 at Kansas State (12/19/20)

FG: - 9 vs. ULL (11/28/20); vs. Central Arkansas (12/29/20)

FGA: - 18 vs. Louisiana-Lafayette (11/28/20)

3FG: - 5 at Kansas State (12/19/20)

3FGA: — 9 at Kansas State (12/19/20)

FT: - 8 vs. Alcorn State (12/30/20)

FTA: — 8 vs. Alcorn State (12/30/20); at Iowa State (1/2/21)

Rebounds: — 10 at Kansas State (12/19/20)

Assists: - 4 vs. Louisiana-Lafayette (11/28/20)

Turnovers: -2 , three times

Blocks: — 1 vs. Oklahoma (1/6/21)

Steals: - 3 at Iowa State (1/2/21)

Minutes Played: - 37 at Kansas State (12/19/20)

CAREER HIGHS

Points: - 36 at Campbell (2/1/18)*

FG: — 14 at Campbell (2/1/18)*

FGA: - 24 vs. USC (3/13/18)* **3FG**: - 7 at Campbell (2/1/18)*

3FGA: - 15 at Campbell (2/1/18)*

FT: - 12 at Charleston Southern (1/14/17)*

FTA: - 14 vs. High Point (1/27/18)*

Rebounds: - 11 at UNC Greensboro (12/19/17)*

Assists: — 8 vs. Wofford (11/26/17)*

Turnovers: — 8 at Rhode Island (11/10/17)* **Blocks:** — 1, 18 times (11 at UNCA, 7 at BU)

Steals: - 5 at Coastal Carolina (12/3/16)*

Minutes Played: - 49 vs. USC (3/13/18)*

* - while at UNC Asheville

MISCELLANEOUS 20-21 BU CAREER BU RECORD **Double-Figure Points:** 9 31 30-1 **Double-Figure Rebounds:** 1 2 2-0 Double-Doubles: 2 2-0 20 + Points: 3 6 6-0 5+ Assists: 3 2-1 Led team in Points: 15 15-0 Led team in Rehounds: 2 6-0 6 Led team in Assists: 3 2-1 Led team in Blocks: 2-0

TEAGUE NOTEBOOK

- Fifth-year senior guard, earned All-Big 12 Second Team honors in first season at BU; played 2 years at UNC Asheville
- Has earned All-Conference honors all 3 collegiate seasons (1st Team All-Big South 2017 & 2018, 2nd Team All-Big 12 2020)
- Nation's only player with 1,500 career points (1,627), 400 rebounds (473), 225 assists (241), 120 steals (124) and 200 3FGs (248).
- Last 6 Games: averaging 17.3 points, shooting 48% from 3-point range (16-of-33); 13+ points in all 6 games
- Led Bears in scoring in 11 of last 22 games played and 15 times over 2 seasons (Bears are 15-0 when he leads team in scoring)
- Scored game-high 23 points and added 10 rebounds for 5th career double-double (2nd at BU) in win at Kansas State (12/19/20)
- Led Bears with 21 points, 7 rebounds and 4 assists in 32 minutes of season-opener vs. Louisiana (11/28/20)
- Has 7 career games with 6+ made 3FGs, 13 games with 5+ made 3FGs and 41 games with 3+ made 3FGs
- Scored in double-figures in 31 of 38 games at Baylor and in 85 of 105 games during collegiate career
- Has 5 career double-doubles, including 23 points and 10 rebounds in this season's Big 12 opener at Kansas State (12/19/20)
- Career .412 3-point shooter, averaging 2.36 made 3s per games (248-of-602 over 105 games)
- Played in 90 consecutive games (89 starts) to start collegiate career before sitting out 2 games with broken wrist
- Led team in scoring in 6 straight games with 15+ points in each before suffering broken wrist at Texas (2/10/20)
- Had 4th career double-double with 18 points and 10 rebounds in Baylor debut vs. Central Arkansas (11/5/19)
- Earned Myrtle Beach Invitational All-Tournament honors after leading Bears with 18.7 points per game (17+ points all 3 games)
- Scored 1,078 points over 2 seasons at UNCA, 4th player in Big South history to reach 1k as soph.

2020-21 GAME	-BY-G <i>i</i>	AME											
OPPONENT	DATE	GS	MIN	FG	3FG	FT	OR-DR-TR	PF	Α	T	В	S	PTS
vs. Louisiana-Lafayette	11/28	*	32	9-18	3-7	0-0	2-5-7	0	4	2	0	0	21
vs. Washington	11/29	*	29	6-12	2-6	1-2	3-3-6	0	1	2	0	0	15
vs. #5 Illinois	12/2	*	32	4-10	0-2	3-4	1-1-2	0	0	0	0	0	11
SFA	12/9	*	25	2-6	0-3	5-5	1-1-2	1	1	2	0	0	9
at Kansas State	12/19	*	37	8-14	5-9	2-3	4-6-10	0	2	1	0	1	23
Arkansas Pine-Bluff	12/21	*	28	3-6	2-3	5-5	3-1-4	0	2	1	0	0	13
Central Arkansas	12/29	*	26	9-13	2-5	0-0	0-3-3	0	1	1	0	2	20
Alcorn State	12/30	*	20	4-9	2-7	8-8	2-0-2	0	3	0	0	1	18
at Iowa State	1/2	*	36	3-11	1-3	6-8	1-3-4	0	0	1	1	3	13
Oklahoma	1/6	*	34	6-11	4-6	1-2	0-4-4	3	0	1	1	0	17
at TCU	1/9												
West Virginia	1/12												
at Texas Tech	1/16												
Kansas	1/18												
at Oklahoma State	1/23												
Kansas State	1/27												
Auburn	1/30												
at Texas	2/2												
TCU	2/6												
at Oklahoma	2/10												
Texas Tech	2/13												
at West Virginia	2/15												
Oklahoma State	2/20												
Iowa State	2/23												
at Kansas	2/27												

TEAGUE'S	UNC A	SHEVILLE S	TATS														
YEAR	GP-GS	MIN-AVG	FG-A	PCT	3FG-A	PCT	FT-A	PCT	OFF-DEF-TOT	AVG	PF-D	Α	TO	В	S	TP	AVG
2016-17 (FR.)	33-32	1124-34.1	169-361	.468	70-154	.455	101-114	.886	18-133-151	4.6	46-0	90	31	7	36	509	15.4
2017-18 (SO.)	34-34	1200-35.3	181-433	.418	97-228	.425	110-127	.866	17-132-149	4.4	57-0	85	70	4	54	569	16.7
CAREER	67-66	2324-34.7	350-794	.441	167-382	.437	211-241	.876	35-265-300	4.5	103-0	175	101	11	90	1078	16.1
TEAGUE'S	BAYLO	R STATS															
VEAD	CDCC	MIN AVC	EG.A	DCT	3EC.V	DCT	ET.A	DCT	OFF.DEE.TOT	AVC	DE.D	٨	ΤN	R	c	TD	AVC

TEAGUE	3 DATLU	DOINIO															
YEAR	GP-GS	MIN-AVG	FG-A	PCT	3FG-A	PCT	FT-A	PCT	OFF-DEF-TOT	AVG	PF-D	Α	TO	В	S	TP	AVG
2019-20 (JR.)	28-28	913-32.6	120-300	.400	60-169	.355	89-105	.848	29-100-129	4.6	36-0	52	35	5	27	389	13.9
2020-21 (SR.) 10-10	299-29.9	54-110	.491	21-51	.412	31-37	.838	17-27-44	4.4	4-0	14	11	2	7	160	16.0
BU CAREER	38-38	1212-31.9	174-410	.424	81-220	.368	120-142	.845	46-127-173	4.6	40-0	66	46	7	34	549	14.4
NCAA CAR.	105-104	3536-33.7	524-1204	.435	248-602	.412	331-383	.864	81-392-473	4.5	143-0	241	147	18	124	1627	15.5

6 n

4 3 4

2

8

10

2



0 — FLO THAMBA

F • 6-10 • 245 • JR. • 2L

KINSHASA, CONGO (MOUNTAIN MISSION SCHOOL)

SEASON HIGHS

Points: — 10 at Iowa State (1/2/21)

FG: - 3 at Iowa State (1/2/21)

FGA: - 4 vs. Louisiana-Lafayette (11/28/20) 3FG: -

3FGA: -

FT: - 4 vs. Alcorn State (12/30/20); at Iowa State (1/2/21)

FTA: - 5 vs. Alcorn State (12/30/20); at Iowa State (1/2/21)

Rebounds: — 8 vs. UAPB (12/21/20)

Assists: - 1 at Kansas State (12/19/20); vs. UAPB (12/21/20)

Turnovers: - 3 at Kansas State (12/19/20)

Blocks: - 1, five times

Steals: - 1 vs. UAPB (12/21/20)

Minutes Played: - 20 vs. Louisiana-Lafayette (11/28/20)

CAREER HIGHS

Points: - 11 vs. UT Martin (12/18/19)

FG: - 4 vs. UT Martin (12/18/19)

FGA: - 5 vs. Kansas (1/12/19)

3FGA: -

FT: - 4 vs. Alcorn State (12/30/20); at Iowa State (1/2/21)

FTA: - 6 vs. UT Martin (12/18/19)

Rebounds: - 8 vs. UT Martin (12/18/19); vs. UAPB (12/21/20)

Assists: - 3 vs. TCU (2/2/19)

Turnovers: - 3 at Kansas State (12/19/20)

Blocks: - 4 vs. UT Martin (12/18/19)

Steals: - 1, eight times

Minutes Played: - 21, three times

MISCELLANEOUS 20-21 CAREER BU RECORD Double-Figure Points: 1 2 2-0 Double-Figure Rebounds: Double-Doubles: 2+ Blocks: 8 7-1 Led team in Points: Led team in Rebounds: 2 2-0 Led team in Blocks: 10 8-2 Led team in Bench Points: 2-1

THAMBA NOTEBOOK

at West Virginia

Oklahoma State

Iowa State

at Kansas

2/15

2/20

2/23

2|27

- Junior with 7-foot-5 wingspan, originally from Kinshasa, Congo; splits time with Jonathan Tchamwa Tchatchoua at 5-spot
- Has started all 10 games this season after playing 19 of 30 games last season, all off bench (11 DNPs)
- Posted season-high 10 points in just 13 minutes of win at Iowa State (1/2/21)
- Recorded 7 rebounds (6 offensive) in 18 minutes of BU win at Kansas State (12/19/20)
- Saw 15 minutes of action in season finale last year at West Virginia, most in any Big 12 game last season
- Made pair of clutch free throws to give Bears 1-point lead with 4:55 left in comeback win at Oklahoma State (1/18/20)
- Recorded career-highs with 11 points (4-4 FGs), 8 rebounds, 4 blocks and 21 minutes vs. UT Martin (12/18/19)
- Came off bench in 33 of 34 games as freshman in 2018-19, including 15 games with double-digit minutes
- Born in Congo, lived in England, France and South Africa, emigated to United States in 2014
- Averaged 14.0 points, 10.0 rebounds and 1.5 blocks as senior at Mountain Mission School in Grundy, Va.
- Late addition to 2018 signing class, ranked No. 243 overall and No. 34 center by 247Sports

												_	_
2020-21 GAME-	BY-G/	AME											
OPPONENT	DATE	GS	MIN	FG	3FG	FT	OR-DR-TR	PF	Α	T	В	S	٦
vs. Louisiana-Lafayette	11/28	*	20	2-4	0-0	2-4	5-2-7	2	0	1	0	0	
vs. Washington	11/29	*	15	0-1	0-0	0-2	1-1-2	2	0	0	1	0	
vs. #5 Illinois	12/2	*	13	2-2	0-0	0-3	0-0-0	3	0	0	0	0	
SFA	12/9	*	11	1-1	0-0	2-2	1-0-1	4	0	1	0	0	
at Kansas State	12/19	*	18	1-1	0-0	1-2	6-1-7	2	1	3	0	0	
Arkansas Pine-Bluff	12/21	*	16	2-3	0-0	0-0	2-6-8	1	1	1	1	1	
Central Arkansas	12/29	*	14	1-1	0-0	0-0	0-6-6	0	0	0	1	0	
Alcorn State	12/30	*	16	2-3	0-0	4-5	2-4-6	3	0	0	1	0	
at Iowa State	1/2	*	13	3-3	0-0	4-5	1-3-4	3	0	0	0	0	
Oklahoma	1/6	*	13	1-2	0-0	0-0	4-2-6	3	0	0	1	0	
at TCU	1/9												
West Virginia	1/12												
at Texas Tech	1/16												
Kansas	1/18												
at Oklahoma State	1/23												
Kansas State	1/27												
Auburn	1/30												
at Texas	2/2												
TCU	2/6												
at Oklahoma	2/10												
Texas Tech	2/13												

THAMBA'	S CARE	ER STATS															
YEAR	GP-GS	MIN-AVG	FG-A	PCT	3FG-A	PCT	FT-A	PCT	OFF-DEF-TOT	AVG	PF-D	Α	TO	В	S	TP	AVG
2018-19 (FR.)	33-0	331-10.0	21-39	.538	0-0	.000	16-30	.533	31-41-72	2.2	57-1	11	24	21	6	58	1.8
2019-20 (SO.)	19-0	172-9.1	13-27	.481	0-0	.000	17-30	.567	14-28-42	2.2	33-1	2	7	13	1	43	2.3
2020-21 (JR.)	10-10	149-14.9	15-21	.714	0-0	.000	13-24	.542	22-25-47	4.7	23-0	2	6	5	1	43	4.3
CAREER	62-10	652-10.5	49-87	.563	0.0	.000	46-84	.548	67-94-161	2.6	113-2	15	37	39	8	144	2.3



5 — JORDAN TURNER G/F • 6-8 • 195 • RFR. • SQ **HOUSTON, TEXAS (SUNRISE CHRISTIAN)**

SEASON/CAREER HIGHS

Points: — 10 vs. Alcorn State (12/30/20)

FG: — 3 vs. Alcorn State (12/30/20)

FGA: - 5 vs. UAPB (12/21/20)

3FG: - 3 vs. Alcorn State (12/30/20)

3FGA: — 3 vs. UAPB (12/21/20); vs. Alcorn State (12/30/20)

FT: - 4 vs. UAPB (12/21/20) FTA: - 4 vs. UAPB (12/21/20) Rebounds: - 4 vs. UAPB (12/21/20) Assists: - 2 vs. UAPB (12/21/20) Steals: -

Blocks: -

Turnovers: - 1 vs. SFA (12/9/20)

Minutes Played: - 14 vs. UAPB (12/21/20)

MISCELLANEOUS		
	20-21	BU RECORD
Double-Figure Points:	1	1-0
Double-Figure Rebounds:	-	_
Double-Doubles:	_	_
2+ Blocks:	_	_
Led team in Points:	_	_
Led team in Rebounds:	-	_
Led team in Blocks:	_	_
Led team in Assists:	_	_

TURNER NOTEBOOK

Auburn

TCU

at Texas

at Oklahoma

Texas Tech

Iowa State

at Kansas

at West Virginia

Oklahoma State

at Oklahoma State

Kansas State

- Redshirt freshman wing from Houston, attended Sunrise Christian in Bel Aire, Kan. for final 2 prep seasons
- Elected to take voluntary redshirt and participate on practice squad during 2019-20 season
- Combined for 20 points and 10 rebounds in 29 minutes over last 3 games played (5-of-8 from 3-point range)
- Posted career-high 10 points (3-3 3FGs), added 3 rebounds in 8 minutes off bench vs. Alcorn State (12/30/20)
- Scored career-first points with 7 points and 4 rebounds in season-high 14 minutes off bench vs. UAPB (12/21/20)
- Played first two collegiate games in Bears' trip to Las Vegas, seeing 2 minutes of late-game action in both games
- Ranked No. 11 recruit in Texas and No. 24 SF nationally in 2019 signing class by ESPN
- Played first two prep seasons at Global Learning Village in Houston • Twin brother, Jalyn, is sophomore on Central Oklahoma basketball squad

1/23

1/27

1/30

212

2/6

2/10

2/13

2/15

2/20

2/23 2|27

2020-21 GAME	-BY-G	AME											
OPPONENT	DATE	GS	MIN	FG	3FG	FT	OR-DR-TR	PF	Α	T	В	S	PTS
vs. Louisiana-Lafayette	11/28		2	0-0	0-0	0-0	0-0-0	0	0	0	0	0	0
vs. Washington	11/29		2	0-0	0-0	0-0	0-0-0	0	0	0	0	0	0
vs. #5 Illinois	12/2			DNP									
SFA	12/9		4	0-1	0-0	0-0	0-0-0	1	0	1	0	0	0
at Kansas State	12/19			DNP									
Arkansas Pine-Bluff	12/21		14	1-5	1-3	4-4	1-3-4	2	2	0	0	0	7
Central Arkansas	12/29		7	1-3	1-2	0-0	1-2-3	1	0	0	0	0	3
Alcorn State	12/30		8	3-4	3-3	1-2	1-2-3	5	1	0	0	0	10
at Iowa State	1/2			DNP									
Oklahoma	1/6			DNP									
at TCU	1/9												
West Virginia	1/12												
at Texas Tech	1/16												
Kansas	1/18												

TURNER'S	CAREE	R STATS															
YEAR	GP-GS	MIN-AVG	FG-A	PCT	3FG-A	PCT	FT-A	PCT	OFF-DEF-TOT	AVG	PF-D	Α	TO	В	S	TP	AVG
2020-21 (RFR.)	6-0	37-6.2	5-13	.385	5-8	.625	5-6	.833	3-7-10	1.7	9-1	3	1	0	0	20	3.3
CAREER	6-0	37-6.2	5-13	.385	5.8	.625	5-6	.833	3-7-10	1.7	9-1	3	1	0	0	20	3.3



11 - MARK VITAL

G/F • 6-5 • 250 • SR. • 3L LAKE CHARLES, LA. (ADVANCED PREP INT'L (TEXAS))

SEASON HIGHS

Points: — 8 vs. Washington (11/29/20) **FG:** — 4 vs. Washington (11/29/20)

FGA: — 8 vs. Washington (11/29/20)

3FG: -

3FGA: — 2 vs. Central Arkansas (12/29/20)

FT: - 2 vs. Illinois (12/2/20)

FTA: -3 vs. Washington (11/29/20); at Iowa State (1/2/21)

Rebounds: — 15 vs. Washington (11/29/20) **Assists:** — 4 vs. Washington (11/29/20)

Turnovers: - 4 vs. Washington (11/29/20); vs. SFA (12/9/20)

Blocks: — 3 vs. Washington (11/29/20)

Steals: — 3 vs. Louisiana-Lafayette (11/28/20); vs. SFA (12/9/20)

Minutes Played: -27 vs. Washington (11/29/20); vs. Illinois (12/2/20)

CAREER HIGHS

Points: - 17 vs. Gonzaga (3/23/19)

FG: — 7 vs. Gonzaga (3/23/19)

FGA: - 13 vs. Kansas (1/12/19)

 $\textbf{3FG:} - 1, \, \text{seven times}$

3FGA: — 4 vs. Jackson State (12/30/19)

FT: - 7 vs. Texas (2/27/19)

FTA: - 10 vs. Prairie View A&M (11/12/18); vs. Nicholls (11/16/18)

Rebounds: — 17 at Arizona (12/15/18) **Assists:** — 8 vs. Oklahoma State (1/15/18) **Turnovers:** — 7 vs. Kansas (2/10/18)

Blocks: - 3, six times

Steals: -5 vs. SFA (12/18/18)

Minutes Played: - 41 vs. Texas (2/27/19)

MISCELLANEOUS CARFER BU RECORD 20.21 **Double-Figure Points:** 25 15-10 **Double-Figure Rebounds:** 1 13 10-3 Double-Doubles: 2 2-0 5+ Assists: 8 7-1 2+ Blocks 3 17-5 22 Led team in Points: 3 0-3 2 Led team in Rebounds: 35 24-11 Led team in Assists: 18 11-8 Led team in Blocks: 25 18-7 Led team in Bench Points: 7-1

VITAL NOTEBOOK

- Bruising senior guard/forward from Lake Charles, La., sat out 2016-17 season before debuting in 2017-18
- Two-time All-Big 12 honoree (3rd Team in 2020, HM in 2019) and two-time Big 12 All-Defensive Team selection
- Tabbed as 1 of 4 finalists for 2020 Naismith Trophy Defensive Player of the Year
- Posted 15 rebounds, 8 points, 4 assists and 3 blocks in 27 minutes vs. Washington (11/29/20)
- Twice has posted as many rebounds as all opposing players combined 11/29/20 vs. Washington (15-15), 12/15/18 at Arizona (17-14)
- Has scored in double-figures 25 times during BU career, has 13 games with double-digit rebounds and 2 double-doubles
- Has started 74 of team's last 84 games, across small forward, power forward and small-ball center
- Appeared in team-high 87 consecutive games before missing game vs. Texas Tech (3/2/20) due to knee injury
- Tied career-high with 3 blocks, including potential go-ahead layup with 1.5 seconds left in win over No. 18 Butler (12/10/19)
- Theu career-night with 5 blocks, including potential go-ahead layup with 1.5 seconds left in will over No. 16 butter (12/10/
- Had career-high 17 points with 8 rebounds in 29 minutes of NCAA Tournament 2nd Round vs. Gonzaga (3/23/19)
 Went perfect 7-for-7 at foul line and posted 13 points, 8 rebounds and 3 assists in 84-83 OT win vs. Texas (2/27/17)
- Posted 2nd career double-double with career-high 15 points, 14 rebounds, 2 assists and 2 blocks in win vs. West Virginia (2/23/19)
- Had career-high 17 rebounds (9 offensive) in win at Arizona (12/15/18), out-rebounding all 9 Arizona players combined (14 rebounds)
- . Played in all but one game vs. NCAA teams during BU career (missed vs. Randall in 2017-18 and vs. TTU in 2018-19)
- Committed to Baylor in September 2013, more than two years before signing day

2020-21 GAME	BY-G/	ME											
OPPONENT	DATE	GS	MIN	FG	3FG	FT	OR-DR-TR	PF	Α	T	В	S	PTS
vs. Louisiana-Lafayette	11/28	*	15	2-2	0-0	1-3	1-1-2	3	2	1	0	3	5
vs. Washington	11/29	*	27	4-8	0-0	0-0	7-8-15	2	4	4	3	0	8
vs. #5 Illinois	12/2	*	27	2-7	0-0	2-2	4-3-7	1	1	0	1	1	6
SFA	12/9	*	22	2-6	0-1	0-0	1-5-6	4	0	4	0	3	4
at Kansas State	12/19	*	19	3-4	0-0	1-2	2-0-2	2	0	1	0	2	7
Arkansas Pine-Bluff	12/21	*	11	2-5	0-0	0-0	1-4-5	0	1	0	2	1	4
Central Arkansas	12/29	*	20	1-7	0-2	0-0	0-1-1	3	2	0	1	0	2
Alcorn State	12/30	*	17	2-5	0-1	1-2	1-0-1	2	2	0	0	2	5
at Iowa State	1/2	*	22	3-5	0-0	0-3	1-4-5	4	2	1	2	0	6
Oklahoma	1/6	*	16	0-3	0-0	1-2	2-6-8	0	3	1	1	0	1
at TCU	1/9												
West Virginia	1/12												
at Texas Tech	1/16												
Kansas	1/18												
at Oklahoma State	1/23												
Kansas State	1/27												
Auburn	1/30												
at Texas	2/2												
TCU	2/6												
at Oklahoma	2/10												
Texas Tech	2/13												
at West Virginia	2/15												
Oklahoma State	2/20												
Iowa State	2/23												
at Kansas	2 27												

VITAL'S (CAREER	STATS															
YEAR	GP-GS	MIN-AVG	FG-A	PCT	3FG-A	PCT	FT-A	PCT	OFF-DEF-TOT	AVG	PF-D	Α	TO	В	S	TP	AVG
2016-17 (FR.)		-redshirt-															
2017-18 (RFR	.) 33-18	786-23.8	87-181	.481	1-10	.100	47-93	.505	75-109-184	5.6	73-0	71	68	21	26	222	6.7
2018-19 (SO.)	34-34	943-27.7	89-192	.464	4-22	.182	64-121	.529	121-124-245	7.2	99-4	68	61	31	35	246	7.2
2019-20 (JR.)	29-23	755-26.0	73-159	.459	2-17	.118	28-67	.418	85-96-181	6.2	78-3	53	41	17	50	176	6.1
2020-21 (SR.)	10-10	196-19.6	21-52	.404	0-4	.000	6-14	.429	20-32-52	5.2	21-0	17	12	10	12	48	4.8
CAREER	106-85	2680-25.3	270-584	.462	7-53	.132	145-295	.492	301-361-662	6.2	271-7	209	182	79	123	692	6.5

2020-21 SEASON STATISTICS



2020-21 Baylor Men's Basketball Season Box Score All games

Page 1/1 as of Jan 07, 2021

Game Records

Record	Overall	Home	Away	Neutral
ALL GAMES	10-0	5-0	2-0	3-0
CONFERENCE	3-0	1-0	2-0	0-0
NON-CONFERENCE	7-0	4-0	0-0	3-0

Team Box Score

					Tota	ı	3-Poi	int	F-Thr	ow		Rebo	unds	;								
No.	Player	GP-GS	MIN	AVG	FG-FGA	FG%	3FG-FGA	3FG%	FT-FTA	FT%	OFF	DEF	тот	AVG	PF	DQ	Α	то	BLK	STL	PTS	AVG
31	TEAGUE, MaCio	10-10	300:00	30.0	54-110	.491	21-51	.412	31-37	.838	17	27	44	4.4	4	0	14	11	2	7	160	16.0
12	BUTLER, Jared	10-10	267:30	26.8	55-116	.474	21-50	.420	21-26	.808	3	27	30	3.0	12	0	55	25	6	21	152	15.2
45	MITCHELL, Davion	10-10	287:36	28.8	44-81	.543	18-40	.450	10-14	.714	7	25	32	3.2	26	0	64	27	4	25	116	11.6
10	FLAGLER, Adam	8-0	191:11	23.9	33-62	.532	18-40	.450	7-8	.875	6	8	14	1.8	14	0	16	10	0	6	91	11.4
24	MAYER, Matthew	10-0	151:60	15.2	37-69	.536	11-23	.478	15-22	.682	11	27	38	3.8	12	0	12	8	5	12	100	10.0
23	TCHAMWA TCHATCHOUA, Jonathan	10-0	211:00	21.1	38-58	.655	0-0	.000	19-24	.792	26	50	76	7.6	21	0	3	11	5	2	95	9.5
4	CRYER, LJ	8-0	134:60	16.9	18-39	.462	14-31	.452	8-12	.667	2	6	8	1.0	6	0	13	7	0	8	58	7.3
11	VITAL, Mark	10-10	196:50	19.7	21-52	.404	0-4	.000	6-14	.429	20	32	52	5.2	21	0	17	12	10	12	48	4.8
0	THAMBA, Flo	10-10	148:22	14.8	15-21	.714	0-0	.000	13-24	.542	22	25	47	4.7	23	0	2	6	5	1	43	4.3
5	TURNER, Jordan	6-0	36:48	6.1	5-13	.385	5-8	.625	5-6	.833	3	7	10	1.7	9	1	3	1	0	0	20	3.3
32	LOVEDAY, Zach	7-0	47:15	6.7	10-14	.714	0-1	.000	2-2	1.000	1	10	11	1.6	7	0	0	1	2	1	22	3.1
35	PATERSON, Mark	6-0	12:18	2.0	3-7	.429	1-1	1.000	0-0	.000	1	3	4	0.7	4	0	0	1	0	1	7	1.2
13	MOFFATT, Jackson	6-0	14:10	2.4	0-7	.000	0-1	.000	0-1	.000	1	2	3	0.5	0	0	1	0	0	0	0	0.0
Tea	ım										16	10	26					2				
Tot	al	10	2000		333-649	.513	109-250	.436	137-190	.721	136	259	395	39.5	159	1	200	122	39	96	912	91.2
Op	ponents	10	2000		231-556	.415	56-184	.304	106-162	.654	96	203	299	29.9	178	6	119	190	32	67	624	62.4

Score by Periods

Team	1st	2nd	ОТ	TOT
Baylor	461	451	0	912
Opponents	274	350	0	624

2020-21 BIG 12 STATISTICS



2020-21 Baylor Men's Basketball Season Box Score In Conference games

Page 1/1 as of Jan 07, 2021

Game Records

Record	Overall	Home	Away	Neutral
ALL GAMES	3-0	1-0	2-0	0-0
CONFERENCE	3-0	1-0	2-0	0-0
NON-CONFERENCE	0-0	0-0	0-0	0-0

Team Box Score

					Tot	al	3-Po	int	F-Th	row		Reho	ound	5								
No.	Player	GP-GS	MIN	AVG	_		3FG-FGA				_			AVG	PF	DQ	Α	то	BLK	STL	PTS	AVG
31	TEAGUE, MaCio	3-3	107:48	35.9	17-36	.472	10-18	.556	9-13	.692	5	13	18	6.0	3	0	2	3	2	4	53	17.7
12	BUTLER, Jared	3-3	93:42	31.2	13-33	.394	5-19	.263	12-15	.800	0	10	10	3.3	4	0	21	10	3	8	43	14.3
45	MITCHELL, Davion	3-3	92:06	30.7	17-35	.486	6-18	.333	1-1	1.000	1	6	7	2.3	10	0	9	8	0	7	41	13.7
24	MAYER, Matthew	3-0	49:54	16.6	11-21	.524	2-7	.286	6-8	.750	2	13	15	5.0	4	0	4	3	0	3	30	10.0
23	TCHAMWA TCHATCHOUA, Jonathan	3-0	75:18	25.1	10-15	.667	0-0	.000	6-7	.857	6	12	18	6.0	5	0	1	5	3	2	26	8.7
10	FLAGLER, Adam	2-0	46:49	23.4	6-11	.545	3-8	.375	0-0	.000	0	0	0	0.0	4	0	1	4	0	0	15	7.5
4	CRYER, LJ	2-0	28:21	14.2	4-6	.667	3-5	.600	0-0	.000	0	3	3	1.5	0	0	3	1	0	1	11	5.5
0	THAMBA, Flo	3-3	43:51	14.6	5-6	.833	0-0	.000	5-8	.625	11	6	17	5.7	8	0	1	3	1	0	15	5.0
11	VITAL, Mark	3-3	56:34	18.9	6-12	.500	0-0	.000	2-7	.286	5	10	15	5.0	6	0	5	3	3	2	14	4.7
35	PATERSON, Mark	1-0	01:20	1.3	1-1	1.000	0-0	.000	0-0	.000	0	1	1	1.0	0	0	0	0	0	0	2	2.0
32	LOVEDAY, Zach	1-0	02:57	3.0	1-1	1.000	0-0	.000	0-0	.000	0	2	2	2.0	2	0	0	0	0	0	2	2.0
13	MOFFATT, Jackson	1-0	01:20	1.3	0-0	.000	0-0	.000	0-0	.000	0	0	0	0.0	0	0	0	0	0	0	0	0.0
Tea	am										7	3	10					2				
To	tal	3	600		91-177	.514	29-75	.387	41-59	.695	37	79	116	38.7	46	0	47	42	12	27	252	84.0
Op	ponents	3	600		76-174	.437	16-60	.267	27-40	.675	29	56	85	28.3	54	1	41	45	7	26	195	65.0

Score by Periods

Team	1st	2nd	ОТ	ТОТ
Baylor	134	118	0	252
Opponents	84	111	0	195

2020-21 TEAM GAME-BY-GAME



2020-21 Baylor Basketball Baylor Team Game-by-Game (as of Jan 07, 2021) All games



TEAM STATISTICS

				Total		3-Point	ers	Free thr	ows		Rebou	nds								
Opponent	Date	Score		fg-fga	pct	3fg-fga	pct	ft-fta	pct	off	def	tot	avg	pf	а	t/o	blk	stl	pts	avg
vs Louisiana	11/28/20	112-82	W	45-80	.563	15-27	.556	7-13	.538	15	26	41	41.0	15	25	10	1	12	112	112.0
vs Washington	11/29/20	86-52	W	34-67	.507	13-29	.448	5-11	.455	21	29	50	45.5	14	21	16	6	3	86	99.0
vs Illinois	12/02/20	82-69	W	30-66	.455	7-18	.389	15-24	.625	16	22	38	43.0	16	14	7	4	7	82	93.3
SFA	12/09/20	83-52	W	25-51	.490	9-20	.450	24-27	.889	7	21	28	39.2	22	20	20	4	14	83	90.8
at Kansas St.	12/19/20	100-69	W	37-64	.578	15-32	.469	11-18	.611	16	25	41	39.6	14	24	12	1	9	100	92.6
ARK-PINE BLUFF	12/21/20	99-42	W	37-71	.521	11-23	.478	14-17	.824	13	29	42	40.0	14	25	5	4	9	99	93.7
CENTRAL ARK.	12/29/20	93-56	W	37-74	.500	13-30	.433	6-8	.750	9	34	43	40.4	9	25	10	3	14	93	93.6
ALCORN	12/30/20	105-76	W	34-63	.540	12-28	.429	25-31	.806	18	19	37	40.0	23	23	12	5	10	105	95.0
at Iowa St.	01/02/21	76-65	W	26-55	.473	4-19	.211	20-29	.690	9	25	34	39.3	15	10	17	6	13	76	92.9
OKLAHOMA	01/06/21	76-61	W	28-58	.483	10-24	.417	10-12	.833	12	29	41	39.5	17	13	13	5	5	76	91.2
Baylor		912		333-649	.513	109-250	.436	137-190	.721	136	259	395	39.5	159	200	122	39	96	912	91.2
Opponents		624		231-556	.415	56-184	.304	106-162	.654	96	203	299	29.9	178	119	190	32	67	624	62.4

Games played: 10 Points/game: 91.2 FG Pct: 51.3 3FG Pct: 43.6 FT Pct: 72.1 Rebounds/game: 39.5 Assists/game: 20.0 Turnovers/game: 12.2 Assist/turnover ratio: 1.6 Steals/game: 9.6 Blocks/game: 3.9

2020-21 OPPONENT GAME-BY-GAME



2020-21 Baylor Basketball Baylor Opponent Game-by-Game (as of Jan 07, 2021) All games



OPPONENT STATISTICS

				Total		3-Point	ers	Free thr	ows		Rebou	ınds								
Opponent	Date	Score		fg-fga	pct	3fg-fga	pct	ft-fta	pct	off	def	tot	avg	pf	а	t/o	blk	stl	pts	avg
vs Louisiana	11/28/20	112-82	W	32-61	.525	6-19	.316	12-16	.750	6	23	29	29.0	15	12	19	3	5	82	82.0
vs Washington	11/29/20	86-52	W	19-52	.365	5-24	.208	9-12	.750	5	14	19	24.0	14	12	14	6	8	52	67.0
vs Illinois	12/02/20	82-69	W	26-59	.441	7-18	.389	10-16	.625	11	24	35	27.7	20	16	12	4	3	69	67.7
SFA	12/09/20	83-52	W	18 -44	.409	1-9	.111	15-27	.556	12	21	33	29.0	26	4	35	4	10	52	63.8
at Kansas St.	12/19/20	100-69	W	28-59	.475	6-21	.286	7-15	.467	12	13	25	28.2	13	18	14	0	7	69	64.8
ARK-PINE BLUFF	12/21/20	99-42	W	15-53	.283	3-11	.273	9-13	.692	12	23	35	29.3	17	8	23	3	1	42	61.0
CENTRAL ARK.	12/29/20	93-56	W	21-60	.350	12-26	.462	2-5	.400	7	28	35	30.1	11	16	24	4	5	56	60.3
ALCORN	12/30/20	105-76	W	24-53	.453	6-17	.353	22-33	.667	14	14	28	29.9	21	10	18	1	9	76	62.2
at Iowa St.	01/02/21	76-65	W	26-54	.481	6-15	.400	7-11	.636	6	24	30	29.9	26	9	21	3	11	65	62.6
OKLAHOMA	01/06/21	76-61	W	22-61	.361	4-24	.167	13-14	.929	11	19	30	29.9	15	14	10	4	8	61	62.4
Opponents		624		231-556	.415	56-184	.304	106-162	.654	96	203	299	29.9	178	119	190	32	67	624	62.4
Baylor		912		333-649	.513	109-250	.436	137-190	.721	136	259	395	39.5	159	200	122	39	96	912	91.2

Games played: 10 Points/game: 62.4 FG Pct: 41.5 3FG Pct: 30.4 FT Pct: 65.4 Rebounds/game: 29.9 Assists/game: 11.9 Turnovers/game: 19.0 Assist/turnover ratio: 0.6 Steals/game: 6.7 Blocks/game: 3.2

LAST SEASON VS. TCU IN WACO

NСДД

TCU at Baylor

02/01/20 Ferrell Center, Waco 2019-20 Men's Basketball Game Duration: 1:58
Attendance: 8,830

Officials: Doug Sirmons, Bert Smith, Marques Pettigrew

: 13-8	(4-4)
	: 13-8

			FG	3P	FT	Re	bou	nds	Fo	uls	TP	۸۵	то	ST	Blo	cks	+/-
NO.	Name	Min	M-A	M-A	M-A	OR	DR	тот	PF	FD	IP	Ą	2	31	BS	ВА	+/-
10	Diante Smith F	10:40	0-1	0-0	2-2	1	0	1	2	1	2	1	2	0	0	0	-5
21	Kevin Samuel C	32:21	4-6	0-0	1-2	3	4	7	2	2	9	0	4	0	6	1	-15
1	Desmond Bane G	37:18	5-14	3-6	1-2	0	3	3	2	2	14	2	2	2	1	2	-17
2	Edric Dennis G	12:39	1-4	1-3	0-0	0	0	0	1	1	3	1	1	1	0	1	-10
22	RJ Nembhard G	35:54	3-13	1-3	1-3	1	7	8	2	3	8	3	2	0	0	4	-21
3	Francisco Farabello	28:25	1-6	0-5	3-3	0	1	1	2	4	5	5	1	1	0	0	-9
5	Jaire Grayer	22:03	4-6	1-3	0-1	4	2	6	2	1	9	0	1	0	0	0	-2
23	Jaedon LeDee	07:39	0-0	0-0	0-0	1	1	2	2	0	0	0	2	0	0	0	-1
4	PJ Fuller	13:01	1-3	0-1	0-0	0	0	0	1	0	2	1	0	1	0	0	0
Tean	n					2	0	2			0		0				
Tota	ls		19-53	6-21	8-13	12	18	30	16	14	52	13	15	5	7	8	-16

	Shooti	ng By Pe	eriod
1 st	FG%	8-30	26.7%
	3PT%	2-12	16.7%
	FT%	6-8	75%
2 nd	FG%	11-23	47.8%
	3PT%	4-9	44.4%
	FT%	2-5	40%
GM	FG%	19-53	35.8%
	3PT%	6-21	28.6%
	FT%	8-13	61.5%

Dead Ball Rebounds: 2, 3

Technical Fouls::NONE

Baylor - 68 Record: 19-1 (8-0)

			FG	3P	FT	Re	bou	nds	Fo	uls	TP	۸۵	то	ет	Blo	cks	. /
NO.	Name	Min	M-A	M-A	M-A	OR	DR	тот	PF	FD	IF	Ą	10	5	BS	ВА	+/-
11	Mark Vital F	21:50	0-0	0-0	1-2	3	1	4	2	2	1	2	2	0	0	0	13
33	Freddie Gillespie F	32:38	3-6	0-0	6-8	4	7	11	3	5	12	0	1	0	6	1	3
12	Jared Butler G	29:54	3-12	1-3	3-3	0	2	2	2	3	10	3	4	0	1	3	9
31	MaCio Teague G	35:27	7-13	5-8	0-0	1	5	6	1	0	19	0	0	1	0	1	12
45	Davion Mitchell G	36:24	2-6	1-2	3-4	0	4	4	3	4	8	4	1	4	0	1	19
2	Devonte Bandoo	24:13	2-9	1-4	0-0	1	3	4	2	0	5	3	1	2	0	1	13
25	Tristan Clark	08:46	4-4	0-0	0-0	1	2	3	1	2	8	0	1	0	1	0	12
24	Matthew Mayer	10:48	2-5	1-2	0-0	0	1	1	0	0	5	3	1	0	0	0	-1
Tear	n					2	0	2			0		0				
Tota	ls		23-55	9-19	13-17	12	25	37	14	16	68	15	11	7	8	7	16

	Shooti	ng By Pe	eriod
1 st	FG%	13-29	44.8%
	3PT%	5-10	50.0%
	FT%	4-8	50%
2 nd	FG%	10-26	38.5%
	3PT%	4-9	44.4%
	FT%	9-9	100%
GM	FG%	23-55	41.8%
	3PT %	9-19	47.4%
	FT%	13-17	76.5%

Dead Ball Rebounds: 3, 0

Technical Fouls::NONE

	TCU	BU
Biggest lead	1 (1 st 18:19)	17 (2 nd 13:10)
Best Scoring Run	8(2 nd 8:53)	14(1 st 3:34)
Lead Changes		2
Times Tied		2
Time with Lead	01:18	36:48

Points from	TCU	BU
Turnovers	10	19
Paint	20	26
Second Chance	2	11
Fast Breaks	7	4
Bench	16	18

Period	by Po	eriod S	coring
	1st	2nd	TOT
TCU	24	28	52
BU	35	33	68

_

LAST SEASON VS. TCU IN FORT WORTH

Olliciai Dasketbali Dov Ocole - i ili

Baylor at TCU

02/29/20 Ed and Rae Schollmaier Arena, Fort Worth 2019-20 Men's Basketball

Game Duration: 2:08 Attendance: 6,549

Officials: Kelly Self, Michael Stephens, Bret Smith

Baylor - 72	Record: 25-3 (14-2)

			FG	3P	FT	Re	bou	nds	Fo	uls	TP	TP AS	PAS	ΔS	ΔS	то	ст	Blo	cks	+/-
NO.	Name	Min	M-A	M-A	M-A	OR	DR	тот	PF	FD	11	2	2	5	BS	ВА	+ /-			
11	Mark Vital F	20:53	1-1	0-0	1-2	0	1	1	5	1	3	1	1	1	0	0	1			
33	Freddie Gillespie F	36:33	7-9	0-0	4-8	8	9	17	4	6	18	1	2	3	3	0	-4			
12	Jared Butler G	31:42	8-21	1-5	1-3	2	7	9	3	3	18	3	3	0	0	4	0			
31	MaCio Teague G	33:09	3-10	2-4	5-5	1	4	5	4	2	13	1	0	1	1	0	1			
45	Davion Mitchell G	35:57	2-8	0-2	3-4	0	1	1	1	6	7	4	2	0	0	0	-1			
24	Matthew Mayer	17:12	3-6	0-3	0-0	0	0	0	0	0	6	1	1	2	0	0	-1			
2	Devonte Bandoo	21:07	3-8	1-3	0-0	1	1	2	2	0	7	1	0	0	0	0	-12			
25	Tristan Clark	03:27	0-0	0-0	0-0	0	0	0	4	0	0	0	0	1	0	0	1			
Tear	n					1	0	1			0		1							
Tota	ls		27-63	4-17	14-22	13	23	36	23	18	72	12	10	8	4	4	-3			

	Shooti	ng By Pe	riod
1 st	FG%	12-30	40.0%
	3PT%	1-10	10.0%
	FT%	3-8	37.5%
2 nd	FG%	15-33	45.5%
	3PT%	3-7	42.9%
	FT%	11-14	78.6%
GM	FG%	27-63	42.9%
	3PT%	4-17	23.5%
	FT%	14-22	63.6%

Dead Ball Rebounds: 5, 0

Technical Fouls::NONE

TCU - 75 Record: 16-13 (7-9)

			001a. 10	(.	-,												
			FG	3P	FT	Re	bou	nds	Fo	uls	TP	۸۵	то	ст	Blo	cks	+/-
NO.	Name	Min	M-A	M-A	M-A	OR	DR	тот	PF	FD	11	2	10	5	BS	ВА	+ /-
21	Kevin Samuel C	27:02	2-3	0-0	2-7	2	2	4	2	4	6	0	0	1	2	0	10
1	Desmond Bane G	37:06	9-18	5-8	0-0	0	5	5	2	2	23	4	2	1	1	2	2
2	Edric Dennis G	32:33	2-6	1-3	0-2	0	4	4	4	2	5	5	3	2	0	0	-4
4	PJ Fuller G	37:55	7-12	1-3	6-7	0	1	1	3	5	21	3	6	1	0	2	3
5	Jaire Grayer G	33:43	3-6	2-5	5-8	1	8	9	1	6	13	1	1	1	1	0	4
10	Diante Smith	16:08	0-1	0-1	3-4	1	2	3	2	2	3	0	0	0	0	0	9
23	Jaedon LeDee	12:49	0-1	0-0	4-4	4	2	6	4	2	4	0	1	0	0	0	-7
31	Owen Aschieris	02:44	0-0	0-0	0-0	0	0	0	0	0	0	1	0	0	0	0	-2
Tear	n					1	2	3			0		1				
Tota	ls		23-47	9-20	20-32	9	26	35	18	23	75	14	14	6	4	4	3

	Shooti	ng By Po	eriod
1 st	FG%	7-26	26.9%
	3PT%	2-9	22.2%
	FT%	5-8	62.5%
2 nd	FG%	16-21	76.2%
	3PT%	7-11	63.6%
	FT%	15-24	62.5%
GM	FG%	23-47	48.9%
	3PT%	9-20	45.0%
	FT%	20-32	62.5%

Dead Ball Rebounds: 4, 0

Technical Fouls::NONE

	BAYLOR	TCU
Biggest lead	12 (2 nd 16:25)	13 (2 nd 1:19)
Best Scoring Run	6(1 st 13:11)	13(2 nd 1:19)
Lead Changes	4	
Times Tied	4	
Time with Lead	26:39	10:34

Points from	BAYLOR	TCU
Turnovers	19	17
Paint	42	20
Second Chance	16	10
Fast Breaks	13	13
Bench	13	7

Period by I	Perio	od Sc	oring
	1st	2nd	TOT
BAYLOR	28	44	72
TCU	21	54	75

THE LAST TIME	
THE LAST TIME A BAYLOR TEAM	
Scored 110 Points	
Scored 100 PointsScored 100 Points on the Road	
Scored Fewer than 50 Points	
Shot 65 pct from floor	
Shot 60 pct from floor	
Shot less than 30 pct from floor	
Shot 65 pct from 3FG	
Shot 60 pct from 3FG	
Shot less than 15 pct from 3FG	
Shot less than 10 pct from 3FG	
Made 15 3-point field goals	
Failed to make a 3FG	
Shot 95 pct from FT line	
Shot 90 pct from FT line	
Shot less than 40 pct from FT line Had 60 Rebounds	
Had 55 Rebounds	
Had 50 Rebounds	
Had 25 Offensive Rebounds	
Had 20 Offensive Rebounds	
Had 40 Defensive Rebounds	
Had 35 Assists	
Had 30 Assists	32 vs. Savannah State (12/17/1
Had 25 Assists	25 vs. Central Arkansas (12/29/2
Had 25 Turnovers	
Had 20 Turnovers	
Had fewer than 7 Turnovers	5 vs. UAPB (12/21/2
Had fewer than 5 Turnovers	
Had 16 Steals	
Had 15 Steals	
Had 12 StealsHad 12 Blocked Shots	
Had 10 Blocked Shots	
Had no Blocked Shots	
Had two 20-point scorers MaCio Teague	• • • • • • • • • • • • • • • • • • • •
Had two 25-point scorers Jo Lual-Acuil Jr. (31	
Had seven double-figure scorers	
Had six double-figure scorers	vs. Kansas State (1/22/1
Had all five starters score in double figures	
Had all five starters score 15+ points	
Had no players score in double figures	
Had no starters score in double figures	
Had four players score 15+ points	
Had five players score 15+ pointsHad four players score 18+ points	
Had four players with 5+ assists	
Had two double-doublesMaCio Teague (23p/1	
Had two double-figure rebounders Mark Vi	
Scored 50-plus points in first half	
Scored 50-plus points in first half on road	
Scored 50-plus points in second half	
Scored 50-plus points in both halves	vs. Louisiana-Lafayette (11/28/2
Scored 60-plus points in first half	61 vs. Savannah State (12/17/1
Scored 60-plus points in second half	
Scored fewer than 20 points in 1st half	
Scored fewer than 20 points in 2nd half	
Overcame a 20-point deficit to win	
Overcame a 15-pt deficit with less than 10 min left to w	
Overcame a 20-point deficit	
Overcame a 15-point halftime deficit to win	
Overcame a 10-point halftime deficit to win Overcame a 10-point 2nd half deficit to win on the r	
•	
Lost an OT game	
Lost an OT game Won a 2OT game	
Lost an OT game Won a 20T game Lost a 20T game	84-91 to Colorado (3/13/0
Lost an OT game	84-91 to Colorado (3/13/0
Lost an OT game	
Lost an OT game	
Won a 20T game	

THE LAST TIME A BAYLOR PLAYER	
Recorded a Triple-Double (Pts/Reb/Ast)	Kenny Chery (20/10/12) vs. Kansas State (2/15/14)
	Ekpe Udoh (18/17/10) vs. Morgan State (1/6/10)
Secred 35 Points	King McClure (12p/10r) vs. George Mason (11/24/18) Makai Mason (40) vs. TCU (2/2/19)
	Jared Butler (31) at Kansas (3/9/19)
	King McClure (20) at Oklahoma State (1/14/19) Makai Mason (27) vs. TCU (2/2/19)
	Jared Butler (23) at Kansas (3/9/19)
Scored 30 Points off the Bench	Nuni Omot (30) at Kansas State (3/3/18)
	Terry Maston (26) vs. Mississippi State (3/18/18)
	Devonte Bandoo (22) vs. West Virginia (2/23/19) King McClure (6-7) at Oklahoma State (1/14/19)
Had 20 Rebounds	Jo Lual-Acuil Jr. (20) vs. Savannah State (12/17/17)
	Freddie Gillespie (8) vs. Texas Tech (3/2/20) Mark Vital (9) at Arizona (12/15/18)
	Johnathan Motley (14 in 2nd half) vs. Texas (1/17/17)
	g McClure (10 in 1st half) vs. George Mason (11/24/18)
	Davion witchell (12) vs. Central Arkansas (12/29/20) Jake Lindsey (11 AST/0 TO) vs. Kansas State (3/9/17)
	Freddie Gillespie (6) vs. TCU (2/1/20)
	Jo Lual-Acuil Jr. (7) vs. Oklahoma (2/21/17)
	Jared Butler (5) vs. Ohio (11/21/19) Lester Medford (7) vs. Savannah State (11/23/15)
	Davion Mitchell (41), Jared Butler (40) vs. TTU (3/2/20)
	-Acuil Jr. (48) & Manu Lecomte (46) at Texas (2/12/18)
	Terry Maston (2FG) vs. Texas Tech, 59-57 (2/17/18)
	Jo Lual-Acuil Jr. (Dunk) at Texas, 74-73 <i>20t</i> (2/12/18) Lester Medford (3FG) at Texas Tech, 63-60 (1/16/16)
THE LAST TIME A BAYLOR OPPONENT	·
Scored 100 Points	102 at Kansas (1/2/16)
	90 vs. Kansas State (1/22/18) 45 at Texas (2/10/20)
	10 at 10x40 (2/10/20)
Scored rewer than 50 rollits on the modu	42 vs. UAPB (12/21/20)
Scored Fewer than 40 Points	
Scored Fewer than 40 Points	39 vs. McNeese State (11/14/14) 40 at Oklahoma (1/20/07) 66.1 (39-59) at Oklahoma (2/26/05) 62.0 (31-50) vs. Oklahoma (1/23/16) 23.4 (11-47) vs. Prairie View A&M (12/21/15) 55.7 (15-27) vs. Texas (2/27/19) 111 (1-9) vs. SFA (12/9/20) 15 vs. Texas (2/27/19) 95.7 (22-23) at Dle Miss (1/28/17) 33.3 (5-15) vs. Texas (1/4/20) 62 vs. Wake Forest [Anaheim] (11/30/08) 19 vs. Washington (11/29/20) 20 vs. Wagner (3/13/18) 29 vs. Oklahoma (1/23/16) 35 vs. SFA (12/9/20) 4 at West Virginia (2/22/14)
Scored Fewer than 40 Points	39 vs. McNeese State (11/14/14)
Scored Fewer than 40 Points	39 vs. McNeese State (11/14/14) 40 at Oklahoma (1/20/07) 66.1 (39-59) at Oklahoma (2/26/05) 62.0 (31-50) vs. Oklahoma (1/23/16) 23.4 (11-47) vs. Prairie View A&M (12/21/15) 55.7 (15-27) vs. Texas (2/27/19) 111 (1-9) vs. SFA (12/9/20) 15 vs. Texas (2/27/19) 95.7 (22-23) at Dle Miss (1/28/17) 33.3 (5-15) vs. Texas (1/4/20) 62 vs. Wake Forest [Anaheim] (11/30/08) 19 vs. Washington (11/29/20) 20 vs. Wagner (3/13/18) 29 vs. Oklahoma (1/23/16) 35 vs. SFA (12/9/20) 4 at West Virginia (2/22/14)
Scored Fewer than 40 Points	39 vs. McNeese State (11/14/14) 40 at Oklahoma (1/20/07) 66.1 (39-59) at Oklahoma (2/26/05) 62.0 (31-50) vs. Oklahoma (1/23/16) 23.4 (11-47) vs. Prairie View A&M (12/2/15) 55.7 (15-27) vs. Texas (2/27/19) 111 (1-9) vs. SFA (12/9/20) 15 vs. Texas (2/27/19) 95.7 (22-23) at Ole Miss (1/28/17) 33.3 (5-15) vs. Texas (1/4/20) 62 vs. Wake Forest [Anaheim] (11/30/08) 19 vs. Washington (11/29/20) 20 vs. Wagner (3/13/18) 29 vs. Oklahoma (1/23/16) 35 vs. SFA (12/9/20) 4 at West Virginia (2/22/14) 15 at West Virginia (3/9/17) 12 vs. West Virginia (3/9/17) 13 vs. West Virginia (3/9/17) 13 vs. West Virginia (3/9/17) 13 vs. West Virginia (3/9/17)
Scored Fewer than 40 Points	39 vs. McNeese State (11/14/14)
Scored Fewer than 40 Points	39 vs. McNeese State (11/14/14) 40 at Oklahoma (1/20/07) 66.1 (39-59) at Oklahoma (2/26/05) 62.0 (31-50) vs. Oklahoma (1/23/16) 23.4 (11-47) vs. Prairie View A&M (12/2/15) 55.7 (15-27) vs. Texas (2/27/19) 111 (1-9) vs. SFA (12/9/20) 15 vs. Texas (2/27/19) 95.7 (22-23) at Ole Miss (1/28/17) 33.3 (5-15) vs. Texas (1/4/20) 62 vs. Wake Forest [Anaheim] (11/30/08) 19 vs. Washington (11/29/20) 20 vs. Wagner (3/13/18) 29 vs. Oklahoma (1/23/16) 35 vs. SFA (12/9/20) 4 at West Virginia (2/22/14) 15 at West Virginia (3/9/17) 12 vs. West Virginia (3/9/17) 13 vs. West Virginia (3/9/17) 13 vs. West Virginia (3/9/17) 13 vs. West Virginia (3/9/17)
Scored Fewer than 40 Points	39 vs. McNeese State (11/14/14) 40 at Oklahoma (1/20/07) 66.1 (39-59) at Oklahoma (2/26/05) 62.0 (31-50) vs. Oklahoma (1/23/16) 23.4 (11-47) vs. Prairie View A&M (12/21/15) 55.7 (15-27) vs. Texas (2/27/19) 111 (1-9) vs. SFA (12/9/20) 15 vs. Texas (2/27/19) 95.7 (22-23) at Ole Miss (1/28/17) 33.3 (5-15) vs. Texas (1/4/20) 62 vs. Wake Forest [Anaheim] (11/30/08) 19 vs. Washington (11/29/20) 20 vs. Wagner (3/13/18) 29 vs. Oklahoma (11/23/16) 35 vs. SFA (12/9/20) 4 at West Virginia (2/22/14) 15 at West Virginia (2/22/14) 15 at West Virginia (3/9/17) 13 vs. West Virginia (2/20/18) 10 at Kansas State (2/18/20) Cedric Russell (26), Theo Akwuba (22) vs. ULL (11/28/20) ges Niang (24), Monte Morris (20) vs. lowa State (2/16/16) vs. Oklahoma State (2/8/20)
Scored Fewer than 40 Points	39 vs. McNeese State (11/14/14) 40 at Oklahoma (1/20/07) 66.1 (39-59) at Oklahoma (2/26/05) 62.0 (31-50) vs. Oklahoma (1/23/16) 23.4 (11-47) vs. Prairie View A&M (12/2/15) 55.7 (15-27) vs. Texas (2/27/19) 111 (1-9) vs. SFA (12/9/20) 15 vs. Texas (2/27/19) 95.7 (22-23) at Die Miss (1/28/17) 33.3 (5-15) vs. Texas (1/4/20) 62 vs. Wake Forest [Anaheim] (11/30/08) 19 vs. Washington (11/29/20) 20 vs. Wagner (3/13/18) 29 vs. Oklahoma (1/23/16) 35 vs. SFA (12/9/20) 4 at West Virginia (2/22/14) 15 at West Virginia (3/9/17) 13 vs. West Virginia (3/9/17) 13 vs. West Virginia (2/20/18) Cedric Russell (26), Theo Akwuba (22) vs. ULL (11/28/20) ges Niang (24), Monte Morris (20) vs. Iowa State (2/16/16) vs. Oklahoma State (2/18/20) at Texas (2/12/18)
Scored Fewer than 40 Points	39 vs. McNeese State (11/14/14) 40 at Oklahoma (1/20/07) 66.1 (39-59) at Oklahoma (2/26/05) 62.0 (31-50) vs. Oklahoma (1/23/16) 23.4 (11-47) vs. Prairie View A&M (12/21/15) 55.7 (15-27) vs. Texas (2/27/19) 111 (1-9) vs. SFA (12/9/20) 15 vs. Texas (2/27/19) 95.7 (22-23) at Dle Miss (1/28/17) 33.3 (5-15) vs. Texas (1/28/17) 62 vs. Wake Forest [Anaheim] (11/30/08) 19 vs. Washington (11/29/20) 20 vs. Wagner (3/13/18) 29 vs. Oklahoma (1/23/16) 4 at West Virginia (2/22/14) 15 at West Virginia (2/22/14) 15 at West Virginia (3/9/17) 13 vs. West Virginia (2/20/18) 10 at Kansas (11/1/29/20) Cedric Russell (26), Theo Akwuba (22) vs. ULL (11/28/20) ges Niang (24), Monte Morris (20) vs. lowa State (2/16/16) vs. Oklahoma State (2/16/16) vs. Oklahoma State (2/12/18)
Scored Fewer than 40 Points	39 vs. McNeese State (11/14/14) 40 at Oklahoma (1/20/07) 66.1 (39-59) at Oklahoma (2/26/05) 62.0 (31-50) vs. Oklahoma (1/23/16) 23.4 (11-47) vs. Prairie View A&M (12/2/15) 55.7 (15-27) vs. Texas (2/27/19) 111 (1-9) vs. SFA (12/9/20) 15 vs. Texas (2/27/19) 95.7 (22-23) at Die Miss (1/28/17) 33.3 (5-15) vs. Texas (1/4/20) 62 vs. Wake Forest [Anaheim] (11/30/08) 19 vs. Washington (11/29/20) 20 vs. Wagner (3/13/18) 29 vs. Oklahoma (1/23/16) 35 vs. SFA (12/9/20) 4 at West Virginia (2/22/14) 15 at West Virginia (3/9/17) 13 vs. West Virginia (3/9/17) 13 vs. West Virginia (2/20/18) Cedric Russell (26), Theo Akwuba (22) vs. ULL (11/28/20) ges Niang (24), Monte Morris (20) vs. Iowa State (2/16/16) vs. Oklahoma State (2/18/20) at Texas (2/12/18)
Scored Fewer than 40 Points	39 vs. McNeese State (11/14/14) 40 at Oklahoma (1/20/07) 66.1 (39-59) at Oklahoma (2/26/05) 62.0 (31-50) vs. Oklahoma (1/23/16) 23.4 (11-47) vs. Prairie View A&M (12/21/15) 55.7 (15-27) vs. Texas (2/27/19) 111 (1-9) vs. SFA (12/9/20) 15 vs. Texas (2/27/19) 95.7 (22-23) at Ole Miss (1/28/17) 33.3 (5-15) vs. Texas (1/4/20) 62 vs. Wake Forest [Anaheim] (11/30/08) 19 vs. Washington (11/29/20) 20 vs. Wagner (3/13/18) 29 vs. Oklahoma (11/23/16) 35 vs. SFA (12/9/20) 4 at West Virginia (2/22/14) 15 at West Virginia (2/22/14) 15 at West Virginia (3/9/17) 13 vs. West Virginia (2/20/18) 10 at Kansas (1/11/20) 20 es Niang (24), Monte Morris (20) vs. lowa State (2/16/16) 20 vs. Iowa State (2/16/16) 21 vs. Iowa State (2/16/16) 22 vs. Iowa State (1/15/20) 23 at Texas (2/12/18) 24 vs. Iowa State (1/15/20) 25 at West Virginia (3/7/20) 26 at Texas A&M (12/19/15) 55 at West Virginia (3/7/20)
Scored Fewer than 40 Points	39 vs. McNeese State (11/14/14) 40 at Oklahoma (1/20/07) 66.1 (39-59) at Oklahoma (2/26/05) 62.0 (31-50) vs. Oklahoma (2/26/05) 62.3 4 (11-47) vs. Prairie View A&M (12/2/15) 55.7 (15-27) vs. Texas (2/27/19) 111 (1-9) vs. SFA (12/9/20) 15 vs. Texas (2/27/19) 111 (1-9) vs. SFA (12/9/20) 95.7 (22-23) at Dle Miss (1/28/17) 33.3 (5-15) vs. Texas (1/4/20) 62 vs. Wake Forest [Anaheim] (11/30/08) 19 vs. Washington (11/29/20) 20 vs. Wagner (3/13/18) 29 vs. Oklahoma (1/23/16) 35 vs. SFA (12/9/20) 4 at West Virginia (2/22/14) 15 at West Virginia (2/22/14) 15 at West Virginia (3/9/17) 13 vs. West Virginia (2/20/18) 10 at Kansas (11/12/0) 20 cedric Russell (26), Theo Akwuba (22) vs. ULL (11/28/20) 20 ges Niang (24), Monte Morris (20) vs. lowa State (2/16/16) vs. Iowa State (1/15/20) 4 t Texas (2/12/18) vs. Iowa State (1/15/20) 4 Williams (12), Vlad Brodziansky (10) at TCU (1/21/17) 51 at Texas A&M (12/19/15) 52 at West Virginia (3/7/20) 64 at Texas (2/8/20)
Scored Fewer than 40 Points	39 vs. McNeese State (11/14/14) 40 at Oklahoma (1/20/07) 66.1 (39-59) at Oklahoma (2/26/05) 62.0 (31-50) vs. Oklahoma (1/23/16) 23.4 (11-47) vs. Prairie View A&M (12/21/15) 55.7 (15-27) vs. Texas (2/27/19) 111 (1-9) vs. SFA (12/9/20) 15 vs. Texas (2/27/19) 95.7 (22-23) at Ole Miss (1/28/17) 33.3 (5-15) vs. Texas (1/4/20) 62 vs. Wake Forest [Anaheim] (11/30/08) 19 vs. Washington (11/29/20) 20 vs. Wagner (3/13/18) 29 vs. Oklahoma (11/23/16) 35 vs. SFA (12/9/20) 4 at West Virginia (2/22/14) 15 at West Virginia (2/22/14) 15 at West Virginia (3/9/17) 13 vs. West Virginia (2/20/18) 10 at Kansas (1/11/20) 20 es Niang (24), Monte Morris (20) vs. lowa State (2/16/16) 20 vs. Iowa State (2/16/16) 21 vs. Iowa State (2/16/16) 22 vs. Iowa State (1/15/20) 23 at Texas (2/12/18) 24 vs. Iowa State (1/15/20) 25 at West Virginia (3/7/20) 26 at Texas A&M (12/19/15) 55 at West Virginia (3/7/20)
Scored Fewer than 40 Points	39 vs. McNeese State (11/14/14) 40 at Oklahoma (1/20/07) 66.1 (39-59) at Oklahoma (2/26/05) 62.0 (31-50) vs. Oklahoma (1/23/16) 23.4 (11-47) vs. Prairie View A&M (12/21/15) 55.7 (15-27) vs. Texas (2/27/19) 111 (1-9) vs. SFA (12/9/20) 15 vs. Texas (2/27/19) 9.95.7 (22-23) at Ole Miss (1/28/17) 33.3 (5-15) vs. Texas (1/4/20) 62 vs. Wake Forest [Anaheim] (11/30/08) 19 vs. Washington (11/29/20) 20 vs. Wagner (3/13/18) 29 vs. Oklahoma (1/23/16) 35 vs. SFA (12/9/20) 4 at West Virginia (2/22/14) 15 at West Virginia (2/22/14) 15 at West Virginia (3/9/17) 12 vs. West Virginia (3/9/17) 13 vs. West Virginia (2/20/18) 10 at Kansas (11/12/02) 20 vs. Oklahoma State (12/19/20) 21 vs. Oklahoma State (1/16/20) 4 at Cara (1/12/12/12) 22 vs. Iowa State (1/15/20) 4 at Texas (2/12/18) 51 at Texas A&M (12/19/15) 52 at West Virginia (3/7/20) 16 at Texas (2/12/12) 12 vs. UAPB (12/21/20)

.. Never

. Never

	· · · · · · · · · · · · · · · · · · ·
Scored 30 Points	Brandon Clarke (36) vs. Gonzaga (3/23/19)
Had 20 Rebounds	Jamahl Mosley (20) vs. Colorado [Kansas City] (3/8/01)
Had 15 Rebounds	Udoka Azubuike (19) vs. Kansas (2/22/20)
Had 10 Assists	
Had 8 Turnovers	Trae Young (8) vs. Oklahoma (2/27/18)
Had 7 Turnovers	Roti Ware (7) vs. SFA (12/9/20)
Had 8 Blocked Shots	
Had 7 Blocked Shots	Udoka Azubuike (7) at Kansas (1/11/20)
Had 5 Steals	Dedric Lawson (5) vs. Kansas (1/12/19)
Had 6 Steals	

24

2020-21 INDIVIDUAL SUPERLATIVES

CATEGORY	BAYLOR	OPPONENT
Points Scored	23, MaCio Teague at K-State (12/19)	26, Cedric Russell vs. ULL (11/28)
Field Goals Made	9, MaCio Teague vs. ULL (11/28) & vs. UCA (12/29)	10, Cedric Russell vs. ULL (11/28)
FGs Attempted	18, MaCio Teague vs. ULL (11/28)	20, Shaun Doss vs. UAPB (12/21)
	18, Jared Butler vs. Illinois (12/2)	
Highest FG % (min 5 made)	1.000 (6-6), Jonathan Tchamwa Thcatchoua vs. UCA (12/29)	1.000 (9-9), Theo Akwuba vs. ULL (11/28)
		1.000 (9-9), Antonio Gordon at K-State (12/19)
3-Point FGs Made	6, Davion Mitchell at K-State (12/19)	6, Deandre Jones vs. Central Arkansas (12/29)
3-Point FGs Attempted	10, Davion Mitchell at K-State (12/19)	9, Deandre Jones vs. Central Arkansas (12/29)
		9, Austin Reaves vs. Oklahoma (1/6)
3-Point FG % (min 5 att)	.800 (4·5), Davion Mitchell vs. Illinois (12/2)	.667 (6-9), Deandre Jones vs. Central Arkansas (12/29)
	.714 (5-7), LJ Cryer vs. ULL (11/28)	
Free Throws Made	8, MaCio Teague vs. Alcorn State (12/30)	7, David Pierce vs. Alcorn State (12/30)
Free Throws Attempted	8, MaCio Teague vs. ASU (12/30) & at ISU (1/2)	8, Shaun Doss vs. UAPB (12/21)
		8, David Pierce vs. Alcorn State (12/30)
Free Throw % (min 7 att)	1.000 (8-8), MaCio Teague vs. Alcorn State (12/30)	.875 (7-8), David Pierce vs. Alcorn State (12/30)
Offensive Rebounds	7, Mark Vital vs. Washington (11/29)	5, Tyree Corbett vs. Alcorn State (12/30)
Defensive Rebounds	10, Jonathan Tchamwa Tchatchoua vs. UCA (12/29)	7, Shaun Doss vs. UAPB (12/21)
		7, Deandre Jones vs. Central Arkansas (12/29)
		7, Rasir Bolton at Iowa State (1/2)
		7, Austin Reaves vs. Oklahoma (1/6)
Total Rebounds	15, Mark Vital vs. Washington (11/29)	10, Shaun Doss vs. UAPB (12/21)
Assists	13, Jared Butler at K-State (12/19)	8, Byron Joshua vs. Alcorn State (12/30)
	12, Davion Mitchell vs. UCA (12/29)	
Turnovers	7, Jared Butler at Iowa State (1/2)	7, Roti Ware vs. SFA (12/9)
		7, Dequan Morris vs. UAPB (12/21)
Blocked Shots	3, Mark Vital vs. Washington (11/29)	4, Nate Roberts vs. Washington (11/29)
Steals	4, Davion Mitchell vs. SFA (12/9)	4, Tyree Corbett vs. Alcorn State (12/30)
	4, Matthew Mayer vs. UCA (12/29) & at ISU (1/2)	4, Rasir Bolton at Iowa State (1/2)
	4, Jared Butler at Iowa State (1/2)	
Minutes Played	37, MaCio Teague at K-State (12/19)	39, Rasir Bolton at Iowa State (1/2)
Fouls Drawn	6, Davion Mitchell vs. ULL (11/28)	7, Byron Joshua vs. Alcorn State (12/30)
Plus-Minus (min. 15 mp)	+43, MaCio Teague vs. UAPB (12/21)	O, Tre Jackson at Iowa State (1/2)

2020-21 TEAM SUPERLATIVES

BAYLOR HIGH	BAYLOR LOW	CATEGORY	OPPONENT HIGH	OPPONENT LOW
112 vs. ULL (11/28)	76 at Iowa St. (1/2) & vs. Oklahoma (1/6)	Points Scored	82 vs. ULL (11/28)	42 vs. UAPB (12/21)
59 vs. Alcorn State (12/30)	31 vs. Illinois (12/2)	Points, 1st Half	40 vs. ULL (11/28)	12 vs. UAPB (12/21)
59 vs. ULL (11/28)	32 at Iowa State (1/2)	Points, 2nd Half	49 vs. Alcorn State (12/30)	21 vs. UCA (12/29)
	_	Points/Overtime	_	<u> </u>
45 vs. ULL (11/28)	25 vs. SFA (12/9)	Field Goals Made	32 vs. ULL (11/28)	15 vs. UAPB (12/21)
80 vs. ULL (11/28)	51 vs. SFA (12/9)	Field Goal Attempts	61 vs. ULL (11/28) & vs. Oklahoma (1/6)	44 vs. SFA (12/9)
.578 (37-64) at K-State (12/19)	.455 (30-66) vs. Illinois (12/2)	FG Percentage	.525 (32-61) vs. ULL (11/28)	.283 (15-53) vs. UAPB (12/21)
15 vs. ULL (11/28) & at KSU (12/19)	4 at Iowa State (1/2)	3-Point FGs Made	12 vs. UCA (12/29)	1 vs. SFA (12/9)
32 at K-State (12/19)	18 vs. Illinois (12/2)	3-Point FG Attempts	26 vs. UCA (12/29)	9 vs. SFA (12/9)
.556 (15-27) vs. ULL (11/28)	.211 (4-19) at Iowa State (1/2)	3-Point FG Percentage	.462 (12-26) vs. UCA (12/29)	.111 (1-9) vs. SFA (12/9)
25 vs. Alcorn State (12/30)	5 vs. Washington (11/29)	Free Throws Made	22 vs. Alcorn State (12/30)	2 vs. UCA (12/29)
31 vs. Alcorn State (12/30)	8 vs. UCA (12/29)	Free Throw Attempts	33 vs. Alcorn State (12/30)	5 vs. UCA (12/29)
.889 (24-27) vs. SFA (12/9)	.454 (5-11) vs. Washington (11/29)	Free Throw Percentage	.929 (13-14) vs. Oklahoma (1/6)	.400 (2-5) vs. UCA (12/29)
21 vs. Washington (11/29)	7 vs. SFA (12/9)	Offensive Rebounds	14 vs. Alcorn State (12/30)	5 vs. Washington (11/29)
34 vs. UCA (12/29)	19 vs. Alcorn State (12/30)	Defensive Rebounds	28 vs. UCA (12/29)	13 at K-State (12/19)
50 vs. Washington (11/29)	28 vs. SFA (12/9)	Total Rebounds	35, three times	19 vs. Washington (11/29)
25, three times	10 at Iowa State (1/2)	Assists	18 at K-State (12/19)	4 vs. SFA (12/9)
20 vs. SFA (12/9)	5 vs. UAPB (12/21)	Turnovers	35 vs. SFA (12/9)	10 vs. Oklahoma (1/6)
6 vs. UW (11/29) & at ISU (1/2)	1 vs. ULL (11/28) & at K-State (12/19)	Blocked Shots	6 vs. Washington (11/29)	1 vs. Alcorn State (12/30)
14 vs. SFA (12/9) & vs. UCA (12/29)	3 vs. Washington (11/29)	Steals	11 at Iowa State (1/2)	1 vs. UAPB (12/21)
23 vs. Alcorn State (12/30)	9 vs. UCA (12/29)	Fouls	26 vs. SFA (12/9) & at ISU (1/2)	11 vs. UCA (12/29)



2020-21 10-0 **BIG 12** 3-0 AP 2nd COACHES 2nd

NET

2nd Jan. 9, 2021 (Fort Worth, Texas / Schollmaier Arena) #2/2 BAYLOR vs. OKLAHOMA | GAME

S	23
Vote	24
ast l	31
adu	32
r Bro	35
Vlo	45

	, Salakine Luc		Τ.							
		FIC		<u>am</u>						F • 6-10 • 245 • Jr. • Kinshasa, Congo
		SEA	MIN 14.9	PTS 4.3	REB 4.7	BLK 0.5	F G % .714	3FG% .000	FT% .542	 Junior big man with 7-foot-5 wingspan, originally from Democratic Republic of the Congo Started all 10 games this season after playing 19 of 30 games off bench last year (11 DNPs)
U		B12	14.6	5.0	5.7	0.3	.833	.000	.625	 Posted season-high 10 points in just 13 minutes of Saturday's win at Iowa State
		CAR	10.5	2.3	2.6	0.6	.563	.000	.548	 Splitting time with Tchatchoua at 5-spot; played in 52 games off bench (12 DNPs) over first 2 seasons Born in Congo, lived in England, France and South Africa, emigated to United States in 2014
_		LJ	Cry	yer						G • 6-1 • 185 • Fr. • Katy, Texas
	122	CEA	MIN	PTS	REB	AST	FG %	3FG % .452	FT% .667	 True freshman guard from Katy, Texas, ranked as nation's No. 12 PG in 2020 HS class by ESPN Came off bench for 17 points and 2 steals in 15 minutes of first collegiate game vs. Louisiana
4		SEA B12	17.0 14.2	7.3 5.5	1.0 1.5	1.6 1.5	.667	.600	.000	 Scored 3,488 points over high school career, 5th-most all-time in Texas public schools
•		CAR	17.0	7.3	1.0	1.6	.462	.452	.667	 Averaged 34.2 points, 5.3 assists and 2.4 steals as HS senior, earning Class 6A All-State honors Scored 1,164 points during pandemic-shortened senior season, including 145 3FGs (4.3/game)
		I۵	rda	n T	urn	or				G/F • 6-8 • 195 • RFr. • Houston, Texas
	_	JU		PTS	REB		FG%	3FG%	FT%	Redshirt freshman wing from Houston, attended Sunrise Christian in Bel Aire, Kan.
h		SEA	MIN 6.1	3.3	1.7	AST 0.5	.385	.625	.833	Took voluntary redshirt during 2019-20 season, participated on team's practice squad
J		B12	-	_	_	_	_	_	-	 Last 3 Games Played: Combined for 20 points, 10 rebounds in 29 minutes off bench (5-of-8 on 3FGs) Ranked No. 11 recruit in Texas and No. 24 SF nationally in 2019 signing class by ESPN
		CAR	6.1	3.3	1.7	0.5	.385	.625	.833	Twin brother, Jalyn, is sophomore on Central Oklahoma basketball squad
		hΔ	am	Fla	gle	r				G • 6-3 • 180 • So. • Duluth, Ga.
40		710	MIN	PTS	REB	AST	FG%	3FG%	FT%	• Third-year sophomore, transfer from Presbyterian; led PC with 15.9 PPG as freshman in 2018-19
	4	SEA	23.8	11.4	1.8	2.0	.532	.450	.875	 Had streak of 42 consecutive games with a made 3-pointer snapped Saturday at ISU (0-for-3)
IU		B12	23.4	7.5	0.0	0.5	.545	.375	.000	 10+ points off bench in 6 of 8 games at Baylor; has scored 10+ points in 38 of 44 career games Made multiple 3-pointers in 11 of last 13 games played and in 38 of 44 career (3+ 3FGs 24 times)
		CAR * · Flagler	29.4 's career sta	15.0 ets include o	3.1 ne season a	1.4 t Presbyter	.450	.394	.839	Posted game-high 18 points off bench (11 in 2nd half) in win over No. 5 Illinois (12/2/20)
		Ma	ark	Vita	al (v)	'E-tuhl)				G/F • 6-5 • 250 • Sr. • Lake Charles, La.
11			MIN	PTS	REB	AST	FG%	3FG%	FT%	Bruising 5th-year forward, two-time All-Big 12 honoree and Big 12 All-Defensive Team selection
	9	SEA	19.6	4.8	5.2	1.7	.404	.000	.429	 Elected to return for final year to complete college degree, will become family's first college graduate 15 rebounds, 8 pts, 4 assts, 3 blks vs. Washington, matching UW players' combined rebounds (15-15)
		B12 CAR	18.9 25.3	4.7 6.5	5.0 6.2	1.7 2.0	.500 .462	.000 .132	.286 .492	• 1 of 4 finalists for 2020 Naismith Trophy Defensive Player of Year
						2.0	.402	.102	.402	Named Captain of The Athletic's Seth Davis' 21st-annual All-Glue Team in 2019-20
4.0		<u>Ja</u>	red	Bu	<u>tler</u>					G • 6-3 • 195 • Jr. • Reserve, La.
7 7	15 51	CEA	MIN	PTS	REB	AST	FG%	3FG%	FT%	 2020 All-American (3rd Team), went through draft process and elected to return for junior season 13 assists in win at K-State were most by a Big 12 player in conf game since Trae Young in 2018
		SEA B12	26.8 31.2	15.2 14.3	3.0 3.3	5.5 7.0	.474 .394	.420 .263	.808 .800	 B12 Ranks: 2nd assts (5.5), 2nd stls (2.1), 6th ppg (15.2), 7th FG% (.474), 8th A-T ratio (2.20)
		CAR	28.2	13.2	3.1	3.3	419	.374	.787	 Led team in scoring in 19 of last 40 games and in 25 times during collegiate career; started last 60 games Had 31 points at Allen Fieldhouse as freshman, then had 22 to lead BU to first win at KU as sophomore
		I ₀	ماره	on	N // /	16.4	4			
		Ja	じんろ	UII	IVIOI	rrat	τ			G/F • 6-7 • 200 • So. • Magnolia, Texas
17		Jā	UKS MIN	PTS	IVI O1	fat AST	T FG%	3FG%	FT%	G/F ● 6-7 ● 200 ● So. ● Magnolia, Texas • Third-year sophomore walk-on wing from Magnolia High School; took voluntary redshirt in 2018-19
13		SEA	MIN 2.4	PTS 0.0	REB 0.5	AST 0.2	F G %	.000	.000	 Third-year sophomore walk-on wing from Magnolia High School; took voluntary redshirt in 2018-19 Has appeared in 12 career games, totaling 4 rebounds, 1 assist and 1 steal in 26 minutes
13			MIN 2.4 1.0	PTS 0.0 0.0	REB 0.5 0.0	0.2 0.0	F G % .000 .000	.000 .000	.000 .000	Third-year sophomore walk-on wing from Magnolia High School; took voluntary redshirt in 2018-19 Has appeared in 12 career games, totaling 4 rebounds, 1 assist and 1 steal in 26 minutes Scored 2,066 points during prep career, becoming Magnolia's all-time leading scorer 3-time first-team All-District 20-5A honoree and 2-time TABC All-Region selection
13		SEA B12 CAR	MIN 2.4 1.0 2.2	PTS 0.0 0.0 0.0	0.5 0.0 0.3	0.2 0.0 0.1	FG% .000 .000 .000	.000 .000 .000	.000 .000 .000	Third-year sophomore walk-on wing from Magnolia High School; took voluntary redshirt in 2018-19 Has appeared in 12 career games, totaling 4 rebounds, 1 assist and 1 steal in 26 minutes Scored 2,066 points during prep career, becoming Magnolia's all-time leading scorer 3-time first-team All-District 20-5A honoree and 2-time TABC All-Region selection Holds MHS record for single-game scoring with 45-point game
13		SEA B12 CAR	MIN 2.4 1.0 2.2	PTS 0.0 0.0 0.0 0.0	0.5 0.0 0.3	0.2 0.0 0.1 a Tc	FG% .000 .000 .000	.000 .000 .000	.000 .000 .000 HAWM-wu	Third-year sophomore walk-on wing from Magnolia High School; took voluntary redshirt in 2018-19 Has appeared in 12 career games, totaling 4 rebounds, 1 assist and 1 steal in 26 minutes Scored 2,066 points during prep career, becoming Magnolia's all-time leading scorer 3-time first-team All-District 20-5A honoree and 2-time TABC All-Region selection
13 23		SEA B12 CAR	MIN 2.4 1.0 2.2 atha i	PTS 0.0 0.0 0.0	0.5 0.0 0.3	0.2 0.0 0.1	FG% .000 .000 .000	.000 .000 .000	.000 .000 .000	Third-year sophomore walk-on wing from Magnolia High School; took voluntary redshirt in 2018-19 Has appeared in 12 career games, totaling 4 rebounds, 1 assist and 1 steal in 26 minutes Scored 2,066 points during prep career, becoming Magnolia's all-time leading scorer 3-time first-team All-District 20-5A honoree and 2-time TABC All-Region selection Holds MHS record for single-game scoring with 45-point game THAT-chew-wuth) F 6-8 245 So. Douala, Cameroon Third-year sophomore big man, transferred to BU after one season at UNLV; on practice squad last season At least 6 pts/4 rebs off bench in all 10 games; 10+ points in 5 games, 10+ rebounds in 2 games
1323		SEA B12 CAR Jon SEA B12	MIN 2.4 1.0 2.2 athai MIN 21.1 25.1	PTS 0.0 0.0 0.0 1 Tch PTS 9.5 8.7	REB 0.5 0.0 0.3 AMV REB 7.6 6.0	0.2 0.0 0.1 a Tcl BLK 0.5 1.0	FG% .000 .000 .000 .000 natch FG% .655	.000 .000 .000 DUA (CI 3FG % .000	.000 .000 .000 HAWM-wu FT% .792 .857	Third-year sophomore walk-on wing from Magnolia High School; took voluntary redshirt in 2018-19 Has appeared in 12 career games, totaling 4 rebounds, 1 assist and 1 steal in 26 minutes Scored 2,066 points during prep career, becoming Magnolia's all-time leading scorer 3-time first-team All-District 20-5A honoree and 2-time TABC All-Region selection Holds MHS record for single-game scoring with 45-point game **CHAT-chew-wuh)** **Fe 6-8 • 245 • So. • Douala, Cameroon **Third-year sophomore big man, transferred to BU after one season at UNLV; on practice squad last season At least 6 pts/4 rebs off bench in all 10 games; 10+ points in 5 games, 10+ rebounds in 2 games Made 53% of field goals on dunks this season (20-of-38); ranks 6th in Big 12 with 7.8 rebs/gm
1323		SEA B12 CAR Jon SEA B12 CAR	MIN 2.4 1.0 2.2 athai MIN 21.1 25.1 15.2	9.5 PTS 0.0 0.0 0.0 PTS 9.5	REB 0.5 0.0 0.3 AMW REB 7.6 6.0 4.5	0.2 0.0 0.1 a Tcl BLK 0.5 1.0 0.6	FG% .000 .000 .000 natch FG% .655 .667	.000 .000 .000 .000 DUA (CI 3FG%	.000 .000 .000 HAWM-wu FT% .792	Third-year sophomore walk-on wing from Magnolia High School; took voluntary redshirt in 2018-19 Has appeared in 12 career games, totaling 4 rebounds, 1 assist and 1 steal in 26 minutes Scored 2,066 points during prep career, becoming Magnolia's all-time leading scorer 3-time first-team All-District 20-5A honoree and 2-time TABC All-Region selection Holds MHS record for single-game scoring with 45-point game THAT-chew-wuth) F 6-8 245 So. Douala, Cameroon Third-year sophomore big man, transferred to BU after one season at UNLV; on practice squad last season At least 6 pts/4 rebs off bench in all 10 games; 10+ points in 5 games, 10+ rebounds in 2 games
1323		SEA B12 CAR Jon SEA B12 CAR * Tchamm	MIN 2.4 1.0 2.2 athai MIN 21.1 25.1 15.2 wa Tchatch	PTS 0.0 0.0 0.0 1 Tch PTS 9.5 8.7 4.9	REB 0.5 0.0 0.3 AMW REB 7.6 6.0 4.5 estats include	0.2 0.0 0.1 a Tch BLK 0.5 1.0 0.6	FG% .000 .000 .000 natch (FG% .655 .667 .551	.000 .000 .000 DUA (CI 3FG% .000 .000	.000 .000 .000 HAWM-wu FT% .792 .857	Third-year sophomore walk-on wing from Magnolia High School; took voluntary redshirt in 2018-19 Has appeared in 12 career games, totaling 4 rebounds, 1 assist and 1 steal in 26 minutes Scored 2,066 points during prep career, becoming Magnolia's all-time leading scorer 3-time first-team All-District 20-5A honoree and 2-time TABC All-Region selection Holds MHS record for single-game scoring with 45-point game CHAT-chew-wuth) F ● 6-8 ● 245 ● So. ● Douala, Cameroon Third-year sophomore big man, transferred to BU after one season at UNLV; on practice squad last season At least 6 pts/4 rebs off bench in all 10 games; 10+ points in 5 games, 10+ rebounds in 2 games Made 53% of field goals on dunks this season (20-of-38); ranks 6th in Big 12 with 7.8 rebs/gm Born in Cameroon, moved to Australia for final two years of high school (NBA Global Academy)
13 23		SEA B12 CAR Jon SEA B12 CAR	MIN 2.4 1.0 2.2 athar MIN 21.1 25.1 15.2 wa Tchatch MIN	PTS 0.0 0.0 0.0 0.0 1 Tch PTS 9.5 8.7 4.9 0004's careed	REB 0.5 0.0 0.3 AMW REB 7.6 6.0 4.5 **stats inclu **REB	AST 0.2 0.0 0.1 a Tch BLK 0.5 1.0 0.6 de one seas	FG% .000 .000 .000 natch FG% .655 .667 .551 on at UNLV (MYE FG%	.000 .000 .000 DUA (CI 3FG% .000 .000 .000	.000 .000 .000 .000 HAWM-wu FT% .792 .857 .721	Third-year sophomore walk-on wing from Magnolia High School; took voluntary redshirt in 2018-19 Has appeared in 12 career games, totaling 4 rebounds, 1 assist and 1 steal in 26 minutes Scored 2,066 points during prep career, becoming Magnolia's all-time leading scorer 3-time first-team All-District 20-5A honoree and 2-time TABC All-Region selection Holds MHS record for single-game scoring with 45-point game hCHAT-chew-wuh)
13 23 24		SEA B12 CAR Jon SEA B12 CAR *- Toham	MIN 2.4 1.0 2.2 athar MIN 21.1 25.1 15.2 Wa Tchatch MIN 15.4	PTS 0.0 0.0 0.0 0.0 1 Tch PTS 9.5 8.7 4.9 0004's careed PTS 10.0	REB 0.5 0.0 0.3 AMW REB 7.6 6.0 4.5 estats inclu REB 3.8	AST 0.2 0.0 0.1 a Tch BLK 0.5 1.0 0.6 de one seas	FG% .000 .000 .000 natch FG% .655 .667 .551 on at UNLV (MYE FG% .536	.000 .000 .000 .000 .000 .000 .000 .00	.000 .000 .000 .000 HAWM-wu FT% .792 .857 .721	Third-year sophomore walk-on wing from Magnolia High School; took voluntary redshirt in 2018-19 Has appeared in 12 career games, totaling 4 rebounds, 1 assist and 1 steal in 26 minutes Scored 2,066 points during prep career, becoming Magnolia's all-time leading scorer 3-time first-team All-District 20-5A honoree and 2-time TABC All-Region selection Holds MHS record for single-game scoring with 45-point game hCHAT-chew-wuh)
132324		SEA B12 CAR Jon SEA B12 CAR	MIN 2.4 1.0 2.2 athar MIN 21.1 25.1 15.2 wa Tchatch MIN	PTS 0.0 0.0 0.0 0.0 1 Tch PTS 9.5 8.7 4.9 0004's careed	REB 0.5 0.0 0.3 AMW REB 7.6 6.0 4.5 **stats inclu **REB	AST 0.2 0.0 0.1 a Tch BLK 0.5 1.0 0.6 de one seas 1 Y C I AST 1.2 1.3	FG% .000 .000 .000 natch FG% .655 .667 .551 on at UNLV (MYE FG%	.000 .000 .000 .000 .000 .000 .000 .00	.000 .000 .000 .000 HAWM-wu FT% .792 .857 .721 FT% .682 .750	Third-year sophomore walk-on wing from Magnolia High School; took voluntary redshirt in 2018-19 Has appeared in 12 career games, totaling 4 rebounds, 1 assist and 1 steal in 26 minutes Scored 2,066 points during prep career, becoming Magnolia's all-time leading scorer 3-time first-team All-District 20-5A honoree and 2-time TABC All-Region selection Holds MHS record for single-game scoring with 45-point game hCHAT-chew-wuth)
132324		SEA B12 CAR JON SEA B12 CAR * · Tcham SEA B12 CAR CAR	MIN 2.4 1.0 2.2 athai MIN 21.1 25.1 15.2 Na Tehatch MIN 15.4 16.6 12.2	PTS 0.0 0.0 0.0 1 Tch PTS 9.5 8.7 4.9 000's careed PTS 10.0 10.0 5.5	REB 0.5 0.0 0.3 ATTW REB 7.6 6.0 4.5 **stats inclu REB 3.8 5.0 2.2	AST 0.2 0.0 0.1 a Tch BLK 0.5 1.0 0.6 de one seas 1 Y Cl AST 1.2 1.3 0.8	FG% .000 .000 .000 natch FG% .655 .667 .551 on at UNLV (MYE FG% .536 .524 .405	.000 .000 .000 .000 .000 .000 .000 .00	.000 .000 .000 .000 HAWM-wu FT% .792 .857 .721	Third-year sophomore walk-on wing from Magnolia High School; took voluntary redshirt in 2018-19 Has appeared in 12 career games, totaling 4 rebounds, 1 assist and 1 steal in 26 minutes Scored 2,066 points during prep career, becoming Magnolia's all-time leading scorer 3-time first-team All-District 20-5A honoree and 2-time TABC All-Region selection Holds MHS record for single-game scoring with 45-point game Third-year sophomore big man, transferred to BU after one season at UNLV; on practice squad last season At least 6 pts/4 rebs off bench in all 10 games; 10+ points in 5 games, 10+ rebounds in 2 games Made 53% of field goals on dunks this season (20-0f-38); ranks 6th in Big 12 with 7.8 rebs/gm Born in Cameroon, moved to Australia for final two years of high school (NBA Global Academy) Played 31 games (11 starts) as freshman at UNLV, averaged 3.4 ppg, 3.5 rpg, 0.7 bpg in 13.3 mpg G/F ● 6-9 ● 225 ● Jr. ● Austin, Texas Junior wing with length, range and quick release, provides instant offense off bench Has come off bench for at least 6+ points and 2+ F6M in all 10 games this season Leads team with 26.3 points per 40 minutes; shooting 57% on 2-point field goals (26-of-46) Last 5 Games: 12.2 ppg, 4.0 rpg, 1.8 spg in 16.8 mpg; shooting 68% on 2F6s & 54% on 3F6s 10+ points off bench in 8 of last 17 games after doing so in 7 of previous 56 career games played
132324		SEA B12 CAR JON SEA B12 CAR * · Tcham SEA B12 CAR CAR	MIN 2.4 1.0 2.2 athai MIN 21.1 25.1 15.2 Na Tehatch MIN 15.4 16.6 12.2	PTS 0.0 0.0 0.0 1 Tch PTS 9.5 8.7 4.9 000's careed PTS 10.0 10.0 5.5	REB 0.5 0.0 0.3 ATTW REB 7.6 6.0 4.5 **stats inclu REB 3.8 5.0 2.2	AST 0.2 0.0 0.1 a Tch BLK 0.5 1.0 0.6 de one seas 1 Y Cl AST 1.2 1.3 0.8	FG% .000 .000 .000 natch FG% .655 .667 (MYE FG% .536 .524	.000 .000 .000 .000 .000 .000 .000 .00	.000 .000 .000 .000 HAWM-wu FT% .792 .857 .721 FT% .682 .750	Third-year sophomore walk-on wing from Magnolia High School; took voluntary redshirt in 2018-19 Has appeared in 12 career games, totaling 4 rebounds, 1 assist and 1 steal in 26 minutes Scored 2,066 points during prep career, becoming Magnolia's all-time leading scorer 3-time first-team All-District 20-5A honoree and 2-time TABC All-Region selection Holds MHS record for single-game scoring with 45-point game hCHAT-chew-wuth)
13232421		SEA B12 CAR Jon SEA B12 CAR · Tcham SEA B12 CAR CAR SEA B12 CAR	MIN 2.4 1.0 2.2 athai MIN 21.1 15.2 15.1 15.4 16.6 12.2 aCid MIN MIN 15.4 M	PTS 0.0 0.0 0.0 0.0 1 Tch PTS 9.5 8.7 4.9 000 's careed PTS 10.0 10.0 5.5 Te	REB 0.5 0.0 0.3 0.3 0.3 0.3 0.3 0.3 0.3 0.3 0.3	AST 0.2 0.0 0.1 a Tch BLK 0.5 1.0 0.6 de one seaso 1.2 1.3 0.8 let (n. AST 0.8	FG% .000 .000 .000 natch FG% .655 .667 .551 on at UNLV (MYE FG% .536 .524 .405	.000 .000 .000 .000 .000 .000 .000 .00	.000 .000 .000 .000 HAWM-wu FT% .792 .857 .721 FT% .682 .750 .673	Third-year sophomore walk-on wing from Magnolia High School; took voluntary redshirt in 2018-19 Has appeared in 12 career games, totaling 4 rebounds, 1 assist and 1 steal in 26 minutes Scored 2,066 points during prep career, becoming Magnolia's all-time leading scorer 3-time first-team All-District 20-5A honoree and 2-time TABC All-Region selection Holds MHS record for single-game scoring with 45-point game Third-year sophomore big man, transferred to BU after one season at UNLV; on practice squad last season At least 6 pts/4 rebs off bench in all 10 games; 10+ points in 5 games, 10+ rebounds in 2 games Made 53% of field goals on dunks this season (20-0f-38); ranks 6th in Big 12 with 7.8 rebs/gm Born in Cameroon, moved to Australia for final two years of high school (NBA Global Academy) Played 31 games (11 starts) as freshman at UNLV, averaged 3.4 ppg, 3.5 rpg, 0.7 bpg in 13.3 mpg G/F ● 6-9 ● 225 ● Ju. ● Austin, Texas Junior wing with length, range and quick release, provides instant offense off bench Has come off bench for at least 6 + points and 2 + F6M in all 10 games this season Leads team with 26.3 points per 40 minutes; shooting 57% on 2-point field goals (26-of-46) Last 5 Games: 12.2 ppg, 4.0 rpg, 1.8 spg in 16.8 mpg; shooting 68% on 2F6s & 54% on 3F6s 10+ points off bench in 8 of last 17 games after doing so in 7 of previous 56 career games played G ● 6-4 ● 195 ● Sr. ● Cincinnati, Ohio • 5th-year senior, all-conference in all 3 seasons (Big South 1st team in 17 & 18, Big 12 2nd team in 20)
13232431		SEA B12 CAR Jon SEA B12 CAR - Tcham SEA B12 CAR CAR SEA B12 CAR SEA	MIN 2.4 1.0 2.2 athar MIN 21.1 15.2 wa Tehatch 16.6 12.2 City MIN 29.9	PTS 0.0 0.0 0.0 0.0 1 Tch PTS 9.5 8.7 4.9 9.000's caree 10.0 10.0 5.5 16.0 PTS 16.0 16.0 16.0 16.0 16.0 16.0 16.0 16.0	REB 0.5 0.0 0.3 amww REB 7.6 6.0 4.5 stats include 3.8 5.0 2.2 REB 4.4	0.2 0.0 0.1 a Tch BLK 0.5 1.0 0.6 de one seas VEL 1.3 0.8	FG% .000 .000 .000 .000 .000 .000 .000 .0	.000 .000 .000 .000 .000 .000 .000 .00	.000 .000 .000 .000 HAWM-wu FT% .792 .857 .721 FT% .682 .750 .673	Third-year sophomore walk-on wing from Magnolia High School; took voluntary redshirt in 2018-19 Has appeared in 12 career games, totaling 4 rebounds, 1 assist and 1 steal in 26 minutes Scored 2,066 points during prep career, becoming Magnolia's all-time leading scorer 3-time first-team All-District 20-5A honoree and 2-time TABC All-Region selection Holds MHS record for single-game scoring with 45-point game **NCHAT-chew-wuth** **Per
13232431		SEA B12 CAR Jon SEA B12 CAR Toham SEA B12 CAR SEA B12 CAR SEA B12 CAR	MIN 2.4 1.0 2.2 athai MIN 21.1 15.2 25.1 15.2 24 MIN 15.4 16.6 12.2 ACIO MIN 29.9 35.9 33.7	PTS 0.0 0.0 0.0 0.0 1 Tch PTS 9.5 4.9 0.0 0.0 10.0 10.0 10.0 10.0 10.0 10.0	REB 0.5 0.0 0.3 amww REB 7.6 6.0 4.5 stats included REB 3.8 5.0 2.2 REB 4.4 6.0 4.5 6.0 4.5 6.0 4.5 6.0 4.5 6.0 4.5 6.0 4.5 6.0 4.5 6.0 4.5 6.0 4.5 6.0 4.5 6.0 6.0 4.5 6.0 6.0 4.5 6.0 6.0 6.0 6.0 6.0 6.0 6.0 6.0 6.0 6.0	AST 0.2 0.0 0.1 a Tcl BLK 0.5 1.0 0.6 de one season 1.2 1.3 0.8 left (n. 4) 1.4 0.7 2.3 2.3	FG% .000 .000 .000 .000 .000 .000 .000 .0	.000 .000 .000 .000 .000 .000 .000 .00	.000 .000 .000 .000 HAWM-wu FT% .792 .857 .721 FT% .682 .750 .673	Third-year sophomore walk-on wing from Magnolia High School; took voluntary redshirt in 2018-19 Has appeared in 12 career games, totaling 4 rebounds, 1 assist and 1 steal in 26 minutes Scored 2,066 points during prep career, becoming Magnolia's all-time leading scorer 3-time first-team All-District 20-5A honoree and 2-time TABC All-Region selection Holds MHS record for single-game scoring with 45-point game Third-year sophomore big man, transferred to BU after one season at UNLV; on practice squad last season At least 6 pts/4 rebs off bench in all 10 games; 10+ points in 5 games, 10+ rebounds in 2 games Made 53% of field goals on dunks this season (20-0f-38); ranks 6th in Big 12 with 7.8 rebs/gm Born in Cameroon, moved to Australia for final two years of high school (NBA Global Academy) Played 31 games (11 starts) as freshman at UNLV, averaged 3.4 ppg, 3.5 rpg, 0.7 bpg in 13.3 mpg G/F ● 6-9 ● 225 ● Jr. ● Austin, Texas Junior wing with length, range and quick release, provides instant offense off bench Has come off bench for at least 6+ points and 2+ F6M in all 10 games this season Leads team with 26.3 points per 40 minutes; shooting 57% on 2-point field goals (26-of-46) Last 5 Games: 12.2 ppg, 4.0 rpg, 1.8 spg in 16.8 mpg; shooting 68% on 2F6s & 54% on 3F6s 10+ points off bench in 8 of last 17 games after doing so in 7 of previous 56 career games played G ● 6-4 ● 195 ● Sr. ● Cincinnati, Ohio 5th-year senior, all-conference in all 3 seasons (Big South 1st team in 17 & 18, Big 12 2nd team in 20) Scored team-high 23 points, added 10 rebounds for 5th career double-double in Dec. 19 win at KSU Nation's only active player with 1500+ career pts, 400+ rebs, 225+ assists, 120+ sts, 200+ 3F6s Led BU in scoring in 11 of his last 22 games, including 5 of 10 this season (BU 15-50 when he leads team)
13232431		SEA B12 CAR Jon SEA B12 CAR Toham SEA B12 CAR SEA B12 CAR CAR CAR	MIN 2.4 1.0 2.2 athai MIN 21.1 15.2 25.1 15.2 25.1 15.2 26.1 MIN 15.4 12.2 CIO MIN 29.9 33.7 35.9 33.7	PTS 0.0 0.0 0.0 0.0 0.0 1 Tch PTS 9.5 8.7 4.9 0.0 0.0 0.0 0.0 0.0 0.0 0.0 0.0 0.0 0	REB 0.5 0.0 0.3 amww REB 7.6 6.0 4.5 stats included States included REB 3.8 5.0 2.2 ams 2.2 am	AST 0.2 0.0 0.1 a Tcl BLK 0.5 1.0 0.6 0.6 0.8 1.2 1.3 0.8 let (m. 4) 0.7 2.3 3 at UNIC AST 0.2 3 as at UNIC AST 0.3 0.8 let (m. 4) 0.7 2.3 3 at UNIC AST 0.3 0.8 let (m. 4) 0.7 2.3 as at UNIC AST 0.3 0.8 let (m. 4) 0.7 2.3 as at UNIC AST 0.3 0.8 let (m. 4) 0.7 2.3 as at UNIC AST 0.3 0.8 let (m. 4) 0.7 2.3 as at UNIC AST 0.3 let (m. 4) 0.7 2.3 as at UNIC AST 0.3 let (m. 4) 0.7 2.3 as at UNIC AST 0.3 let (m. 4) 0.7 2.3 as at UNIC AST 0.3 let (m. 4) 0.7 2.3 as at UNIC AST 0.3 let (m. 4) 0.7 2.3 as at UNIC AST 0.3 let (m. 4) 0.7 2.3 as at UNIC AST 0.3 let (m. 4) 0.7 2.3 as at UNIC AST 0.3 let (m. 4) 0.7 2.3 as at UNIC AST 0.3 let (m. 4) 0.7 2.3 as at UNIC AST 0.3 let (m. 4) 0.5	FG% .000 .000 .000 .000 .000 .000 .000 .0	.000 .000 .000 .000 .000 .000 .000 .00	.000 .000 .000 .000 HAWM-wu FT% .792 .857 .721 FT% .682 .750 .673	Third-year sophomore walk-on wing from Magnolia High School; took voluntary redshirt in 2018-19 Has appeared in 12 career games, totaling 4 rebounds, 1 assist and 1 steal in 26 minutes Scored 2,066 points during prep career, becoming Magnolia's all-time leading scorer 3-time first-team All-District 20-5A honoree and 2-time TABC All-Region selection Holds MHS record for single-game scoring with 45-point game **NCHAT-chew-wuth** **Period of the Second
13232431		SEA B12 CAR Jon SEA B12 CAR Toham SEA B12 CAR SEA B12 CAR SEA B12 CAR	MIN 2.4 1.0 2.2 athai MIN 25.1 15.2 15.2 2 Tohatch MIN 15.4 16.6 12.2 MIN 29.9 33.7 7's carer st	PTS 0.0 0.0 0.0 0.0 1 Tch PTS 9.5 8.7 4.9 9.000 \$ careen 10.0 10.0 5.5 10.0 17.7 15.5 ats include LOV(REB 0.5 0.0 0.3 amww REB 7.6 6.0 4.5 stats included S. 2.2 ams S.	AST 0.2 0.0 0.1 a Tcl BLK 0.5 1.0 0.6 0.6 0.6 0.6 0.8 0.8 1.2 1.3 0.8 1EC (n Table 1) AST 1.2 1.3 0.8 1EC (n Table 1) AST 1.4 0.7 2.3 as at UNIC A Y	FG% .000 .000 .000 .000 .000 .000 .000 .0	.000 .000 .000 .000 .000 .000 .000 .00	.000 .000 .000 .000 HAWM-wu FT% .792 .857 .721 FT% .682 .750 .673 FT% .838 .692 .864	Third-year sophomore walk-on wing from Magnolia High School; took voluntary redshirt in 2018-19 Has appeared in 12 career games, totaling 4 rebounds, 1 assist and 1 steal in 26 minutes Scored 2,066 points during prep career, becoming Magnolia's all-time leading scorer 3-time first-team All-District 20-5A honoree and 2-time TABC All-Region selection Holds MHS record for single-game scoring with 45-point game Third-year sophomore big man, transferred to BU after one season at UNLV; on practice squad last season At least 6 pts/4 rebs off bench in all 10 games; 10+ points in 5 games, 10+ rebounds in 2 games Made 53% of field goals on dunks this season (20-0f-38); ranks 6th in Big 12 with 7.8 rebs/gm Born in Cameroon, moved to Australia for final two years of high school (NBA Global Academy) Played 31 games (11 starts) as freshman at UNLV, averaged 3.4 ppg, 3.5 rpg, 0.7 bpg in 13.3 mpg G/F ● 6-9 ● 225 ● Jr. ● Austin, Texas Junior wing with length, range and quick release, provides instant offense off bench Has come off bench for at least 6+ points and 2+ FGM in all 10 games this season Leads team with 26.3 points per 40 minutes; shooting 57% on 2-point field goals (26-of-46) Last 5 Games: 12.2 ppg, 4.0 rpg, 1.8 spg in 16.8 mpg; shooting 68% on 2FGs & 54% on 3FGs 10+ points off bench in 8 of last 17 games after doing so in 7 of previous 56 career games played G ● 6-4 ● 195 ● Sr. ● Cincinnati, Ohio 5th-year senior, all-conference in all 3 seasons (Big South 1st team in 17 & 18, Big 12 2nd team in 20) Scored team-high 23 points, added 10 rebounds for 5th career double-double in Dec. 19 win at KSU Nation's only active player with 1500+ career pts, 400+ rebs, 225+ assists, 120+ stls, 200+ 3FGs Led BU in scoring in 11 of his last 22 games, including 5 of 10 this season (BU 15-0 when he leads team) BU is 30-1 when he scores 10+ points and 36-4 since he joined team (averaging 9.5 ppg in 4 losses)
1323243122		SEA B12 CAR Jon SEA B12 CAR * Tcham Ma SEA B12 CAR Ma SEA B12 CAR Ma ZAR	MIN 2.4 1.0 2.2 athau 2.1 1.2 2.1 15.2 2.1 15.2 2.1 15.2 2.1 15.4 16.6 12.2 achieves 29.9 35.9 33.7 33.7 3 career st	PTS 0.0 0.0 0.0 0.0 0.0 1 Tch PTS 9.5 8.7 4.9 0005 caree 0.0 0.0 0.0 0.0 0.0 0.0 0.0 0.0 0.0 0	REB 0.5 0.0 0.3 amww REB 7.6 6.0 4.5 statistical Market State Stat	AST 0.2 0.0 0.1 a Tcl BLK 0.5 1.0 0.6 0.6 0.6 0.8 ly Cel 1.3 0.8 let 0.7 0.7 0.7 0.7 0.7 0.7 0.7 0.7 0.7 0.7	FG% .000 .000 .000 .000 .000 .000 .000 .0	.000 .000 .000 .000 .000 .000 .000 .00	.000 .000 .000 .000 HAWM-wu FT% .792 .857 .721 FT% .682 .750 .673 FT% .838 .692 .864	Third-year sophomore walk-on wing from Magnolia High School; took voluntary redshirt in 2018-19 Has appeared in 12 career games, totaling 4 rebounds, 1 assist and 1 steal in 26 minutes Scored 2,066 points during prep career, becoming Magnolia's all-time leading scorer 3-time first-team All-District 20-5A honoree and 2-time TABC All-Region selection Holds MHS record for single-game scoring with 45-point game **NCHAT-chew-wuth** **Period of the Second of Secon
1323243132		SEA B12 CAR Jon SEA B12 CAR Toham SEA B12 CAR SEA B12 CAR CAR CAR	MIN 2.4 1.0 2.2 athai MIN 25.1 15.2 15.2 2 Tohatch MIN 15.4 16.6 12.2 MIN 29.9 33.7 7's carer st	PTS 0.0 0.0 0.0 0.0 1 Tch PTS 9.5 8.7 4.9 9.000 \$ careen 10.0 10.0 5.5 10.0 17.7 15.5 ats include LOV(REB 0.5 0.0 0.3 amww REB 7.6 6.0 4.5 stats included S. 2.2 ams S.	AST 0.2 0.0 0.1 a Tcl BLK 0.5 1.0 0.6 0.6 0.6 0.6 0.8 0.8 1.2 1.3 0.8 1EC (n Table 1) AST 1.2 1.3 0.8 1EC (n Table 1) AST 1.4 0.7 2.3 as at UNIC A Y	FG% .000 .000 .000 .000 .000 .000 .000 .0	.000 .000 .000 .000 .000 .000 .000 .00	.000 .000 .000 .000 HAWM-wu FT% .792 .857 .721 FT% .682 .750 .673 FT% .838 .692 .864	Third-year sophomore walk-on wing from Magnolia High School; took voluntary redshirt in 2018-19 Has appeared in 12 career games, totaling 4 rebounds, 1 assist and 1 steal in 26 minutes Scored 2,066 points during prep career, becoming Magnolia's all-time leading scorer 3-time first-team All-District 20-5A honoree and 2-time TABC All-Region selection Holds MHS record for single-game scoring with 45-point game The CHAT-chew-wuth) Third-year sophomore big man, transferred to BU after one season at UNLV; on practice squad last season At least 6 pts/4 rebs off bench in all 10 games; 10 + points in 5 games, 10 + rebounds in 2 games Made 53% of field goals on dunks this season (20-67-38); ranks 6th in Big 12 with 7.8 rebs/gm Born in Cameroon, moved to Australia for final two years of high school (NBA Global Academy) Played 31 games (11 starts) as freshman at UNLV, averaged 3.4 ppg, 3.5 rpg, 0.7 bpg in 13.3 mpg G/F ● 6-9 ● 225 ● Jr. ● Austin, Texas Junior wing with length, range and quick release, provides instant offense off bench Has come off bench for at least 6 + points and 2 + F6M in all 10 games this season Leads team with 26.3 points per 40 minutes; shooting 57% on 2-point field goals (26-of-46) Last 5 Games: 12.2 ppg, 4.0 rpg, 1.8 spg in 16.8 mpg; shooting 68% on 2F6s & 54% on 3F6s 10 + points off bench in 8 of last 17 games after doing so in 7 of previous 56 career games played G ● 6-4 ● 195 ● Sr. ● Cincinnati, Ohio 5th-year senior, all-conference in all 3 seasons (Big South 1st team in 17 & 18, Big 12 2nd team in 20) Scored team-high 23 points, added 10 rebounds for 5th career double-double in Dec. 19 win at KSU Nation's only active player with 1500+ career pts, 400+ rebs, 225 + assists, 120 + stls, 200 + 3F6s Lad BU in scoring in 11 of his last 22 games, including 5 of 10 this season (BU 15-0 when he leads team) BU is 30-1 when he scores 10 + points and 364 since he joined team (averaging 9.5 ppg in 4 losses) F ● 7-0 ● 215 ● Fr. ● Gallipolis, Ohio True freshman 7-footer from Ohio, played final two H
1323243132		SEA B12 CAR Jon SEA B12 CAR Ma SEA B12 CAR SEA B12 CAR CAR Ma SEA SEA SEA SEA SEA SEA SEA SEA SEA SE	MIN 2.4 1.0 2.2 athai MIN 21.1 15.2 25.1 15.2 26.1 15.4 16.6 12.2 ACIO MIN 29.9 33.7 35.9 35.9 35.9 36.9 MIN 6.7	PTS 0.0 0.0 0.0 0.0 0.0 1 Tch PTS 9.5 8.7 4.9 0.0 0.0 10.0 10.0 5.5 10.0 Tch PTS 16.0 17.7 15.5 16.5 2 ats include LOVO PTS 3.1	REB 0.5 0.0 0.3 amww REB 7.6 6.0 4.5 stats included REB 3.8 5.0 2.2 REB 4.4 4.5 4.5 (www.sesson.ed.) REB 1.6 REB 1.6	AST 0.2 0.0 0.1 a Tcl BLK 0.5 1.0 0.6 0.6 0.8 1.2 1.3 0.8 let (m. 4) 0.7 2.3 3.3 at UNIC A. Y	FG% .000 .000 .000 .000 .000 .000 .000 .0	.000 .000 .000 .000 .000 .000 .000 .00	.000 .000 .000 .000 HAWM-wu FT% .792 .857 .721 FT% .682 .750 .673 FT% .838 .692 .864	Third-year sophomore walk-on wing from Magnolia High School; took voluntary redshirt in 2018-19 Has appeared in 12 career games, totaling 4 rebounds, 1 assist and 1 steal in 26 minutes Scored 2,066 points during prep career, becoming Magnolia's all-time leading scorer 3-time first-team All-District 20-5A honoree and 2-time TABC All-Region selection Holds MHS record for single-game scoring with 45-point game Third-year sophomore big man, transferred to BU after one season at UNLV; on practice squad last season At least 6 pts/4 rebs off bench in all 10 games; 10+ points in 5 games, 10+ rebounds in 2 games Made 53% of field goals on dunks this season (20-0f-38); ranks 6th in Big 12 with 7.8 rebs/gm Born in Cameroon, moved to Australia for final two years of high school (NBA Global Academy) Played 31 games (11 starts) as freshman at UNLV, averaged 3.4 ppg, 3.5 rpg, 0.7 bpg in 13.3 mpg G/F ● 6-9 ● 225 ● Jr. ● Austin, Texas Junior wing with length, range and quick release, provides instant offense off bench Has come off bench for at least 6+ points and 2+ F6M in all 10 games this season Leads team with 26.3 points per 40 minutes; shooting 57% on 2-point field goals (26-of-46) Last 5 Games: 12.2 ppg, 4.0 rpg, 1.8 spg in 16.8 mpg; shooting 68% on 2F6s & 54% on 3F6s 10+ points off bench in 8 of last 17 games after doing so in 7 of previous 56 career games played G ● 6-4 ● 195 ● Sr. ● Cincinnati, Ohio 5th-year senior, all-conference in all 3 seasons (Big South 1st team in 17 & 18, Big 12 2nd team in 20) Scored team-high 23 points, added 10 rebounds for 5th career double-double in Dec. 19 win at KSU Nation's only active player with 1500 + career pts, 400+ rebs, 225+ assists, 120+ stls, 200+ 3F6s Led BU in scoring in 11 of his last 22 games, including 5 of 10 this season (BU 15-0 when he leads team) BU is 30-1 when he scores 10+ points and 36-4 since he joined team (averaging 9.5 ppg in 4 losses) F ● 7-0 ● 215 ● Fr. ● Gallipolis, Ohio • True freshman 7-footer from Ohio, played final two HS seasons at Huntington Pr
1323243132		SEA B12 CAR SEA B12 CAR * Toham SEA B12 CAR SEA B12 CAR SEA B12 CAR SEA B12 CAR	MIN 2.4 1.0 2.2 athai MIN 25.1 15.2 15.2 2 Tohatch MIN 15.4 16.6 12.2 MIN 29.9 33.7 7's carer st Ch MIN 6.7 3.0 6.7	PTS 0.0 0.0 0.0 0.0 0.0 0.0 0.0 0.0 0.0 0.	REB 0.5 0.0 0.3 amww REB 7.6 6.0 4.5 stats included S. 2.2 amw S.	AST 0.2 0.0 0.1 a Tcl* BLK 0.5 1.3 0.8 lV Cl 4 0.7 2.3 3 st UVC A V BLK 0.3 0.0 0.3	FG% .000 .000 .000 .000 .000 .000 .000 .0	.000 .000 .000 .000 .000 .000 .000 .00	.000 .000 .000 .000 HAWM-wu FT% .792 .857 .721 FT% .682 .750 .673 FT% .838 .692 .864	Third-year sophomore walk-on wing from Magnolia High School; took voluntary redshirt in 2018-19 Has appeared in 12 career games, totaling 4 rebounds, 1 assist and 1 steal in 26 minutes Scored 2,066 points during prep career, becoming Magnolia's all-time leading scorer 3-time first-team All-District 20-5A honoree and 2-time TABC All-Region selection Holds MHS record for single-game scoring with 45-point game **CHAT-chew-wuth** Third-year sophomore big man, transferred to BU after one season at UNLV; on practice squad last season At least 6 pts/4 rebs off bench in all 10 games; 10+ points in 5 games, 10+ rebounds in 2 games Made 53% of field goals on dunks this season (20-0f-38); ranks 6th in Big 12 with 7.8 rebs/gm Born in Cameroon, moved to Australia for final two years of high school (NBA Global Academy) Played 31 games (11 starts) as freshman at UNLV, averaged 3.4 ppg, 3.5 rpg, 0.7 bpg in 13.3 mpg **G/F ● 6-9 ● 225 ● Jr. ● Austin, Texas* Junior wing with length, range and quick release, provides instant offense off bench Has come off bench for at least 6+ points and 2+ F6M in all 10 games this season Leads team with 26.3 points per 40 minutes; shooting 57% on 2-point field goals (26-of-46) Last 5 Games: 12.2 ppg, 4.0 rpg, 1.8 spg in 16.8 mpg; shooting 68% on 2F6s & 54% on 3F6s 10+ points off bench in 8 of last 17 games after doing so in 7 of previous 56 career games played **G ● 6-4 ● 195 ● Sr. ● Cincinnati, Ohio* Sth-year senior, all-conference in all 3 seasons (Big South 1st team in 17 & 18, Big 12 2nd team in 20) Scored team-high 23 points, added 10 rebounds for 5th career double-double in Dec. 19 win at KSU Nation's only active player with 1500+ career press, 400+ rebs, 225+ assists, 120+ stls, 200+ 3F6s Led BU in scoring in 11 of his last 22 games, including 5 of 10 this season (BU 15-0 when he leads team) BU is 30-1 when he scores 10+ points and 36-4 since he joined team (averaging 9.5 ppg in 4 losses) F ● 7-0 ● 215 ● Fr. ● Gallipolis, Ohio *True freshman 7-footer from Ohio, played final two H
1323243132		SEA B12 CAR SEA B12 CAR * Toham SEA B12 CAR SEA B12 CAR SEA B12 CAR SEA B12 CAR	MIN 2.4 1.0 2.2 athai MIN 21.1 25.1 15.2 21.1 15.2 athai MIN 15.4 16.6 12.2 Chillipmin Min 29.9 35.9 35.9 36.7 MIN 6.7 3.0 6.7	PTS 0.0 0.0 0.0 0.0 0.0 0.0 0.0 0.0 0.0 0.	REB 0.5 0.0 0.3 amww REB 7.6 6.0 4.5 5.0 2.2 Pagu REB 4.4 6.0 2.2 REB 4.5 6.0 6.0 6.0 6.0 6.0 6.0 6.0 6.0 6.0 6.0	AST 0.2 0.0 0.1 a Tch BLK 0.5 1.0 0.6 de one seaso 1 Y C I	FG% .000 .000 .000 .000 .000 .000 .000 .0	.000 .000 .000 .000 .000 .000 .000 .00	.000 .000 .000 .000 HAWM-wu FT% .792 .857 .721 FT% .682 .750 .673 FT% .838 .692 .864	Third-year sophomore walk-on wing from Magnolia High School; took voluntary redshirt in 2018-19 Has appeared in 12 career games, totaling 4 rebounds, 1 assist and 1 steal in 26 minutes Scored 2,066 points during prep career, becoming Magnolia's all-time leading scorer 3-time first-team All-District 20-5A honoree and 2-time TABC All-Region selection Holds MHS record for single-game scoring with 45-point game **CHAT-chew-wuh** Third-year sophomore big man, transferred to BU after one season at UNLV; on practice squad last season At least 6 pts/4 rebs off bench in all 10 games; 10+ points in 5 games, 10+ rebounds in 2 games Made 53% of field goals on dunks this season (20-0f-38); ranks 6th in Big 12 with 7.8 rebs/gm Born in Cameroon, moved to Australia for final two years of high school (NBA 6lobal Academy) Played 31 games (11 starts) as freshman at UNLV, averaged 3.4 ppg, 3.5 rpg, 0.7 bpg in 13.3 mpg **G/F ● 6-9 ● 225 ● Jr. ● Austin, Texas Junior wing with length, range and quick release, provides instant offense off bench Has come off bench for at least 6+ points and 2+ F6M in all 10 games this season Leads team with 26.3 points per 40 minutes; shooting 57% on 2-point field goals (26-of-46) Last 5 Games: 12.2 ppg, 4.0 rpg, 1.8 spg in 16.8 mpg; shooting 68% on 2F6s & 54% on 3F6s 10+ points off bench in 8 of last 17 games after doing so in 7 of previous 56 career games played **G ● 6-4 ● 195 ● Sr. ● Cincinnati, Ohio **Sth-year senior, all-conference in all 3 seasons (Big South 1st team in 17 & 18, Big 12 2nd team in 20) **Scored team-high 23 points, added 10 rebounds for 5th career double-double in Dec. 19 win at KSU Nation's only active player with 1500+ career pts, 400+ rebs, 225+ assists, 120+ sts, 200+ 3F6s Led BU in scoring in 11 of his last 22 games, including 5 of 10 this season (BU 15-0 when he leads team) **BU is 30-1 when he scores 10+ points and 36-4 since he joined team (averaging 9.5 ppg in 4 losses) **F **P **P **O ** **215 *** **F **F **Gallipolis, Ohio **True freshman 7-footer from Ohio, p
132324313235		SEA B12 CAR Jon SEA B12 CAR - Tcham SEA B12 CAR SEA B12 CAR Ma SEA B12 CAR Ma SEA B12 CAR Ma Ma Ma Ma Ma Ma Ma Ma Ma M	MIN 2.4 1.0 2.2 athai MIN 21.1 25.1 15.2 va Tchatch 115.4 MIN 15.4 16.6 12.2 Children MIN 29.9 35.9 35.9 37.7 33.7 33.7 33.7 33.7 33.7 33.7 3.0 6.7	PTS 0.0 0.0 0.0 0.0 0.0 0.0 0.0 0.0 0.0 0.	REB 0.5 0.0 0.3 amww REB 7.6 6.0 4.5 statis included Statistics and Statistics an	AST 0.2 0.0 0.1 a Tch BLK 0.5 1.0 0.6 de one seas 1.2 1.3 0.8 le one seas 1.4 0.7 2.3 sa umc A. S a umc A. S a constant of the seas 1.4 0.7 0.7 0.7 0.7 0.7 0.7 0.7 0.7 0.7 0.7	FG% .000 .000 .000 .000 .000 .000 .000 .0	.000 .000 .000 .000 .000 .000 .000 .00	.000 .000 .000 .000 HAWM-wu FT% .792 .857 .721 FT% .682 .750 .673 FT% .838 .692 .864 FT% 1.000 .000	Third-year sophomore walk-on wing from Magnolia High School; took voluntary redshirt in 2018-19 Has appeared in 12 career games, totaling 4 rebounds, 1 assist and 1 steal in 26 minutes Scored 2,066 points during prep career, becoming Magnolia's all-time leading scorer 3-time first-team All-District 20-5A honoree and 2-time TABC All-Region selection Holds MHS record for single-game scoring with 45-point game **CHAT-chew-wuth** Third-year sophomore big man, transferred to BU after one season at UNLV; on practice squad last season At least 6 pts/4 rebs off bench in all 10 games; 10+ points in 5 games, 10+ rebounds in 2 games Made 53% of field goals on dunks this season (20-0f-38); ranks 6th in Big 12 with 7.8 rebs/gm Born in Cameroon, moved to Australia for final two years of high school (NBA Global Academy) Played 31 games (11 starts) as freshman at UNLV, averaged 3.4 ppg, 3.5 rpg, 0.7 bpg in 13.3 mpg **G/F ● 6-9 ● 225 ● Jr. ● Austin, Texas* Junior wing with length, range and quick release, provides instant offense off bench Has come off bench for at least 6+ points and 2+ F6M in all 10 games this season Leads team with 26.3 points per 40 minutes; shooting 57% on 2-point field goals (26-of-46) Last 5 Games: 12.2 ppg, 4.0 rpg, 1.8 spg in 16.8 mpg; shooting 68% on 2F6s & 54% on 3F6s 10+ points off bench in 8 of last 17 games after doing so in 7 of previous 56 career games played **G ● 6-4 ● 195 ● Sr. ● Cincinnati, Ohio* Sth-year senior, all-conference in all 3 seasons (Big South 1st team in 17 & 18, Big 12 2nd team in 20) Scored team-high 23 points, added 10 rebounds for 5th career double-double in Dec. 19 win at KSU Nation's only active player with 1500+ career press, 400+ rebs, 225+ assists, 120+ stls, 200+ 3F6s Led BU in scoring in 11 of his last 22 games, including 5 of 10 this season (BU 15-0 when he leads team) BU is 30-1 when he scores 10+ points and 36-4 since he joined team (averaging 9.5 ppg in 4 losses) F ● 7-0 ● 215 ● Fr. ● Gallipolis, Ohio *True freshman 7-footer from Ohio, played final two H
132324313235		SEA B12 CAR SEA B12 CAR * Toham SEA B12 CAR SEA B12 CAR SEA B12 CAR SEA B12 CAR	MIN 2.4 1.0 2.2 athai MIN 25.1 15.2 2 Tehtch MIN 15.4 16.6 12.2 Children MIN 6.7 3.0 6.7 3.0 6.7 This is a series of the seri	PTS 0.0 0.0 0.0 0.0 0.0 0.0 0.0 0.0 0.0 0.	REB 0.5 0.0 0.3 amww REB 7.6 6.0 4.5 5.0 2.2 PAGE 4.4 6.0 2.2 PAGE 8.5 0.0 2.2 PAGE 8.6 0.0 1.6 PAGE 8.6 0.0	AST 0.2 0.0 0.1 a Tch BLK 0.5 1.0 0.6 de one seaso 1 Y C I	FG% .000 .000 .000 .000 .000 .000 .000 .0	.000 .000 .000 .000 .000 .000 .000 .00	.000 .000 .000 .000 HAWM-wu FT% .792 .857 .721 FT% .682 .750 .673 FT% .838 .692 .864	 Third-year sophomore walk-on wing from Magnolia High School; took voluntary redshirt in 2018-19 Has appeared in 12 career games, totaling 4 rebounds, 1 assist and 1 steal in 26 minutes Scored 2,066 points during prep career, becoming Magnolia's all-time leading scorer 3-time first-team All-District 20-5A honoree and 2-time TABC All-Region selection Holds MHS record for single-game scoring with 45-point game hCHAT-chew-wuh) F ● 6-8 ● 245 ● So. ● Douala, Cameroon Third-year sophomore big man, transferred to BU after one season at UNLV; on practice squad last season At least 6 pts/4 rebs off bench in all 10 games; 10+ points in 5 games, 10+ rebounds in 2 games Made 53% of field goals on dunks this season (20-0f-38); ranks 6th in Big 12 with 7.8 rebs/gm Born in Cameroon, moved to Australia for final two years of high school (NBA 6lobal Academy) Played 31 games (11 starts) as freshman at UNLV, averaged 3.4 ppg, 3.5 rpg, 0.7 bpg in 13.3 mpg G/F ● 6-9 ● 225 ● Jr. ● Austin, Texas Junior wing with length, range and quick release, provides instant offense off bench Has come off bench for at least 6+ points and 2+ F6M in all 10 games this season Leads team with 26.3 points per 40 minutes; shooting 57% on 2-point field goals (26-of-46) Last 5 Games: 12.2 ppg, 4.0 rpg, 1.8 spg in 16.8 mpg; shooting 68% on 2F6s & 54% on 3F6s 10+ points off bench in 8 of last 17 games after doing so in 7 of previous 56 career games played G ● 6-4 ● 195 ● Sr. ● Cincinnati, Ohio 5th-year senior, all-conference in all 3 seasons (Big South 1st team in 17 & 18, Big 12 2nd team in 20) Scored team-high 23 points, added 10 rebounds for 5th career double-double in Dec. 19 win at KSU Nation's only active player with 1500+ career prs, 400+ rebs, 225+ assists, 120+ sts, 200+ sts, 200+ sts, 200+ stas, 200+ stas, 200+ stas, 200+ stas, 200+ stas, 200+ stas, 200+
132324313235		SEA B12 CAR Jon SEA B12 CAR * Toham SEA B12 CAR SEA B12 CAR * Toague Za SEA B12 CAR SEA B12 CAR	MIN 2.4 1.0 2.2 athai MIN 21.1 15.2 15.2 15.2 16.6 12.2 ACIO MIN 29.9 35.9 35.9 35.9 35.9 35.9 35.9 36.7 36.7 3.0 6.7 ACIO MIN 2.0	PTS 0.0 0.0 0.0 0.0 0.0 0.0 0.0 0.0 0.0 0.	REB 0.5 0.0 0.3 amww REB 7.6 6.0 4.5 statis included Statis in	AST 0.2 0.0 0.1 a Tcl* BLK 0.5 1.0 0.6 0.6 0.6 0.6 0.6 0.6 0.6 0.6 0.6 0	FG% .000 .000 .000 .000 .000 .000 .000 .0	.000 .000 .000 .000 .000 .000 .000 .00	.000 .000 .000 .000 HAWM-wu FT% .792 .857 .721 FT% .682 .750 .673 FT% .838 .692 .864 FT% .000 1.000	Third-year sophomore walk-on wing from Magnolia High School; took voluntary redshirt in 2018-19 Has appeared in 12 career games, totaling 4 rebounds, 1 assist and 1 steal in 26 minutes Scored 2,066 points during prep career, becoming Magnolia's all-time leading scorer 3-time first-team All-District 20-5A honoree and 2-time TABC All-Region selection Holds MHS record for single-game scoring with 45-point game h CHAT-chew-wuth) F ● 6-8 ● 245 ● So. ● Douala, Cameroon Third-year sophomore big man, transferred to BU after one season at UNLV; on practice squad last season At least 6 pts/4 rebs off bench in all 10 games; 10+ points in 5 games, 10+ rebounds in 2 games Made 53% of field goals on dunks this season (20-0f-38); ranks 6th in Big 12 with 7.8 rebs/gm Born in Cameroon, moved to Australia for final two years of high school (NBA Global Academy) Played 31 games (11 starts) as freshman at UNLV, averaged 3.4 ppg, 3.5 rpg, 0.7 bpg in 13.3 mpg G/F ● 6-9 ● 225 ● Jr. ● Austin, Texas Junior wing with length, range and quick release, provides instant offense off bench Has come off bench for at least 6+ points and 2+ FGM in all 10 games this season Leads team with 26.3 points per 40 minutes; shooting 57% on 2-point field goals (26-0f-46) Last 5 Games: 12.2 ppg, 4.0 rpg, 1.8 spg in 16.8 mpg; shooting 68% on 2FGs & 54% on 3FGs 10+ points off bench in 8 of last 17 games after doing so in 7 of previous 56 career games played G ● 6-4 ● 195 ● Sr. ● Cincinnati, Ohio 5 th-year senior, all-conference in all 3 seasons (Big South 1st team in 17 & 18, Big 12 2nd team in 20) Scored team-high 23 points, added 10 rebounds for 5th career double-double in Dec. 19 win at KSU Nation's only active player with 1500+ career pts, 400+ rebs, 225+ assists, 120+ stls, 200+ 3FGs Led BU in scoring in 11 of his last 22 games, including 5 of 10 this season (BU 15-0 when he leads team) BU is 30-1 when he scores 10+ points and 36-4 since he joined team (averaging 9.5 ppg in 4 losses) F • 7-0 • 215 • Fr. • Gallipolis, Ohio • True freshman 7-foo

Davion Mitchell (DAY-vee-ahn) MIN PTS REB AST FG%

3FG% FT% 28.8 11.6 3.2 6.4 .543 .450 .714 B12 30.7 13.7 2.3 3.0 .486 .333 1.000 CAR 24.9 3.3 .438 .340 .672 7.3 2.1

Head Coach: Scott Drew (18th season at Baylor)
Associate Head Coach: Jerome Tang (18th season at Baylor)
Assistant Coach: Alvin Brooks III (5th season at Baylor)
Assistant Coach: John Jakus (4th season at Baylor)

G • 6-2 • 205 • Jr. • Hinesville, Ga.

- 2020 Big 12 Newcomer of Year, 2nd Team All-Big 12, Naismith Defensive POY semifinalist Leads Big 12 in assists (6.4) and steals (2.5), ranks 6th in A-T ratio (2.37), 12th in 3FGs (1.8/gm)
- Posted career-high 12 assists in 24 minutes vs. UCA (12/29); had career-high 20 pts at K-State (12/19)
- 62-12 record during collegiate career, including 48-4 when playing more than half the game (20+ min.)
- Teams are 22-1 in games in which he's scored 10+ points (Auburn 2-0, Baylor 20-1)

Special Assistant & Director of Player Personnel: Jared Nuness Special Assistant to the Head Coach: Bill Peterson Director of Basketball Operations: Aditya Malhotra Director of Video Operations: Ty Beard Athletic Trainer: Dave Snyder

Strength Coach: Charlie Melton