# AYLU

Follow Baylor Basketball on Twitter, Instagram and Facebook: @BaylorMBB

**BASKETBALL GAME NOTES** 



**GAME 3** 

2/1 **BAYLOR** (2-0, 0-0 Big 12) vs. 5/10 **ILLINOIS** (3-0, 0-0 Big Ten)



Dec. 2, 2020 • 9:00 p.m. CT • Watch: ESPN and ESPN App • Listen: ESPN Central Texas & TuneIn App Indianapolis, Ind. • Bankers Life Fieldhouse (20,000) • Social Media: @BaylorMBB | #SicEm

## MEDIA INFORMATION

TV: ESPN and ESPN App

Talent: Dan Shulman (pxp), Dick Vitale (analyst), Holly Rowe (reporter)

National Radio: ESPN Radio - Sirius/XM 80

Talent: Marc Kestecher (pxp), Bob Valvano (analyst) BU Radio: Baylor-IMG College / ESPN Central Texas

Talent: Pat Nunley (pxp), David Kaye (analyst)

Satellite Radio: Sirius/XM 84 Social Media: @BaylorMBB | #SicEm

BU vs. AP Top 25 64-195 (47-100 Drew era) BU vs. AP Top 10 20-93 (14-51 Drew era)

BU vs. AP Top 5 8-46 (5-23 Drew era)

All-Time Series Baylor is 0-3 Drew Fra Baylor is 0-1 Waco **Never Met** Champaign Baylor is 0-1 Neutral Baylor is 0-2

Nov. 28, 2014 - UI 62, BU 54 Last Meeting

## 2020-21 SCHEDULE & RESULTS

DATE	BU	OPP	OPPONENT	TV TIN	/IE/SCORE
N28	2/1	_	vs. Louisiana-Lafayett	e <sup>1</sup> FloHoops	W, 112-82
N29	2/1	_	vs. Washington <sup>1</sup>	FloHoops	W, 86-52
D2	2/1	5/10	vs. Illinois <sup>2</sup>	ESPN	9 pm
D5	2/1	1/2	vs. Gonzaga <sup>3</sup>	CBS	12 pm
D8	_	_	NICHOLLS STATE	Big 12 Now/ESPN+	
D13	_	_	<ul><li>TEXAS</li></ul>	TBD	TBD
D19	_	_	<ul> <li>at Kansas State</li> </ul>	TBD	TBD
D21	_	_	UAPB	Big 12 Now/ESPN+	TBD
D29	_	_	CENTRAL ARKANSAS	Big 12 Now/ESPN+	TBD
J2	_	_	• at Iowa State	TBD	TBD
J6	_	_	<ul> <li>OKLAHOMA</li> </ul>	TBD	TBD
J9	_	_	<ul><li>at TCU</li></ul>	TBD	TBD
J12	_	_	<ul> <li>WEST VIRGINIA</li> </ul>	TBD	TBD
J16	_	_	<ul> <li>at Texas Tech</li> </ul>	TBD	TBD
J18	_	_	<ul> <li>KANSAS</li> </ul>	TBD	TBD
J23	_	_	• at Oklahoma State	TBD	TBD
J27	_	_	<ul> <li>KANSAS STATE</li> </ul>	TBD	TBD
J30	-	_	AUBURN <sup>4</sup>	TBD	TBD
F2	_	_	• at Texas	TBD	TBD
F6	_	_	• TCU	TBD	TBD
F10	_	_	<ul> <li>at Oklahoma</li> </ul>	TBD	TBD
F13	_	_	<ul> <li>TEXAS TECH</li> </ul>	TBD	TBD
F15	_	_	<ul> <li>at West Virginia</li> </ul>	TBD	TBD
F20	_	_	<ul> <li>OKLAHOMA STATE</li> </ul>	TBD	TBD
F23	_	_	<ul> <li>IOWA STATE</li> </ul>	TBD	TBD
F27	-	_	<ul><li>at Kansas</li></ul>	TBD	TBD
M10-13	3		Big 12 Championship <sup>5</sup>	TBD	TBD

- 1 Vegas Bubble at T-Mobile Arena (Las Vegas, Nev.)
- 2 Jimmy V Classic at Bankers Life Arena (Indianapolis, Ind.)
- 3 at Bankers Life Arena (Indianapolis, Ind.)
- 4 Big 12/SEC Challenge at Ferrell Center (Waco, Texas)
- 5 Big 12 Championship at T-Mobile Center (Kansas City)

Rankings: AP/Coaches at time of game: All times Central

#### **BAYLOR ATHLETICS COMMUNICATIONS DAVID KAYE** Assistant AD

254-709-5147 • David Kaye@baylor.edu

## STORY LINES

- No. 2/1 Baylor takes on No. 5/10 Illinois in the Jimmy V Classic Wednesday night in Indianapolis.
- This is the 6th top-5 matchup in Baylor program history, the first in non-conference play or at a neutral site.
- Baylor is No. 1 in the preseason coaches' poll and No. 2 in the AP Top 25 both highest preseason rankings in program history. This is the 7th time Baylor has been ranked No. 1 nationally.
- Baylor joins Duke, Gonzaga and Kansas as the only programs ranked No. 1 in 3 of the last 5 seasons.
- Baylor is facing Illinois for the 4th time and is 0-3 in the all-time series (1986, 1987, 2014).
- Baylor returned four All-Big 12 players from a 2019-20 team which went 26-4 and spent five weeks ranked No. 1 nationally. The Bears finished last season ranked No. 4 in the coaches poll (No. 5 in AP).
- 2020 Big 12 Coach of the Year Scott Drew will coach his first game of the season after missing two games due to COVID-19. Associate head coach Jerome Tang served as BU's acting head coach.
- Baylor opened with a 112-82 win over ULL on Saturday, BU's 112 points were its most since 2017.
- BU then beat Washington 86-52 on Sunday in Las Vegas, out-rebounding the Huskies 50-19.
- Baylor is on a school-record streak of 13 straight weeks top-5 ranked (previously 6 straight in 2017).
- BU's streak of 22 consecutive AP polls ranked ties the 2nd-longest in program history (25 in 2016-17).
- Baylor's defense forced 15+ turnovers in 19 of 32 games since the start of the 2019-20 season.
- BU has led by at least 5 points in 32 consecutive games and built a double-digit lead in 26 of 32 games.
- Among BU returners is Jared Butler, who is the first preseason AP All-American in program history.
- BU also welcomes back MaCio Teaque, an all-conference pick in all 3 of his collegiate seasons.
- BU returns two players who were semifinalists for the 2020 Naismith Defensive Player of the Year.

Mark Vital was 1 of 4 finalists, while Davion Mitchell joined Vital among the 10 semifinalists.

- Baylor is playing its 244th game as a ranked team under Drew BU was ranked in 2 of 2197 games over the program's 97 seasons prior to Drew. Since 2008-09, BU has been ranked in 241 of 423 games.
- BU has been top-10 nationally in offensive rebounding percentage a nation's best 7 straight years.
- Baylor is 1 of 5 Power-5 programs to win 18+ games in each of the last 12 seasons since 2008, joining Duke, Kansas, Kentucky and Michigan State.
- Baylor has won 20+ games in 11 of the last 13 years. The Bears reached the 20-win mark only 3 times in 101 seasons prior to 2008. BU is averaging 24 wins per season since 2008.
- Head coach Scott Drew is in his 18th season in Waco and is BU's all-time wins leader (344-213).
- BU has advanced to 8 consecutive postseasons, tied as the nation's 10th-longest active streak.
- BU was picked to win the Big 12 in the league's preseason coaches' poll for the first time.
- Baylor signed the highest-ranked recruiting class in program history (No. 4) earlier this month. BU inked 5-star Kendall Brown, 4-star Langston Love and 4-star Jeremy Sochon for the 2021-22 season.
- Baylor has defeated 8 top-10 teams in the last 4+ seasons, including a 6-4 mark vs. top-10 teams in Waco.
- The Bears have now been ranked in every AP Top 25 spot except No. 8 during the 17-year Drew era.
- BU is 12-2 all-time as a No. 1-ranked team, including 10-1 over the last two seasons.

TEARA INICODRAATION

I EAM INFURMATION			BAYLUR 2020-21 STATS							
<b>BAYLOR</b> (2-0, 0-0 Big 12)	#	P	NAME	YR	PPG	RPG	APG	MPG		
	12	G	Jared Butler	Jr.	18.5	3.0	4.5	27.0		
Ranking 2nd – AP, 1st – Coaches	31	G	MaCio Teague	Sr.	18.0	6.5	2.5	30.5		
Head Coach Scott Drew (Butler, 1993)	10	G	Adam Flagler	So.	14.5	3.0	4.0	26.0		
Career Record 364-224 (18th season)	45	G	Davion Mitchell	Jr.	12.0	4.0	6.5	29.0		
BU Record 344-213 (17th season)	23	F	J. Tchamwa Tchatchou	So.	9.0	8.0	0.5*	17.5		
vs. Illinois 0-1	4	G	LJ Cryer	Fr.	8.5	1.0	0.5	17.5		
ILLINOIC (O.O. O.O.D. T. )	24	F	Matthew Mayer	Jr.	7.0	3.5	1.5	12.0		
ILLINOIS (3-0, 0-0 Big Ten)	11	F	Mark Vital	Sr.	6.5	8.5	3.0	21.0		
Ranking 5th — AP, 10th — Coaches	0	F	Flo Thamba	Jr.	3.0	4.5	0.5*	17.5		
<b>Head Coach</b> Brad Underwood (Kansas St	ate, 1986) <b>35</b>	G	Mark Paterson	Sr.	2.0	0.0	0.0	2.0		
Career Record 159-76 (8th season)	32	F	Zach Loveday	Fr.	1.0	0.5	0.0	3.0		
UI Record 50-49 (4th season)	5	F	Jordan Turner	RFr.	0.0	0.0	0.0	2.0		
vs. Baylor 0-4	13	F	Jackson Moffatt	So.	0.0	1.0	0.0	2.0		
SID Derrick Burson — burson@illinois.edu	* -	bloc	ks per game							

DAVIOR COCO OA OTATO

## **PRONUNCIATIONS**

John JAKUS JAYK-us
Matthew MAYER MYE-er
DAVION Mitchell DAY-vee-ahn
Jonathan TCHAMWA TCHATCHOUA

CHAWM-wuh CHAT-chew-wuh

MACIO Teague may-SEE-oh Mark VITAL VYE-tuhl

## **PARTICIPATION**

## **CAREER STARTS**

- 96 MaCio Teague (66 at UNC Asheville)
- 77 Mark Vital
- 53 Jared Butler
- 36 Adam Flagler (36 at Presbyterian)
- 32 Davion Mitchell
- 11 Jonathan Tchamwa Tchatchoua (11 at UNLV)
- 2 Flo Thamba

## **CAREER GAMES PLAYED (NCAA)**

- 98 Mark Vital
- 97 MaCio Teague (67 at UNC Asheville)
- 66 Davion Mitchell (34 at Auburn)
- 66 Jared Butler
- 65 Matthew Mayer
- 54 Flo Thamba
- 38 Adam Flagler (36 at Presbyterian)
- 33 Jonathan Tchamwa Tchatchoua (31 at UNLV)
- 7 Jackson Moffatt
- 2 LJ Cryer, Zach Loveday, Jordan Turner
- 1 Mark Paterson

## 2020-21 SEASON HONORS

## **JARED BUTLER**

Preseason All-America Team (Associated Press)
Preseason Big 12 Player of the Year
Preseason All-Big 12 Team (unanimous)
Naismith Trophy Preseason Watch List
Bob Cousy Point Guard of the Year Award Watch List
No. 5 on CBS Sports Top 101 Players in CBB
No. 2 on The Athletic's Top 20 Guards in CBB

## **DAVION MITCHELL**

No. 67 on CBS Sports Top 101 Players in CBB No. 10 on The Athletic's Top 20 Guards in CBB

## **MACIO TEAGUE**

Preseason All-Big 12 honorable mention Naismith Trophy Preseason Watch List Jerry West Shooting Guard of the Year Award Watch List No. 24 on CBS Sports Top 101 Players in CBB No. 12 on The Athletic's Top 20 Wings in CBB

## **MARK VITAL**

Preseason All-Big 12 honorable mention
Karl Malone Power Forward of the Year Watch List
No. 71 on CBS Sports Top 101 Players in CBB

#### **QUICK HITS**

- Baylor's 23-game winning streak last season was the longest ever by a Big 12 team (previously 22 by 1996-97 KU).
- BU's 13-game conference winning streak was the longest in school history (previously 11 in 1946 SWC).
- Baylor has won 20+ games in 11 of the last 13 seasons after recording only three 20-win seasons in the previous 100 years of Baylor Basketball (1946, 1948, 1988).
- Baylor is 53-5 when leading at halftime over the last 4 seasons since 2017-18 (21-2 last season).
- Baylor has won 89% of its games when leading at the half since 2011-12 (171-21).
- BU is 116-23 since 2015-16 when leading at any point in the 2nd half of a game (26-3 last season).
- Baylor is 219-97 over 9+ seasons, averaging 24 wins per season since 2011-12.
- Baylor's 219 wins since 2011-12 are second-most in the Big 12 behind only Kansas (264).
- Baylor is 310-144 since 2007-08, the first year Drew's staff had a full allotment of scholarships.
- BU returns 8 players with at least 30 games of DI experience, including a pair of sophomore transfers who will
  join the rotation after sitting out last season Adam Flagler and Jonathan Tchamwa Tchatchoua.
- Eight of Baylor's players either have used or are currently using a redshirt year. Four after transferring to BU Flagler, Mitchell, Tchamwa Tchatchoua and Teague, and four as freshmen Moffatt, Turner, Vital and Dainja.
- Nine of Baylor's 10 starting point guards under Drew have earned All-Big recognition (15 of last 16 seasons).
- Baylor is 1 of 14 teams nationally to appear in every postseason since 2012 (6 NCAAs, 2 NITs).
- Baylor has the nation's 10th-longest active streak with at least one 3-point FG made in 935 straight games the
  last time Baylor failed to make a 3-pointer was more than 30 years ago, on Feb. 21, 1990 vs. Texas Tech (0-8).
- BU is 6-1 all-time in Big 12/SEC Challenges, the best record of any team in either league. Combined with a 3-1
  mark in the Big 12/Pac-10 Series and 1-0 in the Big 12/Big East Battle, Baylor is 10-2 in conference challenges.
- Baylor has won 6 tournament titles under **Drew** (2007 Paradise Jam, 2011 Las Vegas Classic, 2013 NIT, 2016 Battle 4 Atlantis, 2017 Hall of Fame Classic and 2019 Myrtle Beach Invitational).

## ONE OF THE GREATEST REBUILDS IN NCAA HISTORY

- Scott Drew became Baylor head coach in 2003, starting of one of the greatest rebuilds in NCAA history.
- Drew was named 2020 NBC Sports National Coach of the Year and 2017 Basketball Times National COY.
- Drew is now in his 18th season at Baylor and is the school's all-time wins leader (344).
- Drew is coaching his 558th game at Baylor (344-213). His .618 winning percentage is best in BU history among coaches with 40+ games, and he's the program's all-time wins leader.
- Baylor has a .683 winning percentage (310-144) since Drew's first year with no scholarship restrictions in 2007-08 and a .693 winning percentage (219-97) over the last 9+ seasons since 2011-12.
- Drew (50) is the youngest of 12 coaches nationally to take his current program to four Sweet 16s since 2010.
- Baylor is playing its 244th game as a ranked team in Drew's 18 seasons. BU was ranked in 2 of 2,197 games over the program's first 97 seasons prior to Drew. Since 2008-09, BU has been ranked in 241 of 423 games.
- In Drew's first 17 seasons at Baylor, 44 players have gone on to professional careers.

## **UP NEXT**

- BU remains in Indianapolis for a showdown with No. 1/2 Gonzaga at noon CT Saturday on CBS.
- The Bears then return to Waco to host consecutive home games vs. Nicholls State (Dec. 8) and Texas (Dec. 13).
- Baylor's first true road game of the season follows on Dec. 19 at Kansas State.

20	2020-21 BAYLOR BASKETBALL ROSTER						
NO.	NAME	HT.	WT.	CL.	WING.	HOMETOWN/HIGH SCHOOL (PREVIOUS COLLEGE)	
0	Flo Thamba, F	6-10	245	Jr.	7-5	Kinshasa, Democratic Republic of Congo/Mountain Mission	
4	LJ Cryer, G	6-1	185	Fr.	6-3	Katy, Texas/Morton Ranch HS	
5	Jordan Turner, G/F	6-8	195	Fr.%	7-0	Houston, Texas/Sunrise Christian	
10	Adam Flagler, G	6-3	180	So. <sup>%</sup>	6-3	Duluth, Ga./Duluth HS (Presbyterian)	
11	Mark Vital, G/F	6-5	250	Sr.^	6-9	Lake Charles, La./Advanced Prep International	
12	Jared Butler, G	6-3	195	Jr.	6-3	Reserve, La./Riverside Academy	
13	Jackson Moffatt, G/F	6-7	200	So.	6-7	Magnolia, Texas/Magnolia HS	
23	Jonathan Tchamwa Tchatchoua, F	6-8	245	So. <sup>%</sup>	7-3	Douala, Cameroon/NBA Global Academy · Australia (UNLV)	
24	Matthew Mayer, G/F	6-9	225	Jr.	6-8	Austin, Texas/Westlake HS	
31	MaCio Teague, G	6-4	195	Sr.#	6-11	Cincinnati, Ohio/Walnut Hills HS (UNC Asheville)	
32	Zach Loveday, F	7-0	215	Fr.	7-0	Gallipolis, Ohio/Huntington Prep	
35	Mark Paterson, G	6-1	180	Sr.	6-0	Dallas, Texas/Trinity Christian Addison (St. Edward's)	
42	Dain Dainja, F	6-9	270	Fr.	7-7	Brooklyn Park, Minn./Park Center HS	
45	Davion Mitchell, G	6-2	205	Jr.#	6-3	Hinesville, Ga./Liberty County HS (Auburn)	
^ · s	at out 2016-17 as redshirt * - sat	out 201	7-18 as	redshirt	# - sat	out 2018-19 as redshirt % - sat out 2019-20 season as redshirt	

## **COACHING & SUPPORT STAFF**

Head Coach: Scott Drew (Butler, 1993), 17th season at Baylor (18th season as Division I head coach)

Associate Head Coach: Jerome Tang (Charter Oak State, 2007), 17th season at Baylor

Assistant Coach: Alvin Brooks III (Idaho State, 2002), 4th season at Baylor

Assistant Coach: John Jakus (Trinity International, 1999), 3rd season at Baylor

Special Assistant & Director of Player Development: Jared Nuness (Valparaiso, 2001), 10th season at Baylor

Special Assistant to the Head Coach: Bill Peterson (Eckerd, 1979), 3rd season at Baylor Director of Basketball Operations: Aditya Malhotra (Baylor, 2006), 7th season at Baylor

Director of Video Operations: Ty Beard (Baylor, 2009), 3rd season at Baylor

## ONE OF FOUR PROGRAMS RANKED NO. 1 THREE TIMES SINCE 2017

- Baylor joins Duke, Gonzaga and Kansas as the only programs ranked No. 1 in three seasons since 2017.
- Baylor is ranked No. 1 in one of the national polls for the seventh time in program history. BU was No. 1 for the first time on Jan. 9, 2017, spent five weeks ranked No. 1 in 2020 and was named preseason No. 1 this year.
- The Bears have been ranked in 24 of 25 AP Top 25 spots during the Drew era (all since 2008). The only spot Baylor hasn't been ranked in the AP poll is No. 8.

## SIXTH AND SEVENTH TOP-5 MATCHUPS IN PROGRAM HISTORY

- No. 2 Baylor will play consecutive top-5 matchups this week, taking on No. 5 Illinois and No. 1 Gonzaga.
- This will mark the 6th and 7th games in BU history matching two top-5 teams, the first in non-conference play.
- After this week, Baylor will have played 4 top-5 matchups in the 2020 calendar year, more than the 3 top-5 matchups in Baylor's Basketball's previous 114 years of competition (2012, 2017, 2017).
- Baylor's first win in a top-5 matchup came at No. 3 Kansas on Jan. 11, 2020, when No. 4 BU won 67-55.

#### **FOUR ALL-BIG 12 PLAYERS RETURN**

- All five Baylor starters were named to 2020 All-Big 12 teams, making BU the first team in the league's 24-year history with five players on All-Big 12 teams, and four of those players are back for the 2020-21 season.
- Jared Butler became Baylor's first underclassman named first-team All-Conference since Terry Teagle in 1980, and he was named a consensus third-team All-American. He's the Bears' first AP Preseason All-American.
- MaCio Teague has been all-conference in all three of his previous seasons. He was a first-team All-Big South
  honoree while at UNC Asheville in 2017 and 2018 and earned second-team All-Big 12 honors in 2020.
- Mark Vital and Davion Mitchell were both third-team All-Big 12 and Big 12 All-Defensive Team choices.

## THIRTEEN STRAIGHT WEEKS AP TOP-5 RANKED

- BU is No. 2 in this week's AP Top 25, extending its school-record streak to 13 straight weeks top-5 ranked.
- Baylor's 5-week streak at No. 1 last season was the longest since Kentucky in 2015.
- Baylor's streak of 22 consecutive weeks ranked in the AP Top 25 ties the 2nd-longest streak in program history 25 consecutive polls in 2016-17, 22 in 2011-12 and 22 in 2019-20.

## **SERIES HISTORY VS. ILLINOIS**

- Baylor and Illinois will meet for the fourth time, and the Bears are seeking their first win in the series.
- BU last faced Illinois in the 2014 Las Vegas Invitational championship game, a 62-54 Illini win. Prior to that, the teams met in Champaign in 1986 (92-68 Illini win) and in the 1987 Maui Invitational (73-50 Illini win).
- Baylor is 4-0 against Brad Underwood-coached teams 2-0 vs. Oklahoma State, 2-0 vs. SFA.

## **DREW'S CREW VS. BIG TEN**

- Baylor is facing a Big Ten opponent for the first time since defeating Wisconsin in the 2017 Hall of Fame Classic.
- The Bears are 6-6 against current Big Ten teams during the Drew era, including 5-3 over the last 10 seasons.
   Comparatively, Baylor is 11-1 against the Big East and 13-5 vs. the Pac-12 during his Drew's tenure.
- Drew's Bears have notched wins over Michigan State (2016-17), Wisconsin (2017-18), Nebraska (2013-14), Iowa (2012-13), Northwestern (2011-12) and Purdue (2004-05) and have losses against Illinois (2014-15), Wisconsin (2013-14), Northwestern (2012-13), Penn State (2008-09) and Purdue (2007-08 & 2003-04).

## A WIN WOULD ...

- Be Drew's 345th win at Baylor and improve Baylor's record to 311-144 since 2007-08.
- Give Baylor a win over an AP Top 10 team for the 15th time in the Drew era, improving to 9-9 since 2016-17.
- Improve Baylor to 13-2 all-time when playing as a No. 1-ranked team and 32-10 all-time as an AP Top 5 team.
- Be Baylor's first win over Illinois (1-3) and give the Bears a 6-3 record vs. Big Ten teams in the last 10 seasons.

## WINNING AWAY FROM HOME VS. NON-BIG 12 TEAMS

- Baylor is 62-32 against non-conference teams in neutral/road games in the Scott Drew era, including a 39-17 record in away games against non-Big 12 teams since 2011-12.
- Baylor is 59-26 in road/neutral non-conference games since the 2007-08 season (2-0 in 2020-21; 3-1 in 2019-20; 3-3 in 2018-19; 2-2 in 2017-18; 6-1 in 2016-17; 1-3 in 2015-16; 3-2 in 2014-15; 6-2 in 2013-14; 5-2 in 2012-13; 8-1 in 2011-12; 1-3 in 2010-11; 8-2 in 2009-10; 6-2 in 2008-09; 5-2 in 2007-08).

## TWO 30-POINT WINS IN VEGAS TO OPEN SEASON

- Baylor's season started three days later than expected, but the Bears came out strong scoring 112 points in a 30-point win over Louisiana-Lafayette and then taking down Washington 86-52 the following day.
- Baylor is averaging 14 made 3-pointers per game and 23 assists per game, while out-rebounding opponents 46-24.
- The Bears drained 15 treys and had 25 assists on their way to 112 points in the opener vs. Louisiana-Lafayette.
- BU out-rebounded Washington 50-19, with Mark Vital (15) recording as many rebounds as all Washington players combined (15 + 4 team rebounds). It was the second time Vital accomplished that feat (2018-19 at Arizona).



SCOTT DREW HEAD COACH 17TH SEASON AT BAYLOR

## THE DREW FILE

## **PERSONAL**

Birthdate: Oct. 23, 1970 Birthplace: Kansas City, Mo.

Family: Wife, Kelly; daughter Mackenzie, sons Peyton and Brody

## **EDUCATION**

College: Butler, 1993; Valparaiso, 1994 (Master's)

## **COACHING EXPERIENCE**

1993-01 Valparaiso (assistant coach)
2001-02 Valparaiso (associate head coach)
2002-03 Valparaiso (head coach)
2003-pres. Baylor (head coach)

## THE DREW WORKSHEET

YEAR	SCHOOL	OVERALL	CONF.
2002-03	Valparaiso	20-11	12-2
2003-04	Baylor	8-21	3-13
2004-05	Baylor	9-19	1-15
2005-06‡	Baylor	4-13	4-12
2006-07	Baylor	15-16	4-12
2007-08	Baylor <sup>1</sup>	21-11	9-7
2008-09	Baylor <sup>2</sup>	24-15	5-11
2009-10	Baylor <sup>1</sup>	28-8	11-5
2010-11	Baylor	18-13	7-9
2011-12	Baylor <sup>1</sup>	30-8	12-6
2012-13*	Baylor <sup>2</sup>	23-14	9-9
2013-14	Baylor <sup>1</sup>	26-12	9-9
2014-15	Baylor <sup>1</sup>	24-10	11-7
2015-16	Baylor <sup>1</sup>	22-12	10-8
2016-17	Baylor <sup>1</sup>	27-8	12-6
2017-18	Baylor <sup>2</sup>	19-15	8-10
2018-19	Baylor <sup>1</sup>	20-14	10-8
2019-20	Baylor <sup>3</sup>	26-4	15-3
2020-21	Baylor	2-0	0-0
TOTAL	19th season	364-224	150-152
BAYLOR	18th season	344-213	138-150
	, ,		

- ‡ Baylor played no non-conference schedule due to NCAA sanctions.
- \* Two of Baylor's wins were credited to interim head coach Jerome Tang.
- <sup>1</sup> NCAA Tournament Appearances | <sup>2</sup> NIT Appearances | <sup>3</sup> COVID-19 pandemic

#### DREW VS. 2020-21 OPPONENTS

DIILW VO. 2020-21 OI I ONLINI	,
OPPONENT	CAREER
Arkansas-Pine Bluff	1-0
Central Arkansas	2-0
Gonzaga	0-4
Illinois	0-1
Iowa State	16-13
Louisiana-Lafayette	2-0
Kansas	5-25
Kansas State	13-16
Nicholls State	1-0
Oklahoma	14-22
Oklahoma State	19-16
Texas	17-21
TCU	13-4
Texas Tech	
Washington	1-1
West Virginia	11-8
CAREER W-L TOTAL	

#### GAME 3 - vs. ILLINOIS

MISCELLANEOUS STATISTICS
Current Streak
Current Home Streak
Current Road/Neutral Streak
Last Win Nov. 29 vs. Washington (86-52)
Last Home WinMarch 2 vs. Texas Tech (71-68)
Last Away WinNov. 29 vs. Washington (86-52)
Last LossMarch 7 at West Virginia (64-76)
Last Home Loss Feb. 22 vs. #3 Kansas (61-64)
Last Away LossMarch 7 at West Virginia (64-76)

## 2020-21 RECORD BY STARTING LINEUP

Mitchell (g), Butler (g), Teague (g), Vital (f), Thamba (f)......2-0

DECORD WHEN			
RECORD WHEN	202	0.01	DDEW
	ALL	0-21 B12	DREW ERA
Leading or tied at halftime	2.0	0.0	279-48
Trailing at halftime	0.0	0-0	67-165
Shoot 50 percent or higher	2-0	0-0	157-12
Shoot lower than 50 percent	0.0	0-0	189-201
Shoot higher pct than opponent	2-0	0-0	297-29
Shoot lower percentage than opp	0-0	0-0	49-184
Opp. shoot lower than 50 percent	1-0	0-0	325-115
Opp. shoot 50 percent or higher	1-0	0-0	21-98
Score fewer than 60 points	0-0	0-0	16-50
Score 60-plus points	2-0	0-0	329-163
Score 70-plus points	2-0	0-0	284-69
Score 80-plus points	2-0	0-0	141-12
Score 90-plus points	1-0	0-0	60-3
Score 100-plus points	1-0	0-0	22-0
Opp. score fewer than 50 points	0-0	0-0	36-1
Opp. score fewer than 60 points	1-0	0-0	130-9
Opp. score fewer than 70 points	1-0	0-0	247-55
Opp. score fewer than 80 points	1-0	0-0	326-144
Opp. score 80-plus points	1-0	0-0	20-69
Opp. score 90-plus points	0-0	0-0	3-19
More rebounds than opponent	2-0	0-0	261-80
Equal/fewer rebounds than opp.	0-0	0-0	85-133
40 + rebounds Fewer than 40 rehounds	2-0 0-0	0-0 0-0	135-32 211-181
Total than 10 1000anab	0 0		
Fewer turnovers than opp.	1-0	0-0	178-70
Equal/more turnovers than opp.	1-0	0-0	168-143
Games decided by 5 or fewer pts	0-0	0-0	72-63
OT games	0-0	0-0	19-5
Games as AP ranked team	2-0	0-0	176-67
Games vs. AP ranked opponents	0-0	0-0	47-100
Games following a loss	1-0	0-0	111-96
Games following a win	1-0	0-0	234-117
More points in paint than opp.	2-0	0-0	245-86
Equal/fewer pts in paint than opp.	0-0	0-0	101-127
More points off TO than opp.	2-0	0-0	212-73
Equal/fewer pts off TO than opp.	0-0	0-0	134-140
More bench points than opp.	2-0	0-0	203-108
Equal/fewer bench points than opp.	0-0	0-0	143-105
More 2nd-chance points than opp.	2-0	0-0	202-110
Equal/fewer 2nd-ch. pts than opp.	0-0	0-0	144-103
Playing in November	2-0	0-0	79-15
Playing in December	0-0	0-0	78-19
Playing in January	0-0	0-0	76-63
Playing in February	0-0	0-0	67-70
Playing in March	0-0	0-0	44-45
Playing in April	0-0	0-0	2-1

## **BUTLER BACK AFTER ALL-AMERICA SOPHOMORE SEASON**

- Jared Butler was named to the Sporting News All-America Third Team and All-Big 12 First Team, becoming Baylor's first underclassman to earn All-America or All-Conference first team honors since Terry Teagle in 1980.
- Butler led Baylor in scoring in 17 of 30 games last season after doing so in 6 of 34 games as a freshman.
- Butler had 8 games with 20+ points last season, including his 2nd career 30-point game 30 vs. UCA, 22 vs. Villanova, 20 vs. UMES, 22 at Kansas, 20 at K-State, 21 vs. WVU, 22 at Oklahoma and 21 at WVU.
- Butler ranked top-10 in the Big 12 in scoring (3rd, 16,0), 3-pointers (2nd, 2.6/gm), 3-point percentage (6th, .381), field goal percentage (7th, .421), steals (7th, 1.6) and assists (10th, 3.1).

#### **VITAL TO BEARS' SUCCESS**

- Mark Vital is back after being named one of 4 Naismith Defensive Player of the Year Award finalists in 2020.
- He was named to the All-Big 12 Third Team and was a unanimous All-Defensive Team selection.
- In Baylor's Nov. 29, 2020 game vs. Washington, Vital's 15 rebounds matched all Washington players combined (15).
- Vital did not attempt a field goal in the Feb. 1, 2020 win over TCU, but he had a + 13 plus-minus in 22 minutes.
- Vital filled the stat sheet in the Jan. 29 win at lowa State, posting 8 points, 9 rebounds and 7 assists in 31 minutes.

## TEAGUE LOOKING FOR FOURTH ALL-CONFERENCE SEASON

- MaCio Teague has earned all-conference honors in all 3 collegiate seasons All-Big South First Team in 2017 and 2018 at UNC Asheville and All-Big 12 Second Team in 2020 at Baylor.
- Teague played in 90 consecutive games and made 86 consecutive starts before sitting out two games with a broken wrist. He has started all but 3 games (Nov. 20, 2016, Feb. 18, 2020, Feb. 22, 2020) in his career.
- Teague led Baylor in scoring in 6 straight games (15+ points in each) before injuring his wrist at Texas on Feb. 10.
- Last season, Teague ranked 10th in the Big 12 in scoring (13.9), 3rd in free throw percentage (.848), 7th in 3-pointers (2.1/gm), 8th in 3-point percentage (.355) and 8th in minutes (32.7).
- Baylor is 23-1 when Teague scores 10+ points. He has averaged 9.5 ppg in BU's four losses (8, 8, 13, 9).

## MITCHELL RETURNS AS STARTING POINT GUARD

- Davion Mitchell was named Big 12 Newcomer of the Year, selected to the All-Big 12 Third Team and Big 12 All-Defensive Team and was a unanimous choice on the Big 12 All-Newcomer Team.
- Mitchell started all 30 games last season after coming off the bench in all 34 games during his freshman season at Auburn (2017-18). He needed only 14 games to pass his freshman season scoring total (126).
- Mitchell has made a 3-pointer in 23 of the last 28 games and is shooting 35% on 3FGs in that stretch (35-of-99). Prior to that stretch, he shot .264 (19-of-72) from downtown over his first 38 collegiate games.
- Last season, he ranked 8th in the Big 12 in steals (1.5), 4th in A:T ratio (1.70) and 7th in assists (3.8).
- Mitchell joined Mark Vital to make BU the only school with two Naismith Defensive Player of the Year semifinalists.
- When Mitchell has played 20+ minutes, his collegiate teams are 39-4 (12-0 at Auburn, 27-4 at Baylor).
- When Mitchell scores 10+ points, his collegiate teams are 17-1 (2-0 at Auburn, 15-1 at Baylor).

## SECOND-MOST WINS AMONG BIG 12 TEAMS SINCE 2011-12

- Baylor's 219-97 record since 2011-12 trails only Kansas (265-64) among Big 12 teams (thru 11/29/20).
- lowa State (196-113) is 3rd, West Virginia (193-120) is 4th, Kansas State (182-124) is 5th, Oklahoma (180-117) is 6th, Texas (171-135) is 7th, Oklahoma St. (164-135) is 8th, Texas Tech (161-138) is 9th and TCU (155-150) is 10th.
- Baylor has averaged 24.1 wins per season over the last nine seasons since 2011-12.

#### **BREAKTHROUGH IN BIG 12**

- BU is 114-80 in Big 12 play in 11 seasons since 2010 after going 59-149 in the league's first 13 seasons.
- BU is 128-97 in Big 12 play in 13 seasons since 2008 after going 45-131 in the league's first 11 seasons.
- Baylor is 41-40 in Big 12 road games since 2012, second-best in the league behind only Kansas (54-27).
- BU has won 8+ Big 12 games in 9 straight seasons after winning 8+ just 3 times in the league's first 15 years.
- BU has recorded double-digit Big 12 wins in 5 of the last 6 years and 7 of the last 11 seasons.

#### **BIG 12'S SECOND-BEST ROAD MARK SINCE 2012**

- Baylor is 41-40 in Big 12 road games since 2012, 2nd-best in the league behind only Kansas (54-27).
- BU is 32-31 in Big 12 road games since 2014, which is also second-best in the league behind only Kansas (41-22).

LAST 9 YEARS (2012-PRES.) LAST 7 YEARS (2014-PRES.) Kansas - 54-27 Kansas - 41-22 Baylor - 41-40 Baylor - 32-31 Kansas State - 30-51 West Virginia - 24-39 West Virginia - 27-45 Oklahoma - 20-43 Iowa State – 26-55 Iowa State - 19-44 Texas - 24-57 Kansas State - 19-44 Oklahoma - 24-57 Texas - 19-44 Texas Tech - 16-47 Oklahoma State — 22-59 Texas Tech — 17-64 Oklahoma State - 16-47 TCU - 9-63TCU - 9-54

## **NON-CONFERENCE HIGHLIGHTS**

- The Bears recorded double-digit non-conference wins for the 6th time in the last 7 years last season.
- Baylor is 13-5 vs. the Pac-12 during the Drew era, 11-1 against the Big East during the Drew era and 16-10
  against the SEC during the Drew era, including 11-5 since 2012-13 and 6-1 in the Big 12/SEC Challenge.
- Baylor is 48-11 in games against non-Big 12 teams over the last 5 seasons, including home wins against No. 4 Oregon, No. 7 Xavier, No. 12 Arizona, No. 18 Butler, Oregon and Alabama, neutral site wins vs. No. 10 Louisville, vs. No. 17 Villanova, vs. No. 24 Michigan State, vs. VCU, vs. USC, vs. Wisconsin, vs. Creighton, vs. Syracuse and vs. Washington and road wins at Arizona, at Ole Miss and at Florida.

#### **NOVEMBER AND DECEMBER SUCCESS**

- Baylor has posted a combined 157-34 record in November and December games during the Drew era, including a 75-12 mark in November and December games since 2013.
- The Bears are 79-15 in November games and 78-19 in December contests.
- BU is 39-7 in November games since 2013, with the only losses to No. 8 Syracuse (2013), vs. Illinois (2014) in Las Vegas, at No. 25 Oregon (2015), at No. 21 Xavier (2017), vs. Texas Southern (2018), vs. Ole Miss (2018) in Florida and vs. Washington (2019) in Alaska.
- BU is 36-5 in December games since 2013, with the only losses at No. 24 Texas A&M (2015), vs. No. 8 Wichita State (2017), at No. 22 Texas Tech (2017), at Wichita State (2018) and vs. SFA (2018).

## TWENTY-NINE WINS VS. RANKED TEAMS IN LAST FIVE SEASONS

- Baylor has gone 29-33 against ranked teams since the start of the 2014-15 season (6-1 last season).
- BU is 47-73 against AP-ranked teams since 2007-08 after going 17-122 in the program's first 101 seasons.
- Baylor has won multiple games vs. AP Top 25 teams in each of the last 13 seasons. The Bears have defeated at least five ranked teams in five of the last seven seasons dating back to 2013-14.

## **EIGHT CONSECUTIVE POSTSEASON BERTHS**

- Baylor is on a school-record streak of eight consecutive postseason berths, surpassing the total number of postseason berths in the program's 97 seasons prior to the Scott Drew era.
- Baylor is 1 of 14 teams to appear in every postseason since 2012, joining Cincinnati, Duke, Gonzaga, Iona, Kansas, Kentucky, Michigan State, New Mexico State, North Carolina, Oregon, Saint Mary's, Virginia and Wichita State.
- BU earned NCAA Tournament bids in 2012, 2014, 2015, 2016, 2017 and 2019 and NIT bids in 2013 and 2018.
- Baylor has made postseason appearances in 11 of 12 seasons since 2008. Prior to that, Baylor's only postseason berths were in 1946 (NCAA), 1948 (NCAA), 1950 (NCAA), 1987 (NIT), 1988 (NCAA), 1990 (NIT) and 2001 (NIT).
- Baylor is 21-10 in postseason national tournaments during the Drew era after going 3-9 prior to Drew's arrival.

## **PROGRAM HIGHLIGHTS**

- Drew is in his 18th season at Baylor and is the school's all-time wins leader (344).
- Baylor has had a nation-leading four players selected in the NBA Draft since 2010 who weren't ranked in the ESPN100 out of high school — Quincy Acy, Ekpe Udoh, Pierre Jackson and Taurean Prince.
- Drew has graduated 51 players during his Baylor tenure, averaging 3 graduates per season.
- The Bears have advanced to postseason play in a school-record eight straight seasons (6 NCAA, 2 NIT).
- Baylor is 23-4 in regular-season tournaments since 2013-14, including 4 regular-season tournament titles.
- Drew has won 20+ games in 11 of the last 13 years the Bears had 3 seasons of 20+ wins prior to his arrival.

#### PROTECTING HALFTIME LEADS

- Baylor is 56-5 in its last 61 games when leading at the half, including 21-2 last year, 15-3 in 2019 and 15-0 in 2018.
- Baylor has won 89% of its games (171-21) when leading at the half since 2011-12 (21-2 in 2019-20, 15-3 in 2018-19, 15-0 in 2017-18, 18-3 in 2016-17, 18-2 in 2015-16, 21-7 in 2014-15, 18-2 in 2013-14, 17-1 in 2012-13 and 26-1 in 2011-12).
- BU has won 39% of games in which its been tied or trailing at the half since 2011-12, going 48-76 in those.

## POINT GUARDS THRIVE IN DREW'S SYSTEM

- Nine of Baylor's 10 starting point guards during the **Scott Drew** era have earned All-Big 12 recognition.
- Baylor's starting point guard has earned All-Big 12 recognition in 15 of 16 seasons since 2004-05.
- Davion Mitchell (2020), Makai Mason (2019), Manu Lecomte (2017, 2018), Lester Medford (2016), Kenny Chery (2014, 2015), Pierre Jackson (2012, 2013), Tweety Carter (2010), Curtis Jerrells (2007, 2008, 2009) and Aaron Bruce (2005, 2006, 2007) have earned All-Big 12 recognition.

## FIVE MARCH MADNESS APPEARANCES IN LAST SIX TOURNAMENTS

- Baylor has appeared in five of the last six NCAA Tournaments dating back to 2014.
- BU is 1 of 22 teams (1 of 15 in Power-5) to appear in five NCAA Tournaments since 2014, joining Arizona,
   Cincinnati, Duke, Gonzaga, Iowa State, Kansas, Kentucky, Michigan, Michigan State, New Mexico State, North
   Carolina, Oklahoma, Oregon, Providence, Purdue, VCU, Villanova, Virginia, Wichita State, Wisconsin and Xavier.

		GANIE 5 VS. ILLINOIS
DOUBLE-FIG		
POINTS	20-21	CAREER
Jared Butler	2	45
Adam Flagler	2	34 (32 at Presbyterian)
MaCio Teague	2	78 (54 at UNC Asheville)
LJ Cryer	1	1
Davion Mitchell	1	18 <i>(2 at Auburn)</i>
J. Tchamwa Tchatcho	ua 1	2 (1 at UNLV)
Mark Vital	_	24
Matthew Mayer	_	10
Flo Thamba	-	1
REBOUNDS	20-21	CAREER
Mark Vital	1	13
MaCio Teague	-	4 (3 at UNC Asheville)
DOUBLE-DOUBLES	20-21	CAREER
MaCio Teague	_	4 (3 at UNC Asheville)
Davion Mitchell	_	1
Mark Vital	-	2
20+ POINTS	20-21	CAREER
Jared Butler	1	11
MaCio Teague	1	24 (20 at UNC Asheville)
Devonte Bandoo	-	2
30+ POINTS	20-21	CAREER
Jared Butler	_	2
MaCio Teague	-	2 (2 at UNC Asheville)

## **ACTIVE STREAKS**

## CONSECUTIVE STARTS

- 52 Jared Butler
- 32 Davion Mitchell
  7 MaCin Teague
- 7 MaCio Teague3 Mark Vital
- 2 Flo Thamba

## **CONSECUTIVE GAMES PLAYED**

- 66 Jared Butler
- 66 Davion Mitchell (34 at Auburn)
- 38 Adam Flagler (36 at Presbyterian)
- 36 Matthew Mayer
- 33 Jonathan Tchamwa Tchatchoua (31 at UNLV)
- 7 MaCio Teague
- 4 Flo Thamba
- 3 Mark Vital
- 2 LJ Cryer, Jordan Turner, Zach Loveday

## **CONSECUTIVE GAMES WITH 3-POINTER**

- 38 Adam Flagler (36 at Presbyterian)
- 13 Jared Butler
- 4 Davion Mitchell
- 2 MaCio Teague
- 1 Matthew Mayer

## **CONSECUTIVE GAMES WITH 10+ POINTS**

- Jared Butler
- 6 Adam Flagler (4 at Presbyterian)
- 2 MaCio Teague
- Jonathan Tchamwa Tchatchoua

## BAYLOR IN THE RANKINGS

WEEK	W/L	AP	COACHES
Preseason	0-0	2nd (1540; 24)	1st (764; 12)
Nov 30	2-0	2nd (1513: 6)	N/A

# LARGEST LEADS & DEFICITS WIL HALFTIME LARGEST LAF

	W/L SCORE		FTIME RGIN	LARGEST LEAD	LARGEST DEFICIT
vs. Louisiana	W, 112-82	+13	(53-40)	+33	-4
vs. Washington	W, 86-52	+14	(38-24)	+37	_

GAME TRENDS							
	W/L	TIME	TIME	TIME			
	Score	Leading	Trailing	TIED			
vs. Louisiana	W, 112-82	37:27	1:32	1:01			
vs. Washington	W, 86-52	38:15	—	1:45			
TOTAL		75:42	1:32	2:46			

## SPECIALTY STATISTICS

[PP - Paint; POT -	Turnovers; 2nd	<ul> <li>Second chance; BP</li> </ul>	- Bench)
	[BAYLOR-OPI	PONENT]	

(D	A I LUII C	/I I OILLIE	• 1		
OPPONENT	PP	POT	2ND	BP	
vs. Louisiana-Lafayette	52-40	30-15	19-7	45-4	_
vs. Washington	34-26	11-9	24-7	37-26	
BAYLOR TOTAL	86	41	43	82	
Baylor Average	43.0	20.5	21.5	41.0	
OPP TOTAL	66	24	14	30	
Opp Average	33.0	12.0	7.0	15.0	

## **GAME-BY-GAME STARTERS**

	1	2	3	4	5
vs. Louisiana	Mitchell	Butler	Teague	Vital	Thamba
vs. Washington	Mitchell	Butler	Teague	Vital	Thamba

## 43 PRO PLAYERS IN DREW ERA

- In Scott Drew's 16 years at Baylor, 43 of his players have gone on to professional careers.
- Five of Drew's players were in the NBA recently, and they all graduated from Baylor Quincy Acy (Suns), Johnathan Motley (Suns), Royce O'Neale (Jazz), Taurean Prince (Nets) and Ekpe Udoh (Jazz).

#### PLAYER DEVELOPMENT — FROM UNRANKED TO NBA DRAFT PICKS

- Baylor has had a nation-leading four players selected in the NBA Draft since 2010 who weren't ranked in the ESPN100 out of high school.
- The only other schools with three such players were Colorado, Marquette, Missouri, New Mexico and Connecticut.
- Baylor developed **Quincy Acy, Ekpe Udoh, Pierre Jackson** and **Taurean Prince** into NBA Draft picks after joining the program as unranked recruits.

## HISTORY OF DEVELOPMENT WITH REDSHIRTS

- Baylor has a track record of success when redshirting players. Ekpe Udoh, Johnathan Motley, Cory Jefferson,
   Brady Heslip, Jo Lual-Acuil Jr. and Manu Lecomte have all gone on to professional careers after redshirting.
- Mark Vital, Freddie Gillespie, MaCio Teague and Davion Mitchell have earned All-Big 12 honors after redshirting.
- Adam Flagler and Jonathan Tchamwa Tchatchoua redshirted last season while sitting out to satisfy NCAA transfer rules, while freshman Jordan Turner elected to redshirt last year. Dain Dainja is redshirting in 2020-21.

## OFFENSIVE REBOUNDING BECOMING A BAYLOR STAPLE

- Baylor has ranked top-10 nationally in offensive rebounding percentage in every season since 2013-14, including five times ranked in the nation's top-4. The Bears only cracked the top-20 once in Drew's first 10 years.
- Baylor's 7-year streak is the nation's best, and West Virginia (6 years) is the only other team with a 3+ year streak.
- The Bears ranked 8th nationally in offensive rebounding percentage (35.7) in 2019-20.
- Baylor finished ranked No. 2 nationally in 2018-19, No. 9 in 2017-18, No. 3 in 2016-17, No. 4 in 2015-16, No. 1 in 2014-15 and No. 3 in 2013-14. Prior to that top-10 streak, BU's best rank was No. 16 in 2011-12.

## **BAYLOR BASKETBALL ON THE RADIO**

- Baylor basketball is aired live via the Baylor Sports Network from Learfield IMG College on ESPN Central Texas
  and flagship station 1660AM ESPN Radio (KRZI) in Waco and worldwide on Sirius/XM Radio.
- Games are broadcast by the "Voice of the Bears" John Morris, who was named NSMA 2019 Texas co-Sportscaster of the Year on Jan. 13, 2020, and former Baylor basketball standout Pat Nunley.
- Morris is in his 37th year doing BU broadcasts (26th full-time), and Nunley is in his 40th season as analyst.
- All of Baylor's games can be heard live on the Internet at www.BaylorBears.com and via the TuneIn App.

## **SCOTT DREW COACHING TREE**

- Three current Division I head coaches took their first DI head coaching jobs after stints on Scott Drew's BU staff.
- Matthew Driscoll is in his 12th season as head coach at North Florida after six seasons as a Baylor assistant.
- Grant McCasland is in his fourth season as head coach at North Texas. He spent five years as a Baylor assistant before taking over as Arkansas State head coach for one season in 2016-17.
- Paul Mills is in his fourth season as head coach at Oral Roberts. He was a member of Drew's original Baylor staff in 2003-04 and spent 14 years with Drew, the final eight as an assistant coach.

## **GRADUATING 91 PERCENT OF SENIORS**

- Since Scott Drew took over the Baylor Basketball program in 2003, 34 of 37 scholarship players who have played their fourth years of collegiate eligibility under Drew have graduated from Baylor.
- Players recruited by Drew to graduate at Baylor: Tim Bush, Patrick Fields, Aaron Bruce, Mamadou Diene, Delbert
   Simpson, Curtis Jerrells, Henry Dugat, Kevin Rogers, Tweety Carter, Josh Lomers, Ekpe Udoh, Fred Ellis, Quincy Acy,
   Anthony Jones, J'mison Morgan, A.J. Walton, Cory Jefferson, Brady Heslip, Gary Franklin, Kenny Chery, Royce O'Neale,
   Lester Medford, Rico Gathers, Taurean Prince, Al Freeman, Johnathan Motley, Ishmail Wainright, Manu Lecomte, Jo Lual-Acuil Jr., Nuni Omot, Jake Lindsey, King McClure, Freddie Gillespie and Devonte Bandoo.

## **ENTIRE STAFF RETURNS**

- Scott Drew's entire coaching staff returns for the 2020-21 season, a fourth-straight season of continuity.
- Jerome Tang is in his fourth season as associate head coach and has been on Drew's staff all 18 seasons at Baylor.
- Assistant coaches Alvin Brooks III (fifth season) and John Jakus (fourth season) also return to the bench.
- Special assistant & director of player development Jared Nuness is back for his 11th season, while director of basketball operations Aditya Malhotra returns for his 8th season. Special assistant to the head coach Bill Peterson and director of video operations Ty Beard are both back for their fourth seasons.

17



## 12 - JARED BUTLER G • 6-3 • 195 • JR. • 2L RESERVE, LA. (RIVERSIDE ACADEMY)

## SEASON HIGHS

**Points:** — 20 vs. Washington (11/29/20) FG: - 8 vs. Washington (11/29/20) FGA: - 13 vs. Louisiana-Lafayette (11/28/20)

3FG: - 4 vs. Washington (11/29/20)

3FGA: - 7 vs. Washington (11/29/20) FT: -

FTA: -

Rebounds: - 3, twice

Assists: - 5 vs. Washington (11/29/20) Turnovers: - 3 vs. Washington (11/29/20)

Blocks: - 1 twice

Steals: - 3 vs. Louisiana-Lafavette (11/28/20)

Minutes Played: - 28 vs. Louisiana-Lafayette (11/28/20)

## CAREER HIGHS

Points: - 31 at Kansas (3/9/19)

FG: - 10 at Kansas (3/9/19); vs. Central Arkansas (11/5/19)

FGA: - 21 at Kansas (3/9/19); at TCU (2/29/20)

3FG: - 8 vs. Central Arkansas (11/5/19)

3FGA: - 13 at Oklahoma (2/18/20)

FT: - 8 at Kansas (3/9/19); at West Virginia (3/7/20)

FTA: - 10 at Kansas (3/9/19); at West Virginia (3/7/20)

Rebounds: - 9 at TCU (2/29/20)

Assists: - 6, six times

Turnovers: - 7 at Texas Tech (2/16/19) **Blocks:** – 1, nine times

Steals: - 5 vs. Ohio (11/21/19)

Minutes Played: - 40 vs. Texas Tech (3/2/20)


#### MISCELLANEOUS 20-21 CAREER **BU RECORD Double-Figure Points:** 2 45 33-12 20+ Points: 11 9.2 30 + Points: 2 1-1 5+ Assists: 16 14-2 Led team in Points: 24 17-7 Led team in Rehounds: Led team in Assists: 14-5 19 Led team in Blocks: 4 4-N Led team in Bench Points: 6 5-1

## BUTLER NOTEBOOK

- 2020 All-America Third-Team honoree, first player in program history named to AP Preseason All-America Team (2021)
- First BU underclassman to earn All-Big 12 First Team honors (2020) since Terry Teagle in 1980
- Played in all 66 games during BU career, including starts in last 52 games (entered starting lineup for final 20 games freshman year)
- Named 2019 Myrtle Beach Invitational MVP after scoring 10 points in final 6 minutes of championship game vs. Villanova
- Posted 16+ points in each of last 9 games, averaging 19.0 ppg and shooting 46% (29-of-63) on 3FGs during 9-game stretch
- Made a 3-pointer in each of last 13 games (42%; 39-of-92), including shooting 46% on 3-pointers over last 9 games (29-of-63)
- Led team in scoring in 24 of 66 career games (18 of 32 since start of 2019-20 sophomore season)
- 8 games with 20+ pts last season (31 vs. UCA, 22 vs. VU, 20 vs. UMES, 22 at KU, 20 at KSU, 21 vs. WVU, 22 at OU, 21 at WVU)
- Averaging 21.5 points in 4 career games vs. Kansas (14 in Waco, 31 at KU in 2019; 22 at KU, 19 in Waco in 2020)
- Scored 10 consecutive points in final 8 minutes as Baylor won at No. 3 Kansas for the first time (1/11/20), finished with 22 pts
- Exploded for career-high 31 points (including 23 in 2nd half), 6 rebounds and 3 assists in 36 minutes at No. 13 Kansas (3/9/19) Posted 15 points (5 in OT) in win vs. Texas (2/27); hit team's last 2 regulation FGs, game-tying FG with 28 secs left to force OT
- Originally enrolled at Alabama in summer 2018, but transferred to Baylor in August and received immediate eligibility
- From same hometown as former Baylor stars Tweety Carter and Rico Gathers

OPPONENT	DATE	GS	MIN	FG	3FG	FT	OR-DR-TR	PF	Α	Т	В	S	P
vs. Louisiana-Lafayette	11/28	*	28	7-13	3-5	0-0	0-3-3	2	4	2	1	3	
vs. Washington	11/29	*	26	8-12	4-7	0-0	0-3-3	3	5	3	1	2	
vs. Illinois	12/2												
vs. Gonzaga	12/5												
Nicholls State	12/8												
Texas	12/13												
at Kansas State	12/19												
Arkansas Pine-Bluff	12/21												
Central Arkansas	12/29												
at Iowa State	1/2												
Oklahoma	1/6												
at TCU	1/9												
West Virginia	1/12												
at Texas Tech	1/16												
Kansas	1/18												
at Oklahoma State	1/23												
Kansas State	1/27												
Auburn	1/30												
at Texas	2/2												
TCU	2/6												
at Oklahoma	2/10												
Texas Tech	2/13												
at West Virginia	2/15												
Oklahoma State	2/20												
Iowa State	2/23												
at Kansas	2/27												

BUTLER'S	CAREE	R STATS															
YEAR	GP-GS	MIN-AVG	FG-A	PCT	3FG-A	PCT	FT-A	PCT	OFF-DEF-TOT	AVG	PF-D	Α	TO	В	S	TP	AVG
2018-19 (FR.)	34-21	910-26.8	117-296	.395	60-171	.351	54-68	.794	22-84-106	3.1	77-2	93	67	3	33	348	10.2
2019-20 (SO.)	30-30	912-30.4	167-397	.421	77-202	.381	69-89	.775	15-82-97	3.2	74-2	94	73	4	49	480	16.0
2020-21 (JR.)	2-2	54-27.0	15-25	.600	7-12	.583	0-0	.000	0-6-6	3.0	5-0	9	5	2	5	37	18.5
CAREER	66-53	1876-28.4	299-718	.416	144-385	.374	123-157	.783	37-172-209	3.2	156-4	196	145	9	87	865	13.1



4 - LJ CRYER G • 6-1 • 185 • FR. • HS **KATY, TEXAS (MORTON RANCH HS)** 

## SEASON/CAREER HIGHS

Points: - 17 vs. Louisiana-Lafayette (11/28/20) **FG**: - 6 vs. Louisiana-Lafayette (11/28/20) FGA: - 9 vs. Louisiana-Lafayette (11/28/20) 3FG: - 5 vs. Louisiana-Lafayette (11/28/20) 3FGA: - 7 vs. Louisiana-Lafayette (11/28/20) FT: -FTA: -

Rebounds: - 2 vs. Louisiana-Lafayette (11/28/20) Assists: - 1 vs. Louisiana-Lafayette (11/28/20) Turnovers: -

Blocks: -

Steals: - 2 vs. Louisiana-Lafayette (11/28/20) Minutes Played: — 15 vs. Louisiana-Lafayette (11/28/20)

MISCELLANEOUS		
	20-21	BU RECORD
Double-Figure Points:	1	1-0
5+ Assists:	_	_
Led team in Points:	_	_
Led team in Rebounds:	_	_
Led team in Assists:	_	_
Led team in Bench Points:	1	1-0

## CRYER NOTEBOOK

- True freshman guard from Katy, Texas, just 170 miles southeast of Waco
- Made collegiate debut with 17 points in 15 minutes off bench vs. Louisiana (11/28), making 5-of-7 treys and adding 2 steals
- Scored 3,488 points at Morton Ranch High School, 5th-most all-time in Texas public schools
- · Averaged 34.2 points, 5.3 assists and 2.4 steals as high school senior, earning Class 6A All-State recognition
- Ranked No. 12 PG by ESPN and No. 51 overall by Rivals in 2020 high school class rankings
- Made 145 treys (4.3/game) and scored 1,164 points during pandemic-shortened high school senior season
- Both parents played sports at Grambling, father Lionel Sr. (football) and mother Tamica (volleyball)

OPPONENT	DATE	GS	MIN	FG	3FG	FT	OR-DR-TR	PF	Α	T	В	S	PTS
vs. Louisiana-Lafayette	11/28		15	6-9	5-7	0-0	0-2-2	0	1	0	0	2	17
vs. Washington	11/29		10	0-0	0-0	0-0	0-0-0	1	0	0	0	0	0
vs. Illinois	12/2												
vs. Gonzaga	12/5												
Nicholls State	12/8												
Texas	12/13												
at Kansas State	12/19												
Arkansas Pine-Bluff	12/21												
Central Arkansas	12/29												
at Iowa State	1/2												
Oklahoma	1/6												
at TCU	1/9												
West Virginia	1/12												
at Texas Tech	1/16												
Kansas	1/18												
at Oklahoma State	1/23												
Kansas State	1/27												
Auburn	1/30												
at Texas	2/2												
TCU	2/6												
at Oklahoma	2/10												
Texas Tech	2/13												
at West Virginia	2/15												
Oklahoma State	2/20												
Iowa State	2/23												
at Kansas	2/27												

CRYER'S	CAREER	STATS															
YEAR	GP-GS	MIN-AVG	FG-A	PCT	3FG-A	PCT	FT-A	PCT	OFF-DEF-TOT	AVG	PF-D	Α	TO	В	S	TP	AVG
2020-21 (FR.)	2-0	25-12.5	6-9	.667	5-7	.714	0-0	.000	0-2-2	1.0	1-0	1	0	0	2	17	8.5
CAREER	2-0	25-12.5	6-9	.667	5-7	.714	0.0	.000	0-2-2	1.0	1-0	1	0	0	2	17	8.5



## 10 — ADAM FLAGLER

G • 6-3 • 180 • SO. • SQ DULUTH, GA. (PRESBYTERIAN)

## SEASON HIGHS

Points: — 17 vs. Washington (11/29/20) FG: — 6 vs. Washington (11/29/20) FGA: — 11 vs. Washington (11/29/20) 3FG: — 5 vs. Washington (11/29/20)

**3FGA:** — 9 vs. Washington (11/29/20) **FT:** —

FTA: —

Rebounds: - 3, twice

Assists: - 7 vs. Louisiana-Lafayette (11/28/20)

 $\textbf{Turnovers:} - 1 \ \text{vs. Washington (11/29/20)}$ 

Blocks: -

Minutes Played: - 28 vs. Louisiana-Lafayette (11/28/20)

## CAREER HIGHS

Points: - 29 at UCLA (11/19/18)

**FG:** — 11 vs. Winthrop (1/26/19)

FGA: - 19, twice; at UCLA (11/19/18) and at Winthrop (1/26/19)

**3FG:** - 7 at UCLA (11/19/18) **3FGA:** - 14 at UCLA (11/19/18) **FT:** - 10 vs. VMI (12/12/18)

 $\mathbf{FTA}$ : - 10, twice; vs. VMI (12/12/18) and at Robert Morris (3/24/19)

Rebounds: - 10 at UNC Asheville (2/23/19)

Assists: - 7 vs. Campbell (2/16/19); vs. Louisiana-Lafayette (11/28/20) Turnovers: - 4, twice; at Radford (1/12/19) and at Marshall (3/26/19)

Blocks: -1, nine times

Steals: - 3 vs. UNC Asheville (2/7/19)

Minutes Played: - 40 vs. Gardner-Webb (2/9/19)

# | Double-Figure Points: 2 2-0 | 5+ Assists: 1 1-0 | Led team in Rebounds: - - Led team in Bench Points: 1 1-0 | Led team in Bench Points: 1 1-0

## FLAGLER NOTEBOOK

- Third-year sophomore, sat out and redshirted 2019-20 season after playing freshman year at Presbyterian College
- . Candidate for national Sixth Man of the Year, has scored 12+ points off bench in each of first two games this season
- Riding nation's 5th-longest active streak having made a 3-pointer in all 38 collegiate games
- Came off bench for first time in career vs. Louisiana (11/28), posting 12 points, 7 assists and 0 turnovers in 28 minutes
- Has scored in double-figures in 34 of 38 collegiate games (32 of 36 at Presbyterian); has 10 career 20-point games
- Earned 2019 Big South Freshman of the Year honors and was 5-time Big South Freshman of the Week
- Led Presbyterian in scoring as freshman wiht 15.9 points per game, started all 36 games and scored 10+ pts in 32 of 36 games
   Posted career-high 29 points at UCLA (11/19/18), including 24 points and 6 treys in 2nd half
- Scored 20+ points 10 times as freshman, including games at Dayton, at UCLA and at Marquette
- Brother, Duvaughn, played football at Gardner-Webb (2004-07) and finished with 188 receptions, 2,552 yards and 31 TDs
- Aspires to become a pediatrician

2020-21 GAME-	RV.G	MI:											
OPPONENT	DATE		MIN	FG	3FG	FT	OR-DR-TR	PF	Α	T	В	S	PTS
vs. Louisiana-Lafayette	11/28		28	5-9	2-5	0-0	1-2-3	2	7	0	0	0	12
vs. Washington	11/29		24	6-11	5-9	0-0	2-1-3	1	1	1	0	0	17
vs. Illinois	12/2												
vs. Gonzaga	12/5												
Nicholls State	12/8												
Texas	12/13												
at Kansas State	12/19												
Arkansas Pine-Bluff	12/21												
Central Arkansas	12/29												
at Iowa State	1/2												
Oklahoma	1/6												
at TCU	1/9												
West Virginia	1/12												
at Texas Tech	1/16												
Kansas	1/18												
at Oklahoma State	1/23												
Kansas State	1/27												
Auburn	1/30												
at Texas	2/2												
TCU	2/6												
at Oklahoma	2/10												
Texas Tech	2/13												
at West Virginia	2/15												
Oklahoma State	2/20												
Iowa State	2/23												
at Kansas	2/27												

FLAGLER	'S PRESI	BYTERIAN S	TATS														
YEAR	GP-GS	MIN-AVG	FG-A	PCT	3FG-A	PCT	FT-A	PCT	OFF-DEF-TOT	AVG	PF-D	Α	TO	В	S	TP	AVG
2018-19 (FR.)	36-36	1105-30.7	196-447	.438	108-280	.386	71-85	.835	27-95-122	3.4	61-0	45	42	9	28	571	15.9
FLAGLER	'S BAYLO	OR STATS															
YEAR	GP-GS	MIN-AVG	FG-A	PCT	3FG-A	PCT	FT-A	PCT	OFF-DEF-TOT	AVG	PF-D	Α	TO	В	S	TP	AVG
2020-21 (SO.)	2-0	52-26.0	11-20	.550	7-14	.500	0-0	.000	3-3-6	3.0	3-0	8	1	0	0	29	14.5
NCAA CAREE	38-36	1157-30.4	207-467	.443	115-294	.391	71-85	.835	30-98-128	3.4	64-0	53	43	9	28	600	15.8



32 — ZACH LOVEDAY F • 7-0 • 215 • FR. • HS GALLIPOLIS, OHIO (HUNTINGTON PREP)

## SEASON/CAREER HIGHS

 $\begin{array}{l} \textbf{Points:} -2 \text{ vs. Louisiana-Lafayette (11/28/20)} \\ \textbf{FG:} -1 \text{ vs. Louisiana-Lafayette (11/28/20)} \end{array}$ 

FGA: - 1 vs. Louisiana-Lafayette (11/28/20)

3FG: — 3FGA: —

FT: – FTA: –

 $\textbf{Rebounds:} - 1 \ vs. \ Louisiana-Lafayette (11/28/20)$ 

Assists: – Turnovers: –

Blocks: -

Steals: - 1 vs. Louisiana-Lafayette (11/28/20)

Minutes Played: — 4 vs. Louisiana-Lafayette (11/28/20)

MISCELLANEOUS		
	20-21	BU RECORD
Double-Figure Points:	_	_
2+ Blocks:	_	_
Led team in Points:	_	_
Led team in Rebounds:	_	_
Led team in Blocks:	_	_
Led team in Bench Points:	_	_

## **LOVEDAY NOTEBOOK**

- True freshman 7-footer from Ohio, played final two high school seasons at national power Huntington Prep
- Made first two appearances of collegiate career in late-game situations in vs. Louisiana and Washington in Las Vegas
- Ranked No. 51 overall and No. 12 among centers in 2020 signing class by Rivals
- One of five players from 2019-20 Huntington Prep squad to sign with Division I programs
- Father, Billy Loveday, played basketball at Hanover College

2020-21 GAME-	BY-G/	MI:											
OPPONENT	DATE	GS	MIN	FG	3FG	FT	OR-DR-TR	PF	Α	T	В	S	PTS
vs. Louisiana-Lafayette	11/28		4	1-1	0-0	0-0	0-0-0	0	0	0	0	1	2
vs. Washington	11/29		2	0-0	0-0	0-0	0-1-1	0	0	0	0	0	0
vs. Illinois	12/2												
vs. Gonzaga	12/5												
Nicholls State	12/8												
Texas	12/13												
at Kansas State	12/19												
Arkansas Pine-Bluff	12/21												
Central Arkansas	12/29												
at Iowa State	1/2												
Oklahoma	1/6												
at TCU	1/9												
West Virginia	1/12												
at Texas Tech	1/16												
Kansas	1/18												
at Oklahoma State	1/23												
Kansas State	1/27												
Auburn	1/30												
at Texas	2/2												
TCU	2/6												
at Oklahoma	2/10												
Texas Tech	2/13												
at West Virginia	2/15												
Oklahoma State	2/20												
Iowa State	2/23												
at Kansas	2/27												

LOVEDAY	'S CAREE	R STATS															
YEAR	GP-GS	MIN-AVG	FG-A	PCT	3FG-A	PCT	FT-A	PCT	OFF-DEF-TOT	AVG	PF-D	Α	TO	В	S	TP	AVG
2020-21 (FR.)	2-0	6-3.0	1-1	1.000	0-0	.000	0-0	.000	0-1-1	0.5	0-0	0	0	0	1	2	1.0
CAREER	2-0	6-3.0	1-1	1.000	0.0	.000	0.0	.000	0-1-1	0.5	0-0	0	0	0	1	2	1.0



## 24 - MATTHEW MAYER

G/F • 6-9 • 225 • JR. • 2L AUSTIN, TEXAS (WESTLAKE HS)

## SEASON HIGHS

Points: — 8 vs. Louisiana-Lafayette (11/28/20) FG: — 4 vs. Louisiana-Lafayette (11/28/20) FGA: — 10 vs. Louisiana-Lafayette (11/28/20) 3FGA: — 1 vs. Washington (11/29/20) 3FGA: — 2 vs. Washington (11/29/20) FT: — 1 vs. Washington (11/29/20) FTA: — 2 vs. Washington (11/29/20) Rebounds: — 4 vs. Washington (11/29/20) Assists: — 2 vs. Washington (11/29/20) Turnovers: — 1. twice

Blocks: – Steals: –

Minutes Played: — 13 vs. Louisiana-Lafayette (11/28/20)

## CAREER HIGHS

Points: — 19 vs. Kansas State (2/25/20)
FG: — 7 vs. Nicholls (11/16/18)
FGA: — 12 vs. Nicholls (11/16/18)
3FG: — 3 vs. Nicholls (11/16/18)

3FGA: - 6 vs. Nicholls (11/16/18)

FT: -5, four times

FTA: — 8 at Texas Tech (2/16/19)
Rebounds: — 8 vs. West Virginia (2/15/20)

Assists: - 4 vs. Texas State (11/15/19) Turnovers: - 5 vs. Ole Miss (11/23/18) Blocks: - 2 vs. Alabama (1/26/19) Steals: - 4 at Oklahoma (1/28/19)

Minutes Played: -30 vs. Ole Miss (11/23/18)


MISCELLANEOUS			
	20-21	CAREER	BU RECORD
Double-Figure Points:	_	10	6-4
5+ Assists:	_	_	_
Led team in Points:	_	2	2-0
Led team in Rebounds:	_	2	1-1
Led team in Blocks:	_	3	2-1
Led team in Assists:	_	1	1-0
Led team in Reach Points:	_	17	9.8

## MAYER NOTEBOOK

- Junior wing with length, range and quick release, provides instant offense off bench
- Played off bench in 65 of 66 games during BU career, including 10 games with 10+ points
- Last 9 Games: 8.4 ppg in 14.8 mpg, shooting 53% (30-of-57) from field, including 63% (24-of-38) on 2-point field goals
- Recorded career-high 19 points on only 6-of-7 shooting in season-high 20 minutes off bench vs. Kansas State (2/25/20)
- Had 10 points in 15 minutes off bench vs. No. 3 Kansas (2/22/20)
- Scored 10 first-half points off bench vs. Villanova (11/24) and vs. Kansas (2/22) last season
- Scored 17 points on just 5-of-9 shooting in 14 minutes off bench as freshman at TCU (1/5/19)
- Posted game-high 18 points in just 18 minutes off bench vs. Nicholls State (11/16/18)
- Four-star recruit from Austin's Westlake High School, ranked among top-100 recruits nationally in 2018 class
- Helped Westlake to 36-4 record as senior in 2017-18, playing alongside UTEP's Keonte Kennedy and Texas' Brock Cunningham
- Committed to Baylor in June 2017, more than a year prior to enrolling at BU

2020-21 GAME	·BY-G/	AME											
OPPONENT	DATE	GS	MIN	FG	3FG	FT	OR-DR-TR	PF	Α	T	В	S	PTS
vs. Louisiana-Lafayette	11/28		13	4-10	0-1	0-0	2-1-3	0	1	1	0	0	8
vs. Washington	11/29		11	2-4	1-2	1-2	2-2-4	1	2	1	0	0	6
vs. Illinois	12/2												
vs. Gonzaga	12/5												
Nicholls State	12/8												
Texas	12/13												
at Kansas State	12/19												
Arkansas Pine-Bluff	12/21												
Central Arkansas	12/29												
at Iowa State	1/2												
Oklahoma	1/6												
at TCU	1/9												
West Virginia	1/12												
at Texas Tech	1/16												
Kansas	1/18												
at Oklahoma State	1/23												
Kansas State	1/27												
Auburn	1/30												
at Texas	2/2												
TCU	2/6												
at Oklahoma	2/10												
Texas Tech	2/13												
at West Virginia	2/15												
Oklahoma State	2/20												
Iowa State	2/23												
at Kansas	2/27												

MAYER'S	CAREER	STATS															
YEAR	GP-GS	MIN-AVG	FG-A	PCT	3FG-A	PCT	FT-A	PCT	OFF-DEF-TOT	AVG	PF-D	Α	TO	В	S	TP	AVG
2018-19 (FR.)	33-0	388-11.8	51-154	.331	20-65	.308	31-47	.660	24-42-66	2.0	34-0	26	25	8	17	153	4.6
2019-20 (SO.)	30-0	348-11.6	54-128	.422	17-45	.378	20-29	.690	18-39-57	1.9	30-0	23	21	4	15	145	4.8
2020-21 (JR.)	2-0	24-12.0	6-14	.429	1-3	.333	1-2	.500	4-3-7	3.5	1-0	3	2	0	0	14	7.0
CAREER	65-0	760-11.7	111-296	.375	38-113	.336	52-78	.667	46-84-130	2.0	65-0	52	48	12	32	312	4.8



## 45 — DAVION MITCHELL

G • 6-2 • 205 • JR. • 1L HINESVILLE, GA. (AUBURN)

## SEASON HIGHS

Points: - 18 vs. Louisiana-Lafayette (11/28/20) FG: - 7 vs. Louisiana-Lafayette (11/28/20) FGA: - 9 vs. Louisiana-Lafayette (11/28/20) 3FG: - 2 vs. Louisiana-Lafayette (11/28/20) 3FGA: - 5 vs. Washington (11/29/20) FT: - 2 vs. Louisiana-Lafavette (11/28/20) FTA: - 4 vs. Louisiana-Lafayette (11/28/20) Rebounds: - 4, twice Assists: - 7 vs. Washington (11/29/20) Turnovers: - 4 vs. Washington (11/29/20)

Steals: - 3 vs. Louisiana-Lafavette (11/28/20) Minutes Played: - 31 vs. Washington (11/29/20)

# CAREER HIGHS

Blocks: -

Points: - 19 vs. UT Martin (12/18/19) FG: - 9 vs. UT Martin (12/18/19)

FGA: - 13 at Coastal Carolina (11/22/19); at Florida (1/25/20)

**3FG**: - 3 vs. Oklahoma (1/20/20); at West Virginia (3/7/20) 3FGA: - 7 at Coastal Carolina (11/22/19); vs. Oklahoma (1/20/20)

FT: - 7 at Florida (1/25/20)

FTA: -10 vs. Oklahoma State (2/8/20) **Rebounds:** - 6 at Texas (2/10/20)

Assists: - 10 vs. Kansas State (2/25/20)

Turnovers: - 5 at Texas (2/10/20); vs. West Virginia (2/15/20)

**Blocks:** - 2 at Texas (2/10/20); vs. Kansas (2/22/20)

Steals: - 4, three times

Minutes Played: - 41 vs. Texas Tech (3/2/20)

MICCELLANEOUC

MISCELLAMENOS			
	20-21	<b>BU CAREER</b>	<b>BU RECORD</b>
Double-Figure Points:	1	16	15-1
Double-Figure Assists:	-	1	1-0
5+ Assists:	2	13	13-0
Led team in Points:	_	2	2-0
Led team in Rebounds:	_	1	1-0
Led team in Assists:	1	16	15-1
Led team in Blocks:	-	3	2-1

## MITCHELL NOTEBOOK

- Lightning quick junior point guard, transferred to Baylor from Auburn and sat out 2018-19 season
- Named 2020 Big 12 Newcomer of the year, All-Big 12 Second Team and Big 12 All-Defensive Team
- One of 10 finalists for 2020 Naismith Trophy Defensive Player of the Year (joining Mark Vital)
- Tabbed as No. 10 guard in college basketball by The Athletic entering 2020-21 season
- Has started all 32 games at Baylor after coming off bench in all 34 games as freshman at Auburn in 2017-18
- Teams are 40-4 in games in which he's played 20 + minutes (12-0 at Auburn, 28-4 at Baylor)
- Teams are 17-1 in games in which he's scored 10+ points (2-0 at Auburn, 15-1 at Baylor) • Last 15 Games: averaging 5.4 assists and 1.7 steals per game; has 2.14 assist-to-turnover ratio (79 assists, 37 turnovers)
- Last 23 Games: 10.7 ppg, 4.3 apg, 1.7 spg; shooting 44% (89-of-204) from field, 36% (28-77) on 3FGs in 32.8 minutes/game
- Averaging 10.7 ppg over last 28 games after posting 4.0 ppg over first 38 collegiate games
- Made a 3-pointer in 23 of last 28 games; 35% 3FGs (35-99) over last 28 games after 26% over first 38 collegiate games (17-65)
- Had career-first double-double with 14 points and career-high 10 assists in 33 minutes vs. Kansas State (2/25/20)
- Came off bench in all 34 games as freshman at Auburn in 2017-18, helping Tigers to 26-8 record and SEC title
- Has team-high 41-inch max vertical, 33.5-inch no-step vertical

2020-21 GAME-	RV-G/	MI											
OPPONENT	DATE	GS	MIN	FG	3FG	FT	OR-DR-TR	PF	Α	T	В	S	PTS
vs. Louisiana-Lafayette	11/28	*	27	7-9	2-2	2-4	0-4-4	3	6	1	0	3	18
vs. Washington	11/29	*	31	2-8	1-5	1-2	1-3-4	1	7	4	0	1	6
vs. Illinois	12/2												
vs. Gonzaga	12/5												
Nicholls State	12/8												
Texas	12/13												
at Kansas State	12/19												
Arkansas Pine-Bluff	12/21												
Central Arkansas	12/29												
at Iowa State	1/2												
Oklahoma	1/6												
at TCU	1/9												
West Virginia	1/12												
at Texas Tech	1/16												
Kansas	1/18												
at Oklahoma State	1/23												
Kansas State	1/27												
Auburn	1/30												
at Texas	2/2												
TCU	2/6												
at Oklahoma	2/10												
Texas Tech	2/13												
at West Virginia	2/15												
Oklahoma State	2/20												
Iowa State	2/23												
at Kansas	2/27												

MITCHELI	'S AUB	URN STATS															
YEAR	GP-GS	MIN-AVG	FG-A	PCT	3FG-A	PCT	FT-A	PCT	OFF-DEF-TOT	AVG	PF-D	Α	TO	В	S	TP	AVG
2017-18 (FR.)	34-0	582-17.1	45-105	.429	15-52	.288	21-31	.677	9-30-39	1.1	73-1	63	38	1	18	126	3.7
MITCHELI	L'S BAY	LOR STATS															
YEAR	GP-GS	MIN-AVG	FG-A	PCT	3FG-A	PCT	FT-A	PCT	OFF-DEF-TOT	AVG	PF-D	A	T0	В	S	TP	AVG
YEAR 2019-20 (SO.)	<b>GP-GS</b> 30-30	MIN-AVG 973-32.4	<b>FG-A</b> 105-257	<b>PCT</b> .409	<b>3FG-A</b> 34-105	.324	<b>FT-A</b> 53-80	<b>PCT</b> .663	<b>OFF-DEF-TOT</b> 10-71-81	<b>AVG</b> 2.7	<b>PF-D</b> 82-1	<b>A</b> 114	<b>T0</b> 67	<b>B</b>	<b>S</b> 44	<b>TP</b> 297	<b>AVG</b> 9.9
														11 0	\$ 44 4		
2019-20 (SO.)	30-30	973-32.4	105-257	.409	34-105	.324	53-80	.663	10-71-81	2.7	82-1	114	67	11 0 11		297	9.9



## 23 - JONATHAN TCHAMWA TCHATCHOUA

F • 6-8 • 245 • SO. • SQ **DOUALA, CAMEROON (UNLV)** 

## **SEASON HIGHS**

**Points:** - 12 vs. Washington (11/29/20) FG: - 5 vs. Washington (11/29/20) FGA: - 9 vs. Washington (11/29/20) 3FG: -

3FGA: -FT: - 2, twice

FTA: - 2, twice Rebounds: - 9 vs. Washington (11/29/20)  $\textbf{Assists:} - 1 \ \text{vs. Washington} \ (11/29/20)$ 

Turnovers: - 2 vs. Louisiana-Lafayette (11/28/20)

Blocks: - 1 vs. Washington (11/29/20)

Steals: -

Minutes Played: - 19 vs. Washington (11/29/20)

## CAREER HIGHS

Points: - 13 vs. Colorado State (1/2/19) FG: - 5 vs. Washington (11/29/20) FGA: - 9 vs. Washington (11/29/20)

3FG: -

 $\mathbf{3FGA:} - 1$ , three times FT: - 9 vs. Colorado State (1/2/19) FTA: - 10 vs. Colorado State (1/2/19)

Rebounds: - 12 vs. Colorado State (1/2/19) Assists: - 2 vs. Indiana State (12/23/18) Turnovers: - 4 vs. New Mexico (1/8/19) Blocks: - 3 vs. San Jose State (1/19/19)

Steals: - 2, twice; vs. BYU (12/15/18) and vs. Wyoming (1/5/19)

Minutes Played: - 40 vs. BYU (12/15/18)

MISCELLANEOUS		
	20-21	BU RECORD
Double-Figure Points:	1	1-0
Double-Figure Rebounds:	_	_
2+ Blocks:	_	_
Led team in Points:	_	_
Led team in Rebounds:	1	1-0
Led team in Blocks:	_	_
Led team in Bench Points:	_	_


## TCHAMWA TCHATCHOUA NOTEBOOK

- Third-year sophomore big man with tremendous athleticism, extremely coachable; will split time with Flo Thamba at 5-spot
- · Coaches refer to him as "Every Day Jon," because they know he's going to bring energy every day
- Transferred to Baylor after playing one year at UNLV, sat out 2019-20 season and participated on BU practice squad
- . Nearly posted double-double in second game with Bears, 12 points and 9 rebounds in 19 minutes off bench vs. Washington
- Played 31 games (11 starts) as freshman at UNLV, averaging 3.4 PPG, 3.5 RPG, 0.7 BPG in 13.3 MPG
- Recorded double-double with 13 points and 12 rebounds in just 16 minutes of win vs. Colorado State (1/2/19)
- Played 40 minutes in overtime win in first collegiate start vs. BYU (12/15/18)
- Born in Cameroon, moved to Australia and played at NBA Global Academy for final two high school seasons

2020 24 CAME	DV C												
2020-21 GAME													
OPPONENT	DATE	GS	MIN	FG	3FG	FT	OR-DR-TR	PF	Α	T	В	S	PTS
vs. Louisiana-Lafayette	11/28		16	2-5	0-0	2-2	1-6-7	3	0	2	0	0	6
vs. Washington	11/29		19	5-9	0-0	2-2	4-5-9	2	1	1	1	0	12
vs. Illinois	12/2												
vs. Gonzaga	12/5												
Nicholls State	12/8												
Texas	12/13												
at Kansas State	12/19												
Arkansas Pine-Bluff	12/21												
Central Arkansas	12/29												
at Iowa State	1/2												
Oklahoma	1/6												
at TCU	1/9												
West Virginia	1/12												
at Texas Tech	1/16												
Kansas	1/18												
at Oklahoma State	1/23												
Kansas State	1/27												
Auburn	1/30												
at Texas	2/2												
TCU	2/6												
at Oklahoma	2/10												
Texas Tech	2/13												
at West Virginia	2/15												
Oklahoma State	2/20												
Iowa State	2/23												
at Kansas	2 27												

TCHAMW	A TCHAT	TCHOUA'S U	NLV STA	TS													
YEAR	GP-GS	MIN-AVG	FG-A	PCT	3FG-A	PCT	FT-A	PCT	OFF-DEF-TOT	AVG	PF-D	Α	TO	В	S	TP	AVG
2018-19 (FR.)	31-11	412-13.3	38-80	.475	0-3	.000	30-44	.682	57-50-107	3.5	68-2	6	25	21	7	106	3.4

TCHAMW	A TCHAT	CHOUA'S B	AYLOR S	TATS													
YEAR	GP-GS	MIN-AVG	FG-A	PCT	3FG-A	PCT	FT-A	PCT	OFF-DEF-TOT	AVG	PF-D	Α	TO	В	S	TP	AVG
2020-21 (SO.)	2-0	35-17.5	7-14	.500	0-0	.000	4-4	1.000	5-11-16	8.0	5-0	1	3	1	0	18	9.0
NCAA CAREE	R 33-11	447-13.5	45-94	.479	0-3	.000	34-48	.708	62-61-123	3.7	73-2	7	28	22	7	124	3.8



31 — MACIO TEAGUE G • 6-4 • 195 • SR. • 1L **CINCINNATI, OHIO (UNC ASHEVILLE)** 

## SEASON HIGHS

Points: - 21 vs. Louisiana-Lafayette (11/28/20) FG: - 9 vs. Louisiana-Lafayette (11/28/20) FGA: - 18 vs. Louisiana-Lafayette (11/28/20) 3FG: - 3 vs. Louisiana-Lafayette (11/28/20) 3FGA: - 7 vs. Louisiana-Lafayette (11/28/20) FT: - 1 vs. Washington (11/29/20) FTA: - 2 vs. Washington (11/29/20) Rebounds: - 7 vs. Louisiana-Lafayette (11/28/20)

Assists: - 4 vs. Louisiana-Lafayette (11/28/20) Turnovers: - 2, twice

Blocks: -

Steals: -

Minutes Played: - 32 vs. Louisiana-Lafayette (11/28/20)

## CAREER HIGHS

Points: - 36 at Campbell (2/1/18)\* FG: - 14 at Campbell (2/1/18)\* FGA: - 24 vs. USC (3/13/18)\* 3FG: - 7 at Campbell (2/1/18)\* 3FGA: - 15 at Campbell (2/1/18)\* FT: - 12 at Charleston Southern (1/14/17)\*

FTA: - 14 vs. High Point (1/27/18)\* Rebounds: - 11 at UNC Greensboro (12/19/17)\*

Assists: - 8 vs. Wofford (11/26/17)\* Turnovers: - 8 at Rhode Island (11/10/17)\* **Blocks:** - 1, 16 times (11 at UNCA, 5 at BU) Steals: - 5 at Coastal Carolina (12/3/16)\* Minutes Played: - 49 vs. USC (3/13/18)\*

\* - while at UNC Asheville

#### MISCELLANEOUS 20-21 BU CAREER BU RECORD **Double-Figure Points:** 2 24 23-1 Double-Figure Rebounds: 1 1-0 Double-Doubles: 1-0 20 + Points: 4 4-0 5+ Assists: 3 2-1 Led team in Points: 11-0 11 Led team in Rehounds: 5 5-0 Led team in Assists: 2-1 Led team in Blocks: 1-0

## TEAGUE NOTEBOOK

- Fifth-year senior guard, earned All-Big 12 Second Team honors in first season at BU; played 2 years at UNC Asheville
- Has earned All-Conference honors all 3 collegiate seasons (1st Team All-Big South 2017 & 2018, 2nd Team All-Big 12 2020)
- Made at least one 3-pointer in 52 of last 55 games played, including 44 of 55 games with 2+ 3FGs
- Led Bears with 21 points, 7 rebounds and 4 assists in 32 minutes of season-opener vs. Louisiana (11/28/20)
- Has 7 career games with 6+ made 3FGs, 12 games with 5+ made 3FGs and 39 games with 3+ made 3FGs
- Scored in double-figures in 24 of 30 games at Baylor and in 78 of 97 games during collegiate career
- Career .413 3-point shooter, averaging 2.4 made 3s per games (232-of-562 over 97 games)
- Played in 90 consecutive games (89 starts) to start collegiate career before sitting out 2 games with broken wrist
- Led team in scoring in 6 straight games with 15+ points in each before suffering broken wrist at Texas (2/10/20)
- Posted season-high 24 points in win over Oklahoma State (2/8/20), including 6-of-6 free throws in final 14 seconds
- Scored game high 21 points and added 6 rebounds in first Big 12 game vs. Texas (1/4/20)
- Led team with 19 points, including 9-of-10 at FT line, in win over No. 12 Arizona (12/7/19)
- Had 4th career double double with 18 points and 10 rebounds in Baylor debut vs. Central Arkansas (11/5/19)
- Earned Myrtle Beach Invitational All-Tournament honors after leading Bears with 18.7 points per game (17+ points all 3 games)
- Scored 1,078 points over 2 seasons at UNCA, 4th player in Big South history to reach 1k as soph.

2020-21 GAME	-BY-G/	<b>AME</b>											
OPPONENT	DATE	GS	MIN	FG	3FG	FT	OR-DR-TR	PF	Α	T	В	S	PTS
vs. Louisiana-Lafayette	11/28	*	32	9-18	3-7	0-0	2-5-7	0	4	2	0	0	21
vs. Washington	11/29	*	29	6-12	2-6	1-2	3-3-6	0	1	2	0	0	15
vs. Illinois	12/2												
vs. Gonzaga	12/5												
Nicholls State	12/8												
Texas	12/13												
at Kansas State	12/19												
Arkansas Pine-Bluff	12/21												
Central Arkansas	12/29												
at Iowa State	1/2												
Oklahoma	1/6												
at TCU	1/9												
West Virginia	1/12												
at Texas Tech	1/16												
Kansas	1/18												
at Oklahoma State	1/23												
Kansas State	1/27												
Auburn	1/30												
at Texas	2/2												
TCU	2/6												
at Oklahoma	2/10												
Texas Tech	2/13												
at West Virginia	2/15												
Oklahoma State	2/20												
Iowa State	2/23												
at Kansas	2/27												

TEAGUE'S	UNC A	SHEVILLE S	TATS														
YEAR	GP-GS	MIN-AVG	FG-A	PCT	3FG-A	PCT	FT-A	PCT	OFF-DEF-TOT	AVG	PF-D	Α	T0	В	S	TP	AVG
2016-17 (FR.)	33-32	1124-34.1	169-361	.468	70-154	.455	101-114	.886	18-133-151	4.6	46-0	90	31	7	36	509	15.4
2017-18 (SO.)	34-34	1200-35.3	181-433	.418	97-228	.425	110-127	.866	17-132-149	4.4	57-0	85	70	4	54	569	16.7
CAREER	67-66	2324-34.7	350-794	.441	167-382	.437	211-241	.876	35-265-300	4.5	103-0	175	101	11	90	1078	16.1
TEAGUE'S	BAYLO	R STATS															
YEAR	GP-GS	MIN-AVG	FG-A	PCT	3FG-A	PCT	FT-A	PCT	OFF-DEF-TOT	AVG	PF-D	Α	T0	В	S	TP	AVG

LEAGUE 9	DATLU	n ətatə															
YEAR	GP-GS	MIN-AVG	FG-A	PCT	3FG-A	PCT	FT-A	PCT	OFF-DEF-TOT	AVG	PF-D	Α	TO	В	S	TP	AVG
2019-20 (JR.)	28-28	913-32.6	120-300	.400	60-169	.355	89-105	.848	29-100-129	4.6	36-0	52	35	5	27	389	13.9
2020-21 (SR.)	2-2	61-30.5	15-30	.500	5-13	.385	1-2	.500	5-8-13	6.5	0-0	5	4	0	0	36	18.0
BU CAREER	30-30	974-32.5	135-330	.409	65-182	.357	90-107	.841	34-108-142	4.7	36-0	57	39	5	27	425	14.2
NCAA CAREEF	R 97-96	3298-34.0	485-1124	.431	232-564	.411	301-348	.865	69-373-442	4.6	139-0	232	140	16	117	1503	15.5

6

N



## 0 - FLO THAMBA

F • 6-10 • 245 • JR. • 2L

KINSHASA, CONGO (MOUNTAIN MISSION SCHOOL)

## SEASON HIGHS

**Points:** — 6 vs. Louisiana-Lafayette (11/28/20) FG: - 2 vs. Louisiana-Lafayette (11/28/20)

FGA: - 4 vs. Louisiana-Lafayette (11/28/20) 3FG: -

3FGA: -

FT: - 2 vs. Louisiana-Lafayette (11/28/20)

FTA: - 4 vs. Louisiana-Lafayette (11/28/20)

Rebounds: - 7 vs. Louisiana-Lafayette (11/28/20)

Assists: -

Turnovers: - 1 vs. Louisiana-Lafayette (11/28/20)

Blocks: - 1 vs. Washington (11/28/20)

Steals: -

Minutes Played: - 20 vs. Louisiana-Lafayette (11/28/20)

## CAREER HIGHS

Points: - 11 vs. UT Martin (12/18/19)

FG: - 4 vs. UT Martin (12/18/19)

FGA: - 5 vs. Kansas (1/12/19)

3FG: -3FGA: -

FT: -3, four times

FTA: - 6 vs. UT Martin (12/18/19)

Rebounds: - 8 vs. UT Martin (12/18/19)

Assists: - 3 vs. TCU (2/2/19)

Turnovers: -2, seven times Blocks: - 4 vs. UT Martin (12/18/19)

Steals: - 1, seven times

Minutes Played: - 21, three times

#### MISCELLANEOUS 20-21 CAREER BU RECORD Double-Figure Points: 1 1-0 Double-Figure Rebounds: Double-Doubles: 2+ Blocks: 8 7-1 Led team in Points: Led team in Rebounds: 2 2-0 1 Led team in Blocks: 8 6-2 Led team in Bench Points: 2-1

## THAMBA NOTEBOOK

- Junior with 7-foot-5 wingspan, originally from Kinshasa, Congo; will split time with Jonathan Tchamwa Tchatchoua at 5-spot
- Started first two games of 2020-21 season (first career starts); had 6 points and 7 rebounds in 20 minutes vs. Louisiana (11/28)
- Played off bench in 19 of 30 games last season, totaling 43 points, 42 rebounds and 13 blocks in 172 minutes
- Saw 15 minutes of action in season finale last year at West Virginia, most in any Big 12 game last season
- Made pair of clutch free throws to give Bears 1-point lead with 4:55 left in comeback win at Oklahoma State (1/18/20)
- Recorded career-highs with 11 points (4-4 FGs), 8 rebounds, 4 blocks and 21 minutes vs. UT Martin (12/18/19)
- Came off bench in 33 of 34 games as freshman in 2018-19, including 15 games with double-digit minutes
- Born in Congo, lived in England, France and South Africa, emigated to United States in 2014
- Averaged 14.0 points, 10.0 rebounds and 1.5 blocks as senior at Mountain Mission School in Grundy, Va.
- Late addition to 2018 signing class, ranked No. 243 overall and No. 34 center by 247Sports

OPPONENT	DATE	GS	MIN	FG	3FG	FT	OR-DR-TR	PF	Α	T	В	S	PT
vs. Louisiana-Lafayette	11/28	*	20	2-4	0-0	2-4	5-2-7	2	0	1	0	0	
vs. Washington	11/29	*	15	0-1	0-0	0-2	1-1-2	2	0	0	1	0	
vs. Illinois	12/2												
vs. Gonzaga	12/5												
Nicholls State	12/8												
Texas	12/13												
at Kansas State	12/19												
Arkansas Pine-Bluff	12/21												
Central Arkansas	12/29												
at Iowa State	1/2												
Oklahoma	1/6												
at TCU	1/9												
West Virginia	1/12												
at Texas Tech	1/16												
Kansas	1/18												
at Oklahoma State	1/23												
Kansas State	1/27												
Auburn	1/30												
at Texas	2/2												
TCU	2/6												
at Oklahoma	2/10												
Texas Tech	2/13												
at West Virginia	2/15												
Oklahoma State	2/20												
Iowa State	2/23												
at Kansas	2/27												

THAMBA'	S CARE	R STATS															
YEAR	GP-GS	MIN-AVG	FG-A	PCT	3FG-A	PCT	FT-A	PCT	OFF-DEF-TOT	AVG	PF-D	Α	TO	В	S	TP	AVG
2018-19 (FR.)	33-0	331-10.0	21-39	.538	0-0	.000	16-30	.533	31-41-72	2.2	57-1	11	24	21	6	58	1.8
2019-20 (SO.)	19-0	172-9.1	13-27	.481	0-0	.000	17-30	.567	14-28-42	2.2	33-1	2	7	13	1	43	2.3
2020-21 (JR.)	2-2	35-17.5	2-5	.400	0-0	.000	2-6	.333	6-3-9	4.5	4-0	0	1	1	0	6	3.0
CAREER	54-2	538-10.0	36-71	.507	0.0	.000	35-66	.530	51-72-123	2.3	94-2	13	32	35	7	107	2.0



5 — JORDAN TURNER G/F • 6-8 • 195 • RFR. • SQ HOUSTON, TEXAS (SUNRISE CHRISTIAN)

## SEASON/CAREER HIGHS

Points: —
FG: —
FGA: —
3FG: —
3FG: —
3FGA: —
FT: —
FTA: —
Rebounds: —
Assists: —
Steals: —
Blocks: —
Turnovers: —
Minutes Played: —

MISCELLANEOUS		
	20-21	BU RECORD
Double-Figure Points:	_	_
Double-Figure Rebounds:	_	_
Double-Doubles:	_	_
2+ Blocks:	_	_
Led team in Points:	_	_
Led team in Rebounds:	_	_
Led team in Blocks:	_	_
Led team in Assists:	_	_

## TURNER NOTEBOOK

- Redshirt freshman wing from Houston, attended Sunrise Christian in Bel Aire, Kan. for final 2 prep seasons
- Elected to take voluntary redshirt and participate on practice squad during 2019-20 season
- Played first two collegiate games in Bears' trip to Las Vegas, seeing 2 minutes of late-game action in both games
- Ranked No. 11 recruit in Texas and No. 24 SF nationally in 2019 signing class by ESPN
- Played first two prep seasons at Global Learning Village in Houston
- Twin brother, Jalyn, is sophomore on Central Oklahoma basketball squad

2020-21 GAME	DV C/	W/I :											
OPPONENT	DATE	GS	MIN	FG	3FG	FT	OR-DR-TR	PF	Α	T	В	S	PTS
vs. Louisiana-Lafayette	11/28	uo	2	0-0	0.0	0-0	0.0.0	0	Ô	0	0	0	0
vs. Washington	11/29		2	0-0	0.0	0-0	0-0-0	0	0	0	0	0	0
vs. Illinois	12/2												
vs. Gonzaga	12/5												
Nicholls State	12/8												
Texas	12/13												
at Kansas State	12/19												
Arkansas Pine-Bluff	12/21												
Central Arkansas	12/29												
at Iowa State	1/2												
Oklahoma	1/6												
at TCU	1/9												
West Virginia	1/12												
at Texas Tech	1/16												
Kansas	1/18												
at Oklahoma State	1/23												
Kansas State	1/27												
Auburn	1/30												
at Texas	2/2												
TCU	2/6												
at Oklahoma	2/10												
Texas Tech	2/13												
at West Virginia	2/15												
Oklahoma State	2/20												
Iowa State	2/23												
at Kansas	2 27												

TURNER'S	CAREE	RSTATS															
YEAR	GP-GS	MIN-AVG	FG-A	PCT	3FG-A	PCT	FT-A	PCT	OFF-DEF-TOT	AVG	PF-D	Α	T0	В	S	TP	AVG
2020-21 (RFR.)	2-0	4-2.0	0-0	.000	0-0	.000	0-0	.000	0-0-0	0.0	0-0	0	0	0	0	0	0.0
CAREER	2-0	4-2.0	0-0	.000	0-0	.000	0-0	.000	0-0-0	0.0	0.0	0	0	0	0	0	0.0



## 11 - MARK VITAL

G/F • 6-5 • 250 • SR. • 3L LAKE CHARLES, LA. (ADVANCED PREP INT'L [TEXAS])

## SEASON HIGHS

**Points:** — 8 vs. Washington (11/29/20) FG: - 4 vs. Washington (11/29/20) FGA: - 8 vs. Washington (11/29/20) 3FG: -3FGA: -

FT: - 1 vs. Washington (11/29/20) FTA: - 3 vs. Washington (11/29/20) Rebounds: - 15 vs. Washington (11/29/20) Assists: - 4 vs. Washington (11/29/20) Turnovers: - 4 vs. Washington (11/29/20) **Blocks:** — 3 vs. Washington (11/29/20)

Steals: - 3 vs. Louisiana-Lafayette ( 11/28/20)Minutes Played: - 27 vs. Washington (11/29/20)

## CAREER HIGHS

Points: — 17 vs. Gonzaga (3/23/19) **FG**: — 7 vs. Gonzaga (3/23/19) FGA: - 13 vs. Kansas (1/12/19) **3FG**: -1, seven times

3FGA: - 4 vs. Jackson State (12/30/19)

FT: - 7 vs. Texas (2/27/19)

FTA: - 10 vs. Prairie View A&M (11/12/18); vs. Nicholls (11/16/18)

Rebounds: - 17 at Arizona (12/15/18) Assists: - 8 vs. Oklahoma State (1/15/18) **Turnovers:** — 7 vs. Kansas (2/10/18) **Blocks:** -3, six times

Steals: - 5 vs. SFA (12/18/18)

Minutes Played: -41 vs. Texas (2/27/19)

#### MISCELLANEOUS BU RECORD CARFER 20.21 **Double-Figure Points:** 25 15-10 **Double-Figure Rebounds:** 1 13 10-3 Double-Doubles: 2 2-0 5+ Assists: 7-1 8 2+ Blocks 15-5 1 20 Led team in Points: 3 0-3 Led team in Rebounds: 1 34 23-11 Led team in Assists: 18 11-8 Led team in Blocks: 21 14-7 Led team in Bench Points: 7-1

## VITAL NOTEBOOK

- Bruising senior guard/forward from Lake Charles, La., sat out 2016-17 season before debuting in 2017-18
- Two-time All-Big 12 honoree (3rd Team in 2020, HM in 2019) and two-time Big 12 All-Defensive Team selection
- Tabbed as 1 of 4 finalists for 2020 Naismith Trophy Defensive Player of the Year
- Posted 15 rebounds, 8 points, 4 assists and 3 blocks in 27 minutes vs. Washington (11/29/20)
- Twice has posted as many rebounds as all opposing players combined 11/29/20 vs. Washington (15-15), 12/15/18 at Arizona (17-14)
- Has scored in double-figures 25 times during BU career, has 13 games with double-digit rebounds and 2 double-doubles
- · Has started 66 of team's last 76 games, across small forward, power forward and small-ball center
- Appeared in team-high 87 consecutive games before missing game vs. Texas Tech (3/2/20) due to knee injury
- Tied career-high with 3 blocks, including potential go-ahead layup with 1.5 seconds left in win over No. 18 Butler (12/10/19)
- Had career-high 17 points with 8 rebounds in 29 minutes of NCAA Tournament 2nd Round vs. Gonzaga (3/23/19)
- Went perfect 7-for-7 at foul line and posted 13 points, 8 rebounds and 3 assists in 84-83 OT win vs. Texas (2/27/17)
- Posted 2nd career double-double with career-high 15 points, 14 rebounds, 2 assists and 2 blocks in win vs. West Virginia (2/23/19)
- Had career-high 17 rebounds (9 offensive) in win at Arizona (12/15/18), out-rebounding all 9 Arizona players combined (14 rebounds) Played in all but one game vs. NCAA teams during BU career (missed vs. Randall in 2017-18 and vs. TTU in 2018-19)
- · Committed to Baylor in September 2013, more than two years before signing day

2020-21 GAME	DATE	GS	MIN	FG	3FG	FT	OR-DR-TR	PF	Α	T	В	S	PTS
vs. Louisiana-Lafayette	11/28	*	15	2-2	0.0	1-3	1.1.2	3	2	1	0	3	F13
vs. Washington	11/29	*	27	4-8	0-0	0-0	7-8-15	2	4	4	3	0	8
vs. Illinois	12/2		21	Τ-0	0-0	0-0	7-0-13	2	7	7	J	U	U
vs. Gonzaga	12/5												
Nicholls State	12/8												
Texas	12/13												
at Kansas State	12/19												
Arkansas Pine-Bluff	12/13												
Central Arkansas	12/29												
at Iowa State	1/2												
Oklahoma	1/6												
at TCU	1/9												
West Virginia	1/12												
at Texas Tech	1/16												
Kansas	1/18												
at Oklahoma State	1/23												
Kansas State	1/27												
Auburn	1/30												
at Texas	2/2												
TCU	2/6												
at Oklahoma	2/10												
Texas Tech	2/13												
at West Virginia	2/15												
Oklahoma State	2/20												
Iowa State	2/23												
at Kansas	2/27												

VITAL'S C	AREER	STATS															
YEAR	GP-GS	MIN-AVG	FG-A	PCT	3FG-A	PCT	FT-A	PCT	OFF-DEF-TOT	AVG	PF-D	Α	TO	В	S	TP	AVG
2016-17 (FR.)		-redshirt-															
2017-18 (RFR.)	33-18	786-23.8	87-181	.481	1-10	.100	47-93	.505	75-109-184	5.6	73-0	71	68	21	26	222	6.7
2018-19 (SO.)	34-34	943-27.7	89-192	.464	4-22	.182	64-121	.529	121-124-245	7.2	99-4	68	61	31	35	246	7.2
2019-20 (JR.)	29-23	755-26.0	73-159	.459	2-17	.118	28-67	.418	85-96-181	6.2	78-3	53	41	17	50	176	6.1
2020-21 (SR.)	2-2	42-21.0	6-10	.600	0-0	.000	1-3	.333	8-9-17	8.5	5-0	6	5	3	3	13	6.5
CAREER	98-77	2526-25.8	255-542	.470	7-49	.143	140-284	.493	289-338-627	6.4	255-7	198	175	72	114	657	6.7

## 2020-21 SEASON STATISTICS



## 2020-21 Baylor Men's Basketball Season Box Score All games

Page 1/1 **as of Nov 30, 2020** 

## **Game Records**

Record	Overall	Home	Away	Neutral
ALL GAMES	2-0	0-0	0-0	2-0
CONFERENCE	0-0	0-0	0-0	0-0
NON-CONFERENCE	2-0	0-0	0-0	2-0

## **Team Box Score**

	The state of the s	1									1											
No.	Player				Tot		3-Poi		F-Th			Rebo										
	l layer	GP-GS	MIN	AVG	FG-FGA	FG%	3FG-FGA	3FG%	FT-FTA	FT%	OFF	DEF	TOT	AVG	PF	DQ	Α	то	BLK	STL	PTS	AVG
12	BUTLER, Jared	2-2	53:34	26.8	15-25	.600	7-12	.583	0-0	.000	0	6	6	3.0	5	0	9	5	2	5	37	18.5
31	TEAGUE, MaCio	2-2	61:13	30.6	15-30	.500	5-13	.385	1-2	.500	5	8	13	6.5	0	0	5	4	0	0	36	18.0
10	FLAGLER, Adam	2-0	52:44	26.4	11-20	.550	7-14	.500	0-0	.000	3	3	6	3.0	3	0	8	1	0	0	29	14.5
45	MITCHELL, Davion	2-2	58:19	29.2	9-17	.529	3-7	.429	3-6	.500	1	7	8	4.0	4	0	13	5	0	4	24	12.0
23	TCHAMWA TCHATCHOUA, Jonathan	2-0	35:03	17.5	7-14	.500	0-0	.000	4-4	1.000	5	11	16	8.0	5	0	1	3	1	0	18	9.0
4	CRYER, LJ	2-0	24:46	12.4	6-9	.667	5-7	.714	0-0	.000	0	2	2	1.0	1	0	1	0	0	2	17	8.5
24	MAYER, Matthew	2-0	23:39	11.8	6-14	.429	1-3	.333	1-2	.500	4	3	7	3.5	1	0	3	2	0	0	14	7.0
11	VITAL, Mark	2-2	41:48	20.9	6-10	.600	0-0	.000	1-3	.333	8	9	17	8.5	5	0	6	5	3	3	13	6.5
0	THAMBA, Flo	2-2	35:07	17.6	2-5	.400	0-0	.000	2-6	.333	6	3	9	4.5	4	0	0	1	1	0	6	3.0
35	PATERSON, Mark	1-0	01:44	1.7	1-1	1.000	0-0	.000	0-0	.000	0	0	0	0.0	1	0	0	0	0	0	2	2.0
32	LOVEDAY, Zach	2-0	06:08	3.1	1-1	1.000	0-0	.000	0-0	.000	0	1	1	0.5	0	0	0	0	0	1	2	1.0
5	TURNER, Jordan	2-0	04:11	2.1	0-0	.000	0-0	.000	0-0	.000	0	0	0	0.0	0	0	0	0	0	0	0	0.0
13	MOFFATT, Jackson	1-0	01:44	1.7	0-1	.000	0-0	.000	0-1	.000	0	1	1	1.0	0	0	0	0	0	0	0	0.0
Tea	am										4	1	5									
Tot	tal	2	400		79-147	.537	28-56	.500	12-24	.500	36	55	91	45.5	29	0	46	26	7	15	198	99.0
Op	ponents	2	400		51-113	.451	11-43	.256	21-28	.750	11	37	48	24.0	29	2	24	33	9	13	134	67.0

## Score by Periods

Team	1st	2nd	ОТ	ТОТ
Baylor	91	107	0	198
Opponents	64	70	0	134

# GAME 1: BAYLOR 112, LOUISIANA-LAFAYETTE 82



Official Basketball Box Score - Final

## Louisiana at Baylor

11/28/20 T-Mobile Arena, Las Vegas 2020-21 Men's Basketball

Game Time: 5:00 PM Game Duration: 1:50

Louisiana - 82 Record: 0-1

			FG	3P	FT	Re	bou	nds	Fo	uls	TP	۸ ۵	то	ст	Blo	cks	+/-
NO.	Name	Min	M-A	M-A	M-A	OR	DR	тот	PF	FD	11	2	2	31	BS	ВА	+/-
23	Dou Gueye F	24:15	2-9	0-1	2-2	2	6	8	2	2	6	3	3	0	0	0	-25
10	Theo Akwuba C	33:19	9-9	1-1	3-4	4	4	8	3	5	22	1	2	0	2	0	-27
0	Cedric Russell G	33:01	10-17	3-8	3-4	0	3	3	1	2	26	1	5	1	0	0	-20
13	Mylik Wilson G	33:19	4-12	0-3	0-0	0	3	3	2	1	8	2	2	2	1	1	-30
41	Brayan Au G	35:42	5-8	2-5	4-5	0	3	3	1	3	16	1	5	1	0	0	-28
35	Isaiah Richards	12:39	1-3	0-0	0-1	0	1	1	5	1	2	1	1	1	0	0	-2
1	Devin Butts	14:52	1-1	0-0	0-0	0	1	1	1	0	2	1	1	0	0	0	-13
22	Kentrell Garnett	12:53	0-2	0-1	0-0	0	0	0	0	0	0	2	0	0	0	0	-5
Tear	n	•			•	0	2	2			0		0				
Tota	ls		32-61	6-19	12-16	6	23	29	15	14	82	12	19	5	3	1	-30

	Shooting By Period										
1 <sup>st</sup>	FG%	14-30	46.7%								
	3PT%	2-10	20.0%								
	FT%	10-12	83.3%								
2 <sup>nd</sup>	FG%	18-31	58.1%								
	3PT%	4-9	44.4%								
	FT%	2-4	50%								
GM	FG%	32-61	52.5%								
	<b>3PT%</b>	6-19	31.6%								
	FT%	12-16	75.0%								

Officials: Gerry Pollard, Tony Padilla, Chris Rastatter

Dead Ball Rebounds: 1, 0

Technical Fouls::NONE

Baylor - 112 Record: 1-0

Daylo	r - 112	ne	cora: 1-	0													
			FG	3P	FT	Re	bou	ınds	Fo	Fouls		۸ د	то	40	Blo	cks	+/-
NO.	Name	Min	M-A	M-A	M-A	OR	DR	тот	PF	FD	TP	2	10	31	BS	ВА	+/-
0	Flo Thamba F	20:02	2-4	0-0	2-4	5	2	7	2	2	6	0	1	0	0	0	16
11	Mark Vital F	15:12	2-2	0-0	1-3	1	1	2	3	2	5	2	1	3	0	0	17
12	Jared Butler G	27:41	7-13	3-5	0-0	0	3	3	2	0	17	4	2	3	1	1	19
31	MaCio Teague G	31:46	9-18	3-7	0-0	2	5	7	0	1	21	4	2	0	0	1	22
45	Davion Mitchell G	26:58	7-9	2-2	2-4	0	4	4	3	6	18	6	1	3	0	0	30
10	Adam Flagler	28:19	5-9	2-5	0-0	1	2	3	2	1	12	7	0	0	0	0	21
23	Jonathan Tchamwa Tchatchoua	15:34	2-5	0-0	2-2	1	6	7	3	2	6	0	2	0	0	0	12
24	Matthew Mayer	12:44	4-10	0-1	0-0	2	1	3	0	1	8	1	1	0	0	0	3
4	LJ Cryer	14:53	6-9	5-7	0-0	0	2	2	0	0	17	1	0	2	0	1	8
32	Zach Loveday	04:24	1-1	0-0	0-0	0	0	0	0	0	2	0	0	1	0	0	2
5	Jordan Turner	02:27	0-0	0-0	0-0	0	0	0	0	0	0	0	0	0	0	0	0
Tean	n					3	0	3			0		0				
Tota	ls		45-80	15-27	7-13	15	26	41	15	15	112	25	10	12	1	3	30

	Shooti	ng By P	eriod
1 <sup>st</sup>	FG%	22-39	56.4%
	3PT%	9-15	60.0%
	FT%	0-2	0%
2 <sup>nd</sup>	FG%	23-41	56.1%
	3PT%	6-12	50.0%
	FT%	7-11	63.6%
GM	FG%	45-80	56.3%
	<b>3PT%</b>	15-27	55.6%
	FT%	7-13	53.8%

Dead Ball Rebounds: 3, 0

Technical Fouls: Vital 1st 10:04

	LOU	BAY			
Biggest lead	4 (1 <sup>st</sup> 18:45)	33 (2 <sup>nd</sup> 4:25)			
<b>Best Scoring Run</b>	6(1 <sup>st</sup> 13:18)	15(1 <sup>st</sup> 4:22)			
Lead Changes		1			
Times Tied	0				
Time with Lead	01:32	37:27			

Points from	LOU	BAY
Turnovers	15	30
Paint	40	52
Second Chance	7	19
Fast Breaks	6	13
Bench	4	45

Period by Period Scoring									
	1st 2nd TOT								
LOU	40	42	82						
BAY	53	59	112						

## **GAME 2: BAYLOR 86, WASHINGTON 52**

NCAA

Official Basketball Box Score - Final

## Washington at Baylor

11/29/20 T-Mobile Arena, Las Vegas 2020-21 Men's Basketball Game Time: 3:00 PM Game Duration: 1:47

Officials: Tony Padilla, Gerry Pollard, Chris Rastatter

Washington - 52 Record: 0-1

			FG	3P	FT	Re	bou	nds	Fo	uls	TP	2	то	ST	Blo	cks	+/-
NO.	Name	Min	M-A	M-A	M-A	OR	DR	тот	PF	FD	IF	2	2	5	BS	ВА	+/-
1	Nate Roberts F	29:10	3-7	0-0	0-0	2	3	5	3	0	6	0	2	1	4	2	-36
13	Hameir Wright F	13:34	1-3	0-2	0-0	1	0	1	5	1	2	1	2	1	0	0	-4
5	Jamal Bey G	24:01	2-4	1-3	3-3	1	1	2	0	3	8	0	1	0	1	1	-29
10	Erik Stevenson G	25:19	2-6	2-5	2-2	0	0	0	2	2	8	1	4	3	0	2	-18
55	Quade Green G	24:13	1-5	0-3	0-0	0	0	0	0	1	2	2	2	2	0	0	-22
0	Marcus Tsohonis	14:16	0-3	0-1	0-0	0	1	1	0	2	0	4	1	0	0	0	-14
33	J'Raan Brooks	14:13	3-6	0-1	0-0	0	2	2	0	0	6	0	0	0	0	0	-15
21	RaeQuan Battle	29:27	3-11	2-8	2-3	0	3	3	1	2	10	3	1	1	1	0	-20
4	Nate Pryor	11:23	2-5	0-1	0-2	0	0	0	0	1	4	0	0	0	0	1	-1
22	Cole Bajema	11:54	1-1	0-0	2-2	0	1	1	2	2	4	0	0	0	0	0	-8
52	Riley Sorn	02:30	1-1	0-0	0-0	0	0	0	1	0	2	1	0	0	0	0	-3
Tear	n					1	3	4			0		1				
Tota	ıls		19-52	5-24	9-12	5	14	19	14	14	52	12	14	8	6	6	-34

Shooti	ng By Pe	eriod
FG%	8-26	30.8%
3PT%	4-16	25.0%
FT%	4-4	100%
FG%	11-26	42.3%
3PT%	1-8	12.5%
FT%	5-8	62.5%
FG%	19-52	36.5%
<b>3PT%</b>	5-24	20.8%
FT%	9-12	75.0%
	FG% 3PT% FT% 3PT% FT% FG% 3PT%	3PT% 4-16 FT% 4-4 FG% 11-26 3PT% 1-8 FT% 5-8 FG% 19-52 3PT% 5-24

Dead Ball Rebounds: 2, 1

Technical Fouls::NONE

Baylor - 86 Record: 1-0

			FG	3P	FT	Re	bou	ınds	Fo	uls	TP	۸۵	то	ST	Blo	cks	+/-
NO.	Name	Min	M-A	M-A	M-A	OR	DR	TOT	PF	FD	-	2	10	31	BS	ВА	+/-
0	Flo Thamba F	15:05	0-1	0-0	0-2	1	1	2	2	4	0	0	0	0	1	0	7
11	Mark Vital F	26:36	4-8	0-0	0-0	7	8	15	2	1	8	4	4	0	3	2	24
12	Jared Butler G	25:53	8-12	4-7	0-0	0	3	3	3	1	20	5	3	2	1	0	25
31	MaCio Teague G	29:27	6-12	2-6	1-2	3	3	6	0	1	15	1	2	0	0	1	28
45	Davion Mitchell G	31:21	2-8	1-5	1-2	1	3	4	1	2	6	7	4	1	0	0	32
10	Adam Flagler	24:25	6-11	5-9	0-0	2	1	3	1	1	17	1	1	0	0	1	22
23	Jonathan Tchamwa Tchatchoua	19:29	5-9	0-0	2-2	4	5	9	2	2	12	1	1	0	1	1	29
24	Matthew Mayer	10:55	2-4	1-2	1-2	2	2	4	1	1	6	2	1	0	0	1	6
4	LJ Cryer	09:53	0-0	0-0	0-0	0	0	0	1	0	0	0	0	0	0	0	-3
5	Jordan Turner	01:44	0-0	0-0	0-0	0	0	0	0	0	0	0	0	0	0	0	0
13	Jackson Moffatt	01:44	0-1	0-0	0-1	0	1	1	0	1	0	0	0	0	0	0	0
32	Zach Loveday	01:44	0-0	0-0	0-0	0	1	1	0	0	0	0	0	0	0	0	0
35	Mark Paterson	01:44	1-1	0-0	0-0	0	0	0	1	0	2	0	0	0	0	0	0
Tean	n					1	1	2			0		0				
Tota	ls		34-67	13-29	5-11	21	29	50	14	14	86	21	16	3	6	6	34

	Shooting By Period											
1 <sup>st</sup>	FG%	14-29	48.3%									
	3PT%	6-13	46.2%									
	FT%	4-6	66.7%									
2 <sup>nd</sup>	FG%	20-38	52.6%									
	3PT%	7-16	43.8%									
	FT%	1-5	20%									
GM	FG%	34-67	50.7%									
	<b>3PT%</b>	13-29	44.8%									
	FT%	5-11	45.5%									

Dead Ball Rebounds: 3, 0

Technical Fouls::NONE

	WAS	BAY			
Biggest lead	0 (1 <sup>st</sup> 20:00)	37 (2 <sup>nd</sup> 2:10)			
Best Scoring Run	7(1 <sup>st</sup> 6:13)	15(1 <sup>st</sup> 9:55)			
Lead Changes	0				
Times Tied	0				
Time with Lead	00:00	38:15			
Times Tied	00:00	0 0 38:15			

Points from	WAS	BAY
Turnovers	9	11
Paint	26	34
Second Chance	7	24
Fast Breaks	10	10
Bench	26	37

Period by Period Scoring								
	1st	2nd	TOT					
WAS	24	28	52					
BAY	38	48	86					

LIVESTATS
BY GENTUS SPORTS

## 2020-21 TEAM GAME-BY-GAME



## 2020-21 Baylor Basketball Baylor Team Game-by-Game (as of Nov 29, 2020) All games



## TEAM STATISTICS

				Total		3-Point	ers	Free th	rows		Rebou	nds								
Opponent	Date	Score		fg-fga	pct	3fg-fga	pct	ft-fta	pct	off	def	tot	avg	pf	а	t/o	blk	stl	pts	avg
vs Louisiana	11/28/20	112-82	W	45-80	.563	15-27	.556	7-13	.538	15	26	41	41.0	15	25	10	1	12	112	112.0
vs Washington	11/29/20	86-52	W	34-67	.507	13-29	.448	5-11	.455	21	29	50	45.5	14	21	16	6	3	86	99.0
Baylor		198		79-147	.537	28-56	.500	12-24	.500	36	55	91	45.5	29	46	26	7	15	198	99.0
Opponents		134		51-113	.451	11-43	.256	21-28	.750	11	37	48	24.0	29	24	33	9	13	134	67.0

Games played: 2 Points/game: 99.0 FG Pct: 53.7 3FG Pct: 50.0 FT Pct: 50.0 Rebounds/game: 45.5 Assists/game: 23.0 Turnovers/game: 13.0 Assist/turnover ratio: 1.8 Steals/game: 7.5 Blocks/game: 3.5

## 2020-21 OPPONENT GAME-BY-GAME



2020-21 Baylor Basketball Baylor Opponent Game-by-Game (as of Nov 29, 2020) All games



21

## OPPONENT STATISTICS

				Total		3-Point	ers	Free th	rows		Rebou	nds								
Opponent	Date	Score		fg-fga	pct	3fg-fga	pct	ft-fta	pct	off	def	tot	avg	pf	а	t/o	blk	stl	pts	avg
vs Louisiana	11/28/20	112-82	W	32-61	.525	6-19	.316	12-16	.750	6	23	29	29.0	15	12	19	3	5	82	82.0
vs Washington	11/29/20	86-52	W	19-52	.365	5-24	.208	9-12	.750	5	14	19	24.0	14	12	14	6	8	52	67.0
Opponents		134		51-113	.451	11-43	.256	21-28	.750	11	37	48	24.0	29	24	33	9	13	134	67.0
Baylor		198		79-147	.537	28-56	.500	12-24	.500	36	55	91	45.5	29	46	26	7	15	198	99.0

Games played: 2 Points/game: 67.0 FG Pct: 45.1 3FG Pct: 25.6 FT Pct: 75.0 Rebounds/game: 24.0 Assists/game: 12.0 Turnovers/game: 16.5 Assist/turnover ratio: 0.7 Steals/game: 6.5 Blocks/game: 4.5

## THE LAST TIME ...

THE LAST TIME A PAVIOR TEAM	
THE LAST TIME A BAYLOR TEAM Scored 110 Points	112 vs. Louisiana, Lafavotto (11/28/20)
Scored 100 Points	
Scored 90 Points	
Scored Fewer than 50 Points	
Won by 40 Points	
Won by 30 Points	
Shot 65 pct from floor	
Shot 60 pct from floor	
Shot less than 30 pct from floor Shot 65 pct from 3FG	
Shot 60 pct from 3FG	
Shot less than 15 pct from 3FG	
Shot less than 10 pct from 3FG	
Made 15 3-point field goals	
Failed to make a 3FG	
Shot 95 pct from FT line	
Shot 90 pct from FT line Shot less than 40 pct from FT line	
Had 60 Rebounds	
Had 55 Rebounds	
Had 50 Rebounds	
Had 25 Offensive Rebounds	26 vs. Kansas (1/12/19)
Had 20 Offensive Rebounds	
Had 40 Defensive Rebounds	
Had 35 Assists	
Had 30 Assists Had 25 Assists	
Had 25 Turnovers	
Had 20 Turnovers	
Had fewer than 7 Turnovers	• • • • • • • • • • • • • • • • • • • •
Had fewer than 5 Turnovers	
Had 16 Steals	
Had 15 Steals	
Had 12 StealsHad 12 Blocked Shots	
Had 10 Blocked Shots	
Had no Blocked Shots	
Had two 20-point scorers Mario Kegler (23	
Had two 25-point scorers Jo Lual-Acuil Jr. (31),	
Had seven double-figure scorers	
Had six double-figure scorersHad five double-figure scorers	
Had all five starters score in double figures	
Had all five starters score 15+ points	vs. Central Arkansas (11/10/17)
Had no players score in double figures	
Had no starters score in double figures	
Had four players score 15+ points Had five players score 15+ points	
Had four players score 18+ points	
Had four players with 5+ assists	
Had two double-doubles Freddie Gillespie (10p/11r),	Davion Mitchell (14p/10a) vs. Kansas State (2/25/20)
Had two double-figure rebounders Mark Vital	
Scored 50-plus points in first half	
Scored 50-plus points in second half	
Scored 50-plus points in both halves Scored 60-plus points in first half	
Scored 60-plus points in second half	
Scored fewer than 20 points in 1st half	
Scored fewer than 20 points in 2nd half	19 vs. Butler (12/20/19)
Overcame a 20-point deficit to win	vs. Louisville, trailed 32-10, won 66-63 (11/25/16)
Overcame a 15-pt deficit with less than 10 min left to win.	vs. Texas, trailed 55-36, won 84-83 (2/27/19)
Overcame a 20-point deficit Overcame a 15-point halftime deficit to win	
Overcame a 10-point halftime deficit to win	
Overcame a 10-point 2nd half deficit to win on the roa	
Won an OT game	
Lost an OT game	
Won a 20T game	
Lost a 20T game	
	Never
Won a 30T game	93.97 at SMII (1/0/99)
Lost a 30T game	
Lost a 30T game	
Lost a 30T game	

THE LAST TIME A BAYLOR PLAYER	<u>-</u>
	Kenny Chery (20/10/12) vs. Kansas State (2/15/14)
	Ekpe Udoh (18/17/10) vs. Morgan State (1/6/10)
	Terry Maston (12p/10r) vs. TAMU-CC (11/13/17)
	King McClure (12p/10r) vs. George Mason (11/24/18)
	Makai Mason (40) vs. TCU (2/2/19)
	Jared Butler (30) vs. Central Arkansas (11/5/19)
	Jared Butler (31) at Kansas (3/9/19)
	King McClure (20) at Oklahoma State (1/14/19)
	Makai Mason (27) vs. TCU (2/2/19)
	Jared Butler (23) at Kansas (3/9/19)
	Nuni Omot (30) at Kansas State (3/3/18)
	Terry Maston (26) vs. Mississippi State (3/18/18)
	King McClure (6-7) at Oklahoma State (1/14/19)
	Jo Lual-Acuil Jr. (20) vs. Savannah State (12/17/17)
	Freddie Gillespie (8) vs. Texas Tech (3/2/20)
Had 12 Rebounds in a Half	Johnathan Motley (14 in 2nd half) vs. Texas (1/17/17)
Had 10 Rebounds in a Half	King McClure (10 in 1st half) vs. George Mason (11/24/18)
	Jake Lindsey (11 AST/0 TO) vs. Kansas State (3/9/17)
	Freddie Gillespie (6) vs. TCU (2/1/20)
	Freddie Gillespie (6) vs. TCU (2/1/20)
	Lester Medford (7) vs. Savannah State (11/23/15)
	3), Davion Mitchell (41), Jared Butler (40) vs. TTU (3/2/20)
	ual-Acuil Jr. (48) & Manu Lecomte (46) at Texas (2/12/18)
	Terry Maston (2FG) vs. Texas Tech, 59-57 (2/17/18)
	s Jo Lual-Acuil Jr. (Dunk) at Texas, 74-73 <i>20t</i> (2/12/18)
	Lester Medford (3FG) at Texas Tech, 63-60 (1/16/16)
wade a Game-winning FT in Final TO Seconds	Mario Kegler vs. Texas, 84-83 <i>0T</i> (2/29/19)
THE LAST TIME A BAYLOR OPPONEN	NT
Scored 100 Points	<b>VT</b> 102 at Kansas (1/2/16)
Scored Fewer than 50 Points at Home	
Scored Fewer than 50 Points on the Road	
Scored Fewer than 40 Points	
Shot 65 pct from floor	
Shot 60 pct from floor	62.0 (31-50) vs. Oklahoma (1/23/16)
Shot less than 25 pct from floor	
Shot 55 pct from 3FG	55.7 (15-27) vs. Texas (2/27/19)
Shot less than 15 pct from 3FG	
	15 vs. Texas (2/27/19)
	95.7 (22-23) at Ole Miss (1/28/17)
	62 vs. Wake Forest [Anaheim] (11/30/08)
Had 20 Offensive Rebounds	20 vs. Wagner (3/13/18)
Had OF Assista	00 011-1- (4/00/40)

Won by 30 Points	40 at Oklahoma (1/20/07)
Shot 65 pct from floor	
Shot 60 pct from floor	62.0 (31-50) vs. Oklahoma (1/23/16)
Shot less than 25 pct from floor	23.4 (11-47) vs. Prairie View A&M (12/2/15)
Shot 55 pct from 3FG	55.7 (15-27) vs. Texas (2/27/19)
Shot less than 15 pct from 3FG	143 (2-14) vs. George Mason (11/24/18)
Made 15 3-point field goals	15 vs. Texas (2/27/19)
Shot 95 pct from FT line	95.7 (22-23) at Ole Miss (1/28/17)
Shot less than 50 pct from FT line	33.3 (5-15) vs. Texas (1/4/20)
Had 50 Rebounds	62 vs. Wake Forest [Anaheim] (11/30/08)
Had fewer than 20 Rebounds	
Had 20 Offensive Rebounds	20 vs. Wagner (3/13/18)
Had 25 Assists	29 vs. Oklahoma (1/23/16)
Had 20 Turnovers	20 vs. Texas Tech (3/2/20)
Had fewer than 5 Turnovers	4 at West Virginia (2/22/14)
Had 13 Steals	15 at West Virginia (1/10/17)
Had 12 Steals	12 vs. West Virginia (3/9/17)
Had 12+ Blocked Shots	13 vs. West Virginia (2/20/18)
Had 10+ Blocked Shots	
Had no Blocked Shots	
Had two 20-point scorersCedric Ru	ussell (26), Theo Akwuba (22) vs. ULL (11/28/20)
Had three 20-point scorers Abdel Nader (26), Georges Niang	g (24), Monte Morris (20) vs. Iowa State (2/16/16)
Had five double-figure scorers	
Had four 15+ point scorers	at Texas (2/12/18)
Had no double-figure scorers	
Had two double-figure rebounders Kenrich William	ns (12), Vlad Brodziansky (10) at TCU (1/21/17)
Scored 50-plus points in 1st half	51 at Texas A&M (12/19/15)
Scored 50-plus points in 2nd half	
Scored 20 points or fewer in 1st half	
Scored 20 points or fewer in 2nd half	
Failed to make a 3FG	vs. Oklahoma, 0-12 (2/25/12)

## THE LAST TIME A BAYLOR OPPOSING PLAYER

Scored 30 Points	Brandon Clarke (36) vs. Gonzaga (3/23/19)
Had 20 Rebounds	Jamahl Mosley (20) vs. Colorado [Kansas City] (3/8/01)
Had 15 Rebounds	Udoka Azubuike (19) vs. Kansas (2/22/20)
Had 10 Assists	
Had 8 Turnovers	Trae Young (8) vs. Oklahoma (2/27/18)
Had 7 Turnovers	
Had 8 Blocked Shots	Sagaba Konate (9) vs. West Virginia (2/20/18)
Had 7 Blocked Shots	Udoka Azubuike (7) at Kansas (1/11/20)
Had 6 Blocked Shots	
Had 5 Steals	Dedric Lawson (5) vs. Kansas (1/12/19)
Had 6 Steals	Jevon Carter (6) vs. West Virginia (3/9/18)

## 2020-21 INDIVIDUAL SUPERLATIVES

CATEGORY	BAYLOR	OPPONENT
Points Scored	21, MaCio Teague vs. ULL (11/28)	26, Cedric Russell vs. ULL (11/28)
Field Goals Made	9, MaCio Teague vs. ULL (11/28)	10, Cedric Russell vs. ULL (11/28)
FGs Attempted	18, MaCio Teague vs. ULL (11/28)	17, Cedric Russell vs. ULL (11/28)
Highest FG % (min 5 made)	.778 (7-9), Davion Mitchell vs. ULL (11/28)	1.000 (9-9), Theo Akwuba vs. ULL (11/28)
3-Point FGs Made	5, LJ Cryer vs. ULL (11/28)	3, Cedric Russell vs. ULL (11/28)
	5, Adam Flagler vs. Washington (11/29)	
3-Point FGs Attempted	9, Adam Flagler vs. Washington (11/29)	8, Cedric Russell vs. ULL (11/28)
		8, RaeQuan Battle vs. Washington (11/29)
3-Point FG % (min 5 att)	.714 (5-7), LJ Cryer vs. ULL (11/28)	.400 (2-5), Brayan Au vs. ULL (11/28)
		.400 (2-5), Erik Stevenson vs. Washington (11/29)
Free Throws Made	2, four times	4, Brayan Au vs. ULL (11/28)
Free Throws Attempted	4, Flo Thamba & Davion Mitchell vs. ULL (11/28)	5, Brayan Au vs. ULL (11/28)
Free Throw % (min 7 att)	_	_
Offensive Rebounds	7, Mark Vital vs. Washington (11/29)	4, Theo Akwuba vs. ULL (11/28)
Defensive Rebounds	8, Mark Vital vs. Washington (11/29)	6, Dou Gueye vs. ULL (11/28)
Total Rebounds	15, Mark Vital vs. Washington (11/29)	8, Dou Gueye & Theo Akwuba vs. ULL (11/28)
Assists	7, Adam Flagler vs. ULL (11/28)	4, Marcus Tsohonis vs. Washington (11/29)
	7, Davion Mitchell vs. Washington (11/29)	
Turnovers	4, Mark Vital & Davion Mitchell vs. Washington (11/29)	5, Cedric Russell & Brayan Au vs. ULL (11/28)
Blocked Shots	3, Mark Vital vs. Washington (11/29)	4, Nate Roberts vs. Washington (11/29)
Steals	3, Vital, Butler & Mitchell vs. ULL (11/28)	3, Erik Stevenson vs. Washington (11/29)
Minutes Played	32, MaCio Teague vs. ULL (11/28)	36, Brayan Au vs. ULL (11/28)
Fouls Drawn	6, Davion Mitchell vs. ULL (11/28)	5, Theo Akwuba vs. ULL (11/28)
Plus-Minus	+32, Davion Mitchell vs. Washington (11/29)	-1, Nate Pryor vs. Washington (11/29)

## **2020-21 TEAM SUPERLATIVES**

BAYLOR HIGH	BAYLOR LOW	CATEGORY	<b>OPPONENT HIGH</b>	OPPONENT LOW
112 vs. ULL (11/28)	86 vs. Washington (11/29)	Points Scored	82 vs. ULL (11/28)	52 vs. Washington (11/29)
53 vs. ULL (11/28)	38 vs. Washington (11/29)	Points, 1st Half	40 vs. ULL (11/28)	24 vs. Washington (11/29)
59 vs. ULL (11/28)	48 vs. Washington (11/29)	Points, 2nd Half	42 vs. ULL (11/28)	28 vs. Washington (11/29)
_	_	Points/Overtime	_	
45 vs. ULL (11/28)	34 vs. Washington (11/29)	Field Goals Made	32 vs. ULL (11/28)	19 vs. Washington (11/29)
80 vs. ULL (11/28)	67 vs. Washington (11/29)	Field Goal Attempts	61 vs. ULL (11/28)	52 vs. Washington (11/29)
.563 (45-80) vs. ULL (11/28)	.507 (34-67) vs. Washington (11/29)	FG Percentage	.525 (32-61) vs. ULL (11/28)	.365 (19-52) vs. Washington (11/29)
15 vs. ULL (11/28)	13 vs. Washington (11/29)	3-Point FGs Made	6 vs. ULL (11/28)	5 vs. Washington (11/29)
29 vs. Washington (11/29)	27 vs. ULL (11/28)	3-Point FG Attempts	24 vs. Washington (11/29)	19 vs. ULL (11/28)
.556 (15-27) vs. ULL (11/28)	.448 (13-29) vs. Washington (11/29)	3-Point FG Percentage	.316 (6-19) vs. ULL (11/28)	.208 (5-24) vs. Washington (11/29)
7 vs. ULL (11/28)	5 vs. Washington (11/29)	Free Throws Made	12 vs. ULL (11/28)	9 vs. Washington (11/29)
13 vs. ULL (11/28)	11 vs. Washington (11/29)	Free Throw Attempts	16 vs. ULL (11/28)	12 vs. Washington (11/29)
.538 (7-13) vs. ULL (11/28)	.454 (5-11) vs. Washington (11/29)	Free Throw Percentage	.750, twice	.750, twice
21 vs. Washington (11/29)	15 vs. ULL (11/28)	Offensive Rebounds	6 vs. ULL (11/28)	5 vs. Washington (11/29)
29 vs. Washington (11/29)	26 vs. ULL (11/28)	Defensive Rebounds	23 vs. ULL (11/28)	14 vs. Washington (11/29)
50 vs. Washington (11/29)	41 vs. ULL (11/28)	Total Rebounds	29 vs. ULL (11/28)	19 vs. Washington (11/29)
25 vs. ULL (11/28)	21 vs. Washington (11/29)	Assists	12, twice	12, twice
16 vs. Washington (11/29)	10 vs. ULL (11/28)	Turnovers	19 vs. ULL (11/28)	14 vs. Washington (11/29)
6 vs. Washington (11/29)	1 vs. ULL (11/28)	<b>Blocked Shots</b>	6 vs. Washington (11/29)	3 vs. ULL (11/28)
12 vs. ULL (11/28)	3 vs. Washington (11/29)	Steals	8 vs. Washington (11/29)	5 vs. ULL (11/28)
15 vs. ULL (11/28)	14 vs. Washington (11/29)	Fouls	15 vs. ULL (11/28)	14 vs. Washington (11/29)

Milk	off bench)
CAR   10.0   2.0   2.3   0.6   5.07   0.00   5.30   • Born in Congn., upder it Anglend, France and South Africa, emparised to United States in 20.2   • Institute of 35 often over 10.5 cereor minutes given of market 20 minutes 2   • Institute 2   • Inst	
MIN   PTS   REB   AST   F6%   3F6%   FT%   F7%	4
SEA   12.5   8.5   1.0   0.5   667   7.714   .000	
Second Part	
SEA 2.0	
SEA   2.0   0.0   0.0   0.0   0.00	exas
Ranked No. 11 recruit in Texas and No. 24 St nationally in 2019 spigning class by ESPN   Played first two prepasons at Clobel Learning Village in Houston   Twin brother, Jalyn, is sophomore on Central Oklahoma baskethall squad	
Second   S	
Second   S	, Ga.
Second   S	2018-19
MIN PTS REB AST FG% 3FG% FT%  SEA 2.0 0.0 1.0 0.0 .000 .000 .000 .000  **Has appeared in 7 carer games, totaling 2 rebounds and 1 steal in 15 minutes  **Has appeared in 7 carer games and 1 steal in 15 minutes  **Const. 10 pt = 16-7 ** 2UU ** S0. ** Magnolia, 1  **Has appeared in 7 carer games, totaling 2 rebounds and 1 steal in 15 minutes  **Const. 10 pt = 16-7 ** 2UU ** S0. ** Magnolia, 1  **Has appeared in 7 carer games, totaling 2 rebounds and 1 steal in 15 minutes  **Const. 10 pt = 16-7 ** 2UU ** S0. ** Magnolia, 1  **Has appeared in 7 carer games, totaling 2 rebounds and 1 steal in 15 minutes	
MIN PTS REB AST FG% 3FG% FT%  SEA 2.0 0.0 1.0 0.0 .000 .000 .000 .000  **Has appeared in 7 carer games, totaling 2 rebounds and 1 steal in 15 minutes  **Has appeared in 7 carer games and 1 steal in 15 minutes  **Const. 10 pt = 16-7 ** 2UU ** S0. ** Magnolia, 1  **Has appeared in 7 carer games, totaling 2 rebounds and 1 steal in 15 minutes  **Const. 10 pt = 16-7 ** 2UU ** S0. ** Magnolia, 1  **Has appeared in 7 carer games, totaling 2 rebounds and 1 steal in 15 minutes  **Const. 10 pt = 16-7 ** 2UU ** S0. ** Magnolia, 1  **Has appeared in 7 carer games, totaling 2 rebounds and 1 steal in 15 minutes	
MIN PTS REB AST FG% 3FG% FT%  SEA 2.0 0.0 1.0 0.0 .000 .000 .000 .000  **Has appeared in 7 carer games, to taking 2 rebounds and 1 steal in 15 minutes  **Control Open price with the price of the price	, La.
MIN PTS REB AST FG% 3FG% FT%  SEA 2.0 0.0 1.0 0.0 .000 .000 .000 .000  **Has appeared in 7 carer games, totaling 2 rebounds and 1 steal in 15 minutes  **Has appeared in 7 carer games and 1 steal in 15 minutes  **Const. 10 pt = 16-7 ** 2UU ** S0. ** Magnolia, 1  **Has appeared in 7 carer games, totaling 2 rebounds and 1 steal in 15 minutes  **Const. 10 pt = 16-7 ** 2UU ** S0. ** Magnolia, 1  **Has appeared in 7 carer games, totaling 2 rebounds and 1 steal in 15 minutes  **Const. 10 pt = 16-7 ** 2UU ** S0. ** Magnolia, 1  **Has appeared in 7 carer games, totaling 2 rebounds and 1 steal in 15 minutes	
MIN PTS REB AST FG% 3FG% FT%  SEA 2.0 0.0 1.0 0.0 .000 .000 .000 .000  **Has appeared in 7 carer games, to taking 2 rebounds and 1 steal in 15 minutes  **Control Open price with the price of the price	and C
MIN PTS REB AST FG% 3FG% FT%  SEA 2.0 0.0 1.0 0.0 .000 .000 .000 .000  **Has appeared in 7 carer games, to taking 2 rebounds and 1 steal in 15 minutes  **Control Open price with the price of the price	
MIN PTS REB AST FG% 3FG% FT%  SEA 2.0 0.0 1.0 0.0 .000 .000 .000 .000  **Has appeared in 7 carer games, to taking 2 rebounds and 1 steal in 15 minutes  **Control Open price with the price of the price	,
MIN PTS REB AST FG% 3FG% FT%  SEA 2.0 0.0 1.0 0.0 .000 .000 .000 .000  **Has appeared in 7 carer games, totaling 2 rebounds and 1 steal in 15 minutes  **Has appeared in 7 carer games and 1 steal in 15 minutes  **Const. 10 pt = 16-7 ** 2UU ** S0. ** Magnolia, 1  **Has appeared in 7 carer games, totaling 2 rebounds and 1 steal in 15 minutes  **Const. 10 pt = 16-7 ** 2UU ** S0. ** Magnolia, 1  **Has appeared in 7 carer games, totaling 2 rebounds and 1 steal in 15 minutes  **Const. 10 pt = 16-7 ** 2UU ** S0. ** Magnolia, 1  **Has appeared in 7 carer games, totaling 2 rebounds and 1 steal in 15 minutes	
MIN PTS REB AST FG% 3FG% FT%  SEA 2.0 0.0 1.0 0.0 .000 .000 .000 .000  **Has appeared in 7 carer games, totaling 2 rebounds and 1 steal in 15 minutes  **Has appeared in 7 carer games and 1 steal in 15 minutes  **Const. 10 pt = 16-7 ** 2UU ** S0. ** Magnolia, 1  **Has appeared in 7 carer games, totaling 2 rebounds and 1 steal in 15 minutes  **Const. 10 pt = 16-7 ** 2UU ** S0. ** Magnolia, 1  **Has appeared in 7 carer games, totaling 2 rebounds and 1 steal in 15 minutes  **Const. 10 pt = 16-7 ** 2UU ** S0. ** Magnolia, 1  **Has appeared in 7 carer games, totaling 2 rebounds and 1 steal in 15 minutes	nt range
MIN PTS REB AST FG% 3FG% FT%  • Third-year sophomore walk-on wing from Magnolia High School; took voluntary redshirt  SEA 2.0 0.0 1.0 0.0 .000 .000 .000 .000 .00	exas
SEA 2.0 0.0 1.0 0.0 0.00 0.00 0.00 - nas appealed in 7 career gainings, circaing 2 recommiss and 1 stream 13 minutes  SEA 2.0 0.0 1.0 0.0 0.00 0.00 - nas appealed in 7 career gainings, circaing 2 recommiss and in 13 minutes  SEA 2.0 0.0 1.0 0.0 0.00 0.00 0.00 - nas appealed in 7 career gainings, circaing 2 recommiss and in 13 minutes	
• 3.time first-team All District 20.5A honorog and 2.time TARC All Region selection	
CAR 2.0 0.0 0.3 0.0 0.00 0.00 0.00 0.00 • Holds MHS record for single-game scoring with 45-point game	
Jonathan Tchamwa Tchatchoua (cHAWM-wuh CHAT-chew-wuh) F ● 6-8 ● 245 ● So. ● Douala, Came MIN PTS REB BLK FG% 3FG% FT% ● Third-year sophomore big man, transferred to BU after one season at UNLV; on practice sque	
SEA 17.5 9.0 8.0 0.5 .500 .000 1.000 • Posted 12 points, 9 rebounds and 1 block in 19 minutes off bench vs. Washington (11/29)	
B12	13.3 mpg
I Chamwa I Chalchoud's Career stats include one season at UNLV	
Matthew Mayer (MYE-er) G/F • 6-9 • 225 • Jr. • Austin, T	2749
SEA 12.0 7.0 3.5 1.5 .429 .333 .500 • Last 9 Games: 8.4 ppg in 14.8 mpg, shooting 53% (30-57), including 63% on 2-point F(	
B12 — — — — — — — — — — — — — — — — — — —	
MaCio Teague (may-SEE-oh)  G • 6-4 • 195 • Sr. • Cincinnati,  MIN PTS REB AST FG% 3FG% FT% • 5th-year senior, earned 2020 2nd Team All-Big 12 and unanimous Big 12 All-Newcomer T	
SEA 30.5 18.0 6.5 2.5 .500 .385 .500 • Led team in scoring with 15+ points in 6 straight games before breaking wrist at Texas (2	(10/20)
B12	J, 9 at WVU)
• Has made a 3FG in 52 of last 55 games; 12 career games with 5+ 3FGs, 39 games with  7 and b Lovedov.	
Zach Loveday  F • 7-0 • 215 • Fr. • Gallipolis,  MIN PTS REB BLK FG% 3FG% FT% • True freshman 7-footer from Ohio, played final two HS seasons at Huntington Prep in West V	
SEA 3.0 1.0 0.5 0.0 1.000 .000 .000 • Ranked No. 2 player in Ohio and No. 20 center in 2020 class by ESPA • Ranked No. 51 player nationally and No. 12 among centers in 2020 class by Rivals	giilla
* Has made a 3FG in 52 of last 55 games; 12 career games with 5+ 3FGs, 39 games with  **True freshman 7-footer from Ohio, played final two HS seasons at Huntington Prep in West V  **SEA** 3.0** 1.0** 0.5** 0.0** 1.000** 0.000** 0.000** 0.000** 1 of 5 players on 2019-20 Huntington Prep squad to sign with Division I programs  **Father, Billy Loveday, played basketball at Hanover College**  **Has made a 3FG in 52 of last 55 games; 12 career games with 5+ 3FGs, 39 games with  **For T-0 ** 215 ** Fr. ** Gallipolis,**  **True freshman 7-footer from Ohio, played final two HS seasons at Huntington Prep in West V  **Ranked No. 2 player in Ohio and No. 20 center in 2020 class by ESPN  **Ranked No. 51 player nationally and No. 12 among centers in 2020 class by Rivals  **I of 5 players on 2019-20 Huntington Prep squad to sign with Division I programs  **Father, Billy Loveday, played basketball at Hanover College**	
	Ga
MIN PTS REB AST FG% 3FG% FT% • 1 of 10 semifinalists for 2020 Naismith Trophy Defensive Player of Year (joining Mark)	
SEA 29.0 12.0 4.0 6.5 .529 .429 .500 • 2020 Big 12 Newcomer of Year, 2nd Team All-Big 12, Big 12 All-Defensive Team meml Finished 2nd in Big 12 with 1.61 assist-to-TO ratio and 4th with 3.9 apg in 2020 confe	ital)
MIN PTS REB AST FG% 3FG% FT%  SEA 29.0 12.0 4.0 6.5 .529 .429 .500 B12	ital) er
Head Coach: Scott Drew (18th season at Paylor)  Associate Head Coach: Joseph Joseph Tong (18th season at Paylor)  Special Assistant & Director of Player Personnel: Jared Coach: Paylor Pe	ital) er

Head Coach: Scott Drew (18th season at Baylor)
Associate Head Coach: Jerome Tang (18th season at Baylor)
Assistant Coach: Alvin Brooks III (5th season at Baylor)
Assistant Coach: John Jakus (4th season at Baylor)

Special Assistant & Director of Player Personnel: Jared Nuness Special Assistant to the Head Coach: Bill Peterson Director of Basketball Operations: Aditya Malhotra Director of Video Operations: Ty Beard Athletic Trainer: Dave Snyder Strength Coach: Charlie Melton