



2019-2020 Lady Bears Basketball Game Notes • 🛩 @BaylorWBB 🗖 @BaylorWBB 📢 @BaylorWBB BaylorBears.com



#2|2**BAYLOR** (24-1, 13-0) vs **OKLAHOMA** (12-13, 5-8)

Feb. 22, 2020 • 4 p.m. Waco, Texas Ferrell Center (10,284)

NOW ESFIT+

WATCH: ESPN + | ESPN App Talent: John Morris (PBP), Jim Haller (Color), LISTEN: BaylorBears.com/1660 AM/92.3 FM Talent: Bruce Gietzen (PBP), Maggie Davis-Stinnett (Color)

SERIES MATCHUP

All-Time Series Baylor leads, 30-25 Waco 15-9 Norman 14-12 Neutral 11-2 Mulkey Era 26-18

First Meeting Oklahoma won in College Station

Jan. 9, 1980

Last Meeting Baylor won in Norman, 77-56

Jan. 4, 2020

TEAM INFORMATION

#2/2 BAYLOR LADY BEARS (24-1, 13-0)

Location: Waco, Texas Conference: Big 12 Head Coach: Kim Mulkey (La. Tech, 1984)

Career Record: 600-100 (.857) BU Record: Same

OKLAHOMA SOONERS (12-13, 5-8)

Location: Norman, Okla Conference: Big 12

Head Coach: Sherri Coale (Oklahoma Christian 1987, 24th Year)

LADY BEARS **SCHEDULE & RESULTS**

DATE	BU	OPP	OPPONENT	TV	TIME/RESULT
N5	2/2	- -	NEW HAMPSHIRE	ESPN+	W, 97-29
N8	2/2	- -	GRAMBLING	ESPN+	W, 120-46
N14	2/2	- -	HOUSTON BAPTIST	ESPN+	W, 112-42
N19	2/2	21/22		ESPN+	W, 58-46
N21	2/2	- -	LAMAR	ESPN+	W, 90-28
N28	2/2	- -	vs. Washington State %		W, 89-66
N29	2/2		vs. Indiana %		W, 77-62
N30	2 2	5/6	vs. South Carolina %		L, 74-59
D4	7/6	- -	GEORGIA ^	ESPN+	W, 72-38
D18	7/5	- -	ARKANSAS STATE	ESPN+	W, 111-43
D30	6/6	- -	MOREHEAD STATE	ESPN+	W, 94-47
J4	6/6	- -	at Oklahoma *!	FS-Okla	W, 77-56
J9	6/6	1/1	at UCONN	ESPN	W, 74-58
J12	6/6	- -	OKLAHOMA STATE *	ESPNU	W, 94-48
J15	2/1	- -	at Kansas *	ESPN+	W 90-47
J18	2/1	17/18	WEST VIRGINIA *	FS1	W, 91-51
J22	2/1	- -	at TCU *	HFTV	W, 66-57
J25	2/1	- -	TEXAS TECH *	ESPN+	W, 87-79
J28	2/1	- -	IOWA STATE *	FS1	W, 83-62
J31	2/1	RV/-	at Texas *	FS1	W, 64-44
F5	2/1	- -	KANSAS *	ESPN+	W, 97-44
F8	2/1	- -	at Kansas State *	ESPN+	W, 54-40
F12	2/2	RV/RV	TCU *	ESPN+	W, 81-62
F15	2/2	- -	at Oklahoma State! *	ESPN+	W, 69-42
F18	2/2	- -	at Texas Tech *	FSN	W, 77-62
F22	2/2	- -	OKLAHOMA *!	ESPN+	4 p.m.
F24			at West Virginia *	FS1	6 p.m.
F29			KANSAS STATE *	ESPN+	6 p.m.
M5			TEXAS *	FS1	7:30 p.m.
M8			at Iowa State *	FSN	Noon

- * BIG 12 Conference Game
- ^ Big 12/SEC Challenge
- % Paradise Jam (St. Thomas, USVI)

! Doubleheader w/men's basketball

ONLINE COVERAGE TV COVERAGE: ESPN+ **SOCIAL MEDIA** DISH @BaylorWBB • #SicEm n/a LIVE STATISTICS DIRECTV BaylorStats.com UVERSE/GRANDE/SPECTRUM: **GAMEDAY CENTRAL**

BaylorBears.com n/a ONLINE: n/a

BAYLOR ATHLETICS COMMUNICATIONS KYLE ROBARTS Associate Director

C: 254-405-9492 E: Kyle Robarts@Baylor.edu

STORY LINES

MULKEY REACHES HISTORIC MILESTONE AT TEXAS TECH

Baylor's win at Texas Tech Tuesday gave 20th-year head coach Kim Mulkey her 600th victory, and she became the fastest NCAA Division I coach, man or woman, to accomplish the feat. Her milestone along with the Baylor men's 23-game Big 12-win streak (record) led off the 10 p.m. ESPN SportsCenter Tuesday night. While not a complete list, Mulkey beat Adolph Rupp (704 games), Geno Auriemma (716), Jerry Tarkanian (720), Pat Summitt (734), Roy Williams (739), John Wooden (755) and Dean Smith (773) to the punch. Were Baylor to fall to Texas Tech, the Lady Bears would need pull out just one win in the following three games for Mulkey to still achieve the feat. In addition to reaching the milestone in the fewest amount of games, Mulkey would also reach 600 in her 20th season, two seasons faster than the next coach on the list, Auriemma, who achieved 600 in his 22nd season at UConn. SEE PAGE 7 FOR FULL LIST

MULKEY NAMED A NAISMITH MEMORIAL BASKETBALL HALL OF FAME FINALIST FOR THE SECOND TIME

Feb. 14, Baylor head coach Kim Mulkey learned that she was a finalist in the coach category for the 2020 Naismith Memorial Basketball Hall of Fame Class. Mulkey was also a finalist in 2018 in the coach category, and she was also nominated as a player. Mulkey joined Rudy Tomjanovich, Barbara Stevens, Tamika Catchings, Kobe Bryant, Tim Duncan, Kevin Garnett and Eddie Sutton as the eight finalists this year. A finalist needs 18 of 24 votes from the committee to be inducted into the 2020 class, which will be announced April 4 at 10 a.m. on ESPN from the NCAA Men's Final Four in Atlanta. Enshrinement festivities will take place in Springfield, Mo., Aug. 28-30.

STREAKS ON THE LINE FOR BAYLOR VS. OKLAHOMA

Baylor won its 54th-straight Big 12 game in the regular season Tuesday in Lubbock, which ranks as the seventh-longest conference-win streak in NCAA history. The Lady Bears will shoot for No. 55 Saturday at home vs. Oklahoma; to catch the sixth-best streak in NCAA history, Baylor will need 57 (UConn, 2008-2012). Baylor's home win streak is at 53 games and is the longest active home-court win streak in the NCAA. If Baylor wins its 54th-straight at home Saturday, it would tie for 11th all-time best home-win streak in NCAA history.

THREE LADY BEARS NAMED FINALISTS FOR WBCA 'STARTING FIVE' AWARDS

Te'a Cooper, Lauren Cox and Queen Egbo have all be selected as finalists in their respective positions for the Naismith Hall of Fame/ WBCA Starting Five Awards. Cooper was named a finalist for the Nancy Lieberman Award that honors the nation's top point guard Monday, for the third-straight year Cox was named a finalist for the Katrina McClain Award for nation's top power forward Thursday, and Egbo earned a

spot on Friday's Lisa Leslie Award top 10 for the nation's top center. All three awards named 10 finalists this week and will narrow the list to the "Final Five" in March.

NCAA SELECTION COMMITTEE PUTS LADY BEARS AS NO. 2 OVERALL SEED, NO. 1 IN DALLAS REGIONAL

Feb. 3, at halftime of the UConn vs. Oregon game on ESPN2, the NCAA Women's Basketball Selection Committee had its first reveal of the Top-16 teams. The committee picked South Carolina as the No. 1 overall seed and Baylor as the No. 2 overall seed. Joining SC and BU as No. 1 seeds were Louisville and Oregon with South Carolina headed to the Greenville regional, Baylor to the Dallas regional, Oregon to the Portland regional and Louisville to the Fort Wayne Regional

South Carolina lost to No. 17 Indiana for its only loss of the season Nov. 29 while Baylor's only loss came **CONTINUED ON PAGE 2** ...

TOP PROGRAMS	BY WIN	PCT. SINCE	2010-1 1
SCHOOL	W-L	19-20	PCT.
UConn	349-20	22-3	.946
Baylor	336-24	24-1	.933
Notre Dame	320-47	10-16	.872
Stanford	297-55	23-3	.843
Florida Gulf Coast	257-48	26-2	.843

BAYLOR RECORD & TITLES SINCE 2010-11

			B12 REG	B12
	OVERALL	BIG 12		TOURNEY
YEAR	W-L	W-L	TITLE	TITLE
2010-11	34-3	15-1	√	✓
2011-12	40-0	18-0	√	√
2012-13	34-2	18-0	√	1
2013-14	32-5	16-2	\checkmark	\checkmark
2014-15	33-4	16-2	\checkmark	\checkmark
2015-16	36-2	17-1	\checkmark	\checkmark
2016-17	33-4	17-1	\checkmark	
2017-18	33-2	18-0	\checkmark	\checkmark
2018-19	[•] 37-1	18-0	√	√
2019-20	24-1	13-0		
TOTALS	336-24	166-7	9X	8X

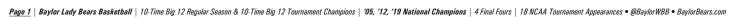
LADY BEARS STARTING 5

#4 TE'A COOPER PPG : 13.8 RPG : 2.5 .433/.407/.743	APG : 4.6	SPG: 1.7
#20 JUICY LANDRUM PPG: 11.2 RPG: 4.9 .491/.445/.759	APG : 3.6	SPG : 1.0
#2 DIDI RICHARDS PPG : 8.3 RPG : 4.9 .497/.000/.785	APG : 5.5	SPG: 2.1
#1 NALYSSA SMITH PPG: 14.3 RPG: 7.9 .586/.000/.768	APG : 0.6	SPG: 0.9
#15 LAUREN COX PPG: 11.6 RPG: 7.8 .447/.400/.636	APG : 3.6	BPG: 2.6

OU'S PROJECTED STARTING FIVE

G	#30 Taylor Robertson	JR	20.0 ppg	3.3 rpg
G	#12 Gabby Gregory	JR	10.3 ppg	4.4 rpg
G	#25 Madi Williams	SR	15.2 ppg	7.4 rpg
F	#3 Mandy Simpson	JR	5.5 ppg	7.0 rpg
G	#22 Ana Llanusa	SO	15.8 ppg	4.8 apg





LADY BEARS GAME NOTES 2019-20





NUMBERS THAT MATTER



108 The Lady Bears have been ranked in the Associated Press Top 10 since Dec. 8, 2014 marking 108 consecutive weeks in the AP Top 10.

Baylor has 54-straight wins in Big 12 contests in the regular season, that's the 7th best streak in NCAA history and is a Baylor & Big 12 record.

53Baylor's last loss at home came Feb. 6, 2017 vs. Texas (85-79), since then the Lady Bears have won 53 straight at the Ferrell Center. 53-straight home-court wins is tied for the 12th best home-court winning streak in NCAA history and is the nation's longest active streak.

Only 16 times in Kim Mulkey's tenure as OBaylor coach has a team shot 50 percent or hetter.

Under Mulkey, Baylor has lost only one game 1 Under Mulkey, Baylor Has 1051 Unity One going when shooting 50 percent or better from the floor and is 234-1 since the 2000-01.

STORY LINES

to the No. 5-ranked Gamecocks Nov. 30 without Lauren Cox.

The committee will reveal its updated Top 16 March 2 at halftime of the South Florida vs. UConn game on ESPN2, which tips at 7 p.m. ET. Then, the NCAA Committee will have the entire bracket on the ESPN Selection Show at 7 p.m. ET, March 16.

50/50 - BAYLOR'S MAGIC NUMBER OFFENSIVELY & DEFENSIVELY

Kim Mulkey coached teams at Baylor 233-1 when shooting 50 percent or better from the field, while just 16 times in 19-plus seasons has an opponent shot 50 percent or better against the Lady Bears defense. Baylor's only loss when shooting 50 percent or better came vs. Mississippi State in the 2017

COX NABS FOUR MORE LATE-SEASON HONORS; SMITH JOINS HER ON NAISMITH MIDSEASON TEAM

Lauren Cox was named a finalist for the Senior CLASS Award, named to the late-season watch list for the John Wooden Award, earned CoSIDA Academic All-District honors, and was named to the midseason watch list for the Naismith Trophy along with sophomore NaLyssa Smith. The Senior CLASS Award narrowed its list of candidates to 10 women's players who exemplify excellence in competition, in the classroom, and in the community. The Wooden Award honors the top player in college basketball, and Cox was the only Big 12 representative out of 20 players. Smith & Cox are on the Naismith midseason watch list, which consists of 20 players, including lowa State guard Ashley Joens. Cox was also a CoSIDA Academic All District selection for the 2017-18 season; she is eligible for Academic All-American by making the all-district squad.

COX & RICHARDS NAMED AS 15 FINALISTS FOR NAISMITH DEFENSIVE PLAYER OF THE YEAR

Lauren Cox is the 2-time Big 12 Defensive Player of the Year, and DiDi Richards' reputation for her on-ball defense earned her First-Team All-Big 12 honors last year. This year, those performances have carried over to national recognition as the pair made the Naismith Defensive Player of the Year Midseason Team, which includes just 15 players.

Cox has missed time due to injury, but is still averaging 3.0 blocks and 1.1 steals per game while opponent's offensive scouting reports are scrambled when they face the Cox-led Lady Bears. Richards' steal numbers are up to 2.1 per game, she's added 15 blocks this season and still draws assignments for each opponent's too perimeter player throughout the season.

LADY BEARS RANK NO. 1 IN THE NATION IN FOURSTATISTICAL CATEGORIES

The 24-1 Lady Bears rank in the top 10 nationally in 15 categories through games played through Feb. 20. Baylor ranks No. 1 in the nation in three categories: Assists Per Game (22.2), Field Goal Percentage Defense (.305), Scoring Margin (32.4), and 3-Point Field Goal Pct. (.403). In addition, Baylor ranks in the top five in 11 additional categories (full list on page 5).

DiDi Richards ranks 7th nationally in assists to turnover ratio (2.88:1) while also cracking the Top 25 in assists per game at 16th (5.5) and assists at 18th (138). Queen Egbo's .603 shooting percentage ranks 9th in the country and first in the Big 12 while NaLyssa Smith ranks 17th and 2nd, respectively in that category with a. .586 shooting mark.

WRAPPING UP A NINE-YEAR RUN OF DOMINANCE FOR BAYLOR'S LADY BEARS

lead the nation in that category while also ranking in the top five in eight of the last nine years.

Baylor closed 2019 with a 335-23 record between Jan. 2, 2010 and Dec. 30, 2019 for a .936 winning percentage. Last decade produced two national championships (2012, 2019), three Final Fours (2010, 2012, 2019), 10 Sweet 16s, 10 NCAA Tournament appear ances, nine Big 12 regular season championships, and eight Big 12 Tournament titles. It also saw 11 players receive WBCA First-Team All-America honors, seven earned Associated Press All-Americans, eight were named USBWA First-Team All-Americans, Kim Mulkey earned seven different National Coach of the Year honors and six Big 12 Coach of the Year awards. Six players were named Big 12 Player of the Year and 22 players earned First Team All Big 12.

Baylor ranked tops in the nation in 2018-19 in the following categories: Assists (850), Assists Per Game (22.4), Blocked Shots (274), Blocked Shots Per Game (7.2), Defensive Rebounds Per Game (32.0), Rebound Margin (+17.0),

Rebounds (1,790), and won-lost percentage (97.4). But perhaps the most consistent category the Lady Bears led the nation in, was field goal percentage defense, holding opponents to a .318 clip. That marked the third-straight year to

BAYLOR'S NATIONAL RANKINGS IN DEFENSIVE FIELD GOAL PCT.

YEAR	MARK	RANK
2018-19	(.318)	1st
2017-18	(.325)	1st
2016-17	(.313)	1st
2015-16	(.331)	3rd
2014-15	(.347)	5th
2013-14	(.362)	19th
2012-13	(.328)	4th
2011-12	(.310)	2nd
2010-11	(.323)	1st

QUICK FACTS GENERAL INFORMATION

Waco, Texas Location 1845, by the Republic of Texas Chartered: Enrollment: 18,033 President: Dr. Linda Livingstone Faculty Representative: Dr. Carson Mencken Mack B. Rhoades, IV Athletic Director: SWA: Dawn Rogers Sport Administrator: Paul Bradshaw Conference: Big 12 Nickname: Lady Bears Green (3435C) and Gold (1235C) Colors: Ferrell Center (10,284) Arena (capacity): Ferrell Center Press Row: 254-652-3092 Athletic Department: 254-710-1234 254-710-1000

WOMEN'S BASKETBALL HISTORY

First Season: 1974-75 All-Time Record 994-498 (.665) / 45th season Ferrell Center Record: 398-97 (.804) **Overall NCAA Tournament Record:** 50-15 (.769) **NCAA Tournament Appearances:** 4 (2005, '10, '12, '19) Final Four Appearances: NCAA Championships: 3 (2005, 2012, 2019) **Last NCAA Appearance:** 2019, NCAA Final Four (beat No. 1 seed Notre Dame, 82-81) Postseason WNIT Appearances: Last WNIT Appearance: 2003 (lost to Auburn, WNIT finals)

Conference Titles (Last): 10 (2019) Conference Tournament Titles (Last): 10 (2019)

2018-19 REVIEW

Head Coach:

Record at Baylor:

Associate Head Coach:

Asst. AD of Operations:

Coordinator of Operations: Asst. Coord. of Recruiting & Ons:

Assoc. Director of Operations:

Assoc. Director of Operations:

Strength & Conditioning Coach:

Athletic Communications:

Administrative Assistant:

Career Record:

Assistant Coach:

Assistant Coach:

Athletic Trainer:

2018-19 Overall Record: 37-1 2018-19 Big 12 Record (Finish): 18-0 (1st) **NCAA Champion** 2018-19 Postseason:

WOMEN'S BASKETBALL STAFF

(beat No. 1 seed Notre Dame, 82-81)

Kim Mulkey (Louisiana Tech, 1984)

600-100 (.857), 20th season 600-100 (.857), 20th season

Bill Brock

Sytia Messer

Johnny Derrick

Jennifer Roberts

Danhne Mitchell

Makenzie Fuller

Jeremy Heffner

Barbara Spitzer

Kyle Robarts

Alex Olson

Jordin Westbrook

Kavlin Rice

THE BAYLOR LADY BEARS REGIME

SCORING IS TOUGH VS. THE LADY BEARS

2019 NCAA CHAMPIONS
The 2018-19 Lady Bears became just the third women's program in NCAA history to win three titles when Baylor beat Notre Dame 82-81 April 7 in Tampa, Fla. Chloe Jackson's go ahead scoop layup with under five seconds left propelled her to NCAA Final Four Most Outstanding Player honors to go along with a team-high 26 points in the game. The Lady Bears rode the wave of two All-American posts with Kalani Brown and Lauren Cox each earning multiple all-America honors. The pair led Baylor to its 10th regular-season and tournament champoinship in the Big 12 and Kim Mulkey was honored as national coach of the year by the USBWA, the Associated Prress and the WBCA.

2012 NCAA CHAMPIONS

The 2011-12 Lady Bear season was as perfect as it could be. En route to claiming its second NCAA Championship in seven years, Baylor ran the table, posting an unprecedented 40-0 mark and claiming both Big 12 Conference crowns. Brittney Griner and Mulkey swept player of the year and coach of the year honors, earning WBCA, USBWA, Associated Press, Naismith and Big 12 Conference recognition. Baylor was ranked No. 1 wire to-wire in both polls and raced through conference play with a Big 12-record 18-0 mark. Griner and **Odyssey Sims** were named consensus All-Americans, while **Destiny Williams** was a WBCA All-America honorable mention honoree.

2005 NCAA CHAMPIONS

The squad posted a 33-3 record and claimed the Big 12 Conference title with a 14-2 mark. En route to the program's first NCAA Championship, the Lady Bears defeated three No. 1 seeds. Steffanie Blackmon and Sophia Young were both named All-Americans. In addition to earning Big 12 Coach of the Year honors, Mulkey received the New York Athletic Club's prestigious Winged Foot Award.

NCAA TOURNAMENT STAPLE & 9+-YEAR DOMINANCE

- The Lady Bears have made 16 consecutive NCAA Tournament appearances and 18 overall. Those appearances have resulted in three national championships (2005, 2012, 2019), four Final Fours (2005, 2010, 2012, 2019), nine Elite Eights and 14 Sweet Sixteens.
- The Lady Bears are 20-time Big 12 Champions most in Big 12 history capturing 10 consecutive regular season titles and 10 tournament titles.
 Baylor is 334-24 (.933) over the past eight seasons while posting a164-7 (.959) mark in Big 12 play and a 24-1 (.958) in Big 12 Tournament play.
- 288 of Baylor's 334 wins since 2010-11 have been by 10 or more points, and only 16 times in that span has its winning margin been five or fewer points (most recently one, 82-81, vs. No. 3/3 Notre Dame, April. 7, 2019).
- In Baylor's last 489 games, only five times (Texas, .516 and .515; Stanford, .509; West Virginia, .500; South Carolina, .528) has a team shot 50

BIG 12 DYNASTY

- Baylor women's basketball has won a league-leading 20 Big 12 Conference titles, 10 regular season and 10 tournament championships
- Baylor has run the table in the conference four times (2012, 2013, 2018, 2019). It has only happened six times in Big 12 history (Oklahoma: 16-0 in 2006: Nebraska: 16-0 in 2010).
- Baylor has advanced to the Big 12 Championship game nine seasons in a row and 13 times in program history.
- The Lady Bears have won eight of the last nine Big 12 Championship titles, besting No. 13/19 lowa State, 67-49, in the 2019 final.





Page 2 | Baylor Lady Bears Basketball | 10-Time Big 12 Regular Season & 10-Time Big 12 Tournament Champions | '05, '12, '19 National Champions | 4 Final Fours | 18 NCAA Tournament Appearances • @BaylorWBB • BaylorBears.com





HEAD COACH KIM MULKEY • 20TH SEASON



Success = Kim Mulkey. No matter what she's attempted in basketball, whether it be on the court or along the sideline, Mulkey has found success. In 19 seasons as a head coach, she has attained 600 career victories and ranks No. 2 among the winningest active Division I head coaches in winning percentage (.856). She is No. 3 all-time by percentage between two mentors, second-ranked Leon Barmore (.869) and Pat Summitt (.841).

When the Women's Basketball Hall of Famer accepted the position as Baylor University's head women's basketball coach on April 4, 2000, few could have predicted the dramatic and prestigious transformation the program was about to undergo. Inheriting a program that was 7-20 in the year prior to her arrival and had registered 13 losing seasons in the 17 previous years, Mulkey has transformed the Lady Bears into a national power. The former Olympic Gold medalist has three times guided the Lady Bears basketball program to the pinnacle of women's basketball with 2005, 2012 and 2019 NCAA Championships. The Mulkey-led Lady Bears have made 18 NCAA Tournament appearances, 19 20-win seasons, 17 25-win efforts, 10 30-win campaigns and an NCAA record 40 victories and a perfect season in 2011-12. In addition, Mulkey has led the Lady Bears to four Final Four appearances (2005, 2010, 2012, 2019) and a record 20 Big 12 Conference titles.

The 2005 NCAA title was Baylor's first for a women's team sport, and just the second in school history overall. In winning the 2005 championship, Mulkey became the first person, man or woman, to win a basketball national championship as a student-athlete, assistant coach and head coach.

En route to the 2005 NCAA Championship, the Lady Bears won their first Big 12 Conference championship and followed with the conference tournament championship for the first of nine title sweeps. In 2019, Baylor won its unprecedented ninth consecutive regular season Big 12 championship beginning with the 2011 season and its 10th overall (2005). In addition, the Lady Bears have taken 10 Big 12 Tournament Championships, including eight of the last nine (2011-2016; 2018-19) along with 2005 and 2009.

To accompany 10 regular season conference titles, Baylor has run the table in conference play four times with 16-0 marks in 2012 and 2013 along with with 18-0 records in 2018 and 2019. The Big 12 has had six undefeated records in the history of the league in the regular season with Baylor taking four of the six (Oklahoma, 16-0 in 2006; Nebraska, 16-0 in 2010).

Under Mulkey's tutelage, Sophia Young became the program's first two-time Kodak All-American and also the school's first AP All-American, Brittney Griner garnered the program's first national Freshman of the Year honor (2010) and National Player of the Year kudos (2012 and 2013), and Sims followed in 2011. Griner also earned the program's first Honda Cup award. Griner and Sims were both winners of the prestigious Wade Trophy.

Baylor has had a total of 15 players drafted to the WNBA, all under the direction of Mulkey.

The 2004-05 season proved to be Mulkey's breakthrough year. The squad posted a 33-3 record and claimed the Big 12 Conference title with a 14-2 mark. En route to the program's first NCAA Championship, the Lady Bears defeated three No. 1 seeds. Blackmon and Young were both named All-Americans with Young becoming Baylor's third WBCA All-American. In addition to earning Big 12 Coach of the Year honors, Mulkey received the New York Athletic Club's prestigious Winged Foot Award.

Mulkey's ninth season (2008-09) along the sideline was highlighted by another trip to the NCAA's Sweet 16 and a Big 12 Conference Tournament title. The Lady Bears posted a 29-6 record, a final AP ranking of No. 5 and a 12-4 Big 12 record to finish in second place.

In 2009-10, the Lady Bears advanced through the NCAA Tournament to the Final Four in San Antonio before losing to the eventual NCAA Champion and undefeated Connecticut Huskies. The Lady Bears ended the season with a 27-10 record overall and were ranked No. 14 in AP and No. 4 in coaches poll final releases.

The 2011-12 Lady Bear season was as perfect as it could be. En route to claiming its second NCAA Championship in seven years, Baylor ran the table, posting an unprecedented 40-0 mark and claiming both Big 12 Conference crowns. Brittney Griner and Mulkey swept player of the year and coach of the year honors, earning WBCA, USBWA, Associated Press, Naismith and Big 12 Conference recognition. Baylor was ranked No. 1 wire-to-wire in both polls and raced through conference play with a Big 12-record 18-0 mark. Griner and Odyssey Sims were named consensus All-Americans, while Destiny Williams was a WBCA All-America honorable mention honoree.

The 2018-19 team placed Mulkey and Baylor in elite company as just the third program in NCAA history to win three NCAA Women's

Basketball National Championships. The 37-1 Lady Bears cruised through the season with its lone loss coming at No. 11/11 Stanford Dec. 15. From there, Baylor won its final 29 games to end the season on the nation's longest active winning streak, and the Lady Bears defeated Notre Dame in a thrilling 82-81 contest April 7 to join UConn (11) and Tennessee (8) as the only programs with three or more national crowns. Kalani Brown was a WBCA All-American and a second-team selection to the Associated Press and United States Basketball Wrtier's Association all-America teams while Lauren Cox was honorable mention, third team and third team all-America, respectively. Mulkey won three of the four major National Coach of the Year awards, taking home the AP, USBWA and WBCA honors while earning her seventh Big 12 Coach of the Year award.

Mulkey, a 2000 inductee into the Women's Basketball Hall of Fame, came to Baylor from Louisiana Tech where she spent 19 years as either a student athlete or coach in the legendary Lady Techster program. During her tenure in Ruston, Mulkey was associated with 11 Final Four squads and three national championship teams. She has either played or coached in the national championship game on eight occasions.

As a player, Mulkey led the Lady Techsters to a 130-6 (.956) record, two national titles and four Final Fours from 1980-84. During that time, the 5-foot-4 playmaker, known for her spectacular passes and French braids, also led Louisiana Tech to its first two national championships (1981 and 1982) and was a part of the USA's Gold medal-winning team at both the 1984 Olympics and the 1983 Pan American Games.

Mulkey averaged 6.38 assists and 1.56 steals per game and currently ranks second on Tech's all-time list in assists and 12th in steals.

In addition, the summa cum laude scholar was a two-time Academic All-American as a business major. In recognition of her success in the classroom and on the basketball court, Mulkey was inducted into the College Sports Information Directors of America (CoSIDA) Academic All-America Hall of Fame in June 2003.

Her athletic career began at an early age. Mulkey, a native of Hammond, La., played Dixie Youth baseball as a 12 year old as well as two years of Pony League baseball and made the all-star team two of the three years. At Hammond High School, she led the basketball team to four-straight state championships, posted a 136-5 record and finished her career with a then-national record 4,075 points. She earned all-district, all-state and All-America honors each of her four years at Hammond High. She also graduated as her class' valedictorian with a perfect 4.0 grade point average. Mulkey has a street named after her in her hometown of Tickfaw, La.

Mulkey is a member of the National High School Hall of Fame, the Louisiana High School Hall of Fame, Louisiana Sports Hall of Fame and Louisiana Tech Athletics Hall of Fame. In 1999, she was the lone female named among the Louisiana Sports Writers top 25 athletes of the 20th century and was listed by Sports Illustrated as one of the top 50 sports figures of Louisiana for the 20th century. In June of 2000, she was inducted into the Women's Basketball Hall of Fame located in Knoxville, Tenn. Additionally, Mulkey was inducted into the Baylor Athletics Hall of Fame in 2007 and entered the Texas Sports Hall of Fame in 2010. Born May 17, 1962, in Santa Ana, Calif., Mulkey has two children, daughter Makenzie (27) and son Kramer (24).

Makenzie (Robertson) Fuller serves as associate director of basketball operations for the Lady Bears. She married former Baylor football and professional baseball player Clay Fuller in 2015. The couple had Mulkey's first grandchild, Kannon Reid Fuller, in 2018.

Kramer attended LSU, where he played for the highly touted Tiger baseball team. He was selected in the fourth round of the MLB Draft by the St. Louis Cardinals. In 2019, he played for the Cardinals' Double-A & Triple-A affiliates in Springfield Mo. and Memphis. Tenn

& Triple-A affiliates in Springfield, Mo. and Memphis, Tenn. Mulkey's autobiography, "Won't Back Down" with Peter May, a retired Boston Globe senior sportswriter, appeared in bookstores Nov. 5, 2007, and the paperback edition became available Sept. 8, 2008.

NCAA DIVISION I Winningest Coaches All-Time (by Percentage)

Name, School	Years	Won	Lost	Pct.
1. Geno Auriemma, Connecticut*	35	1,084	142	.884
2. Leon Barmore, Louisiana Tech	20	576	87	.869
3. Kim Mulkey, Baylor*	20	600	100	.857
4. Pat Summitt, Tennessee	38	1,098	208	.841
Tara VanDerveer, Stanford*	41	1,090	250	.814
* Active coach				

NCAA DIVISION I Winningest active coaches (by Percentage)

Nar	ne, School	Years	Won	Lost	Pct.
1.	Geno Auriemma, Connecticut	35	1,082	142	.884
2.	Kim Mulkey, Baylor	20	599	100	.857
3.	Karl Smesko, FGCU	21	550	121	.820
4.	Tara VanDerveer, Stanford	41	1,090	250	.814
5.	Mike McLaughlin, Penn	25	601	182	.768

KIM MULKEY

Education: Louisiana Tech, 1984 (B.A.)

EXPERIENCE

Louisiana Tech (Player), 1980-84 Louisiana Tech (Assistant Coach), 1985-96 Louisiana Tech (Assoc. Head Coach), 1996-00 Baylor (Head Coach) 2000-present

HIGHLIGHTS

- 2 national championships as a player (1981, AIAW; 1982, NCAA)
- 3 NCAA championships as a head coach (2005, 2012, 2019)
- 1 NCAA championship as an assistant coach (1988)
- 10 Big 12 Conference regular season titles (2005, '11, '12, '13, '14, '15, '16, '17, '18); 9 league tournament championships (2005, '09, '11, '12, '13, '14, '15, '16, '18, '19)
- Seven-time Big 12 Coach of the Year (2004-05, '10-11, '11-12, '12-13, '14-15, '17-18, '18-19)
- 37 seasons as a player and coach have resulted in 37 postseason trips, including 35 to NCAA/AIAW Tournament
- Mulkey is the ONLY women's basketball coach, and one of only three in men's and women's basketball (Bob Knight and Dean Smith), who have won a national championship as both a player and coach
- Mulkey is the ONLY basketball coach to win a national championship as a head coach, assistant coach and player
- Mulkey is the first individual ever to play for a women's team ranked No. 1 among AP voters, while also later becoming coach of a team selected to No. 1
- 2000 Women's Basketball Hall of Fame inductee
- 2003 CoSIDA Academic All-American Hall of Fame inductee
- 2007 Baylor Athletic Hall of Fame inductee
- 2009 Texas Sports Hall of Fame inductee
- 2011 USBWA National Coach of the Year
- 2012 WBCA, Naismith, AP, USBWA National Coach of the Year
- 2018, 2019 Naismith Memorial Hall of Fame Finalist (Coach)
- 2019 National Coach of the Year (WBCA, AP, USBWA)

HEAD COACHING YEAR-BY-YEAR RECORD

<u>Baylor</u>	Record	Conf. Record	Postseason
2000-01	21-9	12-4	NCAA First Round
2001-02	27-6	12-4	NCAA Second Round
2002-03	24-11	8-8	WNIT Runner-up
2003-04	26-9	10-6	NCAA Sweet 16
2004-05	33-3+!	14-2	NCAA Champion
2005-06	26-7	12-4	NCAA Sweet 16
2006-07	26-8	11-5	NCAA Second Round
2007-08	25-7	12-4	NCAA Second Round
2008-09	29-5!	12-4	NCAA Sweet 16
2009-10	27-10	9-7	NCAA Semifinals
2010-11	34-3+!	15-1	NCAA Elite Eight
2011-12	40-0+!	18-0	NCAA Champion
2012-13	34-2+!	18-0	NCAA Sweet 16
2013-14	32-4+!	16-2	NCAA Elite Eight
2014-15	33-4+!	16-2	NCAA Elite Eight
2015-16	36-2+!	17-1	NCAA Elite Eight
2016-17	33-4+	17-1	NCAA Elite Eight
2017-18	33-2+!	18-0	NCAA Sweet 16
2018-19	37-1 +!	18-0	NCAA Champion
2019-20	24-1	13-0	

Totals 600-100 (.856) 278-55 (.835)

19 postseason appearances

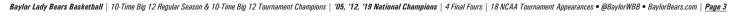
18 NCAA postseason appearances

+ Big 12 regular season champion ! Big 12 Tournament champion

MULKEY VS. 2019-20 OPPONENTS

Arkansas State 1-0 Connecticut 4-4 Georgia 2-0 Grambling State 5-0 Houston Baptist 3-0 Indiana 3-0 Iowa State 29-4 Kansas 31-2	New Hampshire 1-0 Oklahoma 26-18 Oklahoma State 38-6 South Carolina 2-1 South Florida 2-0 TCU 17-0 Texas 33-11 Teyas Tech 39-8
Houston Baptist3-0	South Florida2-0
Indiana3-0	TCU17-0
lowa State29-4	Texas33-11
Kansas31-2	Texas Tech39-8
Kansas State35-4	Washington State2-0
Lamar5-0 Morehead State2-0	West Virginia16-2





LADY BEARS GAME NOTES 2019-20





ROSTER INFORMATION PRONUNCIATION GUIDE

Egbo - egg-BOH NaLyssa - NUH-lissa Bickle - BICK-uhl Ursin - URR-sin Te'a - TAY-uh DeGrate - Deh-GRAYT Sytia - Suh-TEE-uh

RETURNERS (9)

18-19 Stats	PPG	RPG
F - Caitlin Bickle	2.0	1.1
F - Lauren Cox *	15.8	8.3
C - Queen Egbo	5.4	4.2
G - Juicy Landrum *	11.1	5.1
G - Trinity Oliver	1.2	1.4
G - DiDi Richards *	5.1	4.3
F - NaLyssa Smith	8.4	5.1
G - Moon Ursin	2.9	2.0

* Returning starter

NEWCOMERS (3)

	P-CL	HT
Te'a Cooper	G-Gr.	5-8
Erin DeGrate	C-Gr.	6-6
Jordyn Oliver	G-Fr.	5-8

STARTERS LOST (2)

	PPG	RPG
C - Kalani Brown	15.8	8.2
G - Chloe Jackson	11.7	3.7

BY STATE

Arizona (1)

Cave Creek - Caitlin Bickle

Georgia (1)

Powder Springs - Te'a Cooper

Louisiana (1)

Destrehan - Moon Ursin

Texas (8)

Converse - NaLyssa Smith Cypress - DiDi Richards

Euless - Trinity Oliver Flower Mound - Lauren Cox

Houston - Queen Egbo Prosper - Jordyn Oliver

Waco - Juicy Landrum, Erin DeGrate

BY MAJOR

Pre-Business (1)

Jordyn Oliver

Communication Studies (3)

Lauren Cox

DiDi Richards

NaLyssa Smith

Exercise Physiology (1)

Trinity Oliver Masters of Divinity (1)

Te'a Cooper

Health, Kinesiology and Leisure Studies (4)

Caitlin Bickle Queen Eabo Juicy Landrum

Moon Ursin Sports Pedagogy (1)

Erin DeGrate

TV/RADIO HEAD SHOTS



1 · NALYSSA SMITH F · 6-2 · So. Converse, Texas



2 · DIDI RICHARDS G · 6-1 · Jr. Cypress, Texas



3 · TRINITY OLIVER G · 5-9 · R-So. Euless, Texas



4 - TE'A COOPER G \cdot 5-8 \cdot Gr-Tr. Powder Springs, Ga.



11 - JORDYN OLIVER G · 5-8 · Fr. Prosper, Texas



12 · MOON URSIN G · 5-6 · Jr. Destrehan, La.



15 · LAUREN COX F · 6-4 · Sr. Flower Mound, Texas



20 · JUICY LANDRUM G · 5-8 · Sr. Waco, Texas



22 - ERIN DEGRATE C · 6-6 · Gr-Tr. Waco, Texas



25 · QUEEN EGBO C · 6-3 · So. Houston, Texas



51 · CAITLIN BICKLE F · 6-0 · So. Cave Creek, Ariz.



KIM MULKEY **Head Coach** 20th Season



BILL BROCK Associate Head Coach 17th Season

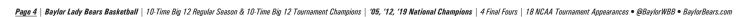


SYTIA MESSER **Assistant Coach** Seventh Season



KAYLIN RICE Assistant Coach First Season









AWARDS / NATIONAL & BIG 12 RANKINGS

2019-20 AV	VARDS	
Player/Coach	Honor	Date
Lauren Cox	CoSIDA Academic All-Distric	Feb. 20
Te'a Cooper	Wade Trophy Midseason Team	Feb. 20
Lauren Cox	Wade Trophy Midseason Team	Feb. 20
Kim Mulkey	WBCA 600 Wins Club	Feb. 18
Kim Mulkey	Naismith Basketball Hall of Fame Finalist	Feb. 14
Queen Egbo	Lisa Leslie Award Finalist	Feb. 14
Lauren Cox	Katrina McClain Award Finalist	Feb. 13
NaLyssa Smith	Naismith Trophy Midseason Team	Feb. 11
Lauren Cox	Naismith Trophy Midseason Team	Feb. 11
Te'a Cooper	Nancy Lieberman Award Finalist	Feb. 10
Te'a Cooper	Dawn Staley Award Late Season Watch List	Feb. 7
Lauren Cox	Senior CLASS Award Finalist	Feb. 5
Lauren Cox	Wooden Award Late Season Watch List	Feb. 3
DiDi Richards	Naismith Def. POY Midseason Team	Jan. 23
Lauren Cox	Naismith Def. POY Midseason Team	Jan. 23
Lauren Cox	Senior CLASS Award Nominee	Jan. 20
NaLyssa Smith	Big 12 Player of the Week	Jan. 13
Lauren Cox	Wooden Award Midseason Watch List	Jan. 9
Juicy Landrum	Wooden Award Midseason Watch List	Jan. 9
Juicy Landrum	Big 12 co-Player of the Week	Dec. 23
Kim Mulkey	Naismith HOF 2020 Class Candidate	Dec. 19
Lauren Cox	Ann Meyers Drysdale Watch List (USBWA)	Dec. 5
DiDi Richards	Paradise Jam All-Tournament Team	Nov. 30
Queen Egbo	Paradise Jam All-Tournament Team	Nov. 30
Te'a Cooper	Big 12 Player of the Week	Nov. 18
NaLyssa Smith	NCAAW Starting 5 of the Week	Nov. 15
NaLyssa Smith	Big 12 co-Player of the Week	Nov. 11
Bill Brock	Grayson College gym floor named "Bill Brock Court"	Nov. 8
Bill Brock	Grayson College Athletics HOF Inductee	Nov. 8
Te'a Cooper	Naismith Trophy Preseason Watch List	Nov. 6
Lauren Cox	Naismith Trophy Preseason Watch List	Nov. 6
DiDi Richards	Wooden Award Preseason Watch List	Nov. 5
Juicy Landrum	Wooden Award Preseason Watch List	Nov. 5
Lauren Cox	Wooden Award Preseason Watch List	Nov. 5
Lauren Cox	Preseason All-America Team (Associated Press)	Oct. 31
Lauren Cox	Preseason All-America 1st Team (Lindy's)	Sept. 20
Lauren Cox	Preseason All-America 1st Team (Athlon)	Sept. 20
Lauren Cox	Preseason All-America 1st Team (Street & Smith's)	Sept. 20
Te'a Cooper	Preseason All-America 1st Team (Street & Smith's)	
Lauren Cox	Preseason Big 12 Player of the Year	Oct. 9
Te'a Cooper NaLyssa Smith NaLyssa Smith Bill Brock Bill Brock Bill Brock DiDi Richards Juicy Landrum Lauren Cox Lauren Cox Lauren Cox Lauren Cox Lauren Cox Lauren Cox Lauren Cox	Big 12 Player of the Week NCAAW Starting 5 of the Week Big 12 co-Player of the Week Grayson College gym floor named "Bill Brock Court" Grayson College Athletics HOF Inductee Naismith Trophy Preseason Watch List Naismith Trophy Preseason Watch List Wooden Award Preseason Watch List Wooden Award Preseason Watch List Wooden Award Preseason Watch List Preseason All-America Team (Associated Press) Preseason All-America 1st Team (Indy's) Preseason All-America 1st Team (Street & Smith's) Preseason All-America 1st Team (Street & Smith's)	Nov. 18 Nov. 15 Nov. 17 Nov. 8 Nov. 6 Nov. 6 Nov. 6 Nov. 5 Nov. 5 Nov. 5 Sept. 20 Sept. 20 Sept. 20

Te'a Cooper	Preseason Big 12 Newcomer of the Year	Oct. 9
Juicy Landrum	Preseason All-Big 12 Team	Oct. 9
NaLyssa Smith	Preseason All-Big 12 Team	Oct. 9
Te'a Cooper	Preseason All-Big 12 honorable mention	Oct. 9
DiDi Richards	Preseason All-Big 12 honorable mention	Oct. 9
Bill Brock	Grayson College Athletics Hall of Fame Selection	Oct. 11
Te'a Cooper	Nancy Lieberman Award Preseason Watch List	Oct. 21
Juicy Landrum	Ann Meyers Drysdale Award Preseason Watch List	Oct. 21
DiDi Richards	Cheryl Miller Award Preseason Watch List	Oct. 21
Queen Egbo	Lisa Leslie Award Preseason Watch List	Oct. 21
Lauren Cox	Katrina McClain Award Preseason Watch List	Oct. 21

NATIONAL/BIG 12 RANKINGS (as of 2/20)

TEAM RANKINGS (NATIONAL TOP 10)			
Cat.	Mark	NR	B12 R
Assists to Turnover Ratio	1.70	2	1
Assists	556	2	1
Assists per game	22.2	1	1
Blocked Shots	149	8	2
Blocked Shots per game	6.0	9	2
Defensive Rebounds per game	31.2	5	1
Field Goal Pct.	.503	2	1
Field Goal Pct. Defense	.305	1	1
Rebound Margin	13.7	2	1
Rebounds Per Game	44.56	5	1
Scoring Defense	50.9	2	1
Scoring Margin	32.4	1	1
Scoring Offense	83.3	4	1
3-Pt FG Pct. Defense	.244	2	1
3-Pt FG Pct.	.403	1	1

PLAYER RANKING	S (TOP 25)			
Cat.	Player	Mark	NR	B12F
A/T Ratio	DiDi Richards	2.88	7	•
	Juicy Landrum	2.46	18	;
Assists	DiDi Richards	138	18	•
Assists Per Game	DiDi Richards	5.5	16	•
Field Goal Pct.	Queen Egbo	60.3	9	•
	NaLyssa Smith	58.6	17	:

ASSOCIATED PRESS POLL

(Feb. 10, 2020)

Rank	Team	Record	Points	Previous Rank
1	South Carolina (27)	24-1	747	1
2	Baylor (2)	23-1	713	2
3	Oregon (1)	24-2	700	3
4	Stanford	23-3	620	8
5	Louisville	23-3	611	9
6	UConn	21-3	605	5
6 7 8	Maryland	22-4	557	10
3	UCLA	21-3	554	7
9	Mississippi State	22-4	516	6
10	NC State	22-3	481	4
11	Arizona	21-4	460	12
12	DePaul	24-3	413	13
13	Gonzaga	25-2	337	15
14	Kentucky	19-5	320	18
15	Oregon State	19-6	311	11
16	Texas A&M	20-5	307	16
17	Florida State	20-5	269	14
18	Northwestern	22-3	263	19
19	lowa	21-5	203	17
20	South Dakota	24-2	167	21
21	Arizona State	18-8	143	22
22	Arkansas	20-5	128	23
23	Missouri State	21-3	122	24
24	Indiana	20-7	87	20
25	Princeton	19-1	52	NR

Others receiving votes: TCU 30, Florida Gulf Coast 15, LSU 6, Tennessee 5, Stony Brook 3, Cent Michigan 3, Fresno St. 2.

AP POLL STREAK

Baylor women's basketball has been included in the Associated Press Top 25 Poll for 315 consecutive weeks, which is second only to UConn, a team that has been ranked for 505-straight weeks. Maryland is third with 190 weeks and South Carolina is fourth with 147 weeks. Baylor has also been ranked in the AP Top 10 for 108 consecutive weeks.

USA TODAY|WBCA COACHES POLL

(Released Feb. 18)

Rank	Team	Record	Pts	1st	Prev	Chg	Hi/Lo
1	South Carolina	25-1	761	20	1	_	1/10
2	Baylor	23-1	746	8	2	_	1/6
3	Oregon	24-2	725	3	3	_	1/6
4	Stanford	23-3	653	0	7	3	1/7
5	Connecticut	21-3	650	0	6	1	1/6
6	Louisville	23-3	611	0	9	3	2/9
7	UCLA	22-3	572	0	8	1	7/11
8	Maryland	22-4	537	0	10	2	5/20
9	Mississippi State	22-4	515	0	5	-4	5/15
10	NC State	22-3	500	0	4	-6	4/12
11	Arizona	21-4	462	0	12	1	11/NR
12	DePaul	24-3	428	0	13	1	12/20
13	Gonzaga	25-2	365	0	15	2	11/23
14	Oregon St.	19-7	318	0	11	-3	3/14
15	South Dakota	24-2	305	0	16	1	15/NR
16	Kentucky	19-5	288	0	19	3	11/19
17	Texas A&M	20-5	259	0	18	1	7/18
18	Missouri St.	21-3	258	0	17	-1	17/NR
18	Florida State	20-5	258	0	14	-4	8/18
20	Northwestern	22-3	219	0	21	1	20/NR
21	lowa	21-5	141	0	20	-1	19/NR
22	Florida Gulf Coast	26-2	140	0	22	_	22/NR
23	Princeton	19-1	117	0	25	2	23/NR
24	Arizona State	18-8	95	0	24	_	16/NR
25	Arkansas	20-5	74	0	NR	1	18/NR

Others Receiving Votes: Indiana 36; Texas Christian 11; Stony Brook 10; Old Dominion 7; Central Michigan 6; Louisiana State 4; Troy 1; Tennessee 1; Ohio St. 1; Fresno St. 1.

BAYLOR LINEUP INFO / ADDITIONAL OPPONENT INFO

Oct. 9

LINEUP INFO

Lauren Cox

2019-20 STARTING 5 COMBOS/RECORDS	
Cooper, Landrum, Richards, Smith, Cox	13-0
Cooper, Landrum, Richards, Smith, Egbo	5-1
Cooper, Landrum, Richards, Cox, Egbo	2-0
Richards, Ursin, Landrum, Smith, Cox	1-0
Cooper, Landrum, Richards, Smith, DeGrate	1-0
Cooper, Landrum, Richards, Smith, Ursin	1-0
Cooper, Landrum, Richards, Cox, Ursin	1-0
CAREER RECORD AS A STARTER	

Preseason All-Big 12 Team

CAREER RECORD AS	A STARTER	
Player	W-L	Pct.
Lauren Cox	88-2	.978
Juicy Landrum	73-3	.961
DiDi Richards	62-2	.969
Te'a Cooper	52-15	.776
NaLyssa Smith	22-1	.957
Queen Egbo	7-1	.875
Moon Ursin	5-0	1.000
Erin DeGrate	4-7	.364

HEAD TO HE	AD	
BAYLOR		OKLAHOMA
83.3	Points Per Game	76.0
44.6	Rebounds Per Game	39.8
818-1627	Field Goals Made-Att	677-1586
.503	Field Goal Percentage	427
112-278	3-Point FG Made-Att	203-556
.403	3-Point Percentage	365
335-494	Free Throws Made-Att	344-480
.678	Free Throw Percentage	717
22.2	Assists Per Game	15.3
13.1	Turnovers Per Game	19.4
9.2	Steals Per Game	7.6
6.0	Blocks Per Game	2.1

OPPONENT/SERIES NOTES

School:	Oklahoma
Location:	Norman, Okla.
Nickname:	Sooners
Colors:	Crimson & Cream
Conference:	Big 12
Website:	SoonerSports.com
Head Coach:	Sherri Coale (Oklahoma Christian, 1987, 24th Year)

THE SERIES

Baylor has a 10-game winning streak over the Sooners and OU hasn't won in Waco since Jan. 28, 2009. The Lady Bears began to take control of the series in 2007-08 with Baylor going 22-5 vs. OU in that span.

剧



Baylor Lady Bears Basketball | 10-Time Big 12 Regular Season & 10-Time Big 12 Tournament Champions | '05, '12, '19 National Champions | 4 Final Fours | 18 NCAA Tournament Appearances • @Baylor WBB • Baylor Bears.com | Page 5

RAYI NR **LADY BEARS GAME NOTES 2019-20**





BENCH 41/14 11/2 26/31 29/9 12/2

570/291

BAYLOR'S RECORD WHEN.

RAYLOR 2 KECOK	D WH	EIV	
	Big 12	ΛII	Mulkey Ere
Home	6-0	14-0	Mulkey Era 323-22
Away	7-0	8-0	162-51
Neutral	0-0	2-1	115-27
Leading at half	13-0	24-0	537-27
Trailing at half	0-0	0-1	54-65
Tied at half	0-0	0-0	8-6
Overtime	0-0	0.0	4-7
November games	0-0	7-1	115-11
December games	0-0	3-0	111-5
January games	8-0	9-0	130-28
February games	5-0	5-0	132-27
March games	0-0	0-0	105-29
April games	0-0	0-0	7-1
Television games	12-0	21-0	305-63
Versus ranked	1-0	4-1	162-71
Versus top 10	0-0	1-1	51-37
Field Goals			
Shooting 20-29%	0-0	0-0	4-9
Shooting 30-39%	1-0	2-1	61-60
Shooting 40-49%	4-0	8-0	298-27
Shooting 50-59%	8-0	13-0	197-1
Shooting 60-69%	0-0	1-0	37-0
Higher than opponent	13-0	24-0	563-21
Lower than opponent	0-0	0-1	33-80
Three-Point Field Goals			
Shooting 0-19%	1-0	2-0	81-33
Shooting 20-29%	2-0	4-0	121-26
Shooting 30-39%	3-0	9-0	142-19
Shooting 40-49%	2-0	3-0	117-11
Shooting 50-59%	3-0 2-0	4-0	101-7
Shooting 60-69%	0.0	2-0 1-0	27-2 8-0
Shooting 70-79% Shooting 80-89%	0-0	0-0	3-0
Shooting 90-99%	0-0	0-0	0-0
Shooting 100%	0-0	0.0	3-0
Higher than opponent	10-0	17-0	398-29
Lower than opponent	2-0	4-1	187-71
Same as opponent	1.0	1-0	9-0
ошно по оррононе	. 0	. •	
Free Throws			
Shooting 30-39%	0-0	0-0	6-0
Shooting 40-49%	1-0	1-0	13-3
Shooting 50-59%	2-0	3-1	61-14
Shooting 60-69%	6-0	9-0	207-33
Shooting 70-79%	1-0	7-0	177-28
Shooting 80-89%	1-0	2-0	110-18
Shooting 90-100%	2-0	2-0	24-4
Higher than opponent	7-0	16-0	356-44
Lower than opponent	6-0	8-1	234-54
Same as opponent	0-0	0-0	10-2
Outrebounding opp.	11-0	21-0	518-42
Outrebounded by opp.	2-0	3-1	60-57
Rebounds equal	0-0	0-0	21-1
-	7.6	46	
Fewer turnovers opp.	7-0	16-1	96-36
More turnovers opp.	4-0	4-0	165-55
Turnovers equal	2-0	4-0	43-10
Compo docided b			
Games decided by	0-0	0.0	E1.00
1-5 points 6-10 points	U-U 2-0	0-0 2-0	51-33 60.30
11-15 points	2-0	2·0 4·1	69-30 84-22
16-24 points	∠-u ⊿.∩	4-1 6.0	126.12

MILESTONES, TEAM NOTES, RANKINGS

INDIVIDUAL NOTES

- Juicy Landrum surpassed 1,000 career points Tuesday in Lubbock with her 15th of 19 points. She needs one 3-point field goal (164) to take sole nossession of third all-time on the BU career list. She's 19 rehounds shy of 500 for her career.
- Lauren Cox is 7 points shy of 1,500 for her career; she picked up her 100th career steal at Texas Tech Tuesday. She is seven rebounds away from moving to 9th all-time on the BU career list for rebounds (930).
- DiDi Richards surpassed 400 career rebounds with her third of eight at Texas Tech Tuesday.
- Te'a Cooper needs two assists for 250 in her career and three 3-point field goals for 100 in her carer.
- Queen Egbo is 14 points shy of 500 for her career.

TEAM NOTES

- Baylor has out-rebounded its opponents in 126 of the last 135 games.
- Baylor is 234-1 all-time when shooting 50 percent or better from the field and 37-0 when shooting 60 percent or higher.
- In 684 of 700 games under Mulkey, the Lady Bears have held their opponent at or below 50 percent field goal shooting with only eight of those efforts coming in the last 15 seasons.
- Baylor has 54-straight Big 12 wins in the regular season, that's the 7th best streak in NCAA history is a Baylor and Big 12 record.
- Baylor has 43-straight Big 12 wins on the road in the regular season, a Big 12 record, surpassing its own previous record of 22 from 2011-2014. The 43-game road win streak in conference is the second-longest active streak next to UConn and third best all-time.
- . Baylor's last loss at home came Feb. 6, 2017 vs. Texas (85-79), since then the Lady Bears have won 53 straight at the Ferrell Center. 53-straight home-court wins is tied for the 12th best home-court winning streak in

NCAA history and is the nation's longest active streak.

- Baylor's last non-conference loss at home came Jan. 13, 2014 vs. UConn (66-55). Since then, the Lady Bears have won 56-straight non-conference home games at the Ferrell Center including 15 NCAA Tournament contests.
- Baylor is 156-3 all-time vs. non-conference opponents at the Ferrell Center under head coach Kim Mulkey.
- In games away from Waco that include true-road contests, Big 12 tournament and NCAA Tournament contests, Baylor is 92-54 in the Kim Mulkey era against ranked opponents while collecting a 60-15 record vs. the Top 25 away from the Ferrell Center since the 2010-11 season.
- Baylor is 71-17 under Mulkey at the Ferrell Center when playing a Top 25 team, BU is 76-47 all-time vs. ranked opponents at home.
- Since the 2010-11 season, Baylor is 41-3 vs. Top 25 opponents at the Ferrell Center.
- Baylor is 316-172 (.646) vs. Big 12 opponents in the regular season all-time and 278-55 (.834) in the Mulkey era.
- Baylor has been ranked in the Associated Press Top 25 for 315 straight weeks.

2019-20 GAME-BY-GAME SPECIALTY STATISTICS

GAME (BU/OPP)	PAINT	OFF T/O	2ND CH.	FAST BR.	BENCH	GAME (BU/OPP)	PAINT	OFF T/O	2ND CH.	FAST BR.
New Hampshire	72/12	33/5	19/4	22/0	47/11	Kansas	56/12	35/15	18/0	27/8
Grambling State	80/10	40/5	30/4	27/0	45/24	at Kansas State	30/18	11/6	7/11	2/4
Houston Baptist	66/20	46/6	19/4	24/2	39/35	TCU	48/26	18/9	16/12	4/9
South Florida	28/8	15/17	7 7	14/4	16/7	at Oklahoma State	46/18	17/8	6/5	16/10
Lamar	54/12	24/6	14/6	28/2	36/8	at Texas Tech	42/20	10/4	3/11	9/2
Washington State	58/18	27/20	14/4	18/4	26/14	TOTALS	1,094/428	564/235	344/180	393/147
Indiana	28/28	18/10	9/13	4/5	11/11					
South Carolina	40/44	17/10	13/12	8/4	11/14					
Georgia	34/10	24/6	11/6	16/8	17/9					
Arkansas State	48/20	37/5	15/12	20/3	34/8					
Morehead State	70/6	37/0	18/6	34/0	33/19					
at Oklahoma	44/18	31/21	12/11	18/6	10/6					
at UConn	32/18	13/8	12/10	14/7	7/3					
Oklahoma State	46/8	11/12	21/5	19/9	25/14					
at Kansas	36/26	24/11	20/6	13/7	37/6					
vs. West Virginia	38/14	17/11	23/4	17/12	46/9					
at TCU	34/22	12/14	5/4	8/12	7/9					
Texas Tech	40/22	14/8	14/8	18/3	10/5					
				40140						

27/11 6/7 30/14 **RECORDS SET IN 2019-20**

TEAM GAME

Iowa State

3-POINT FIELD GOALS

vs. Arkansas State (Dec. 18, 2019)

PLAYERS IN DOUBLE FIGURES

vs. Grambling State (Nov. 8, 2019)

Smith 21, Richards 15, Landrum 14, Egbo 14, Cox 13, DeGrate 13, Cooper 12, Ursin 10

FEWEST POINTS ALLOWED IN A HALF

vs. New Hampshire (Nov. 5, 2019, 1st Half, 51-3)

LARGEST MARGIN OF VICTORY (BIG 12 GAME)

vs. Kansas (Feb. 5, 2020, 97-44)

LARGEST HALFTIME LEAD (BIG 12 GAME)

at Kansas (Jan. 15, 2020, 50-15)

INDIVIDUAL GAME

3-POINT FIELD GOALS

Juicy Landrum vs. Arkansas State (Dec. 18, 2019) *&

* NCAA Record & Big 12 Record

2019-20 BAYLOR WEEKLY NATIONAL RANKINGS

ASSO	CIATED PRESS	S	Week	Date	Rank (1PV)	USA	TODAY/COAC	HES	Week	Date	Rank (1PV)
Week	Date	Rank (1PV)	13	1/27	2 (3)	Weel	k Date	Rank (1PV)	13	1/28	1 (18)
Pre	10/30	2 (3)	14	2/3	2 (3)	Pre	10/31	2 (8)	14	2/4	1 (18)
2	11/11	2 (2)	15	2/10	2 (3)	2	n/a		15	2/11	2 (12)
3	11/18	2 (2)	16	2/17	2 (2)	3	11/19	2 (2)	16	2/18	2 (8)
4	11/25	2 (2)	17			4	11/26	2 (2)	17		
5	12/2	7	18			5	12/3	6	18		
6	12/9	6	19			6	12/10	5	19		
7	12/16	7	20			7	12/17	6	20		
8	12/23	6				8	12/24	6			
9	12/30	6				9	12/31	6			
10	1/6	6				10	1/7	6			
11	1/13	2 (7)				11	1/14	1 (16)			
12	1/20	2 (6)				12	1/21	1 (20)			



16-24 points

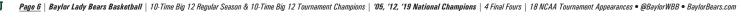
25 + points

4-0 6-0

5-0

12-0

126-12



LADY BEARS GAME NOTES 2019-20





A LOOK BACK TO 2018-2019

2018-19 B	AYLOR INDIVIDUAL AWARDS	
Player/Coach	Honor	Date
Chloe Jackson	NCAA Final Four Most Outstanding Player	April 7
Kalani Brown	NCAA Final Four All-Tournament Team	April 7
Lauren Cox	NCAA Final Four All-Tournament Team	April 7
Kalani Brown	WBCA All-American	April 4
Lauren Cox	WBCA All-America honorable mention	April 4
Kim Mulkey	AP & USBWA Coach of the Year	April 4/5
Lauren Cox	NCAA Elite 90 Award co-Winner	April 3
Kalani Brown	Second-Team All-America (USBWA)	April 2
Lauren Cox	Third-Team All-America (USBWA)	April 2
Kalani Brown	Second-Team All-America (AP)	April 1
Lauren Cox	Third-Team All-America (AP)	April 1
Lauren Cox	NCAA Greensboro Reg. MOP	April 1
Kalani Brown	NCAA All-Tourney (Greensboro Reg.)	April 1
Chloe Jackson	NCAA All-Tourney (Greensboro Reg.)	April 1
DiDi Richards	NCAA All-Tourney (Greensboro Reg.)	April 1
Kim Mulkey	WBCA Coach of the Year	Mar. 27
Kalani Brown	Big 12 Championship Most Outstanding Player	Mar. 11
Lauren Cox	Big 12 Championship All-Tournament	Mar. 11
Kim Mulkey	Big 12 Coach of the Year	Mar. 6
Lauren Cox	Big 12 Defensive Player of the Year	Mar. 6
Kalani Brown	All Big 12 First-Team	Mar. 6
Lauren Cox	All Big 12 First-Team	Mar. 6
Chloe Jackson	All Big 12 Second-Team	Mar. 6
Juicy Landrum	All Big 12 Second-Team	Mar. 6
DiDi Richards	Big 12 All-Defensive Team	Mar. 6
Lauren Cox	Big 12 All-Defensive Team	Mar. 6
Kalani Brown	Big 12 All-Defensive Team	Mar. 6
Kim Mulkey	Big 12 Coach of the Year (Waco Trib)	Mar. 9
Kalani Brown	Big 12 Player of the Year (Waco Trib)	Mar. 9
Chloe Jackson	B12 Newcomer of the Year (Waco Trib)	Mar. 9
DiDi Richards	B12 Def. Player of the Year (Waco Trib)	Mar. 9
NaLyssa Smith	B12 6th Woman of the Year (Waco Trib)	Mar. 9
Lauren Cox	Academic All-Big 12 (1st Team)	Feb. 26
DiDi Richards	Academic All-Big 12 (1st Team)	Feb. 26
Moon Ursin	Academic All-Big 12 (1st Team)	Feb. 26
Trinity Oliver	Academic All-Big 12 (2nd Team)	Feb. 26
NaLyssa Smith	Big 12 Co-Freshman of the Week	Nov. 12
Kalani Brown	ESPNW National Player of the Week	Jan. 7
Team	NCAA Team of the Week	Jan. 8

ATTENDANCE NOTES

Juicy Landrum Big 12 co-Player of the Week

- Baylor had 104,234 fans in attendance at 17 home contests this year.
- The 6,131 fans avearge put the program above 6,000 for the first time since the 2015-16 season
- Baylor's sellout vs. UConn (10,284) Jan. 3 was the first sellout since Feb. 16, 2013 (vs. Texas) and the first vs. a non-conference opponent since Dec. 18, 2011 (vs. UConn).

TEAM RECORDS

GAME

REBOUNDS

vs. UTRGV 75 (tied) Dec. 31, 2018

PLAYERS IN DOUBLE FIGURES

vs. UTRGV 7 (tied) Dec. 31, 2018 Cox 17, Egbo 15, Brown 13, Smith 12, Landrum 10, Jackson 10, Bickle 10 7 (tied) vs. Texas Tech March 9, 2019 Brown 14, Smith 14, Jackson 12, Ursin 12, DeCosta 10, Richards 10

POINTS IN FIRST HALF (BIG 12 OPPONENT)

53 (tied) at Kansas Jan. 16, 2019 **MARGIN OF VICTORY (BIG 12 OPPONENT)**

59 vs. Texas Tech **MOST POINTS IN QUARTER (BIG 12 OPPONENT)**

vs. Texas Tech Feb. 2, 2019

SEASON

ASSISTS

850

38 games

INDIVIDUAL RECORDS CAREER

FIELD GOAL PERCENTAGE

Kalani Brown .639 (884-1,384) 2015-2019

NATIONAL/BIG 12 RANKINGS

TEAM RANKINGS (NATIONAL TOP 10) Mark

Cat.	Mark	NR	B12 R
Assist Turnover Ratio	1.73	2	1
Assists Per Game	22.4	1	1
Assists	850	1	1
Blocked Shots Per Game	7.2	1	1
Blocked Shots	274	1	1
Defensive Reb. Per Game	32.0	1	1
Field Goal Percentage	.504	3	1
FG Pct. Defense	.318	1	1
Rebounds	1,790	1	1
Rebound Margin	+17.0	1	1
Rebounds Per Game	47.11	2	1
Scoring Offense	81.7	7	1
Scoring Margin	+26.0	3	1
Won-Lost Pct.	.974	1	1
DI AVED DARIVIRIOS (TO	D 05\		

PLAYER RANKINGS (TOP 25)

Cat.	Player	Mark	NR	B12R
Assists:Turnover	Lauren Cox	2.55	21	1
	Chloe Jackson	2.48	25	1
Assists	Chloe Jackson	198	11	2
Blocked Shots	Lauren Cox	94	6	1
Blocks Per Game	Lauren Cox	2.54	18	1
Field Goal Pct.	Kalani Brown	.613	8	1

BAYLOR RECORDS WATCH

CAREER LIST

,	Э.Г	OHVI	FIELD GOAL FENGENTAGE (II	JU ALLEIIIPLS)
	1.	.451	Emily Niemann (139-308)	2003-05
	2.	.411	Alexis Jones (132-321)	2015-17
,	3.	.408	Juicy Landrum (164-402)	2016-pres.
,	4.	.403	Odyssey Sims (258-641)	2010-14
ļ	5.	.401	Jennifer King (195-486)	1989-93
	6.	.400	Hailey Bradley (48-120)	1993-96
	7.	.398	Kristin Mayherry (164-412)	1991-95

3-POINT FIELD GOALS MADE

١.	258	Odyssey Sims	2010-14
2.	195	Jennifer King	1989-93
3.	164	Juicy Landrum	2016-pres.
	164	Angela Tidsdale	2004-08
	164	Kristin Mayberry	1991-95
3.	158	Kristy Wallace	2014-18
7.	140	Jessica Morrow	2005-09

BIUCKS

Feb. 2, 2019

DE	OUNU		
1.	748	Brittney Griner	2009-13
2.	287	Lauren Cox	2016-pres.
3	249	Danielle Wilson	2006-09

DOUBLE-DOUBLES

	ODLL .	JOODLLO	
1.	63	Brittney Griner	2009-1
2.	61	Sophia Young	2002-0
3.	49	Maggie Davis-Stinnett	1986-89, 1990-9
4.	42	Danielle Crockrom	1998-0
5.	40	Kalani Brown	2015-2019
6.	38^	Jackie Reiter	1980-8
7.	35	LaNita Luckey	1988-9
8.	33	Lauren Cox	2016-pres
9.	31	Nina Davis	2013-1
	31^	Debbie Polk	1980-8

FIELD GOAL PERCENTAGE (200 makes)

1.	.000 Kalalii Di UWII	(044-1304)	7010-19
2.	.572 Nina Davis	(939-1641)	2013-17
3.	.569 Brittney Griner	(1247-2190)	2009-13
4.	.566 Khadijiah Cave	(431-761)	2013-17
5.	.563 NaLyssa Smith	(260-462)20	018-pres.
6.	.546 Sophia Young	(1034-1893)	2002-06
7.	.542 Beatrice Mompremier .	(220-406)	2015-17
8.	.541 Destiny Williams	(386-713)	2010-13
9.	.539 Queen Egbo	(201-373)2	018-pres.
9.	.523 Danielle Crockrom	(727-1391)	1999-02
10.	.514* Mamie Mauch	(258-502)	1977-79

REBOUNDS

1.	2,170	Suzie Silluer Eppers	1973-77
2.	1,316	Sophia Young	2002-06
3.	1,305	Brittney Griner	2009-13
4.	1,129	Kalani Brown	2015-2019
5.	1,074	Nina Davis	2013-17
6.	1,022^	Jackie Reiter	1980-84
7.	1,011	Maggie Davis-Stinnett	1986-89, 1990-91
8.	999	Danielle Crockrom	1998-02
9.	936	Steffanie Blackmon	2001-05
10.	930	Lauren Cox	2016-pres.

FASTEST TO 600 HEAD COACHING WINS - NCAA DIVISION I

Name, School(s) KIM MULKEY. BAYLOR	Games <i>700</i>	Wins <i>600</i>	Losses 100	Pct. .857	Year 20th	Season 2020
Adolph Rupp, Kentucky	704	600	104	.852	28th	1959
Geno Auriemma, UConn	716	600	116	.838	22nd	2006
Jerry Tarkanian, Long Beach St. &UNLV	720	600	120	.833	24th	1992
Pat Summitt, Tennessee	734	600	134	.817	23rd	1996
Roy Williams, Kansas & North Carolina	739	600	139	.812	22nd	2010
John Wooden, Indiana St. & UCLA	755	600	155	.795	27th	1973
Dean Smith, North Carolina	773	600	173	.776	26th	1987

Jan. 13

퇀



Baylor Lady Bears Basketball | 10-Time Big 12 Regular Season & 10-Time Big 12 Tournament Champions | '05, '12, '19 National Champions | 4 Final Fours | 18 NCAA Tournament Appearances • @Baylor WBB • Baylor Bears.com | Page 7

^{**} This is not a complete list, the entire lists can be found in the NCAA Men's & Women's Record Book online.





THE LAST TIME A BAYLOR TEAM.

Scored 120 Points	
	54 at Kansas State (Feb. 8, 2020)
Scored Fewer than 50 Points	45 at Oklahoma State (Dec. 30, 2015)
Won by 100 Points	140-32 vs. Winthrop (Dec. 15, 2016)^
Won by 70 Points	
	67.9 (36-53) vs. Lamar (Nov. 21, 2019)
•	
	34.8% (24-69) vs. No. 5/6 South Carolina (Nov. 30, 2019)
•	
	15 vs. Arkansas State (Dec. 18, 2019)
	6-6, vs. Iowa State (Jan. 28, 2020)
	75 vs. UTRGV (Dec. 31, 2018)*
	Nina Davis (32), Odyssey Sims (31) vs. Western Kentucky
	(March 22, 2014)
	Khadijiah Cave (25), Lauren Cox (23), Alexis Prince (23)
	vs. Winthrop (Dec. 15, 2016)
	mith (21), DiDi Richards (15), Juicy Landrum (14), Queen Egbo (14)
	Cooper (12), Moon Ursin (10) * vs. Grambling State (Nov. 8, 2019)
Had seven double-figure scorers.NaLyssa S	mith (21), DiDi Richards (15), Juicy Landrum (14), Queen Egbo (14)
Had seven double-figure scorers.NaLyssa SErin DeGrate (13), Lauren Cox (13), Te'	mith (21), DiDi Richards (15), Juicy Landrum (14), Queen Egbo (14) a Cooper (12), Moon Ursin (10) vs. Grambling State (Nov. 8, 2019)
Had seven double-figure scorers.NaLyssa S Erin DeGrate (13), Lauren Cox (13), Te' Had no players score in double figures	mith (21), DiDi Richards (15), Juicy Landrum (14), Queen Egbo (14) a Cooper (12), Moon Ursin (10) vs. Grambling State (Nov. 8, 2019) at Texas Tech (Feb. 29, 2000)
Had seven double-figure scorers.NaLyssa S Erin DeGrate (13), Lauren Cox (13), Te' Had no players score in double figures Had three double-figure rebounders	mith (21), DiDi Richards (15), Juicy Landrum (14), Queen Egbo (14) a Cooper (12), Moon Ursin (10) vs. Grambling State (Nov. 8, 2019) at Texas Tech (Feb. 29, 2000) Kalani Brown (13), NaLyssa Smith (11),
Had seven double-figure scorers.NaLyssa S Erin DeGrate (13), Lauren Cox (13), Te' Had no players score in double figures Had three double-figure rebounders	mith (21), DiDi Richards (15), Juicy Landrum (14), Queen Egbo (14) a Cooper (12), Moon Ursin (10) vs. Grambling State (Nov. 8, 2019) at Texas Tech (Feb. 29, 2000) Kalani Brown (13), NaLyssa Smith (11), Queen Egbo (10) vs. Oklahoma State (Mar. 2, 2019)
Had seven double-figure scorers.NaLyssa SErin DeGrate (13), Lauren Cox (13), Te' Had no players score in double figures Had three double-figure rebounders Had three with double-doubles	mith (21), DiDi Richards (15), Juicy Landrum (14), Queen Egbo (14) a Cooper (12), Moon Ursin (10) vs. Grambling State (Nov. 8, 2019)
Had seven double-figure scorers.NaLyssa SErin DeGrate (13), Lauren Cox (13), Te' Had no players score in double figures Had three double-figure rebounders Had three with double-doubles	mith (21), DiDi Richards (15), Juicy Landrum (14), Queen Egbo (14) a Cooper (12), Moon Ursin (10) vs. Grambling State (Nov. 8, 2019)
Had seven double-figure scorers.NaLyssa SErin DeGrate (13), Lauren Cox (13), Te' Had no players score in double figures Had three double-figure rebounders Had three with double-doubles Had two with double figure assists	mith (21), DiDi Richards (15), Juicy Landrum (14), Queen Egbo (14) a Cooper (12), Moon Ursin (10) vs. Grambling State (Nov. 8, 2019)
Had seven double-figure scorers.NaLyssa SErin DeGrate (13), Lauren Cox (13), Te' Had no players score in double figures Had three double-figure rebounders Had three with double-doubles Had two with double figure assists	mith (21), DiDi Richards (15), Juicy Landrum (14), Queen Egbo (14) a Cooper (12), Moon Ursin (10) vs. Grambling State (Nov. 8, 2019)
Had seven double-figure scorers.NaLyssa SErin DeGrate (13), Lauren Cox (13), Te' Had no players score in double figures Had three double-figure rebounders Had three with double-doubles Had two with double figure assists Scored 70 points or more in the first half.	mith (21), DiDi Richards (15), Juicy Landrum (14), Queen Egbo (14) a Cooper (12), Moon Ursin (10) vs. Grambling State (Nov. 8, 2019)
Had seven double-figure scorers.NaLyssa SErin DeGrate (13), Lauren Cox (13), Te' Had no players score in double figures Had three double-figure rebounders Had three with double-doubles Had two with double figure assists Scored 70 points or more in the first half. Scored 60 points or more in first half	mith (21), DiDi Richards (15), Juicy Landrum (14), Queen Egbo (14) a Cooper (12), Moon Ursin (10) vs. Grambling State (Nov. 8, 2019)
Had seven double-figure scorers.NaLyssa SErin DeGrate (13), Lauren Cox (13), Te' Had no players score in double figures Had three double-figure rebounders Had three with double-doubles Had two with double figure assists Scored 70 points or more in the first half. Scored 60 points or more in first half	mith (21), DiDi Richards (15), Juicy Landrum (14), Queen Egbo (14) a Cooper (12), Moon Ursin (10) vs. Grambling State (Nov. 8, 2019)
Had seven double-figure scorers.NaLyssa SErin DeGrate (13), Lauren Cox (13), Te' Had no players score in double figures Had three double-figure rebounders Had three with double-doubles Had two with double figure assists Scored 70 points or more in the first half Scored 60 points or more in first half Scored 20 points or less in first half	mith (21), DiDi Richards (15), Juicy Landrum (14), Queen Egbo (14) a Cooper (12), Moon Ursin (10) vs. Grambling State (Nov. 8, 2019)
Had seven double-figure scorers.NaLyssa SErin DeGrate (13), Lauren Cox (13), Te' Had no players score in double figures Had three double-figure rebounders Had three with double-doubles Scored 70 points or more in the first half Scored 60 points or more in first half Scored 60 pts or more in second half Scored 20 points or less in first half Scored 20 points or less in second half	mith (21), DiDi Richards (15), Juicy Landrum (14), Queen Egbo (14) a Cooper (12), Moon Ursin (10) vs. Grambling State (Nov. 8, 2019)
Had seven double-figure scorers.NaLyssa SErin DeGrate (13), Lauren Cox (13), Te' Had no players score in double figures Had three double-figure rebounders Had three with double-doubles Scored 70 points or more in the first half. Scored 60 pts or more in second half Scored 20 points or less in first half. Scored 20 points or less in second half Failed to make a 3-point field goal	mith (21), DiDi Richards (15), Juicy Landrum (14), Queen Egbo (14) a Cooper (12), Moon Ursin (10) vs. Grambling State (Nov. 8, 2019)
Had seven double-figure scorers.NaLyssa SErin DeGrate (13), Lauren Cox (13), Te' Had no players score in double figures Had three double-figure rebounders Had three with double-doubles Scored 70 points or more in the first half. Scored 60 points or more in first half Scored 60 points or less in first half Scored 20 points or less in first half. Failed to make a 3-point field goal Defeated a top 10 team	mith (21), DiDi Richards (15), Juicy Landrum (14), Queen Egbo (14) a Cooper (12), Moon Ursin (10) vs. Grambling State (Nov. 8, 2019)
Had seven double-figure scorers.NaLyssa SErin DeGrate (13), Lauren Cox (13), Te' Had no players score in double figures Had three double-figure rebounders Had three with double-doubles Had two with double figure assists Scored 70 points or more in the first half Scored 60 points or more in first half Scored 20 points or less in first half Scored 20 points or less in first half Failed to make a 3-point field goal Defeated a top 10 team Lost to a ranked team	mith (21), DiDi Richards (15), Juicy Landrum (14), Queen Egbo (14) a Cooper (12), Moon Ursin (10) vs. Grambling State (Nov. 8, 2019)
Had seven double-figure scorers.NaLyssa SErin DeGrate (13), Lauren Cox (13), Te' Had no players score in double figures Had three double-figure rebounders Had three with double-doubles Had two with double figure assists Scored 70 points or more in the first half Scored 60 points or more in first half Scored 20 points or less in first half Scored 20 points or less in second half Scored 20 points or less in second half Defeated a top 10 team Lost to a ranked team Lost to an unranked team	mith (21), DiDi Richards (15), Juicy Landrum (14), Queen Egbo (14) a Cooper (12), Moon Ursin (10) vs. Grambling State (Nov. 8, 2019)
Had seven double-figure scorers.NaLyssa SErin DeGrate (13), Lauren Cox (13), Te' Had no players score in double figures Had three double-figure rebounders Had three with double-doubles Had two with double figure assists Scored 70 points or more in the first half Scored 60 points or more in first half Scored 60 points or less in first half Scored 20 points or less in first half Defeated a top 10 team Lost to a ranked team Lost to an unranked team at home	mith (21), DiDi Richards (15), Juicy Landrum (14), Queen Egbo (14) a Cooper (12), Moon Ursin (10) vs. Grambling State (Nov. 8, 2019)
Had seven double-figure scorers.NaLyssa SErin DeGrate (13), Lauren Cox (13), Te' Had no players score in double figures Had three double-figure rebounders Had three with double-doubles Scored 70 points or more in the first half Scored 60 points or more in first half Scored 60 points or less in first half Scored 20 points or less in first half Scored 20 points or less in second half Failed to make a 3-point field goal Defeated a top 10 team Lost to ar unranked team Lost to an unranked team at home Lost to an unranked team at home	mith (21), DiDi Richards (15), Juicy Landrum (14), Queen Egbo (14) a Cooper (12), Moon Ursin (10) vs. Grambling State (Nov. 8, 2019)
Had seven double-figure scorers.NaLyssa SErin DeGrate (13), Lauren Cox (13), Te' Had no players score in double figures Had three double-figure rebounders Had three with double-doubles Scored 70 points or more in the first half Scored 60 points or more in first half Scored 60 points or less in first half Scored 20 points or less in first half Scored 20 points or less in second half Failed to make a 3-point field goal Defeated a top 10 team Lost to a ranked team Lost to an unranked team at home Lost a regular season, non-conference gan Lost a regular season, non-conference hom	mith (21), DiDi Richards (15), Juicy Landrum (14), Queen Egbo (14) a Cooper (12), Moon Ursin (10) vs. Grambling State (Nov. 8, 2019)
Had seven double-figure scorers.NaLyssa SErin DeGrate (13), Lauren Cox (13), Te' Had no players score in double figures Had three double-figure rebounders Had three with double-doubles Scored 70 points or more in the first half Scored 60 pts or more in first half Scored 60 pts or more in second half Scored 20 points or less in first half Scored 20 points or less in second half Failed to make a 3-point field goal Defeated a top 10 team Lost to an unranked team Lost to an unranked team and to an unranked team Lost a regular season, non-conference gan Lost a regular season, non-conference hon Won an overtime game	mith (21), DiDi Richards (15), Juicy Landrum (14), Queen Egbo (14) a Cooper (12), Moon Ursin (10) vs. Grambling State (Nov. 8, 2019)
Had seven double-figure scorers.NaLyssa SErin DeGrate (13), Lauren Cox (13), Te' Had no players score in double figures Had three double-figure rebounders Had three with double-doubles Scored 70 points or more in the first half. Scored 60 points or more in first half Scored 20 points or less in first half Scored 20 points or less in first half Defeated a top 10 team Lost to an unranked team Lost to an unranked team at home Lost a regular season, non-conference por Won an overtime game	mith (21), DiDi Richards (15), Juicy Landrum (14), Queen Egbo (14) a Cooper (12), Moon Ursin (10) vs. Grambling State (Nov. 8, 2019)
Had seven double-figure scorers.NaLyssa SErin DeGrate (13), Lauren Cox (13), Te' Had no players score in double figures Had three double-figure rebounders Had three with double-doubles Scored 70 points or more in the first half Scored 60 points or more in first half Scored 60 points or more in second half Scored 20 points or less in first half Scored 20 points or less in first half Lost or make a 3-point field goal Defeated a top 10 team Lost to an unranked team Lost to an unranked team at home Lost a regular season, non-conference gan Lost a regular season, non-conference hon Won an overtime game Won a double-overtime game	mith (21), DiDi Richards (15), Juicy Landrum (14), Queen Egbo (14) a Cooper (12), Moon Ursin (10) vs. Grambling State (Nov. 8, 2019)
Had seven double-figure scorers.NaLyssa SErin DeGrate (13), Lauren Cox (13), Te' Had no players score in double figures Had three double-figure rebounders Had three with double-doubles Had three with double figure assists Scored 70 points or more in the first half Scored 60 points or more in first half Scored 60 points or less in first half Scored 20 points or less in second half Scored 20 points or less in second half Failed to make a 3-point field goal Defeated a top 10 team Lost to an unranked team Lost to an unranked team at home Lost a regular season, non-conference gan Lost a regular season, non-conference hon Won an overtime game Lost to double-overtime game Lost a double-overtime game	mith (21), DiDi Richards (15), Juicy Landrum (14), Queen Egbo (14) a Cooper (12), Moon Ursin (10) vs. Grambling State (Nov. 8, 2019)
Had seven double-figure scorers.NaLyssa SErin DeGrate (13), Lauren Cox (13), Te' Had no players score in double figures Had three double-figure rebounders Had three with double-doubles Scored 70 points or more in the first half Scored 60 points or more in first half Scored 60 points or less in first half Scored 20 points or less in second half Scored 20 points or less in second half Failed to make a 3-point field goal Defeated a top 10 team Lost to an unranked team Lost to an unranked team at home Lost to an unranked team at home Lost a regular season, non-conference gan Lost a regular season, non-conference hon Won an overtime game Lost a double-overtime game	mith (21), DiDi Richards (15), Juicy Landrum (14), Queen Egbo (14) a Cooper (12), Moon Ursin (10) vs. Grambling State (Nov. 8, 2019)
Had seven double-figure scorers.NaLyssa SErin DeGrate (13), Lauren Cox (13), Te' Had no players score in double figures Had three double-figure rebounders Had three with double-doubles Had three with double figure assists Scored 70 points or more in the first half Scored 60 points or more in first half Scored 60 pts or more in second half Scored 20 points or less in first half Scored 20 points or less in second half Failed to make a 3-point field goal Defeated a top 10 team Lost to ar unranked team Lost to an unranked team at home Lost a regular season, non-conference gan Lost a regular season, non-conference hon Won an overtime game Lost an overtime game Lost a double-overtime game	mith (21), DiDi Richards (15), Juicy Landrum (14), Queen Egbo (14) a Cooper (12), Moon Ursin (10) vs. Grambling State (Nov. 8, 2019)
Had seven double-figure scorers.NaLyssa SErin DeGrate (13), Lauren Cox (13), Te' Had no players score in double figures Had three double-figure rebounders Had three with double-doubles Had three with double figure assists Scored 70 points or more in the first half Scored 60 pts or more in second half Scored 20 points or less in first half Scored 20 points or less in second half Failed to make a 3-point field goal Defeated a top 10 team Lost to an unranked team Lost to an unranked team Lost a regular season, non-conference gan Lost a regular season, non-conference hon Won an overtime game Lost a double-overtime game Lost a double-overtime game	mith (21), DiDi Richards (15), Juicy Landrum (14), Queen Egbo (14) a Cooper (12), Moon Ursin (10) vs. Grambling State (Nov. 8, 2019)

THE LAST TIME A BAYLOR INDIVIDUAL...

Recorded a Triple-Double (Pts/Reb/As	t) Alexis Jones (24p/12r/10a) vs. #20/20 Oklahoma (Jan. 29, 2017)
Recorded a Triple-Double (Pts/Reb/Bl	k)Brittney Griner (28p/10r/10bl) at West Virginia (March 2, 2013)
Recorded a Double-Double (Pts/Ast)	Te'a Cooper (23p/10a) vs. Houston Baptist (Nov. 14, 2019)
Recorded a Double-Double (Reb/Ast)	Niya Johnson (10r/19a) vs. McNeese State (Dec. 13, 2015)
Recorded a Double-Double (Pts/Blk)	Brittney Griner (28p/10bl) at West Virginia (March 2, 2013)
Had a 20/10 Performance (Pts/Ast)	Te'a Cooper (23p/10a) vs. Houston Baptist (Nov. 14, 2019)
Had a 30/10 Performance (Pts/Reb)	
Had a 20/20 Performance (Pts/Reb)	. Kalani Brown (20p/23r)at #21/22 Oklahoma State (Feb. 13, 2018)
Had a 30/20 Performance (Pts/Reb)	Brittney Griner (33p/22r) vs. #23 Florida State (March 26, 2013)
Had a 40/20 Performance (Pts/Reb)	Danielle Crockrom (41p/22r) at Texas A&M (Jan. 20, 2001)
Scored 50 Points	Brittney Griner (50) vs. Kansas State (March 4, 2013)
Scored 40 Points	Juicy Landrum (42) vs. Arkansas State (Dec. 18, 2019)
Scored 30 Points	NaLyssa Smith (30) vs. Oklahoma State (Jan. 12, 2020)
Had 20 Rebounds	Kalani Brown (23) at #21/22 Oklahoma State (Feb. 13, 2018)
	Te'a Cooper (10) vs. Arkansas State (Dec. 18, 2019)
	Te'a Cooper (5) vs. Morehead State (Dec. 30, 2019)
	Lauren Cox (5) vs TCU (Feb. 22, 2020)
Had 10 Blocked Shots	Brittney Griner (10) at West Virginia (March 2, 2013)

THE LAST TIME A BAYLOR OPPONENT...

Scored 100 Points	
Scored 90 Points	
Scored Fewer than 30 Points	
Won by 30 Points	31 by LSU (Jan. 30, 2006)
Shot 65 pct from the floor	
Shot 60 pct from the floor	61.0 (36-59) by Oklahoma (Jan. 15, 2000)
Shot 50 pct from the floor	52.8% (28-53) by No. 5/6 South Carolina (Nov. 30, 2019)
Shot less than 25 pct from the floor	21.3% (13-61) by Kansas State (Feb. 8, 2020)
Shot 50 pct from 3-point range	50.0% (14-28) 63.6 (35-55) by Kansas (Jan. 16, 2019)
Shot less than 20 pct from 3-point range	11.8% (2-17) by Kansas (Jan. 12, 2020)
Made 10 3-point field goals	(12-39) by Texas Tech (Jan. 25, 2020)
Shot less than 50 pct from the FT line	
	51 by Kansas (Jan. 19, 2014)
Had 20 Offensive Rebounds	26 by #18/19 Texas (Feb. 25, 2019)
Had 20 Assists	
Had 20 Turnovers	
Had two 20-point scorers	Aliyah Boston (20), Tyasha Harris (20)
	by No. 5/6 South Carolina (Nov. 30, 2019)
· ·	
	by #22/25 Tennessee (Dec. 4, 2016)
	Grambling State (Nov. 8, 2019)
	50 by Texas Tech (Feb. 29, 2000)
•	52 by #6/6 Texas (Feb. 19, 2018)
•	
Scored 20 points or less in second half	

THE LAST TIME AN OPPONENT INDIVIDUAL...

Had a 30/10 Performance (Pts/Reb)	Maya Moore (34 pts, 12 reb)
Had a 20/10 Performance (Pts/Reb)	Aliyah Boston (20 pts, 13 reb),
	No. 5/6 South Carolina (Nov. 30, 2019)
Scored 30 Points	31 by Ana Llanusa, Oklahoma (Feb. 16, 2019)
Scored 40 Points	41 by Morgan William, #7/7 Mississippi State (March 26, 2017)
Had 20 Rebounds	
Had 15 Rebounds	15 by Natasha Mack, Oklahoma State (Feb. 15, 2020)
Had 10 Assists	13 by Jordin Canada, No. 8/7 UCLA (Nov. 18, 2017)
Had 5 Steals	6 by T'ona Edwards, #19/16 Oklahoma (Feb. 27, 2017)
Had 5 Blocked Shots	5 by Brittany Brewer, Texas Tech (Mar. 9, 2019)

- * School record
- ^ NCAA record
- + Opponent record





Page 8 | Baylor Lady Bears Basketball | 10-Time Big 12 Regular Season & 10-Time Big 12 Tournament Champions | '05, '12, '19 National Champions | 4 Final Fours | 18 NCAA Tournament Appearances • @BaylorWBB • BaylorBears.com

LADY BEARS GAME NOTES 2019-20





LAUREN COX

MAJOR

Communication Studies

CAREER HIGHS

Points 30 vs. Grambling [3/16/18] Rebounds 19 vs. Kansas State [1/20/18] Assists 8 vs. K-State [3/10/19] Blocks 9 at Iowa State [1/17/18] Steals 4 at Kansas [1/15/20] **Field Goals** 12 vs. Oklahoma [2/5/18] Field Goal Attempts 24 vs. Georgia Tech [11/25/17] 3-Point Field Goals 4 vs. West Virginia [2/26/18] **3-Point Field Goal Attempts** 7 vs. West Virginia [2/26/18] Free Throws 11 vs. Southeastern Louisiana [11/22/16] Free Throw Attempts

MISCELLANEOUS

14 vs. Southeastern Louisiana

[11/22/16] Minutes Played 40 multiple times

Double-Figure Points	81
Double-Figure Rebounds	36
Led Team in Blocks	67
Led Team in Rebounds	37
Led Team in Steals	18
20-Point Games	13
Led Team in Assists	12
Led Team in Scoring	11
30-Point Games	1
Games with 5+ Blocks	15
Double-Doubles	33

#15 F • 6-4 • SR. • 3L • FLOWER MOUND, TEXAS (FLOWER MOUND HS)

NOTABLE HONORS

- 2019-20 WATCH LISTS (NAISMITH TROPHY, WADE TROPHY, WOODEN AWARD,
- 2019-20 KATRINA MCCLAIN PRESEASON WATCH LIST
- 2019-20 PRESEASON ALL-AMERICAN (LINDY'S SPORTS, ATHLON SPORTS, STREET & SMITH)
- 2019-20 PRESEASON BIG 12 PLAYER OF THE YEAR

- 2019-20 PRESEASON ALL-BIG 12
 2019 BAYLOR UNIVERSITY HOMECOMING COURT
 2019 NCAA FINAL FOUR ALL-TOURNAMENT TEAM
- 2019 THIRD-TEAM ALL-AMERICA (AP, USBWA)
- 2019 WBCA HONORABLE MENTION ALL-AMERICA
- 2019 NCAA ELITE 90 CO-WINNER
- 2019 NCAA GREENSBORO REGION MOST OUTSTANDING PLAYER
- 2019 NCAA ALL-TOURNAMENT TEAM (GREENSBORO REG.)
- 2019 WBCA/NAISMITH KATRINA MCCLAIN AWARD FINAL FIVE
- 2019 NAISMITH DEFENSIVE PLAYER OF THE YEAR AWARD FINALIST • 2019 WADE TROPHY AWARD MIDSEASON WATCH LIST
- 2019 BIG 12 DEFENSIVE PLAYER OF THE YEAR
- 2019 ALL-BIG 12 FIRST TEAM

- 2019 BIG 12 ALL-DEFENSIVE TEAM
- 2019 ACADEMIC ALL-BIG 12 FIRST TEAM
- 2018 SECOND TEAM PRESEASON ALL-AMERICA
- (ATHLON SPORTS, STREET & SMITH'S)
 2018 ASSOCIATED PRESS ALL-AMERICA HONORABLE MENTION (AP, WBCA)
- 2018 WBCA ALL-REGION 3 TEAM
- 2018 BIG 12 DEFENSIVE PLAYER OF THE YEAR
- 2018 ALL-BIG 12 FIRST TEAM 2018 KATRINA MCCLAIN AWARD FINAL FIVE
- 2018 BIG 12 ALL-CHAMPIONSHIP TEAM
- 2018 COSIDA ACADEMIC ALL-DISTRICT FIRST TEAM
- 2018 ACADEMIC ALL-BIG 12 FIRST TEAM 2017 BIG 12 SIXTH MAN AWARD
- 2017 BIG 12 ALL-FRESHMAN TEAM UNANIMOUS
- 2017 PRESEASON BIG 12 FRESHMAN OF THE YEAR
- 2017 ACADEMIC ALL-BIG 12 ROOKIE TEAM
- BIG 12 COMMISSIONER'S HONOR ROLL (FALL 2016,
- SPRING 2017, FALL 2017, SPRING 2018, FALL 2018, SPRING 2019)
- DEAN'S LIST (FALL 2016, SPRING 2017)

2019-2020 GAME-BY-GAME STATISTICS

				Total	- 1	3-Point	ers	Free th	rows		Rebou	nds	- 1							
Opponent	Date	gs	min	fg-fga	pct	3fg-fga	pct	ft-fta	pct	off	def	tot	avg	pf	а	t/o	blk	stl	pts	avg
NEW HAMPSHIRE	11/05/19	*	22	4-13	.308	0-0	.000	3-4	.750	5	5	10	10.0	2	3	0	2	1	11	11.0
GRAMBLING	11/08/19	*	21	6-11	.545	0-0	.000	1-2	.500	4	6	10	10.0	2	3	1	3	1	13	12.0
vs Washington State	11/28/19		dnp	-	-	-	-	-	-	-	-	-	-	-	-	-	-	-	-	-
vs Indiana	11/29/19		dnp	-	-	-	-	-	-	-	-	-	-	-	-	-	-	-	-	-
vs South Carolina	11/30/19		dnp	-	-	-	-	-	-	-	-	-	-	-	-	-	-	-	-	-
MOREHEAD ST.	12/30/19	*	22	4-8	.500	0-0	.000	2-2	1.000	2	4	6	8.7	1	5	2	4	1	10	11.3
at Oklahoma	01/04/20	*	34	5-16	.313	0-0	.000	4-6	.667	2	4	6	8.0	4	2	1	1	0	14	12.0
at UConn	01/09/20	*	40	6-15	.400	2-4	.500	2-2	1.000	1	5	6	7.6	2	4	2	4	1	16	12.8
OKLAHOMA ST.	01/12/20	*	29	6-8	.750	0-0	.000	2-4	.500	2	8	10	8.0	1	3	2	5	1	14	13.0
at Kansas	01/15/20	*	23	5-7	.714	0-1	.000	3-4	.750	1	3	4	7.4	0	0	2	2	4	13	13.0
WEST VIRGINIA	01/18/20	*	23	3-11	.273	0-0	.000	0-2	.000	5	8	13	8.1	0	3	2	1	0	6	12.1
at TCU	01/22/20	*	39	5-12	.417	0-0	.000	1-6	.167	0	8	8	8.1	0	4	2	5	1	11	12.0
TEXAS TECH	01/25/20	*	30	7-15	.467	0-0	.000	3-3	1.000	3	5	8	8.1	1	3	5	0	2	17	12.5
IOWA ST.	01/28/20	*	30	7-11	.636	0-0	.000	2-2	1.000	3	7	10	8.3	4	5	0	0	0	16	12.8
at Texas	01/31/20	*	34	5-13	.385	0-0	.000	0-1	.000	2	7	9	8.3	4	4	2	1	0	10	12.6
KANSAS	02/05/20	*	20	2-8	.250	0-0	.000	0-0	.000	1	4	5	8.1	2	7	0	3	3	4	11.9
at Kansas St.	02/08/20	*	38	3-10	.300	0-0	.000	0-0	.000	2	5	7	8.0	2	3	1	2	1	6	11.5
TCU	02/12/20	*	35	7-11	.636	0-0	.000	2-2	1.000	3	7	10	8.1	2	6	3	5	0	16	11.8
at Oklahoma St.	02/15/20	*	22	4-11	.364	0-0	.000	0-0	.000	1	2	3	7.8	4	1	1	4	1	8	11.6
at Texas Tech	02/18/20	*	37	5-8	.625	0-0	.000	3-4	.750	0	7	7	7.8	4	5	0	3	1	13	11.6
Totals		17	499	84-188	.447	2-5	.400	28-44	.636	37	95	132	7.8	35	61	26	45	18	198	11.6

Games played: 17 Minutes/game: 29.4 Points/game: 11.6 FG Pct: 44.7 3FG Pct: 40.0 FT Pct: 63.6

Rebounds/game: 7.8 Assists/game: 3.6 Turnovers/game: 1.5 Assist/turnover ratio: 2.3 Steals/game: 1.1 Blocks/game: 2.6

COX'S CAREER STATISTICS

													1							
			Total	Total 3-Point F-Throws Rebounds							F-Throws Rebounds					Scori	ng			
Season	gp-gs	min/avg	fg-fga	pct	fg-fga	pct	ft-fta	pct	off	def	tot	avg	pf	fo	ast	to	blk	stl	pts	avg
2016-17	37-1	497/13.4	100-231	.433	7-17	.412	74-99	.747	71	79	150	4.1	63	1	45	40	53	14	281	7.6
2017-18	34-34	1026/30.2	208-403	.516	14-46	.304	89-119	.748	100	231	331	9.7	80	3	97	59	92	36	519	15.3
2018-19	38-38	1120/29.5	193-370	.522	15-49	.306	94-128	.734	93	224	317	8.3	61	0	142	56	97	32	495	13.0
2019-20	17-17	499/29.4	84-188	.447	2-5	.400	28-44	.636	37	95	132	7.8	35	0	61	26	45	18	198	11.6
TOTAL	126-90	3142/24.9	585-1192	.491	38-117	.325	285-390	.731	301	629	930	7.4	239	4	345	181	287	100	1493	11.8

Baylor Lady Bears Basketball | 10-Time Big 12 Regular Season & 10-Time Big 12 Tournament Champions | '05, '12, '19 National Champions | 4 Final Fours | 18 NCAA Tournament Appearances • @Baylor WBB • Baylor Bears.com | Page 9





LADY BEARS GAME NOTES 2019-20





#20 • G • 5-8 • SR. • 3L • WACO, TEXAS (LA VEGA HS)

NOTABLE HONORS

- 2019-20 ANN MEYERS DRYSDALE AWARD WATCH LIST
- 2019-20 PRESEASON ALL-BIG 12
- 2019 ALL BIG 12 SECOND-TEAM
- 2019 BIG 12 CO-PLAYER OF THE WEEK (JAN. 13)

JUICY LANDRUM

MAJOR

Kinesiology

CAREER HIGHS

Points 42 vs. Arkansas State [12/18/19] Rebounds 11 vs. Saint Francis [11/8/18] Assists 11 vs. Texas State [12/6/16] 3 vs. Grambling [3/16/18] Steals 5 vs. No. 20/22 ISU [1/23/19]; 5 vs. Winthrop [12/15/16] **Field Goals** 14 vs. Arkansas State [12/18/19]
Field Goal Attempts
24 vs. Arkansas State [12/18/19]

3-Point Field Goals 14 vs. Arkansas State [12/18/19] 3-Point Field Goal Attempts 23 vs. Arkansas State [12/18/19]

6 vs. Texas [2/25/19]
Free Throw Attempts
7 vs. West Virginia [2/26/18]
Minutes Played 40 multiple times

Free Throws

MISCELLANEOUS

Double-Figure Scoring	50
Double-Figure Assists	1
Double-Figure Rebounds	2
Led Team in Assists	19
Led Team in Steals	14
Led Team in Scoring	12
Led Team in Rebounds	5
Led Team in Blocks	3
20-Point Games	7
30-Point Games	1
40-Point Games	1

2019-2020 GAME-BY-GAME STATISTICS

				Total		3-Point	ters	Free th	rows		Rebou	nds								
Opponent	Date	gs	min	fg-fga	pct	3fg-fga	pct	ft-fta	pct	off	def	tot	avg	pf	а	t/o	blk	stl	pts	avg
NEW HAMPSHIRE	11/05/19	*	21	3-4	.750	2-3	.667	0-0	.000	0	3	3	3.0	0	3	1	0	2	8	8.0
GRAMBLING	11/08/19	*	22	6-11	.545	1-3	.333	1-1	1.000	0	4	4	3.5	1	3	0	1	2	14	11.0
HOUSTON BAPTIST	11/14/19	*	27	3-8	.375	2-3	.667	0-0	.000	1	7	8	5.0	1	0	2	2	2	8	10.0
SOUTH FLA.	11/19/19	*	40	2-5	.400	1-3	.333	5-8	.625	0	8	8	5.8	0	2	4	1	3	10	10.0
LAMAR UNIVERSITY	11/21/19	*	19	2-5	.400	0-2	.000	2-2	1.000	1	3	4	5.4	1	3	1	1	1	6	9.2
vs Washington State	11/28/19	*	31	1-5	.200	1-1	1.000	2-2	1.000	1	7	8	5.8	3	7	2	0	1	5	8.5
vs Indiana	11/29/19	*	40	4-10	.400	2-5	.400	0-0	.000	0	9	9	6.3	2	4	1	0	0	10	8.7
vs South Carolina	11/30/19	*	38	5-14	.357	0-3	.000	0-0	.000	0	3	3	5.9	3	4	0	0	0	10	8.9
GEORGIA	12/04/19	*	25	3-6	.500	1-3	.333	0-0	.000	0	4	4	5.7	3	6	2	0	1	7	8.7
ARKANSAS ST.	12/18/19	*	33	14-24	.583	14-23	.609	0-0	.000	1	7	8	5.9	0	7	0	1	1	42	12.0
MOREHEAD ST.	12/30/19	*	23	3-6	.500	1-1	1.000	0-0	.000	2	1	3	5.6	2	3	1	0	1	7	11.5
at Oklahoma	01/04/20	*	29	5-11	.455	2-5	.400	0-0	.000	0	2	2	5.3	4	2	3	0	2	12	11.6
at UConn	01/09/20	*	28	0-2	.000	0-2	.000	0-0	.000	2	6	8	5.5	3	2	0	0	0	0	10.7
OKLAHOMA ST.	01/12/20	*	24	2-6	.333	2-5	.400	0-0	.000	0	1	1	5.2	1	6	3	0	1	6	10.4
at Kansas	01/15/20	*	20	4-9	.444	3-8	.375	0-0	.000	1	4	5	5.2	1	3	1	0	0	11	10.4
WEST VIRGINIA	01/18/20	*	29	4-9	.444	2-3	.667	4-6	.667	0	4	4	5.1	1	5	1	0	0	14	10.6
at TCU	01/22/20	*	33	4-7	.571	0-3	.000	2-2	1.000	0	4	4	5.1	5	1	4	0	0	10	10.6
TEXAS TECH	01/25/20	*	40	8-12	.667	4-7	.571	0-0	.000	0	7	7	5.2	2	4	4	1	0	20	11.1
IOWA ST.	01/28/20	*	38	9-13	.692	4-7	.571	0-0	.000	0	3	3	5.1	2	3	2	0	0	22	11.7
at Texas	01/31/20	*	39	1-4	.250	1-4	.250	1-2	.500	0	7	7	5.2	2	3	1	0	0	4	11.3
KANSAS	02/05/20	*	17	2-4	.500	2-3	.667	0-0	.000	0	2	2	5.0	0	3	1	0	1	6	11.0
at Kansas St.	02/08/20	*	37	5-8	.625	1-1	1.000	0-0	.000	0	7	7	5.1	2	4	1	0	2	11	11.0
TCU	02/12/20	*	24	2-6	.333	1-4	.250	2-2	1.000	1	3	4	5.0	4	4	0	0	0	7	10.9
at Oklahoma St.	02/15/20	*	33	5-10	.500	1-4	.250	1-2	.500	0	3	3	5.0	2	5	1	0	2	12	10.9
at Texas Tech	02/18/20	*	40	8-15	.533	1-4	.250	2-2	1.000	0	4	4	4.9	1	4	1	0	2	19	11.2
Totals		25	750	105-214	.491	49-110	.445	22-29	.759	10	113	123	4.9	46	91	37	7	24	281	11.2

Games played: 25 Minutes/game: 30.0 Points/game: 11.2 FG Pct: 49.1 3FG Pct: 44.5 FT Pct: 75.9

Rebounds/game: 4.9 Assists/game: 3.6 Turnovers/game: 1.5 Assist/turnover ratio: 2.5 Steals/game: 1.0 Blocks/game: 0.3

LANDRUM'S CAREER STATISTICS

			Total		3-Point		F-Throw	s		Rebo	ounds								Scori	ng
Season	gp-gs	min/avg	fg-fga	pct	fg-fga	pct	ft-fta	pct	off	def	tot	avg	pf	fo	ast	to	blk	stl	pts	avg
2016-17	30-0	285/9.5	17-46	.370	8-25	.320	13-24	.542	5	40	45	1.5	40	1	53	19	4	16	55	1.8
2017-18	35-14	730/20.9	96-205	.468	44-106	.415	22-28	.786	21	104	125	3.6	56	0	77	43	15	30	258	7.4
2018-19	37-37	1168/31.6	146-344	.424	63-161	.391	55-72	.764	21	167	188	5.1	64	0	143	63	18	34	410	11.1
2019-20	25-25	750/30.0	105-214	.491	49-110	.445	22-29	.759	10	113	123	4.9	46	1	91	37	7	24	281	11.2
TOTAL	127-76	2933/23.1	364-809	.450	164-402	.408	112-153	.732	57	424	481	3.8	206	2	364	162	44	104	1004	7.9















#4 • G • 5-8 • GR • TR • POWDER SPRINGS, GA. (SOUTH CAROLINA)

NOTABLE HONORS

- 2019-20 NAISMITH TROPHY PRESEASON WATCH LIST
- 2019-20 NANCY LIEBERMAN AWARD PRESEASON WATCH LIST
- 2019-20 PRESEASON ALL-AMERICAN FIRST TEAM (STREET & SMITH)
- 2019-20 PRESEASON BIG 12 NEWCOMER OF THE YEAR
- 2019-20 PRESEASON ALL-BIG 12 HONORABLE MENTION
- 2018-19 ALL-SEC SECOND TEAM
- 2015-16 ALL-SEC FRESHMAN TEAM

TE'A COOPER

		R

Masters of Divinity

CAREER HIGHS

Points 32 at Oklahoma [1/4/20] Rebounds 7 twice * Assists

10 vs. Arkansas State [12/18/19]; vs. Houston Baptist [11/14/19]

3 vs. Clemson [11/15/18]* Steals 5 vs. Morehead St. [12/30/19]

Field Goals 14 at Oklahoma [1/4/20] Field Goal Attempts

22 at Oklahoma [1/4/20] 3-Point Field Goals

4 four times 3-Point Field Goal Attempts 11 at UConn [1/9/20]

Free Throws 9, at Texas A&M [1/3/19] * Free Throw Attempts
11 at Texas A&M [1/3/19] *

Minutes Played 39 at UConn [1/9/20]

* achieved at previous school

MISCELLANEOUS

Double-Figure Scoring	53
Double-Figure Assists	2
30-Point Games	2
20-Point Games	11
Led BU in Assists	ç
Led BU in Steals	11
Led BU in Scoring	4
Led BU in Rebounding	1
Led BU in Blocks	1

2019-2020 GAME	E-BY-G <i>F</i>	١M١	ST	ATISTIC	CS															
Opponent	Date	gs	min	fg-fga	pct	3fg-fga	pct	ft-fta	pct	off	def	tot	avg	pf	а	t/o	blk	stl	pts	avg
NEW HAMPSHIRE	11/05/19	*	20	2-5	.400	0-1	.000	0-0	.000	1	0	1	1.0	4	3	1	0	0	4	4.0
GRAMBLING	11/08/19	*	23	3-6	.500	1-4	.250	5-6	.833	0	3	3	2.0	1	5	1	0	2	12	8.0
HOUSTON BAPTIST	11/14/19	*	27	8-11	.727	2-2	1.000	5-7	.714	1	0	1	1.7	2	10	0	0	4	23	13.0
SOUTH FLA.	11/19/19	*	38	3-12	.250	0-3	.000	6-7	.857	0	1	1	1.5	1	3	2	0	0	12	12.8
LAMAR UNIVERSITY	11/21/19	*	20	4-5	.800	3-3	1.000	1-2	.500	0	1	1	1.4	2	5	0	0	1	12	12.6
vs Washington State	11/28/19	*	26	5-8	.625	0-2	.000	0-0	.000	0	0	0	1.2	3	5	3	0	2	10	12.2
vs Indiana	11/29/19	*	37	5-14	.357	1-4	.250	6-8	.750	0	2	2	1.3	3	9	2	0	0	17	12.9
vs South Carolina	11/30/19	*	39	3-13	.231	1-2	.500	3-4	.750	2	2	4	1.6	1	3	6	0	1	10	12.5
GEORGIA	12/04/19	*	15	4-10	.400	1-3	.333	2-2	1.000	0	0	0	1.4	4	0	2	0	4	11	12.3
ARKANSAS ST.	12/18/19	*	26	2-7	.286	0-5	.000	4-4	1.000	0	1	1	1.4	0	10	1	0	2	8	11.9
MOREHEAD ST.	12/30/19	*	22	8-17	.471	1-5	.200	0-0	.000	1	1	2	1.5	1	6	0	0	5	17	12.4
at Oklahoma	01/04/20	*	39	14-22	.636	4-7	.571	0-0	.000	1	5	6	1.8	3	4	4	1	1	32	14.0
at UConn	01/09/20	*	40	8-19	.421	4-11	.364	7-9	.778	0	6	6	2.2	2	5	7	0	1	27	15.0
OKLAHOMA ST.	01/12/20	*	31	6-10	.600	4-5	.800	0-0	.000	1	1	2	2.1	1	4	3	0	0	16	15.1
at Kansas	01/15/20		22	4-11	.364	3-7	.429	0-0	.000	0	1	1	2.1	1	5	1	0	1	11	14.8
WEST VIRGINIA	01/18/20	*	15	5-9	.556	1-1	1.000	0-0	.000	1	2	3	2.1	3	4	0	0	0	11	14.6
at TCU	01/22/20	*	40	5-14	.357	3-6	.500	1-4	.250	0	1	1	2.1	4	4	5	0	4	14	14.5
TEXAS TECH	01/25/20	*	38	6-11	.545	3-6	.500	0-0	.000	0	3	3	2.1	1	8	4	0	0	15	14.6
IOWA ST.	01/28/20	*	33	7-18	.389	5-10	.500	0-0	.000	1	2	3	2.2	1	6	2	0	2	19	14.8
at Texas	01/31/20	*	37	4-14	.286	1-2	.500	4-4	1.000	0	4	4	2.3	3	3	2	0	1	13	14.7
KANSAS	02/05/20	*	21	6-10	.600	3-7	.429	0-0	.000	0	2	2	2.2	2	2	1	1	2	15	14.7
at Kansas St.	02/08/20	*	36	3-17	.176	1-3	.333	1-2	.500	2	3	5	2.4	0	1	1	0	1	8	14.4
TCU	02/12/20	*	25	1-7	.143	1-5	.200	0-0	.000	0	0	0	2.3	4	2	4	1	2	3	13.9
at Oklahoma St.	02/15/20		24	6-10	.600	0-1	.000	3-5	.600	1	7	8	2.5	0	1	2	0	4	15	14.0
at Texas Tech	02/18/20	*	38	3-9	.333	1-3	.333	4-6	.667	2	0	2	2.5	2	7	4	0	3	11	13.8
Totals		24	732	125-289	.433	44-108	.407	52-70	.743	14	48	62	2.5	49	115	58	3	43	346	13.8

Games played: 25 Minutes/game: 29.3 Points/game: 13.8 FG Pct: 43.3 3FG Pct: 40.7 FT Pct: 74.3

Rebounds/game: 2.5 Assists/game: 4.6 Turnovers/game: 2.3 Assist/turnover ratio: 2.0 Steals/game: 1.7 Blocks/game: 0.1

COOPER'S CAREER STATISTICS

BU WBB Game Notes OU 2.22.20.indd 11

			Total		3-Point		F-Throw	s		Rebo	ounds								Scori	ng
Season	gp-gs	min/avg	fg-fga	pct	fg-fga	pct	ft-fta	pct	off	def	tot	avg	pf	fo	ast	to	blk	stl	pts	avg
2015-16*	36-15	795/22.1	117-317	.369	25-96	.260	52-72	.722	14	54	68	1.9	110	4	74	97	0	43	311	8.6
2018-19*	30-28	677/22.6	126-294	.429	28-97	.289	77-101	.762	22	52	74	2.5	59	2	59	68	8	32	357	11.9
2019-20	25-24	732/29.3	125-289	.433	44-108	.407	52-70	.743	14	48	62	2.5	49	0	115	58	3	43	346	13.8
TOTAL	25-24	732/29.3	125-289	.433	44-108	.407	52-70	.743	14	48	62	2.5	49	0	115	58	3	43	346	13.8
All*	91-67	2204/24.2	368-900	.409	97-301	.322	181-243	.745	50	154	204	2.2	218	6	248	223	11	118	1014	11.1

Baylor Lady Bears Basketball | 10-Time Big 12 Regular Season & 10-Time Big 12 Tournament Champions | '05, '12, '19 National Champions | 4 Final Fours | 18 NCAA Tournament Appearances • @BaylorWBB • BaylorBears.com | Page 11









#22 • C • 6-6 • GR • TR • WACO, TEXAS (TEXAS TECH)

- PLAYED FOR LOUISVILLE IN 2015-16
- PLAYED FOR TEXAS TECH FROM 2017-2019

ERIN DEGRATE

MAJOR
Masters of Sports Pedagogy

CAREER HIGHS

Points

21 vs. Oklahoma State [2/9/19]*
Rebounds

12 at West Virginia [1/23/19] *

Assists 2 four times

Blocks 4 at West Virginia [1/23/19]*

Steals

3 at Baylor [2/2/19] * Field Goals

8 three times

Field Goal Attempts

16 at Kansas [2/17/19] * 3-Point Field Goals

3-Point Field Goal Attempts

Free Throws

6 vs. West Virginia [2/13/19] *
Free Throw Attempts

12 vs. Stephen F. Austin [11/28/18] *
Minutes Played

34 at West Virginia [1/23/19] *

MISCELLANEOUS

Double-Figure Scoring	30
20-Point Games	2
Double Figure Rebounds	6
Double-Doubles	3
Led BU in Blocks	1
Led BU in Steals	1

2019-2020 GAME-BY-GAME STATISTICS

				Tota	ı	3-Point	ers	Free th	rows		Rebou	nds								
Opponent	Date	gs	min	fg-fga	pct	3fg-fga	pct	ft-fta	pct	off	def	tot	avg	pf	а	t/o	blk	stl	pts	avg
NEW HAMPSHIRE	11/05/19		18	8-12	.667	0-0	.000	2-3	.667	3	2	5	5.0	0	0	1	0	1	18	18.0
GRAMBLING	11/08/19		13	5-8	.625	0-0	.000	3-5	.600	5	0	5	5.0	1	0	3	0	0	13	15.5
HOUSTON BAPTIST	11/14/19		19	6-11	.545	0-0	.000	2-3	.667	2	4	6	5.3	2	1	2	1	1	14	15.0
SOUTH FLA.	11/19/19	*	16	0-1	.000	0-0	.000	0-0	.000	1	1	2	4.5	0	0	0	3	0	0	11.3
LAMAR UNIVERSITY	11/21/19		21	8-9	.889	0-0	.000	3-5	.600	0	7	7	5.0	3	0	2	0	0	19	12.8
vs Washington State	11/28/19		10	3-4	.750	0-0	.000	2-2	1.000	0	1	1	4.3	1	1	1	0	0	8	12.0
vs Indiana	11/29/19		12	1-6	.167	0-0	.000	0-0	.000	1	1	2	4.0	0	0	1	0	0	2	10.6
vs South Carolina	11/30/19		6	0-1	.000	0-0	.000	0-0	.000	0	0	0	3.5	0	0	0	0	0	0	9.3
GEORGIA	12/04/19		8	0-2	.000	0-0	.000	0-0	.000	0	0	0	3.1	0	0	1	1	0	0	8.2
ARKANSAS ST.	12/18/19		17	4-8	.500	0-0	.000	3-4	.750	3	0	3	3.1	2	0	1	1	3	11	8.5
MOREHEAD ST.	12/30/19		17	4-8	.500	0-0	.000	0-0	.000	3	2	5	3.3	1	0	0	0	0	8	8.5
at Oklahoma	01/04/20		1	0-0	.000	0-0	.000	0-0	.000	0	0	0	3.0	1	0	0	0	0	0	7.8
OKLAHOMA ST.	01/12/20		7	3-6	.500	0-0	.000	0-0	.000	0	2	2	2.9	0	0	0	0	0	6	7.6
at Kansas	01/15/20		12	0-1	.000	0-0	.000	1-2	.500	0	1	1	2.8	1	0	1	0	0	1	7.1
WEST VIRGINIA	01/18/20		9	0-3	.000	0-0	.000	0-0	.000	1	2	3	2.8	1	0	0	0	0	0	6.7
TEXAS TECH	01/25/20		9	2-5	.400	0-0	.000	3-4	.750	1	1	2	2.8	2	0	1	0	0	7	6.7
IOWA ST.	01/28/20		2	0-0	.000	0-0	.000	0-0	.000	0	1	1	2.6	0	0	0	0	0	0	6.3
at Texas	01/31/20		1	0-0	.000	0-0	.000	0-0	.000	0	0	0	2.5	0	0	0	0	0	0	5.9
KANSAS	02/05/20		18	2-5	.400	0-0	.000	0-0	.000	1	3	4	2.6	1	0	1	0	0	4	5.8
at Kansas St.	02/08/20		5	1-1	1.000	0-0	.000	0-0	.000	0	0	0	2.5	0	0	1	0	0	2	5.7
TCU	02/12/20		2	0-1	.000	0-0	.000	0-0	.000	0	0	0	2.3	1	0	0	0	0	0	5.4
at Oklahoma St.	02/15/20		3	0-3	.000	0-0	.000	0-0	.000	1	0	1	2.3	0	0	0	0	0	0	5.1
Totals		1	226	47-95	.495	0-0	.000	19-28	.679	22	28	50	2.3	17	2	16	6	5	113	5.1

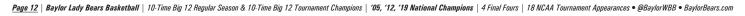
Games played: 22 Minutes/game: 10.3 Points/game: 5.1 FG Pct: 49.5 FT Pct: 67.9

Rebounds/game: 2.3 Assists/game: 0.1 Turnovers/game: 0.7 Assist/turnover ratio: 0.1 Steals/game: 0.2 Blocks/game: 0.3

DEGRATE'S CAREER STATISTICS

			Total		3-Point		F-Throw	s		Rebo	ounds	ĺ							Scori	ng
Season	gp-gs	min/avg	fg-fga	pct	fg-fga	pct	ft-fta	pct	off	def	tot	avg	pf	fo	ast	to	blk	stl	pts	avg
2015-16*	28-1	211/7.5	34-64	.531	0-0	.000	16-31	.516	33	53	86	3.1	20	0	3	20	11	6	84	3.0
2017-18*	28-2	409/14.6	96-168	.571	0-0	.000	34-75	.453	40	67	107	3.8	34	0	15	54	9	6	226	8.1
2018-19*	30-7	522/17.4	95-198	.480	0-0	.000	56-107	.523	53	107	160	5.3	69	2	13	59	22	7	246	8.2
2019-20	22-1	226/10.3	47-95	.495	0-0	.000	19-28	.679	22	28	50	2.3	17	0	2	16	6	5	113	5.1
TOTAL	22-1	226/10.3	47-95	.495	0-0	.000	19-28	.679	22	28	50	2.3	17	0	2	16	6	5	113	5.1
All*	108-11	1368/12.7	272-525	.518	0-0	.000	125-241	.519	148	255	403	3.7	140	2	33	149	48	24	669	6.2











#2 • G • 6·1 • JR. • 2L • CYPRESS, TEXAS (CYPRESS RANCH HS) • 2018 BIG 12 ALL-ROOKIE TEAM

NOTABLE HONORS • 2019-20 JOHN WOODEN AWARD PRESEASON WATCH LIST

- CHERYL MILLER AWARD PRESEASON WATCH LIST
- 2019-20 PRESEASON ALL-BIG 12 HONORABLE MENTION
- 2019 NCAA GREENSBORO REGIONAL ALL-TOURNEY TEAM
- 2019 WACO TRIBUNE DEFENSIVE PLAYER OF THE YEAR
- 2019 BIG 12 ALL-DEFENSIVE TEAM
- 2019 ACADEMIC ALL BIG 12 FIRST TEAM
- COMMISSIONER'S HONOR ROLL (FALL 2017, **SPRING 2018)**

2019-2020 GAME-BY-GAME STATISTICS

				Tota	al	3-Point	ers	Free th	rows		Rebou	nds								
Opponent	Date	gs	min	fg-fga	pct	3fg-fga	pct	ft-fta	pct	off	def	tot	avg	pf	а	t/o	blk	stl	pts	avg
NEW HAMPSHIRE	11/05/19	*	21	3-4	.750	0-0	.000	0-0	.000	0	5	5	5.0	1	9	1	0	4	6	6.0
GRAMBLING	11/08/19	*	22	7-7	1.000	0-0	.000	1-1	1.000	1	0	1	3.0	1	8	2	0	5	15	10.5
HOUSTON BAPTIST	11/14/19	*	17	1-1	1.000	0-0	.000	3-4	.750	0	1	1	2.3	2	2	1	1	1	5	8.7
SOUTH FLA.	11/19/19	*	40	1-3	.333	0-0	.000	6-9	.667	1	4	5	3.0	3	7	1	2	3	8	8.5
LAMAR UNIVERSITY	11/21/19	*	20	1-3	.333	0-0	.000	4-4	1.000	1	3	4	3.2	1	5	2	3	1	6	8.0
vs Washington State	11/28/19	*	30	5-9	.556	0-0	.000	4-7	.571	0	3	3	3.2	3	1	3	0	2	14	9.0
vs Indiana	11/29/19	*	39	9-17	.529	0-0	.000	2-3	.667	3	1	4	3.3	3	6	2	0	3	20	10.6
vs South Carolina	11/30/19	*	34	1-3	.333	0-0	.000	2-4	.500	0	0	0	2.9	2	1	2	0	1	4	9.8
GEORGIA	12/04/19	*	27	1-6	.167	0-0	.000	0-0	.000	4	2	6	3.2	3	3	2	0	3	2	8.9
ARKANSAS ST.	12/18/19	*	20	4-5	.800	0-0	.000	0-0	.000	0	2	2	3.1	3	7	2	2	3	8	8.8
MOREHEAD ST.	12/30/19	*	22	1-4	.250	0-0	.000	0-0	.000	1	3	4	3.2	1	3	0	3	4	2	8.2
at Oklahoma	01/04/20	*	34	3-7	.429	0-0	.000	0-0	.000	3	2	5	3.3	2	4	1	1	2	6	8.0
at UConn	01/09/20	*	30	1-5	.200	0-0	.000	2-2	1.000	3	4	7	3.6	3	5	0	1	1	4	7.7
OKLAHOMA ST.	01/12/20	*	20	1-3	.333	0-0	.000	1-2	.500	2	3	5	3.7	2	6	1	1	0	3	7.4
at Kansas	01/15/20	*	21	2-3	.667	0-0	.000	1-1	1.000	4	2	6	3.9	2	4	2	0	0	5	7.2
WEST VIRGINIA	01/18/20	*	25	1-2	.500	0-0	.000	2-2	1.000	1	3	4	3.9	2	7	2	1	2	4	7.0
at TCU	01/22/20	*	38	5-6	.833	0-0	.000	0-0	.000	4	4	8	4.1	1	8	4	0	1	10	7.2
TEXAS TECH	01/25/20	*	35	4-9	.444	0-0	.000	1-2	.500	1	4	5	4.2	3	8	0	1	2	9	7.3
IOWA ST.	01/28/20	*	38	4-9	.444	0-0	.000	2-2	1.000	5	7	12	4.6	3	8	2	4	2	10	7.4
at Texas	01/31/20	*	39	6-8	.750	0-0	.000	4-4	1.000	2	9	11	4.9	4	6	2	0	0	16	7.9
KANSAS	02/05/20	*	18	4-5	.800	0-0	.000	0-0	.000	0	3	3	4.8	0	7	3	0	1	8	7.9
at Kansas St.	02/08/20	*	32	4-12	.333	0-0	.000	0-0	.000	0	6	6	4.9	3	4	6	1	2	8	7.9
TCU	02/12/20	*	38	4-10	.400	0-0	.000	9-10	.900	2	1	3	4.8	2	9	4	0	3	17	8.3
at Oklahoma St.	02/15/20	*	36	2-7	.286	0-0	.000	4-4	1.000	1	3	4	4.8	1	5	2	0	4	8	8.3
at Texas Tech	02/18/20	*	38	3-9	.333	0-0	.000	3-4	.750	2	6	8	4.9	0	5	1	1	0	9	8.3
Totals		25	734	78-157	.497	0-0	.000	51-65	.785	41	81	122	4.9	51	138	48	22	50	207	8.3

Games played: 25 Minutes/game: 29.4 Points/game: 8.3 FG Pct: 49.7 FT Pct: 78.5

Rebounds/game: 4.9 Assists/game: 5.5 Turnovers/game: 1.9 Assist/turnover ratio: 2.9 Steals/game: 2.0 Blocks/game: 0.9

DIDI RICHARDS

۸л	Λ	п	n	D	
VI	н	J	U	n	

Communication Studies

CAREER HIGHS

Points

25 vs. South Carolina [3/30/19] Rebounds 12 vs. McNeese State [12/13/17]

9 vs. New Hampshire [11/5/19] 9 vs. UTRGV [12/31/18]

Blocks

4, vs. Iowa State [1/28/20] Steals 6, vs. No. 8/8 Iowa (4/1/19)

Field Goals 11 vs. South Carolina [3/30/19]

Field Goal Attempts 14 vs. South Carolina [3/30/19] 3-Point Field Goals

3-Point Field Goal Attempts

1 vs. Coppin State [11/12/17] Free Throws 6 vs. South Florida [11/19/19]

Free Throw Attempts 6 vs. South Florida [11/19/19] Minutes Played

40 vs. South Florida [11/9/19]

MISCELLANEOUS

Double-Figure Scoring	20
Double-Figure Rebounds	4
Led Team in Steals	30
Led Team in Assists	23
Led Team in Blocks	7
Double-Doubles	4
Led Team in Scoring	3

RICHARDS' CAREER STATISTICS

			Total		3-Point		F-Throw	s		Rebo	ounds								Scori	ng
Season	gp-gs	min/avg	fg-fga	pct	fg-fga	pct	ft-fta	pct	off	def	tot	avg	pf	fo	ast	to	blk	stl	pts	avg
2017-18	33-1	595/18.0	72-153	.471	0-1	.000	25-49	.510	58	83	141	4.3	52	0	53	41	20	28	169	5.1
2018-19	38-38	1023/26.9	118-226	.522	0-0	.000	38-67	.567	66	76	142	3.7	88	1	155	61	17	56	274	7.2
2019-20	25-25	734/29.4	78-157	.497	0-0	.000	51-65	.785	41	81	122	4.9	51	0	138	48	22	50	207	8.3
TOTAL	96-64	2352/24.5	268-536	.500	0-1	.000	114-181	.630	165	240	405	4.2	191	1	346	150	59	134	650	6.8

Baylor Lady Bears Basketball | 10-Time Big 12 Regular Season & 10-Time Big 12 Tournament Champions | '05, '12, '19 National Champions | 4 Final Fours | 18 NCAA Tournament Appearances • @BaylorWBB • BaylorBears.com | Page 13





LADY BEARS GAME NOTES 2019-20







#12 • G • 5-6 • SO. • 1L • DESTREHAN, LA. (DESTREHAN HS)

NOTABLE HONORS

- 2019 ACADEMIC ALL-BIG 12 FIRST TEAM
- 2-TIME COMMISSIONER'S HONOR ROLL (FALL 2017, 2018)
- 2018 BIG 12 ALL-ROOKIE TEAM

MOON URSIN

MAJOR

Kinesiology

CAREER HIGHS

Points

22 vs. West Virginia [1/18/20] Rebounds

12 vs. McNeese State [12/13/17] Assists

6 vs. Oklahoma State [1/12/20]; 6 at Oklahoma [1/27/19]

Blocks

2 vs. West Virginia [1/18/20];

2 vs. Grambling State [11/8/19] Steals

3 vs. Grambling [3/16/18] Field Goals

8 <u>vs. West Virginia [1/18/20]</u>

Field Goal Attempts 14 at Texas [2/4/19]

3-Point Field Goals

3 vs. Nicholls [11/6/18]

3-Point Field Goal Attempts 4 vs. West Virginia [1/18/20]; 4 vs. Nicholls [11/6/18]

Free Throws

4, vs. West Virginia [1/18/20];

4, at Texas [2/4/19]

Free Throw Attempts 5, at Texas [2/4/19]

Minutes Played

30 vs. West Virginia [2/26/18]

MISCELL ANEOUS

IVIIOULLLAIVLUUO	
Double-Figure Scoring	12
Led Team in Steals	4
Led Team in Scoring	3
Led Team in Rebounds	3
Led Team in Assists	2
Led Team in Blocks	1
Double-Figure Rebounds	1
20-Point Games	2

2019-2020 GAM	E-BY-G/	ΔM	E ST	ATISTI	CS															
				Tota	- 1	3-Poin	ters	Free th	rows		Rebou	nds	ı							
Opponent	Date	gs	min	fg-fga	pct	3fg-fga	pct	ft-fta	pct	off	def	tot	avg	pf	а	t/o	blk	stl	pts	avg
NEW HAMPSHIRE	11/05/19		19	1-3	.333	0-0	.000	1-2	.500	0	4	4	4.0	1	3	1	1	1	3	3.0
GRAMBLING	11/08/19		19	4-6	.667	1-2	.500	1-2	.500	0	3	3	3.5	0	1	0	2	2	10	6.5
HOUSTON BAPTIST	11/14/19		20	4-5	.800	1-1	1.000	0-0	.000	2	5	7	4.7	0	3	1	1	1	9	7.3
SOUTH FLA.	11/19/19		7	0-2	.000	0-0	.000	0-0	.000	1	1	2	4.0	0	0	2	0	0	0	5.5
LAMAR UNIVERSITY	11/21/19		21	1-5	.200	0-1	.000	0-0	.000	0	0	0	3.2	1	2	1	0	2	2	4.8
vs Washington State	11/28/19		10	2-3	.667	0-0	.000	0-0	.000	0	1	1	2.8	3	0	0	0	0	4	4.7
vs Indiana	11/29/19		4	0-0	.000	0-0	.000	0-0	.000	0	0	0	2.4	0	0	0	0	0	0	4.0
vs South Carolina	11/30/19		7	0-2	.000	0-0	.000	1-2	.500	1	2	3	2.5	1	0	0	0	0	1	3.6
GEORGIA	12/04/19		27	3-7	.429	2-4	.500	1-2	.500	2	2	4	2.7	0	1	1	0	0	9	4.2
ARKANSAS ST.	12/18/19	*	18	2-5	.400	0-1	.000	0-0	.000	3	2	5	2.9	1	2	0	1	0	4	4.2
MOREHEAD ST.	12/30/19		17	5-5	1.000	0-0	.000	1-1	1.000	0	1	1	2.7	1	1	1	0	1	11	4.8
at Oklahoma	01/04/20		22	2-4	.500	0-1	.000	0-0	.000	2	3	5	2.9	1	4	3	0	1	4	4.8
at UConn	01/09/20		14	2-5	.400	1-3	.333	0-0	.000	0	5	5	3.1	1	1	0	0	1	5	4.8
OKLAHOMA ST.	01/12/20		17	1-5	.200	0-1	.000	0-0	.000	3	2	5	3.2	3	6	2	0	0	2	4.6
at Kansas	01/15/20		22	2-5	.400	1-2	.500	0-0	.000	0	3	3	3.2	1	1	1	1	2	5	4.6
WEST VIRGINIA	01/18/20		25	8-12	.667	2-4	.500	4-4	1.000	2	1	3	3.2	0	2	0	2	1	22	5.7
at TCU	01/22/20		22	1-4	.250	1-3	.333	2-4	.500	1	8	9	3.5	2	2	1	0	0	5	5.6
TEXAS TECH	01/25/20		10	1-3	.333	0-0	.000	1-2	.500	0	2	2	3.4	1	3	2	0	2	3	5.5
IOWA ST.	01/28/20	*	19	0-4	.000	0-1	.000	2-2	1.000	0	3	3	3.4	0	2	1	0	0	2	5.3
at Texas	01/31/20		7	1-2	.500	0-0	.000	0-0	.000	2	2	4	3.5	0	0	0	0	0	2	5.2
KANSAS	02/05/20		23	4-9	.444	1-2	.500	2-2	1.000	0	5	5	3.5	1	2	3	1	2	11	5.4
at Kansas St.	02/08/20		15	1-2	.500	0-0	.000	0-2	.000	1	2	3	3.5	1	0	0	0	1	2	5.3
TCU	02/12/20		18	4-6	.667	1-2	.500	2-2	1.000	0	0	0	3.3	2	2	0	0	0	11	5.5
at Oklahoma St.	02/15/20	*	14	3-4	.750	0-1	.000	0-0	.000	0	3	3	3.3	0	0	0	0	1	6	5.5
at Texas Tech	02/18/20		6	0-2	.000	0-1	.000	0-0	.000	0	0	0	3.2	1	0	0	0	1	0	5.3
Totals		3	403	52-110	.473	11-30	.367	18-27	.667	20	60	80	3.2	22	38	20	9	19	133	5.3

Games played: 25 Minutes/game: 16.1 Points/game: 5.3 FG Pct: 47.3 3FG Pct: 36.7 FT Pct: 66.7

Rebounds/game: 3.2 Assists/game: 1.5 Turnovers/game: 0.8 Assist/turnover ratio: 1.9 Steals/game: 0.8 Blocks/game: 0.4

URSIN'S CAREER STATISTICS

			Total		3-Point		F-Throw	s		Rebo	ounds							ĺ	Scori	ng
Season	gp-gs	min/avg	fg-fga	pct	fg-fga	pct	ft-fta	pct	off	def	tot	avg	pf	fo	ast	to	blk	stl	pts	avg
2017-18	28-1	294/10.5	33-88	.375	4-24	.167	10-18	.556	20	35	55	2.0	23	0	22	26	1	14	80	2.9
2018-19	38-1	452/11.9	58-116	.500	16-38	.421	20-32	.625	24	64	88	2.3	35	0	55	25	4	20	152	4.0
2019-20	25-3	403/16.1	52-110	.473	11-30	.367	18-27	.667	20	60	80	3.2	22	0	38	20	9	19	133	5.3
TOTAL	91-5	1149/12.6	143-314	.455	31-92	.337	48-77	.623	64	159	223	2.5	80	0	115	71	14	53	365	4.0











#3 • G • 5-9 • RS-SO. • 1L • EULESS, TEXAS (TRINITY HS)

NOTABLE HONORS

- 2019 ACADEMIC ALL-BIG 12 SECOND TEAM
- BIG 12 COMMISSIONER'S HONOR ROLL (SPRING 2018)
- 2018 BIG 12 ALL-ROOKIE TEAM

TRINITY OLIVER

MAJOR

Exercise Physiology

CAREER HIGHS

Points 10 at Kansas [1/15/20] Rebounds

7 at Kansas [1/15/20]; 7 vs. Saint Francis [11/8/18]

5 vs. Morehead St. [12/30/19]; 5 vs. Arkansas State [12/18/19] Blocks

1 vs. UTRGV [12/31/18]

Steals

3 vs. Houston Bantist [11/14/16

3 vs. Houston Baptist [11/14/19]
Field Goals

4 vs. Morehead State [12/12/18] Field Goal Attempts 6 vs. Missouri State [11/23/17]

3-Point Field Goals 1 vs. Arkansas State [12/18/19]

3-Point Field Goal Attempts
1 vs. Arkansas State [12/18/19]
Free Throws

3 vs. Coppin State [11/12/17]
Free Throw Attempts

5 vs. Coppin State [11/12/17]

Minutes Played

19 vs. Arkansas State [12/18/19]

MISCELLANEOUS

Led Team in Steals Double Figure Scoring Led Team in Rebounds

2040 2020 CARA	F DV C		СТ	TICT	00															
2019-2020 GAM	C-D Y-U <i>F</i>	A IVI I	C 911	411911	69															
				Tota	al	3-Poin	ters	Free th	rows		Rebou	nds								
Opponent	Date	gs	min	fg-fga	pct	3fg-fga	pct	ft-fta	pct	off	def	tot	avg	pf	а	t/o	blk	stl	pts	avg
NEW HAMPSHIRE	11/05/19		15	3-5	.600	0-0	.000	0-0	.000	0	1	1	1.0	0	0	1	1	2	6	6.0
GRAMBLING	11/08/19		16	1-5	.200	0-0	.000	0-0	.000	2	1	3	2.0	3	2	1	2	1	2	4.0
HOUSTON BAPTIST	11/14/19		15	1-3	.333	0-0	.000	2-2	1.000	1	1	2	2.0	2	0	0	0	3	4	4.0
LAMAR UNIVERSITY	11/21/19		20	2-3	.667	0-0	.000	1-2	.500	1	4	5	2.8	1	1	3	1	1	5	4.3
vs Washington State	11/28/19		10	2-3	.667	0-0	.000	0-0	.000	0	2	2	2.6	1	2	0	0	0	4	4.2
vs Indiana	11/29/19		dnp	-	-	-	-	-	-	-	-	-	-	-	-	-	-	-	-	-
vs South Carolina	11/30/19		dnp	-	-	-	-	-	-	-	-	-	-	-	-	-	-	-	-	-
GEORGIA	12/04/19		13	1-2	.500	0-0	.000	1-2	.500	0	1	1	2.3	0	0	0	0	2	3	4.0
ARKANSAS ST.	12/18/19		19	3-3	1.000	1-1	1.000	1-2	.500	2	1	3	2.4	0	5	0	0	1	8	4.6
MOREHEAD ST.	12/30/19		18	1-3	.333	0-0	.000	0-0	.000	1	2	3	2.5	1	5	1	0	1	2	4.3
at Oklahoma	01/04/20		3	0-0	.000	0-0	.000	0-0	.000	0	1	1	2.3	0	0	0	0	0	0	3.8
OKLAHOMA ST.	01/12/20		6	0-1	.000	0-0	.000	2-2	1.000	0	0	0	2.1	1	0	1	0	0	2	3.6
at Kansas	01/15/20		18	5-5	1.000	0-0	.000	0-0	.000	3	4	7	2.5	0	1	0	0	2	10	4.2
WEST VIRGINIA	01/18/20		16	2-2	1.000	0-0	.000	0-0	.000	1	0	1	2.4	0	0	2	0	0	4	4.2
TEXAS TECH	01/25/20		3	0-1	.000	0-0	.000	0-0	.000	1	0	1	2.3	0	1	0	0	0	0	3.8
IOWA ST.	01/28/20		2	0-0	.000	0-0	.000	0-0	.000	0	0	0	2.1	0	0	0	0	0	0	3.6
at Texas	01/31/20		1	0-0	.000	0-0	.000	0-0	.000	0	0	0	2.0	0	0	0	0	0	0	3.3
KANSAS	02/05/20		20	3-6	.500	0-0	.000	1-1	1.000	4	3	7	2.3	1	1	1	0	1	7	3.6
TCU	02/12/20		6	0-1	.000	0-0	.000	0-0	.000	0	0	0	2.2	0	0	0	0	0	0	3.4
at Oklahoma St.	02/15/20		7	0-0	.000	0-0	.000	0-0	.000	0	0	0	2.1	1	0	1	0	0	0	3.2
Totals		0	208	24-43	.558	1-1	1.000	8-11	.727	16	21	37	2.1	11	18	11	4	14	57	3.2

Games played: 18 Minutes/game: 11.6 Points/game: 3.2 FG Pct: 55.8 3FG Pct: 100.0 FT Pct: 72.7 Rebounds/game: 2.1 Assists/game: 1.0 Turnovers/game: 0.6 Assist/turnover ratio: 1.6 Steals/game: 0.8 Blocks/game: 0.2

OLIVER'S CAREER STATISTICS

			Total		3-Point	t	F-Throw	s		Rebo	unds								Scori	ng
Season	gp-gs	min/avg	fg-fga	pct	fg-fga	pct	ft-fta	pct	off	def	tot	avg	pf	fo	ast	to	blk	stl	pts	avg
2017-18	7-0	63/9.0	9-19	.474	0-0	.000	5-9	.556	4	11	15	2.1	3	0	5	2	0	3	23	3.3
2018-19	28-0	170/6.1	13-33	.394	0-0	.000	8-16	.500	16	23	39	1.4	23	0	21	5	1	9	34	1.2
2019-20	18-0	208/11.6	24-43	.558	1-1	1.000	8-11	.727	16	21	37	2.1	11	0	18	11	4	14	57	3.2
TOTAL	53-0	441/8.3	46-95	.484	1-1	1.000	21-36	.583	36	55	91	1.7	37	0	44	18	5	26	114	2.2

Baylor Lady Bears Basketball | 10-Time Big 12 Regular Season & 10-Time Big 12 Tournament Champions | '05, '12, '19 National Champions | 4 Final Fours | 18 NCAA Tournament Appearances • @BaylorWBB • BaylorBears.com | Page 15





 \bigoplus

BAYLOR. **LADY BEARS GAME NOTES 2019-20**







#51 • 6·0 • F • SO • 1L • CAVE CREEK, ARIZ. • CACTUS SHADOW HS

- 2019 BIG 12 ALL-ROOKIE TEAM
- COMMISSIONER'S HONOR ROLL (FALL 2018)

CAITLIN BICKLE

MAJOR

Health Kinesiology & Leisure Studies

CAREER HIGHS Points 12 vs. Nicholls [11/6/18] Rebounds 7 vs. Washington St. [11/28/19]; 7 vs. Lamar [11/21/19] Assists 5 vs. Lamar [11/21/19] Blocks 3 vs. Georgia [12/4/19] **Steals** 2 vs. Nicholls [11/6/18] Field Goals 4 vs. Houston Baptist [11/14/19];

vs. Saint Francis [11/8/18]; vs. Nicholls [11/6/18] Field Goal Attempts 6 vs. Southern [11/15/18] 3-Point Field Goals

2 vs. Southern (11/15/18); vs. Nicholls [11/6/18]

3-Point Field Goal Attempts 4 vs. Southern [11/15/18]

Free Throws

5 vs. Southern (11/15/18) **Free Throw Attempts**

6 vs. Southern (11/15/18) Minutes Played 25 vs. #5/6 S. Carolina [11/30/19]

MISCELLANEOUS

Double-Figure Scoring Led Team in Rebounds Led Team in Steals **Led Team in Assists** Led Team in Blocks

2019-2020 GAME-BY-GAME STATISTICS

			1	Tota	al I	3-Poin	ters	Free th	rows		Rebou	nds	1							
Opponent	Date	gs	min	fg-fga	pct	3fg-fga	pct	ft-fta	pct	off	def	tot	avg	pf	а	t/o	blk	stl	pts	avg
NEW HAMPSHIRE	11/05/19		10	2-2	1.000	0-0	.000	0-0	.000	0	1	1	1.0	0	0	1	0	0	4	4.0
GRAMBLING	11/08/19		9	1-2	.500	0-0	.000	0-0	.000	1	1	2	1.5	0	0	0	0	1	2	3.0
HOUSTON BAPTIST	11/14/19		14	4-4	1.000	0-0	.000	0-0	.000	2	4	6	3.0	1	4	1	1	1	8	4.7
LAMAR UNIVERSITY	11/21/19		20	3-4	.750	0-1	.000	1-2	.500	0	7	7	4.0	2	5	1	1	0	7	5.3
vs Washington State	11/28/19		15	1-2	.500	0-0	.000	6-7	.857	2	5	7	4.6	1	2	2	0	0	8	5.8
vs Indiana	11/29/19		23	4-6	.667	1-3	.333	0-0	.000	2	3	5	4.7	1	2	2	0	0	9	6.3
vs South Carolina	11/30/19		25	3-9	.333	1-4	.250	1-4	.250	1	1	2	4.3	4	0	1	0	1	8	6.6
GEORGIA	12/04/19		20	0-3	.000	0-1	.000	0-0	.000	1	2	3	4.1	0	2	0	3	0	0	5.8
at UConn	01/09/20		6	1-1	1.000	0-0	.000	0-0	.000	0	0	0	3.7	0	0	0	0	0	2	5.3
OKLAHOMA ST.	01/12/20		7	2-2	1.000	1-1	1.000	0-0	.000	1	1	2	3.5	0	0	0	0	0	5	5.3
at Kansas	01/15/20		9	1-3	.333	0-1	.000	1-2	.500	1	1	2	3.4	2	1	1	0	0	3	5.1
WEST VIRGINIA	01/18/20		14	3-4	.750	0-0	.000	0-0	.000	0	4	4	3.4	2	0	0	0	1	6	5.2
at TCU	01/22/20		5	0-1	.000	0-0	.000	2-2	1.000	0	0	0	3.2	1	0	1	0	0	2	4.9
TEXAS TECH	01/25/20		2	0-0	.000	0-0	.000	0-0	.000	0	0	0	2.9	0	0	0	0	0	0	4.6
IOWA ST.	01/28/20		2	0-1	.000	0-0	.000	0-0	.000	0	0	0	2.7	1	0	0	0	0	0	4.3
at Texas	01/31/20		1	0-0	.000	0-0	.000	0-0	.000	0	1	1	2.6	0	0	0	0	0	0	4.0
KANSAS	02/05/20		9	0-1	.000	0-0	.000	0-0	.000	0	0	0	2.5	2	0	1	0	0	0	3.8
at Kansas St.	02/08/20		6	1-1	1.000	0-0	.000	0-0	.000	1	2	3	2.5	0	1	0	0	0	2	3.7
TCU	02/12/20		2	0-0	.000	0-0	.000	0-0	.000	0	0	0	2.4	0	0	0	0	0	0	3.5
at Oklahoma St.	02/15/20		8	1-1	1.000	0-0	.000	0-0	.000	1	2	3	2.4	1	0	0	0	0	2	3.4
at Texas Tech	02/18/20		1	0-0	.000	0-0	.000	0-0	.000	0	0	0	2.3	0	1	0	0	0	0	3.2
Totals		0	208	27-47	.574	3-11	.273	11-17	.647	13	35	48	2.3	18	18	11	5	4	68	3.2

Games played: 21 Minutes/game: 9.9 Points/game: 3.2 FG Pct: 57.4 3FG Pct: 27.3 FT Pct: 64.7

Rebounds/game: 2.3 Assists/game: 0.9 Turnovers/game: 0.5 Assist/turnover ratio: 1.6 Steals/game: 0.2 Blocks/game: 0.2

BICKLE'S CAREER STATISTICS

			Total		3-Point		F-Throw	s		Rebo	unds								Scori	ng
Season	gp-gs	min/avg	fg-fga	pct	fg-fga	pct	ft-fta	pct	off	def	tot	avg	pf	fo	ast	to	blk	stl	pts	avg
2018-19	28-0	162/5.8	19-42	.452	6-14	.429	12-18	.667	16	16	32	1.1	14	0	8	15	3	11	56	2.0
2019-20	21-0	208/9.9	27-47	.574	3-11	.273	11-17	.647	13	35	48	2.3	18	0	18	11	5	4	68	3.2
TOTAL	49-0	370/7.6	46-89	.517	9-25	.360	23-35	.657	29	51	80	1.6	32	0	26	26	8	15	124	2.5











#25 • 6-3 • C • SO • 1L • HOUSTON, TEXAS • TRAVIS HS

NOTABLES

- 2019-20 LISA LESLIE AWARD PRESEASON WATCH LIST
- 2019 BIG 12 ALL-FRESHMAN TEAM (WACO-TRIBUNE HERALD)
- COMMISSIONER'S HONOR ROLL (SPRING 2019)

QUEEN EGBO

MAJOR

Health, Kinesiology & Leisure Studies

CAREER HIGHS

Points 21 vs. Houston Baptist [11/14/19]

Rebounds 15, vs. Oklahoma State [1/12/20]

Assists

1 multiple times

Blocks 4 three times

Steals

3 vs. Houston Baptist [11/14/19] Field Goals

9 vs. Houston Baptist [11/14/19];

9 at Texas Tech [1/6/19] Field Goal Attempts

18 at Texas Tech [1/6/19]

3-Point Field Goals

3-Point Field Goal Attempts

2 vs. Arkansas St. [12/18/19] Free Throws

7 vs. UTRGV[12/31/18]
Free Throw Attempts

12 vs. UTRGV[12/31/18] Minutes Played

28 vs. South Florida [11/19/19]

MISCELLANEOUS

Double-Figure Scoring	27
Double-Figure Rebounding	12
Double-Doubles	10
Led Team in Blocks	8
Led Team in Rebounds	10
Led Team in Scoring	5
Led Team in Steals	5
20-Point Games	2

2019-2020 GAM	E-BY-G <i>F</i>	IM	E ST	ATISTI	CS															
				Tota	. 1	3-Poin	ters	Free th	rows		Rebou	nds	- 1							
Opponent	Date	gs	min	fg-fga	pct	3fg-fga	pct	ft-fta	pct	off	def	tot	avg	pf	а	t/o	blk	stl	pts	avg
NEW HAMPSHIRE	11/05/19		14	6-9	.667	0-0	.000	2-4	.500	2	5	7	7.0	4	1	1	4	1	14	14.0
GRAMBLING	11/08/19		17	5-11	.455	0-0	.000	4-4	1.000	2	2	4	5.5	2	1	2	0	2	14	14.0
HOUSTON BAPTIST	11/14/19	*	23	9-13	.692	0-0	.000	3-3	1.000	3	3	6	5.7	2	1	3	1	3	21	16.3
SOUTH FLA.	11/19/19		28	7-15	.467	0-0	.000	2-8	.250	6	4	10	6.8	5	1	6	1	1	16	16.3
LAMAR UNIVERSITY	11/21/19	*	19	6-8	.750	0-0	.000	0-3	.000	4	6	10	7.4	1	1	3	2	2	12	15.4
vs Washington State	11/28/19	*	26	8-11	.727	0-0	.000	0-0	.000	3	3	6	7.2	1	1	2	1	2	16	15.5
vs Indiana	11/29/19	*	27	6-6	1.000	0-0	.000	2-3	.667	3	11	14	8.1	4	0	1	2	1	14	15.3
vs South Carolina	11/30/19	*	14	2-4	.500	0-0	.000	2-2	1.000	1	2	3	7.5	4	0	0	0	0	6	14.1
GEORGIA	12/04/19	*	25	8-13	.615	0-0	.000	4-6	.667	5	6	11	7.9	1	0	4	0	1	20	14.8
ARKANSAS ST.	12/18/19		27	6-10	.600	0-2	.000	1-1	1.000	2	8	10	8.1	3	0	1	4	0	13	14.6
MOREHEAD ST.	12/30/19		18	6-13	.462	0-0	.000	0-3	.000	5	6	11	8.4	2	1	3	0	2	12	14.4
at Oklahoma	01/04/20		13	3-5	.600	0-0	.000	0-0	.000	1	1	2	7.8	0	0	1	1	2	6	13.7
at UConn	01/09/20		8	0-0	.000	0-0	.000	0-0	.000	0	0	0	7.2	1	0	0	0	0	0	12.6
OKLAHOMA ST.	01/12/20		20	2-7	.286	0-0	.000	0-0	.000	3	12	15	7.8	4	0	1	2	0	4	12.0
at Kansas	01/15/20		12	3-6	.500	0-0	.000	3-6	.500	1	4	5	7.6	3	1	4	1	2	9	11.8
WEST VIRGINIA	01/18/20		13	3-4	.750	0-0	.000	4-7	.571	2	4	6	7.5	3	0	0	0	0	10	11.7
at TCU	01/22/20	*	23	7-10	.700	0-0	.000	0-2	.000	4	3	7	7.5	5	1	1	2	0	14	11.8
TEXAS TECH	01/25/20	*	29	7-10	.700	0-0	.000	2-4	.500	5	3	8	7.5	1	2	0	0	3	16	12.1
IOWA ST.	01/28/20		23	6-11	.545	0-0	.000	0-0	.000	3	5	8	7.5	3	0	3	2	0	12	12.1
at Texas	01/31/20		29	7-14	.500	0-0	.000	3-7	.429	2	5	7	7.5	3	0	2	1	1	17	12.3
KANSAS	02/05/20		17	3-6	.500	0-0	.000	4-10	.400	4	7	11	7.7	1	0	1	0	0	10	12.2
at Kansas St.	02/08/20		13	2-4	.500	0-0	.000	1-2	.500	3	4	7	7.6	3	0	0	1	0	5	11.9
TCU	02/12/20		21	7-8	.875	0-0	.000	1-1	1.000	0	5	5	7.5	0	0	1	2	2	15	12.0
at Oklahoma St.	02/15/20		19	4-7	.571	0-0	.000	2-2	1.000	1	4	5	7.4	2	0	2	2	0	10	11.9
at Texas Tech	02/18/20		19	6-9	.667	0-0	.000	0-0	.000	1	3	4	7.3	3	0	0	0	0	12	11.9
Totals		8	497	129-214	.603	0-2	.000	40-78	.513	66	116	182	7.3	61	11	42	29	25	298	11.9

Games played: 25 Minutes/game: 19.9 Points/game: 11.9 FG Pct: 60.3 3FG Pct: 0.0 FT Pct: 51.3

Rebounds/game: 7.3 Assists/game: 0.4 Turnovers/game: 1.7 Assist/turnover ratio: 0.3 Steals/game: 1.0 Blocks/game: 1.2

EGBO'S CAREER STATISTICS

			Total		3-Point		F-Throw	s		Rebo	ounds								Scori	ng
Season	gp-gs	min/avg	fg-fga	pct	fg-fga	pct	ft-fta	pct	off	def	tot	avg	pf	fo	ast	to	blk	stl	pts	avg
2018-19	35-0	354/10.1	72-159	.453	0-0	.000	44-87	.506	65	82	147	4.2	52	1	11	35	32	21	188	5.4
2019-20	25-8	497/19.9	129-214	.603	0-2	.000	40-78	.513	66	116	182	7.3	61	2	11	42	29	25	298	11.9
TOTAL	60-8	851/14.2	201-373	.539	0-2	.000	84-165	.509	131	198	329	5.5	113	3	22	77	61	46	486	8.1









LADY BEARS GAME NOTES 2019-20







#1 • 6-2 • F • SO • 1L • CONVERSE, TEXAS • EAST CENTRAL HS

NOTABLES

- BIG 12 CO-PLAYER OF THE WEEK (NOV. 11, 2019)
- 2019-20 PRESEASON ALL-BIG 12 TEAM
- 2019 BIG 12 SIXTH WOMAN OF THE YEAR (WACO-TRIBUNE HERALD)
- BIG 12 CO-FRESHMAN OF THE WEEK (NOV. 12, 2018)

NALYSSA SMITH

MAJOR

Communication Studies

CAREER HIGHS

Points

30 vs. Oklahoma State [1/12/20] Rebounds

15 vs. Oklahoma State [1/12/20] Assists

3 vs. Texas Tech [2/2/19] Blocks

2 threee times Steals

3, vs. Lamar [11/21/19]
Field Goals

12 at Oklahoma State [1/12/20]

Field Goal Attempts

22 vs. South Carolina [1130/19]

3-Point Field Goals

1 vs. Saint Francis [11/8/18]
3-Point Field Goal Attempts

2 twice Free Throws

9, vs. Grambling State [11/8/19]

Free Throw Attempts

10, vs. Grambling State [11/8/19] Minutes Played

35 vs. South Carolina [11/30/19]

MISCELLANEOUS

Double-Figure Scoring	36
Double-Figure Rebounds	14
Led Team in Scoring	10
Led Team in Rebounds	12
Double-Doubles	12
20+ Point Games	7
30+ Point Games	1

2019-2020 GAM	E-BY-GA	١M	E ST	ATISTI	CS															
				Tota	u	3-Point	ers	Free th	rows		Rebou	nds	- 1							
Opponent	Date	gs	min	fg-fga	pct	3fg-fga	pct	ft-fta	pct	off	def	tot	avg	pf	а	t/o	blk	stl	pts	avg
NEW HAMPSHIRE	11/05/19	*	21	6-9	.667	0-0	.000	9-10	.900	2	12	14	14.0	0	1	0	0	1	21	21.0
GRAMBLING	11/08/19	*	20	9-11	.818	0-0	.000	3-4	.750	5	8	13	13.5	3	1	2	1	1	21	21.0
HOUSTON BAPTIST	11/14/19	*	23	6-10	.600	0-1	.000	4-5	.800	2	5	7	11.3	0	3	1	1	2	16	19.3
SOUTH FLA.	11/19/19	*	31	3-7	.429	0-0	.000	6-7	.857	1	4	5	9.8	4	0	3	0	0	12	17.5
LAMAR UNIVERSITY	11/21/19	*	20	8-8	1.000	0-0	.000	2-4	.500	2	3	5	8.8	0	0	5	0	3	18	17.6
vs Washington State	11/28/19	*	29	8-17	.471	0-1	.000	2-2	1.000	2	1	3	7.8	1	0	1	0	2	18	17.7
vs Indiana	11/29/19	*	18	2-6	.333	0-0	.000	1-2	.500	2	0	2	7.0	4	0	3	0	1	5	15.9
vs South Carolina	11/30/19	*	35	9-22	.409	0-0	.000	0-0	.000	7	3	10	7.4	4	0	0	0	0	18	16.1
GEORGIA	12/04/19	*	27	5-6	.833	0-0	.000	5-7	.714	2	5	7	7.3	3	1	1	2	0	15	16.0
ARKANSAS ST.	12/18/19	*	23	6-6	1.000	0-0	.000	3-5	.600	3	4	7	7.3	3	1	2	0	1	15	15.9
MOREHEAD ST.	12/30/19	*	23	9-16	.563	0-0	.000	7-7	1.000	4	6	10	7.5	1	2	2	0	1	25	16.7
at Oklahoma	01/04/20	*	23	0-1	.000	0-0	.000	3-4	.750	3	1	4	7.3	4	0	3	0	1	3	15.6
at UConn	01/09/20	*	34	9-13	.692	0-1	.000	2-3	.667	3	9	12	7.6	2	1	1	0	1	20	15.9
OKLAHOMA ST.	01/12/20	*	30	12-20	.600	0-0	.000	6-9	.667	8	7	15	8.1	2	0	1	2	0	30	16.9
at Kansas	01/15/20	*	24	4-7	.571	0-0	.000	5-8	.625	3	2	5	7.9	3	2	1	0	1	13	16.7
WEST VIRGINIA	01/18/20	*	22	3-7	.429	0-0	.000	4-6	.667	4	6	10	8.1	3	0	1	2	0	10	16.3
IOWA ST.	01/28/20		11	1-4	.250	0-0	.000	0-0	.000	1	3	4	7.8	1	0	0	1	0	2	15.4
at Texas	01/31/20	*	11	1-5	.200	0-0	.000	0-0	.000	0	2	2	7.5	0	0	2	1	0	2	14.7
KANSAS	02/05/20	*	19	10-11	.909	0-0	.000	3-3	1.000	4	6	10	7.6	1	0	0	0	2	23	15.1
at Kansas St.	02/08/20	*	18	3-5	.600	0-0	.000	4-4	1.000	1	3	4	7.5	5	1	0	0	0	10	14.9
TCU	02/12/20	*	27	5-7	.714	0-0	.000	2-2	1.000	4	9	13	7.7	1	0	2	0	1	12	14.7
at Oklahoma St.	02/15/20	*	31	1-7	.143	0-0	.000	4-4	1.000	2	9	11	7.9	2	0	1	0	2	6	14.3
at Texas Tech	02/18/20	*	21	6-10	.600	0-0	.000	1-3	.333	1	8	9	7.9	3	0	2	0	1	13	14.3
Totals		22	541	126-215	.586	0-3	.000	76-99	.768	66	116	182	7.9	50	13	34	10	21	328	14.3

Games played: 23 Minutes/game: 23.5 Points/game: 14.3 FG Pct: 58.6 3FG Pct: 0.0 FT Pct: 76.8

Rebounds/game: 7.9 Assists/game: 0.6 Turnovers/game: 1.5 Assist/turnover ratio: 0.4 Steals/game: 0.9 Blocks/game: 0.4

SMITH'S CAREER STATISTICS

			Total		3-Point		F-Throw	s		Rebo	ounds								Scori	ng
Season	gp-gs	min/avg	fg-fga	pct	fg-fga	pct	ft-fta	pct	off	def	tot	avg	pf	fo	ast	to	blk	stl	pts	avg
2018-19	38-1	581/15.3	134-247	.543	1-9	.111	49-72	.681	73	120	193	5.1	69	1	15	34	15	15	318	8.4
2019-20	23-22	541/23.5	126-215	.586	0-3	.000	76-99	.768	66	116	182	7.9	50	1	13	34	10	21	328	14.3
TOTAL	61-23	1122/18.4	260-462	.563	1-12	.083	125-171	.731	139	236	375	6.1	119	2	28	68	25	36	646	10.6







LADY BEARS GAME NOTES 2019-20







#11 • 5-11 • G • FR • HS • PROSPER, TEXAS • EAST CENTRAL HS



JORDYN OLIVER

ΑЛ	А	п	0	n
w	Δ	-11	ш	R
ш	л	v	v	ш

Pre-Business

CAREER HIGHS

Points 9, at Kansas [1/15/20] Rebounds

9, vs. Grambling State [11/8/19]
Assists

6, vs. Grambling State [11/8/19] 6 vs. New Hampshire [11/5/19]

2 vs. Arkansas State [12/18/19] 2 vs. Washington State [11/28/19] Steals

2 vs. Arkansas State [12/18/19] Field Goals

3, at Kansas [1/15/20] Field Goal Attempts

8 vs. Houston Baptist [11/14/19]

3-Point Field Goals 1, twice

3-Point Field Goal Attempts

2 twice Free Throws

4, vs. Grambling State [11/8/19]
Free Throw Attempts 6, vs. Grambling State [11/8/19]
Minutes Played

20, vs. Lamar [11/21/19]

MISCELLANEOUS

2018-2019 GAM	IE-BY-G <i>l</i>	١M	E ST	ATIST	ICS															
				Tota	al	3-Poin	ters	Free th	rows		Rebou	nds								
Opponent	Date	gs	min	fg-fga	pct	3fg-fga	pct	ft-fta	pct	off	def	tot	avg	pf	а	t/o	blk	stl	pts	avg
NEW HAMPSHIRE	11/05/19		19	1-3	.333	0-0	.000	0-2	.000	0	5	5	5.0	0	6	4	0	0	2	2.0
GRAMBLING	11/08/19		18	0-2	.000	0-0	.000	4-6	.667	1	8	9	7.0	0	6	2	1	1	4	3.0
HOUSTON BAPTIST	11/14/19		15	2-8	.250	0-0	.000	0-0	.000	0	0	0	4.7	1	5	1	1	0	4	3.3
LAMAR UNIVERSITY	11/21/19		20	1-3	.333	0-1	.000	1-2	.500	0	2	2	4.0	1	4	3	0	0	3	3.3
vs Washington State	11/28/19		13	1-2	.500	0-0	.000	0-0	.000	0	1	1	3.4	0	3	2	2	0	2	3.0
vs Indiana	11/29/19		dnp	-	-	-	-	-	-	-	-	-	-	-	-	-	-	-	-	-
vs South Carolina	11/30/19		2	1-1	1.000	0-0	.000	0-2	.000	1	0	1	3.0	0	1	0	0	0	2	2.8
GEORGIA	12/04/19		13	2-6	.333	0-2	.000	1-1	1.000	0	5	5	3.3	1	2	2	0	1	5	3.1
ARKANSAS ST.	12/18/19		17	1-3	.333	0-1	.000	0-0	.000	0	2	2	3.1	2	5	1	2	2	2	3.0
MOREHEAD ST.	12/30/19		18	0-3	.000	0-0	.000	0-0	.000	0	0	0	2.8	1	4	0	0	1	0	2.7
at Oklahoma	01/04/20		2	0-0	.000	0-0	.000	0-0	.000	1	0	1	2.6	1	0	1	0	0	0	2.4
OKLAHOMA ST.	01/12/20		9	2-2	1.000	1-1	1.000	1-2	.500	0	1	1	2.5	1	5	1	1	0	6	2.7
at Kansas	01/15/20		17	3-6	.500	1-2	.500	2-5	.400	1	5	6	2.8	3	4	1	0	0	9	3.3
WEST VIRGINIA	01/18/20		9	2-4	.500	0-0	.000	0-1	.000	0	2	2	2.7	0	3	1	1	0	4	3.3
TEXAS TECH	01/25/20		4	0-0	.000	0-0	.000	0-0	.000	0	0	0	2.5	2	0	0	0	0	0	3.1
IOWA ST.	01/28/20		2	0-2	.000	0-0	.000	0-0	.000	0	0	0	2.3	1	0	0	0	0	0	2.9
at Texas	01/31/20		1	0-1	.000	0-0	.000	0-0	.000	0	0	0	2.2	0	0	0	0	0	0	2.7
KANSAS	02/05/20		18	4-7	.571	0-1	.000	1-5	.200	0	1	1	2.1	2	2	3	1	2	9	3.1
TCU	02/12/20		2	0-0	.000	0-0	.000	0-0	.000	0	0	0	2.0	1	0	1	0	0	0	2.9
at Oklahoma St.	02/15/20		3	1-2	.500	0-0	.000	0-0	.000	1	1	2	2.0	0	1	0	0	0	2	2.8
Totals		0	202	21-55	382	2-8	250	10-26	385	5	33	38	20	17	51	23	9	7	54	2.8

Games played: 19 Minutes/game: 10.6 Points/game: 2.8 FG Pct: 38.2 3FG Pct: 25.0 FT Pct: 38.5

Rebounds/game: 2.0 Assists/game: 2.7 Turnovers/game: 1.2 Assist/turnover ratio: 2.2 Steals/game: 0.4 Blocks/game: 0.5

OLIVER'S CAREER STATISTICS

			Total		3-Point		F-Throw	rs		Rebo	unds								Scori	ng
Season	gp-gs	min/avg	fg-fga	pct	fg-fga	pct	ft-fta	pct	off	def	tot	avg	pf	fo	ast	to	blk	stl	pts	avg
2019-20	19-0	202/10.6	21-55	.382	2-8	.250	10-26	.385	5	33	38	2.0	17	0	51	23	9	7	54	2.8
TOTAL	19-0	202/10.6	21-55	.382	2-8	.250	10-26	.385	5	33	38	2.0	17	0	51	23	9	7	54	2.8









LADY BEARS GAME NOTES 2019-20



2019-20 OVERALL STATISTICS

RECORD:	OVERALL	HOME	AWAY	NEUTRAL
ALL GAMES	24-1	14-0	8-0	2-1
CONFERENCE	13-0	6-0	7-0	0-0
NON-CONFERENCE	11-1	8-0	1-0	2-1

					Total		3-Poir	nt	F-Thro	w		Rebou	ınds									
##	Player	gp-gs	min	avg	fg-fga	fg%	3fg-fga	3fg%	ft-fta	ft%	off	def	tot	avg	pf	dq	а	to	blk	stl	pts	avg
04	Cooper, Te'a	25-24	732	29.3	125-289	.433	44-108	.407	52-70	.743	14	48	62	2.5	49	0	115	58	3	43	346	13.8
01	Smith, NaLyssa	23-22	541	23.5	126-215	.586	0-3	.000	76-99	.768	66	116	182	7.9	50	1	13	34	10	21	328	14.3
25	Egbo, Queen	25-8	497	19.9	129-214	.603	0-2	.000	40-78	.513	66	116	182	7.3	61	2	11	42	29	25	298	11.9
20	Landrum, Juicy	25-25	750	30.0	105-214	.491	49-110	.445	22-29	.759	10	113	123	4.9	46	1	91	37	7	24	281	11.2
02	Richards, DiDi	25-25	734	29.4	78-157	.497	0-0	.000	51-65	.785	41	81	122	4.9	51	0	138	48	22	50	207	8.3
15	Cox, Lauren	17-17	499	29.4	84-188	.447	2-5	.400	28-44	.636	37	95	132	7.8	35	0	61	26	45	18	198	11.6
12	Ursin, Moon	25-3	403	16.1	52-110	.473	11-30	.367	18-27	.667	20	60	80	3.2	22	0	38	20	9	19	133	5.3
22	DeGrate, Erin	22-1	226	10.3	47-95	.495	0-0	.000	19-28	.679	22	28	50	2.3	17	0	2	16	6	5	113	5.1
51	Bickle, Caitlin	21-0	208	9.9	27-47	.574	3-11	.273	11-17	.647	13	35	48	2.3	18	0	18	11	5	4	68	3.2
03	Oliver, Trinity	18-0	208	11.6	24-43	.558	1-1	1.000	8-11	.727	16	21	37	2.1	11	0	18	11	4	14	57	3.2
11	Oliver, Jordyn	19-0	202	10.6	21-55	.382	2-8	.250	10-26	.385	5	33	38	2.0	17	0	51	23	9	7	54	2.8
	Team										23	35	58					1				
	Total	25	5000		818-1627	.503	112-278	.403	335-494	.678	333	781	1114	44.6	377	4	556	327	149	230	2083	83.3
	Opponents	25	5000		444-1455	.305	130-533	.244	255-400	.638	245	526	771	30.8	477	-	208	454	72	156	1273	50.9

TEAM STATISTICS	BU	OPP
SCORING	2083	1273
Points per game	83.3	50.9
Scoring margin	+32.4	-
FIELD GOALS-ATT	818-1627	444-1455
Field goal pct	.503	.305
3 POINT FG-ATT	112-278	130-533
3-point FG pct	.403	.244
3-pt FG made per game	4.5	5.2
FREE THROWS-ATT	335-494	255-400
Free throw pct	.678	.638
F-Throws made per game	13.4	10.2
REBOUNDS	1114	771
Rebounds per game	44.6	30.8
Rebounding margin	+13.7	-
ASSISTS	556	208
Assists per game	22.2	8.3
TURNOVERS	327	454
Turnovers per game	13.1	18.2
Turnover margin	+5.1	-
Assist/turnover ratio	1.7	0.5
STEALS	230	156
Steals per game	9.2	6.2
BLOCKS	149	72
Blocks per game	6.0	2.9
ATTENDANCE	109971	41176
Home games-Avg/Game	14-7855	8-4844
Neutral site-Avg/Game	-	3-808

Score by Periods	1st	2nd	3rd	4th	Totals
Baylor	527	528	511	517	2083
Opponents	294	288	354	337	1273

	Date	Opponent		Score	Att.
	11/05/19	NEW HAMPSHIRE	W	97-29	7606
	11/08/19	GRAMBLING	W	120-46	7758
	11/14/19	HOUSTON BAPTIST	W	112-42	7539
	11/19/19	SOUTH FLA.	W	58-46	7485
	11/21/19	LAMAR UNIVERSITY	W	90-28	7352
	11/28/19	vs Washington State	W	89-66	0
	11/29/19	vs Indiana	W	77-62	0
	11/30/19	vs South Carolina	L	59-74	2424
	12/04/19	GEORGIA	W	72-38	8172
	12/18/19	ARKANSAS ST.	W	111-43	10284
	12/30/19	MOREHEAD ST.	W	94-47	8221
*	01/04/20	at Oklahoma	W	77-56	3186
	01/09/20	at UConn	W	74-58	12415
*	01/12/20	OKLAHOMA ST.	W	94-48	6289
*	01/15/20	at Kansas	W	90-47	1500
*	01/18/20	WEST VIRGINIA	W	91-51	7004
*	01/22/20	at TCU	W	66-57	3829
*	01/25/20	TEXAS TECH	W	87-79	7098
*	01/28/20	IOWA ST.	W	83-62	8627
*	01/31/20	at Texas	W	64-44	6456
*	02/05/20	KANSAS	W	97-44	8265
*	02/08/20	at Kansas St.	W	54-40	3505
*	02/12/20	TCU	W	81-62	8271
*	02/15/20	at Oklahoma St.	W	69-42	2818
*	02/18/20	at Texas Tech	W	77-62	5043

^{* -} Conference game





Page 20 | Baylor Lady Bears Basketball | 10-Time Big 12 Regular Season & 10-Time Big 12 Tournament Champions | '05, '12, '19 National Champions | 4 Final Fours | 18 NCAA Tournament Appearances • @BaylorWBB • BaylorBears.com





2019-20 BIG 12 STATISTICS

RECORD:	OVERALL	HOME	AWAY	NEUTRAL
ALL GAMES	13-0	6-0	7-0	0-0
CONFERENCE	13-0	6-0	7-0	0-0
NON-CONFERENCE	0-0	0-0	0-0	0-0

					Total		3-Poi	nt	F-Thro	w		Rebou	ınds									
##	Player	gp-gs	min	avg	fg-fga	fg%	3fg-fga	3fg%	ft-fta	ft%	off	def	tot	avg	pf	dq	а	to	blk	stl	pts	avg
04	Cooper, Te'a	13-12	399	30.7	70-162	.432	30-63	.476	13-21	.619	9	31	40	3.1	25	0	51	33	3	21	183	14.1
20	Landrum, Juicy	13-13	403	31.0	59-114	.518	24-58	.414	12-16	.750	2	51	53	4.1	27	1	47	23	1	10	154	11.8
15	Cox, Lauren	13-13	394	30.3	64-141	.454	0-1	.000	20-34	.588	25	75	100	7.7	28	0	46	21	32	14	148	11.4
25	Egbo, Queen	13-2	251	19.3	60-101	.594	0-0	.000	20-41	.488	30	60	90	6.9	31	1	4	16	14	10	140	10.8
01	Smith, NaLyssa	11-10	237	21.5	46-84	.548	0-0	.000	32-43	.744	31	56	87	7.9	25	1	3	13	6	8	124	11.3
02	Richards, DiDi	13-13	412	31.7	43-90	.478	0-0	.000	27-31	.871	27	53	80	6.2	25	0	81	30	10	19	113	8.7
12	Ursin, Moon	13-2	220	16.9	28-62	.452	6-18	.333	13-18	.722	11	34	45	3.5	13	0	24	13	4	11	75	5.8
11	Oliver, Jordyn	10-0	67	6.7	12-24	.500	2-4	.500	4-13	.308	3	10	13	1.3	11	0	15	8	3	2	30	3.0
03	Oliver, Trinity	10-0	82	8.2	10-16	.625	0-0	.000	3-3	1.000	9	8	17	1.7	3	0	3	5	0	3	23	2.3
22	DeGrate, Erin	11-0	69	6.3	8-25	.320	0-0	.000	4-6	.667	4	10	14	1.3	7	0	0	4	0	0	20	1.8
51	Bickle, Caitlin	12-0	66	5.5	8-14	.571	1-2	.500	3-4	.750	4	11	15	1.3	9	0	3	3	0	1	20	1.7
	Team										15	27	42					1				
	Total	13	2600		408-833	.490	63-146	.432	151-230	.657	170	426	596	45.8	204	3	277	170	73	99	1030	79.2
	Opponents	13	2600		239-762	.314	71-284	.250	145-224	.647	123	290	413	31.8	223	-	121	202	42	80	694	53.4

TEAM STATISTICS	BU	OPP
SCORING	1030	694
Points per game	79.2	53.4
Scoring margin	+25.8	-
FIELD GOALS-ATT	408-833	239-762
Field goal pct	.490	.314
3 POINT FG-ATT	63-146	71-284
3-point FG pct	.432	.250
3-pt FG made per game	4.8	5.5
FREE THROWS-ATT	151-230	145-224
Free throw pct	.657	.647
F-Throws made per game	11.6	11.2
REBOUNDS	596	413
Rebounds per game	45.8	31.8
Rebounding margin	+14.1	-
ASSISTS	277	121
Assists per game	21.3	9.3
TURNOVERS	170	202
Turnovers per game	13.1	15.5
Turnover margin	+2.5	-
Assist/turnover ratio	1.6	0.6
STEALS	99	80
Steals per game	7.6	6.2
BLOCKS	73	42
Blocks per game	5.6	3.2
ATTENDANCE	45554	26337
Home games-Avg/Game	6-7592	7-3762
Neutral site-Avg/Game	-	0-0

Score by Periods	1st	2nd	3rd	4th	Totals
Baylor	264	258	267	241	1030
Opponents	161	159	173	201	694

_	Date	Opponent		Score	Att.
*	01/04/20	at Oklahoma	W	77-56	3186
*	01/12/20	OKLAHOMA ST.	W	94-48	6289
*	01/15/20	at Kansas	W	90-47	1500
*	01/18/20	WEST VIRGINIA	W	91-51	7004
*	01/22/20	at TCU	W	66-57	3829
*	01/25/20	TEXAS TECH	W	87-79	7098
*	01/28/20	IOWA ST.	W	83-62	8627
*	01/31/20	at Texas	W	64-44	6456
*	02/05/20	KANSAS	W	97-44	8265
*	02/08/20	at Kansas St.	W	54-40	3505
*	02/12/20	TCU	W	81-62	8271
*	02/15/20	at Oklahoma St.	W	69-42	2818
*	02/18/20	at Texas Tech	W	77-62	5043

^{* -} Conference game





Baylor Lady Bears Basketball | 10-Time Big 12 Regular Season & 10-Time Big 12 Tournament Champions | '05, '12, '19 National Champions | 4 Final Fours | 18 NCAA Tournament Appearances • @BaylorWBB • BaylorBears.com | Page 21



LADY BEARS GAME NOTES 2019-20





LAST FIVE GAMES

RECORD:	OVERALL	HOME	AWAY	NEUTRAL
ALL GAMES	5-0	2-0	3-0	0-0
CONFERENCE	5-0	2-0	3-0	0-0
NON-CONFERENCE	0-0	0-0	0-0	0-0

					Total		3-Poi	nt	F-Thre	ow		Rebou	ınds									
##	Player	gp-gs	min	avg	fg-fga	fg%	3fg-fga	3fg%	ft-fta	ft%	off	def	tot	avg	pf	dq	а	to	blk	stl	pts	avg
01	Smith, NaLyssa	5-5	116	23.2	25-40	.625	0-0	.000	14-16	.875	12	35	47	9.4	12	1	1	5	0	6	64	12.8
20	Landrum, Juicy	5-5	151	30.2	22-43	.512	6-16	.375	5-6	.833	1	19	20	4.0	9	0	20	4	0	7	55	11.0
04	Cooper, Te'a	5-4	144	28.8	19-53	.358	6-19	.316	8-13	.615	5	12	17	3.4	8	0	13	12	2	12	52	10.4
25	Egbo, Queen	5-0	89	17.8	22-34	.647	0-0	.000	8-15	.533	9	23	32	6.4	9	0	0	4	5	2	52	10.4
02	Richards, DiDi	5-5	162	32.4	17-43	.395	0-0	.000	16-18	.889	5	19	24	4.8	6	0	30	16	2	10	50	10.0
15	Cox, Lauren	5-5	152	30.4	21-48	.438	0-0	.000	5-6	.833	7	25	32	6.4	14	0	22	5	17	6	47	9.4
12	Ursin, Moon	5-1	76	15.2	12-23	.522	2-6	.333	4-6	.667	1	10	11	2.2	5	0	4	3	1	5	30	6.0
11	Oliver, Jordyn	3-0	23	7.7	5-9	.556	0-1	.000	1-5	.200	1	2	3	1.0	3	0	3	4	1	2	11	3.7
03	Oliver, Trinity	3-0	33	11.0	3-7	.429	0-0	.000	1-1	1.000	4	3	7	2.3	2	0	1	2	0	1	7	2.3
22	DeGrate, Erin	4-0	28	7.0	3-10	.300	0-0	.000	0-0	.000	2	3	5	1.3	2	0	0	2	0	0	6	1.5
51	Bickle, Caitlin	5-0	26	5.2	2-3	.667	0-0	.000	0-0	.000	2	4	6	1.2	3	0	2	1	0	0	4	0.8
	Team										3	7	10					1				
	Total	5	1000		151-313	.482	14-42	.333	62-86	.721	52	162	214	42.8	73	1	96	59	28	51	378	75.6
	Opponents	5	1000		85-286	.297	22-95	.232	58-85	.682	50	118	168	33.6	84	-	45	86	21	29	250	50.0

TEAM STATISTICS	BU	OPP
SCORING	378	250
Points per game	75.6	50.0
Scoring margin	+25.6	-
FIELD GOALS-ATT	151-313	85-286
Field goal pct	.482	.297
3 POINT FG-ATT	14-42	22-95
3-point FG pct	.333	.232
3-pt FG made per game	2.8	4.4
FREE THROWS-ATT	62-86	58-85
Free throw pct	.721	.682
F-Throws made per game	12.4	11.6
REBOUNDS	214	168
Rebounds per game	42.8	33.6
Rebounding margin	+9.2	-
ASSISTS	96	45
Assists per game	19.2	9.0
TURNOVERS	59	86
Turnovers per game	11.8	17.2
Turnover margin	+5.4	-
Assist/turnover ratio	1.6	0.5
STEALS	51	29
Steals per game	10.2	5.8
BLOCKS	28	21
Blocks per game	5.6	4.2
ATTENDANCE	16536	11366
Home games-Avg/Game	2-8268	3-3789
Neutral site-Avg/Game	-	0-0

Score by Periods	1st	2nd	3rd	4th	Totals
Baylor	98	94	99	87	378
Opponents	57	66	58	69	250

	Date	Opponent		Score	Att.
*	02/05/20	KANSAS	W	97-44	8265
*	02/08/20	at Kansas St.	W	54-40	3505
*	02/12/20	TCU	W	81-62	8271
*	02/15/20	at Oklahoma St.	W	69-42	2818
*	02/18/20	at Texas Tech	W	77-62	5043

^{* -} Conference game





Page 22 | Baylor Lady Bears Basketball | 10-Time Big 12 Regular Season & 10-Time Big 12 Tournament Champions | '05, '12, '19 National Champions | 4 Final Fours | 18 NCAA Tournament Appearances • @BaylorWBB • BaylorBears.com





2019-20 TEAM GAME-BY-GAME STATISTICS

	Total 3-Pointers Free throws		rows	Rebounds																
Opponent	Date	Score		fg-fga	pct	3fg-fga	pct	ft-fta	pct	off	def	tot	avg	pf	а	t/o	blk	stl	pts	avg
NEW HAMPSHIRE	11/05/19	97-29	W	39-69	.565	2-4	.500	17-25	.680	14	45	59	59.0	12	29	12	8	13	97	97.0
GRAMBLING	11/08/19	120-46	W	47-80	.588	3-9	.333	23-31	.742	21	36	57	58.0	14	30	14	10	18	120	108.5
HOUSTON BAPTIST	11/14/19	112-42	W	44-74	.595	5-7	.714	19-24	.792	14	30	44	53.3	13	29	12	9	18	112	109.7
SOUTH FLA.	11/19/19	58-46	W	16-45	.356	1-6	.167	25-39	.641	10	23	33	48.2	13	13	18	7	7	58	96.8
LAMAR UNIVERSITY	11/21/19	90-28	W	36-53	.679	3-8	.375	15-26	.577	9	36	45	47.6	13	26	21	8	11	90	95.4
vs Washington State	11/28/19	89-66	W	36-64	.563	1-4	.250	16-20	.800	10	27	37	45.8	17	22	16	3	9	89	94.3
vs Indiana	11/29/19	77-62	W	31-65	.477	4-12	.333	11-16	.688	11	27	38	44.7	17	21	12	2	5	77	91.9
vs South Carolina	11/30/19	59-74	L	24-69	.348	2-9	.222	9-18	.500	15	14	29	42.8	19	9	9	0	3	59	87.8
GEORGIA	12/04/19	72-38	W	27-61	.443	4-13	.308	14-20	.700	14	27	41	42.6	15	15	15	6	12	72	86.0
ARKANSAS ST.	12/18/19	111-43	W	42-71	.592	15-33	.455	12-16	.750	14	27	41	42.4	14	37	8	11	13	111	88.5
MOREHEAD ST.	12/30/19	94-47	W	41-83	.494	2-6	.333	10-13	.769	22	28	50	43.1	12	30	10	7	17	94	89.0
at Oklahoma	01/04/20	77-56	W	32-66	.485	6-13	.462	7-10	.700	16	22	38	42.7	20	16	17	4	9	77	88.0
at UConn	01/09/20	74-58	W	27-60	.450	7-21	.333	13-16	.813	9	35	44	42.8	14	18	10	5	5	74	86.9
OKLAHOMA ST.	01/12/20	94-48	W	37-70	.529	8-13	.615	12-19	.632	20	41	61	44.1	16	30	15	11	2	94	87.4
at Kansas	01/15/20	90-47	W	33-63	.524	8-21	.381	16-28	.571	16	31	47	44.3	17	22	15	4	12	90	87.6
WEST VIRGINIA	01/18/20	91-51	W	34-67	.507	5-8	.625	18-28	.643	19	39	58	45.1	15	24	9	7	4	91	87.8
at TCU	01/22/20	66-57	W	27-54	.500	4-12	.333	8-20	.400	11	30	41	44.9	18	20	18	7	6	66	86.5
TEXAS TECH	01/25/20	87-79	W	35-66	.530	7-13	.538	10-15	.667	12	29	41	44.7	13	29	16	2	9	87	86.6
IOWA ST.	01/28/20	83-62	W	34-73	.466	9-18	.500	6-6	1.000	13	33	46	44.7	16	24	10	7	4	83	86.4
at Texas	01/31/20	64-44	W	25-61	.410	2-6	.333	12-18	.667	11	39	50	45.0	16	16	11	3	2	64	85.2
KANSAS	02/05/20	97-44	W	40-72	.556	6-13	.462	11-21	.524	16	37	53	45.4	13	24	15	6	14	97	85.8
at Kansas St.	02/08/20	54-40	W	23-60	.383	2-4	.500	6-10	.600	10	33	43	45.3	16	14	10	4	7	54	84.4
TCU	02/12/20	81-62	W	30-57	.526	3-11	.273	18-19	.947	10	28	38	45.0	17	23	16	8	8	81	84.2
at Oklahoma St.	02/15/20	69-42	W	27-62	.435	1-6	.167	14-17	.824	9	36	45	45.0	13	13	10	6	14	69	83.6
at Texas Tech	02/18/20	77-62	W	31-62	.500	2-8	.250	13-19	.684	7	28	35	44.6	14	22	8	4	8	77	83.3
Baylor		2083		818-1627	.503	112-278	.403	335-494	.678	333	781	1114	44.6	377	556	327	149	230	2083	83.3
Opponents		1273		444-1455	.305	130-533	.244	255-400	.638	245	526	771	30.8	477	208	454	72	156	1273	50.9

Games played: 25 Points/game: 83.3 FG Pct: 50.3 3FG Pct: 40.3 FT Pct: 67.8

Rebounds/game: 44.6 Assists/game: 22.2 Turnovers/game: 13.1 Assist/turnover ratio: 1.7 Steals/game: 9.2 Blocks/game: 6.0





Baylor Lady Bears Basketball | 10-Time Big 12 Regular Season & 10-Time Big 12 Tournament Champions | '05, '12, '19 National Champions | 4 Final Fours | 18 NCAA Tournament Appearances • @BaylorWBB • BaylorBears.com | Page 23





2019-20 GAME-BY-GAME COMPARISON

Opponent	1st	2nd	Score	Mar	Total FG	FG Pct	3-Pointers	3FG Pct	Free Throws	FT Pct	Rebo	unds	Assist	T/Over	Block	Steal	Fouls
NEW HAMPSHIRE	51/3	46/26	97-29	+68	39-69/9-58	.565/.155	2-4/2-19	.500/.105	17-25/9-17	.680/.529	59/29	+30	29/3	12/24	8/1	13/4	12/23
GRAMBLING	60/18	60/28	120-46	+74	47-80/15-62	.588/.242	3-9/5-20	.333/.250	23-31/11-16	.742/.688	57/17	+40	30/6	14/23	10/4	18/7	14/22
HOUSTON BAPTIST	54/22	58/20	112-42	+70	44-74/15-58	.595/.259	5-7/2-21	.714/.095	19-24/10-15	.792/.667	44/30	+14	29/3	12/28	9/1	18/7	13/27
SOUTH FLA.	29/21	29/25	58-46	+12	16-45/17-59	.356/.288	1-6/7-24	.167/.292	25-39/5-13	.641/.385	33/35	(2)	13/13	18/19	7/4	7/11	13/28
LAMAR UNIVERSITY	35/13	55/15	90-28	+62	36-53/10-57	.679/.175	3-8/3-20	.375/.150	15-26/5-13	.577/.385	45/12	+33	26/2	21/21	8/0	11/11	13/22
Washington State	44/24	45/42	89-66	+23	36-64/22-53	.563/.415	1-4/7-18	.250/.389	16-20/15-20	.800/.750	37/26	+11	22/8	16/23	3/3	9/6	17/24
Indiana	37/29	40/33	77-62	+15	31-65/25-61	.477/.410	4-12/5-17	.333/.294	11-16/7-13	.688/.538	38/36	+2	21/11	12/15	2/2	5/0	17/18
South Carolina	35/38	24/36	59-74	(15)	24-69/28-53	.348/.528	2-9/4-13	.222/.308	9-18/14-20	.500/.700	29/43	(14)	9/12	9/19	0/7	3/6	19/20
GEORGIA	39/20	33/18	72-38	+34	27-61/14-58	.443/.241	4-13/5-24	.308/.208	14-20/5-6	.700/.833	41/30	+11	15/9	15/20	6/2	12/7	15/23
ARKANSAS ST.	58/19	53/24	111-43	+68	42-71/15-52	.592/.288	15-33/2-18	.455/.111	12-16/11-16	.750/.688	41/27	+14	37/4	8/25	11/0	13/4	14/16
MOREHEAD ST.	56/21	38/26	94-47	+47	41-83/15-53	.494/.283	2-6/9-29	.333/.310	10-13/8-11	.769/.727	50/30	+20	30/8	10/25	7/4	17/6	12/15
Oklahoma	38/23	39/33	77-56	+21	32-66/18-51	.485/.353	6-13/7-24	.462/.292	7-10/13-19	.700/.684	38/34	+4	16/12	17/25	4/1	9/7	20/20
UConn	35/34	39/24	74-58	+16	27-60/20-69	.450/.290	7-21/8-26	.333/.308	13-16/10-16	.813/.625	44/43	+1	18/8	10/10	5/2	5/7	14/16
OKLAHOMA ST.	43/24	51/24	94-48	+46	37-70/16-64	.529/.250	8-13/3-19	.615/.158	12-19/13-20	.632/.650	61/21	+40	30/9	15/8	11/5	2/11	16/16
Kansas	50/15	40/32	90-47	+43	33-63/18-51	.524/.353	8-21/2-17	.381/.118	16-28/9-13	.571/.692	47/25	+22	22/4	15/22	4/1	12/4	17/23
WEST VIRGINIA	42/17	49/34	91-51	+40	34-67/17-65	.507/.262	5-8/7-28	.625/.250	18-28/10-15	.643/.667	58/31	+27	24/10	9/9	7/4	4/5	15/20
TCU	30/26	36/31	66-57	+9	27-54/19-57	.500/.333	4-12/5-19	.333/.263	8-20/14-17	.400/.824	41/30	+11	20/13	18/16	7/1	6/6	18/22
TEXAS TECH	49/42	38/37	87-79	+8	35-66/29-67	.530/.433	7-13/12-39	.538/.308	10-15/9-13	.667/.692	41/33	+8	29/17	16/15	2/1	9/8	13/13
IOWA ST.	49/26	34/36	83-62	+21	34-73/21-56	.466/.375	9-18/8-25	.500/.320	6-6/12-23	1000/.522	46/31	+15	24/8	10/14	7/2	4/3	16/8
Texas	29/24	35/20	64-44	+20	25-61/16-65	.410/.246	2-6/5-18	.333/.278	12-18/7-19	.667/.368	50/40	+10	16/3	11/7	3/6	2/7	16/17
KANSAS	46/17	51/27	97-44	+53	40-72/14-52	.556/.269	6-13/6-23	.462/.261	11-21/10-15	.524/.667	53/24	+29	24/9	15/24	6/4	14/11	13/19
Kansas St.	31/18	23/22	54-40	+14	23-60/13-61	.383/.213	2-4/0-18	.500/.000	6-10/14-19	.600/.737	43/44	(1)	14/9	10/12	4/5	7/4	16/9
TCU	36/34	45/28	81-62	+19	30-57/20-58	.526/.345	3-11/5-13	.273/.385	18-19/17-25	.947/.680	38/29	+9	23/8	16/16	8/1	8/7	17/20
Oklahoma St.	41/18	28/24	69-42	+27	27-62/16-54	.435/.296	1-6/4-13	.167/.308	14-17/6-12	.824/.500	45/35	+10	13/6	10/19	6/6	14/4	13/16
Texas Tech	38/36	39/26	77-62	+15	31-62/22-61	.500/.361	2-8/7-28	.250/.250	13-19/11-14	.684/.786	35/36	(1)	22/13	8/15	4/5	8/3	14/20

Note: Game totals are displayed in the format TEAM/OPPONENT for each category



野



Page 24 | Baylor Lady Bears Basketball | 10-Time Big 12 Regular Season & 10-Time Big 12 Tournament Champions | '05, '12, '19 National Champions | 4 Final Fours | 18 NCAA Tournament Appearances • @BaylorWBB • BaylorBears.com







2019-20 SUPERLATIVES

Baylor - TEAM GAME HIGHS

POINTS	120		GRAMBLING (11/08/19)
FIELD GOALS MADE	47		GRAMBLING (11/08/19)
FIELD GOAL ATTEMPTS	83		MOREHEAD ST. (12/30/19)
FIELD GOAL PERCENTAGE	.679	(36-53)	LAMAR UNIVERSITY (11/21/19)
3 PT FIELD GOALS MADE	15		ARKANSAS ST. (12/18/19)
3 PT FG ATTEMPTS	33		ARKANSAS ST. (12/18/19)
3 PT FG PERCENTAGE	.714	(5-7)	HOUSTON BAPTIST (11/14/19)
FREE THROWS MADE	25		SOUTH FLA. (11/19/19)
FREE THROW ATTEMPTS	39		SOUTH FLA. (11/19/19)
FREE THROW PERCENTAGE	1.000	(6-6)	IOWA ST. (01/28/20)
REBOUNDS	61		OKLAHOMA ST. (01/12/20)
ASSISTS	37		ARKANSAS ST. (12/18/19)
STEALS	18		HOUSTON BAPTIST (11/14/19)
	18		GRAMBLING (11/08/19)
BLOCKED SHOTS	11		OKLAHOMA ST. (01/12/20)
	11		ARKANSAS ST. (12/18/19)
TURNOVERS	21		LAMAR UNIVERSITY (11/21/19)
FOULS	20		at Oklahoma (01/04/20)

Opponent - GAME HIGHS

POINTS	79		TEXAS TECH (01/25/20)
FIELD GOALS MADE	29		TEXAS TECH (01/25/20)
FIELD GOAL ATTEMPTS	69		at UConn (01/09/20)
FIELD GOAL PERCENTAGE	.528	(28-53)	vs South Carolina (11/30/19)
3 PT FIELD GOALS MADE	12		TEXAS TECH (01/25/20)
3 PT FG ATTEMPTS	39		TEXAS TECH (01/25/20)
3 PT FG PERCENTAGE	.389	(7-18)	vs Washington State (11/28/19)
FREE THROWS MADE	17		TCU (02/12/20)
FREE THROW ATTEMPTS	25		TCU (02/12/20)
FREE THROW PERCENTAGE	.833	(5-6)	GEORGIA (12/04/19)
REBOUNDS	44		at Kansas St. (02/08/20)
ASSISTS	17		TEXAS TECH (01/25/20)
STEALS	11		KANSAS (02/05/20)
	11		OKLAHOMA ST. (01/12/20)
	11		LAMAR UNIVERSITY (11/21/19)
	11		SOUTH FLA. (11/19/19)
BLOCKED SHOTS	7		vs South Carolina (11/30/19)
TURNOVERS	28		HOUSTON BAPTIST (11/14/19)
FOULS	28		SOUTH FLA. (11/19/19)





Baylor - GAME LOWS

POINTS	54		at Kansas St. (02/08/20)
FIELD GOALS MADE	16		SOUTH FLA. (11/19/19)
FIELD GOAL ATTEMPTS	45		SOUTH FLA. (11/19/19)
FIELD GOAL PERCENTAGE	.348	(24-69)	vs South Carolina (11/30/19)
3 PT FIELD GOALS MADE	1		SOUTH FLA. (11/19/19)
	1		vs Washington State (11/28/19)
	1		at Oklahoma St. (02/15/20)
3 PT FG ATTEMPTS	4		NEW HAMPSHIRE (11/05/19)
	4		vs Washington State (11/28/19)
	4		at Kansas St. (02/08/20)
3 PT FG PERCENTAGE	.167	(1-6)	SOUTH FLA. (11/19/19)
	.167	(1-6)	at Oklahoma St. (02/15/20)
FREE THROWS MADE	6		IOWA ST. (01/28/20)
	6		at Kansas St. (02/08/20)
FREE THROW ATTEMPTS	6		IOWA ST. (01/28/20)
FREE THROW PERCENTAGE	.400	(8-20)	at TCU (01/22/20)
REBOUNDS	29		vs South Carolina (11/30/19)
ASSISTS	9		vs South Carolina (11/30/19)
STEALS	2		OKLAHOMA ST. (01/12/20)
	2		at Texas (01/31/20)
BLOCKED SHOTS	0		vs South Carolina (11/30/19)
TURNOVERS	8		ARKANSAS ST. (12/18/19)
	8		at Texas Tech (02/18/20)
FOULS	12		NEW HAMPSHIRE (11/05/19)
	12		MOREHEAD ST. (12/30/19)

Opponent - GAME LOWS

DOINTO	00		LAMAD LINIIVEDCITY (44/04/40)
POINTS	28		LAMAR UNIVERSITY (11/21/19)
FIELD GOALS MADE	9		NEW HAMPSHIRE (11/05/19)
FIELD GOAL ATTEMPTS	51		at Oklahoma (01/04/20)
	51		at Kansas (01/15/20)
FIELD GOAL PERCENTAGE	.155	(9-58)	NEW HAMPSHIRE (11/05/19)
3 PT FIELD GOALS MADE	0		at Kansas St. (02/08/20)
3 PT FG ATTEMPTS	13		vs South Carolina (11/30/19)
	13		TCU (02/12/20)
	13		at Oklahoma St. (02/15/20)
3 PT FG PERCENTAGE	.000	(0-18)	at Kansas St. (02/08/20)
FREE THROWS MADE	5		SOUTH FLA. (11/19/19)
	5		LAMAR UNIVERSITY (11/21/19)
	5		GEORGIA (12/04/19)
FREE THROW ATTEMPTS	6		GEORGIA (12/04/19)
FREE THROW PERCENTAGE	.368	(7-19)	at Texas (01/31/20)
REBOUNDS	12		LAMAR UNIVERSITY (11/21/19)
ASSISTS	2		LAMAR UNIVERSITY (11/21/19)
STEALS	0		vs Indiana (11/29/19)
BLOCKED SHOTS	0		LAMAR UNIVERSITY (11/21/19)
	0		ARKANSAS ST. (12/18/19)
TURNOVERS	7		at Texas (01/31/20)
FOULS	8		IOWA ST. (01/28/20)



LADY BEARS GAME NOTES 2019-20



2019-20 BOX SCORES

Official Basketball Box Score -- Game Totals -- Final Statistics New Hampshire vs Baylor 11/05/19 6 p.m. at Waco, Texas (Ferrell Center)

New Hampshire 29 • 0-1

			Total	3-Ptr	Rebounds										
##	Player		FG-FGA	FG-FGA	FT-FTA	Off	Def	Tot	PF	TP	Α	TO	Blk	Stl	Min
04	Ivy Gogolin	f	1-2	0-0	0-1	0	4	4	5	2	0	1	0	0	11
11	Ashley Storey	f	0-13	0-3	0-0	1	2	3	5	0	0	6	0	0	29
05	Amanda Torres	g	2-9	1-3	7-10	1	0	- 1	1	12	0	2	0	0	29
24	Helena Delaruelle	g	1-10	0-2	0-2	0	3	3	1	2	0	5	0	1	33
33	Caroline Soucy	g	1-6	0-3	0-0	0	2	2	5	2	0	2	0	0	21
02	Brooke Kane		1-2	0-1	1-3	0	- 1	1	0	3	0	1	0	0	13
10	Sarah Serbascewicz		0-0	0-0	0-0	0	0	0	0	0	0	0	0	0	2
14	Maggie Ahearn		1-4	0-1	0-0	0	4	4	2	2	2	2	1	3	17
22	Lexi Greffen		1-6	1-5	0-0	1	0	1	1	3	0	1	0	0	12
23	Mary Foster		0-1	0-0	0-0	1	1	2	2	0	0	1	0	0	6
25	Mariah Gonzalez		0-0	0-0	0-0	0	- 1	1	0	0	0	0	0	0	2
44	Sam Gallo		1-3	0-0	1-1	2	2	4	0	3	0	2	0	0	13
45	Kali Grimm		0-1	0-0	0-0	0	0	0	1	0	1	0	0	0	10
55	Melissa Girondin		0-1	0-1	0-0	0	0	0	0	0	0	1	0	0	2
	Team					2	- 1	3							
	Totals		9-58	2-19	9-17	8	21	29	23	29	3	24	1	4	200
	1st - FG %: 0-14 0.0% 3FG %: 0-6 0.0% FT %: 0-2 0.0%	2nd: 1-14 0-5 1-2	7.1% 0.0% 50.0%	3rd: 5-13 1-3 5-9	38.5% 33.3% 55.6%	4th:	3-17 1-5 3-4		17.6% 20.0% 75.0%	Game:	9-5 2-1 9-1	9	15.5% 10.5% 52.9%		Deadball Rebounds

Baylor 97 • 1-0 #2/2

			TOTAL	J-FII			DOULIU	٥.							
##	Player		FG-FGA	FG-FGA	FT-FTA	Off	Def	Tot	PF	TP	Α	TO	Blk	Stl	Min
01	Smith, NaLyssa	f	6-9	0-0	9-10	2	12	14	0	21	1	0	0	1	21
15	Cox, Lauren	f	4-13	0-0	3-4	5	5	10	2	11	3	0	2	1	22
02	Richards, DiDi	g	3-4	0-0	0-0	0	5	5	1	6	9	1	0	4	21
04	Cooper, Te'a	9	2-5	0-1	0-0	1	0	1	4	4	3	1	0	0	20
20	Landrum, Juicy	g	3-4	2-3	0-0	0	3	3	0	8	3	1	0	2	21
03	Oliver, Trinity		3-5	0-0	0-0	0	1	- 1	0	6	0	1	1	2	15
11	Oliver, Jordyn		1-3	0-0	0-2	0	5	5	0	2	6	4	0	0	19
12	Ursin, Moon		1-3	0-0	1-2	0	4	4	1	3	3	1	1	1	19
22	DeGrate, Erin		8-12	0-0	2-3	3	2	5	0	18	0	1	0	1	18
25	Egbo, Queen		6-9	0-0	2-4	2	5	7	4	14	1	1	4	1	14
51	Bickle, Caitlin		2-2	0-0	0-0	0	1	- 1	0	4	0	1	0	0	10
	Team					- 1	2	3							
	Totals		39-69	2-4	17-25	14	45	59	12	97	29	12	8	13	200
	1st - FG %: 9-21 42.9%	2nd: 11-17	64.7%	3rd: 8-16	50.0%	4th:			73.3%	Gam			56.5%		Deadball
	3FG %: 1-2 50.0%	1-2	50.0%	0-0	0.0%		0-0		0.0%		2-		50.0%	F	Rebounds

Officials: Nykesha Thompson, Grag Small, Travis Jones
Technical fouls: New Hampshire-None, Baylor-None.
Attendance: 7606
Baylor ranked No. 2/2 entering into contest
Fouled Out: UNH: #33 Soucy 7:04 3rd; 11 Story 4:28, 04 Gogolin 3:26

Score by periods	1st	2nd	3rd	4th	Total]	In	Off	2nd	Fast	
New Hampshire	0	3	16	10	29	Points	Paint	T/O	Chance	Break	Bench
Baylor	23	28	22	24	97	UNH BU	12 72	33	4 19	22	47

Last FG - UNH 4th-01:58, BU 4th-00:57. Largest lead - UNH None, BU by 68 4th-00:57. UNH led for 00:00. BU led for 39:33. Game was tied for 00:27.

Score tied - 0 times. Lead changed - 0 times

Official Basketball Box Score -- Game Totals -- Final Statistics Houston Baptist vs Baylor 11/14/19 6:00 pm at

Houston Baptist 42 • 2-1,0-0 Southlan

			Total	3-Ptr		Re	bound	İs							
##	Player		FG-FGA	FG-FGA	FT-FTA	Off	Def	Tot	PF	TP	Α	TO	Blk	Stl	Min
25	Abbey Sutherland	С	0-6	0-3	0-0	1	5	6	2	0	1	0	1	2	20
33	Marilyn Nzoiwu	С	0-4	0-2	0-0	2	1	3	3	0	0	1	0	0	13
13	Megan Valdez-Crader	g	2-5	0-0	1-1	0	1	1	1	5	1	6	0	0	14
15	Julija Vujakovic	g	0-3	0-3	2-2	1	1	2	0	2	0	3	0	1	20
22	Sydney Carr	g	0-4	0-1	0-0	0	0	0	2	0	0	1	0	0	13
00	Takara Wade		0-3	0-1	0-0	0	1	1	3	0	1	1	0	0	12
03	Shannon Jones		0-2	0-1	0-0	2	0	2	1	0	0	0	0	0	12
05	Kennedy Wilson		1-4	0-2	1-4	0	1	1	1	3	0	2	0	1	14
11	Patience Idoko		2-5	0-1	3-4	3	1	4	3	7	0	4	0	0	16
14	N'Denasija Collins		2-3	1-1	0-0	1	2	3	3	5	0	5	0	1	19
21	Asta Julia Grimsdott		1-2	0-0	0-0	1	2	3	2	2	0	0	0	0	12
23	Lauren Calver		4-11	0-3	3-4	1	0	1	1	11	0	4	0	2	21
24	Taylor Kollmorgen		3-6	1-3	0-0	0	3	3	5	7	0	1	0	0	14
	Team					0	0	0							
	Totals		15-58	2-21	10-15	12	18	30	27	42	3	28	1	7	200
	1st - FG %: 6-20 30.0% 2nd 3FG %: 0-6 0.0% FT %: 1-1 100.0%	3-14 1-6 2-2	21.4% 16.7% 100.0%	3rd: 4-13 1-4 2-6	30.8% 25.0% 33.3%	4th	2-11 0-5 5-6		18.2% 0.0% 83.3%	Game	: 15-8 2-2 10-1	1	25.9% 9.5% 66.7%		Deadball Rebounds 3

Baylor 112 • 3-0,0-0 Big 12

				Total	3-Ptr		Re	bound	ls							
##	Player			FG-FGA	FG-FGA	FT-FTA	Off	Def	Tot	PF	TP	Α	TO	Blk	StI	Min
01	Smith, NaLyssa		f	6-10	0-1	4-5	2	5	7	0	16	3	1	1	2	23
25	Egbo, Queen		С	9-13	0-0	3-3	3	3	6	2	21	1	3	1	3	23
02	Richards, DiDi		g	1-1	0-0	3-4	0	1	1	2	5	2	- 1	1	1	17
04	Cooper, Te'a		g	8-11	2-2	5-7	1	0	1	2	23	10	0	0	4	27
20	Landrum, Juicy		g	3-8	2-3	0-0	1	7	8	1	8	0	2	2	2	27
03	Oliver, Trinity			1-3	0-0	2-2	1	1	2	2	4	0	0	0	3	15
11	Oliver, Jordyn			2-8	0-0	0-0	0	0	0	1	4	5	- 1	1	0	15
12	Ursin, Moon			4-5	1-1	0-0	2	5	7	0	9	3	- 1	1	1	20
22	DeGrate, Erin			6-11	0-0	2-3	2	4	6	2	14	1	2	1	1	19
51	Bickle, Caitlin			4-4	0-0	0-0	2	4	6	1	8	4	1	1	1	14
	Team						0	0	0							
	Totals			44-74	5-7	19-24	14	30	44	13	112	29	12	9	18	200
	1st - FG %: 9-18 3FG %: 1-2	50.0% 2nd 50.0%	10-19	52.6% 50.0%	3rd: 10-17	58.8% 0.0%	4th:	15-20		75.0%	Garr	ne: 44-1		59.5% 71.4%		Deadball Rebounds
	FT %: 11-12	91.7%	3-5	60.0%	0-1	0.0%		5-6		83.3%		19-2	24	79.2%		3 3

Officials: Travis Jones, Laura Morris, Jesse Dickerson Technical fouls: Houston Baptist-None. Baylor-None.

Attendance: 7539 2019-20 Women's Basketball. Round: 0. Baylor vs Houston Baptist. Played at Fer

Score by periods	1st	2nd	3rd	4th	Total]	In	Off	2nd	Fast	
Houston Baptist	13	9	11	9	42	Points	Paint	T/O	Chance	Break	Beno
Baylor	30	24	20	38	112	HBU BU	20 66	46	10	24	35 39

Last FG - HBU 4th-00:16, BU 4th-00:45. Largest lead - HBU by 2 1st-09:51, BU by 72 4th-00:45. HBU led for 01:34. BU led for 38:17. Game was tied for 00:09.

Score tied - 0 times. Lead changed - 1 time.

Official Basketball Box Score - Game Totals - Final Statistics Grambling vs Baylor 11/08/19 6:00 pm at Waco, Texas (Ferrell Center)

Grambling 46 • 0-2

	•		Total	3-Ptr		Re	bound	ls							
##	Player		FG-FGA	FG-FGA	FT-FTA	Off	Def	Tot	PF	TP	Α	TO	Blk	StI	Min
01	Jasmine Forte	С	0-0	0-0	0-0	1	1	2	4	0	0	0	0	0	12
03	Brandi Washington	g	0-8	0-2	3-4	- 1	4	5	2	3	0	2	0	1	23
11	Ariel Williams	g	0-5	0-1	1-2	0	0	0	3	1	1	5	0	1	15
12	Justice Coleman	g	4-13	1-4	0-0	0	2	2	1	9	0	3	0	1	25
15	Candice Parramore	g	2-13	2-7	3-4	0	1	1	2	9	1	7	0	2	31
02	Taelor Willard		0-0	0-0	0-0	0	0	0	2	0	0	3	0	0	8
05	Markisha Body		3-9	2-5	1-1	1	0	1	0	9	0	1	0	0	14
23	Mylashia Yancy		3-6	0-0	0-1	1	1	2	3	6	0	1	0	0	20
24	Alexis Vaughn		3-5	0-1	0-0	1	0	1	0	6	4	1	0	1	23
30	Jemiah Harrison		0-3	0-0	3-4	1	1	2	1	3	0	0	1	0	16
33	Kailyn Gideon		0-0	0-0	0-0	0	0	0	4	0	0	0	3	1	13
	Team					1	0	1							
	Totals		15-62	5-20	11-16	7	10	17	22	46	6	23	4	7	200
	1st - FG %: 3-15 20.0% 3FG %: 1-5 20.0% FT %: 2-4 50.0%	2nd: 4-17 1-6 0-0	23.5% 16.7% 0.0%	3rd: 3-13 1-4 8-10	23.1% 25.0% 80.0%	4th	5-17 2-5 1-2		29.4% 40.0% 50.0%	Game	: 15- 5-2 11-	20	24.2% 25.0% 68.8%		Deadball Rebounds 8,2

Baylor 120 • 2-0 #2/2

			Total	3-Ptr		Re	bound	ls							
##	Player		FG-FGA	FG-FGA	FT-FTA	Off	Def	Tot	PF	TP	Α	TO	Blk	Stl	Min
01	Smith, NaLyssa	f	9-11	0-0	3-4	5	8	13	3	21	1	2	1	1	20
15	Cox, Lauren	f	6-11	0-0	1-2	4	6	10	2	13	3	1	3	1	21
02	Richards, DiDi	g	7-7	0-0	1-1	1	0	1	1	15	8	2	0	5	22
04	Cooper, Te'a	g	3-6	1-4	5-6	0	3	3	1	12	5	1	0	2	23
20	Landrum, Juicy	g	6-11	1-3	1-1	0	4	4	1	14	3	0	1	2	22
03	Oliver, Trinity		1-5	0-0	0-0	2	- 1	3	3	2	2	1	2	1	16
11	Oliver, Jordyn		0-2	0-0	4-6	1	8	9	0	4	6	2	1	1	18
12	Ursin, Moon		4-6	1-2	1-2	0	3	3	0	10	1	0	2	2	19
22	DeGrate, Erin		5-8	0-0	3-5	5	0	5	1	13	0	3	0	0	13
25	Egbo, Queen		5-11	0-0	4-4	2	2	4	2	14	- 1	2	0	2	17
51	Bickle, Caitlin		1-2	0-0	0-0	1	1	2	0	2	0	0	0	1	9
	Team					0	0	0							
	Totals		47-80	3-9	23-31	21	36	57	14	120	30	14	10	18	200
		0% 2nd: 11-22	50.0%	3rd: 9-17	52.9%	4th			66.7%	Gam			58.8%		Deadball
	3FG %: 2-4 50. FT %: 6-7 85.	0% 0-3 7% 4-6	0.0% 66.7%	0-1 9-12	0.0% 75.0%		1-1 4-6		00.0% 66.7%		3-1 23-1		33.3% 74.2%		Rebounds 8.1

Score by periods	1st	2nd	3rd	4th	Total	1
Grambling	9	9	15	13	46	Points
Baylor	34	26	27	33	120	GSU RII

Last FG - GSU 4th-01:22, BU 4th-00:45. Largest lead - GSU by 2 1st-09:19, BU by 75 4th-03:45. GSU led for 00:45. BU led for 38:41. Game was tied for 00:34.

Official Basketball Box Score -- Game Totals -- Final Statistics South Fla. vs Baylor 11/19/19 6:00 pm at

South Fla. 46 • 4-1,0-0 AAC

			Total	3-Ptr		Re	bound	is							
##	Player		FG-FGA	FG-FGA	FT-FTA	Off	Def	Tot	PF	TP	Α	TO	Blk	Stl	Min
20	Bethy Mununga	f	6-12	1-1	3-7	5	7	12	4	16	1	4	1	3	39
31	Beatriz Jordao	Ċ	0-3	0-0	0-0	0	1	1	1	0	0	1	1	0	11
00	Enna Pehadzic	9	1-10	1-6	0-2	3	1	4	3	3	2	3	0	2	28
01	Maria Alvarez	g	2-9	1-8	1-2	0	2	2	3	6	1	1	0	2	28
04	Elisa Pinzan	9	5-14	4-7	0-0	0	1	1	1	14	6	3	0	2	39
14	Luize Septe		0-0	0-0	1-2	0	1	1	1	1	2	1	0	0	7
21	Shae Leverett		0-2	0-0	0-0	3	5	8	5	0	0	3	1	1	20
22	Kristyna Brabencova		1-6	0-2	0-0	1	0	1	5	2	1	1	1	0	14
23	Tamara Henshaw		2-3	0-0	0-0	2	3	5	5	4	0	2	0	1	14
	Team					0	0	0							
	Totals		17-59	7-24	5-13	14	21	35	28	46	13	19	4	11	200
	1st - FG %: 4-14 28.6% 3FG %: 2-6 33.3%	2nd: 4-17 2-9	23.5% 22.2%	3rd: 6-15 2-3	40.0% 66.7%	4th	1-6		23.1% 16.7%	Gam	7-2	24	28.8% 29.2%		Deadball Rebounds
	FT%: 0-0 0.0%	1-2	50.0%	2-5	40.0%		2-6		33.3%		5-1	13	38.5%		7.2

Baylor 58 • 4-0,0-0 Big 12

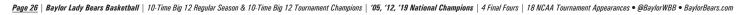
			Total	3-Ptr		Re	bound	is							
##	Player		FG-FGA	FG-FGA	FT-FTA	Off	Def	Tot	PF	TP	Α	TO	Blk	StI	Min
01	Smith, NaLyssa	f	3-7	0-0	6-7	1	4	5	4	12	0	3	0	0	31
22	DeGrate, Erin	С	0-1	0-0	0-0	1	1	2	0	0	0	0	3	0	16
02	Richards, DiDi	g	1-3	0-0	6-9	1	4	5	3	8	7	1	2	3	40
04	Cooper, Te'a	9	3-12	0-3	6-7	0	1	1	1	12	3	2	0	0	38
20	Landrum, Juicy	g	2-5	1-3	5-8	0	8	8	0	10	2	4	1	3	40
12	Ursin, Moon		0-2	0-0	0-0	1	1	2	0	0	0	2	0	0	7
25	Egbo, Queen		7-15	0-0	2-8	6	4	10	5	16	1	6	1	1	28
	Team					0	0	0							
	Totals		16-45	1-6	25-39	10	23	33	13	58	13	18	7	7	200
	1st - FG %: 5-11 45.5% 3FG %: 0-1 0.0% FT %: 5-7 71.4%	2nd: 4-14 0-1 6-7	28.6% 0.0% 85.7%	3rd: 4-10 0-2 4-11	40.0% 0.0% 36.4%	4th	3-10 1-2 10-14		30.0% 50.0% 71.4%	Gam	e: 16- 1- 25-	5	35.6% 16.7% 64.1%		Deadball Rebounds

Officials: Brian Hall, Cameron Inouye, Dee Kantner Technical fouls: South Fla.-None. Baylor-None. Attendance: 7485 2019-20 Women's Basketball. Round: 0. Baylor vs South Fla.. Played at Ferrell

Score by periods	1st	2nd	3rd	4th	Total
South Fla.	10	11	16	9	46
Baylor	15	14	12	17	58

Last FG - USF 4th-03:30, BU 4th-01:07. Largest lead - USF None, BU by 13 4th-00:24. USF led for 00:00. BU led for 38:16. Game was tied for 01:44.







LADY BEARS GAME NOTES 2019-20





Official Basketball Box Score -- Game Totals -- Final Statistics Lamar University vs Baylor 11/21/19 6:00 pm at

Lamar University 28 • 1-3,0-0 Southlan

			Total	3-Ptr		Re	bound	ls							
##	Player		FG-FGA	FG-FGA	FT-FTA	Off	Def	Tot	PF	TP	Α	TO	Blk	StI	Min
04	Briana Laidler	С	2-4	0-1	0-0	2	2	4	3	4	0	0	0	4	27
32	Umaja Collins	С	0-1	0-0	1-2	0	1	1	3	1	0	2	0	0	20
00	Kayla Mitchell	g	0-4	0-2	0-2	0	0	0	3	0	2	2	0	2	19
02	Angel Hastings	9	4-12	3-7	2-3	0	0	0	2	13	0	5	0	1	27
05	Amber Vidal	9	1-16	0-6	0-0	1	0	1	1	2	0	5	0	2	35
01	Jadyn Pimentel		2-12	0-3	2-6	2	1	3	3	6	0	4	0	1	25
13	Shedricka Pierson		0-2	0-0	0-0	0	0	0	2	0	0	0	0	0	14
20	Rikiah Cowart		1-1	0-0	0-0	1	0	1	4	2	0	2	0	0	17
24	Ashlan Miles		0-5	0-1	0-0	0	2	2	1	0	0	0	0	1	16
	Team					0	0	0				1			
	Totals		10-57	3-20	5-13	6	6	12	22	28	2	21	0	11	200
	1st - FG %: 3-15 20.0% 3FG %: 1-6 16.7% FT %: 0-0 0.0%	2nd: 3-15 0-4 0-4	20.0% 0.0% 0.0%	3rd: 2-15 0-2 2-4	13.3% 0.0% 50.0%	4th:	2-12 2-8 3-5		16.7% 25.0% 60.0%	Game:	10-1 3-2 5-1	0	17.5% 15.0% 38.5%		Deadball Rebounds

Baylor 90 • 5-0,0-0 Big 12

			Total	3-Ptr		Re	bound	is							
##	Player		FG-FGA	FG-FGA	FT-FTA	Off	Def	Tot	PF	TP	Α	TO	Blk	Stl	Min
01	Smith, NaLyssa	f	8-8	0-0	2-4	2	3	5	0	18	0	5	0	3	20
25	Egbo, Queen	c	6-8	0-0	0-3	4	6	10	1	12	1	3	2	2	19
02	Richards, DiDi	9	1-3	0-0	4-4	1	3	4	1	6	5	2	3	1	20
04	Cooper, Te'a	9	4-5	3-3	1-2	0	1	1	2	12	5	0	0	1	20
20	Landrum, Juicy	9	2-5	0-2	2-2	1	3	4	1	6	3	1	1	1	19
03	Oliver, Trinity		2-3	0-0	1-2	1	4	5	1	5	1	3	1	1	20
11	Oliver, Jordyn		1-3	0-1	1-2	0	2	2	1	3	4	3	0	0	20
12	Ursin, Moon		1-5	0-1	0-0	0	0	0	1	2	2	1	0	2	21
22	DeGrate, Erin		8-9	0-0	3-5	0	7	7	3	19	0	2	0	0	21
51	Bickle, Caitlin		3-4	0-1	1-2	0	7	7	2	7	5	1	1	0	20
	Team					0	0	0							
	Totals		36-53	3-8	15-26	9	36	45	13	90	26	21	8	11	200
	1st - FG %: 9-14 64.3% 3FG %: 1-1 100.0%	2nd: 5-10 0-2	50.0% 0.0%	3rd: 12-15 2-4	80.0% 50.0%	4th	10-14		71.4%	Gam	e: 36-1	3	67.9% 37.5%		Deadball Rebounds

Officials: Julie Krommenhoek,Bryan Enterline,Kevin Pethtel Technical fouls: Lamar University-None. Baylor-None. Atlandance: 7352 2019-20 Women's Baskelball. Round: 0. Baylor vs Lamar University. Played at Fe

Score by periods	1st	2nd	3rd	4th	Total
Lamar University	7	6	6	9	28
Baylor	24	11	30	25	90

Last FG - LAMAR 4th-01:21, BU 4th-00:37. Largest lead - LAMAR by 1 1st-07:50, BU by 64 4th-01:45. LAMAR led for 00:15. BU led for 39:11. Game was tied for 00:34.

Score tied - 1 time. Lead changed - 2 times.

2nd Chance 6 14

Official Basketball Box Score -- Game Totals -- Final Statistics Baylor vs Indiana 11/29/19 6:30 p.m.AST at St. Thomas, U.S. Virgin Islands

Baylor 77 • 7-0

				Total	3-Ptr		Re	bound	S							
##	Player			FG-FGA	FG-FGA	FT-FTA	Off	Def	Tot	PF	TP	Α	TO	Blk	Stl	Min
01	Smith, NaLyssa		f	2-6	0-0	1-2	2	0	2	4	5	0	3	0	1	18
25	Egbo, Queen		С	6-6	0-0	2-3	3	11	14	4	14	0	1	2	1	27
02	Richards, DiDi		g	9-17	0-0	2-3	3	1	4	3	20	6	2	0	3	39
04	Cooper, Te'a		g	5-14	1-4	6-8	0	2	2	3	17	9	2	0	0	37
20	Landrum, Juicy		g	4-10	2-5	0-0	0	9	9	2	10	4	1	0	0	40
12	Ursin, Moon			0-0	0-0	0-0	0	0	0	0	0	0	0	0	0	4
22	DeGrate, Erin			1-6	0-0	0-0	1	1	2	0	2	0	1	0	0	12
51	Bickle, Caitlin			4-6	1-3	0-0	2	3	5	1	9	2	2	0	0	23
	Team						0	0	0							
	Totals			31-65	4-12	11-16	11	27	38	17	77	21	12	2	5	200
	3FG %: 0-2	50.0% 2nd: 0.0% 50.0%	7-14 2-4 2-4	50.0% 50.0% 50.0%	3rd: 7-18 1-3 2-3	38.9% 33.3% 66.7%	4th:	8-15 1-3 6-7		53.3% 33.3% 85.7%	Gam	e: 31-6 4-1 11-1	2	47.7% 33.3% 68.8%		Deadball Rebounds 1,1

Indiana 62 • 5-1

			Total	3-Ptr		Re	bound	s							
##	Player		FG-FGA	FG-FGA	FT-FTA	Off	Def	Tot	PF	TP	Α	TO	Blk	Stl	Min
10	GULBE, Aleska	f	1-7	0-3	0-0	2	4	6	2	2	0	2	0	0	22
50	WISE, Brenna	f	2-10	1-5	1-2	1	5	6	2	6	4	0	1	0	33
13	PENN, Jaelynn	g	4-12	1-4	0-2	0	8	8	2	9	3	1	0	0	36
14	PATBERG, Ali	9	5-9	1-2	5-6	1	5	6	2	16	0	2	0	0	38
34	BERGER, Grace	g	8-13	2-2	0-1	0	0	0	3	18	3	5	0	0	37
11	WILSON, Chanel		0-1	0-0	0-0	0	0	0	0	0	0	0	0	0	7
33	ALLEN, Jorie		0-2	0-1	0-0	0	1	1	3	0	1	1	0	0	7
51	NOVEROSKE, Hannah		0-0	0-0	0-0	0	0	0	0	0	0	0	1	0	0+
54	HOLMES, Mackenzie		5-7	0-0	1-2	4	3	7	4	11	0	3	0	0	20
	Team					2	0	2				1			
	Totals		25-61	5-17	7-13	10	26	36	18	62	11	15	2	0	200
	1st - FG %: 7-18 38.9% 3FG %: 1-6 16.7% FT %: 1-2 50.0%	2nd: 6-14 1-4 0-2	42.9% 25.0% 0.0%	3rd: 7-14 1-3 2-2	50.0% 33.3% 100.0%	4th:	5-15 2-4 4-7		33.3% 50.0% 57.1%	Gam	e: 25-1 5-1 7-1	7	41.0% 29.4% 53.8%		Deadball Rebounds 4,1

Officials: Denise Brooks, Mark Resch, Kristi Mosley

Technical fouls: Baylor-None, Indiana-None,

Attendance: 2019 U.S. Virgin Islands Paradise Jam Women's Basketball Tournament

REEF DIVISION
PRESENTED BY BASKETBALL TRAVELERS

Score by periods	1st	2nd	3rd	4th	Total]	In	Off
Baylor	19	18	17	23	77	Points	Paint	T/O
Indiana	16	13	17	16	62	BU IU	28 28	18 10

Last FG - BU 4th-00:14, IU 4th-04:24. Largest lead - BU by 15 4th-00:14, IU by 5 1st-06:49. BU led for 31:58. IU led for 05:53. Game was tied for 01:55.

Official Basketball Box Score -- Game Totals -- Final Statistics Washington State vs Baylor 11/28/19 6:30 p.m.AST at St. Thomas, U.S. Virgin Islands

Washington State 66 • 4-1

			Total	3-Ptr		Re	bound	ls							
##	Player		FG-FGA	FG-FGA	FT-FTA	Off	Def	Tot	PF	TP	Α	TO	Blk	Stl	Min
13	LEVY, Shir	f	1-6	0-1	0-0	0	1	1	1	2	0	2	0	1	20
15	MOTUGA, Ula	f	2-5	1-4	2-2	1	1	2	5	7	1	4	0	1	25
45	HRISTOVA, Borislava	f	7-13	0-1	1-2	1	2	3	3	15	1	2	0	2	33
03	NANKERVIS, Emma	С	0-1	0-0	3-6	1	3	4	0	3	0	- 1	1	0	25
11	MOLINA, Chanelle	g	8-14	4-8	5-6	1	4	5	2	25	3	2	0	1	31
10	MUZET, Johanna		0-3	0-1	0-0	0	2	2	4	0	1	3	0	0	15
22	MOLINA, Celena		0-1	0-0	0-0	2	1	3	0	0	0	0	0	0	12
33	MOLINA, Cherilyn		2-5	0-1	4-4	0	0	0	0	8	1	1	0	0	14
41	SUBASIC, Jovana		2-5	2-2	0-0	0	2	2	5	6	0	4	1	1	14
55	MUREKATETE, Bella		0-0	0-0	0-0	1	2	3	4	0	1	4	1	0	11
	Team					0	1	1							
	Totals		22-53	7-18	15-20	7	19	26	24	66	8	23	3	6	200
	1st - FG %: 2-12 16.7% 3FG %: 1-6 16.7% FT %: 2-2 100.0%	2nd: 4-12 3-4 6-8	33.3% 75.0% 75.0%	3rd: 9-15 2-5 3-4	60.0% 40.0% 75.0%	4th	7-14 1-3 4-6		50.0% 33.3% 66.7%	Game:	22-1 7-1 15-1	8	41.5% 38.9% 75.0%		Deadball Rebounds

Baylor 89 • 6-0

	,														
			Total	3-Ptr		Re	bound	ls							
##	Player		FG-FGA	FG-FGA	FT-FTA	Off	Def	Tot	PF	TP	Α	TO	Blk	Stl	Min
01	Smith, NaLyssa	f	8-17	0-1	2-2	2	1	3	1	18	0	1	0	2	29
25	Egbo, Queen	С	8-11	0-0	0-0	3	3	6	1	16	- 1	2	1	2	26
02	Richards, DiDi	9	5-9	0-0	4-7	0	3	3	3	14	- 1	3	0	2	30
04	Cooper, Te'a	g	5-8	0-2	0-0	0	0	0	3	10	5	3	0	2	26
20	Landrum, Juicy	g	1-5	1-1	2-2	1	7	8	3	5	7	2	0	1	31
03	Oliver, Trinity		2-3	0-0	0-0	0	2	2	1	4	2	0	0	0	10
11	Oliver, Jordyn		1-2	0-0	0-0	0	1	1	0	2	3	2	2	0	13
12	Ursin, Moon		2-3	0-0	0-0	0	1	1	3	4	0	0	0	0	10
22	DeGrate, Erin		3-4	0-0	2-2	0	1	1	1	8	- 1	- 1	0	0	10
51	Bickle, Caitlin		1-2	0-0	6-7	2	5	7	1	8	2	2	0	0	15
	Team					2	3	5							
	Totals		36-64	1-4	16-20	10	27	37	17	89	22	16	3	9	200
	1st - FG %: 8-20 40.0% 3FG %: 0-2 0.0% FT %: 3-3 100.0%	0-1	62.5% 0.0% 55.6%	3rd: 10-15 0-0 6-6	66.7% 0.0% 100.0%	4th	8-13 1-1 2-2	1	61.5% 00.0% 00.0%	Gam	ie: 36- 1- 16-	1	56.3% 25.0% 80.0%		Deadball Rebounds 2,1

Officials: Dee Kantner, Talisa Green, Teresa Stuck Technical fouls: Washington State-None. Baylor-None. Attendance: 2019 U.S. Virign Islands Paradise Jam Women's Basketball Tournament. REFE DIVISION PRESENTED BY BASKETBALL TRAVELERS

Score by periods	1st	2nd	3rd	4th	Total		In	Off	2nd
Washington State	7	17	23	19	66	Points	Paint	T/O	Chance
Baylor	19	25	26	19	89	WSU BU	18 58	10 27	14

Last FG - WSU 4th-01:53, BU 4th-01:04. Largest lead - WSU None, BU by 25 4th-01:04. WSU led for 00:00. BU led for 39:37. Game was tied for 00:20.

Official Basketball Box Score -- Game Totals -- Final Statistics South Carolina vs Baylor 11/30/19 9:00 p.m.AST at St. Thomas, U.S. Virgin Islands

South Carolina 74 • 8-1

			Total	3-Ptr		Re	bound	ls							
##	Player		FG-FGA	FG-FGA	FT-FTA	Off	Def	Tot	PF	TP	Α	TO	Blk	Stl	Min
04	BOSTON, Aliyah	f	9-12	0-0	2-2	4	9	13	3	20	0	0	2	0	32
21	HERBERT HARRIGAN,M.	f	5-8	1-1	2-2	1	7	8	3	13	2	3	3	0	30
01	COOKE, Zia	g	0-2	0-0	2-2	0	1	1	4	2	0	2	1	0	10
12	BEAL, Brea	g	2-4	0-2	1-2	0	5	5	3	5	0	3	1	0	26
52	HARRIS, Tyasha	9	7-18	2-7	4-6	1	3	4	0	20	7	5	0	2	37
03	HENDERSON, Destanni		3-6	1-2	1-2	1	4	5	2	8	2	5	0	2	32
05	SAXTON, Victaria		1-1	0-0	0-0	0	0	0	2	2	0	0	0	2	10
15	AMIHERE, Laeticia		1-2	0-1	1-2	1	0	1	1	3	0	0	0	0	8
24	GRISSETT, LeLe		0-0	0-0	1-2	1	1	2	2	1	1	1	0	0	15
	Team					2	2	4							
	Totals		28-53	4-13	14-20	11	32	43	20	74	12	19	7	6	200
	1st - FG %: 8-17 47.1% 3FG %: 3-4 75.0%	2nd: 7-11 0-3	63.6% 0.0%	3rd: 5-13 1-5	38.5% 20.0%	4th	8-12 0-1		66.7% 0.0%	Gan	ne: 28- 4-1		52.8% 30.8%		Deadball Rebounds

Davidao 60 - 7.4

Ва	ylor 59 • 7-1														
			Total	3-Ptr		Re	bound	ds .							
##	Player		FG-FGA	FG-FGA	FT-FTA	Off	Def	Tot	PF	TP	Α	TO	Blk	Stl	Min
01	Smith, NaLyssa		9-22	0-0	0-0	7	3	10	4	18	0	0	0	0	35
25	Egbo, Queen		2-4	0-0	2-2	1	2	3	4	6	0	0	0	0	14
02	Richards, DiDi	9	1-3	0-0	2-4	0	0	0	2	4	1	2	0	1	34
04	Cooper, Te'a	9	3-13	1-2	3-4	2	2	4	1	10	3	6	0	1	39
20	Landrum, Juicy	9	5-14	0-3	0-0	0	3	3	3	10	4	0	0	0	38
11	Oliver, Jordyn		1-1	0-0	0-2	1	0	1	0	2	1	0	0	0	2
12	Ursin, Moon		0-2	0-0	1-2	1	2	3	1	1	0	0	0	0	7
22	DeGrate, Erin		0-1	0-0	0-0	0	0	0	0	0	0	0	0	0	6
51	Bickle, Caitlin		3-9	1-4	1-4	1	1	2	4	8	0	1	0	1	25
	Team					2	1	3							
	Totals		24-69	2-9	9-18	15	14	29	19	59	9	9	0	3	200
	1st - FG %: 8-20 40.09 3FG %: 0-0 0.09	1-3	36.8% 33.3%	3rd: 4-13 0-4 5-10	30.8% 0.0%	4th	5-17 1-2		29.4%	Game	24-	9	34.8% 22.2% 50.0%		Deadball Rebounds

Officials: Dee Kantner, Eric Brewton, Nykesha Thompson

Officials: Dee Kanther, Eric Brewton, Nykesha Thompson Technical flouis, South Carolina-None. Baylor-None. Attendance: 2424 2019 U.S. Virgin Islands Paradise Jam Women's Basketball Tournament REEF DIVISION PRESENTED BY BASKETBALL TRAVELERS

Score by periods	1st	2nd	3rd	4th	Total
South Carolina	22	16	13	23	74
Baylor	19	16	13	11	59

Last FG - SC 4th-00:01, BU 4th-03:41. Largest lead - SC by 15 4th-00:01, BU by 6 1st-07:40. SC led for 29:59. BU led for 07:31. Game was tied for 01:51.

	ın	UΠ	2na	rast	
Points	Paint	T/O	Chance	Break	Bench
SC	44	10	12	4	14
BU	40	17	13	8	11

Baylor Lady Bears Basketball | 10-Time Big 12 Regular Season & 10-Time Big 12 Tournament Champions | '05, '12, '19 National Champions | 4 Final Fours | 18 NCAA Tournament Appearances • @BaylorWBB • BaylorBears.com | Page 27





LADY BEARS GAME NOTES 2019-20



2019-20 BOX SCORES

Official Basketball Box Score -- Game Totals -- Final Statistics Georgia vs Baylor 12/04/19 7:00 pm at

Georgia 38 • 6-3.0-0 SEC

			Total	3-Ptr		Re	bound	İs							
##	Player		FG-FGA	FG-FGA	FT-FTA	Off	Def	Tot	PF	TP	Α	TO	Blk	Stl	Min
03	Stephanie Paul	f	1-7	0-0	0-0	2	5	7	5	2	1	2	0	0	18
14	Jenna Staiti	С	2-6	0-1	1-1	2	1	3	3	5	0	- 1	2	1	15
02	Gabby Connally	g	4-15	3-12	0-0	0	2	2	2	11	0	2	0	1	37
10	Caitlin Hose	g	0-0	0-0	0-0	0	0	0	0	0	0	2	0	0	9
11	Maya Caldwell	g	4-11	2-6	1-2	5	1	6	2	11	3	- 1	0	2	30
01	Chloe Chapman		0-2	0-0	0-0	0	1	1	0	0	1	- 1	0	0	8
12	Kaila Hubbard		0-6	0-3	0-0	1	3	4	2	0	2	4	0	2	19
20	Jordan Isaacs		0-0	0-0	0-0	0	0	0	1	0	0	0	0	0	7
22	Malury Bates		0-2	0-0	0-0	0	2	2	4	0	0	3	0	0	10
23	Que Morrison		1-5	0-2	2-2	0	1	1	4	4	2	2	0	1	36
35	Javyn Nicholson		2-4	0-0	1-1	0	3	3	0	5	0	2	0	0	11
	Team					0	1	1							
	Totals		14-58	5-24	5-6	10	20	30	23	38	9	20	2	7	200
	1st - FG %: 4-15 26.7% 3FG %: 1-9 11.1% FT %: 0-0 0.0%	2nd: 3-13 2-5 3-3	23.1% 40.0% 100.0%	3rd: 5-16 2-7 2-3	31.3% 28.6% 66.7%	4th	2-14 0-3 0-0		14.3% 0.0% 0.0%	Game	5-2 5-2	94	24.1% 20.8% 83.3%		Deadball Rebounds 3,2

Baylor 72 • 8-1,0-0 Big 12

##	Player		FG-FGA	FG-FGA	FT-FTA	Off	Def	Tot	PF	TP	Α	TO	Blk	Stl	Min
01	Smith, NaLyssa	f	5-6	0-0	5-7	2	5	7	3	15	1	1	2	0	27
25	Egbo, Queen	С	8-13	0-0	4-6	5	6	11	1	20	0	4	0	1	25
02	Richards, DiDi	g	1-6	0-0	0-0	4	2	6	3	2	3	2	0	3	27
04	Cooper, Te'a	g	4-10	1-3	2-2	0	0	0	4	11	0	2	0	4	15
20	Landrum, Juicy	g	3-6	1-3	0-0	0	4	4	3	7	6	2	0	1	25
03	Oliver, Trinity		1-2	0-0	1-2	0	1	1	0	3	0	0	0	2	13
11	Oliver, Jordyn		2-6	0-2	1-1	0	5	5	1	5	2	2	0	1	13
12	Ursin, Moon		3-7	2-4	1-2	2	2	4	0	9	1	1	0	0	27
22	DeGrate, Erin		0-2	0-0	0-0	0	0	0	0	0	0	1	1	0	8
51	Bickle, Caitlin		0-3	0-1	0-0	1	2	3	0	0	2	0	3	0	20
	Team					0	0	0							
	Totals		27-61	4-13	14-20	14	27	41	15	72	15	15	6	12	200
	1st - FG %: 5-19 26.3% 3FG %: 2-5 40.0% FT %: 3-3 100.0%	2nd: 9-15 2-4 4-6	60.0% 50.0% 66.7%	3rd: 4-13 0-4 5-7	30.8% 0.0% 71.4%	4th:	9-14 0-0 2-4		64.3% 0.0% 50.0%	Game	27-6 4-1 14-2	3	44.3% 30.8% 70.0%		Deadball Rebound:

Officials: Brian Garland,Bryan Enterline,Tina Napier Technical fouls: Georgia-None. Baylor-None. Attendance: 8172 2019-20 Women's Basketball. Round: 0. Baylor vs Georgia. Played at Ferrell Cen

Score by periods	1st	2nd	3rd	4th	Total		In
Georgia	9	11	14	4	38	Points	Paint
Baylor	15	24	13	20	72	UGA BU	10 34

Last FG - UGA 4th-01:35, BU 4th-00:36. Largest lead - UGA None, BU by 34 4th-02:29. UGA led for 00:00. BU led for 38:20. Game was tied for 00:42.

Score tied - 2 times. Lead changed - 0 times.

Official Basketball Box Score -- Game Totals -- Final Statistics Morehead St. vs Baylor 12/30/19 7:00 pm at

Morehead St. 47 • 4-8,0-0 OVC

			Total	3-Ptr		Re	bound	ls							
##	Player		FG-FGA	FG-FGA	FT-FTA	Off	Def	Tot	PF	TP	Α	TO	Blk	StI	Min
02	Ellie Johnson	f	1-2	1-1	2-2	0	2	2	4	5	1	2	0	0	23
10	Jaleesa Avery	f	2-12	1-7	1-2	1	5	6	4	6	0	2	0	1	30
01	Breuna Jackson	g	4-8	3-6	0-0	1	2	3	2	11	1	3	1	1	32
04	Tomiyah Alford	9	0-3	0-1	0-0	0	1	1	0	0	1	6	0	1	22
11	Ariel Kirkwood	g	2-11	1-4	1-1	1	3	4	1	6	3	9	0	1	34
00	Alyssa Nieves		1-4	1-3	0-0	0	1	1	0	3	0	1	0	1	8
05	Mackenzie Schwarber		0-0	0-0	0-0	1	0	1	0	0	0	0	0	0	10
23	Orlandra Humphries		2-6	0-2	2-2	2	3	5	3	6	0	1	3	1	17
24	Jazzmyn Elston		3-7	2-5	2-4	2	1	3	1	10	2	0	0	0	24
	Team					1	3	4				1			
	Totals		15-53	9-29	8-11	9	21	30	15	47	8	25	4	6	200
	1st - FG %: 3-17 17.6% 3FG %: 1-6 16.7% FT %: 0-0 0.0%	2nd: 3-12 3-10 5-6	25.0% 30.0% 83.3%	3rd: 5-9 4-7 2-4	55.6% 57.1% 50.0%	4th	: 4-15 1-6 1-1		26.7% 16.7% 100.0%	Game:	15-5 9-2 8-1	9	28.3% 31.0% 72.7%		Deadball Rebounds

Baylor 94 • 10-1,0-0 Big 12

	,														
			Total	3-Ptr		Re	bound	s							
##	Player		FG-FGA	FG-FGA	FT-FTA	Off	Def	Tot	PF	TP	Α	TO	Blk	Stl	Min
01	Smith, NaLyssa	f	9-16	0-0	7-7	4	6	10	1	25	2	2	0	1	23
15	Cox, Lauren	f	4-8	0-0	2-2	2	4	6	1	10	5	2	4	1	22
02	Richards, DiDi	g	1-4	0-0	0-0	1	3	4	1	2	3	0	3	4	22
04	Cooper, Te'a	g	8-17	1-5	0-0	1	1	2	1	17	6	0	0	5	22
20	Landrum, Juicy	g	3-6	1-1	0-0	2	1	3	2	7	3	1	0	1	23
03	Oliver, Trinity		1-3	0-0	0-0	1	2	3	1	2	5	1	0	1	18
11	Oliver, Jordyn		0-3	0-0	0-0	0	0	0	1	0	4	0	0	1	18
12	Ursin, Moon		5-5	0-0	1-1	0	1	1	1	11	1	1	0	1	17
22	DeGrate, Erin		4-8	0-0	0-0	3	2	5	1	8	0	0	0	0	17
25	Egbo, Queen		6-13	0-0	0-3	5	6	11	2	12	1	3	0	2	18
_	Team					3	2	5							
	Totals		41-83	2-6	10-13	22	28	50	12	94	30	10	7	17	200
	1st - FG %: 11-26 42.3% 3FG %: 0-1 0.0%	2nd: 13-18 2-2	72.2% 100.0%	3rd: 8-23 0-3	34.8% 0.0%	4th:	0-0		56.3% 0.0%	Gam	2-1	3	49.4% 33.3%		Deadball Rebounds
	FT%: 0-0 0.0%	6-6	100.0%	1-1	100.0%		3-6		50.0%		10-	13	76.9%		23

Officials: Ify Seales, Cameron Inouye, Michael McConnell Technical fouls: Morehead St.-None. Baylor-None. Attendance: 8221

2019-20 Women's Basketball. Round: 0. Baylor vs Morehead St.. Played at Ferrel

Score by periods	1st	2nd	3rd	4th	Total
Morehead St.	7	14	16	10	47
Baylor	22	34	17	21	94

Last FG - MORE 4th-01:47, BU 4th-01:05. Largest lead - MORE by 1 1st-08:02, BU by 48 4th-02:11. MORE led for 00:14. BU led for 39:15. Game was tied for 00:21.

Chance 6 18

Score tied - 0 times. Lead changed - 2 times.

Official Basketball Box Score -- Game Totals -- Final Statistics Arkansas St. vs Baylor 12/18/19 12:00 pm at

Arkansas St. 43 • 3-7.0-0 Sun Belt

				Total	3-Ptr		Re	bound	s							
##	Player			FG-FGA	FG-FGA	FT-FTA	Off	Def	Tot	PF	TP	Α	TO	Blk	StI	Min
21	Shameka Tubbs		f	0-2	0-0	0-0	1	0	1	1	0	0	3	0	1	15
35	Peyton Martin		f	3-9	0-2	5-6	1	0	1	5	11	1	2	0	0	22
00	Jada Ford		g	1-2	1-2	0-0	0	0	0	1	3	0	2	0	0	12
01	Jireh Washington	า	g	6-10	0-2	4-5	2	4	6	0	16	0	5	0	1	29
03	Morgan Wallace		g	2-7	0-1	1-2	2	4	6	4	5	1	2	0	1	40
02	Starr Taylor			1-3	0-0	0-0	1	1	2	0	2	2	1	0	1	21
05	Payton Tennison	ı		1-8	1-7	0-0	0	2	2	0	3	0	0	0	0	25
23	Trinitee Jackson			1-1	0-0	1-3	0	0	0	2	3	0	5	0	0	6
25	Kayla Williams			0-10	0-4	0-0	0	5	5	3	0	0	4	0	0	30
	Team						4	0	4				1			
	Totals			15-52	2-18	11-16	11	16	27	16	43	4	25	0	4	200
		35.3% 2nd:	2-8	25.0%	3rd: 5-14	35.7%	4th			15.4%	Game			28.8%		Deadball
		25.0% 00.0%	0-2 0-1	0.0%	0-3 6-7	0.0% 85.7%		0-5 4-7		0.0% 57.1%		2-1		11.1%	F	Rebounds

Baylor 111 • 9-1,0-0 Big 12

	,	v =.g .=															
					Total	3-Ptr		Re	bound	ls							
##	Player				FG-FGA	FG-FGA	FT-FTA	Off	Def	Tot	PF	TP	Α	TO	Blk	Stl	Min
01	Smith, NaLyss	sa		f	6-6	0-0	3-5	3	4	7	3	15	1	2	0	1	23
02	Richards, DiD	i		g	4-5	0-0	0-0	0	2	2	3	8	7	2	2	3	20
04	Cooper, Te'a			g	2-7	0-5	4-4	0	1	1	0	8	10	1	0	2	26
12	Ursin, Moon			g	2-5	0-1	0-0	3	2	5	1	4	2	0	1	0	18
20	Landrum, Juic	y:		g	14-24	14-23	0-0	1	7	8	0	42	7	0	1	1	33
03	Oliver, Trinity				3-3	1-1	1-2	2	1	3	0	8	5	0	0	1	19
11	Oliver, Jordyn				1-3	0-1	0-0	0	2	2	2	2	5	1	2	2	17
22	DeGrate, Erin				4-8	0-0	3-4	3	0	3	2	11	0	1	1	3	17
25	Egbo, Queen				6-10	0-2	1-1	2	8	10	3	13	0	1	4	0	27
	Team							0	0	0							
	Totals				42-71	15-33	12-16	14	27	41	14	111	37	8	11	13	200
	1st - FG %: 12-18 3FG %: 1-6 FT %: 5-6	66.7% 16.7% 83.3%	2nd:	10-16 4-7 4-4	62.5% 57.1% 100.0%	3rd: 10-19 6-10 1-3	52.6% 60.0% 33.3%	4th:	10-18 4-10 2-3		55.6% 40.0% 66.7%	Gam	e: 42-7 15-3 12-1	13	59.2% 45.5% 75.0%		Deadball Rebounds 3,2

Officials: Tiara Cruse,Brian Hall,Beverly Roberts Technical fouls: Arkansas St.-None. Baylor-None. Attendance: 10284

2019-20 Women's Baskethall, Round: 0. Arkansas St. vs Baylor, Played at Ferrel

Score by periods	1st	2nd	3rd	4th	Total		In	Off	2nd	Fast
Arkansas St.	15	4	16	8	43	Points	Paint	T/O	Chance	Break
Baylor	30	28	27	26	111	ASU	20	5 37	12	3 20

Last FG - ASU 4th-01:46, BU 4th-00:35. Largest lead - ASU None, BU by 69 4th-00:35. ASU led for 00:00. BU led for 39:27. Game was tied for 00:33.

Score tied - 0 times. Lead changed - 0 times.

Official Basketball Box Score -- Game Totals -- Final Statistics Baylor vs Oklahoma 01/04/20 4:00 pm at Norman, Okla. (Lloyd Noble Center)

Baylor 77 • 11-1,1-0 Big 12

	,,. v =.g .=														
			Total	3-Ptr		Re	bound	ls							
##	Player		FG-FGA	FG-FGA	FT-FTA	Off	Def	Tot	PF	TP	Α	TO	Blk	StI	Min
01	Smith, NaLyssa	f	0-1	0-0	3-4	3	1	4	4	3	0	3	0	1	23
15	Cox, Lauren	f	5-16	0-0	4-6	2	4	6	4	14	2	1	1	0	34
02	Richards, DiDi	g	3-7	0-0	0-0	3	2	5	2	6	4	1	1	2	34
04	Cooper, Te'a	g	14-22	4-7	0-0	1	5	6	3	32	4	4	1	1	39
20	Landrum, Juicy	g	5-11	2-5	0-0	0	2	2	4	12	2	3	0	2	29
03	Oliver, Trinity		0-0	0-0	0-0	0	1	1	0	0	0	0	0	0	3
11	Oliver, Jordyn		0-0	0-0	0-0	1	0	1	1	0	0	1	0	0	2
12	Ursin, Moon		2-4	0-1	0-0	2	3	5	1	4	4	3	0	1	22
22	DeGrate, Erin		0-0	0-0	0-0	0	0	0	1	0	0	0	0	0	1
25	Egbo, Queen		3-5	0-0	0-0	1	1	2	0	6	0	1	1	2	13
	Team					3	3	6							
	Totals		32-66	6-13	7-10	16	22	38	20	77	16	17	4	9	200
		2nd: 10-19	52.6%	3rd: 6-15	40.0%	4th			60.0%	Gam			48.5%		Deadball
	3FG %: 1-3 33.3%	0-2	0.0%	2-4	50.0%		3-4		75.0%		6-1	3	46.2%		Rebounds

Oklahoma 56 • 7-6,0-1 Big 12

				· I Ulai	. J-Fil		. 146	Dound	15							
##	Player			FG-FGA	FG-FGA	FT-FTA	Off	Def	Tot	PF	TP	Α	TO	Blk	StI	Min
03	Mandy Simpson		f	3-6	0-0	0-0	6	6	12	4	6	1	4	0	1	39
12	Gabby Gregory		g	3-10	1-6	0-0	3	0	3	4	7	1	6	0	0	31
22	Ana Llanusa		g	1-9	0-4	1-2	1	5	6	5	3	4	4	0	0	25
25	Madi Williams		g	5-8	1-1	3-5	1	1	2	5	14	0	4	1	2	21
30	Taylor Robertson		g	4-14	4-12	8-8	0	2	2	1	20	5	2	0	1	40
00	Jessi Murcer			0-1	0-0	1-4	0	0	0	0	1	0	0	0	1	5
21	Nydia Lampkin			1-1	0-0	0-0	1	2	3	1	2	1	3	0	1	20
32	Tatum Veitenheir	ner		1-2	1-1	0-0	2	0	2	0	3	0	0	0	1	19
	Team						0	4	4				2			
	Totals			18-51	7-24	13-19	14	20	34	20	56	12	25	1	7	200
	3FG %: 3-10 3	0.0%	-12 I-8	16.7% 12.5% 100.0%	3rd: 2-10 2-2 8-11	20.0% 100.0% 72.7%	4th	8-13 1-4 2-5		61.5% 25.0%	Gam	e: 18- 7-2	14	35.3% 29.2% 68.4%		Deadball Rebounds

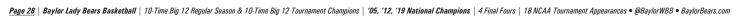
Officials: Brian Garland.Amv Bonner.Gina Cross Technical fouls: Baylor-None. Oklahoma-None. Attendance: 3186

Score by periods	1st	2nd	3rd	4th	Total
Baylor	17	21	18	21	77
Oklahoma	15	8	14	19	56

Last FG - BU 4th-01:20, OU 4th-00:35. Largest lead - BU by 27 4th-08:17, OU by 11 1st-03:35. BU led for 30:01. OU led for 08:34. Game was tied for 01:25.

Score tied - 1 time. Lead changed - 1 time







LADY BEARS GAME NOTES 2019-20





Official Basketball Box Score -- Game Totals -- Final Statistics Baylor vs UConn 01/09/20 7:00 pm at

Baylor 74 • 12-1,1-0 Big 12

			Total	3-Ptr		Re	bound	s .							
##	Player		FG-FGA	FG-FGA	FT-FTA	Off	Def	Tot	PF	TP	Α	TO	Blk	StI	Min
01	Smith, NaLyssa	f	9-13	0-1	2-3	3	9	12	2	20	1	1	0	1	34
15	Cox, Lauren	f	6-15	2-4	2-2	1	5	6	2	16	4	2	4	1	40
02	Richards, DiDi	g	1-5	0-0	2-2	3	4	7	3	4	5	0	1	1	30
04	Cooper, Te'a	g	8-19	4-11	7-9	0	6	6	2	27	5	7	0	1	40
20	Landrum, Juicy	g	0-2	0-2	0-0	2	6	8	3	0	2	0	0	0	28
12	Ursin, Moon		2-5	1-3	0-0	0	5	5	1	5	1	0	0	1	14
25	Egbo, Queen		0-0	0-0	0-0	0	0	0	1	0	0	0	0	0	8
51	Bickle, Caitlin		1-1	0-0	0-0	0	0	0	0	2	0	0	0	0	6
	Team					0	0	0							
	Totals		27-60	7-21	13-16	9	35	44	14	74	18	10	5	5	200
	1st - FG %: 5-16 31.3% 3FG %: 1-6 16.7% FT %: 2-2 100.0%	2nd: 9-14 4-7 0-1	64.3% 57.1% 0.0%	3rd: 8-17 2-6 2-2	47.1% 33.3% 100.0%	4th:	5-13 0-2 9-11		38.5% 0.0% 81.8%	Gam	ie: 27-4 7-2 13-	1	45.0% 33.3% 81.3%		Deadball Rebounds 0

UConn 58 • 12-1,3-0 AAC

		Total 3-Ptr Rebounds													
##	Player		FG-FGA	FG-FGA	FT-FTA	Off	Def	Tot	PF	TP	Α	TO	Blk	Stl	Min
03	Megan Walker	f	5-20	3-8	5-7	3	5	8	4	18	3	2	0	2	38
20	Olivia Nelson-Ododa	f	0-8	0-0	0-0	2	4	6	3	0	1	1	1	1	23
25	Kyla Irwin	f	0-4	0-3	0-0	0	2	2	3	0	0	0	0	- 1	32
05	Crystal Dangerfield	9	6-16	4-8	0-0	2	4	6	4	16	2	2	1	2	39
13	Christyn Williams	g	8-17	0-5	5-9	4	5	9	1	21	1	2	0	0	40
10	Molly Bent		0-0	0-0	0-0	0	0	0	0	0	0	0	0	0	1
24	Anna Makurat		1-2	1-1	0-0	1	1	2	1	3	1	1	0	1	18
44	Aubrey Griffin		0-2	0-1	0-0	2	2	4	0	0	0	1	0	0	9
	Team					3	3	6				1			
	Totals		20-69	8-26	10-16	17	26	43	16	58	8	10	2	7	200
	1st - FG %: 6-18 33.3% 3FG %: 3-6 50.0% FT %: 3-4 75.0%	2nd: 5-18 2-7 4-5	27.8% 28.6% 80.0%	3rd: 7-15 2-3 2-5	46.7% 66.7% 40.0%	4th:	2-18 1-10 1-2		11.1% 10.0% 50.0%	Game:	20-6 8-2 10-1	6	29.0% 30.8% 62.5%		Deadball Rebounds 3.1

Officials: Pualani Spurlock, Joseph Vaszily, Dee Kantner Technical fouls: Baylor-None. UConn-None. Attendance: 12415

2019-20 Women's Basketball. Round: 0. Baylor vs UConn. Played at Harry A. Gamp

Score by periods	1st	2nd	3rd	4th	Total
Baylor	13	22	20	19	74
UConn	18	16	18	6	58

Last FG - BU 4th-02:12, UCONN 4th-00:44. Largest lead - BU by 17 4th-00:53, UCONN by 5 1st-03:46. BU led for 26:23. UCONN led for 09:16. Game was tied for 04:21.

Official Basketball Box Score -- Game Totals -- Final Statistics Baylor vs Kansas 01/15/20 7:00 pm at

Baylor 90 • 14-1,3-0 Big 12

			Total	3-Ptr		Re	bound	ds							
##	Player		FG-FGA	FG-FGA	FT-FTA	Off	Def	Tot	PF	TP	Α	TO	Blk	Stl	Min
01	Smith, NaLyssa	f	4-7	0-0	5-8	3	2	5	3	13	2	1	0	1	24
15	Cox, Lauren	f	5-7	0-1	3-4	1	3	4	0	13	0	2	2	4	23
02	Richards, DiDi	g	2-3	0-0	1-1	4	2	6	2	5	4	2	0	0	21
04	Cooper, Te'a	g	4-11	3-7	0-0	0	1	1	1	11	5	1	0	1	22
20	Landrum, Juicy	g	4-9	3-8	0-0	1	4	5	1	11	3	1	0	0	20
03	Oliver, Trinity		5-5	0-0	0-0	3	4	7	0	10	1	0	0	2	18
11	Oliver, Jordyn		3-6	1-2	2-5	1	5	6	3	9	4	1	0	0	17
12	Ursin, Moon		2-5	1-2	0-0	0	3	3	1	5	1	1	1	2	22
22	DeGrate, Erin		0-1	0-0	1-2	0	1	1	1	1	0	1	0	0	12
25	Egbo, Queen		3-6	0-0	3-6	1	4	5	3	9	1	4	1	2	12
51	Bickle, Caitlin		1-3	0-1	1-2	1	1	2	2	3	1	1	0	0	9
	Team					1	1	2							
	Totals		33-63	8-21	16-28	16	31	47	17	90	22	15	4	12	200
	1st - FG %: 10-17 58.8% 3FG %: 4-9 44.4%	2nd: 8-14 1-3	57.1% 33.3%	3rd: 6-18 1-4	33.3% 25.0%	4th	9-14 2-5		64.3% 40.0%	Gam	ie: 33-l 8-2		52.4% 38.1%		Deadball Rebounds
	ET %: 4.4 100.0%	E 10	50.0%	2.4	50.0%		6.10		390.03		16.1	20	67 19/		

Kansas 47 • 11-4,0-4 Big 12

			Total	3-Ptr	1										
##	Player		FG-FGA	FG-FGA	FT-FTA	Off	Def	Tot	PF	TP	Α	TO	Blk	Stl	Min
04	Mariane De Carvalho	f	4-12	1-6	2-2	1	5	6	5	11	1	4	0	1	33
35	Bailey Helgren	С	2-2	0-0	0-0	3	2	5	4	4	0	1	0	0	27
05	Aniya Thomas	g	5-9	0-2	3-6	0	3	3	2	13	0	3	0	2	33
15	Zakiyah Franklin	g	4-13	0-2	1-1	0	1	1	1	9	1	5	0	0	35
21	Brooklyn Mitchell	g	2-8	0-2	0-0	0	1	1	2	4	1	6	0	1	29
10	Emma Merriweather		0-1	0-0	0-0	1	3	4	5	0	0	0	1	0	12
11	Niccolly Ramalho		0-0	0-0	0-0	0	0	0	1	0	1	1	0	0	7
13	Holly Kersgieter		1-6	1-5	3-4	0	2	2	3	6	0	2	0	0	23
45	Chisom Ajekwu		0-0	0-0	0-0	0	0	0	0	0	0	0	0	0	1
	Team					0	3	3							
	Totals		18-51	2-17	9-13	5	20	25	23	47	4	22	1	4	200
	1st - FG %: 4-13 30.8% 3FG %: 1-6 16.7% FT %: 0-0 0.0%	2nd: 2-13 0-6 2-2	15.4% 0.0% 100.0%	3rd: 6-15 0-3 3-6	40.0% 0.0% 50.0%	4th	6-10 1-2 4-5		60.0% 50.0% 80.0%	Game:	18-1 2-1 9-1	7	35.3% 11.8% 69.2%		Deadball Rebounds 1

Officials: Saif Esho,Lisa Jones,Mark Zentz Technical fouls: Baylor-None. Kansas-None.

Attendance: 1500
2019-20 Women's Basketball. Round: 0. Baylor vs Kansas. Played at Allen Fieldh

Score by periods	1st	2nd	3rd	4th	Total		In
Baylor	28	22	15	25	90	Points	Paint
Kansas	9	6	15	17	47	BU KU	36 26

Last FG - BU 4th-01:53, KU 4th-01:10. Largest lead - BU by 48 4th-03:41, KU None. BU led for 39:28. KU led for 00:00. Game was tied for 00:32.

Score tied - 0 times. Lead changed - 0 times.

Official Basketball Box Score -- Game Totals -- Final Statistics Oklahoma St. vs Baylor 01/12/20 1:00 pm at

Oklahoma St. 48 • 10-5,1-2 Big 12

UN	ianoma ot. 40 * 10-5, 1-2 big 12														
			Total	3-Ptr		Re	bound	İs							
##	Player		FG-FGA	FG-FGA	FT-FTA	Off	Def	Tot	PF	TP	Α	TO	Blk	Stl	Min
01	Kassidy De Lapp	f	0-2	0-0	0-0	1	1	2	2	0	1	0	1	1	23
04	Natasha Mack	f	5-12	0-1	5-6	0	2	2	4	15	0	1	1	3	23
12	Vivian Gray	f	5-20	1-5	4-5	0	2	2	1	15	4	0	0	- 1	38
03	Micah Dennis	g	1-6	0-3	2-4	0	0	0	0	4	2	2	0	2	30
33	Clitan de Sousa	g	0-0	0-0	0-0	0	1	1	1	0	0	1	0	0	9
10	Bryn Gerlich		0-3	0-1	0-0	0	0	0	0	0	0	1	0	0	7
11	Bigue Sarr		1-3	0-0	0-1	0	0	0	3	2	0	0	0	0	11
21	Ja'Mee Asberry		2-9	1-5	1-2	0	- 1	1	1	6	0	0	0	1	19
23	Lauren Fields		1-2	1-2	0-0	0	1	1	0	3	1	2	1	1	14
25	Abbie Winchester		1-1	0-0	1-2	2	2	4	1	3	1	0	1	1	8
30	Sara Rodrigues		0-6	0-2	0-0	1	2	3	3	0	0	1	1	1	16
34	Olivia Gray		0-0	0-0	0-0	0	0	0	0	0	0	0	0	0	2
	Team					2	3	5							
	Totals		16-64	3-19	13-20	6	15	21	16	48	9	8	5	11	200
	1st - FG %: 4-21 19.0% 2nd: 3FG %: 2-7 28.6% FT %: 0-0 0.0%	4-13 0-3 6-9	30.8% 0.0% 66.7%	3rd: 5-12 1-4 3-4	41.7% 25.0% 75.0%	4th	3-18 0-5 4-7		16.7% 0.0% 57.1%	Game:	16-6 3-19 13-2		25.0% 15.8% 65.0%		Deadball Rebounds 5.3

Baylor 94 • 13-1,2-0 Big 12

				Total	3-Ptr	Rebounds										
##	Player			FG-FGA	FG-FGA	FT-FTA	Off	Def	Tot	PF	TP	Α	TO	Blk	Stl	Min
01	Smith, NaLyssa		f	12-20	0-0	6-9	8	7	15	2	30	0	1	2	0	30
15	Cox, Lauren		f	6-8	0-0	2-4	2	8	10	1	14	3	2	5	1	29
02	Richards, DiDi		g	1-3	0-0	1-2	2	3	5	2	3	6	1	1	0	20
04	Cooper, Te'a		g	6-10	4-5	0-0	1	1	2	1	16	4	3	0	0	31
20	Landrum, Juicy		g	2-6	2-5	0-0	0	1	1	1	6	6	3	0	1	24
03	Oliver, Trinity			0-1	0-0	2-2	0	0	0	1	2	0	- 1	0	0	6
-11	Oliver, Jordyn			2-2	1-1	1-2	0	- 1	1	1	6	5	1	1	0	9
12	Ursin, Moon			1-5	0-1	0-0	3	2	5	3	2	6	2	0	0	17
22	DeGrate, Erin			3-6	0-0	0-0	0	2	2	0	6	0	0	0	0	7
25	Egbo, Queen			2-7	0-0	0-0	3	12	15	4	4	0	1	2	0	20
51	Bickle, Caitlin			2-2	1-1	0-0	1	1	2	0	5	0	0	0	0	7
	Team						0	3	3							
	Totals			37-70	8-13	12-19	20	41	61	16	94	30	15	11	2	200
	3FG %: 2-4	47.1% 2nd: 50.0% 50.0%	8-18 2-2 4-6	44.4% 100.0% 66.7%	3rd: 10-19 2-5	52.6% 40.0% 100.0%	4th	: 11-16 2-2 4-6	1	68.8% 00.0%	Gam	e: 37- 8-1	3	52.9% 61.5% 63.2%		Deadball Rebounds

Officials: Doug Knight,Maj Forsberg,Brian Hall Technical fouls: Oklahoma St.-None. Baylor-None.

Attendance: 6289
2019-20 Women's Basketball. Round: 0. Baylor vs Oklahoma St.. Played at Ferrel

[Score by periods	1st	2nd	3rd	4th	Total
	Oklahoma St.	10	14	14	10	48
	Baylor	21	22	23	28	94

Score tied - 2 times. Lead changed - 0 times

Last FG - OSU 4th-00:35, BU 4th-01:20. Largest lead - OSU None, BU by 49 4th-01:20. OSU led for 00:00. BU led for 38:53. Game was tied for 01:07.

Official Basketball Box Score -- Game Totals -- Final Statistics West Virginia vs Baylor 01/18/20 7:00 pm at Waco, TX

West Virginia 51 • 13-3,3-2 Big 12

					Total	3-Ptr		Re									
##	Player				FG-FGA	FG-FGA	FT-FTA	Off	Def	Tot	PF	TP	Α	TO	Blk	Stl	Min
14	Kari Niblack			f	2-8	0-2	2-2	1	1	2	4	6	0	0	2	0	21
22	Blessing Ejiofor	r		С	0-1	0-0	1-2	1	3	4	4	1	0	0	0	1	23
02	Kysre Gondrez	ick		g	6-16	3-6	0-0	1	1	2	1	15	5	1	0	3	35
05	Tynice Martin			g	2-14	1-10	3-4	1	1	2	2	8	0	4	1	1	34
30	Madisen Smith	1		g	5-15	2-6	0-1	0	0	0	2	12	3	2	0	0	30
03	Kirsten Deans				0-2	0-2	0-0	0	0	0	2	0	0	1	0	0	10
04	Lucky Rudd				0-1	0-1	1-2	0	0	0	2	1	0	0	0	0	13
12	Esmery Martine	ez			2-7	1-1	3-4	3	12	15	2	8	2	1	0	0	27
31	Rochelle Norris	3			0-1	0-0	0-0	0	2	2	1	0	0	0	1	0	7
	Team							3	1	4							
	Totals				17-65	7-28	10-15	10	21	31	20	51	10	9	4	5	200
	1st - FG %: 2-11 3FG %: 2-7 FT %: 2-4	18.2% 28.6% 50.0%	2nd:	3-17 1-4 2-4	17.6% 25.0% 50.0%	3rd: 4-18 2-8 4-5	22.2% 25.0% 80.0%	4th	2-9 2-2		42.1% 22.2% 00.0%	Gam	e: 17-6 7-2 10-1	8	26.2% 25.0% 66.7%		Deadball Rebounds 3

Baylor 91 • 15-1.4-0 Big 12

Da	yioi 31 - 13-1,4-0 big i.	_													
			Total	3-Ptr		Re	bound	İs							
##	Player		FG-FGA	FG-FGA	FT-FTA	Off	Def	Tot	PF	TP	Α	TO	Blk	Stl	Min
01	Smith, NaLyssa	f	3-7	0-0	4-6	4	6	10	3	10	0	1	2	0	22
15	Cox, Lauren	f	3-11	0-0	0-2	5	8	13	0	6	3	2	1	0	23
02	Richards, DiDi	g	1-2	0-0	2-2	1	3	4	2	4	7	2	1	2	25
04	Cooper, Te'a	g	5-9	1-1	0-0	1	2	3	3	11	4	0	0	0	15
20	Landrum, Juicy	g	4-9	2-3	4-6	0	4	4	1	14	5	1	0	0	29
03	Oliver, Trinity		2-2	0-0	0-0	1	0	1	0	4	0	2	0	0	16
11	Oliver, Jordyn		2-4	0-0	0-1	0	2	2	0	4	3	1	1	0	9
12	Ursin, Moon		8-12	2-4	4-4	2	1	3	0	22	2	0	2	1	25
22	DeGrate, Erin		0-3	0-0	0-0	1	2	3	1	0	0	0	0	0	9
25	Egbo, Queen		3-4	0-0	4-7	2	4	6	3	10	0	0	0	0	13
51	Bickle, Caitlin		3-4	0-0	0-0	0	4	4	2	6	0	0	0	1	14
	Team					2	3	5							
	Totals		34-67	5-8	18-28	19	39	58	15	91	24	9	7	4	200
	1st - FG %: 8-19 42.1% 3FG %: 2-3 66.7% FT %: 4-4 100.0%	2nd: 7-17 1-2 5-10	41.2% 50.0%	3rd: 11-15 1-1 9-13	73.3% 100.0% 69.2%	4th	: 8-16 1-2		50.0% 50.0%	Gam	ne: 34- 5- 18-	В	50.7% 62.5% 64.3%		Deadball Rebounds

Officials: Amy Bonner, Felecia Gunter, Tina Napier Technical fouls: West Virginia-None. Baylor-None.

Attendance: 7004
2019-20 Women's Basketball. Round: 0. Baylor vs West Virginia. Played at Ferre

Score by periods	1st	2nd	3rd	4th	Total
West Virginia	8	9	14	20	51
Baylor	22	20	32	17	91

Last FG - WVU 4th-02:56, BU 4th-00:35. Largest lead - WVU None, BU by 45 4th-09:21. WVU led for 00:00. BU led for 38:55. Game was tied for 01:05.



LADY BEARS GAME NOTES 2019-20





Official Basketball Box Score -- Game Totals -- Final Statistics 01/22/20 6:30 pm at Fort Worth, TX

Baylor 66 • 16-1,5-0 Big 12

			Total	3-Ptr		Re	bound	ls .							
##	Player		FG-FGA	FG-FGA	FT-FTA	Off	Def	Tot	PF	TP	Α	TO	Blk	Stl	Min
15	Cox, Lauren	f	5-12	0-0	1-6	0	8	8	0	11	4	2	5	1	39
25	Egbo, Queen	С	7-10	0-0	0-2	4	3	7	5	14	1	1	2	0	23
02	Richards, DiDi	g	5-6	0-0	0-0	4	4	8	1	10	8	4	0	1	38
04	Cooper, Te'a	9	5-14	3-6	1-4	0	1	1	4	14	4	5	0	4	40
20	Landrum, Juicy	9	4-7	0-3	2-2	0	4	4	5	10	1	4	0	0	33
12	Ursin, Moon		1-4	1-3	2-4	1	8	9	2	5	2	1	0	0	22
51	Bickle, Caitlin		0-1	0-0	2-2	0	0	0	1	2	0	1	0	0	5
	Team					2	2	4							
	Totals		27-54	4-12	8-20	11	30	41	18	66	20	18	7	6	200
	1st - FG %: 8-18 44.4% 3FG %: 0-2 0.0% FT %: 0-0 0.0%	2nd: 6-13 2-3 0-1	46.2% 66.7% 0.0%	3rd: 7-16 0-5 0-3	43.8% 0.0% 0.0%	4th:	6-7 2-2 8-16	- 1	85.7% 00.0% 50.0%	Gam	e: 27-1 4-1 8-2	2	50.0% 33.3% 40.0%		Deadball Rebounds

TCU 57 • 13-4,4-2 Big 12

			Total	3-Ptr		S									
##	Player		FG-FGA	FG-FGA	FT-FTA	Off	Def	Tot	PF	TP	Α	TO	Blk	Stl	Min
23	Michelle Berry	f	1-6	0-3	0-0	1	4	5	2	2	2	1	0	0	23
33	Adeola Akomolafe	f	3-8	0-0	0-0	4	5	9	4	6	3	0	1	1	34
15	Jayde Woods	g	3-8	0-0	7-7	1	2	3	4	13	2	3	0	0	35
20	Lauren Heard	g	3-14	0-1	5-7	0	4	4	3	11	4	6	0	1	30
25	Kianna Ray	g	6-13	4-10	0-0	0	5	5	4	16	1	2	0	2	40
02	Becky Obinma		0-1	0-0	0-0	0	0	0	3	0	0	1	0	1	7
05	Yummy Morris		1-1	0-0	0-0	1	0	1	1	2	0	1	0	0	3
10	Jaycee Bradley		2-6	1-5	2-3	1	1	2	1	7	1	1	0	1	28
21	Alexandria Crain		0-0	0-0	0-0	0	0	0	0	0	0	0	0	0	0+
	Team					1	0	1				1			
	Totals		19-57	5-19	14-17	9	21	30	22	57	13	16	1	6	200
	1st - FG %: 6-16 37.5% 2nd 3FG %: 0-6 0.0% FT %: 0-0 0.0%	3-5 3-5	28.6% 60.0% 60.0%	3rd: 5-11 2-4 7-7	45.5% 50.0% 100.0%	4th:	4-16 0-4 4-5		25.0% 0.0% 80.0%	Garr	ne: 19-1 5-1 14-1	9	33.3% 26.3% 82.4%		Deadball Rebounds 1.1

Officials: Missy Brooks, Julie Krommenhoek, Beverly Roberts Technical fouls: Baylor-None. TCU-None.

2019-20 Women's Basketball. Round: 0. Baylor vs TCU. Played at Ed and Rae Scho

Score by periods	1st	2nd	3rd	4th	Total
Baylor	16	14	14	22	66
TCU	12	14	19	12	57

Last FG - BU 4th-02:37, TCU 4th-00:52. Largest lead - BU by 11 2nd-06:08, TCU by 2 1st-09:41. BU led for 33:39. TCU led for 02:58. Game was tied for 03:16.

Official Basketball Box Score -- Game Totals -- Final Statistics lowa St. vs Baylor 01/28/20 7:30 pm at Waco, TX

lowa St. 62 • 12-7.4-4 Big 12

				Total	3-Ptr		Re	bound	ls							
##	Player			FG-FGA	FG-FGA	FT-FTA	Off	Def	Tot	PF	TP	Α	TO	Blk	Stl	Min
25	Kristin Scott		С	5-8	3-5	2-5	0	7	7	1	15	0	2	0	1	36
11	Jade Thurmon		g	6-14	1-3	1-2	0	2	2	0	14	4	4	0	0	23
13	Adriana Camber		g	0-3	0-3	0-0	0	3	3	0	0	0	0	0	0	34
24	Ashley Joens		g	3-11	1-4	6-10	1	8	9	2	13	0	1	0	1	40
32	Maggie Espenmiller-M		g	6-11	3-6	2-2	0	0	0	1	17	4	5	0	1	30
01	Madison Wise			1-2	0-1	0-0	0	0	0	1	2	0	0	0	0	13
10	Nia Washington			0-1	0-1	0-0	0	0	0	0	0	0	0	0	0	1
15	Ines Nezerwa			0-6	0-2	1-2	2	1	3	2	1	0	2	1	0	12
31	Morgan Kane			0-0	0-0	0-2	1	1	2	1	0	0	0	1	0	11
	Team						3	2	5							
	Totals			21-56	8-25	12-23	7	24	31	8	62	8	14	2	3	200
	1st - FG %: 6-13 46.2% 3FG %: 0-3 0.0% FT %: 1-2 50.0%	2nd:	5-18 3-10	27.8% 30.0%	3rd: 5-13 3-5 7-10	38.5% 60.0% 70.0%	4th	5-12 2-7 4-11		41.7% 28.6% 36.4%	Game:	21-8 8-2	5	37.5% 32.0% 52.2%		Deadball Rebounds

Baylor 83 • 18-1,7-0 Big 12

			Total	3-Ptr	Rebounds										
##	Player		FG-FGA	FG-FGA	FT-FTA	Off	Def	Tot	PF	TP	Α	TO	Blk	Stl	Min
15	Cox, Lauren	f	7-11	0-0	2-2	3	7	10	4	16	5	0	0	0	30
02	Richards, DiDi	g	4-9	0-0	2-2	5	7	12	3	10	8	2	4	2	38
04	Cooper, Te'a	g	7-18	5-10	0-0	1	2	3	1	19	6	2	0	2	33
12	Ursin, Moon	9	0-4	0-1	2-2	0	3	3	0	2	2	1	0	0	19
20	Landrum, Juicy	9	9-13	4-7	0-0	0	3	3	2	22	3	2	0	0	38
01	Smith, NaLyssa		1-4	0-0	0-0	1	3	4	1	2	0	0	1	0	11
03	Oliver, Trinity		0-0	0-0	0-0	0	0	0	0	0	0	0	0	0	2
11	Oliver, Jordyn		0-2	0-0	0-0	0	0	0	1	0	0	0	0	0	2
22	DeGrate, Erin		0-0	0-0	0-0	0	1	1	0	0	0	0	0	0	2
25	Egbo, Queen		6-11	0-0	0-0	3	5	8	3	12	0	3	2	0	23
51	Bickle, Caitlin		0-1	0-0	0-0	0	0	0	1	0	0	0	0	0	2
	Team					0	2	2							
	Totals		34-73	9-18	6-6	13	33	46	16	83	24	10	7	4	200
	1st - FG %: 9-19 47.4% 3FG %: 4-8 50.0% FT %: 2-2 100.0%	2nd: 11-18 3-5 0-0	61.1% 60.0% 0.0%	3rd: 7-17 2-4 2-2	41.2% 50.0% 100.0%	4th	7-19 0-1 2-2		36.8% 0.0% 00.0%	Gam	ie: 34-7 9-1 6-6	8	46.6% 50.0% 100.0%		Deadball Rebounds 0

Officials: Brenda Pantoja, Michael McConnell, Lisa Jones Technical fouls: Iowa St.-None. Baylor-None.

Attendance: 8627 2019-20 Women's Basketball. Round: 0. Baylor vs Iowa St.. Played at Ferrell Ce

Score by periods	1st	2nd	3rd	4th	Total
Iowa St.	13	13	20	16	62
Baylor	24	25	18	16	83

Last FG - IOWAST 4th-01:45, BU 4th-02:32. Largest lead - IOWAST by 2 1st-09:39, BU by 27 3rd-08:06. IOWAST led for 02:18. BU led for 36:21. Game was tied for 01:21.

Official Basketball Box Score -- Game Totals -- Final Statistics Texas Tech vs Baylor 01/25/20 2:00 pm at Waco, TX

Texas Tech 79 • 13-5,2-5 Big 12

					Total	3-Ptr		Re	bound	ls							
##	Player				FG-FGA	FG-FGA	FT-FTA	Off	Def	Tot	PF	TP	Α	TO	Blk	Stl	Min
20	Brittany Brev	ver		f	10-17	3-6	1-2	5	4	9	4	24	0	1	1	1	35
34	Lexi Gordon			f	5-11	4-10	4-5	1	4	5	3	18	2	2	0	1	40
00	Chrislyn Can	r		g	6-16	2-8	2-2	1	1	2	0	16	7	4	0	4	40
15	Andrayah Ad	lams		g	3-12	1-9	0-0	1	5	6	2	7	2	6	0	1	29
24	Nailah Dillard	d		g	3-9	2-6	1-2	1	1	2	2	9	1	1	0	0	27
02	Sydney Goo	dson			0-0	0-0	1-2	2	5	7	1	1	5	0	0	1	24
35	Alexis Tucke				2-2	0-0	0-0	0	0	0	1	4	0	1	0	0	5
	Team							0	2	2							
	Totals				29-67	12-39	9-13	11	22	33	13	79	17	15	1	8	200
	1st - FG %: 9-20 3FG %: 6-16 FT %: 2-2	45.0% 37.5% 100.0%	2nd:	6-14 3-8 1-2	42.9% 37.5% 50.0%	3rd: 5-15 0-7 4-5	33.3% 0.0% 80.0%	4th	9-18 3-8 2-4		50.0% 37.5% 50.0%	Gam	e: 29- 12- 9-1	39	43.3% 30.8% 69.2%		Deadball Rebounds 1

Baylor 87 • 17-1,6-0 Big 12

				Total	3-Ptr		Re	bound	ls							
##	Player			FG-FGA	FG-FGA	FT-FTA	Off	Def	Tot	PF	TP	Α	TO	Blk	StI	Min
15	Cox, Lauren		f	7-15	0-0	3-3	3	5	8	1	17	3	5	0	2	30
25	Egbo, Queen		С	7-10	0-0	2-4	5	3	8	1	16	2	0	0	3	29
02	Richards, DiDi		g	4-9	0-0	1-2	1	4	5	3	9	8	0	1	2	35
04	Cooper, Te'a		g	6-11	3-6	0-0	0	3	3	1	15	8	4	0	0	38
20	Landrum, Juicy		g	8-12	4-7	0-0	0	7	7	2	20	4	4	1	0	40
03	Oliver, Trinity			0-1	0-0	0-0	1	0	1	0	0	1	0	0	0	3
11	Oliver, Jordyn			0-0	0-0	0-0	0	0	0	2	0	0	0	0	0	4
12	Ursin, Moon			1-3	0-0	1-2	0	2	2	1	3	3	2	0	2	10
22	DeGrate, Erin			2-5	0-0	3-4	1	1	2	2	7	0	1	0	0	9
51	Bickle, Caitlin			0-0	0-0	0-0	0	0	0	0	0	0	0	0	0	2
	Team						1	4	5							
	Totals			35-66	7-13	10-15	12	29	41	13	87	29	16	2	9	200
		57.9% 2nd: 50.0%	9-18 3-4	50.0% 75.0%	3rd: 11-15 2-4	73.3% 50.0%	4th	4-14 0-1		28.6%	Gan	ne: 35-1 7-1		53.0% 53.8%		Deadball Rebounds
	FT%: 3-6 5	50.0%	1-2	50.0%	1-2	50.0%		5-5	1	00.0%		10-	15	66.7%		2.1

Officials: Bryan Enterline, Gina Cross, Dee Kantner Technical fouls: Texas Tech-None. Baylor-None.

Attendance: 7098
2019-20 Women's Basketball. Round: 0. Baylor vs Texas Tech. Played at Ferrell

Score by periods	1st	2nd	3rd	4th	Total		In
Texas Tech	26	16	14	23	79	Points	Paint
Baylor	27	22	25	13	87	TTU BU	40

Last FG - TTU 4th-00:33, BU 4th-02:15. Largest lead - TTU by 3 1st-02:48, BU by 21 4th-07:05. TTU led for 02:49. BU led for 35:26. Game was fied for 01:45.

Score tied - 5 times. Lead changed - 10 times

Official Basketball Box Score -- Game Totals -- Final Statistics Baylor vs Texas 01/31/20 6:00 pm at Austin, TX

Baylor 64 • 19-1,8-0 Big 12

				Total	3-Ptr		Re	bound	ls							
##	Player			FG-FGA	FG-FGA	FT-FTA	Off	Def	Tot	PF	TP	Α	TO	Blk	Stl	Min
01	Smith, NaLyssa		f	1-5	0-0	0-0	0	2	2	0	2	0	2	1	0	11
15	Cox, Lauren		f	5-13	0-0	0-1	2	7	9	4	10	4	2	1	0	34
02	Richards, DiDi		g	6-8	0-0	4-4	2	9	11	4	16	6	2	0	0	39
04	Cooper, Te'a		g	4-14	1-2	4-4	0	4	4	3	13	3	2	0	1	37
20	Landrum, Juicy		g	1-4	1-4	1-2	0	7	7	2	4	3	1	0	0	39
03	Oliver, Trinity			0-0	0-0	0-0	0	0	0	0	0	0	0	0	0	1
11	Oliver, Jordyn			0-1	0-0	0-0	0	0	0	0	0	0	0	0	0	1
12	Ursin, Moon			1-2	0-0	0-0	2	2	4	0	2	0	0	0	0	7
22	DeGrate, Erin			0-0	0-0	0-0	0	0	0	0	0	0	0	0	0	1
25	Egbo, Queen			7-14	0-0	3-7	2	5	7	3	17	0	2	1	1	29
51	Bickle, Caitlin			0-0	0-0	0-0	0	1	1	0	0	0	0	0	0	1
	Team						3	2	5							
	Totals			25-61	2-6	12-18	11	39	50	16	64	16	11	3	2	200
		19.4% 2nd: 13.3%	7-14 0-0	50.0% 0.0%	3rd: 9-13 1-2	69.2% 50.0%	4th	4-17 0-1		23.5% 0.0%	Gam	e: 25-l 2-l		41.0% 33.3%		Deadball Rebounds

Texas 44 • 14-7,6-3 Big 12

			Total	. อ-คแ		. Re	Dound	18							
##	Player		FG-FGA	FG-FGA	FT-FTA	Off	Def	Tot	PF	TP	Α	TO	Blk	Stl	Min
24	Joyner Holmes	f	2-14	0-2	0-2	1	6	7	3	4	1	1	1	3	25
35	Charli Collier	С	1-10	1-3	0-2	3	13	16	2	3	0	1	4	0	34
00	Celeste Taylor	g	2-9	0-2	2-4	2	2	4	2	6	0	2	1	0	34
01	Sug Sutton	g	4-13	0-1	1-5	0	2	2	1	9	1	0	0	2	29
12	Jada Underwood	g	1-2	0-1	1-2	2	1	3	4	3	1	1	0	0	28
04	Isabel Palmer		0-2	0-1	0-0	0	0	0	1	0	0	0	0	0	3
10	Lashann Higgs		3-7	1-3	3-4	0	1	1	0	10	0	0	0	0	19
11	Joanne Allen-Taylor		3-5	3-4	0-0	1	3	4	0	9	0	1	0	1	18
31	Audrey Warren		0-3	0-1	0-0	0	0	0	4	0	0	1	0	1	10
	Team					2	1	3							
	Totals		16-65	5-18	7-19	11	29	40	17	44	3	7	6	7	200
	1st - FG %: 4-16 25.0% 3FG %: 2-5 40.0% FT %: 1-2 50.0%	2nd: 5-17 1-4 2-4	29.4% 25.0% 50.0%	3rd: 2-16 0-6 1-3	12.5% 0.0% 33.3%	4th	5-16 2-3 3-10		31.3% 66.7% 30.0%	Game:	16-1 5-1 7-1	8	24.6% 27.8% 36.8%		Deadball Rebounds

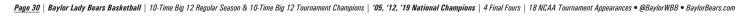
Officials: Amy Bonner, Brian Hall, Tina Napier Technical fouls: Baylor-None. Texas-None.

Attendance: 6456
2019-20 Women's Basketball. Round: 0. Baylor vs Texas. Played at Frank Erwin C

Score by periods	1st	2nd	3rd	4th	Total
Baylor	11	18	23	12	64
Texas	11	13	5	15	44

Last FG - BU 4th-01:13, UT 4th-01:29. Largest lead - BU by 26 4th-05:44, UT by 4 1st-02:12. BU led for 27:38. UT led for 08:20. Game was tied for 04:02.







LADY BEARS GAME NOTES 2019-20





Official Basketball Box Score -- Game Totals -- Final Statistics Kansas vs Baylor 02/05/20 7:00 pm at Waco, TX

Kansas 44 • 12-9,1-9 Big 12

			Total	3-Ptr		Re	bound	is .							
##	Player		FG-FGA	FG-FGA	FT-FTA	Off	Def	Tot	PF	TP	Α	TO	Blk	Stl	Min
04	Mariane De Carvalho	f	1-5	1-5	0-0	0	0	0	1	3	0	4	0	1	24
35	Bailey Helgren	С	0-1	0-0	0-0	0	3	3	4	0	0	1	1	1	26
05	Aniya Thomas	g	5-9	4-7	5-6	1	1	2	2	19	0	2	0	3	28
13	Holly Kersgieter	g	1-7	0-3	0-0	0	1	1	1	2	0	2	0	1	18
15	Zakiyah Franklin	g	2-12	0-4	2-2	0	4	4	4	6	4	6	0	0	32
01	Tina Stephens		3-8	0-1	0-0	0	4	4	3	6	1	4	1	2	26
10	Emma Merriweather		0-2	0-0	1-4	1	4	5	1	1	0	1	2	1	14
11	Niccolly Ramalho		0-0	0-0	0-0	0	0	0	1	0	1	0	0	0	11
21	Brooklyn Mitchell		2-8	1-3	2-3	0	1	1	2	7	3	4	0	2	21
	Team					1	3	4							
	Totals		14-52	6-23	10-15	3	21	24	19	44	9	24	4	11	200
	1st - FG %: 3-10 30.0% 3FG %: 1-2 50.0%	2nd: 3-16 1-7	18.8%	3rd: 3-11 2-6	27.3% 33.3%	4th	: 5-15 2-8		33.3% 25.0%	Game:	14-5		26.9% 26.1%		Deadball Rebounds
	FT %: 0-2 0.0%	3-4	75.0%	4-5	80.0%		3-4		75.0%		10-	15	66.7%		3

Baylor 97 • 20-1,9-0 Big 12

			Total	3-Ptr		Re	bound	ls							
##	Player		FG-FGA	FG-FGA	FT-FTA	Off	Def	Tot	PF	TP	Α	TO	Blk	Stl	Min
01	Smith, NaLyssa	f	10-11	0-0	3-3	4	6	10	1	23	0	0	0	2	19
15	Cox, Lauren	f	2-8	0-0	0-0	1	4	5	2	4	7	0	3	3	20
02	Richards, DiDi	9	4-5	0-0	0-0	0	3	3	0	8	7	3	0	1	18
04	Cooper, Te'a	9	6-10	3-7	0-0	0	2	2	2	15	2	1	1	2	21
20	Landrum, Juicy	9	2-4	2-3	0-0	0	2	2	0	6	3	1	0	1	17
03	Oliver, Trinity		3-6	0-0	1-1	4	3	7	1	7	1	1	0	1	20
11	Oliver, Jordyn		4-7	0-1	1-5	0	1	1	2	9	2	3	1	2	18
12	Ursin, Moon		4-9	1-2	2-2	0	5	5	1	11	2	3	1	2	23
22	DeGrate, Erin		2-5	0-0	0-0	1	3	4	1	4	0	1	0	0	18
25	Egbo, Queen		3-6	0-0	4-10	4	7	11	1	10	0	1	0	0	17
51	Bickle, Caitlin		0-1	0-0	0-0	0	0	0	2	0	0	1	0	0	9
	Team					2	1	3							
	Totals		40-72	6-13	11-21	16	37	53	13	97	24	15	6	14	200
	1st - FG %: 11-20 55.0% 3FG %: 2-4 50.0% FT %: 4-4 100.0%	2nd: 7-17 0-2 4-6	41.2% 0.0% 66.7%	3rd: 14-19 3-5 1-6	73.7% 60.0% 16.7%	4th	8-16 1-2 2-5		50.0% 50.0% 40.0%	Gam	ie: 40-1 6-1 11-1	3	55.6% 46.2% 52.4%		Deadball Rebounds 5

Officials: Mark Zentz,Felicia Grinter,Beverly Roberts Technical fouls: Kansas-None. Baylor-None.

Attendance: 8265 2019-20 Women's Basketball. Round: 0. Baylor vs Kansas. Played at Ferrell Cent

Score by periods	1st	2nd	3rd	4th	Total		In	Off	2nd	Fast
Kansas	7	10	12	15	44	Points	Paint	T/O	Chance	Break
Baylor	28	18	32	19	97	KU BU	12 56	15 35	18	27

Last FG - KU 4th-01:16, BU 4th-00:59. Largest lead - KU None, BU by 55 4th-04:01. KU led for 00:00. BU led for 38:54. Game was tied for 01:06.

Official Basketball Box Score -- Game Totals -- Final Statistics TCU vs Baylor 02/12/20 7:00 pm at Waco, TX

TCU 62 • 17-5.8-3 Big 12

	0 02 11-0,0-0 Dig 12														
			Total	3-Ptr		Re	bound	ls .							
##	Player		FG-FGA	FG-FGA	FT-FTA	Off	Def	Tot	PF	TP	Α	TO	Blk	Stl	Min
33	Adeola Akomolafe	f	0-4	0-0	1-2	0	2	2	3	1	3	2	0	0	23
10	Jaycee Bradley	g	0-1	0-1	0-0	0	0	0	1	0	0	2	0	0	13
15	Jayde Woods	g	3-9	0-0	5-10	1	1	2	3	11	1	2	0	0	31
20	Lauren Heard	g	3-15	0-2	8-10	0	5	5	2	14	2	4	0	3	31
25	Kianna Ray	g	2-10	1-5	0-0	0	4	4	5	5	0	3	1	3	34
01	Ryann Payne		1-3	0-1	2-2	0	0	0	1	4	0	0	0	1	8
02	Becky Obinma		0-0	0-0	0-0	0	- 1	1	0	0	0	1	0	0	4
05	Yummy Morris		4-6	0-0	1-1	2	1	3	4	9	1	1	0	0	18
11	Madi Puli		0-0	0-0	0-0	0	0	0	0	0	0	0	0	0	2
13	Tavy Diggs		0-0	0-0	0-0	0	1	- 1	0	0	0	0	0	0	4
21	Alexandria Crain		0-0	0-0	0-0	0	0	0	0	0	0	0	0	0	2
23	Michelle Berry		6-8	3-3	0-0	2	1	3	0	15	1	1	0	0	27
31	Ella Hellessey		1-2	1-1	0-0	0	0	0	1	3	0	0	0	0	3
	Team					7	1	8							
	Totals		20-58	5-13	17-25	12	17	29	20	62	8	16	1	7	200
	3FG %: 1-3 33.3% 3	-13 3-5 1-6	53.8% 60.0% 66.7%	3rd: 3-14 0-2 5-7	21.4% 0.0% 71.4%	4th	5-15 1-3 6-9		33.3% 33.3% 66.7%	Game	20- 5-1 17-	3	34.5% 38.5% 68.0%		Deadball Rebounds 4

Baylor 81 • 22-1,11-0 Big 12

			Total	3-Ptr		Re	bound	ls .							
##	Player		FG-FGA	FG-FGA	FT-FTA	Off	Def	Tot	PF	TP	Α	TO	Blk	Stl	Min
01	Smith, NaLyssa	f	5-7	0-0	2-2	4	9	13	1	12	0	2	0	1	27
15	Cox, Lauren	f	7-11	0-0	2-2	3	7	10	2	16	6	3	5	0	35
02	Richards, DiDi	g	4-10	0-0	9-10	2	1	3	2	17	9	4	0	3	38
04	Cooper, Te'a	g	1-7	1-5	0-0	0	0	0	4	3	2	4	1	2	25
20	Landrum, Juicy	g	2-6	1-4	2-2	1	3	4	4	7	4	0	0	0	24
03	Oliver, Trinity		0-1	0-0	0-0	0	0	0	0	0	0	0	0	0	6
11	Oliver, Jordyn		0-0	0-0	0-0	0	0	0	1	0	0	- 1	0	0	2
12	Ursin, Moon		4-6	1-2	2-2	0	0	0	2	11	2	0	0	0	18
22	DeGrate, Erin		0-1	0-0	0-0	0	0	0	1	0	0	0	0	0	2
25	Egbo, Queen		7-8	0-0	1-1	0	5	5	0	15	0	- 1	2	2	21
51	Bickle, Caitlin		0-0	0-0	0-0	0	0	0	0	0	0	0	0	0	2
	Team					0	3	3				- 1			
	Totals		30-57	3-11	18-19	10	28	38	17	81	23	16	8	8	200
	1st - FG %: 7-21 33.3% 3FG %: 1-4 25.0% FT %: 2-2 100.0%	2nd: 9-13 1-2 0-0	69.2% 50.0% 0.0%	3rd: 7-11 1-4 7-8	63.6% 25.0% 87.5%	4th	7-12 0-1 9-9		58.3% 0.0% 00.0%	Gam	e: 30-8 3-1 18-1	1	52.6% 27.3% 94.7%		Deadball Rebounds 1,2

Officials: Michael McConnell,Brian Hall,Gina Cross Technical fouls: TCU-None. Baylor-None. Attendance: 8271 2019-20 Women's Basketball. Round: 0. Baylor vs TCU. Played at Ferrell Center.

Score by periods	1st	2nd	3rd	4th	Total		In	Off	2nd	Fast
TCU	13	21	11	17	62	Points TCU	Paint	T/O	Chance	Break
Baylor	17	19	22	23	81	BU	26 48	18	16	4
							40	10	10	-

Score tied - 0 times. Lead changed - 1 time.

Official Basketball Box Score -- Game Totals -- Final Statistics Baylor vs Kansas St. 02/08/20 2:00 pm at Manhattan, KS

Baylor 54 • 21-1,10-0 Big 12

Du	yioi o+ 21-1,10-0 Dig 12														
			Total	3-Ptr		Re	bound	ls							
##	Player		FG-FGA	FG-FGA	FT-FTA	Off	Def	Tot	PF	TP	Α	TO	Blk	Stl	Min
01	Smith, NaLyssa	f	3-5	0-0	4-4	1	3	4	5	10	1	0	0	0	18
15	Cox, Lauren	f	3-10	0-0	0-0	2	5	7	2	6	3	1	2	1	38
02	Richards, DiDi	g	4-12	0-0	0-0	0	6	6	3	8	4	6	1	2	32
04	Cooper, Te'a	g	3-17	1-3	1-2	2	3	5	0	8	1	1	0	1	36
20	Landrum, Juicy	g	5-8	1-1	0-0	0	7	7	2	11	4	1	0	2	37
12	Ursin, Moon		1-2	0-0	0-2	1	2	3	1	2	0	0	0	1	15
22	DeGrate, Erin		1-1	0-0	0-0	0	0	0	0	2	0	1	0	0	5
25	Egbo, Queen		2-4	0-0	1-2	3	4	7	3	5	0	0	1	0	13
51	Bickle, Caitlin		1-1	0-0	0-0	1	2	3	0	2	1	0	0	0	6
	Team					0	1	1							
	Totals		23-60	2-4	6-10	10	33	43	16	54	14	10	4	7	200
	1st - FG %: 4-13 30.8% 3FG %: 0-0 0.0%	2nd: 8-19 2-2	42.1% 100.0%	3rd: 7-13 0-1	53.8%	4th	4-15 0-1		26.7%	Gam	ie: 23-i		38.3% 50.0%		Deadball
	3FG %: U-U U.U%	2-2	100.0%	0-1	0.0%		0-1		0.0%		2-		50.0%		Rebounds

···	11545 61. 40 10 11,4 0 0	·9 ·-													
			Total	3-Ptr		Re	bound	ls							
##	Player		FG-FGA	FG-FGA	FT-FTA	Off	Def	Tot	PF	TP	Α	TO	Blk	Stl	Min
11	Peyton Williams	f	5-11	0-2	2-3	3	5	8	1	12	2	4	1	2	38
25	Jasauen Beard	f	0-10	0-4	0-0	1	6	7	1	0	0	1	0	0	28
50	Ayoka Lee	С	4-14	0-0	6-6	5	7	12	3	14	0	0	2	1	28
03	Angela Harris	g	2-11	0-4	1-3	2	5	7	2	5	5	3	2	0	36
43	Christianna Carr	9	2-12	0-6	3-3	2	0	2	0	7	0	0	0	1	23
01	Savannah Simmons		0-2	0-2	0-2	0	1	1	1	0	0	1	0	0	16
02	Cymone Goodrich		0-0	0-0	0-0	0	1	1	0	0	2	0	0	0	9
13	Laura Macke		0-0	0-0	2-2	0	0	0	1	2	0	0	0	0	8
24	Emilee Ebert		0-0	0-0	0-0	0	1	1	0	0	0	0	0	0	8
44	Emma Chapman		0-1	0-0	0-0	0	0	0	0	0	0	1	0	0	6
	Team					3	2	5				2			
	Totals		13-61	0-18	14-19	16	28	44	9	40	9	12	5	4	200
	1st - FG %: 4-19 21.1% 3FG %: 0-4 0.0% FT %: 0-1 0.0%	2nd: 2-9 0-1 6-9	22.2% 0.0% 66.7%	3rd: 4-17 0-5 2-2	23.5% 0.0% 100.0%	4th	3-16 0-8 6-7		18.8% 0.0% 85.7%	Game:	13-1 0-1 14-	8	21.3% 0.0% 73.7%		Deadball Rebounds 4

Officials: Chaney Muench, Roy Gulbeyan, Dee Kantner Technical fouls: Baylor-None. Kansas St.-None. Atlendance: 3505 2019-20 Women's Basketball. Round: 0. Baylor vs Kansas St.. Played at Bramlage

Score by periods	1st	2nd	3rd	4th	Total
Baylor	13	18	15	8	54
Kansas St.	8	10	10	12	40

Last FG - BU 4th-01:39, KSTATE 4th-06:09. Largest lead - BU by 21 3rd-02:25, KSTATE by 2 2nd-07:16. BU led for 36:16. KSTATE led for 00:27. Game was tied for 03:17.

Score tied - 3 times. Lead changed - 2 times.

Official Basketball Box Score -- Game Totals -- Final Statistics Baylor vs Oklahoma St. 02/15/20 7:00 pm at Stillwater, OK

Baylor 69 • 23-1,12-0 Big 12

		-		Total	3-Ptr		Re	bound	ls							
##	Player			FG-FGA	FG-FGA	FT-FTA	Off	Def	Tot	PF	TP	Α	TO	Blk	Stl	Min
01	Smith, NaLyssa		f	1-7	0-0	4-4	2	9	11	2	6	0	1	0	2	31
15	Cox, Lauren		f	4-11	0-0	0-0	1	2	3	4	8	1	1	4	1	22
02	Richards, DiDi		g	2-7	0-0	4-4	1	3	4	1	8	5	2	0	4	36
12	Ursin, Moon		g	3-4	0-1	0-0	0	3	3	0	6	0	0	0	- 1	14
20	Landrum, Juicy		g	5-10	1-4	1-2	0	3	3	2	12	5	1	0	2	33
03	Oliver, Trinity			0-0	0-0	0-0	0	0	0	1	0	0	1	0	0	7
04	Cooper, Te'a			6-10	0-1	3-5	1	7	8	0	15	1	2	0	4	24
11	Oliver, Jordyn			1-2	0-0	0-0	1	1	2	0	2	1	0	0	0	3
22	DeGrate, Erin			0-3	0-0	0-0	1	0	1	0	0	0	0	0	0	3
25	Egbo, Queen			4-7	0-0	2-2	1	4	5	2	10	0	2	2	0	19
51	Bickle, Caitlin			1-1	0-0	0-0	1	2	3	1	2	0	0	0	0	8
	Team						0	2	2							
	Totals			27-62	1-6	14-17	9	36	45	13	69	13	10	6	14	200
	3FG %: 0-1 0	.0% 1	14 -2 -9	57.1% 50.0% 77.8%	3rd: 7-18 0-2 2-2	38.9% 0.0% 100.0%	4th	6-16 0-1 0-0		37.5% 0.0% 0.0%	Gam	e: 27-1 1-1 14-	6	43.5% 16.7% 82.4%		Deadball Rebounds 0

Oklahoma St. 42 • 14-11.5-8 Big 12

			Total	3-Ptr		Re	bound	s							
##	Player		FG-FGA	FG-FGA	FT-FTA	Off	Def	Tot	PF	TP	Α	TO	Blk	Stl	Min
01	Kassidy De Lapp	f	1-2	0-0	1-2	0	3	3	3	3	0	3	0	0	13
04	Natasha Mack	f	3-12	0-0	1-2	1	14	15	2	7	0	1	4	3	33
12	Vivian Gray	f	7-16	2-6	3-4	0	2	2	1	19	0	6	0	1	37
21	Ja'Mee Asberry	g	1-9	0-4	0-0	0	0	0	0	2	1	1	0	0	28
33	Clitan de Sousa	g	1-3	0-0	0-0	0	0	0	3	2	2	0	0	0	17
03	Micah Dennis		0-2	0-0	0-0	0	1	1	1	0	1	0	0	0	9
10	Bryn Gerlich		2-4	2-3	0-0	0	1	- 1	0	6	1	1	0	0	8
11	Bigue Sarr		1-3	0-0	1-2	0	1	1	2	3	0	1	0	0	6
23	Lauren Fields		0-0	0-0	0-2	0	0	0	- 1	0	1	3	0	0	19
25	Abbie Winchester		0-2	0-0	0-0	1	3	4	3	0	0	1	1	0	17
30	Sara Rodrigues		0-1	0-0	0-0	1	0	1	0	0	0	1	1	0	11
34	Olivia Gray		0-0	0-0	0-0	0	0	0	0	0	0	0	0	0	2
	Team					3	4	7				1			
	Totals		16-54	4-13	6-12	6	29	35	16	42	6	19	6	4	200
	1st - FG %: 4-12 33.3% 3FG %: 0-2 0.0% FT %: 1-2 50.0%	2nd: 3-16 2-3 1-2	18.8% 66.7% 50.0%	3rd: 4-10 0-2 1-5	40.0% 0.0% 20.0%	4th	5-16 2-6 3-3		31.3% 33.3% 00.0%	Game	: 16- 4-1 6-1	3	29.6% 30.8% 50.0%		Deadball Rebounds 2

Officials: Marty Cook, Tina Napier, Dee Kantner Technical fouls: Baylor-None. Oklahoma St.-None.

Attendance: 2818 2019-20 Women's Basketball. Round: 0. Baylor vs Oklahoma St.. Played at Gallag

Score by periods	1st	2nd	3rd	4th	Total]	In	Off	2
Baylor	17	24	16	12	69	Points	Paint	T/O	Chi
Oklahoma St.	9	9	9	15	42	BU OSU	46 18	8	

Last FG - BU 4th-02:07, OSU 4th-00:16. Largest lead - BU by 35 4th-02:07, OSU None. BU led for 39:40. OSU led for 00:00. Game was tied for 00:20.

Score tied - 0 times. Lead changed - 0 times

Baylor Lady Bears Basketball | 10-Time Big 12 Regular Season & 10-Time Big 12 Tournament Champions | '05, '12, '19 National Champions | 4 Final Fours | 18 NCAA Tournament Appearances • @BaylorWBB • BaylorBears.com | Page 31







LADY BEARS GAME NOTES 2019-20





2019-20 BOX SCORES

Official Basketball Box Score -- Game Totals -- Final Statistics Baylor vs Texas Tech 02/18/20 7:00 pm at Lubbock, TX

Baylor 77 • 24-1,13-0 Big 12

			Total	3-Ptr		Re	bound	IS							
##	Player		FG-FGA	FG-FGA	FT-FTA	Off	Def	Tot	PF	TP	Α	TO	Blk	Stl	Min
01	Smith, NaLyssa	f	6-10	0-0	1-3	1	8	9	3	13	0	2	0	1	21
15	Cox, Lauren	f	5-8	0-0	3-4	0	7	7	4	13	5	0	3	1	37
02	Richards, DiDi	g	3-9	0-0	3-4	2	6	8	0	9	5	1	1	0	38
04	Cooper, Te'a	9	3-9	1-3	4-6	2	0	2	2	11	7	4	0	3	38
20	Landrum, Juicy	9	8-15	1-4	2-2	0	4	4	1	19	4	1	0	2	40
12	Ursin, Moon		0-2	0-1	0-0	0	0	0	1	0	0	0	0	1	6
25	Egbo, Queen		6-9	0-0	0-0	1	3	4	3	12	0	0	0	0	19
51	Bickle, Caitlin		0-0	0-0	0-0	0	0	0	0	0	1	0	0	0	1
	Team					1	0	1							
	Totals		31-62	2-8	13-19	7	28	35	14	77	22	8	4	8	200
	1st - FG %: 10-19 52.69 3FG %: 0-3 0.09 FT %: 3-4 75.09	% 1-3	46.7% 33.3% 0.0%	3rd: 6-16 0-1 2-4	37.5% 0.0% 50.0%	4th	: 8-12 1-1 8-10	- 1	66.7% 100.0% 80.0%	Gam	e: 31-6 2-8 13-1	3	50.0% 25.0% 68.4%		Deadball Rebounds 7

Texas Tech 62 • 15-9,4-9 Big 12

			Total	3-Ptr		Re	bound	IS							
##	Player		FG-FGA	FG-FGA	FT-FTA	Off	Def	Tot	PF	TP	Α	TO	Blk	Stl	Min
20	Brittany Brewer	f	7-16	0-2	5-6	4	10	14	4	19	0	5	5	0	38
34	Lexi Gordon	f	6-12	3-5	2-2	2	2	4	2	17	4	0	0	0	34
00	Chrislyn Carr	g	4-12	3-8	0-0	1	3	4	3	11	2	4	0	1	34
02	Sydney Goodson	9	3-7	1-5	2-2	1	2	3	4	9	0	1	0	2	36
15	Andrayah Adams	g	2-10	0-6	0-0	0	3	3	3	4	5	2	0	0	34
03	Maka Jackson		0-0	0-0	0-0	0	0	0	0	0	0	0	0	0	0+
05	Jo'Nah Johnson		0-1	0-1	0-0	1	0	1	2	0	1	1	0	0	11
24	Nailah Dillard		0-2	0-1	0-0	0	0	0	1	0	0	1	0	0	6
33	Emma Villas-Gomis		0-0	0-0	0-0	0	0	0	0	0	0	0	0	0	0+
35	Alexis Tucker		0-1	0-0	2-4	1	1	2	1	2	1	0	0	0	7
	Team					3	2	5				1			
	Totals		22-61	7-28	11-14	13	23	36	20	62	13	15	5	3	200
	1st - FG %: 7-17 41.2%	2nd: 6-18	33.3%	3rd: 7-15	46.7%	4th			18.2%	Gam			36.1%		Deadball
	3FG %: 3-10 30.0% FT %: 3-3 100.0%	2-6 2-3	33.3% 66.7%	2-7 0-2	28.6% 0.0%		0-5 6-6	1	0.0%		7-2 11-1		25.0% 78.6%	-	Rebounds 1

Officials: Doug Knight,Eric Brewton,Beverly Roberts
Technical fouls: Baylor-None. Texas Tech-None.
Altendance: 203.
2019-20 Women's Basketball. Round: 0. Baylor vs Texas Tech. Played at United S

Score by periods	1st	2nd	3rd	4th	Total
Baylor	23	15	14	25	77
Texas Tech	20	16	16	10	62

Score tied - 6 times. Lead changed - 10 times.

Last FG - BU 4th-00:34, TTU 4th-04:12. Largest lead - BU by 15 4th-00:34, TTU by 3 1st-08:34. BU led for 28:40. TTU led for 08:43. Game was tied for 02:37.





Page 32 | Baylor Lady Bears Basketball | 10-Time Big 12 Regular Season & 10-Time Big 12 Tournament Champions | '05, '12, '19 National Champions | 4 Final Fours | 18 NCAA Tournament Appearances • @BaylorWBB • BaylorBears.com