
# BAYLOR



Follow Baylor Basketball on Twitter, Instagram and Facebook: @BaylorMBB

GAME 2

16/18 BAYLOR (1-0, 0-0 Big 12) vs. RV/RV WASHINGTON (0-0, 0-0 Pac-12)



Nov. 8, 2019 • 8:30 p.m. CT • Watch: ESPN and ESPN App • Listen: ESPN Central Texas & TuneIn App Anchorage, Alaska • Alaska Airlines Center (5,000) • Social Media: @BaylorMBB | #SicEm | #1TGF

#### MEDIA INFORMATION

TV: ESPN and ESPN App

**Talent:** Dan Shulman (pxp), Jay Bilas (analyst), Seth Greenberg (sideline)

BU Radio: Baylor-IMG College / ESPN Central Texas Talent: Pat Nunley (pxp), David Kaye (analyst) Satellite Radio: Sirius 83, XM 83, Internet 83 Social Media: @BaylorMBB | #SicEm | #1TGF All-Time Series Washington leads 2-1

Waco Never met
Seattle Washington leads 2-0
Neutral Baylor leads 1-0
Drew Era Never met

**First Meeting** 3/19/48 – BU 64-62 (Kansas City) **Last Meeting** 12/10/55 – UW 80-68 (Seattle)

#### 2019-20 SCHEDULE & RESULTS

| 20.   |       |       |                                      |                  |           |
|-------|-------|-------|--------------------------------------|------------------|-----------|
| DATE  | BU    | OPP   | OPPONENT                             | TV               | TIME      |
| N5    | 16/18 | _     | CENTRAL ARKANSAS                     | 0                | W, 105-61 |
| N8    | 16/18 | rv/rv | vs. Washington <sup>1</sup>          | ESPN             | 8:30 p.m. |
| N15   | _     | _     | TEXAS STATE                          | Big 12 Now/ESPN+ | 8 p.m.    |
| N21   | _     | _     | vs. Ohio <sup>2</sup>                | ESPN2            | 3:30 p.m. |
| N22   | _     | _     | vs. TBD <sup>2</sup>                 | ESPNU/NEWS       | TBD       |
| N24   | _     | -     | vs. TBD <sup>2</sup>                 | ESPN/2/U         | TBD       |
| D3    | _     | _     | MDEASTERN SHORE                      | Big 12 Now/ESPN+ | 6:30 p.m. |
| D7    | _     | _     | ARIZONA                              | ESPNU            | 11 a.m.   |
| D10   | _     | _     | BUTLER <sup>3</sup>                  | ESPN2            | 8 p.m.    |
| D18   | _     | _     | vs. UT-Martin <sup>4</sup>           | ESPNU            | 9 p.m.    |
| D30   | _     | -     | JACKSON STATE                        | Big 12 Now/ESPN+ | TBD       |
| J4    | _     | _     | • TEXAS                              | ESPN2            | 7 p.m.    |
| J7    | _     | _     | <ul> <li>at Texas Tech</li> </ul>    | ESPN/2/U         | 8 p.m.    |
| J11   | _     | _     | <ul> <li>at Kansas</li> </ul>        | CBS              | 12 p.m.   |
| J15   | _     | _     | <ul> <li>IOWA STATE</li> </ul>       | Big 12 Now/ESPN+ | 7 p.m.    |
| J18   | _     | _     | • at Oklahoma State                  | ESPN/2/U         | 11 a.m.   |
| J20   | _     | _     | <ul> <li>OKLAHOMA</li> </ul>         | ESPN             | 8 p.m.    |
| J25   | _     | _     | at Florida <sup>5</sup>              | ESPN             | 7 p.m.    |
| J29   | _     | _     | • at Iowa State                      | ESPN2/U          | 8 p.m.    |
| F1    | _     | _     | • TCU                                | ESPN2            | 3 p.m.    |
| F3    | _     | _     | <ul> <li>at Kansas State</li> </ul>  | ESPN2            | 8 p.m.    |
| F8    | _     | _     | <ul> <li>OKLAHOMA STATE</li> </ul>   | ESPN2            | 5 p.m.    |
| F10   | _     | _     | <ul><li>at Texas</li></ul>           | ESPN/2           | 8 p.m.    |
| F15   | _     | _     | <ul> <li>WEST VIRGINIA</li> </ul>    | Big 12 Now/ESPN+ | 3 p.m.    |
| F18   | _     | _     | <ul> <li>at Oklahoma</li> </ul>      | ESPN/2/U         | 8 p.m.    |
| F22   | _     | _     | <ul> <li>KANSAS</li> </ul>           | ESPN/2           | 11 a.m.   |
| F25   | _     | _     | <ul> <li>KANSAS STATE</li> </ul>     | Big 12 Now/ESPN+ | 7 p.m.    |
| F29   | _     | -     | • at TCU                             | ESPN/2/U         | 1 p.m.    |
| M2    | _     | _     | • TEXAS TECH                         | ESPN             | 8 p.m.    |
| M7    | _     | _     | <ul> <li>at West Virginia</li> </ul> | Big 12 Now/ESPN+ | 12 p.m.   |
| M11-1 | 4     |       | Big 12 Championship <sup>6</sup>     | ESPN/2/U         | TBD       |

#### **SCHEDULE KEY**

1 – Armed Forces Classic (Anchorage); 2 – Myrtle Beach Invitational (Conway, S.C.); 3 – Big East/Big 12 Battle (Waco, Texas); 4 – The Battleground 2k19 (Houston); 5 – Big 12/SEC Challenge (Gainesville, Fla.); 6 – Big 12 Championship (Kansas City) Rankings: AP/Coaches; All times Central

# BAYLOR ATHLETICS COMMUNICATIONS DAVID KAYE Assistant AD

254-709-5147 • David Kaye@baylor.edu

#### STORY LINES

- Baylor faces off against Washington in the 2019 Armed Forces Classic in Anchorage, Alaska.
- The Bears are 1-2 all-time against UW, but the teams haven't met since December 10, 1955.
- Baylor is 11-4 against Pac-12 teams during the Drew era (1-0 vs. Arizona, 4-0 vs. Arizona State, 2-1 vs. Colorado, 2-1 vs. Oregon, 1-0 vs. USC and 1-2 vs. Washington State).
- BU won its season-opener vs. UCA 105-61, draining 18 3-pointers, the 2nd-most in program history.
- Jared Butler had 30 points and made 8-of-12 treys vs. UCA, while MaCio Teague added 18 points and 10 rebounds in his BU debut, Devonte Bandoo added 15 points and Freddie Gillespie had 14.
- Baylor is coming off its 10th 20-win season in the last 12 years. The Bears were a No. 9 seed in the 2019 NCAA Tournament, where they knocked of Syracuse before falling to No. 1 seed Gonzaga.
- The game will be televised by ESPN with Dan Shulman, Jay Biles and Seth Greenberg calling the action.
- BU is No. 16 in the Preseason AP Top 25, tied for the 2nd-best preseason ranking in program history.
- Baylor has been in the Preseason AP Top 25 in 7 of 10 seasons since its first preseason ranking in 2010-11.
- Head coach Scott Drew is in his 17th season in Waco and is BU's all-time wins leader (317-209).
- Baylor returned 9 players with at least 26 games of Division I experience, including a pair of transfers
  who started in their BU debuts after sitting out last season Davion Mitchell and MaCio Teague.
- BU returned 8 letterwinners from last season, including 5 players who made at least 7 starts Mark
   Vital (34), Jared Butler (21), Tristan Clark (14), Freddie Gillepsie (11) and Devonte Bandoo (7).
- BU also returns sophomores Matthew Mayer and Flo Thamba and senior Obim Okeke.
- BU was picked 2nd in the Big 12 Preseason Coaches Poll, tying the highest in program history (2012-13). The Bears were picked 9th in last year's poll, but overcame a multitude of injuries to finish in 4th place.
- BU has advanced to the postseason in 8 straight seasons, tied as the nation's 10th-longest active streak.
- Baylor's streak of 11 consecutive seasons ranked was snapped last season, but the Bears have now been ranked in 12 of 13 seasons since 2007-08. BU was ranked only twice prior to the Drew era.
- Baylor is 37-10 in games against non-Big 12 teams over the last 4 seasons since 2016-17.
- Drew is coaching his 527th game at Baylor (317-209). His .603 winning percentage is best in BU history among coaches with 40+ games, and his teams have a .669 winning percentage since 2007-08 (283-140).
- Baylor is 46-4 in regular-season non-conference games against unranked teams since December 2014.
- Baylor has posted a combined 146-33 record in November and December games during the Drew era, including a 64-10 mark in November and December games since 2013.
- BU has ranked top-10 nationally in offensive rebounding pct. in 6 straight seasons (No. 2 last year).
- BU has been top-25 nationally in adj. offensive efficiency in 7 of the last 8 seasons (No. 20 last year).
- Five of Baylor's 12 active players have used a redshirt year at Baylor, and the Bears have two more
  players sitting out this season as redshirts Adam Flagler and Jonathan Tchamwa Tchatchoua.
- Davion Mitchell takes over as Baylor's starting point guard replacing Makai Mason. Eight of Baylor's
  nine starting point guards during the Drew era have earned All-Big recognition (14 of last 15 seasons).

#### **TEAM INFORMATION** BAYLOR 2019-20 STATS YR PPG RPG APG NAME **MPG** BAYLOR (1-0, 0-0 Big 12) 12 G Jared Butler So. 30.0 4.0 5.0 28.0 Ranking 16th - AP. 18th - Coaches MaCio Teague<sup>1</sup> **RJr.** 18.0 10.0 3.0 29.0 31 G **Head Coach** Scott Drew (Butler, 1993) **Devonte Bandoo** Sr. 15.0 3.0 26.0 **Career Record** 337-220 (18th season) 33 F Freddie Gillespie **RSr.** 14.0 7.0 2.0 26.0 317-209 (17th season) **BU Record** 24 **Matthew Mayer** So. 8.0 2.0 ηn 14.0 vs. UW 0-0 45 G Davion Mitchell<sup>2</sup> RSo. 7.0 1.0 5.0 24.0 Mark Vital 5.0 1.0 19.0 WASHINGTON (0-0, 0-0 Pac-12) 11 F RJr. 6.0 0 F Flo Thamba So. 4.0 5.0 11.0 Ranking RV-26th - AP. RV-28th - Coaches 25 F Tristan Clark Jr. 3.0 4.0 2.0 16.0 **Head Coach** Mike Hopkins (Syracuse, 1993) 15 G Nhim Nkeke Sr nη 2 N 2 N 4 N 52-47 (4th season) **Career Record Jackson Moffatt** RFr. 0.0 1.0 0.0 3.0 48-22 (3rd season) **UW Record** 5 F **Jordan Turner** Fr. vs. Baylor 0-0 \* - blocks per game Ashley Walker - awalker1@uw.edu

#### GAME 2 - vs. WASHINGTON

#### **PRONUNCIATIONS**

John JAKUS JAYK-us Matthew MAYER MYE-er DAVION Mitchell DAY-vee-ahn

OBIM OKEKE OH-bihm oh-KAY-kay

Jonathan TCHAMWA TCHATCHOUA

CHAWM-wuh CHAT-chew-wuh

MACIO Teague may-SEE-oh Mark VITAL VYE-tuhl

#### **PARTICIPATION**

#### **CONSECUTIVE STARTS (ACTIVE STREAKS)**

20 Jared Butler

#### **CONSECUTIVE GAMES PLAYED**

60 Mark Vital

35 Devonte Bandoo, Jared Butler

30 Flo Thamba

21 Freddie Gillespie

5 Matthew Mayer

MaCio Teague, Davion Mitchell,

Jackson Moffatt, Obim Okeke, Tristan Clark

#### **CAREER STARTS**

67 MaCio Teague (66 at UNC Asheville)

52 Mark Vital

45 Tristan Clark

35 Freddie Gillespie (23 at Carleton)

22 Jared Butler

7 Devonte Bandoo

1 Davion Mitchell

#### **CAREER GAMES PLAYED (NCAA)**

68 MaCio Teague (67 at UNC Asheville)

68 Mark Vital

58 Freddie Gillespie (31 at Carleton)

49 Tristan Clark

35 Davion Mitchell (34 at Auburn)

35 Devonte Bandoo

35 Jared Butler

34 Matthew Mayer

34 Flo Thamba

17 Obim Okeke

1 Jackson Moffatt

#### **BAYLOR IN THE RANKINGS**

| WEEK      | W/L | AP         | COACHES    |
|-----------|-----|------------|------------|
| Preseason | 0-0 | 16th (523) | 18th (228) |

#### **QUICK HITS**

- BU is 41-72 against AP-ranked teams since 2007-08 after going 0-27 in Drew's first 4 rebuilding seasons.
- Baylor is 12-23 against AP Top 10 teams since March 2012. BU started the Drew era 1-26 vs. top-10.
- Baylor has defeated 7 top-10 teams in the last 3 seasons, including a 6-3 mark vs. top-10 teams in Waco.
- Baylor is 31-3 when leading at halftime over the last 3 seasons since 2017-18.
- Baylor has won 89% of its games when leading at the half since 2011-12 (149-19).
- Baylor has won 20+ games in 10 of the last 12 seasons after recording only three 20-win seasons in the previous 100 years of Baylor Basketball (1946, 1948, 1988).
- The Bears are one of 11 programs to win 18+ games in every year since 2008.
- Baylor is 1 of 14 teams nationally to appear in every postseason since 2012 (6 NCAAs, 2 NITs).
- BU is 89-20 since 2015-16 when leading at any point in the 2nd half of a game (20-5 last season).
- Baylor is 192-93 over the last 9 seasons, averaging 24 wins per season since 2012.
- Baylor's 192 wins since 2011-12 are second-most in the Big 12 behind only Kansas (236).
- Baylor is 283-140 since 2007-08, the first year Drew's staff had a full allotment of scholarships.
- Baylor is 5-1 all-time in Big 12/SEC Challenges, the best record of any team in either league.
- Baylor has the nation's 11th-longest active streak with at least one 3-point FG made in 904 straight games the
  last time Baylor failed to make a 3-pointer was more than 29 years ago, on Feb. 21, 1990 vs. Texas Tech (0-8).
- BU has recorded double-digit non-conference wins in 11 of the last 12 seasons (all except 2012-13).
- Baylor has won 5 tournament titles under Drew (2007 Paradise Jam, 2011 Las Vegas Classic, 2013 NIT, 2016 Battle 4 Atlantis and 2017 Hall of Fame Classic).

#### PROGRAM HIGHLIGHTS

- Drew is in his 17th season at Baylor and is the school's all-time wins leader (317).
- Baylor has had a nation-leading four players selected in the NBA Draft since 2010 who weren't ranked in the ESPN100 out of high school — Quincy Acy, Ekpe Udoh, Pierre Jackson and Taurean Prince.
- Drew has graduated 49 players during his Baylor tenure, averaging more than 3 graduates per season.
- The Bears have advanced to postseason play in a school-record eight straight seasons (6 NCAA, 2 NIT).
- Baylor is 20-4 in regular-season tournaments since 2013-14, including 3 regular-season tournament titles.
- Drew has won 20+ games in 10 of the last 12 years the Bears had 3 seasons of 20+ wins prior to his arrival.

#### ONE OF THE GREATEST REBUILDS IN NCAA HISTORY

- Scott Drew became Baylor head coach in 2003, starting of one of the greatest rebuilds in NCAA history.
- Drew is now in his 17th season at Baylor and is the school's all-time wins leader (317).
- Drew is coaching his 527th game at Baylor (317-209). His .603 winning percentage is best in BU history among coaches with 40+ games, and he's the program's all-time wins leader.
- Baylor has a .669 winning percentage (283-140) since Drew's first year with no scholarship restrictions in 2007-08 and a .674 winning percentage (192-93) over the last 9 seasons since 2011-12.
- Drew (48) is the youngest of 12 coaches nationally to take his current program to four Sweet 16s since 2010.
- In Drew's 17 seasons as Baylor head coach, BU has been ranked in 213 of 527 games. Prior to Drew, BU was ranked in 2 of 2,197 games over 97 seasons. In 11 seasons since 2008-09, BU has been ranked in 210 of 392 games.
- In Drew's first 16 seasons at Baylor, 42 players have gone on to professional careers.

#### 2019-20 BAYLOR BASKETBALL ROSTER

| ı | 2010 20 BATEON BACKET BALL NOOTEN |                           |       |      |     |          |  |  |  |
|---|-----------------------------------|---------------------------|-------|------|-----|----------|--|--|--|
|   | NO.                               | . NAME                    | POS   | HT   | WT  | CLEXP.   | HOMETOWN/PREVIOUS SCHOOL                                       |  |  |
|   | 0                                 | Flo Thamba                | F     | 6-10 | 240 | So1L     | Kinshasa, Democratic Republic of Congo/Mountain Mission School |  |  |
|   | 2                                 | Devonte Bandoo            | G     | 6-3  | 185 | Sr1L     | Mississauga, Ontario/Faith Baptist HS (Hutchinson [Kan.] CC)   |  |  |
|   | 5                                 | Jordan Turner             | G/F   | 6-7  | 195 | FrHS     | Houston, Texas/Sunrise Christian                               |  |  |
|   | 10                                | Adam Flagler              | G     | 6-3  | 180 | So.%-TR  | Duluth, Ga./Duluth HS (Presbyterian)                           |  |  |
|   | 11                                | Mark Vital                | G/F   | 6-5  | 230 | RJr.^-2L | Lake Charles, La./Advanced Prep International                  |  |  |
|   | 12                                | Jared Butler              | G     | 6-3  | 190 | So1L     | Reserve, La./Riverside Academy                                 |  |  |
|   | 13                                | Jackson Moffatt           | G/F   | 6-6  | 210 | RFrSQ    | Magnolia, Texas/Magnolia HS                                    |  |  |
|   | 15                                | Obim Okeke                | G     | 6-0  | 225 | Sr1L     | Las Vegas, Nev./Bishop Gorman HS                               |  |  |
|   | 23                                | Jonathan Tchamwa Tchatcho | oua F | 6-8  | 245 | So.%-TR  | Douala, Cameroon/NBA Global Academy - Australia (UNLV)         |  |  |
|   | 24                                | Matthew Mayer             | G/F   | 6-9  | 210 | So1L     | Austin, Texas/Westlake HS                                      |  |  |
|   | 25                                | Tristan Clark             | F     | 6-10 | 245 | Jr2L     | San Antonio, Texas/Wagner HS                                   |  |  |
|   | 31                                | MaCio Teague              | G     | 6-3  | 195 | RJr.#-SQ | Cincinnati, Ohio/Walnut Hills HS (UNC Asheville)               |  |  |
| ı | 33                                | Freddie Gillespie         | F     | 6-9  | 245 | RSr.*-1L | St. Paul, Minn./East Ridge HS (Carleton)                       |  |  |
| ı | 45                                | Davion Mitchell           | G     | 6-2  | 195 | RSo.#-SQ | Hinesville, Ga./Liberty County HS (Auburn)                     |  |  |

<sup>^ -</sup> sat out 2016-17 as redshirt \* - sat out 2017-18 as redshirt # - sat out 2018-19 as redshirt % - will sit out 2019-20 as transfer

#### **COACHING & SUPPORT STAFF**

Head Coach: Scott Drew (Butler, 1993), 17th season at Baylor (18th season as Division I head coach)

Associate Head Coach: Jerome Tang (Charter Oak State, 2007), 17th season at Baylor

Assistant Coach: Alvin Brooks III (Idaho State, 2002), 4th season at Baylor

Assistant Coach: John Jakus (Trinity International, 1999), 3rd season at Baylor

Special Assistant & Director of Player Development: Jared Nuness (Valparaiso, 2001), 10th season at Baylor

Special Assistant to the Head Coach: Bill Peterson (Eckerd, 1979), 3rd season at Baylor Director of Basketball Operations: Aditya Malhotra (Baylor, 2006), 7th season at Baylor

Director of Video Operations: Ty Beard (Baylor, 2009), 3rd season at Baylor

2

#### **SERIES HISTORY**

- Tuesday is the fourth series meeting between Baylor and Washington, but the teams haven't met since 1955.
- UW leads the series 2-1, but the Bears won the only neutral-site meeting.
- BU won 64-62 when the teams met in the 1948 NCAA Western Regional in Kansas City on March 19, 1948.
- UW won 71-62 and 80-68 when the teams met on consecutive days in Seattle on Dec. 9-10, 1955.
- Baylor is 11-4 against Pac-12 teams during the Drew era, including wins in the last 4 meetings.

#### DREW'S CREW VS. THE PAC-12 CONFERENCE

- Scott Drew has posted a 11-4 record against Pac-12 teams while at Baylor, including wins in each of the last 4 meetings. The Bears won both games against Pac-12 teams last year 58-49 at Arizona and 57-47 vs. Oregon.
- Drew's 11-4 record includes games against 6 Pac-12 teams: Arizona (1-0), Arizona State (4-0), Colorado (2-1), Oregon (2-1), USC (1-0) and Washington State (1-2). BU is 4-1 in home games, 4-2 at neutral sites and 3-1 in road games.
- Baylor's wins were vs. No. 14 Arizona State (2008-09), at Washington State (2008-09), at Arizona State (2009-10), home vs. Arizona State (2010-11), vs. Colorado (2011-12), home vs. Arizona State (2012-13), vs. Colorado (2013-14), home vs. No. 4 Oregon (2016-17), vs. USC (2016-17), at Arizona (2018-19) and home vs. Oregon (2018-19).
- Baylor's losses against Pac-12 teams under Drew were at home vs. No. 6 Washington State (2007-08), vs. Washington State (2010-11), vs. Colorado (2012-13) and at No. 25 Oregon (2015-16).

#### **RANKED 16TH IN PRESEASON AP TOP 25**

- Baylor is ranked No. 16 in the preseason AP Top 25 poll, which ties the 2nd-highest preseason ranking in BU history.
- BU has been in the preseason AP Top 25 in 7 of 10 seasons since the program's first preseason ranking in 2010-11.
- Baylor's highest preseason ranking was No. 12 in 2011-12. The Bears were No. 16 in 2010-11 and 2019-20, No. 19 in 2012-13, No. 22 in 2015-16, No. 24 in 2017-18 and No. 25 in 2013-14.

#### PICKED 2ND IN BIG 12 PRESEASON COACHES POLL

- Baylor was picked second in the 2020 Big 12 Preseason Coaches Poll, tying 2013 for the best in program history.
- Baylor (71 points) was projected behind only Kansas (80). Texas Tech (62) was third, followed by Texas (57), West Virginia (45), Oklahoma State (42), Iowa State (30), Oklahoma (29), Kansas State (23) and TCU (11).
- BU was projected to finish 9th last season, but the Bears overcame injuries to four projected starters to finish 4th.

#### **NON-CONFERENCE HIGHLIGHTS**

- BU went 10-5 in non-conference last season, with marquee wins at Arizona, vs. Oregon, vs. Alabama and vs. Syracuse.
- BU held Oregon to 47 points on Dec. 15, the Ducks' fewest in a game since scoring 46 vs. Cal on Feb. 21, 2013.
- BU won 58-49 at Arizona on Dec. 1, becoming the first team to hold UA below 50 points since Feb. 26, 2011.
- The win at Arizona snapped the Wildcats 52-game non-conference home winning streak.
- Baylor improved to 11-4 vs. the Pac-12 in the Drew era and 10-5 against SEC teams since 2012-13.
- Baylor is 37-10 in games against non-Big 12 teams over the last 4 seasons, including home victories against No. 4 Oregon, No. 7 Xavier, Oregon and Alabama, neutral site wins vs. No. 10 Louisville, vs. No. 24 Michigan State, vs. VCU, vs. USC, vs. Wisconsin, vs. Creighton and vs. Syracuse and road wins at Arizona and Ole Miss.

#### FIVE NCAA TOURNAMENT APPEARANCES IN LAST SIX SEASONS

- Baylor appeared in the NCAA Tournament for the fifth time in the last six seasons in 2019.
- BU is 1 of 22 teams (1 of 15 in Power-5) to appear in five NCAA Tournaments since 2014, joining Arizona,
   Cincinnati, Duke, Gonzaga, Iowa State, Kansas, Kentucky, Michigan, Michigan State, New Mexico State, North
   Carolina, Oklahoma, Oregon, Providence, Purdue, VCU, Villanova, Virginia, Wichita State, Wisconsin and Xavier.

#### **EIGHT CONSECUTIVE POSTSEASON BERTHS**

- Baylor is on a school-record streak of eight consecutive postseason berths, surpassing the total number of postseason berths in the program's 97 seasons prior to the Scott Drew era.
- Baylor is 1 of 14 teams to appear in every postseason since 2012, joining Cincinnati, Duke, Gonzaga, Iona, Kansas, Kentucky, Michigan State, New Mexico State, North Carolina, Oregon, Saint Mary's, Virginia and Wichita State.
- BU earned NCAA Tournament bids in 2012, 2014, 2015, 2016, 2017 and 2019 and NIT bids in 2013 and 2018.
- Baylor has made postseason appearances in 11 of 12 seasons since 2008. Prior to that, Baylor's only postseason berths were in 1946 (NCAA), 1948 (NCAA), 1950 (NCAA), 1987 (NIT), 1988 (NCAA), 1990 (NIT) and 2001 (NIT).
- Baylor is 21-10 in postseason national tournaments during the Drew era after going 3-9 prior to Drew's arrival.

#### A WIN WOULD ...

- Improve Baylor's record to 12-4 against Pac-12 teams under head coach Scott Drew.
- Be Drew's 318th win at Baylor and improve Baylor's record to 284-140 since 2007-08.
- Extend Baylor's winning streak against Pac-12 teams to 5 straight, with the last loss at Oregon in 2015.
- Move Baylor to 38-10 in games against non-Big 12 teams since 2016-17.
- Make Baylor 147-33 in November/December games under Drew, including 74-14 in November games.



SCOTT DREW HEAD COACH 17TH SEASON AT BAYLOR

#### THE DREW FILE

#### PERSONAL

Birthdate: Oct. 23, 1970 Birthplace: Kansas City, Mo.

Family: Wife, Kelly; daughter Mackenzie, sons Peyton and Brody

#### **EDUCATION**

College: Butler, 1993; Valparaiso, 1994 (Master's)

#### **COACHING EXPERIENCE**

1993-01 Valparaiso (assistant coach)
2001-02 Valparaiso (associate head coach)
2002-03 Valparaiso (head coach)
2003-pres. Baylor (head coach)

#### THE DREW WORKSHEET

| YEAR     | SCHOOL              | OVERALL | CONF.   |
|----------|---------------------|---------|---------|
| 2002-03  | Valparaiso          | 20-11   | 12-2    |
| 2003-04  | Baylor              | 8-21    | 3-13    |
| 2004-05  | Baylor              | 9-19    | 1-15    |
| 2005-06‡ | Baylor              | 4-13    | 4-12    |
| 2006-07  | Baylor              | 15-16   | 4-12    |
| 2007-08  | Baylor <sup>1</sup> | 21-11   | 9-7     |
| 2008-09  | Baylor <sup>2</sup> | 24-15   | 5-11    |
| 2009-10  | Baylor <sup>1</sup> | 28-8    | 11-5    |
| 2010-11  | Baylor              | 18-13   | 7-9     |
| 2011-12  | Baylor <sup>1</sup> | 30-8    | 12-6    |
| 2012-13* | Baylor <sup>2</sup> | 23-14   | 9-9     |
| 2013-14  | Baylor <sup>1</sup> | 26-12   | 9-9     |
| 2014-15  | Baylor <sup>1</sup> | 24-10   | 11-7    |
| 2015-16  | Baylor <sup>1</sup> | 22-12   | 10-8    |
| 2016-17  | Baylor <sup>1</sup> | 27-8    | 12-6    |
| 2017-18  | Baylor <sup>2</sup> | 19-15   | 8-10    |
| 2018-19  | Baylor <sup>1</sup> | 20-14   | 10-8    |
| 2019-20  | Baylor              | 1-0     | 0-0     |
| TOTAL    | 18th season         | 337-220 | 135-149 |
| BAYLOR   | 17th season         | 317-209 | 123-147 |

- Baylor played no non-conference schedule due to NCAA sanctions.
   Two of Baylor's wins were credited to interim head coach Jerome Tang.
- \* Two of Baylor's wins were credited to interim head coach Jerome Tan

<sup>1</sup> NCAA Tournament Appearances | <sup>2</sup> NIT Appearances

#### DREW VS. 2019-20 OPPONENTS

| DREW VS. 2019-20 OPPONENTS |         |  |  |  |  |  |  |
|----------------------------|---------|--|--|--|--|--|--|
| OPPONENT                   | CAREER  |  |  |  |  |  |  |
| Arizona                    | 1-0     |  |  |  |  |  |  |
| Butler                     | 0-0     |  |  |  |  |  |  |
| Central Arkansas           | 2-0     |  |  |  |  |  |  |
| Florida                    | 0-1     |  |  |  |  |  |  |
| Iowa State                 | 14-13   |  |  |  |  |  |  |
| Jackson State              | 8-0     |  |  |  |  |  |  |
| Kansas                     | 4-24    |  |  |  |  |  |  |
| Kansas State               | 11-16   |  |  |  |  |  |  |
| Maryland-Eastern Shore     | 1-0     |  |  |  |  |  |  |
| Ohio                       | 0-0     |  |  |  |  |  |  |
| Oklahoma                   | 12-22   |  |  |  |  |  |  |
| Oklahoma State             | 17-16   |  |  |  |  |  |  |
| Texas                      | 16-21   |  |  |  |  |  |  |
| TCU                        | 12-3    |  |  |  |  |  |  |
| Texas State                | 1-0     |  |  |  |  |  |  |
| Texas Tech                 | 18-13   |  |  |  |  |  |  |
| UT-Martin                  | 0-0     |  |  |  |  |  |  |
| Washington                 | 0-0     |  |  |  |  |  |  |
| West Virginia              | 10-7    |  |  |  |  |  |  |
| CAREER W-L TOTAL           | 337-220 |  |  |  |  |  |  |

# MISCELLANEOUS STATISTICS Current Streak Won 1 Current Home Streak Won 1 Current Road/Neutral Streak Lost 1 Last Win Nov. 5 vs. UCA (105-61) Last Home Win Nov. 5 vs. UCA (105-61) Last Away Win March 21 vs. Syracuse (78-69) Last Loss March 23 vs. Gonzaga (71-83)

#### **2019-20 RECORD BY STARTING LINEUP**

Mitchell (g), Butler (g), Teague (g), Clark (f), Gillespie (f)...... 1-0

Last Home Loss ....... March 6 vs. Oklahoma State (64-67)

Last Away Loss ...... March 23 vs. Gonzaga (71-83)

| mitorion (g), Buttor (g), Touguo (g), Olunt (                         | 17, Gilloop | JIO (17    |                    |
|---|-------------|------------|--------------------|
| <b>RECORD WHEN</b>  |             |            |                    |
|   | 201         | 9-20       | DREW               |
| 1 2 2 1 1 16  | ALL         | B12        | ERA                |
| Leading or tied at halftime<br>Trailing at halftime                   | 1-0<br>0-0  | 0-0<br>0-0 | 255-46<br>64-163   |
| Shoot 50 percent or higher  | 1-0         | 0-0        | 150-12             |
| Shoot lower than 50 percent   | 0-0         | 0-0        | 169-197            |
| Shoot higher pct than opponent<br>Shoot lower percentage than opp     | 1-0<br>0-0  | 0-0<br>0-0 | 278-29<br>41-180   |
| Opp. shoot lower than 50 percent                                      | 1-0         | 0-0        | 302-112            |
| Opp. shoot 50 percent or higher                                       | 0-0         | 0-0        | 17-97              |
| Score fewer than 60 points  | 0-0         | 0-0        | 12-50              |
| Score 60-plus points  | 1-0         | 0-0        | 307-159            |
| Score 70-plus points  | 1-0         | 0-0        | 269-68             |
| Score 80-plus points Score 90-plus points                             | 1-0<br>1-0  | 0-0<br>0-0 | 136-12<br>58-3     |
| Score 100-plus points   | 1-0         | 0-0        | 21-0               |
| Opp. score fewer than 50 points                                       | 0-0         | 0-0        | 33-1               |
| Opp. score fewer than 60 points                                       | 0-0         | 0-0        | 115-9              |
| Opp. score fewer than 70 points Opp. score fewer than 80 points       | 1-0<br>1-0  | 0-0<br>0-0 | 224-53<br>300-140  |
| Opp. score 80-plus points   | 0-0         | 0-0        | 19-69              |
| Opp. score 90-plus points   | 0-0         | 0-0        | 3-19               |
| More rebounds than opponent   | 1-0         | 0-0<br>0-0 | 245-79             |
| Equal/fewer rebounds than opp.<br>40 + rebounds                       | 0-0<br>1-0  | 0-0        | 74-130<br>126-32   |
| Fewer than 40 rebounds  | 0-0         | 0-0        | 193-177            |
| Fewer turnovers than opp.   | 1-0         | 0-0        | 158-66             |
| Equal/more turnovers than opp.  | 0-0         | 0-0        | 161-143            |
| Games decided by 5 or fewer pts OT games                              | 0-0<br>0-0  | 0-0        | 67-60<br>19-5      |
| Games as AP ranked team   | 1-0         | 0-0        | 149-63             |
| Games vs. AP ranked opponents   | 0-0         | 0-0        | 41-99              |
| Games following a loss  | 1-0         | 0-0        | 107-96             |
| Games following a win   | 0-0         | 0-0        | 211-113            |
| More points in paint than opp.<br>Equal/fewer pts in paint than opp.  | 1-0<br>0-0  | 0-0<br>0-0 | 225-85<br>94-124   |
| More points off TO than opp.  | 1-0         | 0-0        | 191-70             |
| Equal/fewer pts off TO than opp.                                      | 0-0         | 0-0        | 128-139            |
| More bench points than opp.<br>Equal/fewer bench points than opp.     | 1-0<br>0-0  | 0-0<br>0-0 | 186-105<br>133-104 |
| More 2nd-chance points than opp.<br>Equal/fewer 2nd-ch. pts than opp. | 1-0<br>0-0  | 0-0<br>0-0 | 184-109<br>135-100 |
| Playing in November   | 1-0         | 0-0        | 73-14              |
| Playing in December   | 0-0         | 0-0        | 73-19              |
| Playing in January<br>Playing in February                             | 0-0<br>0-0  | 0-0<br>0-0 | 68-63<br>60-68     |
| Playing in March  | 0-0         | 0-0        | 43-44              |
| Playing in April  | 0-0         | 0-0        | 2-1                |
|   |             |            |                    |

4

#### **BREAKTHROUGH IN BIG 12**

- BU is 113-94 in Big 12 play in 12 seasons since 2008 after going 45-131 in the league's first 11 seasons.
- BU is 99-77 in Big 12 play in 10 seasons since 2010 after going 59-149 in the league's first 13 seasons.
- Baylor is 34-38 in Big 12 road games since 2012, second-best in the league behind only Kansas (44-24).
- BU has recorded double-digit Big 12 wins in 4 of the last 5 and 6 of the last 10 seasons.
- BU has won 8+ Big 12 games in 8 straight seasons after winning 8+ just 3 times in the league's first 15 years.

#### SECOND-MOST WINS AMONG BIG 12 TEAMS SINCE 2011-12

- Baylor's 192-93 record since 2011-12 trails only Kansas (236-61) among Big 12 teams (thru 11/5/19).
- lowa State (184-93) is 3rd, Kansas State (173-100) is 4th, West Virginia (169-109) is 5th, Oklahoma (162-105) is 6th, Texas (152-123) is 7th, Oklahoma State (143-122) is 8th, Texas Tech (142-124) is 9th and TCU (136-135) is 10th.
- Baylor has averaged 24 wins per season over the last seven seasons since 2011-12.

#### PROTECTING HALFTIME LEADS

- Baylor is 34-3 in its last 37 games when leading at the half, including 15-3 last season and 15-0 in 2017-18.
- Baylor has won 89% of its games (149-19) when leading at the half since 2011-12 (1-0 in 2019-20, 15-3 in 2018-19, 15-0 in 2017-18, 18-3 in 2016-17, 18-2 in 2015-16, 21-7 in 2014-15, 18-2 in 2013-14, 17-1 in 2012-13 and 26-1 in 2011-12).
- BU has won 37% of games in which its been tied or trailing at the half since 2011-12, going 43-74 in those.

#### **DOMINANT DEFENSIVE PERFORMANCES**

- Baylor held 3 high-major teams below 50 points last season, each team's lowest scoring total in more than 5 years.
- BU held Arizona to 49 points in Tucson on Dec. 1, becoming the first team to hold UA below 50 since Feb. 26, 2011.
- Baylor limited Oregon to 47 points on Dec. 15, the Ducks' fewest points in a game since Feb. 21, 2013.
- Baylor held Oklahoma to 47 points in Norman on Jan. 28, the Sooners' fewest in a game since Nov. 23, 2012.

#### **NOVEMBER AND DECEMBER SUCCESS**

- Baylor has posted a combined 146-33 record in November and December games during the Drew era, including a 63-11 mark in November and December games since 2013.
- The Bears are 73-14 in November games and 73-19 in December contests.
- BU is 33-6 in November games since 2013, with the only losses to No. 8 Syracuse (2013), vs. Illinois (2014) in Las Vegas, at No. 25 Oregon (2015), at No. 21 Xavier (2017), vs. Texas Southern (2018) and vs. Ole Miss (2018).
- BU is 31-5 in December games since 2013, with losses at No. 24 Texas A&M (2015), vs. No. 8 Wichita State (2017), at No. 22 Texas Tech (2017), at Wichita State (2018) and vs. SFA (2018).

#### POINT GUARDS THRIVE IN DREW'S SYSTEM

- Eight of Baylor's nine starting point guards during the Scott Drew era have earned All-Big 12 recognition.
- Baylor's starting point guard has earned All-Big 12 recognition in 14 of 15 seasons since 2004-05.
- Makai Mason (2019), Manu Lecomte (2017, 2018), Lester Medford (2016), Kenny Chery (2014, 2015), Pierre Jackson (2012, 2013), Tweety Carter (2010), Curtis Jerrells (2007, 2008, 2009) and Aaron Bruce (2005, 2006, 2007) have earned All-Big 12 recognition.

#### **DOUBLE-DIGIT NON-CONFERENCE WINS IN 11 OF LAST 13 YEARS**

- Baylor has begun Big 12 play with double-digit wins in 5 of the last 6 seasons and 11 times in the last 13 years.
- All told, Baylor has gone 140-25 prior to Big 12 play over the last 13 seasons dating back to 2006-07, including a 9-9 record against AP Top 25 teams.
- BU entered Big 12 play 8-4 in 2018-19, 10-2 in 2017-18, 12-0 in 2016-17, 10-2 in 2015-16, 11-1 in 2014-15, 12-1 in 2013-14, 8-4 in 2012-13, 13-0 in 2011-12, 10-3 in 2010-11, 12-1 in 2009-10, 12-2 in 2008-09, 12-2 in 2007-08 and 10-3 in 2006-07.

#### **GRADUATING 91 PERCENT OF SENIORS**

- Since **Scott Drew** took over the Baylor Basketball program in 2003, 32 of 35 scholarship players who have played their fourth years of collegiate eligibility under Drew have graduated from Baylor.
- Players recruited by Drew to graduate at Baylor: Tim Bush, Patrick Fields, Aaron Bruce, Mamadou Diene, Delbert
   Simpson, Curtis Jerrells, Henry Dugat, Kevin Rogers, Tweety Carter, Josh Lomers, Ekpe Udoh, Fred Ellis, Quincy Acy,
   Anthony Jones, J'mison Morgan, A.J. Walton, Cory Jefferson, Brady Heslip, Gary Franklin, Kenny Chery, Royce O'Neale,
   Lester Medford, Rico Gathers, Taurean Prince, Al Freeman, Johnathan Motley, Ishmail Wainright, Manu Lecomte, Jo Lual-Acuil Jr., Nuni Omot, Jake Lindsey and King McClure.

#### PLAYER DEVELOPMENT — FROM UNRANKED TO NBA DRAFT PICKS

- Baylor has had a nation-leading four players selected in the NBA Draft since 2010 who weren't ranked in the ESPN100 out of high school.
- The only other schools with three such players were Colorado, Marquette, Missouri, New Mexico and Connecticut.
- Baylor developed Quincy Acy, Ekpe Udoh, Pierre Jackson and Taurean Prince into NBA Draft picks after
  joining the program as unranked recruits.

#### HISTORY OF DEVELOPMENT WITH REDSHIRTS

- Baylor has a track record of success when players redshirt under Scott Drew. Ekpe Udoh, Johnathan Motley,
   Cory Jefferson, Brady Heslip, Royce O'Neale, Jo Lual-Acuil Jr. and Manu Lecomte have all gone on to professional careers after redshirting.
- Mark Vital, Freddie Gillespie, MaCio Teague and Davion Mitchell have all redshirted while at Baylor.
- Adam Flagler and Jonathan Tchamwa Tchatchoua are both redshirting this season while sitting out to satisfy NCAA transfer rules.

#### **42 PRO PLAYERS IN DREW ERA**

- In Scott Drew's 16 years at Baylor, 42 of his players have gone on to professional careers.
- Five of Drew's players were in the NBA last season, and they all graduated from Baylor Quincy Acy (Suns), Johnathan Motley (Clippers), Royce O'Neale (Jazz), Taurean Prince (Hawks) and Ekpe Udoh (Jazz).
- A complete list of pro players from the Drew era is on page 159 of the 2019-20 men's basketball media almanac.

#### TWENTY-THREE WINS VS. RANKED TEAMS IN LAST FIVE SEASONS

- Baylor has gone 23-32 against ranked teams since the start of the 2014-15 season (3-5 last season).
- BU is 41-72 against AP-ranked teams since 2007-08 after going 0-27 in Drew's first four rebuilding seasons.
- Baylor has won multiple games vs. AP Top 25 teams in each of the last 12 seasons. The Bears have defeated at least five ranked teams in four of the last six seasons dating back to 2013-14.

#### CONSISTENTLY AMONG NATION'S BEST OFFENSES

- Baylor's offense has consistently ranked among the nation's best over the last 12 seasons under Scott Drew.
- The Bears have finished 10 of the past 12 seasons among the top 25 nationally in KenPom's adjusted offensive efficiency, joining Duke as the only programs to make that claim.
- BU finished No. 20 in 2018-19, No. 62 in 2017-18, No. 23 in 2016-17, No. 13 in 2015-16, No. 18 in 2014-15, No. 9 in 2013-14, No. 14 in 2012-13, No. 8 in 2011-12, No. 102 in 2010-11, No. 3 in 2009-10, No. 11 in 2008-09 and No. 11 in 2007-08.

#### OFFENSIVE REBOUNDING BECOMING A BAYLOR STAPLE

- Baylor has ranked top-10 nationally in offensive rebounding percentage in every season since 2013-14, including five times ranked in the nation's top-4. The Bears only cracked the top-20 once in Drew's first 10 years.
- Baylor's 6-year streak is the nation's best, and West Virginia (5 years) is the only other team with a 3+ year streak.
- Baylor ranked No. 2 nationally in 2018-19, No. 9 in 2017-18, No. 3 in 2016-17, No. 4 in 2015-16, No. 1 in 2014-15 and No. 3 in 2013-14. Prior to that 6-year top-10 streak, BU's best rank was No. 16 in 2011-12.

#### **BAYLOR BASKETBALL ON THE RADIO**

- Baylor basketball is aired live via the Baylor Sports Network from Learfield IMG College on ESPN Central Texas and flagship station 1660AM ESPN Radio (KRZI) in Waco and worldwide on Sirius/XM Radio.
- Games are broadcast by the "Voice of the Bears" John Morris and former Baylor basketball standout Pat Nunley.
- Morris is in his 36th year doing Baylor broadcasts, while Nunley is in his 39th season as color analyst.
- Dave Rosselli enters his 3rd season filling in when Morris slides over to the TV broadcast.
- All of Baylor's games can be heard live on the Internet at www.BaylorBears.com and via the Tuneln App.

#### SCOTT DREW COACHING TREE

- Three current Division I head coaches took their first DI head coaching jobs after stints on Scott Drew's BU staff.
- Matthew Driscoll is in his 11th season as head coach at North Florida after six seasons as a Baylor assistant.
- Grant McCasland is in his third season as head coach at North Texas. He spent five years as a Baylor assistant before taking over as Arkansas State head coach for one season in 2016-17.
- Paul Mills is in his third season as head coach at Oral Roberts. He was a member of Drew's original Baylor staff in 2003-04 and spent 14 years with Drew, the final eight as an assistant coach.

#### **ENTIRE STAFF RETURNS**

- Scott Drew's entire coaching staff returns for the 2019-20 season.
- Jerome Tang is in his third season as associate head coach and has been on Drew's staff all 17 seasons at Baylor.
- Assistant coaches Alvin Brooks III (fourth season) and John Jakus (third season) also return to the bench.
- Special assistant & director of player development Jared Nuness is back for his 10th season, while director of basketball operations Aditya Malhotra returns for his 7th season. Special assistant to the head coach Bill Peterson and director of video operations Ty Beard are both back for their third seasons.

#### **UP NEXT**

- The Bears return home to host Texas State on Friday, Nov. 15, the night before Baylor Football hosts Oklahoma in a primetime Big 12 matchup.
- Following the Texas State game, Baylor heads to South Carolina to play in the Myrtle Beach Invitational, which runs Nov. 21-24. The Bears open against Ohio, then face either Coastal Carolina or Utah, followed by one of four teams from the opposite side of the bracket Villanova, Tulane, Mississippi State or Middle Tennessee.

#### 2019-20 SEASON HONORS

#### TRISTAN CLARK

Preseason All-Big 12 Team Naismith Trophy Preseason Watch List Karl Malone Award Watch List


| DOUBLE-FIG        | URE G | AMES                     |
|-------------------|-------|--------------------------|
| POINTS            | 19-20 | CAREER                   |
| MaCio Teague      | 1     | 55 (54 at UNC Asheville) |
| Freddie Gillespie | 1     | 19 (14 at Carleton)      |
| Jared Butler      | 1     | 18                       |
| Devonte Bandoo    | 1     | 13                       |
| Tristan Clark     | -     | 21                       |
| Mark Vital        | _     | 18                       |
| Matthew Mayer     | -     | 5                        |
| Davion Mitchell   | -     | 2 (2 at Auburn)          |
| REBOUNDS          | 19-20 | CAREER                   |
| MaCio Teague      | 1     | 4 (3 at UNC Asheville)   |
| Mark Vital        | _     | 9                        |
| Freddie Gillespie | _     | 11 (9 at Carleton)       |
| Tristan Clark     | -     | 3                        |
| DOUBLE-DOUBLES    | 19-20 | CAREER                   |
| MaCio Teague      | 1     | 4 (3 at UNC Asheville)   |
| Mark Vital        | _     | 2                        |
| Freddie Gillespie | _     | 5 (4 at Carleton)        |
| Tristan Clark     | -     | 3                        |
| 20+ POINTS        | 19-20 | CAREER                   |
| Jared Butler      | 1     | 3                        |
| Tristan Clark     | _     | 2                        |
| Devonte Bandoo    | _     | 2                        |
| Freddie Gillespie | _     | 1 (1 at Carleton)        |
|                   | 40.00 | CAREER                   |
| 30+ POINTS        | 19-20 | CAREER                   |

| LARGEST LEADS & DEFICITS |           |             |         |         |  |  |  |  |  |  |  |
|--------------------------|-----------|-------------|---------|---------|--|--|--|--|--|--|--|
|                          | W/L       |             | LARGEST | LARGEST |  |  |  |  |  |  |  |
|                          | SCORE     | MARGIN      | LEAD    | DEFICIT |  |  |  |  |  |  |  |
| Central Ark.             | W. 105-61 | +21 (53-32) | +44     | _       |  |  |  |  |  |  |  |

| GAME TRENDS  |              |                 |                  |              |  |  |  |  |  |
|--------------|--------------|-----------------|------------------|--------------|--|--|--|--|--|
|              | W/L<br>SCORE | TIME<br>Leading | TIME<br>Trailing | TIME<br>TIED |  |  |  |  |  |
| Central Ark. | W, 105-61    | 39:35           | -                | 0:25         |  |  |  |  |  |
| TOTAL        |              | 39:35           | _                | 0:25         |  |  |  |  |  |

| SPECIALTY STATISTICS [PP · Paint; POT · Turnovers; 2nd · Second chance; BP · Bench] |          |        |      |      |  |  |  |  |
|---|----------|--------|------|------|--|--|--|--|
|   | BAYLOR-C | PPONEN | T]   |      |  |  |  |  |
| OPPONENT  | PP       | POT    | 2ND  | BP   |  |  |  |  |
| Central Arkansas  | 40-26    | 21-13  | 21-6 | 33-8 |  |  |  |  |
| BAYLOR TOTAL  | 40       | 21     | 21   | 33   |  |  |  |  |
| Baylor Average  | 40.0     | 21.0   | 21.0 | 33.0 |  |  |  |  |
| OPP TOTAL   | 26       | 13     | 6    | 8    |  |  |  |  |
| Opp Average   | 26.0     | 13.0   | 6.0  | 8.0  |  |  |  |  |

| GAME-BY-GAME STARTERS |          |        |        |       |           |  |  |  |  |
|-----------------------|----------|--------|--------|-------|-----------|--|--|--|--|
|                       | 1        | 2      | 3      | 4     | 5         |  |  |  |  |
| Central Ark.          | Mitchell | Butler | Teague | Clark | Gillespie |  |  |  |  |



# 2 — DEVONTE BANDOO

G • 6-3 • 185 • SR. • 1L Mississauga, Ontario (Hutchinson CC)

#### SEASON HIGHS

Points: — 15 vs. Central Arkansas (11/5/19)
FG: — 6 vs. Central Arkansas (11/5/19)
FGA: — 10 vs. Central Arkansas (11/5/19)
3FG: — 3 vs. Central Arkansas (11/5/19)
3FGA: — 4 vs. Central Arkansas (11/5/19)

FT: — FTA: —

Rebounds: — 7 vs. Central Arkansas (11/5/19)
Assists: — 3 vs. Central Arkansas (11/5/19)
Turnovers: — 3 vs. Central Arkansas (11/5/19)
Blocks: —
Steals: — 1 vs. Central Arkansas (11/5/19)

Steals: — 1 vs. Central Arkansas (11/5/19) Minutes Played: — 26 vs. Central Arkansas (11/5/19)

#### CAREER HIGHS

**Points:** — 25 vs. Southern (11/10/18)

**FG**: - 7 vs. Southern (11/10/18); vs. West Virginia (2/23/19)

FGA: — 14 vs. West Virginia (2/23/19) 3FG: — 5 vs. Oklahoma (2/11/19) 3FGA: — 10 vs. West Virginia (2/23/19) FT: — 7 vs. Southern (11/10/18)

**FTA:** — 7 vs. Southern (11/10/18)

Rebounds: - 7 vs. Central Arkansas (11/5/19)

Assists: — 4 vs. New Orleans (12/29/18); at West Virginia (1/21/19)

Turnovers: — 4 at Texas Tech (2/16/19)

Blocks: - 1 at Oklahoma State (1/14/19); vs. Texas Tech (1/19/19)

**Steals:** — 3 vs. Southern (11/10/18)

Minutes Played: - 37 vs. Prairie View A&M (11/12/18)


#### MISCELLANEOUS 19-20 CAREER BU RECORD Double-Figure Points: 1 13 9-4 Double-Figure Rebounds: Double-Doubles: 20+ Points: 2 2-0 5+ Assists: Led team in Points: 2-1 3 Led team in Rehounds: 2 1.1 Led team in Assists: 2 1.1 Led team in Blocks: 1-0 Led team in Bench Points: 9-5

#### BANDOO NOTEBOOK

- Canadian JuCo transfer guard, played two seasons at Hutchinson (Kan.) Community College before joining BU in summer 2018
- Played in all 35 games since joining Baylor program, including 7 starts; has scored in double-figures 13 times
- Scored 15 points and added career-high 7 rebounds and 3 assists in 26 minutes off bench in season-opener vs. UCA (11/5/19)
- Finished 6th in Big 12 with .395 3-point pct. in 2018-19; improved to .440 3FG% in Big 12 play, which ranked 4th in league
- Made at least one 3-pointer in 14 of last 16 games (43%; 32-of-75) and in 16 of 18 Big 12 games (44%; 37-of-84)
- Scored 14 pts in 7-minute span as BU came from 17 down with 9 min left to beat Texas (2/27/19); game-tying 3FG with 2:01 left
- Posted 22 points, added 4 rebounds and 2 assists in 33 minutes off bench to lead Bears to win vs. West Virginia (2/23/19)
- Led team with 19 points in 29 minutes off bench vs. OU (2/11/19); went 5-of-7 from 3-pt range, including late go-ahead trey
- Made first start at Baylor and had game-highs in points (25), rebounds (6), steals (3) and minutes (34) vs. Southern (11/10/18)
- Scored 1,072 points over 72 games during JuCo career, averaging 14.9 points in 27.1 minutes per game
- Hutchinson went 63-9 in games Bandoo played; scored in double-figures in 60 of 72 games, including 11 games with 20+ points
- Started 35 games as sophomore at Hutch, averaging 16.6 points, 5.8 rebounds and 2.9 assists in 32.1 minutes per game
- Helped Hutchinson win 2017 NJCAA Division I national title, scoring team-high 22 points in championship game

| 2019-20 GAME-          | BY-G/ | AME |     |      |     |     |          |    |   |   |   |   |     |
|------------------------|-------|-----|-----|------|-----|-----|----------|----|---|---|---|---|-----|
| OPPONENT               | DATE  | GS  | MIN | FG   | 3FG | FT  | OR-DR-TR | PF | Α | T | В | S | PTS |
| Central Arkansas       | 11/5  |     | 26  | 6-10 | 3-4 | 0-0 | 1-6-7    | 2  | 3 | 3 | 0 | 1 | 15  |
| vs. Washington         | 11/8  |     |     |      |     |     |          |    |   |   |   |   |     |
| Texas State            | 11/15 |     |     |      |     |     |          |    |   |   |   |   |     |
| vs. Ohio               | 11/21 |     |     |      |     |     |          |    |   |   |   |   |     |
| vs. TBD                | 11/22 |     |     |      |     |     |          |    |   |   |   |   |     |
| vs. TBD                | 11/24 |     |     |      |     |     |          |    |   |   |   |   |     |
| Maryland-Eastern Shore | 12/3  |     |     |      |     |     |          |    |   |   |   |   |     |
| Arizona                | 12/7  |     |     |      |     |     |          |    |   |   |   |   |     |
| Butler                 | 12/10 |     |     |      |     |     |          |    |   |   |   |   |     |
| vs. UT Martin          | 12/18 |     |     |      |     |     |          |    |   |   |   |   |     |
| Jackson State          | 12/30 |     |     |      |     |     |          |    |   |   |   |   |     |
| Texas                  | 1/4   |     |     |      |     |     |          |    |   |   |   |   |     |
| at Texas Tech          | 1/7   |     |     |      |     |     |          |    |   |   |   |   |     |
| at Kansas              | 1/11  |     |     |      |     |     |          |    |   |   |   |   |     |
| Iowa State             | 1/15  |     |     |      |     |     |          |    |   |   |   |   |     |
| at Oklahoma State      | 1/18  |     |     |      |     |     |          |    |   |   |   |   |     |
| Oklahoma               | 1/20  |     |     |      |     |     |          |    |   |   |   |   |     |
| at Florida             | 1/25  |     |     |      |     |     |          |    |   |   |   |   |     |
| at Iowa State          | 1/29  |     |     |      |     |     |          |    |   |   |   |   |     |
| TCU                    | 2/1   |     |     |      |     |     |          |    |   |   |   |   |     |
| at Kansas State        | 2/3   |     |     |      |     |     |          |    |   |   |   |   |     |
| Oklahoma State         | 2/8   |     |     |      |     |     |          |    |   |   |   |   |     |
| at Texas               | 2/10  |     |     |      |     |     |          |    |   |   |   |   |     |
| West Virginia          | 2/15  |     |     |      |     |     |          |    |   |   |   |   |     |
| at Oklahoma            | 2/18  |     |     |      |     |     |          |    |   |   |   |   |     |
| Kansas                 | 2/22  |     |     |      |     |     |          |    |   |   |   |   |     |
| Kansas State           | 2/25  |     |     |      |     |     |          |    |   |   |   |   |     |
| at TCU                 | 2/29  |     |     |      |     |     |          |    |   |   |   |   |     |
| Texas Tech             | 3/2   |     |     |      |     |     |          |    |   |   |   |   |     |
| at West Virginia       | 3/7   |     |     |      |     |     |          |    |   |   |   |   |     |

| BANDOO'S      | S CAREE | R STATS  |         |      |        |      |       |      |             |     |      |    |    |   |    |     |      |
|---------------|---------|----------|---------|------|--------|------|-------|------|-------------|-----|------|----|----|---|----|-----|------|
| YEAR          | GP-GS   | MIN-AVG  | FG-A    | PCT  | 3FG-A  | PCT  | FT-A  | PCT  | OFF-DEF-TOT | AVG | PF-D | Α  | TO | В | S  | TP  | AVG  |
| 2018-19 (JR.) | 34-7    | 717-21.1 | 98-218  | .450 | 51-129 | .395 | 39-43 | .907 | 16-59-75    | 2.2 | 38-0 | 46 | 40 | 2 | 19 | 286 | 8.4  |
| 2019-20 (SR.) | 1-0     | 26-26.0  | 6-10    | .600 | 3-4    | .750 | 0-0   | .000 | 1-6-7       | 7.0 | 2-0  | 3  | 3  | 0 | 1  | 15  | 15.0 |
| CAREER        | 35-7    | 743-21.2 | 104-228 | .456 | 54-133 | .406 | 39-43 | .907 | 17-65-82    | 2.3 | 40-0 | 49 | 43 | 2 | 20 | 301 | 8.6  |



12 — JARED BUTLER G • 6-3 • 190 • SO. • 1L RESERVE, LA. (RIVERSIDE ACADEMY)

Points: - 30 vs. Central Arkansas (11/5/19) FG: - 10 vs. Central Arkansas (11/5/19) FGA: - 14 vs. Central Arkansas (11/5/19) **3FG:** — 8 vs. Central Arkansas (11/5/19) 3FGA: - 12 vs. Central Arkansas (11/5/19) FT: - 2 vs. Central Arkansas (11/5/19) FTA: - 2 vs. Central Arkansas (11/5/19) Rebounds: - 4 vs. Central Arkansas (11/5/19) Assists: - 5 vs. Central Arkansas (11/5/19) Turnovers: - 2 vs. Central Arkansas (11/5/19) Blocks: -Steals: - 2 vs. Central Arkansas (11/5/19) Minutes Played: - 28 vs. Central Arkansas (11/5/19)

# CAREER HIGHS

Points: - 31 at Kansas (3/9/19)

FG: - 10 at Kansas (3/9/19); vs. Central Arkansas (11/5/19)

FGA: - 21 at Kansas (3/9/19)

3FG: - 8 vs. Central Arkansas (11/5/19)

3FGA: - 12 vs. Central Arkansas (11/5/19)

FT: - 8 at Kansas (3/9/19)

FTA: - 10 at Kansas (3/9/19)

Rebounds: - 6 at Iowa State (2/19/19); at Kansas (3/9/19)

Assists: - 6 vs. New Orleans (12/29/18); at Texas (2/6/19)

Turnovers: - 7 at Texas Tech (2/16/19)

**Blocks:** – 1, three times

Steals: -3 vs. Texas Tech (1/19/19)

Minutes Played: -37 at Texas (2/6/19); at Texas Tech (2/16/19)

| MISCELLANEOUS             |       |        |           |
|---------------------------|-------|--------|-----------|
|                           | 19-20 | CAREER | BU RECORD |
| Double-Figure Points:     | 1     | 19     | 11-8      |
| 20+ Points:               | 1     | 3      | 2-1       |
| 30+ Points:               | 1     | 2      | 1-1       |
| 5+ Assists:               | 1     | 8      | 7-1       |
| Led team in Points:       | 1     | 7      | 4-3       |
| Led team in Rebounds:     | _     | _      | _         |
| Led team in Assists:      | 1     | 12     | 8-4       |
| Led team in Blocks:       | _     | 1      | 1-0       |
| Led team in Bench Points: | _     | 6      | 5-1       |

#### BUTLER NOTEBOOK

- Consensus top-100 national recruit, ranked as high as No. 75 nationally in 2018 recruiting class
- Named 2019 All-Big 12 honorable mention and All-Freshman Team by league's coaches
- Played in all 35 games during BU career, including starts in last 21 games (started final 20 games of 2018-19 freshman year)
- Posted 30 points and 5 assists in season-opener vs. UCA (11/5/19), went 8-of-12 on 3FGs, t-6th most 3-pointers in program history
- Made at least one 3-pointer in 20 of last 21 games, 2+ 3FGs in 16 of 21 games, 3+ 3FGs in 11 of 21 games
- Scored in double-figures in 16 of 21 games since joining starting lineup after doing so in 3 of first 14 games
- Named Big 12 Newcomer of the Week (2/25/19) after wins at lowa State and vs. WVU averaged 14.5 ppg, 4.5 apg, 4.0 rpg
- Exploded for career-high 31 points (including 23 in 2nd half), 6 rebounds and 3 assists in 36 minutes at No. 13 Kansas (3/9/19) Posted 15 points (5 in OT) in win vs. Texas (2/27); hit team's last 2 regulation FGs, game-tying FG with 28 secs left to force OT
- Had 12 points, including 3-point play with 1:21 left to give BU 4-point lead, and team-high 4 assists in win vs. WVU (2/23/19)
- Led team with 17 points and 5 assists in win at No. 19 lowa State (2/19) hit 3-pointer to give BU 69-65 lead with 2 min. left
- Originally enrolled at Alabama in summer 2018, but transferred to Baylor in August and received immediate eligibility
- From same hometown as former Baylor stars Tweety Carter and Rico Gathers

| 2019-20 GAME           | -BY-G/ | AME |     |       |      |     |          |    |   |   |   |   |     |
|------------------------|--------|-----|-----|-------|------|-----|----------|----|---|---|---|---|-----|
| OPPONENT               | DATE   | GS  | MIN | FG    | 3FG  | FT  | OR-DR-TR | PF | Α | T | В | S | PTS |
| Central Arkansas       | 11/5   | *   | 28  | 10-14 | 8-12 | 2-2 | 0-4-4    | 1  | 5 | 2 | 0 | 2 | 30  |
| vs. Washington         | 11/8   |     |     |       |      |     |          |    |   |   |   |   |     |
| Texas State            | 11/15  |     |     |       |      |     |          |    |   |   |   |   |     |
| vs. Ohio               | 11/21  |     |     |       |      |     |          |    |   |   |   |   |     |
| vs. TBD                | 11/22  |     |     |       |      |     |          |    |   |   |   |   |     |
| vs. TBD                | 11/24  |     |     |       |      |     |          |    |   |   |   |   |     |
| Maryland-Eastern Shore | 12/3   |     |     |       |      |     |          |    |   |   |   |   |     |
| Arizona                | 12/7   |     |     |       |      |     |          |    |   |   |   |   |     |
| Butler                 | 12/10  |     |     |       |      |     |          |    |   |   |   |   |     |
| vs. UT Martin          | 12/18  |     |     |       |      |     |          |    |   |   |   |   |     |
| Jackson State          | 12/30  |     |     |       |      |     |          |    |   |   |   |   |     |
| Texas                  | 1/4    |     |     |       |      |     |          |    |   |   |   |   |     |
| at Texas Tech          | 1/7    |     |     |       |      |     |          |    |   |   |   |   |     |
| at Kansas              | 1/11   |     |     |       |      |     |          |    |   |   |   |   |     |
| Iowa State             | 1/15   |     |     |       |      |     |          |    |   |   |   |   |     |
| at Oklahoma State      | 1/18   |     |     |       |      |     |          |    |   |   |   |   |     |
| Oklahoma               | 1/20   |     |     |       |      |     |          |    |   |   |   |   |     |
| at Florida             | 1/25   |     |     |       |      |     |          |    |   |   |   |   |     |
| at Iowa State          | 1/29   |     |     |       |      |     |          |    |   |   |   |   |     |
| TCU                    | 2/1    |     |     |       |      |     |          |    |   |   |   |   |     |
| at Kansas State        | 2/3    |     |     |       |      |     |          |    |   |   |   |   |     |
| Oklahoma State         | 2/8    |     |     |       |      |     |          |    |   |   |   |   |     |
| at Texas               | 2/10   |     |     |       |      |     |          |    |   |   |   |   |     |
| West Virginia          | 2/15   |     |     |       |      |     |          |    |   |   |   |   |     |
| at Oklahoma            | 2/18   |     |     |       |      |     |          |    |   |   |   |   |     |
| Kansas                 | 2/22   |     |     |       |      |     |          |    |   |   |   |   |     |
| Kansas State           | 2/25   |     |     |       |      |     |          |    |   |   |   |   |     |
| at TCU                 | 2/29   |     |     |       |      |     |          |    |   |   |   |   |     |
| Texas Tech             | 3/2    |     |     |       |      |     |          |    |   |   |   |   |     |
| at West Virginia       | 3/7    |     |     |       |      |     |          |    |   |   |   |   |     |

| BUTLER'S      | BUTLER'S CAREER STATS |          |         |      |        |      |       |       |             |     |      |    |    |   |    |     |      |
|---------------|-----------------------|----------|---------|------|--------|------|-------|-------|-------------|-----|------|----|----|---|----|-----|------|
| YEAR          | GP-GS                 | MIN-AVG  | FG-A    | PCT  | 3FG-A  | PCT  | FT-A  | PCT   | OFF-DEF-TOT | AVG | PF-D | Α  | TO | В | S  | TP  | AVG  |
| 2018-19 (FR.) | 34-21                 | 910-26.8 | 117-296 | .395 | 60-171 | .351 | 54-68 | .794  | 22-84-106   | 3.1 | 77-2 | 93 | 67 | 3 | 33 | 348 | 10.2 |
| 2019-20 (SO.) | 1-1                   | 28-28.0  | 10-14   | .714 | 8-12   | .667 | 2-2   | 1.000 | 0-4-4       | 4.0 | 1-0  | 5  | 2  | 0 | 2  | 30  | 30.0 |
| CAREER        | 35-22                 | 938-26.8 | 127-310 | .410 | 68-183 | .372 | 56-70 | .800  | 22-88-110   | 3.1 | 78-2 | 98 | 69 | 3 | 35 | 378 | 10.8 |



25 — TRISTAN CLARK F • 6-10 • 245 • Jr. • 2L SAN ANTONIO, TEXAS (WAGNER HS)

Points: — 3 vs. Central Arkansas (11/5/19)
FG: — 1 vs. Central Arkansas (11/5/19)
FGA: — 3 vs. Central Arkansas (11/5/19)
3FG: —
3FGA: — 1 vs. Central Arkansas (11/5/19)
FT: — 1 vs. Central Arkansas (11/5/19)
FTA: — 2 vs. Central Arkansas (11/5/19)
Rebounds: — 4 vs. Central Arkansas (11/5/19)
Assists: — 2 vs. Central Arkansas (11/5/19)
Turnovers: — 3 vs. Central Arkansas (11/5/19)
Rlocks: —

Steals: —
Minutes Played: — 16 vs. Central Arkansas (11/5/19)

#### CAREER HIGHS

Points: — 27 vs. Ole Miss (11/23/18)
FG: — 11 vs. Ole Miss (11/23/18)
FGA: — 13, three times
3FG: — 1, three times
3FGA: — 2 at lowa State (1/13/18)
FT: — 7 vs. Prairie View A&M (11/12/18)
FTA: — 10 vs. SFA (12/18/18)
Rebounds: — 15 at lowa State (1/13/18)

Assists: - 4, four times

**Turnovers:** — 4 vs. Oregon (12/21/18) **Blocks:** — 6 vs. South Dakota (11/27/18) **Steals:** — 3 vs. SFA (12/18/18)

Minutes Played: -38 vs. Oregon (12/21/18)

| MISCELLANEOUS           | S     |        |           |
|-------------------------|-------|--------|-----------|
|                         | 19-20 | CAREER | BU RECORD |
| Double-Figure Points:   | _     | 21     | 13-8      |
| Double-Figure Rebounds: | _     | 3      | 2-1       |
| Double-Doubles:         | _     | 3      | 2-1       |
| 20 + Points:            | _     | 2      | 0-2       |
| 2+ Blocks:              | _     | 20     | 13-7      |
| Led team in Points:     | _     | 6      | 1-5       |
| Led team in Rebounds:   | _     | 11     | 5-6       |
| Led team in Blocks:     | _     | 19     | 10-9      |
| Led team in Assists:    | _     | 5      | 3-2       |

#### **CLARK NOTEBOOK**

- Strong, skilled junior forward; consensus four-star recruit out of San Antonio's Wagner High School
- Missed final 20 games last season after suffering left-knee injury on Jan. 8 had successful surgery on Jan. 31
- Played first game in 301 days in 2019-20 season-opener vs. Central Arkansas (11/5), started and played 16 minutes
- Led nation with .737 field goal percentage last season until he fell from qualification on Jan. 26 (min. 75% games played)
- Scored in double-figures in 11 of 14 games last season after doing so in 10 of 33 games as freshman
- Started first 14 games last season and recorded multiple blocks in 11 of 14 games, including 3 games with 5 + blocks
- Earned first Big 12 Player of the Week honor after 17 points (8-of-9 FGs), 12 rebounds and 5 blocks vs. New Orleans (12/29/18)
- Shot perfect 9-of-9 from field for 24 points in career-high 37 minutes vs. SFA (12/18/18)
- Scored career-high 27 points on 11-of-13 shooting in career-high 35 minutes vs. Ole Miss (11/23/18)
- Current .659 career FG% (178-of-270) is 2nd-best in program history (Josh Lomers .6627)
- Led team with .608 field goal percentage in 2017-18, 2nd-best by a freshman in program history (Quincy Acy .655)

| 2019-20 GAME           | -BY-G/ | A M E |     |     |     |     |          |    |   |   |   |   |     |
|------------------------|--------|-------|-----|-----|-----|-----|----------|----|---|---|---|---|-----|
| OPPONENT               | DATE   | GS    | MIN | FG  | 3FG | FT  | OR-DR-TR | PF | Α | T | В | S | PTS |
| Central Arkansas       | 11/5   | *     | 16  | 1-3 | 0-1 | 1-2 | 1-3-4    | 4  | 2 | 3 | 0 | 0 | 3   |
| vs. Washington         | 11/8   |       |     |     |     |     |          |    |   |   |   |   |     |
| Texas State            | 11/15  |       |     |     |     |     |          |    |   |   |   |   |     |
| vs. Ohio               | 11/21  |       |     |     |     |     |          |    |   |   |   |   |     |
| vs. TBD                | 11/22  |       |     |     |     |     |          |    |   |   |   |   |     |
| vs. TBD                | 11/24  |       |     |     |     |     |          |    |   |   |   |   |     |
| Maryland-Eastern Shore | 12/3   |       |     |     |     |     |          |    |   |   |   |   |     |
| Arizona                | 12/7   |       |     |     |     |     |          |    |   |   |   |   |     |
| Butler                 | 12/10  |       |     |     |     |     |          |    |   |   |   |   |     |
| vs. UT Martin          | 12/18  |       |     |     |     |     |          |    |   |   |   |   |     |
| Jackson State          | 12/30  |       |     |     |     |     |          |    |   |   |   |   |     |
| Texas                  | 1/4    |       |     |     |     |     |          |    |   |   |   |   |     |
| at Texas Tech          | 1/7    |       |     |     |     |     |          |    |   |   |   |   |     |
| at Kansas              | 1/11   |       |     |     |     |     |          |    |   |   |   |   |     |
| Iowa State             | 1/15   |       |     |     |     |     |          |    |   |   |   |   |     |
| at Oklahoma State      | 1/18   |       |     |     |     |     |          |    |   |   |   |   |     |
| Oklahoma               | 1/20   |       |     |     |     |     |          |    |   |   |   |   |     |
| at Florida             | 1/25   |       |     |     |     |     |          |    |   |   |   |   |     |
| at Iowa State          | 1/29   |       |     |     |     |     |          |    |   |   |   |   |     |
| TCU                    | 2/1    |       |     |     |     |     |          |    |   |   |   |   |     |
| at Kansas State        | 2/3    |       |     |     |     |     |          |    |   |   |   |   |     |
| Oklahoma State         | 2/8    |       |     |     |     |     |          |    |   |   |   |   |     |
| at Texas               | 2/10   |       |     |     |     |     |          |    |   |   |   |   |     |
| West Virginia          | 2/15   |       |     |     |     |     |          |    |   |   |   |   |     |
| at Oklahoma            | 2/18   |       |     |     |     |     |          |    |   |   |   |   |     |
| Kansas                 | 2/22   |       |     |     |     |     |          |    |   |   |   |   |     |
| Kansas State           | 2/25   |       |     |     |     |     |          |    |   |   |   |   |     |
| at TCU                 | 2/29   |       |     |     |     |     |          |    |   |   |   |   |     |
| Texas Tech             | 3/2    |       |     |     |     |     |          |    |   |   |   |   |     |
| at West Virginia       | 3/7    |       |     |     |     |     |          |    |   |   |   |   |     |

| CLARK'S       | CLARK'S CAREER STATS |           |         |      |       |      |        |      |             |     |       |    |    |    |    |     |      |
|---------------|----------------------|-----------|---------|------|-------|------|--------|------|-------------|-----|-------|----|----|----|----|-----|------|
| YEAR          | GP-GS                | MIN-AVG   | FG-A    | PCT  | 3FG-A | PCT  | FT-A   | PCT  | OFF-DEF-TOT | AVG | PF-D  | Α  | TO | В  | S  | TP  | AVG  |
| 2017-18 (FR.) | 33-30                | 657-19.9  | 93-153  | .608 | 2-7   | .286 | 36-55  | .655 | 47-101-148  | 4.5 | 80-3  | 25 | 38 | 29 | 18 | 224 | 6.8  |
| 2018-19 (SO.) | 14-14                | 417-29.8  | 84-114  | .737 | 1-4   | .250 | 36-54  | .667 | 31-57-88    | 6.3 | 41-2  | 23 | 23 | 34 | 15 | 205 | 14.6 |
| 2019-20 (JR.) | 1-1                  | 16-16.0   | 1-3     | .333 | 0-1   | .000 | 1-2    | .500 | 1-3-4       | 4.0 | 4-0   | 2  | 3  | 0  | 0  | 3   | 3.0  |
| CAREER        | 48-45                | 1090-22.7 | 178-270 | .659 | 3-12  | .250 | 73-111 | .658 | 79-161-240  | 5.0 | 125-5 | 50 | 64 | 63 | 33 | 432 | 9.0  |



#### 33 — FREDDIE GILLESPIE

F • 6-9 • 245 • RSR. • 1L ST. PAUL, MINN. (CARLETON)

#### SEASON HIGHS

Points: - 14 vs. Central Arkansas (11/5/19) **FG:** — 6 vs. Central Arkansas (11/5/19) FGA: - 7 vs. Central Arkansas (11/5/19) 3FG: -

3FGA: -FT: - 2 vs. Central Arkansas (11/5/19) FTA: - 2 vs. Central Arkansas (11/5/19) Rebounds: - 7 vs. Central Arkansas (11/5/19)

Assists: - 2 vs. Central Arkansas (11/5/19)

Turnovers: -

Blocks: - 1 vs. Central Arkansas (11/5/19)

Steals: -

Minutes Played: - 26 vs. Central Arkansas (11/5/19)

#### CAREER HIGHS

Points: - 14, three times

FG: - 7 at Iowa State (2/19/19)

FGA: - 9 vs. Oklahoma State (3/6/19)

3FGA: -

FT: - 4 at Oklahoma State (1/14/19); vs. Texas Tech (1/19/19)

FTA: - 6 vs. Oklahoma State (3/6/19) **Rebounds:** — 11 vs. Texas (2/27/19)

Assists: - 2 vs. Kansas State (2/9/19); vs. Central Arkansas (11/5/19) Turnovers: - 3 vs. Kansas (1/12/19); vs. Kansas State (2/9/19)

Blocks: - 4 vs. Texas (2/27/19)

Steals: - 2. five times

Minutes Played: - 36 vs. Texas (2/27/19)

#### MISCELLANEOUS 19-20 CAREER BU RECORD Double-Figure Points: 1 5 3-2 Double-Figure Rebounds: 2 2-0 Double-Doubles: 1-0 2+ Blocks: 9 7-2 Led team in Points: Led team in Rehounds: 6 4-2 Led team in Blocks: 10 7-3 Led team in Assists: Led team in Bench Points: 4-2

#### GILLESPIE NOTEBOOK

- Former walk-on forward, sat out 2017-18 after transferring from Division III Carleton College in Northfield, Minn.
- Went from playing 16 total minutes in first year at D3 Carleton to starting 8 Big 12 games as junior at Baylor last season
- Tied career-high with 14 points, added 7 rebounds in 26 minutes of season-opener vs. Central Arkansas (11/5/19)
- Started 10 of team's last 13 games since 2/9/19; joined rotation after Tristan Clark's injury in Jan. 2019 (8 healthy DNPs prior)
- Had first double-double with 14 points (7-8 FGs) and 10 rebounds, 2 blocks in 31 minutes of win at No. 19 Iowa State (2/19/19)
- Had crucial offensive rebound and putback to extend Baylor lead to 57-53 with 35 seconds left in win vs. Oklahoma (2/11/19)
- Awarded scholarship prior to 2018-19 season
- Played only 16 minutes during 2015-16 freshman season at Carleton, totaling 4 points, 7 rebounds and 2 blocks
- Developed into 2nd-team All-MIAC and All-MIAC Defensive Team selection as sophomore in 2016-17
- · First played organized basketball in eighth grade and missed parts of three high school seasons with injuries
- AP distinction scholar and summa cum laude graduate at East Ridge High School in Woodbury, Minn.

| 2019-20 GAME           | -BY-G/ | AME |     |     |     |     |          |    |   |   |   |   |     |
|------------------------|--------|-----|-----|-----|-----|-----|----------|----|---|---|---|---|-----|
| OPPONENT               | DATE   | GS  | MIN | FG  | 3FG | FT  | OR-DR-TR | PF | Α | T | В | S | PTS |
| Central Arkansas       | 11/5   | *   | 26  | 6-7 | 0-0 | 2-2 | 4-3-7    | 1  | 2 | 0 | 1 | 0 | 14  |
| vs. Washington         | 11/8   |     |     |     |     |     |          |    |   |   |   |   |     |
| Texas State            | 11/15  |     |     |     |     |     |          |    |   |   |   |   |     |
| vs. Ohio               | 11/21  |     |     |     |     |     |          |    |   |   |   |   |     |
| vs. TBD                | 11/22  |     |     |     |     |     |          |    |   |   |   |   |     |
| vs. TBD                | 11/24  |     |     |     |     |     |          |    |   |   |   |   |     |
| Maryland-Eastern Shore | 12/3   |     |     |     |     |     |          |    |   |   |   |   |     |
| Arizona                | 12/7   |     |     |     |     |     |          |    |   |   |   |   |     |
| Butler                 | 12/10  |     |     |     |     |     |          |    |   |   |   |   |     |
| vs. UT Martin          | 12/18  |     |     |     |     |     |          |    |   |   |   |   |     |
| Jackson State          | 12/30  |     |     |     |     |     |          |    |   |   |   |   |     |
| Texas                  | 1/4    |     |     |     |     |     |          |    |   |   |   |   |     |
| at Texas Tech          | 1/7    |     |     |     |     |     |          |    |   |   |   |   |     |
| at Kansas              | 1/11   |     |     |     |     |     |          |    |   |   |   |   |     |
| Iowa State             | 1/15   |     |     |     |     |     |          |    |   |   |   |   |     |
| at Oklahoma State      | 1/18   |     |     |     |     |     |          |    |   |   |   |   |     |
| Oklahoma               | 1/20   |     |     |     |     |     |          |    |   |   |   |   |     |
| at Florida             | 1/25   |     |     |     |     |     |          |    |   |   |   |   |     |
| at Iowa State          | 1/29   |     |     |     |     |     |          |    |   |   |   |   |     |
| TCU                    | 2/1    |     |     |     |     |     |          |    |   |   |   |   |     |
| at Kansas State        | 2/3    |     |     |     |     |     |          |    |   |   |   |   |     |
| Oklahoma State         | 2/8    |     |     |     |     |     |          |    |   |   |   |   |     |
| at Texas               | 2/10   |     |     |     |     |     |          |    |   |   |   |   |     |
| West Virginia          | 2/15   |     |     |     |     |     |          |    |   |   |   |   |     |
| at Oklahoma            | 2/18   |     |     |     |     |     |          |    |   |   |   |   |     |
| Kansas                 | 2/22   |     |     |     |     |     |          |    |   |   |   |   |     |
| Kansas State           | 2/25   |     |     |     |     |     |          |    |   |   |   |   |     |
| at TCU                 | 2/29   |     |     |     |     |     |          |    |   |   |   |   |     |
| Texas Tech             | 3/2    |     |     |     |     |     |          |    |   |   |   |   |     |
| at West Virginia       | 3/7    |     |     |     |     |     |          |    |   |   |   |   |     |

| GILLESPI           | E'S CAR  | LETON STAT | TS      |      |       |      |        |       |             |     |       |    |    |     |    |     |      |
|--------------------|----------|------------|---------|------|-------|------|--------|-------|-------------|-----|-------|----|----|-----|----|-----|------|
| YEAR               | GP-GS    | MIN-AVG    | FG-A    | PCT  | 3FG-A | PCT  | FT-A   | PCT   | OFF-DEF-TOT | AVG | PF-D  | Α  | TO | В   | S  | TP  | AVG  |
| 2015-16 (FR.)      | 4-0      | 16-4.0     | 1-2     | .500 | 0-0   | .000 | 2-8    | .250  | 0-7-7       | 1.8 | 2-0   | 1  | 0  | 2   | 1  | 4   | 1.0  |
| 2016-17 (SO.)      | 27-23    | 616-22.8   | 117-220 | .532 | 0-0   | .000 | 35-60  | .583  | 72-152-224  | 8.3 | 75-3  | 22 | 37 | 69  | 15 | 269 | 10.0 |
| CAREER             | 31-23    | 632-20.4   | 118-222 | .532 | 0.0   | .000 | 37-68  | .544  | 72-159-231  | 7.5 | 77-3  | 23 | 37 | 71  | 16 | 273 | 8.8  |
|                    |          |            |         |      |       |      |        |       |             |     |       |    |    |     |    |     |      |
| GILLESPI           | E'S BAY  | LOR STATS  |         |      |       |      |        |       |             |     |       |    |    |     |    |     |      |
| YEAR               | GP-GS    | MIN-AVG    | FG-A    | PCT  | 3FG-A | PCT  | FT-A   | PCT   | OFF-DEF-TOT | AVG | PF-D  | Α  | TO | В   | S  | TP  | AVG  |
| 2018-19 (RJR       | .) 26-11 | 476-18.3   | 60-92   | .652 | 0-0   | .000 | 17-32  | .531  | 55-59-114   | 4.4 | 71-2  | 9  | 26 | 28  | 17 | 137 | 5.3  |
| 2019-20 (RSR       | .) 1-1   | 26-26.0    | 6-7     | .857 | 0-0   | .000 | 2-2    | 1.000 | 4-3-7       | 7.0 | 1-0   | 2  | 0  | 1   | 0  | 14  | 14.0 |
| <b>BU CAREER</b>   | 27-12    | 502-18.6   | 66-99   | .667 | 0.0   | .000 | 19-34  | .559  | 59-62-121   | 4.5 | 72-2  | 11 | 26 | 29  | 17 | 151 | 5.6  |
| <b>NCAA CAREEF</b> | 58-35    | 1134-19.6  | 184-321 | .573 | 0.0   | .000 | 56-102 | .549  | 131-221-352 | 6.1 | 149-5 | 34 | 63 | 100 | 33 | 424 | 7.3  |



24 — MATTHEW MAYER G/F • 6-9 • 210 • SO. • 1L AUSTIN, TEXAS (WESTLAKE HS)

Points: — 8 vs. Central Arkansas (11/5/19) FG: — 3 vs. Central Arkansas (11/5/19) FGA: — 7 vs. Central Arkansas (11/5/19) 3FG: — 2 vs. Central Arkansas (11/5/19)

**3FGA**: - 2 vs. Central Arkansas (11/5/19)

FT: – FTA: –

Rebounds: - 2 vs. Central Arkansas (11/5/19)

Assists: — Turnovers: – Blocks: — Steals: —

Minutes Played: - 14 vs. Central Arkansas (11/5/19)

#### CAREER HIGHS

Points: — 18 vs. Nicholls (11/16/18) FG: — 7 vs. Nicholls (11/16/18) FGA: — 12 vs. Nicholls (11/16/18) 3FG: — 3 vs. Nicholls (11/16/18) 3FGA: — 6 vs. Nicholls (11/16/18)

FT: - 5, three times

FTA: — 8 at Texas Tech (2/16/19)
Rebounds: — 7 vs. Ole Miss (11/23/18)

**Assists:** -3 vs. Alabama (1/26/19); vs. TCU (2/2/19)

**Turnovers:** — 5 vs. Ole Miss (11/23/18) **Blocks:** — 2 vs. Alabama (1/26/19) **Steals:** — 4 at Oklahoma (1/28/19)

Minutes Played: - 30 vs. Ole Miss (11/23/18)


| <b>MISCELLANEOUS</b>      |       |        |           |
|---------------------------|-------|--------|-----------|
|                           | 19-20 | CAREER | BU RECORD |
| Double-Figure Points:     | _     | 5      | 2-3       |
| Double-Figure Rebounds:   | _     | _      | _         |
| Double-Doubles:           | _     | _      | _         |
| 5+ Assists:               | _     | _      | _         |
| Led team in Points:       | _     | 1      | 1-0       |
| Led team in Rebounds:     | _     | 1      | 0-1       |
| Led team in Blocks:       | _     | 2      | 1-1       |
| Led team in Assists:      | _     | _      | _         |
| Led team in Bench Points: | _     | 10     | 4-6       |

#### MAYER NOTEBOOK

- Sophomore wing with length, range and quick release, provides instant offense off bench
- Played off bench in 34 of 35 games during BU career, including 22 games with double-digit minutes played
- Made both 3-point attempts and had 8 points in 14 minutes off bench in season opener vs. UCA
- Scored in double-figures off bench in 5 games last season, including 18 vs. Nicholls State, 17 at TCU and 10 at Texas
- Scored 17 points on just 5-of-9 shooting in 14 minutes off bench at TCU (1/5/19)
- Posted game-high 18 points in just 18 minutes off bench vs. Nicholls State (11/16/18)
- Four-star recruit from Austin's Westlake High School, ranked among top-100 recruits nationally in 2018 class
- Helped Westlake to 36-4 record as senior in 2017-18, playing alongside Xavier's Keonte Kennedy and Texas' Brock Cunningham

| 2019-20 GAME           | -BY-G | AME |     |     |     |     |          |    |   |   |   |   |     |
|------------------------|-------|-----|-----|-----|-----|-----|----------|----|---|---|---|---|-----|
| OPPONENT               | DATE  | GS  | MIN | FG  | 3FG | FT  | OR-DR-TR | PF | Α | T | В | S | PTS |
| Central Arkansas       | 11/5  |     | 14  | 3-7 | 2-2 | 0-0 | 0-2-2    | 1  | 0 | 0 | 0 | 0 | 8   |
| vs. Washington         | 11/8  |     |     |     |     |     |          |    |   |   |   |   |     |
| Texas State            | 11/15 |     |     |     |     |     |          |    |   |   |   |   |     |
| vs. Ohio               | 11/21 |     |     |     |     |     |          |    |   |   |   |   |     |
| vs. TBD                | 11/22 |     |     |     |     |     |          |    |   |   |   |   |     |
| vs. TBD                | 11/24 |     |     |     |     |     |          |    |   |   |   |   |     |
| Maryland-Eastern Shore | 12/3  |     |     |     |     |     |          |    |   |   |   |   |     |
| Arizona                | 12/7  |     |     |     |     |     |          |    |   |   |   |   |     |
| Butler                 | 12/10 |     |     |     |     |     |          |    |   |   |   |   |     |
| vs. UT Martin          | 12/18 |     |     |     |     |     |          |    |   |   |   |   |     |
| Jackson State          | 12/30 |     |     |     |     |     |          |    |   |   |   |   |     |
| Texas                  | 1/4   |     |     |     |     |     |          |    |   |   |   |   |     |
| at Texas Tech          | 1/7   |     |     |     |     |     |          |    |   |   |   |   |     |
| at Kansas              | 1/11  |     |     |     |     |     |          |    |   |   |   |   |     |
| Iowa State             | 1/15  |     |     |     |     |     |          |    |   |   |   |   |     |
| at Oklahoma State      | 1/18  |     |     |     |     |     |          |    |   |   |   |   |     |
| Oklahoma               | 1/20  |     |     |     |     |     |          |    |   |   |   |   |     |
| at Florida             | 1/25  |     |     |     |     |     |          |    |   |   |   |   |     |
| at Iowa State          | 1/29  |     |     |     |     |     |          |    |   |   |   |   |     |
| TCU                    | 2/1   |     |     |     |     |     |          |    |   |   |   |   |     |
| at Kansas State        | 2/3   |     |     |     |     |     |          |    |   |   |   |   |     |
| Oklahoma State         | 2/8   |     |     |     |     |     |          |    |   |   |   |   |     |
| at Texas               | 2/10  |     |     |     |     |     |          |    |   |   |   |   |     |
| West Virginia          | 2/15  |     |     |     |     |     |          |    |   |   |   |   |     |
| at Oklahoma            | 2/18  |     |     |     |     |     |          |    |   |   |   |   |     |
| Kansas                 | 2/22  |     |     |     |     |     |          |    |   |   |   |   |     |
| Kansas State           | 2/25  |     |     |     |     |     |          |    |   |   |   |   |     |
| at TCU                 | 2/29  |     |     |     |     |     |          |    |   |   |   |   |     |
| Texas Tech             | 3/2   |     |     |     |     |     |          |    |   |   |   |   |     |
| at West Virginia       | 3/7   |     |     |     |     |     |          |    |   |   |   |   |     |

| MAYER'S       | CAREER | STATS    |        |      |        |       |       |      |             |     |      |    |    |   |    |     |     |
|---------------|--------|----------|--------|------|--------|-------|-------|------|-------------|-----|------|----|----|---|----|-----|-----|
| YEAR          | GP-GS  | MIN-AVG  | FG-A   | PCT  | 3FG-A  | PCT   | FT-A  | PCT  | OFF-DEF-TOT | AVG | PF-D | Α  | TO | В | S  | TP  | AVG |
| 2018-19 (FR.) | 33-0   | 388-11.8 | 51-154 | .331 | 20-65. | 308   | 31-47 | .660 | 24-42-66    | 2.0 | 34-0 | 26 | 25 | 8 | 17 | 153 | 4.6 |
| 2019-20 (SO.) | 1-0    | 14-14.0  | 3-7    | .429 | 2-2    | 1.000 | 0-0   | .000 | 0-2-2       | 2.0 | 1-0  | 0  | 0  | 0 | 0  | 8   | 8.0 |
| CARFER        | 34.0   | ΔN2.11 R | 54.161 | 335  | 22.67  | 328   | 31.47 | 660  | 24.44.68    | 2 በ | 35.0 | 26 | 25 | 8 | 17 | 161 | 47  |



#### **45 — DAVION MITCHELL**

G • 6-2 • 195 • RSO. • SQ HINESVILLE, GA. (AUBURN)

#### SEASON HIGHS

Points: — 7 vs. Central Arkansas (11/5/19) FG: — 3 vs. Central Arkansas (11/5/19) FGA: — 6 vs. Central Arkansas (11/5/19) 3FG: — 1 vs. Central Arkansas (11/5/19)

**3FGA:** — 4 vs. Central Arkansas (11/5/19) **FT:** —

FTA: - 3 vs. Central Arkansas (11/5/19) Rebounds: - 1 vs. Central Arkansas (11/5/19) Assists: - 5 vs. Central Arkansas (11/5/19)

Turnovers: — 1 vs. Central Arkansas (11/5/19)

Blocks: —

Steals: -

Minutes Played: - 24 vs. Central Arkansas (11/5/19)

#### CAREER HIGHS

**Points:** — 10 vs. George Mason (12/3/17); vs. UConn (12/23/17)\*

FG: - 4, three times\*

**FGA:** -7 vs. George Mason  $(12/3/17)^*$ 

3FG: -2, three times\*

3FGA: − 4, six times

FT: - 4 vs. Norfolk State (11/10/17); vs. Winthrop (11/24/17)\*

FTA: - 5 vs. Norfolk State (11/10/17)\*

Rehounds: - 4 vs. Norfolk State (11/10/17)

 $\textbf{Rebounds:} - 4 \text{ vs. Norfolk State } (11/10/17)^*$ 

**Assists:** -5, three times

Turnovers: — 4 vs. Texas A&M (2/7/18)\*

Blocks: — 1 vs. Missouri (1/24/18)\*

Steals: — 3 vs. Alabama (3/9/18)\*

 $\textbf{Minutes Played:} - 25 \text{ vs. Hofstra } (11/19/17)^*$ 

\* - while at Auburn

#### 

#### MITCHELL NOTEBOOK

- Lightning quick redshirt sophomore point guard, sat out last season after transferring to Baylor from Auburn
- Made first collegiate start and posted 7 points and career-high 5 assists in Baylor debut vs. Central Arkansas
- Teams are perfect 13-0 in games in which he's played 20+ minutes (12-0 at Auburn, 1-0 at Baylor)
- Came off bench in all 34 games as freshman at Auburn in 2017-18, helping Tigers to 26-8 record and SEC title
- Consensus 4-star recruit, ranked as high as No. 33 nationally in 2017 class by 247Sports
- Ranked 2nd on Auburn team with .566 2-point FG percentage and 18.4 assist rate in 2017-18
- Has team-high 41-inch max vertical, 33.5-inch no-step vertical

| OPPONENT               | DATE  | GS | MIN | FG  | 3FG | FT  | OR-DR-TR | PF | Α | T | В | S | PT |
|------------------------|-------|----|-----|-----|-----|-----|----------|----|---|---|---|---|----|
| Central Arkansas       | 11/5  | *  | 24  | 3-6 | 1-4 | 0-3 | 0-1-1    | 3  | 5 | 1 | 0 | 1 |    |
| vs. Washington         | 11/8  |    |     |     |     |     |          |    |   |   |   |   |    |
| Texas State            | 11/15 |    |     |     |     |     |          |    |   |   |   |   |    |
| vs. Ohio               | 11/21 |    |     |     |     |     |          |    |   |   |   |   |    |
| vs. TBD                | 11/22 |    |     |     |     |     |          |    |   |   |   |   |    |
| vs. TBD                | 11/24 |    |     |     |     |     |          |    |   |   |   |   |    |
| Maryland-Eastern Shore | 12/3  |    |     |     |     |     |          |    |   |   |   |   |    |
| Arizona                | 12/7  |    |     |     |     |     |          |    |   |   |   |   |    |
| Butler                 | 12/10 |    |     |     |     |     |          |    |   |   |   |   |    |
| vs. UT Martin          | 12/18 |    |     |     |     |     |          |    |   |   |   |   |    |
| Jackson State          | 12/30 |    |     |     |     |     |          |    |   |   |   |   |    |
| Texas                  | 1/4   |    |     |     |     |     |          |    |   |   |   |   |    |
| at Texas Tech          | 1/7   |    |     |     |     |     |          |    |   |   |   |   |    |
| at Kansas              | 1/11  |    |     |     |     |     |          |    |   |   |   |   |    |
| Iowa State             | 1/15  |    |     |     |     |     |          |    |   |   |   |   |    |
| at Oklahoma State      | 1/18  |    |     |     |     |     |          |    |   |   |   |   |    |
| Oklahoma               | 1/20  |    |     |     |     |     |          |    |   |   |   |   |    |
| at Florida             | 1/25  |    |     |     |     |     |          |    |   |   |   |   |    |
| at Iowa State          | 1/29  |    |     |     |     |     |          |    |   |   |   |   |    |
| TCU                    | 2/1   |    |     |     |     |     |          |    |   |   |   |   |    |
| at Kansas State        | 2/3   |    |     |     |     |     |          |    |   |   |   |   |    |
| Oklahoma State         | 2/8   |    |     |     |     |     |          |    |   |   |   |   |    |
| at Texas               | 2/10  |    |     |     |     |     |          |    |   |   |   |   |    |
| West Virginia          | 2/15  |    |     |     |     |     |          |    |   |   |   |   |    |
| at Oklahoma            | 2/18  |    |     |     |     |     |          |    |   |   |   |   |    |
| Kansas                 | 2/22  |    |     |     |     |     |          |    |   |   |   |   |    |
| Kansas State           | 2/25  |    |     |     |     |     |          |    |   |   |   |   |    |
| at TCU                 | 2/29  |    |     |     |     |     |          |    |   |   |   |   |    |
| Texas Tech             | 3/2   |    |     |     |     |     |          |    |   |   |   |   |    |
|                        |       |    |     |     |     |     |          |    |   |   |   |   |    |

| MITCHEL       | L'S AUB  | URN STATS |        |      |       |      |       |      |             |     |      |    |    |   |    |     |     |
|---------------|----------|-----------|--------|------|-------|------|-------|------|-------------|-----|------|----|----|---|----|-----|-----|
| YEAR          | GP-GS    | MIN-AVG   | FG-A   | PCT  | 3FG-A | PCT  | FT-A  | PCT  | OFF-DEF-TOT | AVG | PF-D | Α  | TO | В | S  | TP  | AVG |
| 2017-18 (FR.) | 34-0     | 582-17.1  | 45-105 | .429 | 15-52 | .288 | 21-31 | .677 | 9-30-39     | 1.1 | 73-1 | 63 | 38 | 1 | 18 | 126 | 3.7 |
|               |          |           |        |      |       |      |       |      |             |     |      |    |    |   |    |     |     |
| MITCHEL       | L'S BAYI | LOR STATS |        |      |       |      |       |      |             |     |      |    |    |   |    |     |     |
| YEAR          | GP-GS    | MIN-AVG   | FG-A   | PCT  | 3FG-A | PCT  | FT-A  | PCT  | OFF-DEF-TOT | AVG | PF-D | Α  | TO | В | S  | TP  | AVG |
| 2019-20 (RSO  | .) 1-1   | 24-24.0   | 3-6    | .500 | 1-4   | .250 | 0-3   | .000 | 0-1-1       | 1.0 | 3-0  | 5  | 1  | 0 | 1  | 7   | 7.0 |
| NCAA CAREE    | R 35-1   | 606-17.3  | 48-111 | .432 | 16-56 | .286 | 21-34 | .618 | 9-31-40     | 1.1 | 76-1 | 68 | 39 | 1 | 19 | 133 | 3.8 |



13 - JACKSON MOFFATT G/F • 6-6 • 210 • RFR. • SQ **MAGNOLIA, TEXAS (MAGNOLIA HS)** 

#### SEASON/CAREER HIGHS Points: -FG: -FGA: - 2 vs. Central Arkansas (11/5/19) 3FG: -**3FGA**: - 2 vs. Central Arkansas (11/5/19) FT: -FTA: -Rebounds: - 1 vs. Central Arkansas (11/5/19) Assists: -Turnovers: -Blocks: -Steals: -

Minutes Played: -


| MISCELLANEOUS           |       |           |
|-------------------------|-------|-----------|
|                         | 19-20 | BU RECORD |
| Double-Figure Points:   | -     | _         |
| Double-Figure Rebounds: | -     | _         |
| Double-Doubles:         | _     | _         |
| 5+ Assists:             | -     | _         |
| Led team in Points:     | _     | _         |
| Led team in Rebounds:   | -     | _         |
| Led team in Blocks:     | -     | _         |
| Led team in Assists:    | -     | _         |
|                         |       |           |

#### MOFFATT NOTEBOOK

- Redshirt freshman walk-on wing from Magnolia High School, played on practice squad last season
- Made collegiate debut with 3 minutes off bench in season opener vs. Central Arkansas (11/5)
- Scored 2,066 points during prep career, becoming Magnolia's all-time leading scorer
- Named 2018 District 20-5A Offensive MVP after averaging 25.5 points and 8.0 rebounds
- 3-time first-team All-District 20-5A honoree and 2-time TABC All-Region selection
- Holds MHS record for single-game scoring with 45-point game

| OPPONENT               | DATE  | GS | MIN | FG  | 3FG | FT  | OR-DR-TR | PF | Α | T | В | S | PTS |
|------------------------|-------|----|-----|-----|-----|-----|----------|----|---|---|---|---|-----|
| Central Arkansas       | 11/5  |    | 3   | 0-2 | 0-2 | 0-0 | 0-1-1    | 0  | 0 | 0 | 0 | 0 | (   |
| vs. Washington         | 11/8  |    |     |     |     |     |          |    |   |   |   |   |     |
| Texas State            | 11/15 |    |     |     |     |     |          |    |   |   |   |   |     |
| vs. Ohio               | 11/21 |    |     |     |     |     |          |    |   |   |   |   |     |
| vs. TBD                | 11/22 |    |     |     |     |     |          |    |   |   |   |   |     |
| vs. TBD                | 11/24 |    |     |     |     |     |          |    |   |   |   |   |     |
| Maryland-Eastern Shore | 12/3  |    |     |     |     |     |          |    |   |   |   |   |     |
| Arizona                | 12/7  |    |     |     |     |     |          |    |   |   |   |   |     |
| Butler                 | 12/10 |    |     |     |     |     |          |    |   |   |   |   |     |
| vs. UT Martin          | 12/18 |    |     |     |     |     |          |    |   |   |   |   |     |
| Jackson State          | 12/30 |    |     |     |     |     |          |    |   |   |   |   |     |
| Texas                  | 1/4   |    |     |     |     |     |          |    |   |   |   |   |     |
| at Texas Tech          | 1/7   |    |     |     |     |     |          |    |   |   |   |   |     |
| at Kansas              | 1/11  |    |     |     |     |     |          |    |   |   |   |   |     |
| Iowa State             | 1/15  |    |     |     |     |     |          |    |   |   |   |   |     |
| at Oklahoma State      | 1/18  |    |     |     |     |     |          |    |   |   |   |   |     |
| Oklahoma               | 1/20  |    |     |     |     |     |          |    |   |   |   |   |     |
| at Florida             | 1/25  |    |     |     |     |     |          |    |   |   |   |   |     |
| at Iowa State          | 1/29  |    |     |     |     |     |          |    |   |   |   |   |     |
| TCU                    | 2/1   |    |     |     |     |     |          |    |   |   |   |   |     |
| at Kansas State        | 2/3   |    |     |     |     |     |          |    |   |   |   |   |     |
| Oklahoma State         | 2/8   |    |     |     |     |     |          |    |   |   |   |   |     |
| at Texas               | 2/10  |    |     |     |     |     |          |    |   |   |   |   |     |
| West Virginia          | 2/15  |    |     |     |     |     |          |    |   |   |   |   |     |
| at Oklahoma            | 2/18  |    |     |     |     |     |          |    |   |   |   |   |     |
| Kansas                 | 2/22  |    |     |     |     |     |          |    |   |   |   |   |     |
| Kansas State           | 2/25  |    |     |     |     |     |          |    |   |   |   |   |     |
| at TCU                 | 2/29  |    |     |     |     |     |          |    |   |   |   |   |     |
| Texas Tech             | 3/2   |    |     |     |     |     |          |    |   |   |   |   |     |
| at West Virginia       | 3/7   |    |     |     |     |     |          |    |   |   |   |   |     |

| MOFFATT'       | S CARE | ER STATS |      |      |       |      |      |      |             |     |      |   |    |   |   |    |     |
|----------------|--------|----------|------|------|-------|------|------|------|-------------|-----|------|---|----|---|---|----|-----|
| YEAR           | GP-GS  | MIN-AVG  | FG-A | PCT  | 3FG-A | PCT  | FT-A | PCT  | OFF-DEF-TOT | AVG | PF-D | Α | TO | В | S | TP | AVG |
| 2019-20 (RFR.) | 1-0    | 3-3.0    | 0-2  | .000 | 0-2   | .000 | 0-0  | .000 | 0-1-1       | 1.0 | 0-0  | 0 | 0  | 0 | 0 | 0  | 0.0 |
| CAREER         | 1-0    | 3-3.0    | 0-2  | .000 | 0-2   | .000 | 0-0  | .000 | 0-1-1       | 1.0 | 0-0  | 0 | 0  | 0 | 0 | 0  | 0.0 |



15 - OBIM OKEKE G • 6-0 • 225 • SR. • 1L LAS VEGAS, NEV. (BISHOP GORMAN HS)

Points:

FG: -

FGA: -1 vs. Central Arkansas (11/5/19)

3FG: -

3FGA: - 1 vs. Central Arkansas (11/5/19)

FT: -

FTA: -

Rebounds: - 2 vs. Central Arkansas (11/5/19)

Assists: - 2 vs. Central Arkansas (11/5/19)

Turnovers: -

Blocks: -

Steals: - 1 vs. Central Arkansas (11/5/19)

Minutes Played: - 4 vs. Central Arkansas (11/5/19)

#### CAREER HIGHS

Points: — 3, three times

FG: -1, five times

 $\mathbf{FGA:} - 3 \ \text{vs.} \ \text{Texas Southern} \ (12/14/17); \ \text{at Texas Tech} \ (2/16/19)$ 

**3FG:** -1, three times **3FGA**: -2, four times

FT: -

FTA: -

Rebounds: - 2 vs. Savannah State (12/17/17)

Assists: - 2 vs. Central Arkansas (11/5/19)

**Turnovers:** -2 vs. Southern (12/20/17)

Blocks: -

Steals: - 1. four times

Minutes Played: - 10 vs. Kansas State (2/9/19)

| MISCELLANEOUS         |       |           |
|-----------------------|-------|-----------|
|                       | 19-20 | BU RECORD |
| Double-Figure Points: | _     | _         |
| Led team in Points:   | _     | _         |
| Led team in Rebounds: | _     | _         |
| Led team in Assists:  | _     | _         |
|                       |       |           |

#### OKEKE NOTEBOOK

- Senior walk-on guard, played 3 seasons on Baylor football team before switching to MBB after 2017 FB season
- Posted 2 assists, 2 rebounds and 1 steal in 4 minutes off bench in season opener vs. Central Arkansas (11/5/19)
- Came off bench to play 9 games last season, including 2 conference games with 9+ minutes as back-up point guard
- Has appeared in 17 games during BU basketball career, totaling 13 points, 7 rebounds, 5 assists and 4 steals in 57 minutes
- Played career-high 10 minutes vs. K-State (2/9/19), filling in as back-up point guard with Mason and McClure injured
- Made Baylor MBB debut vs. Sam Houston State on Dec. 4, 2017, just 10 days after finishing football season
- Played in 5 football games during 2 seasons of action with Baylor football as running back and kick returner
- Won 5 state titles at Bishop Gorman HS in Las Vegas, 3 in basketball and 2 in football

| OPPONENT               | DATE  | GS | MIN | FG  | 3FG | FT  | OR-DR-TR | PF | Α | T | В | S | PT |
|------------------------|-------|----|-----|-----|-----|-----|----------|----|---|---|---|---|----|
| Central Arkansas       | 11/5  |    | 4   | 0-1 | 0-1 | 0-0 | 0-2-2    | 0  | 2 | 0 | 0 | 1 |    |
| vs. Washington         | 11/8  |    |     |     |     |     |          |    |   |   |   |   |    |
| Texas State            | 11/15 |    |     |     |     |     |          |    |   |   |   |   |    |
| vs. Ohio               | 11/21 |    |     |     |     |     |          |    |   |   |   |   |    |
| vs. TBD                | 11/22 |    |     |     |     |     |          |    |   |   |   |   |    |
| vs. TBD                | 11/24 |    |     |     |     |     |          |    |   |   |   |   |    |
| Maryland-Eastern Shore | 12/3  |    |     |     |     |     |          |    |   |   |   |   |    |
| Arizona                | 12/7  |    |     |     |     |     |          |    |   |   |   |   |    |
| Butler                 | 12/10 |    |     |     |     |     |          |    |   |   |   |   |    |
| vs. UT Martin          | 12/18 |    |     |     |     |     |          |    |   |   |   |   |    |
| Jackson State          | 12/30 |    |     |     |     |     |          |    |   |   |   |   |    |
| Texas                  | 1/4   |    |     |     |     |     |          |    |   |   |   |   |    |
| at Texas Tech          | 1/7   |    |     |     |     |     |          |    |   |   |   |   |    |
| at Kansas              | 1/11  |    |     |     |     |     |          |    |   |   |   |   |    |
| Iowa State             | 1/15  |    |     |     |     |     |          |    |   |   |   |   |    |
| at Oklahoma State      | 1/18  |    |     |     |     |     |          |    |   |   |   |   |    |
| Oklahoma               | 1/20  |    |     |     |     |     |          |    |   |   |   |   |    |
| at Florida             | 1/25  |    |     |     |     |     |          |    |   |   |   |   |    |
| at Iowa State          | 1/29  |    |     |     |     |     |          |    |   |   |   |   |    |
| TCU                    | 2/1   |    |     |     |     |     |          |    |   |   |   |   |    |
| at Kansas State        | 2/3   |    |     |     |     |     |          |    |   |   |   |   |    |
| Oklahoma State         | 2/8   |    |     |     |     |     |          |    |   |   |   |   |    |
| at Texas               | 2/10  |    |     |     |     |     |          |    |   |   |   |   |    |
| West Virginia          | 2/15  |    |     |     |     |     |          |    |   |   |   |   |    |
| at Oklahoma            | 2/18  |    |     |     |     |     |          |    |   |   |   |   |    |
| Kansas                 | 2/22  |    |     |     |     |     |          |    |   |   |   |   |    |
| Kansas State           | 2/25  |    |     |     |     |     |          |    |   |   |   |   |    |
| at TCU                 | 2/29  |    |     |     |     |     |          |    |   |   |   |   |    |
| Texas Tech             | 3/2   |    |     |     |     |     |          |    |   |   |   |   |    |
| at West Virginia       | 3/7   |    |     |     |     |     |          |    |   |   |   |   |    |

| OKEKE'S (     | CAREER | STATS   |      |      |       |      |      |      |             |     |      |   |    |   |   |    |     |
|---------------|--------|---------|------|------|-------|------|------|------|-------------|-----|------|---|----|---|---|----|-----|
| YEAR          | GP-GS  | MIN-AVG | FG-A | PCT  | 3FG-A | PCT  | FT-A | PCT  | OFF-DEF-TOT | AVG | PF-D | Α | T0 | В | S | TP | AVG |
| 2017-18 (SO.) | 7-0    | 21-3.0  | 1-8  | .125 | 1-7   | .143 | 0-0  | .000 | 1-1-2       | 0.3 | 1-0  | 3 | 3  | 0 | 1 | 3  | 0.4 |
| 2018-19 (JR.) | 9-0    | 32-3.6  | 4-11 | .364 | 2-9   | .222 | 0-0  | .000 | 1-2-3       | 0.3 | 7-0  | 0 | 2  | 0 | 2 | 10 | 1.1 |
| 2019-20 (SR.) | 1-0    | 4-4.0   | 0-1  | .000 | 0-1   | .000 | 0-0  | .000 | 0-2-2       | 2.0 | 0-0  | 2 | 0  | 0 | 1 | 0  | 0.0 |
| CAREER        | 17-0   | 57-3.4  | 5-20 | .250 | 3-17  | .176 | 0-0  | .000 | 2-5-7       | 0.4 | 8-0  | 5 | 5  | 0 | 4 | 13 | 0.8 |



31 — MACIO TEAGUE G • 6-3 • 195 • RJR. • SQ CINCINNATI, OHIO (UNC ASHEVILLE)

Points: — 18 vs. Central Arkansas (11/5/19)
FG: — 7 vs. Central Arkansas (11/5/19)
FGA: — 12 vs. Central Arkansas (11/5/19)
3FG: — 4 vs. Central Arkansas (11/5/19)
3FGA: — 6 vs. Central Arkansas (11/5/19)
FT: —

FTA: -

Rebounds: — 10 vs. Central Arkansas (11/5/19)
Assists: — 3 vs. Central Arkansas (11/5/19)
Turnovers: — 3 vs. Central Arkansas (11/5/19)
Blocks: —

Steals: — 1 vs. Central Arkansas (11/5/19)
Minutes Played: — 29 vs. Central Arkansas (11/5/19)

#### CAREER HIGHS

Points: — 36 at Campbell (2/1/18)\*
FG: — 14 at Campbell (2/1/18)\*
FGA: — 24 vs. USC (3/13/18)\*
3FG: — 7 at Campbell (2/1/18)\*
3FGA: — 15 at Campbell (2/1/18)\*
FT: — 12 at Charleston Southern (1/14/17)\*

FTA: — 14 vs. High Point (1/27/18)\*

Rebounds: - 11 at UNC Greensboro (12/19/17)\*

Assists: — 8 vs. Wofford (11/26/17)\*

Turnovers: - 8 at Rhode Island (11/10/17)\*

Blocks: -1, 11 times\*

Steals: -5 at Coastal Carolina  $(12/3/16)^*$ Minutes Played: -49 vs. USC  $(3/13/18)^*$ 

\* - while at UNC Asheville

| MISCELLANEOUS           |       |           |
|-------------------------|-------|-----------|
|                         | 19-20 | BU RECORD |
| Double-Figure Points:   | 1     | 1-0       |
| Double-Figure Rebounds: | 1     | 1-0       |
| Double-Doubles:         | 1     | 1-0       |
| 2+ Blocks:              | _     | _         |
| Led team in Points:     | _     | _         |
| Led team in Rebounds:   | 1     | 1-0       |
| Led team in Blocks:     | _     | _         |
| Led team in Assists:    | _     | _         |

#### TEAGUE NOTEBOOK

- Redshirt junior guard, sat out last season as transfer from UNC Asheville; played on practice squad
- Had 4th career double-double with 18 points and 10 rebounds in Baylor debut vs. Central Arkansas (11/5/19)
- Made at least one 3-pointer in 26 consecutive games played, including 22 games with 2+ 3FGs
- Has 7 career games with 6+ made 3FGs, 11 games with 5+ made 3FGs and 30 games with 3+ made 3FGs
- Career .441 3-point shooter, averaging 2.5 made 3s per games (171-of-388 over 69 games)
- Two-time first-team All-Big South honoree at UNC Asheville, 3x Big South Player of the Week
- Scored 1,078 points over 2 seasons at UNCA, 4th player in Big South history to reach 1k as soph.
- Played all 68 games (67 starts) at UNCA, scored in double-figures 54 times, had 20 games with 20+ pts
- Made nearly 3 treys per game (2.85) as sophomore at UNC Asheville in 2017-18

| OPPONENT               | DATE  | GS | MIN | FG   | 3FG | FT  | OR-DR-TR | PF | Α | T | В | S | PTS |
|------------------------|-------|----|-----|------|-----|-----|----------|----|---|---|---|---|-----|
| Central Arkansas       | 11/5  | *  | 29  | 7-12 | 4-6 | 0-0 | 1-9-10   | 2  | 3 | 3 | 0 | 1 | 18  |
| vs. Washington         | 11/8  |    |     |      |     |     |          |    |   |   |   |   |     |
| Texas State            | 11/15 |    |     |      |     |     |          |    |   |   |   |   |     |
| vs. Ohio               | 11/21 |    |     |      |     |     |          |    |   |   |   |   |     |
| vs. TBD                | 11/22 |    |     |      |     |     |          |    |   |   |   |   |     |
| vs. TBD                | 11/24 |    |     |      |     |     |          |    |   |   |   |   |     |
| Maryland-Eastern Shore | 12/3  |    |     |      |     |     |          |    |   |   |   |   |     |
| Arizona                | 12/7  |    |     |      |     |     |          |    |   |   |   |   |     |
| Butler                 | 12/10 |    |     |      |     |     |          |    |   |   |   |   |     |
| vs. UT Martin          | 12/18 |    |     |      |     |     |          |    |   |   |   |   |     |
| Jackson State          | 12/30 |    |     |      |     |     |          |    |   |   |   |   |     |
| Texas                  | 1/4   |    |     |      |     |     |          |    |   |   |   |   |     |
| at Texas Tech          | 1/7   |    |     |      |     |     |          |    |   |   |   |   |     |
| at Kansas              | 1/11  |    |     |      |     |     |          |    |   |   |   |   |     |
| lowa State             | 1/15  |    |     |      |     |     |          |    |   |   |   |   |     |
| at Oklahoma State      | 1/18  |    |     |      |     |     |          |    |   |   |   |   |     |
| Oklahoma               | 1/20  |    |     |      |     |     |          |    |   |   |   |   |     |
| at Florida             | 1/25  |    |     |      |     |     |          |    |   |   |   |   |     |
| at Iowa State          | 1/29  |    |     |      |     |     |          |    |   |   |   |   |     |
| TCU                    | 2/1   |    |     |      |     |     |          |    |   |   |   |   |     |
| at Kansas State        | 2/3   |    |     |      |     |     |          |    |   |   |   |   |     |
| Oklahoma State         | 2/8   |    |     |      |     |     |          |    |   |   |   |   |     |
| at Texas               | 2/10  |    |     |      |     |     |          |    |   |   |   |   |     |
| West Virginia          | 2/15  |    |     |      |     |     |          |    |   |   |   |   |     |
| at Oklahoma            | 2/18  |    |     |      |     |     |          |    |   |   |   |   |     |
| Kansas                 | 2/22  |    |     |      |     |     |          |    |   |   |   |   |     |
| Kansas State           | 2/25  |    |     |      |     |     |          |    |   |   |   |   |     |
| at TCU                 | 2/29  |    |     |      |     |     |          |    |   |   |   |   |     |
| Texas Tech             | 3/2   |    |     |      |     |     |          |    |   |   |   |   |     |
| at West Virginia       | 3/7   |    |     |      |     |     |          |    |   |   |   |   |     |

| TEAGUE'S      | UNC A | SHEVILLE ST | TATS    |      |         |      |         |      |             |     |       |     |     |    |    |      |      |
|---------------|-------|-------------|---------|------|---------|------|---------|------|-------------|-----|-------|-----|-----|----|----|------|------|
| YEAR          | GP-GS | MIN-AVG     | FG-A    | PCT  | 3FG-A   | PCT  | FT-A    | PCT  | OFF-DEF-TOT | AVG | PF-D  | Α   | TO  | В  | S  | TP   | AVG  |
| 2016-17 (FR.) | 33-32 | 1124-34.1   | 169-361 | .468 | 70-154  | .455 | 101-114 | .886 | 18-133-151  | 4.6 | 46-0  | 90  | 31  | 7  | 36 | 509  | 15.4 |
| 2017-18 (SO.) | 34-34 | 1200-35.3   | 181-433 | .418 | 97-228  | .425 | 110-127 | .866 | 17-132-149  | 4.4 | 57-0  | 85  | 70  | 4  | 54 | 569  | 16.7 |
| CAREER        | 67-66 | 2324-34.7   | 350-794 | .441 | 167-382 | .437 | 211-241 | .876 | 35-265-300  | 4.5 | 103-0 | 175 | 101 | 11 | 90 | 1078 | 16.1 |
|               |       |             |         |      |         |      |         |      |             |     |       |     |     |    |    |      |      |
| TEAGUE'S      | BAYLO | R STATS     |         |      |         |      |         |      |             |     |       |     |     |    |    |      |      |

| I EAGUE 3      | DATLU   | n SIAIS   |         |      |         |      |         |      |             |      |       |     |     |    |    |      |      |
|----------------|---------|-----------|---------|------|---------|------|---------|------|-------------|------|-------|-----|-----|----|----|------|------|
| YEAR           | GP-GS   | MIN-AVG   | FG-A    | PCT  | 3FG-A   | PCT  | FT-A    | PCT  | OFF-DEF-TOT | AVG  | PF-D  | Α   | TO  | В  | S  | TP   | AVG  |
| 2019-20 (RJR.) | 1-1     | 29-29.0   | 7-12    | .583 | 4-6     | .667 | 0-0     | .000 | 1-9-10      | 10.0 | 2-0   | 3   | 3   | 0  | 1  | 18   | 18.0 |
| NCAA CAREE     | R 68-67 | 2353-34.6 | 357-806 | .443 | 171-388 | .441 | 211-241 | .876 | 36-274-310  | 4.6  | 105-0 | 178 | 104 | 11 | 91 | 1096 | 16.1 |



#### 0 - FLO THAMBA

F • 6-10 • 240 • SO. • 1L

KINSHASA, CONGO (MOUNTAIN MISSION SCHOOL)

#### SEASON HIGHS

Points: - 4 vs. Central Arkansas (11/5/19)**FG:** — 2 vs. Central Arkansas (11/5/19) FGA: - 2 vs. Central Arkansas (11/5/19)

3FG: -

3FGA: -FT: -

FTA: - 1 vs. Central Arkansas (11/5/19) Rebounds: - 5 vs. Central Arkansas (11/5/19)

Assists: - 2 vs. Central Arkansas (11/5/19) Turnovers: - 1 vs. Central Arkansas (11/5/19) Blocks: - 1 vs. Central Arkansas (11/5/19)

Steals: -

Minutes Played: - 11 vs. Central Arkansas (11/5/19)

#### CAREER HIGHS

**Points:** - 6 vs. Southern (11/10/18): vs. Kansas (1/12/19) FG: -3 vs. Southern (11/10/18); vs. Kansas (1/12/19)

FGA: - 5 vs. Kansas (1/12/19)

3FG: -3FGA: -

FT: - 3 vs. Nicholls (11/16/18); at Texas Tech (2/16/19)

FTA: - 4 , four times**Rebounds:** -6, three times Assists: - 3 vs. TCU (2/2/19) Turnovers: - 2, seven times **Blocks:** – 2, six times

Steals: - 1. six times

Minutes Played: - 21 at OSU (1/14/19); vs. Oklahoma (2/11/19)

#### MISCELLANEOUS 19-20 CAREER BU RECORD Double-Figure Points: Double-Figure Rebounds: Double-Doubles: 2+ Blocks: 6 5-1 Led team in Points: Led team in Rebounds: Led team in Blocks: 6 4-2 Led team in Assists

#### THAMBA NOTEBOOK

- Sophomore big man with 7-foot-6 wingspan, originally from Kinshasa, Democratic Republic of the Congo
- Averaged 11.3 minutes in 20 games following Tristan Clark's injury in 2018-19 averaged 7.6 mpg prior to injury
- Played 11 minutes off bench in season opener vs. UCA (11/5/19), posting 4 points, 5 rebounds and 2 assists
- Came off bench in 33 of 34 games as freshman in 2018-19, including 15 games with double-digit minutes
- Had season-highs of 6 rebounds, 3 assists and 2 blocks in just 14 minutes vs. TCU (2/2/19) • Born in Congo, lived in England, France and South Africa, emigated to United States in 2014
- Averaged 14.0 points, 10.0 rebounds and 1.5 blocks as senior at Mountain Mission School in Grundy, Va.
- Late addition to 2018 signing class, ranked No. 243 overall and No. 34 center by 247Sports

| 2019-20 GAME           |       | AME |     |     |     |     |          |    |   |   |   |   |    |
|------------------------|-------|-----|-----|-----|-----|-----|----------|----|---|---|---|---|----|
| OPPONENT               | DATE  | GS  | MIN | FG  | 3FG | FT  | OR-DR-TR | PF | Α | T | В | S | PT |
| Central Arkansas       | 11/5  |     | 11  | 2-2 | 0-0 | 0-1 | 3-2-5    | 2  | 2 | 1 | 1 | 0 |    |
| vs. Washington         | 11/8  |     |     |     |     |     |          |    |   |   |   |   |    |
| Texas State            | 11/15 |     |     |     |     |     |          |    |   |   |   |   |    |
| vs. Ohio               | 11/21 |     |     |     |     |     |          |    |   |   |   |   |    |
| vs. TBD                | 11/22 |     |     |     |     |     |          |    |   |   |   |   |    |
| vs. TBD                | 11/24 |     |     |     |     |     |          |    |   |   |   |   |    |
| Maryland-Eastern Shore | 12/3  |     |     |     |     |     |          |    |   |   |   |   |    |
| Arizona                | 12/7  |     |     |     |     |     |          |    |   |   |   |   |    |
| Butler                 | 12/10 |     |     |     |     |     |          |    |   |   |   |   |    |
| vs. UT Martin          | 12/18 |     |     |     |     |     |          |    |   |   |   |   |    |
| Jackson State          | 12/30 |     |     |     |     |     |          |    |   |   |   |   |    |
| Texas                  | 1/4   |     |     |     |     |     |          |    |   |   |   |   |    |
| at Texas Tech          | 1/7   |     |     |     |     |     |          |    |   |   |   |   |    |
| at Kansas              | 1/11  |     |     |     |     |     |          |    |   |   |   |   |    |
| Iowa State             | 1/15  |     |     |     |     |     |          |    |   |   |   |   |    |
| at Oklahoma State      | 1/18  |     |     |     |     |     |          |    |   |   |   |   |    |
| Oklahoma               | 1/20  |     |     |     |     |     |          |    |   |   |   |   |    |
| at Florida             | 1/25  |     |     |     |     |     |          |    |   |   |   |   |    |
| at Iowa State          | 1/29  |     |     |     |     |     |          |    |   |   |   |   |    |
| TCU                    | 2/1   |     |     |     |     |     |          |    |   |   |   |   |    |
| at Kansas State        | 2/3   |     |     |     |     |     |          |    |   |   |   |   |    |
| Oklahoma State         | 2/8   |     |     |     |     |     |          |    |   |   |   |   |    |
| at Texas               | 2/10  |     |     |     |     |     |          |    |   |   |   |   |    |
| West Virginia          | 2/15  |     |     |     |     |     |          |    |   |   |   |   |    |
| at Oklahoma            | 2/18  |     |     |     |     |     |          |    |   |   |   |   |    |
| Kansas                 | 2/22  |     |     |     |     |     |          |    |   |   |   |   |    |
| Kansas State           | 2/25  |     |     |     |     |     |          |    |   |   |   |   |    |
| at TCU                 | 2/29  |     |     |     |     |     |          |    |   |   |   |   |    |
| Texas Tech             | 3/2   |     |     |     |     |     |          |    |   |   |   |   |    |
| at West Virginia       | 3/7   |     |     |     |     |     |          |    |   |   |   |   |    |

| THAMBA'       | S CAREI | R STATS  |       |       |       |      |       |      |             |     |      |    |    |    |   |    |     |
|---------------|---------|----------|-------|-------|-------|------|-------|------|-------------|-----|------|----|----|----|---|----|-----|
| YEAR          | GP-GS   | MIN-AVG  | FG-A  | PCT   | 3FG-A | PCT  | FT-A  | PCT  | OFF-DEF-TOT | AVG | PF-D | Α  | TO | В  | S | TP | AVG |
| 2018-19 (FR.) | 33-0    | 331-10.0 | 21-39 | .538  | 0-0   | .000 | 16-30 | .533 | 31-41-72    | 2.2 | 57-1 | 11 | 24 | 21 | 6 | 58 | 1.8 |
| 2019-20 (SO.) | 1-0     | 11-11.0  | 2-2   | 1.000 | 0-0   | .000 | 0-1   | .000 | 3-2-5       | 5.0 | 2-0  | 2  | 1  | 1  | 0 | 4  | 4.0 |
| CARFER        | 34.0    | 342.10 1 | 23.41 | 561   | 0.0   | nnn  | 16.31 | 516  | 34.43.77    | 23  | 59.1 | 13 | 25 | 22 | 6 | 62 | 1 8 |



#### 5 — JORDAN TURNER G/F • 6·7 • 195 • FR. • HS

HOUSTON, TEXAS (SUNRISE CHRISTIAN)

#### SEASON/CAREER HIGHS

Points: —
FG: —
FGA: —
3FG: —
3FG: —
3FGA: —
FT: —
FTA: —
Rebounds: —
Assists: —
Turnovers: —
Blocks: —
Steals: —
Minutes Played: —

| MISCELLANEOUS           |       |           |
|-------------------------|-------|-----------|
|                         | 19-20 | BU RECORD |
| Double-Figure Points:   | _     | _         |
| Double-Figure Rebounds: | _     | _         |
| Double-Doubles:         | _     | _         |
| 2+ Blocks:              | _     | _         |
| Led team in Points:     | _     | _         |
| Led team in Rebounds:   | _     | _         |
| Led team in Blocks:     | _     | _         |
| Led team in Assists:    | _     | _         |
|                         |       |           |

#### TURNER NOTEBOOK

- Freshman wing from Houston, attended Sunrise Christian in Bel Aire, Kan. for final 2 prep seasons
- Sat out season opener vs. Central Arkansas (11/5), remains eligible to redshirt
- Ranked No. 11 recruit in Texas and No. 24 SF nationally in 2019 signing class by ESPN
- Played first two prep seasons at Global Learning Village in Houston
- Twin brother, Jalyn, is freshman on Central Oklahoma basketball squad

| 2019-20 GAME-          | BY-G  | AME |     |     |     |    |          |    |   |   |   |   |     |
|------------------------|-------|-----|-----|-----|-----|----|----------|----|---|---|---|---|-----|
| OPPONENT               | DATE  |     | MIN | FG  | 3FG | FT | OR-DR-TR | PF | Α | T | В | S | PTS |
| Central Arkansas       | 11/5  |     |     | DNP |     |    |          |    |   |   |   |   |     |
| vs. Washington         | 11/8  |     |     |     |     |    |          |    |   |   |   |   |     |
| Texas State            | 11/15 |     |     |     |     |    |          |    |   |   |   |   |     |
| vs. Ohio               | 11/21 |     |     |     |     |    |          |    |   |   |   |   |     |
| vs. TBD                | 11/22 |     |     |     |     |    |          |    |   |   |   |   |     |
| vs. TBD                | 11/24 |     |     |     |     |    |          |    |   |   |   |   |     |
| Maryland-Eastern Shore | 12/3  |     |     |     |     |    |          |    |   |   |   |   |     |
| Arizona                | 12/7  |     |     |     |     |    |          |    |   |   |   |   |     |
| Butler                 | 12/10 |     |     |     |     |    |          |    |   |   |   |   |     |
| vs. UT Martin          | 12/18 |     |     |     |     |    |          |    |   |   |   |   |     |
| Jackson State          | 12/30 |     |     |     |     |    |          |    |   |   |   |   |     |
| Texas                  | 1/4   |     |     |     |     |    |          |    |   |   |   |   |     |
| at Texas Tech          | 1/7   |     |     |     |     |    |          |    |   |   |   |   |     |
| at Kansas              | 1/11  |     |     |     |     |    |          |    |   |   |   |   |     |
| Iowa State             | 1/15  |     |     |     |     |    |          |    |   |   |   |   |     |
| at Oklahoma State      | 1/18  |     |     |     |     |    |          |    |   |   |   |   |     |
| Oklahoma               | 1/20  |     |     |     |     |    |          |    |   |   |   |   |     |
| at Florida             | 1/25  |     |     |     |     |    |          |    |   |   |   |   |     |
| at Iowa State          | 1/29  |     |     |     |     |    |          |    |   |   |   |   |     |
| TCU                    | 2/1   |     |     |     |     |    |          |    |   |   |   |   |     |
| at Kansas State        | 2/3   |     |     |     |     |    |          |    |   |   |   |   |     |
| Oklahoma State         | 2/8   |     |     |     |     |    |          |    |   |   |   |   |     |
| at Texas               | 2/10  |     |     |     |     |    |          |    |   |   |   |   |     |
| West Virginia          | 2/15  |     |     |     |     |    |          |    |   |   |   |   |     |
| at Oklahoma            | 2/18  |     |     |     |     |    |          |    |   |   |   |   |     |
| Kansas                 | 2/22  |     |     |     |     |    |          |    |   |   |   |   |     |
| Kansas State           | 2/25  |     |     |     |     |    |          |    |   |   |   |   |     |
| at TCU                 | 2/29  |     |     |     |     |    |          |    |   |   |   |   |     |
| Texas Tech             | 3/2   |     |     |     |     |    |          |    |   |   |   |   |     |
| at West Virginia       | 3/7   |     |     |     |     |    |          |    |   |   |   |   |     |
|                        |       |     |     |     |     |    |          |    |   |   |   |   |     |

| TURNER      | 'S CAREEI | RSTATS  |      |     |       |     |      |     |             |     |      |   |    |   |   |    |     |
|-------------|-----------|---------|------|-----|-------|-----|------|-----|-------------|-----|------|---|----|---|---|----|-----|
| YEAR        | GP-GS     | MIN-AVG | FG-A | PCT | 3FG-A | PCT | FT-A | PCT | OFF-DEF-TOT | AVG | PF-D | Α | TO | В | S | TP | AVG |
| 2019-20 (FR | 1.)       |         |      |     |       |     |      |     |             |     |      |   |    |   |   |    |     |
| CAREER      |           |         |      |     |       |     |      |     |             |     |      |   |    |   |   |    |     |



#### 11 - MARK VITAL

G/F • 6-5 • 230 • RJR. • 2L

LAKE CHARLES, LA. (ADVANCED PREP INT'L [TEXAS])

#### SEASON HIGHS

Points: - 6 vs. Central Arkansas (11/5/19) FG: - 2 vs. Central Arkansas (11/5/19)

FGA: - 7 vs. Central Arkansas (11/5/19)

3FG: -

**3FGA:** — 1 vs. Central Arkansas (11/5/19)

FT: - 2 vs. Central Arkansas (11/5/19)

FTA: - 4 vs. Central Arkansas (11/5/19)

Rebounds: - 5 vs. Central Arkansas (11/5/19) Assists: - 1 vs. Central Arkansas (11/5/19)

Turnovers: - 1 vs. Central Arkansas (11/5/19)

Blocks: -

Steals: -

Minutes Played: - 19 vs. Central Arkansas (11/5/19)

#### CAREER HIGHS

Points: - 17 vs. Gonzaga (3/23/19)

**FG**: — 7 vs. Gonzaga (3/23/19)

FGA: - 13 vs. Kansas (1/12/19)

**3FG**: -1, five times

**3FGA**: - 3 vs. Texas Southern (11/6/18); at Oklahoma (1/28/19) FT: - 7 vs. Texas (2/27/19)

FTA: - 10 vs. Prairie View A&M (11/12/18); vs. Nicholls (11/16/18)

Rebounds: - 17 at Arizona (12/15/18) Assists: - 8 vs. Oklahoma State (1/15/18) **Turnovers:** — 7 vs. Kansas (2/10/18)

**Blocks:** -3, four times

Steals: - 5 vs. SFA (12/18/18)

Minutes Played: -41 vs. Texas (2/27/19)

#### MISCELLANEOUS CARFER BU RECORD 19-20 **Double-Figure Points:** 19 9-10 Double-Figure Rebounds: 9 7-2 Double-Doubles: 2 2-0 5+ Assists: 6-1 2+ Blocks 9-5 14 Led team in Points: 3 0-3 Led team in Rebounds: 26 17-9 Led team in Assists: 13 7-6 Led team in Blocks: 15 8-7 Led team in Bench Points: 5-1

#### VITAL NOTEBOOK

- High-flying redshirt junior guard/forward from Lake Charles, La., sat out 2016-17 season before debuting in 2017-18
- Named 2019 All-Big 12 honorable mention and selected to Big 12 All-Defensive Team by league's coaches
- Came off bench in season-opener vs. UCA (11/5/19), snapping streak of 36 consecutive games started
- Started all 34 games last season (11 at 5-spot, 21 at 4-spot, 2 at 3-spot); has started 52 of team's last 57 games
- Shot 68% at foul line (38-of-56) over last half of 2018-19; shot 40% in first half of season (26-of-65)
- Has scored in double-figures 19 times during BU career, has 9 games with double-digit rebounds and 2 double-doubles
- Had career-high 17 points with 8 rebounds in 29 minutes of NCAA Tournament 2nd Round vs. Gonzaga (3/23/19)
- Went perfect 7-for-7 at foul line and posted 13 points, 8 rebounds and 3 assists in 84-83 OT win vs. Texas (2/27/17)
- Posted 2nd career double-double with career-high 15 points, 14 rebounds, 2 assists and 2 blocks in win vs. West Virginia (2/23/19)
- Had career-high 17 rebounds (9 offensive) in win at Arizona (12/15/18), out-rebounding all 9 Arizona players combined (14 rebounds)
- Career-first double-double with 11 points, 11 rebounds and 5 assists in 29 minutes vs. Nicholls State (11/16/18)
- Played in every game vs. NCAA opponents during Baylor career (lone missed game was vs. Randall in 2017-18)
- Nicknamed "Baby Rico" after former Baylor All-American power forward and fellow Louisianan Rico Gathers
- Committed to Baylor in September 2013, more than two years before signing day

| 2019-20 GAME           | -BY-G/ | AME |     |     |     |     |          |    |   |   |   |   |     |
|------------------------|--------|-----|-----|-----|-----|-----|----------|----|---|---|---|---|-----|
| OPPONENT               | DATE   | GS  | MIN | FG  | 3FG | FT  | OR-DR-TR | PF | Α | T | В | S | PTS |
| Central Arkansas       | 11/5   |     | 19  | 2-7 | 0-1 | 2-4 | 1-4-5    | 4  | 1 | 1 | 0 | 0 | 6   |
| vs. Washington         | 11/8   |     |     |     |     |     |          |    |   |   |   |   |     |
| Texas State            | 11/15  |     |     |     |     |     |          |    |   |   |   |   |     |
| vs. Ohio               | 11/21  |     |     |     |     |     |          |    |   |   |   |   |     |
| vs. TBD                | 11/22  |     |     |     |     |     |          |    |   |   |   |   |     |
| vs. TBD                | 11/24  |     |     |     |     |     |          |    |   |   |   |   |     |
| Maryland-Eastern Shore | 12/3   |     |     |     |     |     |          |    |   |   |   |   |     |
| Arizona                | 12/7   |     |     |     |     |     |          |    |   |   |   |   |     |
| Butler                 | 12/10  |     |     |     |     |     |          |    |   |   |   |   |     |
| vs. UT Martin          | 12/18  |     |     |     |     |     |          |    |   |   |   |   |     |
| Jackson State          | 12/30  |     |     |     |     |     |          |    |   |   |   |   |     |
| Texas                  | 1/4    |     |     |     |     |     |          |    |   |   |   |   |     |
| at Texas Tech          | 1/7    |     |     |     |     |     |          |    |   |   |   |   |     |
| at Kansas              | 1/11   |     |     |     |     |     |          |    |   |   |   |   |     |
| Iowa State             | 1/15   |     |     |     |     |     |          |    |   |   |   |   |     |
| at Oklahoma State      | 1/18   |     |     |     |     |     |          |    |   |   |   |   |     |
| Oklahoma               | 1/20   |     |     |     |     |     |          |    |   |   |   |   |     |
| at Florida             | 1/25   |     |     |     |     |     |          |    |   |   |   |   |     |
| at Iowa State          | 1/29   |     |     |     |     |     |          |    |   |   |   |   |     |
| TCU                    | 2/1    |     |     |     |     |     |          |    |   |   |   |   |     |
| at Kansas State        | 2/3    |     |     |     |     |     |          |    |   |   |   |   |     |
| Oklahoma State         | 2/8    |     |     |     |     |     |          |    |   |   |   |   |     |
| at Texas               | 2/10   |     |     |     |     |     |          |    |   |   |   |   |     |
| West Virginia          | 2/15   |     |     |     |     |     |          |    |   |   |   |   |     |
| at Oklahoma            | 2/18   |     |     |     |     |     |          |    |   |   |   |   |     |
| Kansas                 | 2/22   |     |     |     |     |     |          |    |   |   |   |   |     |
| Kansas State           | 2/25   |     |     |     |     |     |          |    |   |   |   |   |     |
| at TCU                 | 2/29   |     |     |     |     |     |          |    |   |   |   |   |     |
| Texas Tech             | 3/2    |     |     |     |     |     |          |    |   |   |   |   |     |
| at West Virginia       | 3/7    |     |     |     |     |     |          |    |   |   |   |   |     |

| VITAL'S      | CAREER    | STATS      |         |      |       |      |         |      |             |     |       |     |     |    |    |     |     |
|--------------|-----------|------------|---------|------|-------|------|---------|------|-------------|-----|-------|-----|-----|----|----|-----|-----|
| YEAR         | GP-GS     | MIN-AVG    | FG-A    | PCT  | 3FG-A | PCT  | FT-A    | PCT  | OFF-DEF-TOT | AVG | PF-D  | Α   | TO  | В  | S  | TP  | AVG |
| 2016-17 (FR. | )         | -redshirt- |         |      |       |      |         |      |             |     |       |     |     |    |    |     |     |
| 2017-18 (RFF | R.) 33-18 | 786-23.8   | 87-181  | .481 | 1-10  | .100 | 47-93   | .505 | 75-109-184  | 5.6 | 73-0  | 71  | 68  | 21 | 26 | 222 | 6.7 |
| 2018-19 (RSI | 0.) 34-34 | 943-27.7   | 89-192  | .464 | 4-22  | .182 | 64-121  | .529 | 121-124-245 | 7.2 | 99-4  | 68  | 61  | 31 | 35 | 246 | 7.2 |
| 2019-20 (RJF | R.) 1-0   | 19-19.0    | 2-7     | .286 | 0-1   | .000 | 2-4     | .500 | 1-4-5       | 5.0 | 4-0   | 1   | 1   | 0  | 0  | 6   | 6.0 |
| CAREER       | 68-52     | 1748-25.7  | 178-380 | .468 | 5-33  | .152 | 113-218 | .518 | 197-237-434 | 6.4 | 176-4 | 140 | 130 | 52 | 61 | 474 | 7.0 |



#### 2019-20 BAYLOR BASKETBALL Baylor Combined Team Statistics (as of Nov 05, 2019) All games



| RECORD:        | OVERALL | HOME | AWAY | NEUTRAL |
|----------------|---------|------|------|---------|
| ALL GAMES      | 1-0     | 1-0  | 0-0  | 0-0     |
| CONFERENCE     | 0-0     | 0-0  | 0-0  | 0-0     |
| NON-CONFERENCE | 1-0     | 1-0  | 0-0  | 0-0     |

|    |                    |       |     |      | Tota   | I     | 3-Poi   | nt    | F-Thr  | ow    | ı   | Rebou | nds |      |    |    |    |    |     |     |     |       |
|----|--------------------|-------|-----|------|--------|-------|---------|-------|--------|-------|-----|-------|-----|------|----|----|----|----|-----|-----|-----|-------|
| ## | Player             | gp-gs | min | avg  | fg-fga | fg%   | 3fg-fga | 3fg%  | ft-fta | ft%   | off | def   | tot | avg  | pf | dq | а  | to | blk | stl | pts | avg   |
| 00 | Thamba, Flo        | 1-0   | 11  | 11.0 | 2-2    | 1.000 | 0-0     | .000  | 0-1    | .000  | 3   | 2     | 5   | 5.0  | 2  | 0  | 2  | 1  | 1   | 0   | 4   | 4.0   |
| 02 | Bandoo, Devonte    | 1-0   | 26  | 26.0 | 6-10   | .600  | 3-4     | .750  | 0-0    | .000  | 1   | 6     | 7   | 7.0  | 2  | 0  | 3  | 3  | 0   | 1   | 15  | 15.0  |
| 11 | Vital, Mark        | 1-0   | 19  | 19.0 | 2-7    | .286  | 0-1     | .000  | 2-4    | .500  | 1   | 4     | 5   | 5.0  | 4  | 0  | 1  | 1  | 0   | 0   | 6   | 6.0   |
| 12 | Butler, Jared      | 1-1   | 28  | 28.0 | 10-14  | .714  | 8-12    | .667  | 2-2    | 1.000 | 0   | 4     | 4   | 4.0  | 1  | 0  | 5  | 2  | 0   | 2   | 30  | 30.0  |
| 13 | Moffatt, Jackson   | 1-0   | 3   | 3.0  | 0-2    | .000  | 0-2     | .000  | 0-0    | .000  | 0   | 1     | 1   | 1.0  | 0  | 0  | 0  | 0  | 0   | 0   | 0   | 0.0   |
| 15 | Okeke, Obim        | 1-0   | 4   | 4.0  | 0-1    | .000  | 0-1     | .000  | 0-0    | .000  | 0   | 2     | 2   | 2.0  | 0  | 0  | 2  | 0  | 0   | 1   | 0   | 0.0   |
| 24 | Mayer, Matthew     | 1-0   | 14  | 14.0 | 3-7    | .429  | 2-2     | 1.000 | 0-0    | .000  | 0   | 2     | 2   | 2.0  | 1  | 0  | 0  | 0  | 0   | 0   | 8   | 8.0   |
| 25 | Clark, Tristan     | 1-1   | 16  | 16.0 | 1-3    | .333  | 0-1     | .000  | 1-2    | .500  | 1   | 3     | 4   | 4.0  | 4  | 0  | 2  | 3  | 0   | 0   | 3   | 3.0   |
| 31 | Teague, MaCio      | 1-1   | 29  | 29.0 | 7-12   | .583  | 4-6     | .667  | 0-0    | .000  | 1   | 9     | 10  | 10.0 | 2  | 0  | 3  | 3  | 0   | 1   | 18  | 18.0  |
| 33 | Gillespie, Freddie | 1-1   | 26  | 26.0 | 6-7    | .857  | 0-0     | .000  | 2-2    | 1.000 | 4   | 3     | 7   | 7.0  | 1  | 0  | 2  | 0  | 1   | 0   | 14  | 14.0  |
| 45 | Mitchell, Davion   | 1-1   | 24  | 24.0 | 3-6    | .500  | 1-4     | .250  | 0-3    | .000  | 0   | 1     | 1   | 1.0  | 3  | 0  | 5  | 1  | 0   | 1   | 7   | 7.0   |
|    | Team               |       |     |      |        |       |         |       |        |       | 2   | 1     | 3   |      |    |    |    |    |     |     |     |       |
|    | Total              | 1     | 200 |      | 40-71  | .563  | 18-33   | .545  | 7-14   | .500  | 13  | 38    | 51  | 51.0 | 20 | 0  | 25 | 14 | 2   | 6   | 105 | 105.0 |
|    | Opponents          | 1     | 200 |      | 22-61  | .361  | 4-23    | .174  | 13-24  | .542  | 8   | 22    | 30  | 30.0 | 19 | 0  | 11 | 15 | 6   | 5   | 61  | 61.0  |

| TEAM STATISTICS        | BU     | OPP   |
|------------------------|--------|-------|
| SCORING                | 105    | 61    |
| Points per game        | 105.0  | 61.0  |
| Scoring margin         | +44.0  | -     |
| FIELD GOALS-ATT        | 40-71  | 22-61 |
| Field goal pct         | .563   | .361  |
| 3 POINT FG-ATT         | 18-33  | 4-23  |
| 3-point FG pct         | .545   | .174  |
| 3-pt FG made per game  | 18.0   | 4.0   |
| FREE THROWS-ATT        | 7-14   | 13-24 |
| Free throw pct         | .500   | .542  |
| F-Throws made per game | 7.0    | 13.0  |
| REBOUNDS               | 51     | 30    |
| Rebounds per game      | 51.0   | 30.0  |
| Rebounding margin      | +21.0  | -     |
| ASSISTS                | 25     | 11    |
| Assists per game       | 25.0   | 11.0  |
| TURNOVERS              | 14     | 15    |
| Turnovers per game     | 14.0   | 15.0  |
| Turnover margin        | +1.0   | -     |
| Assist/turnover ratio  | 1.8    | 0.7   |
| STEALS                 | 6      | 5     |
| Steals per game        | 6.0    | 5.0   |
| BLOCKS                 | 2      | 6     |
| Blocks per game        | 2.0    | 6.0   |
| ATTENDANCE             | 8805   | 0     |
| Home games-Avg/Game    | 1-8805 | 0-0   |
| Neutral site-Avg/Game  | -      | 0-0   |

| Score by Periods | 1st | 2nd | Totals |
|------------------|-----|-----|--------|
| Baylor           | 53  | 52  | 105    |
| Opponents        | 32  | 29  | 61     |

| Date     | Opponent         |   | Score  | Att. |
|----------|------------------|---|--------|------|
| 11/05/19 | CENTRAL ARKANSAS | W | 105-61 | 8805 |

<sup>\* -</sup> Conference game



#### Official Basketball Box Score -- Game Totals -- Final Statistics Central Arkansas vs Baylor 11/05/19 11:00 a.m. at Ferrell Center (Waco, Texas)



#### Central Arkansas 61 • 0-1

|    |                            |    | Total       | 3-Ptr    |        | Re   | bound | ls  |       |    |    |    |     |     |          |
|----|----------------------------|----|-------------|----------|--------|------|-------|-----|-------|----|----|----|-----|-----|----------|
| ## | Player                     |    | FG-FGA      | FG-FGA   | FT-FTA | Off  | Def   | Tot | PF    | TP | Α  | TO | Blk | Stl | Min      |
| 00 | Shittu, SK                 | f  | 1-5         | 0-1      | 0-2    | 1    | 2     | 3   | 4     | 2  | 0  | 0  | 0   | 1   | 12       |
| 15 | Koval, Hayden              | С  | 3-8         | 1-3      | 5-7    | 0    | 3     | 3   | 2     | 12 | 3  | 0  | 3   | 1   | 34       |
| 01 | Bergersen, Rylan           | g  | 7-14        | 1-5      | 2-3    | 1    | 5     | 6   | 1     | 17 | 2  | 2  | 0   | 0   | 31       |
| 13 | Kayouloud, Eddy            | g  | 5-10        | 0-1      | 3-3    | 1    | 1     | 2   | 2     | 13 | 1  | 4  | 0   | 1   | 31       |
| 55 | Jones, DeAndre             | g  | 3-7         | 1-4      | 2-3    | 0    | 0     | 0   | 4     | 9  | 2  | 4  | 0   | 0   | 22       |
| 02 | McDaniel, Lewis            |    | 0-2         | 0-2      | 0-4    | 0    | 1     | 1   | 1     | 0  | 1  | 4  | 0   | 1   | 11       |
| 03 | Weidenaar, Aaron           |    | 0-3         | 0-2      | 0-0    | 0    | 0     | 0   | 0     | 0  | 1  | 0  | 0   | 0   | 9        |
| 05 | Olowokere, Masai           |    | 0-2         | 0-1      | 0-0    | 2    | 1     | 3   | 0     | 0  | 0  | 0  | 0   | 0   | 9        |
| 14 | Cooper, Collin             |    | 1-4         | 1-3      | 0-0    | 0    | 1     | 1   | 2     | 3  | 0  | 1  | 0   | 1   | 18       |
| 24 | Chatham, Jared             |    | 1-2         | 0-0      | 1-2    | 0    | 0     | 0   | 2     | 3  | 0  | 0  | 1   | 0   | 8        |
| 34 | Baker, Jaxson              |    | 1-4         | 0-1      | 0-0    | 1    | 3     | 4   | 1     | 2  | 1  | 0  | 2   | 0   | 13       |
| 35 | Vanover, Brandon           |    | 0-0         | 0-0      | 0-0    | 0    | 0     | 0   | 0     | 0  | 0  | 0  | 0   | 0   | 2        |
|    | Team                       |    |             |          |        | 2    | 5     | 7   |       |    |    |    |     |     |          |
|    | Totals                     |    | 22-61       | 4-23     | 13-24  | 8    | 22    | 30  | 19    | 61 | 11 | 15 | 6   | 5   | 200      |
|    | FG % 1st Half: 10-28 35.7% | 21 | nd half: 12 | 2-33 36. | 4% Ga  | ame: | 22-61 | 3   | 86.1% |    |    |    |     |     | Deadball |
|    | 3FG % 1st Half: 2-10 20.0% | 21 |             |          | 4% Ga  | ame: | 4-23  |     | 7.4%  |    |    |    |     | F   | Rebounds |
|    | FT % 1st Half: 10-18 55.6% | 21 | nd half: 3  | 3-6 50.  | 0% Ga  | ame: | 13-24 | 5   | 4.2%  |    |    |    |     |     | 4,1      |

#### Baylor 105 • 1-0 #16/18

|    |  |   | Total  | 3-Ptr  |        | Re  | bound | ls  |    |     |    |    |     |     |     |
|----|--|---|--------|--------|--------|-----|-------|-----|----|-----|----|----|-----|-----|-----|
| ## | Player   |   | FG-FGA | FG-FGA | FT-FTA | Off | Def   | Tot | PF | TP  | Α  | TO | Blk | Stl | Min |
| 25 | Clark, Tristan   | f | 1-3    | 0-1    | 1-2    | 1   | 3     | 4   | 4  | 3   | 2  | 3  | 0   | 0   | 16  |
| 33 | Gillespie, Freddie   | f | 6-7    | 0-0    | 2-2    | 4   | 3     | 7   | 1  | 14  | 2  | 0  | 1   | 0   | 26  |
| 12 | Butler, Jared  | g | 10-14  | 8-12   | 2-2    | 0   | 4     | 4   | 1  | 30  | 5  | 2  | 0   | 2   | 28  |
| 31 | Teague, MaCio  | g | 7-12   | 4-6    | 0-0    | 1   | 9     | 10  | 2  | 18  | 3  | 3  | 0   | 1   | 29  |
| 45 | Mitchell, Davion   | g | 3-6    | 1-4    | 0-3    | 0   | 1     | 1   | 3  | 7   | 5  | 1  | 0   | 1   | 24  |
| 00 | Thamba, Flo  |   | 2-2    | 0-0    | 0-1    | 3   | 2     | 5   | 2  | 4   | 2  | 1  | 1   | 0   | 11  |
| 02 | Bandoo, Devonte  |   | 6-10   | 3-4    | 0-0    | 1   | 6     | 7   | 2  | 15  | 3  | 3  | 0   | 1   | 26  |
| 11 | Vital, Mark  |   | 2-7    | 0-1    | 2-4    | 1   | 4     | 5   | 4  | 6   | 1  | 1  | 0   | 0   | 19  |
| 13 | Moffatt, Jackson   |   | 0-2    | 0-2    | 0-0    | 0   | 1     | 1   | 0  | 0   | 0  | 0  | 0   | 0   | 3   |
| 15 | Okeke, Obim  |   | 0-1    | 0-1    | 0-0    | 0   | 2     | 2   | 0  | 0   | 2  | 0  | 0   | 1   | 4   |
| 24 | Mayer, Matthew   |   | 3-7    | 2-2    | 0-0    | 0   | 2     | 2   | 1  | 8   | 0  | 0  | 0   | 0   | 14  |
|    | Team   |   |        |        |        | 2   | 1     | 3   |    |     |    |    |     |     |     |
|    | Totals   |   | 40-71  | 18-33  | 7-14   | 13  | 38    | 51  | 20 | 105 | 25 | 14 | 2   | 6   | 200 |
|    | FG % 1st Half: 19-33 57.6% 2nd half: 21-38 55.3% Game: 40-71 56.3% Deadball 3FG % 1st Half: 9-15 60.0% 2nd half: 9-18 50.0% Game: 18-33 54.5% Rebounds |   |        |        |        |     |       |     |    |     |    |    |     |     |     |

20.0%

Game:

7-14

50.0%

ln

Officials: R - Tom Eades U - Tyler Kumpf, Tommy Short Technical fouls: Central Arkansas-None. Baylor-None.

6-9

Attendance: 8805

FT % 1st Half:

"I'm Going to College" Day at the Ferrell Center.

| Score by periods | 1st | 2nd | Total |
|------------------|-----|-----|-------|
| Central Arkansas | 32  | 29  | 61    |
| Baylor           | 53  | 52  | 105   |

66.7%

2nd half:

1-5

Points Paint T/O Chance Break Bench UCA 26 13 6 0 8 40 33 BU 21 21 10

Off

2nd

Fast

Last FG - UCA 2nd-03:33, BU 2nd-00:34. Largest lead - UCA None, BU by 44 2nd-00:34. UCA led for 00:00. BU led for 39:35. Game was tied for 00:25. Score tied - 0 times. Lead changed - 0 times. 2

# THE LAST TIME ...

| THE LAST TIME A DAVI OF TEAM  |                                   |
|---|-----------------------------------|
| THE LAST TIME A BAYLOR TEAM Scored 110 Points   | 110 vs. Cavannah State (12)17/17) |
| Scored 100 Points   |                                   |
| Scored 90 Points  |                                   |
| Scored Fewer than 50 Points   |                                   |
| Won by 40 Points  |                                   |
| Won by 30 Points  |                                   |
| Shot 65 pct from floor  |                                   |
| Shot 60 pct from floor  |                                   |
| Shot less than 30 pct from floor  |                                   |
| Shot 60 pct from 3FG  |                                   |
| Shot less than 15 pct from 3FG  |                                   |
| Shot less than 10 pct from 3FG  |                                   |
| Made 15 3-point field goals   |                                   |
| Failed to make a 3FG  |                                   |
| Shot 95 pct from FT line  |                                   |
| Shot 90 pct from FT lineShot less than 40 pct from FT line  |                                   |
| Had 60 Rebounds   |                                   |
| Had 55 Rebounds   |                                   |
| Had 50 Rebounds   |                                   |
| Had 20 Offensive Rebounds   | 26 vs. Kansas (1/12/19)           |
| Had 40 Defensive Rebounds   |                                   |
| Had 35 Assists  |                                   |
| Had 30 Assists  |                                   |
| Had 25 AssistsHad 25 Turnovers  |                                   |
| Had 20 Turnovers  |                                   |
| Had fewer than 5 Turnovers  |                                   |
| Had 15 Steals   |                                   |
| Had 12 Steals   |                                   |
| Had 12 Blocked Shots  |                                   |
| Had 10 Blocked Shots  |                                   |
| Had no Blocked Shots  |                                   |
| Had two 20-point scorers Mario Kegler (23), D<br>Had two 25-point scorers Jo Lual-Acuil Jr. (31), Mar |                                   |
| Had seven double-figure scorers   |                                   |
| Had six double-figure scorers   |                                   |
| Had five double-figure scorers  |                                   |
| Had all five starters score in double figures   |                                   |
| Had all five starters score 15+ points  |                                   |
| Had no players score in double figures  |                                   |
| Had no starters score in double figures<br>Had four players score 15+ points                          |                                   |
| Had five players score 15+ points   |                                   |
| Had four players score 18+ points   |                                   |
| Had four players with 5+ assists  | vs. Savannah State (12/17/17)     |
| Had two double-doublesMario Kegler (23p/10r), M   |                                   |
| Had two double-figure rebounders Mark Vital (14   |                                   |
| Scored 50-plus points in first half   |                                   |
| Scored 50-plus points in second half  |                                   |
| Scored 60-plus points in first half   |                                   |
| Scored 60-plus points in second half  |                                   |
| Scored fewer than 20 points in 1st half   | 15 at Wichita State (12/1/18)     |
| Scored 20 points or fewer in 1st half   |                                   |
| Scored 20 points or fewer in 2nd half   |                                   |
| Overcame a 20-point deficit to winvs.   |                                   |
| Overcame a 15-pt deficit with less than 10 min left to win  |                                   |
| Overcame a 20-point deficit   |                                   |
| Overcame a 10-point halftime deficit to win   |                                   |
| Failed to make a 3FG  |                                   |
| Won an OT game  |                                   |
| Lost an OT game   |                                   |
| Won a 20T game  |                                   |
| Lost a 20T game   |                                   |
| Won a 30T game  |                                   |
| Lost a 30T game<br>Won a 40T game   |                                   |
| Lost a 40T game   |                                   |
| Won a 50T game  |                                   |
| Lost a 50T game   |                                   |
|   |                                   |

| THE LAST TIME A BAYLOR PLAYER              |   |
|--|---|
| Recorded a Triple-Double (Pts/Reb/Ast)     | Kenny Chery (20/10/12) vs. Kansas State (2/15/14)             |
| Recorded a Triple-Double (Pts/Reb/Blk)     | Ekpe Udoh (18/17/10) vs. Morgan State (1/6/10)                |
| Recorded a Double-Double Off the Bench     | Terry Maston (12p/10r) vs. TAMU-CC (11/13/17)                 |
| Recorded a Double-Double Before Halftime   | King McClure (12p/10r) vs. George Mason (11/24/18)            |
| Scored 35 Points                           | Makai Mason (40) vs. TCU (2/2/19)                             |
|  | Jared Butler (30) vs. Central Arkansas (11/5/19)              |
| Scored 30 Points in a Road Game            | Jared Butler (31) at Kansas (3/9/19)                          |
| Scored 20 Points in a 1st Half             | King McClure (20) at Oklahoma State (1/14/19)                 |
| Scored 25 Points in a 2nd Half             | Makai Mason (27) vs. TCU (2/2/19)                             |
| Scored 20 Points in a 2nd Half             | Jared Butler (23) at Kansas (3/9/19)                          |
| Scored 30 Points off the Bench             | Nuni Omot (30) at Kansas State (3/3/18)                       |
| Scored 25 Points off the Bench             | Terry Maston (26) vs. Mississippi State (3/18/18)             |
| Scored 20 Points off the Bench             |   |
|  | King McClure (6-7) at Oklahoma State (1/14/19)                |
| Made 5+ 3-pointers in a 2nd Half           | Makai Mason (6-8) vs. TCU (2/2/19)                            |
| Had 20 Rebounds                            | Jo Lual-Acuil Jr. (20) vs. Savannah State (12/17/17)          |
|  | Mark Vital (17) at Arizona (12/15/18)                         |
| Had 8+ Offensive Rebounds                  |   |
|  | Mark Vital (8) vs. Kansas (1/12/19)                           |
|  | Johnathan Motley (14 in 2nd half) vs. Texas (1/17/17)         |
|  | ing McClure (10 in 1st half) vs. George Mason (11/24/18)      |
|  | Tyson Jolly (10) vs. Randall (12/9/17)                        |
|  | Jake Lindsey (11 AST/0 TO) vs. Kansas State (3/9/17)          |
|  | Tristan Clark (5) vs. New Orleans (12/29/18)                  |
|  | Tristan Clark (6) vs. South Dakota (11/27/18)                 |
|  | Jo Lual-Acuil Jr. (7) vs. Oklahoma (2/21/17)                  |
|  | King McClure (5) vs. Oregon (12/21/18)                        |
|  | Lester Medford (7) vs. Savannah State (11/23/15)              |
|  | ral-Acuil Jr. (48) & Manu Lecomte (46) at Texas (2/12/18)     |
|  | Terry Maston (2FG) vs. Texas Tech, 59-57 (2/17/18)            |
| · ·  | Jo Lual-Acuil Jr. (Dunk) at Texas, 74-73 <i>2ot</i> (2/12/18) |
|  | Lester Medford (3FG) at Texas Tech, 63-60 (1/16/16)           |
| Made a Game-Winning FT in Final 10 Seconds | Mario Kegler vs. Texas, 84-83 <i>0T</i> (2/29/19)             |
| THE LAST TIME A RAVI OR OPPONEN            | IT  |

#### THE LAST TIME A BAYLOR OPPONENT...

| 90 vs. Kansas State (1/22/18)                               |
|---|
|   |
| 47 at Oklahoma (1/28/19)                                    |
|   |
|   |
| 66.1 (39-59) at Oklahoma (2/26/05)                          |
| 62.0 (31-50) vs. Oklahoma (1/23/16)                         |
|   |
| 55.7 (15-27) vs. Texas (2/27/19)                            |
| 143 (2-14) vs. George Mason (11/24/18)                      |
| 15 vs. Texas (2/27/19)                                      |
| 95.7 (22-23) at Ole Miss (1/28/17)                          |
| 33.3 (2-6) at Arizona (12/15/18)                            |
| 62 vs. Wake Forest [Anaheim] (11/30/08)                     |
|   |
| 20 vs. Wagner (3/13/18)                                     |
|   |
|   |
|   |
|   |
| 12 vs. West Virginia (3/9/17)                               |
| 13 vs. West Virginia (2/20/18)                              |
|   |
| at Oklahoma State (2/8/17)                                  |
| y Brown (34), Dean Wade (24) vs. Kansas State (1/22/18)     |
| rges Niang (24), Monte Morris (20) vs. Iowa State (2/16/16) |
| vs. PVAMU (11/12/18)  |
| at Texas (2/12/18)  |
| ch Williams (12), Vlad Brodziansky (10) at TCU (1/21/17)    |
| 51 at Texas A&M (12/19/15)                                  |
| 52 at Texas Tech (2/13/17)                                  |
|   |
|   |
| vs. Oklahoma, 0-12 (2/25/12)                                |
|   |

#### THE LAST TIME A BAYLOR OPPOSING PLAYER

| Scored 30 Points    | Brandon Clarke (36) vs. Gonzaga (3/23/19)              |
|---------------------|--|
| Had 20 Rebounds     | Jamahl Mosley (20) vs. Colorado [Kansas City] (3/8/01) |
| Had 15 Rebounds     | Mohamed Bamba (16) at Texas (2/12/18)                  |
| Had 10 Assists      |  |
| Had 8 Turnovers     | Trae Young (8) vs. Oklahoma (2/27/18)                  |
| Had 7 Turnovers     |  |
| Had 7 Blocked Shots | Sagaba Konate (9) vs. West Virginia (2/20/18)          |
| Had 6 Blocked Shots |  |
| Had 5 Steals        | Dedric Lawson (5) vs. Kansas (1/12/19)                 |
| Had 6 Steals        |  |

# 2019-20 INDIVIDUAL SUPERLATIVES

| CATEGORY                  | BAYLOR  | OPPONENT   |
|---------------------------|---|--|
| Points Scored             | 30, Jared Butler vs. Central Arkansas (11/5)              | 17, Rylan Bergersen vs. Central Arkansas (11/5)          |
| Field Goals Made          | 10, Jared Butler vs. Central Arkansas (11/5)              | 7, Rylan Bergersen vs. Central Arkansas (11/5)           |
| FGs Attempted             | 14, Jared Butler vs. Central Arkansas (11/5)              | 14, Rylan Bergersen vs. Central Arkansas (11/5)          |
| Highest FG % (min 5 made) | .857 (6-7), Freddie Gillespie vs. Central Arkansas (11/5) | .500 (7-14), Rylan Bergersen vs. Central Arkansas (11/5) |
|                           | 1.000 (5-5), Tristan Clark vs. PVAMU (11/12)              | .500 (5-10), Eddy Kayouland vs. Central Arkansas (11/5)  |
| 3-Point FGs Made          | 8, Jared Butler vs. Central Arkansas (11/5)               | 1, four players  |
| 3-Point FGs Attempted     | 12, Jared Butler vs. Central Arkansas (11/5)              | 5, Rylan Bergersen vs. Central Arkansas (11/5)           |
| 3-Point FG % (min 5 att)  | .667 (8-12), Jared Butler vs. Central Arkansas (11/5)     | .200 (1-5), Rylan Bergersen vs. Central Arkansas (11/5)  |
|                           | .667 (4-6), MaCio Teague vs. Central Arkansas (11/5)      |  |
| Free Throws Made          | 2, three players  | 5, Hayden Koval vs. Central Arkansas (11/5)              |
| Free Throws Attempted     | 4, Mark Vital vs. Central Arkansas (11/5)                 | 7, Hayden Koval vs. Central Arkansas (11/5)              |
| Free Throw % (min 7 att)  | N/A   | .714 (5-7), Hayden Koval vs. Central Arkansas (11/5)     |
| Offensive Rebounds        | 4, Freddie Gillespie vs. Central Arkansas (11/5)          | 2, Masai Olowokere vs. Central Arkansas (11/5)           |
| Defensive Rebounds        | 9, MaCio Teague vs. Central Arkansas (11/5)               | 5, Rylan Bergersen vs. Central Arkansas (11/5)           |
| Total Rebounds            | 10, MaCio Teague vs. Central Arkansas (11/5)              | 6, Rylan Bergersen vs. Central Arkansas (11/5)           |
| Assists                   | 5, Davion Mitchell vs. Central Arkansas (11/5)            | 3, Hayden Koval vs. Central Arkansas (11/5)              |
|                           | 5, Jared Butler vs. Central Arkansas (11/5)               |  |
| Turnovers                 | 3, three players  | 4, three players   |
| Blocked Shots             | 1, two players  | 3, Hayden Koval vs. Central Arkansas (11/5)              |
| Steals                    | 2, Jared Butler vs. Central Arkansas (11/5)               | 1, five players  |
| Minutes Played            | 29, MaCio Teague vs. Central Arkansas (11/5)              | 34, Hayden Koval vs. Central Arkansas (11/5)             |

# **2019-20 TEAM SUPERLATIVES**

| BAYLOR HIGH                     | BAYLOR LOW                      | CATEGORY              | OPPONENT HIGH                  | OPPONENT LOW                   |
|---------------------------------|---------------------------------|-----------------------|--------------------------------|--------------------------------|
| 105 vs. Central Arkansas (11/5) | 105 vs. Central Arkansas (11/5) | Points Scored         | 61 vs. Central Arkansas (11/5) | 61 vs. Central Arkansas (11/5) |
| 53 vs. Central Arkansas (11/5)  | 53 vs. Central Arkansas (11/5)  | Points, 1st Half      | 32 vs. Central Arkansas (11/5) | 32 vs. Central Arkansas (11/5) |
| 52 vs. Central Arkansas (11/5)  | 52 vs. Central Arkansas (11/5)  | Points, 2nd Half      | 29 vs. Central Arkansas (11/5) | 29 vs. Central Arkansas (11/5) |
|                                 | _                               | Points/Overtime       | _                              | <u> </u>                       |
| 40 vs. Central Arkansas (11/5)  | 40 vs. Central Arkansas (11/5)  | Field Goals Made      | 22 vs. Central Arkansas (11/5) | 22 vs. Central Arkansas (11/5) |
| 71 vs. Central Arkansas (11/5)  | 71 vs. Central Arkansas (11/5)  | Field Goal Attempts   | 61 vs. Central Arkansas (11/5) | 61 vs. Central Arkansas (11/5) |
| .563 (40-71) vs. UCA (11/5)     | .563 (40-71) vs. UCA (11/5)     | FG Percentage         | .361 (22-61) vs. UCA (11/5)    | .361 (22-61) vs. UCA (11/5)    |
| 18 vs. Central Arkansas (11/5)  | 18 vs. Central Arkansas (11/5)  | 3-Point FGs Made      | 4 vs. Central Arkansas (11/5)  | 4 vs. Central Arkansas (11/5)  |
| 33 vs. Central Arkansas (11/5)  | 33 vs. Central Arkansas (11/5)  | 3-Point FG Attempts   | 23 vs. Central Arkansas (11/5) | 23 vs. Central Arkansas (11/5) |
| .545 (18-33) vs. UCA (11/5)     | .545 (18-33) vs. UCA (11/5)     | 3-Point FG Percentage | .174 (4-23) vs. UCA (11/5)     | .174 (4-23) vs. UCA (11/5)     |
| 7 vs. Central Arkansas (11/5)   | 7 vs. Central Arkansas (11/5)   | Free Throws Made      | 13 vs. Central Arkansas (11/5) | 13 vs. Central Arkansas (11/5) |
| 14 vs. Central Arkansas (11/5)  | 14 vs. Central Arkansas (11/5)  | Free Throw Attempts   | 24 vs. Central Arkansas (11/5) | 24 vs. Central Arkansas (11/5) |
| .500 (7-14) vs. UCA (11/5)      | .500 (7-14) vs. UCA (11/5)      | Free Throw Percentage | .542 (13-24) vs. UCA (11/5)    | .542 (13-24) vs. UCA (11/5)    |
| 13 vs. Central Arkansas (11/5)  | 13 vs. Central Arkansas (11/5)  | Offensive Rebounds    | 8 vs. Central Arkansas (11/5)  | 8 vs. Central Arkansas (11/5)  |
| 38 vs. Central Arkansas (11/5)  | 38 vs. Central Arkansas (11/5)  | Defensive Rebounds    | 22 vs. Central Arkansas (11/5) | 22 vs. Central Arkansas (11/5) |
| 51 vs. Central Arkansas (11/5)  | 51 vs. Central Arkansas (11/5)  | Total Rebounds        | 30 vs. Central Arkansas (11/5) | 30 vs. Central Arkansas (11/5) |
| 25 vs. Central Arkansas (11/5)  | 25 vs. Central Arkansas (11/5)  | Assists               | 11 vs. Central Arkansas (11/5) | 11 vs. Central Arkansas (11/5) |
| 14 vs. Central Arkansas (11/5)  | 14 vs. Central Arkansas (11/5)  | Turnovers             | 15 vs. Central Arkansas (11/5) | 15 vs. Central Arkansas (11/5) |
| 2 vs. Central Arkansas (11/5)   | 2 vs. Central Arkansas (11/5)   | Blocked Shots         | 6 vs. Central Arkansas (11/5)  | 6 vs. Central Arkansas (11/5)  |
| 6 vs. Central Arkansas (11/5)   | 6 vs. Central Arkansas (11/5)   | Steals                | 5 vs. Central Arkansas (11/5)  | 5 vs. Central Arkansas (11/5)  |
| 20 vs. Central Arkansas (11/5)  | 20 vs. Central Arkansas (11/5)  | Fouls                 | 19 vs. Central Arkansas (11/5) | 19 vs. Central Arkansas (11/5) |

2019-20 1-0 **BIG 12** 0-0 AP 16th **COACHES** 18th **KENPOM** 

11th Nov. 8, 2019 (Anchorage, Alaska / Alaska Airlines Arena **BAYLOR** vs. WASHINGTON |

| <i>tes</i> | 24 |
|------------|----|
| t Moi      | 25 |
| casi       | 31 |
| road       | 33 |
| or B       | 45 |
| Z          |    |

# Fla Thamb

CAR 21.2

| LIO |      | am  | Da  |     |       |      |      |
|-----|------|-----|-----|-----|-------|------|------|
|     | MIN  | PTS | REB | BLK | FG%   | 3FG% | FT%  |
| SEA | 11.0 | 4.0 | 5.0 | 0.0 | 1.000 | .000 | .000 |
| B12 | _    | _   | _   | _   | _     | _    | _    |
| CAR | 10.1 | 1.8 | 2.3 | 0.6 | .561  | .000 | .516 |

# F • 6-10 • 245 • So. • Kinshasa, Congo

Sophomore big man with 7-foot-6 wingspan, originally from Democratic Republic of the Congo
 Played 11 minutes off bench and had 4 points, 5 rebounds and 2 assists in season opener vs. UCA

Averaged 11.3 minutes in 20 games after Tristan Clark's injury last yr — averaged 7.6 mpg prior

 Born in Congo, lived in England, France and South Africa, emigated to United States in 2014 Averaged 14.0 points, 10.0 rebounds and 1.5 blocks as senior at Mountain Mission School in Grundv. Va

Devonte Bandoo REB FG% PTS AST 26.0 SEA 15.0 7.0 3.0 .600 **B12** 

3FG% FT% .000 .907

.750

.456 .406

G • 6-1 • 185 • Sr. • Mississauga, Ontario • Canadian JuCo transfer senior guard, made 40% of 3-pointers in first season at BU (1.5 3FGM/gm) • Played 26 minutes off bench in season opener, posted 15 points, career-high 7 rebounds and 3 assists

• Big 12's 4th-best 3-point shooter in league play (44%), made a 3-pointer in 16 of 18 Big 12 games • Scored 10+ points in 8 of last 13 games (11.6 ppg) after doing so in 3 of 19 preceding games

• Scored 1,072 points over 72 games during JuCo career, averaging 14.9 points in 27.1 minutes per game

# Jordan Turner



2.3 1.4

#### $G/F \bullet 6-7 \bullet 195 \bullet Fr. \bullet Houston, Texas$ • Freshman wing from Houston, attended Sunrise Christian in Bel Aire, Kan. for final 2 prep seasons

. Sat out season onener vs. UCA, remains eligible to redshirt

• Ranked No. 11 recruit in Texas and No. 24 SF nationally in 2019 signing class by ESPN

Played first two prep seasons at Global Learning Village in Houston

Twin brother, Jalyn, is freshman on Central Oklahoma baskethall squad

# Mark Vital (VYE-tuhl)

|     | MIN  | PTS | REB | AST | FG%  | 3FG% | FT%  |  |
|-----|------|-----|-----|-----|------|------|------|--|
| SEA | 19.0 | 6.0 | 5.0 | 1.0 | .286 | .000 | .500 |  |
| B12 | _    | _   | _   | _   | _    | _    | _    |  |
| CAR | 25.7 | 7.0 | 6.4 | 2.1 | .468 | .152 | .518 |  |
|     |      |     |     |     |      |      |      |  |

#### $G/F \bullet 6-5 \bullet 230 \bullet RJr. \bullet Lake Charles, La.$

• Only BU player to start all 34 games last season, came off bench in 2019-20 season opener vs. UCA • Stepped into 5-spot after Tristan Clark's injury, making 11 starts at 5-spot, 21 as 4-man and 2 at 3-spot

 Named HM All-Big 12 and All-Defensive; ranked 7th nationally and led B12 in offensive reb. (3.56/gm) Shot 68% at foul line (38-of-56) over last half of 2018-19; shot 40% in first half of season (26-of-65)

Had career-high 17 points with 8 rebounds in 29 minutes of NCAA Tournament 2nd Round vs. Gonzaga

# **Jared Butler**

|     | MIN  | PTS  | REB | AST | FG%  | 3FG% | FT%   |
|-----|------|------|-----|-----|------|------|-------|
| SEA | 28.0 | 30.0 | 4.0 | 5.0 | .714 | .667 | 1.000 |
| B12 | _    | _    | _   | _   | _    | _    | _     |
| CAR | 26.8 | 10.8 | 3.1 | 2.8 | .410 | .372 | .800  |

#### G • 6-3 • 190 • So. • Reserve, La.

• Sophomore guard, joined started lineup midway through 2018-19 freshman season; started final 20 games

 Recorded 30 points, made 8-of-12 3-pointers (t-6th most in BU history) in season-opener vs. UCA Named HM All-Big 12 and Big 12 All-Freshman Team; had 31-point game at Kansas (23 in 2nd half) on 3/9

• Made 3-pointer in 20 of 21 games, shooting 42% (58-139) on 3FGs since becoming starter (23% prior)

• From same hometown as former Baylor stars Tweety Carter and Rico Gathers

# **Jackson Moffatt**

|   |     | MIN | PTS | REB | AST | FG%  | 3FG% | FT%  |
|---|-----|-----|-----|-----|-----|------|------|------|
| S | EA  | 3.0 | 0.0 | 1.0 | 0.0 | .000 | .000 | .000 |
| E | 312 | _   | _   | _   | _   | _    | _    | _    |
| 0 | AR  | 3.0 | 0.0 | 1.0 | 0.0 | .000 | .000 | .000 |

## $G/F \bullet 6-6 \bullet 210 \bullet RFr. \bullet Magnolia, Texas$

Redshirt freshman walk-on wing from Magnolia High School, played on practice squad last season

Made Baylor debut playing final 3 minutes of season-opener vs. UCA; had 1 rebound

· Scored 2,066 points during prep career, becoming Magnolia's all-time leading scorer

• 3-time first-team All-District 20-5A honoree and 2-time TABC All-Region selection

. Holds MHS record for single-game scoring with 45-point game

# Obim Okeke (OH-bihm OH-kay-kay)

|     | MIN | PTS | REB | AST | FG%  | 3FG% | FT%  |  |
|-----|-----|-----|-----|-----|------|------|------|--|
| SEA | 4.0 | 0.0 | 2.0 | 2.0 | .000 | .000 | .000 |  |
| B12 | _   | _   | _   | _   | -    | _    | _    |  |
| CAR | 3.4 | 0.8 | 0.4 | 0.3 | .250 | .176 | .000 |  |

## G • 6-0 • 225 • Sr. • Las Vegas, Nev.

 Senior walk-on guard, played 3 seasons on BU football team, switched to MBB after 2017 FB season • Played 4 minutes off bench in season-opener vs. UCA, posted 2 assists, 2 rebounds and 1 steal

• Came off bench to play in 9 games last season, totaling 10 points in 32 minutes of action

Played in 5 football names over 2016-17 seasons as running back and kick returned

Won 5 state titles at Bishop Gorman HS, 3 in basketball and 2 in football

# Matthew Mayer (MYE-er)

|     | MIN  | PTS | REB | AST | FG%  | 3FG%  | FT%  |
|-----|------|-----|-----|-----|------|-------|------|
| SEA | 14.0 | 8.0 | 2.0 | 0.0 | .429 | 1.000 | .000 |
| B12 | _    | _   | _   | _   | _    | _     | _    |
| CAR | 11.8 | 4.7 | 2.0 | 0.8 | .335 | .328  | .660 |

#### G/F • 6-9 • 210 • So. • Austin, Texas Sophomore wing with length, range and quick release, provides instant offense off bench

• Came off bench for 8 points and 2 rebounds in 14 minutes of season opener vs. UCA, made both 3-pt att.

• Has 5 games with 10+ pts off bench last yr, including 17 at TCU (1/5) and 18 vs. Nicholls State (11/16)

Scored 17 points (5-of-9 shooting) in just 14 minutes off bench in Big 12 opener at TCU (1/5)

• 4-star recruit from Austin's Westlake High School, ranked among top-100 recruits nationally in 2018 class

# Tristan Clark

|     |      |     |     | -   |      |      |      |
|-----|------|-----|-----|-----|------|------|------|
|     | MIN  | PTS | REB | AST | FG%  | 3FG% | FT%  |
| SEA | 16.0 | 3.0 | 4.0 | 2.0 | .333 | .000 | .500 |
| B12 | _    | _   | _   | _   | _    | _    | _    |
| CAR | 22.7 | 9.0 | 5.0 | 1.0 | .659 | .250 | .658 |

# $F \bullet 6-10 \bullet 245 \bullet Jr. \bullet San Antonio, Texas$

• Strong, skilled junior forward; played 16 minutes in season-opener, first action since Jan. 8 (301 days) Led nation with .737 FG pct last year (84-114) until he dropped from minimum 75% of games on Jan. 26 Named Dec. 31 Big 12 Player of Week after 17 points (8-9 FGs), 12 rebounds, 5 blocks vs. UNO (12/29)

. Double-figure scoring in 11 of 14 games last season after doing so in 10 of 33 games last year

• Career .659 field goal percentage (178-270) is 2nd-best in program history (Josh Lomers .6627)

# MaCio Teaque (may-SEE-oh)

|             | MIN          | PTS           | REB        | AST       | FG%     | 3FG% | FT%  |  |
|-------------|--------------|---------------|------------|-----------|---------|------|------|--|
| SEA         | 29.0         | 18.0          | 10.0       | 3.0       | .583    | .667 | .000 |  |
| B12         | _            | _             | _          | _         | _       | _    | _    |  |
|             |              | 16.1          |            |           |         | .441 | .876 |  |
| * - Teague' | s career sta | ats include t | wo seasons | at UNC As | heville |      |      |  |

#### G • 6-3 • 195 • RJr. • Cincinnati, Ohio • Redshirt junior guard, sat out 18-19 as transfer from UNC Asheville; played on practice squad

• Made Baylor debut and had 4th career double double with 18 pts, 10 rebs in season opener vs. UCA • Two-time first-team All-Big South honoree at UNC Asheville, 3x Big South Player of the Week

• Scored 1,078 points over 2 seasons at UNCA, 4th player in Big South history to reach 1k as soph.

• Career .441 3-point shooter, averaging 2.5 made 3s per games (171-of-388 over 69 games)

# Freddie Gillespie

|     | MIN  | PTS  | REB | AST | FG%  | 3FG% | FT%   |
|-----|------|------|-----|-----|------|------|-------|
| SEA | 26.0 | 14.0 | 7.0 | 2.0 | .857 | .000 | 1.000 |
| B12 | _    | _    | _   | _   | _    | _    | _     |
| CAR | 18.6 | 5.6  | 4.5 | 0.4 | .667 | .000 | .559  |

# F • 6-9 • 245 • RSr. • St. Paul, Minn.

• Former walk-on forward, sat out 2017-18 after transferring from D3 Carleton College in Northfield, Minn. Second half of 2018-19 season: shot 69% (53-of-77), averaged 6.7 ppg, 5.2 rpg, 1.5 bpg in 21.2 mpg

Started 10 of last 13 games; tied career-high with 14 points in 26 minutes of season-opener vs. UCA

20 gms after Clark injury: 6.3 ppg, 4.9 rpg, 1.3 bpg; had 11 pts, 16 rebs, 3 blks over team's previous 14 gms
 Played only 16 minutes during 2015-16 freshman season at Carleton, totaling 4 pts, 7 rebs and 2 blocks

# Davion Mitchell (DAY-vee-abn)

|             | MIN           | PTS         | REB        | AST       | FG%  | 3FG% | FT%  |
|-------------|---------------|-------------|------------|-----------|------|------|------|
| SEA         | 24.0          | 7.0         | 1.0        | 5.0       | .500 | .250 | .000 |
| B12         | _             | _           | _          | _         | _    | _    | _    |
| CAR         | 17.3          | 3.8         | 1.1        | 1.9       | .432 | .286 | .618 |
| * - Mitchei | l's career st | ats include | one season | at Auburn |      |      |      |

# G • 6-2 • 195 • RSo. • Hinesville, Ga.

• Lightning quick redshirt sophomore guard, sat out last season after transferring from Auburn Made Baylor debut with 7 points and 5 assists in 24 minutes of season-opener vs. Central Arkansas

Played off bench in all 34 games as part of 2018 SEC champion Auburn team that went 26-8

• Consensus 4-star recruit, ranked as high as No. 33 nationally in 2017 class by 247Sports

• Teams have won all 13 games in which he's played 20 + minutes (Auburn 12-0, Baylor 1-0)

Head Coach: Scott Drew (17th season at Baylor) Associate Head Coach: Jerome Tang (17th season at Baylor) Assistant Coach: Alvin Brooks III (4th season at Baylor) Assistant Coach: John Jakus (3rd season at Baylor)

Special Assistant & Director of Player Personnel: Jared Nuness Special Assistant to the Head Coach: Bill Peterson Director of Basketball Operations: Aditya Malhotra **Director of Video Operations:** Ty Beard Athletic Trainer: Dave Snyder Strength Coach: Charlie Melton