

BASEBALL GAME NOTES



Follow Baylor Baseball on Twitter, Instagram and Facebook: @BaylorBaseball

**GAMES 32-34** 

17/23/24/25 **BAYLOR** (22-9, 6-2 Big 12) • NR **OKLAHOMA** (24-10, 5-4 Big 12)

April 12 • 6:35 p.m.• Watch: FSSW+ • Radio: ESPN1660AM/92.3fm • April 13 • 3:05 p.m.• Watch: FSGO • Radio: ESPN1660am/92.3fm • April 14 • 3:00 p.m.• Watch: ESPNU • Radio: ESPN1660am/92.3fm • Stats: baylorstats.com Waco, Texas • Baylor Ballpark (5,000) • Social Media: @BaylorBaseball | #SicOU | #SicEm



1

### MEDIA INFORMATION

Game 32: FSSW + Game 33: FSGO Game 34: ESPNU Radio: 1660am/93.2fm

Radio Stream: https://listen.tunein.com/baylor18schedule (\$)

Live Stats: baylorstats.com

### SCHEDULE/RESULTS

	LLIILOULIO	
Date		Time/Result
Feb. 15	Holy Cross	W, 12-0
Feb. 16	Holy Cross (DH)	W, 8-5 (11)
Feb. 16	Holy Cross (DH)	W, 8-5
Feb. 17	Holy Cross	W, 6-1
Feb. 19	at Texas State	Cancelled
Feb. 22	Cornell	W, 17-0
Feb. 23	Cornell	W, 10-3
Feb. 24	Cornell	W, 12-4
Feb. 26	Dallas Baptist (FSSW-Plus)	W, 10-4
20	19 Shriners Hospital for Children Classi	C
March 1	vs. Texas A&M # (AT&T Sports Net)	 L, 2-5
March 2	vs. Rice # (AT&T Sports Net)	L, 3-6
March 3	vs. Texas State # (AT&T Sports Net)	W, 5-4
	, , , , , , , , , , , , , , , , , , ,	,
March 8	Nebraska	L, 4-12
March 9	Nebraska	L, 0-2
March 10	Nebraska (FSSW-Plus)	W, 10-3
March 13	Abilene Christian	W, 6-3
March 15	Cal Poly	W, 3-0
March 16	Cal Poly	L, 1-3
March 17		W 1/1 2
	Cal Poly (FSSW)	W, 14-3
March 19	at Sam Houston State (ESPN+)	L, 7-8
March 22	West Virginia* (FCS/FSGO) West Virginia* (FSSW)	W, 6-5
March 23	West Virginia" (FSSW)	W, 12-0
March 24	West Virginia* (FSSW)	W, 10-4
March 26	Texas Southern	W, 13-3
March 27	Texas Southern	W, 3-2 (11)
March 29	at Kansas*	W, 8-2
March 30	at Kansas*	W, 8-0
March 31	at Kansas*	L, 7-12
April 2	at Dallas Baptist	W, 5-1
April 5	#12 Texas* (ESPNU)	W, 6-5
April 6	#12 Texas* (FSSW-Plus)	L, 8-6
April 7	#12 Texas* (FCS/FSGO)	Cancelled
April 9	at UT Arlington	L, 2-1 (13)
April 12	Oklahoma* (FSSW-Plus)	6:35 p.m.
April 13	Oklahoma* (FSGO)	3:05 p.m.
April 14	Oklahoma* ( <i>ESPNU)</i>	3:00 p.m.
April 16	Sam Houston State (FSSW-Plus)	6:35 p.m.
April 18	at Texas Tech* (FSSW)	6:30 p.m.
April 19	at Texas Tech* (FS1)	6:30 p.m.
April 20	at Texas Tech* (FSSW)	2:00 p.m.
April 23	Stephen F. Austin	6:35 p.m.
April 26	at TCU* (HFTV)	6:30 p.m.
April 27	at TCU* (FSSW)	3:00 p.m.
April 28	at TCU* (HFTV)	1:00 p.m.
April 30	Lamar	6:35 p.m.
May 3	Kansas State* (FSSW-Plus)	6:35 p.m.
May 4	Kansas State* (FSSW)	3:05 p.m.
May 5	Kansas State* (FSSW-Plus)	12:05 p.m.
May 14	UT Arlington	6:35 p.m.
May 16	at Oklahoma State* (FOX Sport Okla.)	6:35 p.m.
May 17	at Oklahoma State* (FOX Sports-Plus)	6:35 p.m.
May 18	at Oklahoma State* (FOX Sports-Plus)	6:05 p.m.
	ionship (Chickasaw Bricktown Ballpark)	
	TBA	TBA
May 22-26		IDA
NCAA Regiona		TBA
May 31-June 3		IBA
NCAA Super R		TDA
June 7-10	TBA	TBA
NCAA College		TDA
June 14-26	TBA	TBA
*Big 12 Confer	ence name #2019 Shriners Hosnital for Chi	ldren Classic

\*Big 12 Conference game #2019 Shriners Hospital for Children Classic (Houston, Texas, Minute Maid Park)

### STORY LINES

• The Bears return home to Baylor Ballpark to host Oklahoma for three starting on Friday, April 12 at 6:35 p.m. Game two is set for 3:05 p.m. on Saturday, April 13 and game three is set for Sunday, April 14 at 3:00 p.m.

• The Bears dropped their first extra innings contest of the season on Tuesday, falling to UT Arlington, 2-1 in 13 innings. The 13-inning contest was the longest of the Steve Rodriguez era and the Bears stranded a season-high 18 batters as they just could not get the big hit.. Last weekend the Bears split two games with conference foe Texas after Sunday's rubber match was rained out. The Bears won Friday's game vs. Texas in walk-off fashion, 6-5 and but dropped Saturday's contest, 8-6.

### **HOW TO WATCH AND STREAM**

Friday's game will be televised on FOX Sports Southwest Plus and on the FOX Sports Go App. Saturday's game will be streamed on the FOX Sports Go App and Sunday's contest will be on ESPNU.

### PROJECTED PITCHING MATCHUP

Friday, April 12 • 6:35 p.m. CT • RHP **Jimmy Winston (3-0, 0.95 ERA)** vs. RHP Cade Cavalli (4-1, 2.30 ERA) Sat., April 13 • 3:05 p.m. CT • LHP **Paul Dickens (3-1, 4.01 ERA)** vs. RHP Nathan Wiles (5-1, 3.28 ERA) Sun., April 14 • 3:00 p.m. CT • **TBD** vs. LHP Levi Prater (5-3, 2.22 ERA)

### **AGAINST OKLAHOMA**

• The Bears are 4-7 against the Sooners under the direction of head coach Steve Rodriguez. The Bears bring a two-game winning streak over the Sooners to the weekend series after defeating them twice en route to the Big 12 Tournament title. The Bears won in the semifinal 10-3 and in the previously in their tournament-opening game, 4-0. The Bears are still looking for their first conference series win over the Sooners under Coach Rod and their first series win since taking two-of-three at home, March 27-29, 2015.

### TOPS IN THE CONFERENCE

• The Bears have started Big 12 play 6-2 and sit atop the conference standings. The Bears started conference play 5-1, the best start to conference under Coach Rodriguez and the best over the first two weekends of the season since starting 6-0 in 2012.

### IN THE NATIONAL RANKINGS

• The Bears rank 32nd in scoring (72.) and a top 25 pitching staff (19th in ERA). The Bears boast the seventh-highest batting average in the nation (.313), 23rd in total hits (344), 16th with 2.23 doubles per game, 22nd with 69 total doubles, 15th in slugging percentage (.481), 24th in on-base percentage (0.404) and 32nd in scoring (7.2). The Bears' fielding percentage of 0.979 ranks 13th nationally. On the mound the Bears rank 19th in ERA (3.25) and sixth with just 6.72 hits allowed per nine innings.

### **TEAM INFORMATION** POSSIBLE BU STARTERS **BAYLOR** (22-9, 6-2 Big 12) # P NAME YR.AVG R H 2B 3B HR RBI Ranking 25 - BA, 23- NCBWA, 24 - D1, 17- CB Jr. .264 15 23 5 23 C Shea Langeliers 1 11 **Head Coach** Steve Rodriguez (Pepperdine, 2001) 37 1B Chase Wehsener RFr. .333 21 36 3 1 0 10 Career Record 518-382\* (16th season) (\*Note: Due to NCAA sanctions against the University, Pepperdine later vacated all wins and NCAATournament appearances in baseball between the 2008-11 season: Rodriguez's adjusted record is 403-382.) Sr. .261 21 29 4 14 2B Josh Bissonette 3 17 2 SS Nick Loftin So. .363 34 49 9 1 5 26 33 3B Davis Wendzel Jr. .383 29 46 13 0 26 4 **BU Record** 117-82 Sr. .313 18 30 2 1 LF Cole Haring 1 6 26 OKLAHOMA (24-10, 5-4 Big 12) 21 CF Richard Cunningham Sr. .311 33 42 7 4 4 23 NR - BA, NR - NCBWA, NR - D1, NR - CB RF Davion Downey So. .263 22 26 7 1 4 23 **Head Coach** Skip Johnson (Texas Pan-American '90) 5 **DH Andy Thomas** Jr. .330 11 30 12 0 62-35 (2nd year) Career Record # P NAME YR ERA W-L IP SO BB BIAVG 24 R Jimmy Winston RSo.0.95 3-0 38.0 26 13 .206 40 L Paul Dickens Jr. 4.01 3-1 42.2 54 14 .217

### GAMES 32-32 - OKLAHOMA 2019 QUICK FACTS

### UNIVERSITY

Location: Waco, Texas **Chartered:** 1845, by Republic of Texas **Enrollment:** 17,217 Conference: Big 12 Green (PMS 560) & Gold (PMS 1235) Colors: Nickname: **Bears** Mascots: Joy and Lady (live Black Bears) President: Dr. Linda A. Livingstone **Faculty Representative:** Jeremy Counseller **Director of Athletics:** Mack Rhoades **Sport Administrator:** Chad Jackson **Athletic Department Phone:** 254.710.1234 **Ticket Information Phone:** 254.710.1000 Stadium (capacity): Baylor Ballpark at Ferrell Field (5,000)

 Largest Crowd:
 5,911 (4/21/12 vs. Texas A&M)

 Dimensions:
 330-400-330

 Press Box Phone:
 254.754.5546

### **BASEBALL HISTORY**

1902 First Season: All-Time Record: 2,345-1,723-6 (.576) All-Time Big 12 Record: 326-276 (.542) **Overall Postseason Record:** 44-46 (.489) **NCAA Regional Appearances:** 20 **NCAA Super Regional Appearances:** 3 (1977, 1978, 2005) **CWS Appearances:** Last NCAA Appearance: 2018 (Stanford Regional) **Conference Titles:** 5 (1923, 1966, 2000, 2005, 2012)

### **2018 REVIEW**

 2018 Overall Record:
 37-21

 2018 Big 12 Record (Finish):
 13-11 (5th)

 2018 Final Rankings:
 RV/NR/NR/NR

 2018 Postseason:
 Stanford Regional

### **2019 PREVIEW**

Lettermen Returning/Lost:20/8Position Starters Returning/Lost:10/0Starting Pitchers Returning/Lost:3/0Newcomers:11

### COACHING STAFF

Head Coach: Steve Rodriguez (Pepperdine, 2001)
Record at Baylor: 117-81 (4th season)
Career Record: 403-381 (16th season)

**Assistant Coaches:** 

Jon Strauss (4th season; Long Beach State, 1996) Mike Taylor (4th season; Prairie View A&M, 1997) Ruben Noriega (4th season; Lindenwood, 2009)

Director of Operations:Justin GrassiAthletics Trainer:Josh OgdenAdministrative Assistant:Maggy SmithBaseball Office Phone:254.710.3029Baseball Office Fax:254.710.3008

### ATHLETICS COMMUNICATIONS

Baseball Contact: Rachel Caton
Office Phone: 254.710.3784
Cell Phone: 254.652-2061
E-mail: Rachel Caton@Baylor.edu
BAC Office: 1500 S. University Parks Dr.
Waco, TX 76706

### **TEAM QUICK NOTES**

### INDIVIDUALS IN THE NATIONAL RANKINGS

• Individually, Winston ranks fourth nationally with a 0.95 ERA. Offensively, Nick Loftin ranks 31st with 49.0 hits on the year, while Andy Thomas ranks ninth with 0.5 doubles per game. Richard Cunningham ranks 17th with four triples on the year.

### **HOW THE BEARS STACK UP IN THE BIG 12**

- The Bears lead the Big 12 in team batting average, slugging percentage and Wendzel's batting average of .393 ranks second in the Big 12, followed by Loftin in fifth (.363). The Bears rank first in hits (343), doubles (69) and first in total bases (528) and also rank second in runs scored (261). Loftin is tied for the conference lead with 49 hits and Wendzel is third with 46, followed by Cunningham in seventh with 41. Wendzel is tied for the conference lead with 13 doubles, while Thomas ranks tied for third with 12. Loftin ranks third in total bases (75) and Wendzel ranks third with an on base percentage of .500. Wendzel ranks sixth with a slugging percentage of .592, Loftin seventh (.556) and Haring in ninth (.542).
- On the mound, the Bears are have the second-best ERA at 3.25, but lead the conference with an opposing batting average of .209. Individually, Jimmy Winston leads the conference with a 0.95 ERA in 38.0 innings pitched over 12 appearances and Paul Dickens ranks fifth with 54 total strikeouts.
- The Bears lead the conference with a .979 fielding percentage.

### **CONFERENCE HONORS**

- The Bears earned their first two weekly honors of the year April 1 after a 4-1 week, including a series win over Kansas. Nick Loftin, who is absolutely on fire as of late, earned Big 12 Player of the Week honors for the first time in his career (previously won Newcomer of the Week once in 2018). He slashed .565/.615/.915 for the week and recorded multi-hit performances in all five games. In the series win at Kansas he was 8-for-15 with six RBIs and two home runs. The Corpus Christi native is riding a 10-game hitting streak and has had eight-straight multi-hit performances. Over those 10 games, nine of them have been multi-hit performances. Loftin leads the Big 12 in batting with a .397 average and also leads in hits (46) and total bases (72).
- Junior left-handed pitcher Paul Dickens earned his first Newcomer of the Week honor after striking out a career-best 12 batters in six innings of work, en route to the Bears' series-opening 8-2 victory at Kansas on Saturday afternoon. The Fort Worth native allowed just two runs on two hits and he averaged two strikeouts an inning as his 12 Ks on the day were a career-best and the most by any Big 12 pitcher in a conference game this season. Dickens currently ranks tied for third in the Big 12 with 49 strikeouts on the year.

### **GETTING BEANED**

• The Bears have been hit 46 times this season, ranking 37th nationally in the category. Davion Downey has been hit 12 times on the year, good for 23rd nationally. He is averaging 0.4 HBP per game, good for 29th-most nationally.

### **SCORING RUNS WITH TWO OUTS**

•The Bears have scored 111 runs with two outs this year, making just about half of their 222 runs scored this year coming with two outs.

### **WALK-OFF WINS**

•The Bears are 4-0 in walk-off wins this year and 2-0 in extra inning contests. Wendzel had the walk-off hit in the bottom of the ninth in game one of the series vs. West Virginia. The other two walk-off victories have come off the bat of Ryan Bertelsman, as he hit a walk-off three-run homer in the 11th inning of game one of the double header vs. Holy Cross on Feb. 16 and then he came through with an RBI single in the bottom of the 11th vs. Texas Southern on Wednesday, March 27. Davion Downey delivered the latest walk-off win with a single to right field with the bases loaded in the bottom of the ninth inning against Texas on April 5, giving the Bears a 6-5 win.

### **GRAND SALAMI**

•Cole Haring's grand slam in game one of the doubleheader at Kansas on March 30, 2019, the first for the Bears since Nick Loftin hit one against the Jayhawks himself on March 24, 2018.

### WINSTON STARTING STRONG

• Winston started out the season in the bullpen, making eight appearances, but has now made four-straight starts and is thriving as much as a starter as he was as a reliever entereing in high-leverage situations. He boasts the fourth-lowest ERA in the nation and the best in the Big 12 at 0.93. Over four-straight starts he has only given up five runs in 22.2 innings of work. He tossed a career-high seven shutout innings at Kansas and struck out a career-best seven batters.

### STEALING BAGS

• Baylor has stolen 32 bases this season on 43 attempts, led by Davis Wendzel who is a career-high 11-of-12. The Bears were 34-for-51 when trying to steal in 2018.

### **LEADING THINGS OFF**

• Since inserting Nick Loftin in the leadoff spot on March 10, the Bears have scored 124 runs on 204 hits in their last 18 games. Loftin is 29-for-78 with 5 HR, 18 RBI and 20 runs scored during the stretch. The Bears are 13-5 in such games.

### **CLIMBING UP THE RANKS**

Senior pitcher Kyle Hill currently ranks sixth in the record book with 124 career strikeouts in relief and is one
away from fifth place (125).

### **SUNDAYS ARE FOR DOUBLES**

• In back-to-back Sundays (March 10, March 17), junior Andy Thomas was a combined 8-for-10 with 4 RBIs and 10 doubles (vs. Nebraska, 3-for-5, 3 RBIs, 3 doubles) and (vs. Cal Poly, 5-for-5, 1 RBI, 5 4 doubles). On March 17 vs. Cal Poly, Thomas collected a career-high five total hits, including a career-high four doubles. Those four doubles were the most by a Baylor and Big 12 player since Logan Vick did so on Feb. 24, 2012 at UCLA. Thomas was one double shy of tying the program record of doubles in a game, also the NCAA single-game record. Then on Sunday, March 24 vs. West Virginia, Thomas also launched his first homer of the season, a three-run bomb in the bottom of the eighth inning. This past weekend at Kansas, Thomas didn't wait until Sunday for a big day. On Saturday, March 30, he was 3-for-5 with 2 doubles.

### WINNING EARLY

 The Bears started the season 8-0 for the first time since 2017 and just the third time in program history (1984, 2017).

### **INJURY BUG**

• The Bears have been bit by the injury bug, with the Big 12 Preseason Pitcher of the Year selection Cody Bradford out for the season with Thoracic Outlet Syndrome. Preseason All-American catcher Shea Langelier missed 10 games with a broken hamate bone and outfielder Cole Haring missed some time with a groin injury. Hayden Kettler has also missed time with a sore shoulder.

### **LITTLE LEAGUE TO D1**

• Junior college transfer Mack Mueller played in the 2009 and 2010 Little League World Series as a member of Team Europe from Ramstein Air Base in Germany where his father, Mark, was stationed.

### **KEEPING IT IN THE FAMILY**

• Redshirt sophomore Daniel Caruso is not the first in his family to be coached by Rodriguez. His older brother, Brandon, played baseball at Pepperdine from 2014-17, where he was coached by Rodriguez for two seasons (2014, 2015) before Coach Rodriguez took the Baylor job.

### **MUSICALLY INCLINED**

· Senior second baseman Josh Bissonette is from a very creative and musically inclined family, as he father, Matt Bissonette, is currently on tour as the bassist for Elton John. He previously has been the bassist for David Lee Roth and Rick Springfield, among others. Growing up, he was home schooled until high school so he could travel and be on tour with his father. During that time, he got to visit all 30 MLB parks and his love for the game grew. Josh also is musical himself, but prefers to work with and make his own electronic music.

### **OFEENSE CLICKING EARLY**

• The Bears mashed 83 runs in their first eight games of the season, the most in the first eight games in program history. The Bears have outscored their opponents, 83-22 overall. During that time, three of the top five in the Big 12 in the hits-per-game category come from the Bears' roster, with Davis Wendzel tying for the conference lead with 1.82 hits per game, followed by Richard Cunningham and Nick Loftin tying for third with 1.64 hits per game.

### PICKED TO FINISH SECOND

The Bears were the preseason No. 2 pick in the Big 12 and earned two first place votes, collected 58 total points, behind No. 1 Texas Tech's 61 points. The second place selection in the preseason poll ties the highest in program history, first time since 2004 the Bears were picked second and fifth time in program history.

• Baylor returns 20 letterwinners after losing eight from the 2018 squad. Baylor return all nine position starters, plus the entire pitching rotation from 2018. On the mound the Bears return 95 percent of their starts (55 of 58) from 2018 and 73 percent of their wins.

### **GOLDEN SPIKES**

 Bradford and Langeliers were two of 55 and one of three from Big 12 named to USA Baseball's 2018 Golden Spikes Award Watch List (top amateur baseball player in country). For the first time in program history the Bears have had two players named to the watch list in the same season. Langeliers is one of 10 returners to the watch list from 2018.

### STOPPER OF THE YEAR WATCH LIST

• Hill was one of 75 and one of three from Big 12 named to NCBWA 2019 Stopper of the Year Preseason Watch List (top relief pitcher in NCAA DI baseball). For the third-straight year the Bears have a pitcher on the watch list after Troy Montemayor in 2017 and 2018.

### **BOBBY BRAGAN COLLEGIATE SLUGGER AWARD**

• Cunningham and Andy Thomas were 2 of 30 players (2 of 6 from the Big 12) named to 2019 Bobby Bragan Collegiate Slugger Award Watch List (top DI slugger on field, in dugout and in the classroom from Texas, Oklahoma, Arkansas, Louisiana and New Mexico). Cunningham is the first student-athlete to be on the watch list for threestraight seasons.

### **STEADY IMPROVEMENT**

• The Bear are looking to take another jump in 2019 as they have steadily improved under fourth-year head coach Steve Rodriguez. In his first year in 2016, the Bears finished 24-29, 10-14 in the Big 12. In year two (2017), the Bears were 34-23, 12-12 in the Big 12 and advanced to the Houston Regional. In 2018, the Bears won the Big 12 Tournament for the first time in program history and advanced to the NCAA postseason in the Stanford Regional



### THE RODRIGUEZ FILE

### **PERSONAL**

Hometown: Las Vegas, Nev.

Family: Wife, Kim: daughter, Julia, son, Nolan

### **EDUCATION**

College: Pepperdine (2001) - B.S. Public Relations Pepperdine (2003) - Master's Educational Technology

### **COACHING EXPERIENCE**

### **Assistant Coach**

### Pepperdine, 2000-03

- Helped team to 145-98 record, 88-32 mark in WCC
- 2001 WCC title
- 2 NCAA Tournament appearances (2001, 2003)

### **Head Coach**

### Pepperdine, 2004-2015

- 401-300 (.572) record, 163-109 (.599) in WCC
- Second-winningest coach in program history
- 701 games coached are school record
- 2014 West Coast Conference Coach of the Year
- 2014 USA Baseball National Team Assistant Coach
- 2012 West Coast Conference Coach of the Year
- 8 NCAA Regionals (2004-08, 2012, 2014-15) -- Hosted firstever Regional in 2006
- 1 NCAA Super Regional (2014) -- Program's first appearance
- 2 West Coast Conference tournament championships
- (2014-15)
- 3 West Coast Conference Championship Series titles (2004-06)
- 5 West Coast Conference regular season championships (2004-06, 2012, 2014)

### **Head Coach**

### Baylor, 2016-pres.

- Fourth season, 99-73 overall record, 35-37 Big 12 record
- 2017 Big 12 Coach of the Year
- Led Baylor to first NCAA Regional since 2012 in 2017, 2018
- 1 Gold Glove selection
- 3 All-America selections
- 2 Freshman All-America selections
- 2 All-District selections
- Baylor's First Big 12 Pitcher of the Year

### THE RODRIGUEZ WORKSHEET

	DIIIGULZ	WOIIKGIILLI	
YEAR Year	SCH00L Overall	OVERALL Conference	CONF. NCAA
^2004	30-32	@19-11/1st	Regional
^2005	41-23	@21-9/1st	Regional
^2006	42-21	@15-6/T-1st	Regional
^2007	35-22	14-7/3rd	Regional
^2008*	38-21	14-6/2nd	Regional
^2009*	31-23	12-9/T-3rd	
^2010*	24-30	12-9/T-3rd	
^2011*	22-34	7-14/7th	
^2012	36-23	16-8/1st	Regional
^2013	27-24	13-11/5th	
^2014	43-18	#18-9/1st	Super Regional
^2015	32-29	#17-10/2nd	Regional
+2016	24-29	10-14/7th	
+2017	34-23	12-12/4th	Regional
+2018	37-21\$	13-11	Regional
+2019	22-9	6-2	
Totals*	518-382	204-148	10 appearances
Baylor	117-82	41-39	

+Baylor; ^Pepperdine; @West Coast Conference Series Champion; #West Coast Conference Tournament Champion; \$ Big 12 Conference

\*Note: Due to NCAA sanctions against the University, Pepperdine later vacated all wins and NCAA Tournament appearances in baseball be-tween the 2008-11 seasons. Pepperdine's adjusted overall NCAA records for each season are 0-19 (2008), 0-23 (2009), 0-30 (2010) and 0-34 (2011).

### **TEAM HONORS**

No. 2 in Preseason Big 12 Coaches Poll

# MISCELLANEOUS STATISTICS Current Streak Lost 2 Current Home Streak Lost 1 Current Road/Neutral Streak Lost 1 Current Nonconference Streak Lost 1 Current Conference Streak Lost 1 Last Win April 5, 2019 vs. Texas (6-5) Last Home Win April 5, 2019 vs. Texas (6-5) Last Away Win April 6, 2019 vs. Texas (6-8) Last Home Loss April 6, 2019 vs. Texas (6-8)

Last Away Loss ..... April 9, 2019 at UT Arlington (2-1, 13 inn)

### **ROSTER BREAKDOWN**

### **BY CLASS**

### Senior (6)

Josh Bissonette, Richard Cunningham, Cole Haring, Kyle Hill, T.J. Raguse, Cole Weaver

### Junior (11)

Luke Boyd, Cody Bradford, Paul Dickens, Logan Freeman, Hayden Kettler, Shea Langeliers, Ryan Leckich, Mack Mueller, Hunter Seay, Andy Thomas, Davis Wendzel

### Sophomore (10)

Jacob Ashkinos, Ryan Bertelsman, Daniel Caruso, Collin Garrett, Jimmy Winston, Davion Downey, William Gilbert, Nick Loftin, Tyler Thomas. Chase Wehsener

### Freshman (8)

Kyle Harper, Brooks Helmer, Blake Helmer, Ricky Martinez, Anderson Needham, Ryan Segner, Jake Walsh, Branson Wilson

### BY HOME STATE

### Texas (26)

Jacob Ashkinos, Ryan Bertelsman, Cody Bradford, Richard Cunningham, Paul Dickens, Logan Freeman, Collin Garrett, William Gilbert, Cole Haring, Kyle Harper, Brooks Helmer, Blake Helton, Kyle Hill, Hayden Kettler, Shea Langeliers, Ryan Leckich, Nick Loftin, Mack Mueller, Anderson Needham, T.J. Raguse, Hunter Seay, Ryan Segner, Tyler Thomas, Jake Walsh, Branson Wilson, Jimmy Winston

### California (8

Josh Bissonette, Luke Boyd, Daniel Caruso, Andy Thomas, Ricky Martinez, Davis Wendzel, Cole Weaver, Chase Wehsener

### Kentucky (1)

Davion Downey

### **COACHING DUTIES**

3RD BASE

Assistant Coach Mike Taylor

**1ST BASE** 

Volunteer Assistant Coach Ruben Noriega

for the second-straight season. The Bears were 37-21 and finished fifth in the Big 12 at 13-11.

### **BIG 12 TOURNAMENT CHAMPIONS**

- •The Bears won the Big 12 Tournament title in 2018 for the first time in program history, its first conference tournament title since 1993 (Southwest Conference) and its fourth overall (1977, 1978 (both SWC)). Baylor played in the Big 12 Championship title game for the first time since 2010 (No. 6 Baylor lost to No. 4 Texas A&M 5-3 in 10 innings). BU is now 1-6 all-time in Big 12 Championship title games and made it to the title game as a No. 5 seed in 2003 (lost to No. 3 Texas 10-8 in 10 innings). BU was the first No. 5 seed to play in the title game since Texas in 2015 (won). For head coach Steve Rodriguez, he won his sixth conference tournament title (five with Pepperdine in the West Coast Conference). The Bears defeated TCU 6-5 in 11 innings to earn the victory.
- Cody Bradford, Richard Cunningham, Shea Langeliers, Nick Loftin and Davis Wendzel were named to the 2018
   Phillips 66 Big 12 Championship All-Tournament Team. BU's five selections were its most since having a program-record six in 2003. Cody Bradford and Shea Langeliers were named Co-Most Outstanding Players of the 2018 Phillips 66 Big 12 Championship, marking Baylor's first MOP winners in program history.

### ACADEMIC SUCCESS

- •So. LHP Cody Bradford and Jr. DH Richard Cunningham were named to the College Sports Information Directors of America (CoSIDA) Academic All-District Seven Team on May 10. The duo's recognition marked the first for Baylor since Logan Brown in 2015. Overall, Bradford and Cunningham are the program's 40th and 41st selections and gave BU multiple choices for the first time since 2013.
- Cunningham earned Third Team CoSIDA Google Cloud Academic All-America honors for the first time in his career in 2018 and gave Baylor an Academic All-America selection for the eighth time in the last 10 seasons. He was the first to garner the honor since Logan Brown in 2015. Overall, he was the program's 16th all-time selection and 12th different player to earn the award. The Austin, Texas, native graduated with a 3.83 GPA in finance and had a 3.89 GPA in his first year of graduate school in the business administration program. Cunningham was one of only two players in the Big 12 Conference represented on the three-team, 33-person list.

### LANGELIERS AND HIS GOLDEN GLOVE

• Catcher Shea Langeliers is the second Gold Glove winner in program history, joining Logan Brown, who was recognized as an outfielder in 2014. The Keller, Texas, native was recognized as Division I's best defensive catcher in 2018 after allowing an average of only one stolen base every five games during the 2018 season. He caught 23 of 33 attempted base stealers in 50 games started behind the dish, including only one stolen base allowed in his last 21 games of 2018. Langeliers also was charged with only three passed balls, and his glovework limited Baylor pitchers to only 0.46 wild pitches per game while Langeliers was catching. He posted a .995 fielding percentage as a catcher, recording 387 putouts and 50 assists while committing only two errors. Langeliers started all 58 games for the Bears during his sophomore season, with eight of those starts coming at first base. He hit .252 with a team-best 11 home runs, while adding 18 doubles, two triples, 44 RBIs and 49 runs scored.

### **DRAFT SUCCESS**

• In the 2018 Major League Baseball First-Year Player Draft, senior right-handed pitcher Troy Montemayor and then-sophomore third baseman Davis Wendzel were selected. Montemayor went to the St. Louis Cardinals in the 25th round with the 753rd overall pick, and Wendzel was drafted by the Boston Red Sox in the 37th round with the 1,120th overall selection. Wendzel chose to forgo his opportunity with the Red Sox to return for his junior season in Waco. With the picks, Baylor has had at least one player selected in 41 of 43 drafts since 1976. The Bears have had 140 total draft picks in program history, including two selections in each of the last two years.

### **TEAM USA**

•Catcher Shea Langeliers was the first choice for the 2018 USA Baseball Collegiate National Team on April 11, marking BU's first USA player since 2008, eighth overall and ninth selection. Pitcher Cody Bradford also played with the team during the summer, but did not make the final roster.

### **CLEAN FIELDING**

• Rodriguez has helped conduct Baylor top 10 fielding percentage seasons in each of his first three seasons with the Bears. In 2016, the team tied for eighth all-time at BU with a .968 fielding percentage and topped it in 2017 with a third-best .972 mark. In 2018, the Bears had a fielding percentage of .971 which tied for fourth-best in program history. Currently, the Bears lead the conference with a .979 fielding percentage and ranks 13th nationally in the category.

### **2019 NUMERICAL ROSTER**

No.	Name	B/T	Pos.	Ht.	Wt.	CI-Exp.	Hometown/Last School
1	Cole Haring	R/R	OF	5-10	185	SR-1L	Katy, Texas/Katy HS/McLennan CC
2	Nick Loftin	R/R	IF	6-1	180	S0-1L	Corpus Christi, Texas/W.B. Ray HS
3	Ryan Bertelsman	R/R	OF	6-0	195	R-S0-1L	Friendswood, Texas/Friendswood HS
8	Kyle Harper	R/R	C/1B/0F	6-0	190	R-FR-RS	Houston, Texas/Cypress Creek HS
9	Davion Downey	L/L	OF	6-0	200	SO-1L	Bowling Green, Ky./Warren East HS
10	Ryan Leckich	S/L	LHP	5-10	190	JR-2L	Port Neches, Texas/Neches Groves HS
11	Ricky Martinez	R/R	INF	6-0	190	FR-HS	Morgan Hill, Calif./St. Francis HS
12	Branson Wilson	R/R	RHP	6-3	190	FR-HS	Fort Worth, Texas/Southwest Christian HS
13	Hunter Seay	L/L	OF	6-0	180	R-SO-1L	Keller, Texas/Keller HS
14	Josh Bissonette	R/R	IF	6-0	185	SR-3L	Anaheim Hills, Calif./Orange Lutheran HS
15	Kyle Hill	R/R	RHP	5-11	195	SR-3L	Corpus Christi, Texas/Calallen HS
16	Tyler Thomas	L/L	LHP	6-1	170	SO-1L	Keller, Texas/Keller HS
18	Cody Bradford	L/L	LHP	6-3	195	JR-2L	Aledo, Texas/Aledo HS
20	T.J. Raguse	L/L	OF	6-1	205	SR-3L	Georgetown, Texas/Georgetown HS
21	Richard Cunningham	L/L	OF	5-10	195	SR-3L	Austin, Texas/Stephen F. Austin HS
22	Blake Helton	R/R	RHP	6-4	175	FR-HS	Austin, Texas/Lake Travis HS
23	Shea Langeliers	R/R	C/1B	6-0	190	JR-2L	Keller, Texas/Keller HS
24	Jimmy Winston	R/R	RHP	6-4	200	R-SO-1L	Houston, Texas/Lamar HS
25	Andy Thomas	L/R	C/1B	6-2	210	JR-2L	Murrieta, Calif./Murrieta HS
28	Hayden Kettler	R/R	RHP	6-2	190	JR-2L	Coppell, Texas/Coppell HS
29	Jake Walsh	R/R	C	6-3	175	FR-HS	Carrollton, Texas/Trinity Christian HS
30	Jacob Ashkinos	R/R	RHP	6-1	225	R-SO-1L	Aledo, Texas/Aledo HS/Cisco College
31	Daniel Caruso	L/R	RHP	6-0	160	R-S0-1L	Los Angeles, Calif./Loyola HS
33	Davis Wendzel	R/R	IF	6-0	205	JR-2L	San Clemente, Calif./Jserra Catholic HS
34	Anderson Needham	R/R	RHP	6-4	190	FR-HS	Heath, Texas/Rockwall Heath HS
35	Brooks Helmer	R/R	RHP/1B	6-4	230	FR-HS	Rockwall, Texas/Rockwall HS
36	Ryan Segner	R/R	RHP	6-2	190	FR-HS	Fredricksburg, Texas/Fredricksburg HS
37	Chase Wehsener	R/L	1B	6-1	185	R-FR-RS	San Diego, Calif./Christian HS
40	Paul Dickens	L/L	LHP	6-5	225	R-JR-TR	Fort Worth, Texas/Home school/Navarro JC
41	Luke Boyd	R/R	RHP	6-2	180	JR-2L	Ojai, Calif./Nordhoff HS
44	Logan Freeman	R/R	RHP	6-1	215	JR-TR	Buffalo, Texas/Buffalo HS/McLennan CC
45	Cole Weaver	L/R	IF	5-10	170	SR-2L	Carlsbad, Calif./Santa Fe Christian HS/Saint John's
50	Mack Mueller	R/L	0F/1B	6-3	225	JR-TR	Abilene, Texas/Wylie HS/Cisco College
54	Collin Garrett	R/R	RHP	6-5	250	R-JR-1L	Montgomery, Texas/Montgomery HS
55	William Gilbert	R/R	RHP	6-6	220	R-SO-RS	Plano, Texas/Trinity Christian Academy

**Head Coach:** 5 Steve Rodriguez (Pepperdine, 2001; 4th Season) Assistant Coaches: 4 Jon Strauss (Long Beach State, 1996; 4th Season)

6 Mike Taylor (Prairie View A&M, 1997; 4th Season)

27 Ruben Noriega (Lindenwood, 2009; 4th Season)

**Director of Operations:** Justin Grassi (FGCU, 2014; 1st Season) Athletic Trainer: Josh Ogden (TCU, 2007; 6th Season)

		_					
BAYL	.OR I	N THE R	AN	KINGS			
WEEK	BA	COACHES	D1	NCBWA	PG	CB	
Preseaso	on 16	18	15	16	12	21	
Week 1	16	18	15	13	12	21	
Week 2	16	18	15	12	12	14	
Week 3	25	20	21	21	24	21	
Week 4	NR	RV	NR	28	NR	27	
Week 5	NR	RV	NR	29	NR	26	
Week 6	NR	RV	NR	29	NR	25	
Week 7	NR	RV	NR	26	NR	22	
Week 8	25	24	24	23	NR	17	

PKU	NONCIA HUND
Jacob	ASHKINOS

ASH-KIN-OSE Josh **BISSONETTE BISS-UN-ETT** Daniel CARUSO CAH-ROO-SO **DAVION** Downey DAY-VEE-ON Shea LANGELIERS LANG-UH-LEERS T.J. RAGUSE RAG-GOOSE-EE SAY

**Hunter SEAY** Ryan SEGNER SEG-NUR Chase WEHSENER **WEZ-NURR** Davis WENDZEL WHEN-ZELL

### INDIVIDUAL SEASON HONORS

### SHEA LANGELIERS

Golden Spikes Award Watch List

Second Team Preseason All-American (D1Baseball.com, Perfect Game, Baseball America, Collegiate Baseball Third Team Preseason All-American (NCBWA) Preseason All-Big 12

### **CODY BRADFORD**

Preseason Big 12 Pitcher of the Year Preseason All-Big 12

Golden Spikes Award Preseason Watch List D1Baseball Second Team Preseason All-American

Third Team Preseason All-American (Perfect Game, Collegiate Baseball)

Dr. Gerald Lage Academic Achievement Award

### **DAVIS WENDZEL**

Preseason All-Big 12

### **NICK LOFTIN**

Preseason All-Big 12

Big 12 Player of the Week (Week of March 25-31)

Preseason Watch List Stopper of the Year Award

### RICHARD CUNNINGHAM

Senior CLASS Award Candidate **Bobby Bragan Award Watch List** Shriners College Classic Service Award All-Tournament Team Shriners Collegiate Classic

### **ANDY THOMAS**

Bobby Bragan Award Watch List

Bobby Bragan Collegiate Slugger Award - Player of the Week

(March 18)

### **PAUL DICKENS**

Big 12 Newcomer of the Week (Week of March 25-31)

ST	ARTING LI	NEUP BY	/ DEFE	NSIVE	POSITIO	N					
DATE		P	С	1B	2B	3B	SS	LF	CF	RF	DH
2/15	Holy Cross	Kettler	Langeliers	Mueller	Bissonette	Wendzel	Loftin	Haring	Cunningham	Downey	Weaver
2/16	Holy Cross	T. Thomas	Langeliers	Mueller	Bissonette	Wendzel	Loftin	Weaver	Cunningham	Downey	Raguse
2/16	Holy Cross	Bradford	Langeliers	Wehsener	Bissonette	Wendzel	Loftin	Haring	Cunningham	Downey	Bertelsman
2/17	Holy Cross	Needham	Langeliers	Wehsener	Bissonette	Wendzel	Loftin	Haring	Cunningham	Downey	Bertelsman
2/22	Cornell	Kettler	Harper	Wehsener	Bissonette	Wendzel	Loftin	Haring	Cunningham	Downey	Bertelsman
2/23	Cornell	T. Thomas	Harper	Wehsener	Bissonette	Wendzel	Loftin	Haring	Cunningham	Downey	Mueller
2/24	Cornell	Bradford	Harper	Wehsener	Bissonette	Wendzel	Loftin	Haring	Cunningham	Downey	Martinez
2/26	Dallas Baptist	Dickens	Harper	Wehsener	Bissonette	Wendzel	Loftin	Haring	Cunningham	Downey	A. Thomas
3/1	vs. Texas A&M	Kettler	Harper	Wehsener	Bissonette	Wendzel	Loftin	Haring	Cunningham	Downey	A. Thomas
3/2	vs. Rice	T. Thomas	A. Thomas	Wehsener	Bissonette	Wendzel	Loftin	Harper	Cunningham	Downey	Bertelsman
3/3	vs. Texas State	Bradford	Harper	Wehsener	Bissonette	Wendzel	Loftin	Martinez	Cunningham	Downey	A. Thomas
3/8	Nebraska	Kettler	Harper	Wehsener	Bissonette	Wendzel	Loftin	Mueller	Cunningham	Downey	A. Thomas
3/9	Nebraska	Dickens	A. Thomas	Wehsener	Bissonette	Wendzel	Loftin	Mueller	Cunningham	Downey	Bertelsman
3/10	Nebraska	Needham	A. Thomas	Wehsener	Bissonette	Wendzel	Loftin	Mueller	Cunningham	Downey	Langeliers
3/13	ACU	Boyd	Langeliers	Wehsener	Bissonette	Wendzel	Loftin	Mueller	Cunningham	Downey	A. Thomas
3/15	Cal Poly	Dickens	Langeliers	Wehsener	Bissonette	Wendzel	Loftin	Haring	Cunningham	Downey	A. Thomas
3/16	Cal Poly	Winston	Langeliers	Wehsener	Bissonette	Wendzel	Loftin	Haring	Cunningham	Downey	A. Thomas
3/17	Cal Poly	T. Thomas	Langeliers	Wehsener	Bissonette	Wendzel	Loftin	Haring	Cunningham	Downey	A. Thomas
3/19	at Sam Houston	Boyd	Langeliers	A. Thomas	Bissonette	Wendzel	Loftin	Haring	Cunningham	Downey	Raguse
3/22	West Virginia	Dickens	Langeliers	Wehsener	Bissonette	Wendzel	Loftin	Haring	Cunningham	Downey	A. Thomas
3/23	West Virginia	Winston	Langeliers	Wehsener	Bissonette	Wendzel	Loftin	Mueller	Cunningham	Haring	A. Thomas
3/24	West Virginia	Leckich	Langeliers	Wehsener	Bissonette	Wendzel	Loftin	Haring	Cunningham	Downey	A. Thomas
3/26	Texas Southern	Needham	Langeliers	Wehsener	Bissonette	Wendzel	Loftin	Haring	Cunningham	Downey	A. Thomas
3/27	Texas Southern	T. Thomas	Langeliers	Wehsener	Bissonette	Wendzel	Loftin	Haring	Cunningham	Downey	A. Thomas
3/30	at Kansas (DH1)	Dickens	Langeliers	Wehsener	Bissonette	Wendzel	Loftin	Haring	Cunningham	Downey	A. Thomas
3/30	at Kansas (DH2)	Winston	Langeliers	Wehsener	Bissonette	Wendzel	Loftin	Haring	Cunningham	Downey	A. Thomas
3/31	at Kansas	Kettler	Langeliers	Wehsener	Bissonette	Wendzel	Loftin	Mueller	Cunningham	Haring	A. Thomas
4/2	at Dallas Baptist	Ashkinos	Langeliers	Wehsener	Bissonette	Wendzel	Loftin	Haring	Cunningham	Downey	A. Thomas
4/5	Texas	Winston	Langeliers	Whesener	Bissonette	Wendzel	Loftin	Haring	Cunningham	Downey	A. Thomas
4/6	Texas	Dickens	Langeliers	Wehsener	Bissonette	Wendzel	Loftin	Haring	Cunningham	Downey	A. Thomas
4/9	at UT Arlington	Ashkinos	Langeliers	Wehsener	Bissonette	Wendzel	Loftin	Haring	Cunningham	Downey	A. Thomas

HITTING S	STREAKS	
Player	2019 Season High	Current
Nick Loftin	13	-
Davis Wendzel	9	3
Chase Wehsener	9	9
Davion Downey	8	1
Andy Thomas	7	3
Josh Bissonette	7	1
Kyle Harper	6	-
Shea Langeliers	5	1
Cole Haring	5	3
Richard Cunningh	am 4	3
Ryan Bertelsman	3	2
Mack Mueller	2	1
Ricky Martinez	1	-
Cole Weaver	1	1
Hunter Seay	1	1

ON BASE S	TREAKS	
Player	2019 Longest	Current
Nick Loftin	18	18
Andy Thomas	14	3
Davis Wendzel	12	12
Josh Bissonette	12	1
Davion Downey	10	1
Chase Wehsener	9	9
Cole Haring	9	5
Richard Cunninghai	n 8	3
Shea Langeliers	8	1
Kyle Harper	6	-
Ryan Bertelsman	6	6
Ricky Martinez	3	-
Mack Mueller	2	1
Cole Weaver	2	1
T.J. Raguse	1	-
Hunter Seay	1	1

ST	ARTING LIN	<b>IEUP BY</b>	BATTIN	IG OR	DER					
DATE	OPPONENT	LEADOFF	2	3	4	5	6	7	8	9
2/15	Holy Cross	Cunningham	Loftin	Wendzel	Langeliers	Downey	Haring	Mueller	Bissonette	Weaver
2/16	Holy Cross	Cunningham	Loftin	Wendzel	Langeliers	Downey	Mueller	Raguse	Bissonette	Weaver
2/16	Holy Cross	Cunningham	Loftin	Wendzel	Langeliers	Downey	Bertelsman	Wehsener	Bissonette	Haring
2/17	Holy Cross	Cunningham	Loftin	Wendzel	Downey	Bertelsman	Haring	Wehsener	Bissonette	Harper
2/22	Cornell	Cunningham	Loftin	Wendzel	Downey	Haring	Bertelsman	Wehsener	Bissonette	Harper
2/23	Cornell	Cunningham	Loftin	Wendzel	Downey	Haring	Mueller	Wehsener	Bissonette	Harper
2/24	Cornell	Cunningham	Loftin	Wendzel	Downey	Haring	Wehsener	Martinez	Bissonette	Harper
2/26	Dallas Baptist	Cunningham	Loftin	Wendzel	Downey	Haring	Wehsener	A. Thomas	Bissonette	Harper
3/1	vs. Texas A&M	Cunningham	Loftin	Wendzel	Downey	Haring	Wehsener	A. Thomas	Bissonette	Harper
3/2	vs. Rice	Cunningham	Loftin	Wendzel	Downey	Wehsener	Bertelsman	A. Thomas	Bissonette	Harper
3/3	vs. Texas State	Cunningham	Loftin	Wendzel	Downey	Wehsener	A. Thomas	Martinez	Bissonette	Harper
3/8	Nebraska	Cunningham	Loftin	Wendzel	Downey	Wehsener	A. Thomas	Mueller	Bissonette	Harper
3/9	Nebraska	Cunningham	Loftin	Wendzel	Downey	Mueller	Wehsener	A. Thomas	Bertelsman	Bissonette
3/10	Nebraska	Loftin	Cunningham	Wendzel	Langeliers	Downey	Bissonette	Mueller	A. Thomas	Wehsener
3/13	ACU	Loftin	Cunningham	Wendzel	Downey	Langeliers	A. Thomas	Bissonette	Mueller	Wehsener
3/15	Cal Poly	Loftin	Cunningham	Wendzel	Downey	Langeliers	A. Thomas	Bissonette	Haring	Wehsener
3/16	Cal Poly	Loftin	Cunningham	Wendzel	Downey	Langeliers	A. Thomas	Bissonette	Haring	Wehsener
3/17	Cal Poly	Loftin	Cunningham	Wendzel	A. Thomas	Langeliers	Downey	Haring	Bissonette	Wehsener
3/19	at Sam Houston	Loftin	Cunningham	Wendzel	A. Thomas	Langeliers	Downey	Haring	Bissonette	Raguse
3/22	West Virginia	Loftin	Cunningham	Wendzel	A. Thomas	Langeliers	Downey	Haring	Bissonette	Wehsener
3/23	West Virginia	Loftin	Cunningham	Wendzel	Langeliers	A. Thomas	Haring	Mueller	Bissonette	Wehsener
3/24	West Virginia	Loftin	Cunningham	Wendzel	A. Thomas	Langeliers	Downey	Haring	Bissonette	Wehsener
3/26	Texas Southern	Loftin	Cunningham	Wendzel	A. Thomas	Langeliers	Downey	Haring	Bissonette	Wehsener
3/27	Texas Southern	Loftin	Cunningham	Wendzel	A. Thomas	Langeliers	Downey	Haring	Bissonette	Wehsener
3/30	at Kansas (DH1)	Loftin	Cunningham	Wendzel	A. Thomas	Langeliers	Downey	Haring	Bissonette	Wehsener
3/30	at Kansas (DH2)	Loftin	Cunningahm	Wendzel	A. Thomas	Langeliers	Downey	Haring	Bissonette	Wehsener
3/31	at Kansas	Loftin	Cunningham	Wendzel	Langeliers	A. Thomas	Haring	Bissonette	Mueller	Wehsener
4/2	at Dallas Baptist	Loftin	Cunningham	Wendzel	A. Thomas	Langeliers	Downey	Haring	Bissonette	Wehsener
4/5	Texas	Loftin	Cunningham	Wendzel	A. Thomas	Langeliers	Downey	Haring	Bissonette	Wehsener
4/6	Texas	Loftin	Cunningham	Wendzel	A. Thomas	Langeliers	Downey	Haring	Bissonette	Wehsener
4/9	at UT Arlington	Loftin	Cunningham	Wendzel	A. Thomas	Langeliers	Downey	Haring	Bissonette	Whesener

MULTI-HIT (	A	MES				
Player	2	3	4	5	Total	
Nick Loftin	13	6	-	-	19	
Davis Wendzel	9	5	-	-	14	
Richard Cunningham	4	6	-	1	11	
Chase Wehsener	6	5	-	-	11	
Josh Bissonette	9	1	-	-	10	
Davion Downey	8	1	-	-	9	
Cole Haring	5	2	1	-	8	
Shea Langeliers	6	1	-	-	7	
Andy Thomas	2	3	-	1	6	
Kyle Harper	4	-	-	-	4	
Mack Mueller	1	1	-	-	2	
Ryan Bertelsman	1	1	-	-	2	
Ricky Martinez	1	-	-	-	1	

	_				
MULTI-RBI (	İΑ	MES			
Player	2	3	4	5	Total
Nick Loftin	5	1	1	-	7
Cole Haring	4	-	2	1	7
Davis Wendzel	5	1	1	-	7
Davion Downey	4	1	1	-	6
Richard Cunningham	4	1	-	-	5
Josh Bissonette	4	-	-	-	4
Ryan Bertelsman	2	1	-	-	3
Kyle Harper	2	-	-	-	2
Shea Langeliers	2	-	-	-	2
Andy Thomas	-	1	1	-	2
Chase Wehsener	-	-	-	1	1
Mack Mueller	-	1	-	-	1

### 2019 BAYLOR BASEBALL GAME NOTES I AST TIME A RAYLOR PLAYER

LAST TIME A BAYLOR PLAY	ER
Led off a game with a home run:	Richard Cunningham (vs. Texas State, March 3, 2019)
Hit an inside-the-park home run:	Chris Slater (vs. Texas Tech, March 19, 2011
Hit a pinch-hit home run:	Mitch Price (at TCU, April 19, 2013
Hit a grand slam:	Cole Haring (vs. Kansas, March 30, 2019
Hit a game-winning home run:	Ryan Bertelsman (vs. Holy Cross, Feb. 16, 2019
Hit two home runs:	Nick Loftin (vs. ACU, March 13, 2019
Hit three home runs:	Aaron Dodson (at Texas Tech, April 9, 2017
Homered from both sides of the plate:	Beamer Weems (at Kansas, April 15, 2007
Homered in consecutive innings:	Chris Slater (vs. Oral Roberts; March 6, 2010) (5th-6th
Homered in consecutive games:	Richard Cunningham (vs. Kansas, March 30 (DH), 2019
Homered in three straight games:	Josh Ludy (vs. KSU, vs. Oklahoma, vs. Oral Roberts
	vs. UT Arlington; May 25 - June 2, 2012) (4
Homered in both games of a doubleheader:	Aaron Miller (at Kansas, April 15, 2007
Hit for the cycle:	
Had a walk-off hit:Rvan E	Bertelsman (RBI single in 11th vs. Texas Southern, March 27, 2019
	Ryan Bertelsman (vs. Holy Cross, Feb. 16, 2019
Reached in six straight plate appearances (one game):	
Reached in six or more straight plate appearances:	
Reached safely in 30 or more consecutive games:	
Scored five or more runs in a game:	Darryn Sheppard (vs. Stony Brook, Feb. 27, 2016) (5
Had eight or more consecutive hits:	Darryn Sheppard (Feb. 26-27, 2016) (8
Had six or more hits in a game:	*Michael Griffin (at Arizona, Feb. 9, 2003) (6
Had four or more RBI in a game:	
_	Cole Haring (vs. West Virginia, March 23, 2019) (5
	Josh Ludy (at Kansas State, April 15, 2012) (7
Had eight or more KBI in a game:	Richard Cunningham (vs. Stony Brook, Feb. 27, 2016) (8
Hit three or more doubles in a game	Andy Thomas (March 17, 2019 vs. Cal Poly) (4
	** Beamer Weems (vs. Texas Southern, March 20, 2007) (2)
Hit two extra hase hits in an inning:	Logan Vick (at UCLA, Feb. 24, 2012; 7th inn.) (2B, 2B)
g.	
Stole three bases in a name:	Logan Brown (vs. Texas, May 17, 2015, G1) (3)
	** Anthony Hensley (vs. Texas, April 21, 2000) (4
	Hayden Ross (vs. Texas A&M, March 8, 2015
	•
ů .	
Had 10 as more consequitive accordance autimass	Jake Weghorst
Had a scoreless streak of at least 25 innings:	
	(April 4, 2006 through Feb. 10, 2007) (28.0)
Had a streak of at least 20 innings without an earned run:	Logan Verrett
	(April 29, 2011 through May 25, 2011) (27.0)
Threw a nine-inning no-hitter:	Kyle Evans (vs. Iowa State, April 15, 2000
Threw a nine-inning one-hitter:	Cody Bradford (vs. TCU, April 20, 2018
Struck out four batters in an inning:	Brooks Pinckard (vs. Texas Tech, March 19, 2011
-	
ociuen dut 12 di more datteta III a yanie	Logan venett (vs. Louisiana Tech, March 11, ZUTI) (14
	Longo Verrett (ve. Louisiana Toch, March 11, 2011) /14
Struck out 13 or more batters in a game:	
Struck out 13 or more batters in a game:	
Struck out 13 or more batters in a game:Struck out 14 or more batters in a game:	Logan Verrett (vs. Louisiana Tech, March 11, 2011) (14
Struck out 13 or more batters in a game:	Logan Verrett (vs. Louisiana Tech, March 11, 2011) (14;
Struck out 13 or more batters in a game:	Logan Verrett (vs. Louisiana Tech, March 11, 2011) (14)Jacob Ashkinos (at DBU, March 20, 2018) (9)** Aaron Miller (vs. Missouri, April 11, 2009) (10)
Struck out 13 or more batters in a game:	
Struck out 13 or more batters in a game:	Logan Verrett (vs. Louisiana Tech, March 11, 2011) (14  Jacob Ashkinos (at DBU, March 20, 2018) (9  ** Aaron Miller (vs. Missouri, April 11, 2009) (10  Cody Bradford (vs. TCU, April 20, 2018
Struck out 13 or more batters in a game:	Logan Verrett (vs. Louisiana Tech, March 11, 2011) (14,
Struck out 13 or more batters in a game:	Logan Verrett (vs. Louisiana Tech, March 11, 2011) (14,  Jacob Ashkinos (at DBU, March 20, 2018) (9,  ** Aaron Miller (vs. Missouri, April 11, 2009) (10)  Cody Bradford (vs. TCU, April 20, 2018)  Cody Bradford (vs. TCU, April 20, 2018)  (at Kansas State, April 27, 2018)  Jason Jennings (at Iowa State, May 14, 1999,
Struck out 13 or more batters in a game:	
Struck out 13 or more batters in a game:	
Struck out 13 or more batters in a game:	

<sup>\* -</sup> school record

### LAST TIME A RAVIOR TEAM

LAST TIME A BAYLOR TEAN	N
	Feb. 24, 2012 (at UCLA, 7th inn.) (
	April 27, 2018 (at KSU) (7
	April 14, 2012 (at UT Arlington, 10th inn.) (2
Had three or more triples in a game:	March 24, 2018 (vs. Kansas) (3
	Feb. 26, 2019 (vs. DBU, 8th inn.) (Wendzel, Downe
	Feb. 26, 2019 (vs. DBU)(2 April 5, 2009 (at Kansas, 7th inn.) (3
	Feb. 26, 2019 (vs. DBU) (4
	April 27, 2018 (at KSU) (
	**†April 5, 2009 (at Kansas) (8 *April 5, 2009 - May 2, 2009 (18
	April 18, 2018 (vs. UAPB, 2nd inn.) (8
Scored 13 or more runs in an inning:	* April 19, 1985 (vs. Houston, 2nd inn.) (14
	Feb. 14, 2014 (at Arizona State) (5) (7-2, 9-7 April 9, 2017 (at Texas Tech) (6) (7-1, 10-9
	May 21, 2010 (vs. Oklahoma State) (3) (5-2, 6-1
	April 9, 2017 (at Texas Tech) (5) (9-4, 10-1) March 30, 2019 (Game 1 DH) (vs. Kansas) (10
Batted around in three consecutive innings:	April 23, 2008 (at Texas State, 3rd-5th inning:
Had five or more consecutive hits:	March 26, 2016 (at Dallas Baptist, 3rd inning) (
	April 24, 2018 (at TXST, 7th inning) ((
	April 7, 2013 (vs. Washington, 7th inning) (i
	April 24, 2018 (at TXST, 7th inning) (10
	March 12, 2005 (at Vanderbilt, 4th inn.) (4
	Feb. 29, 2008 (vs. Illinois, 2nd inn.) (6
	April 27, 2018 (at KSL
	(Andrew Cooley, Jake Miller, Wes Mercurio, Cal Towe
	Feb. 25, 2011 (at Georgia) (7
	* Feb. 11, 1992 (vs. St. Mary's) (sFeb. 19 — Feb. 27, 2011 (1
	March 13, 16, 17, 199
	(4-0 vs. Dallas Baptist; 14-0, 2-0 vs. Rici
	Feb. 15, 2004 (VanAllen/Carlson vs. Loyola Marymount) (7 inn., 1-
vo-nit the opposition, nine innings:	April 15, 2000 (Kyle Evans vs. Iowa State) (4-0 
	April 23, 1371 (by Texas Tech 3 Huber daicia, (6 Hill
	May 9, 2018 (13-0 vs. PVAML
	March 23, 2019 (vs. West Virginia
	March 16, 2018 (2-0 vs. No. 8 Texas Tecl
Shut out a ranked opponent (9-inning game):	
Shut out two consecutive opponents:	Feb. 20 & 22, 2017 (vs. Nevada, at Texas Stat
Shut out two consecutive opponents:	Feb. 20 & 22, 2017 (vs. Nevada, at Texas Stat May 1, 2015 (at Kansas, 4th inn
Shut out two consecutive opponents:  'urned a triple play:  'ti into a triple play:  Valked 15 or more batters:	
Shut out two consecutive opponents:  'urned a triple play:  'urli on a triple play:  Valked 15 or more batters:  Struck out 5 or more consecutive batters:	Feb. 20 & 22, 2017 (vs. Nevada, at Texas Stat  May 1, 2015 (at Kansas, 4th inr  May 12, 2004 (vs. Texas State, 1st inn  * March 23, 1996 (vs. Texas Tech) (1'  March 16, 2009 (vs. Texas A&M) (!
Shut out two consecutive opponents:  Furned a triple play:  If into a triple play:  Valked 15 or more batters:  Struck out 5 or more consecutive batters:  Struck out 6 or more consecutive batters:	Feb. 20 & 22, 2017 (vs. Nevada, at Texas Stat May 1, 2015 (at Kansas, 4th im May 12, 2004 (vs. Texas State, 1st im * March 23, 1996 (vs. Texas Tech) (1 March 16, 2009 (vs. Texas A&M) (4 March 24, 2007 (vs. Texas Tech) (1
Shut out two consecutive opponents: 'urned a triple play; if into a triple play: Valked 15 or more batters: Struck out 5 or more consecutive batters: Struck out 6 or more consecutive batters: Struck out 12 or more batters (9-inn):	Feb. 20 & 22, 2017 (vs. Nevada, at Texas Stat  May 1, 2015 (at Kansas, 4th inr  May 12, 2004 (vs. Texas State, 1st)  " March 23, 1996 (vs. Texas Tech) (1  March 16, 2009 (vs. Texas A&M) (1)  March 24, 2007 (vs. Texas A&M) (1)  March 27, 2007 (vs. Texas A&M) (1)
Shut out two consecutive opponents:  'urned a triple play:  'l'alit into a triple play:  'Valked 15 or more batters:  Struck out 5 or more consecutive batters:  Struck out 6 or more consecutive batters:  Struck out 12 or more batters (9-inn):  Struck out 13 or more batters (9-inn):	Feb. 20 & 22, 2017 (vs. Nevada, at Texas Stat  May 1, 2015 (at Kansas, 4th inr  May 12, 2004 (vs. Texas State, 1st inr  "March 23, 1996 (vs. Texas Tech) ('  March 16, 2009 (vs. Texas A&M) ('  March 24, 2007 (vs. Texas Tech) ('  March 9, 2019 (vs. Nebraska) (')  April 10, 2018 (at SHSU) (')
thut out two consecutive opponents:  urned a triple play;  tit into a triple play;  Valked 15 or more batters:  struck out 5 or more consecutive batters:  struck out 6 or more consecutive batters:  struck out 12 or more batters (9-inn):  struck out 13 or more batters (9-inn):  struck out 14 or more batters (9-inn):  struck out 14 or more batters (9-inn):	Feb. 20 & 22, 2017 (vs. Nevada, at Texas Stat  May 1, 2015 (at Kanasa, 4th im  May 12, 2004 (vs. Texas State, 1st im  " March 12, 2004 (vs. Texas Tech) (1  March 16, 2009 (vs. Texas A&M) (1  March 24, 2007 (vs. Texas A&M) (1  March 27, 2019 (vs. Nebraska) (1  April 10, 2018 (at SHSU) (1  Feb. 16, 2019 (vs. Hoty Cross) (1)  March 20, 2018 (at BBU) (1)
Shut out two consecutive opponents:  'urned a triple play:  'ti into a triple play:  Valked 15 or more batters:  Struck out 5 or more consecutive batters:  Struck out 6 or more consecutive batters:  Struck out 12 or more batters (9-inn):  Struck out 13 or more batters (9-inn):  Struck out 14 or more batters (9-inn):  Struck out 15 or more batters (9-inn):  Struck out 15 or more batters (9-inn):	Feb. 20 & 22, 2017 (vs. Nevada, at Texas Stat  May 1, 2015 (at Kansas, 4th inr  May 12, 2004 (vs. Texas State, 1st inr  "March 23, 1996 (vs. Texas Tech) (1  March 16, 2009 (vs. Texas A&M) (9  March 24, 2007 (vs. Texas A&M) (9  March 9, 2019 (vs. Nebraska) (1)  —April 10, 2018 (at SHSU) (1)  —Feb. 16, 2019 (vs. Holy Cross) (1-  —March 20, 2018 (at DBU) (1)  —March 20, 2018 (vs. Oklahoma) (1)
Shut out two consecutive opponents:  Furned a triple play:  If into a triple play:  Walked 15 or more batters:  Struck out 5 or more consecutive batters:  Struck out 10 or more consecutive batters:  Struck out 12 or more batters (9-inn):  Struck out 13 or more batters (9-inn):  Struck out 14 or more batters (9-inn):  Struck out 15 or more batters (9-inn):  Struck out 15 or more batters (9-inn):  Struck out 15 or more batters (9-inn):  Struck out 16 or more batters (9-inn):	Feb. 20 & 22, 2017 (vs. Nevada, at Texas Stat  May 1, 2015 (at Kansas, 4th init  May 12, 2004 (vs. Texas State, 1st init  March 23, 1996 (vs. Texas Tech) (1  March 16, 2009 (vs. Texas AEM) (1)  March 24, 2007 (vs. Texas Tech) (1  March 9, 2019 (vs. Nebraska) (1:  ———————————————————————————————————
Shut out two consecutive opponents:  'urned a triple play:  It into a triple play:  Nalked 15 or more batters:  Struck out 5 or more consecutive batters:  Struck out 6 or more consecutive batters:  Struck out 12 or more batters (9-inn):  Struck out 13 or more batters (9-inn):  Struck out 14 or more batters (9-inn):  Struck out 15 or more batters (9-inn):  Struck out 16 or more batters (9-inn):	Feb. 20 & 22, 2017 (vs. Nevada, at Texas Stat  May 1, 2015 (at Kansas, 4th ini  May 12, 2004 (vs. Texas State, 1st in:  March 12, 31996 (vs. Texas Tech) (1  March 16, 2009 (vs. Texas Tech) (1  March 24, 2007 (vs. Texas Tech) (1  March 9, 2019 (vs. Texas Tech) (1  April 10, 2018 (at SHSU) (1  Feb. 16, 2019 (vs. Nebraska) (1  March 20, 2018 (at DBU) (1  May 27, 2007 (vs. Oklahoma) (1)  March 5-6, 2010 (vs. Oral Robert  "Shawn Tolleson & Logan Verret  "Shawn Tolleson & Logan Verret
Shut out two consecutive opponents:  'urned a triple play;  It into a triple play;  Valked 15 or more batters:  Struck out 5 or more consecutive batters:  Struck out 6 or more consecutive batters:  Struck out 12 or more batters (9-inn):  Struck out 13 or more batters (9-inn):  Struck out 14 or more batters (9-inn):  Struck out 16 or more batters (9-inn):  Struck out 16 or more batters (9-inn):  Struck out 16 or more batters (9-inn):	Feb. 20 & 22, 2017 (vs. Nevada, at Texas Stat  May 1, 2016 (at Kanasa, 4th inr  May 12, 2004 (vs. Texas State, 1stin  "March 12, 31996 (vs. Texas Tech) (1  March 16, 2009 (vs. Texas Tech) (1  March 24, 2007 (vs. Texas Tech) (1  March 9, 2019 (vs. Nebraska) (1  April 10, 2018 (at SHSU) (1:  Feb. 16, 2019 (vs. Nebraska) (1:  March 22, 2018 (at DBU) (1:  March 5-6, 2010 (vs. Otlahoma) (1  March 5-6, 2010 (vs. Otlahoma) (1  March 5-6, 2010 (vs. Otlahoma) (1  March 72-24, 2019 (vs. West Virgini)
Shut out two consecutive opponents:  Furned a triple play:  If into a triple play:  Walked 15 or more batters:  Struck out 5 or more consecutive batters:  Struck out 6 or more consecutive batters:  Struck out 12 or more batters (9-inn):  Struck out 13 or more batters (9-inn):  Struck out 13 or more batters (9-inn):  Struck out 14 or more batters (9-inn):  Struck out 16 or more batters (9-inn):	Feb. 20 & 22, 2017 (vs. Nevada, at Texas Stat  May 1, 2015 (at Kansas, 4th inim  May 12, 2004 (vs. Texas State, 1st ini  May 12, 2004 (vs. Texas State, 1st inim  March 23, 1996 (vs. Texas Tech) (1  March 16, 2009 (vs. Texas Tech) (1  March 29, 2007 (vs. Texas Tech) (1  March 9, 2019 (vs. Nebraska) (1:  ———————————————————————————————————
Shut out two consecutive opponents:  'urned a triple play;  It into a triple play;  Valked 15 or more batters:  Struck out 5 or more consecutive batters:  Struck out 6 or more consecutive batters:  Struck out 12 or more batters (9-inn):  Struck out 13 or more batters (9-inn):  Struck out 14 or more batters (9-inn):  Struck out 14 or more batters (9-inn):  Struck out 15 or more batters (9-inn):  Struck out 16 or more batters (9-inn):  Struck out 17 or more batters (9-inn):  Struck out 18 or more batters (9-inn):  Struck out 13 or more batters (9-inn):  Struck out 14 or more batters (9-inn):  Struck out 15 or more batters (9-inn):  Struck out 16 or more batters (9-inn):  Struck o	Feb. 20 & 22, 2017 (vs. Nevada, at Texas Stat  May 1, 2015 (at Kanasa, 4th ini  May 12, 2004 (vs. Texas State, 1st in:  "March 12, 2004 (vs. Texas Tech) (1  March 16, 2009 (vs. Texas Tech) (1  March 24, 2007 (vs. Texas Tech) (1  March 9, 2019 (vs. Nebraska) (1  April 10, 2018 (at SHSU) (1:  Feb. 16, 2019 (vs. Hobraska) 1(1  March 20, 2018 (at BBU) (1:  March 20, 2018 (at BBU) (1:  March 5-6, 2010 (vs. Oklahoma) (1)  March 5-6, 2010 (vs. Oklahoma) (1)  March 10-13, 2011 (vs. Louisiana Tector)  2018 (vs. Tou, at KS)  2012 (at Missouri, at Kansas State, Texas A&M.
Shut out two consecutive opponents:  Furned a triple play:  If into a triple play:  Walked 15 or more batters:  Struck out 5 or more consecutive batters:  Struck out 12 or more batters (9-inn):  Struck out 13 or more batters (9-inn):  Struck out 13 or more batters (9-inn):  Struck out 14 or more batters (9-inn):  Struck out 15 or more batters (9-inn):  Struck out 16 or more batters (9-inn):  Struck out 17 or more batters (9-inn):  Struck out 18 or more batters (9-inn):  Struck out 19 or more batters (9-inn):  Struck out	Feb. 20 & 22, 2017 (vs. Nevada, at Texas Stat  May 1, 2015 (at Kansas, 4th int  May 12, 2004 (vs. Texas State, 1st int  May 12, 2004 (vs. Texas State, 1st int  March 23, 1996 (vs. Texas Tech) (1  March 16, 2009 (vs. Texas Tech) (1  March 9, 2019 (vs. Nebraska) (1:  March 9, 2019 (vs. Nebraska) (1:  ———————————————————————————————————
Shut out two consecutive opponents:  'urned a triple play;  It into a triple play;  Nalked 15 or more batters:  Struck out 5 or more consecutive batters:  Struck out 12 or more batters (9-inn):  Struck out 13 or more batters (9-inn):  Struck out 13 or more batters (9-inn):  Struck out 15 or more batters (9-inn):  Struck out 15 or more batters (9-inn):  Struck out 16 or more batters (9-inn):  Struck out 17 or more batters (9-inn):  Struck out 18 or more batters (9-inn):  Struck out 19 or more batters (9-inn):  Struck out	Feb. 20 & 22, 2017 (vs. Nevada, at Texas Stat  May 1, 2015 (at Kansas, 4th in  May 12, 2004 (vs. Texas State, 1st in  May 12, 2004 (vs. Texas State, 1st in  March 12, 31996 (vs. Texas Tech) (1  March 16, 2009 (vs. Texas Tech) (1  March 24, 2007 (vs. Texas Tech) (1  March 9, 2019 (vs. Nebraska) (1  April 10, 2018 (at SHSU) (1  Feb. 16, 2019 (vs. Nebraska) (1  March 20, 2018 (at DBU) (1)  May 27, 2007 (vs. Oklahoma) (1)  March 56, 2010 (vs. Oral Robert  March 150, 2011 (vs. Total Susiana Tece  March 10-13, 2011 (vs. Louisiana Tece  2018 (vs. TCU, at KSI  2012 (at Missouri, at Kansas State, Texas A&A  2012 (vs. Texas Tech, vs. Kansas, vs. Oklahoma State, at Missour  at Kansas State, Texas A&A
Shut out two consecutive opponents:  Turned a triple play;  It into a triple play;  Walked 15 or more batters:  Struck out 5 or more consecutive batters:  Struck out 6 or more consecutive batters:  Struck out 12 or more batters (9-inn):  Struck out 13 or more batters (9-inn):  Struck out 14 or more batters (9-inn):  Struck out 14 or more batters (9-inn):  Struck out 16 or more batters (9-inn):  Swept a three-game series:  Swept a three-game series:  Swept four or more three-game series:  Swept four or more three-game series:	Feb. 20 & 22, 2017 (vs. Nevada, at Texas Stat  May 1, 2015 (at Kansas, 4th ini  May 12, 2004 (vs. Texas State, 1st in:  "March 12, 2004 (vs. Texas Tech) (1  March 16, 2009 (vs. Texas Tech) (1  March 24, 2007 (vs. Texas Tech) (1  April 10, 2018 (at SHSU) (1:  ———————————————————————————————————
Shut out two consecutive opponents:  Furned a triple play:  if into a triple play:  Walked 15 or more batters:  Struck out 5 or more consecutive batters:  Struck out 12 or more batters (9-inn):  Struck out 12 or more batters (9-inn):  Struck out 13 or more batters (9-inn):  Struck out 15 or more batters (9-inn):  Struck out 16 or more batters (9-inn):  Swept 1 a fore-game series:  Swept 1 a fine-game home series:  Swept 1 a fine-game home series:  Swept 1 a fine-game home series:	Feb. 20 & 22, 2017 (vs. Nevada, at Texas Stat  May 1, 2015 (at Kansas, 4th int  May 12, 2004 (vs. Texas State, 1st int  May 12, 2004 (vs. Texas State, 1st int  March 23, 1996 (vs. Texas Tech) (1  March 16, 2009 (vs. Texas Tech) (1  March 9, 2019 (vs. Nebraska) (1:  March 9, 2019 (vs. Nebraska) (1:  Feb. 16, 2019 (vs. Nebraska) (1:  March 20, 2018 (at SHSU) (1:  March 20, 2018 (vs. Oklahoma) (1)  March 5-6, 2010 (vs. Orla Robert  "Shawn Tolleson & Logan Verret  March 22-24, 2019 (vs. West Virgini  March 10-13, 2011 (vs. Louisiana Tec  2012 (at Missouri, at Kansas State, Texas A&M  2012 (vs. Texas Tech, vs. Kansas, vs. Oklahoma State, at Missour  at Kansas State, Texas A&M  March 22-24, 2019 (vs. West Virgini
Shut out two consecutive opponents:  Turned a triple play:  It into a triple play:  Nalked 15 or more batters:  Struck out 5 or more consecutive batters:  Struck out 12 or more batters (9-inn):  Struck out 12 or more batters (9-inn):  Struck out 13 or more batters (9-inn):  Struck out 13 or more batters (9-inn):  Struck out 15 or more batters (9-inn):  Struck out 16 or more batters (9-inn):  Struck out 17 or more batters (9-inn):  Struck out 18 or more batters (9-inn):  Swept a three-game series:  Swept a three-game home Big 12 series:  Swept a three-game home Big 12 series:  Swept a three-game home Big 12 series:	Feb. 20 & 22, 2017 (vs. Nevada, at Texas Stat.  May 1, 2015 (at Kansas, 4th interest of the control of the cont
Shut out two consecutive opponents:  Furned a triple play:  Walked 15 or more batters:  Struck out 5 or more consecutive batters:  Struck out 5 or more consecutive batters:  Struck out 12 or more batters (9-inn):  Struck out 13 or more batters (9-inn):  Struck out 13 or more batters (9-inn):  Struck out 13 or more batters (9-inn):  Struck out 15 or more batters (9-inn):  Struck out 16 or more batters (9-inn):  Swept 1 a three-game series:  Swept 1 a three-game home series:  Swept 1 a three-game home Big 12 series:  Swept 1 a three-game road Big 12 series:  Swept 1 a three-game road Big 12 series:	Feb. 20 & 22, 2017 (vs. Nevada, at Texas Stat  May 12, 2004 (vs. Texas State, 1st inr  May 12, 2004 (vs. Texas State, 1st inr  * March 23, 1996 (vs. Texas Tech) (1  March 16, 2009 (vs. Texas Tech) (1  March 29, 2007 (vs. Texas Tech) (1  March 9, 2019 (vs. Nebraska) (1  April 10, 2018 (at SHSU) (1)  Feb. 16, 2019 (vs. Holy Cross) (1  March 20, 2018 (at SHSU) (1)  March 27, 2007 (vs. Oklahoma) (1)  March 5-6, 2010 (vs. Orla Robert  (Shawn Tolleson & Logan Verret  March 22-24, 2019 (vs. Ust Virgini  March 10-13, 2011 (vs. Louisiana Tec  2018 (vs. Texas A&A)  2012 (vs. Texas Tech, vs. Kansas, vs. Oklahoma State, at Missou  at Kansas State, Texas A&A  March 22-24, 2019 (vs. West Virgini
Shut out two consecutive opponents:  Turned a triple play:  It into a triple play:  Nalked 15 or more batters:  Struck out 5 or more consecutive batters:  Struck out 12 or more batters (9-inn):  Struck out 12 or more batters (9-inn):  Struck out 13 or more batters (9-inn):  Struck out 13 or more batters (9-inn):  Struck out 15 or more batters (9-inn):  Struck out 16 or more batters (9-inn):  Swept a three-game series:  Swept a three-game home Big 12 series:  Swept a three-game road series:  Swept a three-game road series:  Was swept in a three-game series:  Was swept in a three-game series:	Feb. 20 & 22, 2017 (vs. Nevada, at Texas Stat.  May 1, 2015 (at Kansas, 4th interest of the control of the cont
Shut out two consecutive opponents:  Furned a triple play:  Walked 15 or more batters:  Struck out 5 or more consecutive batters:  Struck out 5 or more consecutive batters:  Struck out 12 or more batters (9-inn):  Struck out 13 or more batters (9-inn):  Struck out 13 or more batters (9-inn):  Struck out 13 or more batters (9-inn):  Struck out 15 or more batters (9-inn):  Struck out 15 or more batters (9-inn):  Struck out 16 or more batters (9-inn):  Swept a three-game series:  Swept a three-game home series:  Swept a three-game noad Big 12 series:  Swept a three-game road Big 12 series:	Feb. 20 & 22, 2017 (vs. Nevada, at Texas State
Shut out two consecutive opponents:  Turned a triple play:  Walked 15 or more batters:  Struck out 5 or more consecutive batters:  Struck out 12 or more batters (9-inn):  Struck out 12 or more batters (9-inn):  Struck out 13 or more batters (9-inn):  Struck out 14 or more batters (9-inn):  Struck out 15 or more batters (9-inn):  Struck out 16 or more batters (9-inn):  Struck out 17 or more batters (9-inn):  Struck out 18 or more batters (9-inn):  Struck out 19 or more batters (9-inn):  Struck out 10 or more batters (9-inn):  Struck out 10 or more batters (9-inn):  Struck out 17 or more batters (9-in	March 16, 2018 (2-0 vs. No. 8 Texas Teck  — Feb. 20 & 22, 2017 (vs. Nevada, at Texas Status)  — May 1, 2016 (at Kansas, 4th inn — May 12, 2004 (vs. Texas State, 1st inn — March 13, 1996 (vs. Texas Tacte), (1 — March 16, 2009 (vs. Texas A&M), (1 — March 14, 2007 (vs. Texas Tach), (1 — March 9, 2019 (vs. Nebraska), (1) — March 10, 2018 (at SHSU), (1) — March 10, 2018 (at SHSU), (1) — March 20, 2018 (at BOU), (1) — March 20, 2018 (at BOU), (1) — March 20, 2018 (vs. West Virgini, 1) — March 22-24, 2019 (vs. West Virgini, 1) — March 22-24, 2019 (vs. West Virgini, 1) — March 20, 2018 (vs. West Virgini, 1) — March 22-24, 2019 (vs. West Virgini, 1) — March 22-24, 2018 (at KSt. April 27-29, 2018 (at
Shut out two consecutive opponents:  Turned a triple play:  It into a triple play:  Nalked 15 or more batters:  Struck out 5 or more consecutive batters:  Struck out 12 or more batters (9-inn):  Struck out 12 or more batters (9-inn):  Struck out 13 or more batters (9-inn):  Struck out 13 or more batters (9-inn):  Struck out 15 or more batters (9-inn):  Struck out 16 or more batters (9-inn):  Swept a three-game series:  Swept a three-game series:  Swept back-to-back three-game series:  Swept three straight three-game series:  Swept a three-game home series:  Swept a three-game home series:  Swept a three-game noad series:  Swept a three-game road series:  Nas swept in a three-game series:  Nas swept in a three-game home Sig 12 series (non-split series):  Nas swept in a three-game home Big 12 series (non-split series):  Nas swept in a three-game home Big 12 series (non-split series):  Nas swept in a three-game noad Big 12 series (non-split series):  Nas swept in a three-game noad Big 12 series (non-split series):  Swept a conference home doubleheader:	Feb. 20 & 22, 2017 (vs. Nevada, at Texas Statı  May 1, 2015 (at Kansas, 4th ini  May 12, 2004 (vs. Texas State, 1st inn  May 12, 2004 (vs. Texas State, 1st inn  March 12, 2007 (vs. Texas Tech) (1:  March 16, 2009 (vs. Texas Tech) (1:  March 24, 2007 (vs. Texas Tech) (1:  March 9, 2019 (vs. Texas Tech) (1:  April 10, 2018 (at SHSU) (1:  Feb. 16, 2019 (vs. Nebraska) (1:  March 20, 2018 (at DBU) (1:  May 27, 2007 (vs. Oklahoma) (1:  March 5-6, 2010 (vs. Oral Rota)  March 15-6, 2011 (vs. Total Susiana Tece)  March 22-4, 2019 (vs. West Virginii  March 10-13, 2011 (vs. Louisiana Tece)  2012 (at Missouri, at Kansas State, Texas A&M,  March 22-24, 2019 (vs. West Virginii  March 22-26, 2018 (at KSL  April 27-29, 2018 (at KSL  April 27-29, 2018 (at KSL  April 6-8, 2018 (at VSL  April 15-16, 2016 (vs. Oklahoma Stats):  April 6-8, 2018 (at VSL  April 6-8, 2018 (at VSL  April 6-8, 2018 (at VSL  April 15-16, 2016 (vs. Oklahoma Stats):  April 6-8, 2018 (at VSL  April 11, 2009 (vs. Missour)
Shut out two consecutive opponents:  Turned a triple play:  Hit into a triple play:  Walked 15 or more batters:  Struck out 5 or more consecutive batters:  Struck out 5 or more consecutive batters:  Struck out 12 or more batters (9-inn):  Struck out 13 or more batters (9-inn):  Struck out 13 or more batters (9-inn):  Struck out 13 or more batters (9-inn):  Struck out 16 or more batters (9-inn):  Swept a three-game series:  Swept four or more three-game series:  Swept a three-game home Big 12 series:  Was swept in a three-game home Big 12 series (non-split series):  Was swept in a three-game nome Big 12 series (non-split series):  Was swept in a three-game nome Big 12 series (non-split series):  Was swept in a three-game nome Big 12 series (non-split series):  Was swept in a three-game nome Big 12 series (non-split series):  Swept a conference home doubleheader:  Swept a conference road doubleheader:	Feb. 20 & 22, 2017 (vs. Nevada, at Texas State

<sup>\*\* -</sup> ties school record

<sup>\* -</sup> school record \*\* - ties school record

GAMES 32-34 - OKLAHOMA 2019 BAYLOR BASEBALL GAME NOTES

### **2019 SEASON STATISTICS**

Record: 22-9 Home: 18-4 Away: 3-3 Neutral: 1-2 Big 12: 6-2

Player	avg	qp-qs	ab	r	h	2b	3b	hr	rbi	tb	slg%	bb	hp	so	qdp	ob%	sf	sh	sb-att	ро	а	e	fld%
33 Wendzel, Davis		31-31	120	29	46	13	0	4	26	71	.592	21	_	24	2	.500		0	11-12	23	60	1	
2 Loftin, Nick	.363	31-31	135	34	49	9	1	5	26	75	.556	11	5	10	4	.422	3	2	6-8	46	77	8	.939
37 Wehsener, Chase	.333	30-28	108	21	36	3	1	0	10	41	.380	10	1	18	0	.395	0	3	1-2	228	15	0	1.000
25 Thomas, Andy	.330	24-24	91	11	30	12	0	1	18	45	.495	15	0	20	2	.417	2	0	0-0	45	1	1	.979
1 Haring, Cole	.313	25-24	96	18	30	2	1	6	26	52	.542	10	2	19	0	.385	1	0	4-7	42	1	0	1.000
21 Cunningham, Richard	.311	31-31	135	33	42	7	4	4	23	69	.511	8	7	24	2	.373	3	4	4-4	61	1	2	.969
23 Langeliers, Shea	.264	21-21	87	15	23	5	1	1	11	33	.379	12	1	15	2	.360	0	1	2-3	169	28	0	1.000
9 Downey, Davion	.263	30-29	99	22	26	7	1	4	23	47	.475	19	12	28	2	.432	2	2	2-2	51	3	1	.982
14 Bissonette, Josh	.261	31-31	111	21	29	4	3	2	17	45	.405	16	2	16	6	.359	2	2	0-1	61	74	5	.964
3 Bertelsman, Ryan	.385	10-5	26	4	10	1	1	1	10	16	.615	1	0	6	0	.393	1	1	2-3	0	0	0	.000
8 Harper, Kyle	.313	11-9	32	4	10	2	0	1	7	15	.469	1	2	4	2	.361	1	0	0-0	81	11	0	1.000
50 Mueller, Mack	.273	13-9	33	9	9	3	0	1	6	15	.455	3	2	12	0	.359	1	0	0-0	19	1	2	.909
13 Seay, Hunter	.250	5-0	4	1	1	0	0	0	0	1	.250	0	0	2	0	.250	0	0	0-0	1	0	0	1.000
45 Weaver, Cole	.200	6-2	5	1	1	0	0	0	0	1	.200	0	2	1	0	.429	0	1	0-0	1	0	0	1.000
11 Martinez, Ricky	.182	7-2	11	0	2	1	0	0	1	3	.273	1	1	4	1	.308	0	0	0-0	2	0	0	1.000
20 Raguse, T.J.	.000	4-2	4	0	0	0	0	0	0	0	.000	0	1	3	0	.200	0	0	0-1	0	0	0	.000
29 Walsh, Jake	.000	1-0	1	0	0	0	0	0	0	0	.000	0	0	0	0	.000	0	0	0-0	1	0	0	1.000
35 Helmer, Brooks	.000	1-0	1	0	0	0	0	0	0	0	.000	0	0	1	0	.000	0	0	0-0	0	1	0	1.000
Totals	.313	31	1099	223	344	69	13	30	204	529	.481	128	48	207	23	.402	19	16	32-43	840	303	24	.979
Opponents	.209	31	1000	115	209	35	8	18	104	314	.314	146	23	288	16	.322	5	15	15-27	808	271	36	.968

LOB - Team (279), Opp (234). DPs turned - Team (26), Opp (23). IBB - Team (8), Wendzel 4, Downey 2, Haring 1, Cunningham,R 1, Opp (3).

### (All games Sorted by Earned run avg)

Player	era	w-l	app gs	cg	sho	sv	ip	h	r	er	bb	so	2b	3b	hr l	b/avg	wp	hp	bk s	fa s	sha
24 Winston, Jimmy	0.95	3-0	12 4	0	0/3	0	38.0	27	6	4	13	26	6	0	2	.206	3	5	1	0	0
41 Boyd, Luke	1.90	3-0	15 2	0	0/1	0	23.2	11	6	5	13	31	4	0	0	.145	1	0	0	0	1
31 Caruso, Daniel	2.01	2-1	15 0	0	0/1	0	22.1	16	5	5	10	17	2	1	1	.195	0	1	0	0	1
10 Leckich, Ryan	2.13	2-0	17 1	0	0/1	0	25.1	21	9	6	9	28	3	1	0	.228	0	2	0	1	3
30 Ashkinos, Jacob	2.95	0-2	13 2	0	0/1	0	21.1	11	7	7	13	21	0	0	2	.147	4	4	0	0	1
40 Dickens, Paul	4.01	3-1	9 6	0	0/1	0	42.2	34	19	19	14	54	6	3	4	.217	2	1	0	1	1
28 Kettler, Hayden	4.24	2-2	5 5	0	0/2	0	23.1	19	12	11	11	24	3	0	4	.218	2	5	0	0	1
15 Hill, Kyle	0.00	4-0	16 0	0	0/1	4	17.1	6	0	0	6	21	2	0	0	.109	1	0	0	1	1
22 Helton, Blake	2.45	1-1	7 0	0	0/1	0	18.1	17	8	5	5	7	1	1	1	.266	2	0	0	1	3
35 Helmer, Brooks	4.50	1-1	4 0	0	0/1	0	4.0	4	2	2	4	3	1	0	1	.250	0	0	0	0	0
18 Bradford, Cody	4.91	0-0	3 3	0	0/0	0	7.1	6	6	4	4	9	0	1	1	.214	0	0	0	0	1
34 Needham, Anderson	7.07	1-0	6 3	0	0/0	0	14.0	11	11	11	20	18	2	0	0	.234	6	0	0	0	1
16 Thomas, Tyler	7.63	0-1	7 5	0	0/0	0	15.1	18	15	13	19	21	4	0	1	.290	2	4	0	0	1
2 Loftin, Nick	9.00	0-0	2 0	0	0/0	0	2.0	3	2	2	0	2	1	0	0	.375	1	0	0	1	0
55 Gilbert, William	11.57	0-0	3 0	0	0/1	0	2.1	2	3	3	5	4	0	0	1	.222	2	0	0	0	0
36 Segner, Ryan	13.50	0-0	3 0	0	0/1	0	2.2	3	4	4	0	2	0	1	0	.273	0	1	0	0	0
Totals	3.25	22-9	31 31	0	5/5	4	280.0	209	115	101	146	288	35	8	18	.209	26	23	1	5	15
Opponents	6.82	9-22	31 31	0	1/1	5	269.1	344	223	204	128	207	69	13	30	.313	41	48	8	19	16

PB - Team (3), Harper 3, Opp (5). Pickoffs - Team (4), Langeliers 2, Helton 1, Needham 1. SBA/ATT - Langeliers (10-18), Leckich (6-7), Winston (3-6), Harper (5-6), Dickens (2-3), Kettler (1-2), Needham (0-2), Hill, K. (1-2), Caruso (1-1), Boyd (0-1), Helton (0-1), Ashkinos (0-1), Segner (1-1), Thomas, A. (0-1).

**2019 BAYLOR BASEBALL GAME NOTES** 

### 2019 BIG 12 SEASON STATISTICS

Record: 6-2 Home: 4-1 Away: 2-1 Big 12: 6-2

Player	avg	gp-gs	ab	r	h	2b	3b	hr	rbi	tb	slg%	bb	hp	so g	gdp	ob%	sf	sh	sb-att	ро	а	e i	fld%
2 Loftin, Nick	.444	8-8	36	13	16	3	0	2	9	25	.694	2	2	1	0	.488	1	0	0-0	12	23	2	.946
	ı																						
37 Wehsener, Chase	.424	8-8	33	9	14	1	1	0	1	17	.515	0	1	7	0	.441	0	0	0-1	58	5	0	1.000
33 Wendzel, Davis	.414	8-8	29	8	12	4	0	1	8	19	.655	7	3	4	1	.550	1	0	2-3	7	15	1	.957
25 Thomas, Andy	.375	8-8	32	5	12	3	0	1	9	18	.563	5	0	7	0	.447	1	0	0-0	0	0	0	.000
21 Cunningham, Richard	.344	8-8	32	11	11	0	2	2	11	21	.656	2	3	4	1	.421	1	3	1-1	20	0	0	1.000
1 Haring, Cole	.290	8-8	31	3	9	1	0	3	11	19	.613	3	1	9	0	.371	0	0	0-1	15	0	0	1.000
23 Langeliers, Shea	.265	8-8	34	4	9	3	0	0	4	12	.353	3	0	7	0	.324	0	1	0-0	70	11	0	1.000
50 Mueller, Mack	.250	2-2	8	2	2	1	0	0	0	3	.375	0	0	1	0	.250	0	0	0-0	2	0	1	.667
14 Bissonette, Josh	.167	8-8	30	5	5	0	1	0	2	7	.233	3	0	5	3	.242	0	1	0-0	15	19	0	1.000
9 Downey, Davion	.150	7-6	20	2	3	1	0	0	3	4	.200	6	2	6	0	.393	0	0	0-0	9	1	0	1.000
13 Seay, Hunter	.000	1-0	0	1	0	0	0	0	0	0	.000	0	0	0	0	.000	0	0	0-0	0	0	0	.000
Totals	.326	8	285	63	93	17	4	9	58	145	.509	31	12	51	5	.410	4	5	3-6	210	78	6	.980
Opponents	.231	8	255	36	59	14	0	6	34	91	.357	35	5	69	6	.333	2	4	3-7	206	67	6	.978

LOB - Team (68), Opp (55). DPs turned - Team (7), Opp (5). IBB - Team (2), Wendzel 2, Opp (1).

### (Big 12 games only Sorted by Earned run avg)

Player	era	w-I	app gs	cg	sho	sv	ip	h	r	er	bb	so	2b	3b	hr	b/avg	wp	hp	bk s	fa s	<u>:ha</u>
15 Hill, Kyle	0.00	1-0	4 0	0	0/0	1	3.1	1	0	0	0	4	1	0	0	.100	0	0	0	0	0
28 Kettler, Hayden	0.00	0-0	1 1	0	0/0	0	2.0	2	0	0	3	1	2	0	0	.250	0	0	0	0	0
35 Helmer, Brooks	0.00	0-0	1 0	0	0/1	0	1.0	0	0	0	0	0	0	0	0	.000	0	0	0	0	0
24 Winston, Jimmy	0.96	2-0	3 3	0	0/2	0	18.2	11	4	2	6	13	3	0	1	.175	1	1	0	0	0
31 Caruso, Daniel	2.08	0-0	3 0	0	0/1	0	4.1	2	1	1	3	2	0	0	0	.133	0	1	0	0	0
22 Helton, Blake	4.15	0-1	2 0	0	0/0	0	4.1	7	4	2	1	2	1	0	1	.412	2	0	0	1	1
41 Boyd, Luke	4.50	2-0	3 0	0	0/0	0	4.0	6	3	2	3	2	2	0	0	.375	0	0	0	0	0
10 Leckich, Ryan	5.40	0-0	5 1	0	0/0	0	6.2	7	4	4	4	7	1	0	0	.280	0	0	0	1	2
40 Dickens, Paul	5.60	1-0	3 3	0	0/0	0	17.2	15	11	11	6	26	2	0	3	.224	0	0	0	0	1
30 Ashkinos, Jacob	5.68	0-1	4 0	0	0/1	0	6.1	4	4	4	7	9	0	0	1	.182	2	2	0	0	0
16 Thomas, Tyler	27.00	0-0	1 0	0	0/0	0	1.2	4	5	5	2	3	2	0	0	.444	0	1	0	0	0
Totals	3.99	6-2	8 8	0	2/2	1	70.0	59	36	31	35	69	14	0	6	.231	5	5	0	2	4
Opponents	7.73	2-6	8 8	0	0/0	1	68.2	93	63	59	31	51	17	4	9	.326	11	12	2	4	5

PB - Team (0), Opp (2). Pickoffs - Team (1), Langeliers 1. SBA/ATT - Langeliers (3-7), Leckich (2-2), Hill, K. (0-1), Dickens (1-1), Helton (0-1), Winston (0-1), Ashkinos (0-1).

### 2019 RESULTS

### Game Results for Baylor (as of Apr 10, 2019) (All games)

Date	Opponent		Score	Inns	Overall	Big 12	Pitcher of record	Attend	Time
Feb 15, 2019	HOLY CROSS	W	12-0	9	1-0-0	0-0-0	Kettler (W 1-0)	2205	3:18
Feb 16, 2019	HOLY CROSS-1	W	8-5	(10)	2-0-0	0-0-0	Hill, K. (W 1-0)	1869	3:55
Feb 16, 2019	HOLY CROSS-2	W	8-5	9	3-0-0	0-0-0	Caruso (W 1-0)	1837	3:40
Feb 17, 2019	HOLY CROSS	W	6-1	9	4-0-0	0-0-0	Leckich (W 1-0)	1578	2:45
Feb 22, 2019	CORNELL	W	17-0	9	5-0-0	0-0-0	Kettler (W 2-0)	1680	2:59
Feb 23, 2019	CORNELL	W	10-3	9	6-0-0	0-0-0	Dickens (W 1-0)	1878	3:07
Feb 24, 2019	CORNELL	W	12-4	9	7-0-0	0-0-0	Needham (W 1-0)	1300	3:14
Feb 26, 2019	DALLAS BAPTIST	W	10-4	9	8-0-0	0-0-0	Leckich (W 2-0)	1388	3:32
Mar 01, 2019	vs Texas A&M	L	2-5	9	8-1-0	0-0-0	Kettler (L 2-1)	7296	2:24
Mar 02, 2019	vs Rice	L	3-6	9	8-2-0	0-0-0	Thomas, T. (L 0-1)	10063	2:52
Mar 03, 2019	vs Texas State	W	5-4	9	9-2-0	0-0-0	Hill, K. (W 2-0)	8204	3:12
Mar 08, 2019	NEBRASKA	L	4-12	9	9-3-0	0-0-0	Kettler (L 2-2)	1586	3:09
Mar 09, 2019	NEBRASKA	L	0-2	9	9-4-0	0-0-0	Dickens (L 1-1)	1970	2:25
Mar 10, 2019	NEBRASKA	W	10-3	9	10-4-0	0-0-0	Winston (W 1-0)	1420	3:15
Mar 13, 2019	ABILENE CHRISTIAN	W	6-3	9	11-4-0	0-0-0	Boyd (W 1-0)	1999	3:05
Mar 15, 2019	CAL POLY	W	3-0	9	12-4-0	0-0-0	Dickens (W 2-1)	1689	2:48
Mar 16, 2019	CAL POLY	L	1-3	9	12-5-0	0-0-0	Ashkinos (L 0-1)	2030	2:47
Mar 17, 2019	CAL POLY	W	14-3	9	13-5-0	0-0-0	Helton (W 1-0)	1792	3:12
Mar 19, 2019	at Sam Houston State	L	7-8	9	13-6-0	0-0-0	Caruso (L 1-1)	1690	3:05
* Mar 22, 2019	WEST VIRGINIA	W	6-5	9	14-6-0	1-0-0	Hill, K. (W 3-0)	2987	2:56
* Mar 23, 2019	WEST VIRGINIA	W	12-0	9	15-6-0	2-0-0	Winston (W 2-0)	2298	3:34
* Mar 24, 2019	WEST VIRGINIA	W	10-4	8	16-6-0	3-0-0	Boyd (W 2-0)	1779	3:11
Mar 26, 2019	TEXAS SOUTHERN	W	13-3	8	17-6-0	3-0-0	Caruso (W 2-1)	1878	3:05
Mar 27, 2019	TEXAS SOUTHERN	W	3-2	(11)	18-6-0	3-0-0	Hill, K. (W 4-0)	1737	3:40
* Mar 30, 2019	at Kansas-1	W	8-2	9	19-6-0	4-0-0	Dickens (W 3-1)	-	3:06
* Mar 30, 2019	at Kansas-2	W	8-0	9	20-6-0	5-0-0	Winston (W 3-0)	1424	2:20
* Mar 31, 2019	at Kansas	L	7-12	9	20-7-0	5-1-0	Helton (L 1-1)	901	3:14
Apr 02, 2019	at Dallas Baptist	W	5-1	9	21-7-0	5-1-0	Helmer (W 1-0)	1694	3:01
* Apr 05, 2019	#8 TEXAS	W	6-5	9	22-7-0	6-1-0	Boyd (W 3-0)	3302	3:17
* Apr 06, 2019	TEXAS	L	6-8	9	22-8-0	6-2-0	Ashkinos (L 0-2)	2456	3:32
Apr 09, 2019	at UT Arlington	L	1-2	(13)	22-9-0	6-2-0	Helmer (L 1-1)	703	3:55

<sup>()</sup> extra inning game

### **BAYLOR GAME-BY-GAME**

### 2019 Baylor Bears Baseball Team Game-by-Game for Baylor (as of Apr 10, 2019) Batting (All games)

_ Date	Opponent	ab	r	h	rbi	2b	3b	hr	tb	bb	ibb	sb	cs	hbp	sac	sf	gdp	k	ро	а	е	lob	avg
Feb 15	HOLY CROSS	30	12	9	6	2	0	0	11	10	0	0	1	5	1	2	0	5	27	4	0	12	.300
Feb 16	HOLY CROSS	42	8	15	7	2	0	1	20	4	0	1	1	4	1	1	0	9	30	15	2	15	.333
Feb 16	HOLY CROSS	36	8	14	8	2	1	0	18	6	0	4	0	1	0	2	0	7	27	4	4	13	.352
Feb 17	HOLY CROSS	33	6	10	6	3	0	1	16	2	0	2	0	2	2	0	0	3	27	13	0	9	.340
Feb 22	CORNELL	40	17	18	16	1	2	3	32	8	0	1	0	2	0	0	2	3	27	5	0	9	.365
Feb 23	CORNELL	36	10	13	9	6	0	0	19	2	0	2	0	2	0	2	0	5	27	5	1	8	.364
Feb 24	CORNELL	40	12	16	12	6	0	2	28	2	0	2	0	4	0	1	0	2	27	10	0	11	.370
Feb 26	DALLAS BAPTIST	34	10	14	10	0	0	4	26	4	0	0	1	2	0	1	2	6	27	8	1	7	.375
Mar 01	vs Texas A&M	30	2	6	2	1	0	0	7	0	0	1	0	1	0	1	2	15	24	9	1	3	.358
Mar 02	vs Rice	32	3	6	3	2	2	0	12	1	0	1	0	0	0	1	0	12	27	12	0	4	.343
Mar 03	vs Texas State	36	5	9	5	3	0	1	15	3	0	0	0	0	1	0	1	7	27	8	0	8	.334
Mar 08	NEBRASKA	33	4	8	2	4	0	0	12	2	0	0	0	1	0	1	2	10	27	11	3	6	.327
Mar 09	NEBRASKA	28	0	1	0	0	0	0	1	1	0	1	0	2	0	0	1	6	27	11	1	4	.309
Mar 10	NEBRASKA	39	10	18	10	4	0	0	22	5	0	0	1	1	0	0	0	4	27	9	0	11	.321
Mar 13	ABILENE CHRISTIAN	30	6	8	6	3	0	3	20	6	0	2	1	1	1	0	1	8	27	10	0	8	.318
Mar 15	CAL POLY	29	3	3	3	2	0	0	5	4	0	4	0	1	0	0	0	9	27	9	0	7	.307
Mar 16	CAL POLY	30	1	6	0	1	0	0	7	4	0	1	0	1	1	0	2	6	27	18	0	8	.301
Mar 17	CAL POLY	46	14	22	14	6	1	3	39	0	0	0	0	1	0	0	0	4	27	9	0	9	.314
Mar 19	at Sam Houston State	33	7	7	5	1	1	1	13	7	2	2	0	1	1	1	1	8	24	8	3	9	.309
*Mar 22	WEST VIRGINIA	31	6	11	6	1	2	0	16	2	0	0	1	2	2	2	0	7	27	7	0	8	.311
*Mar 23	WEST VIRGINIA	38	12	16	10	2	0	2	24	2	0	1	0	1	1	1	1	5	27	16	0	7	.317
*Mar 24	WEST VIRGINIA	32	10	8	9	3	0	1	14	7	1	0	0	2	0	0	0	3	24	8	0	7	.314
Mar 26	TEXAS SOUTHERN	33	13	13	13	2	1	0	17	10	0	1	0	1	0	1	1	4	24	8	1	10	.317
Mar 27	TEXAS SOUTHERN	42	3	16	3	0	0	0	16	4	2	2	3	1	2	0	2	4	33	16	1	14	.321
*Mar 30	at Kansas	34	8	11	8	0	0	2	17	10	1	1	1	2	0	1	2	6	27	5	0	12	.321
*Mar 30	at Kansas	40	8	13	8	4	1	3	28	1	0	0	0	0	0	0	1	9	27	10	0	6	.321
*Mar 31	at Kansas	38	7	12	7	4	0	1	19	4	0	1	0	2	1	0	1	9	24	10	3	11	.321
Apr 02	at Dallas Baptist	33	5	7	5	0	0	1	10	6	1	2	0	0	0	1	0	7	27	11	0	8	.317
*Apr 05	TEXAS	34	6	10	6	1	0	0	11	5	0	0	0	2	1	0	0	8	27	17	3	11	.316
*Apr 06	TEXAS	38	6	12	4	2	1	0	16	0	0	0	1	1	0	0	0	4	27	5	0	6	.316
Apr 09	at UT Arlington	49	1	12	1	1	1	1	18	6	1	0	0	2	1	0	1	12	36	12	0	18	.313
Totals	·	1099	223	344	204	69	13	30	529	128	8	32	11	48	16	19	23	207	840	303	24	279	.313

### 2019 Baylor Bears Baseball Team Game-by-Game for Baylor (as of Apr 10, 2019) Pitching (All games)

Date	Opponent	ip	h	r	er	bb	so	2b	3b	hr	wp	bk	hbp	dp	ibb	score	w-l	sv	era
Feb 15	HOLY CROSS	9.0	5	0	0	1	11	0	0	0	1	0	2	0	0	12-0	1-0	0	0.00
Feb 16	HOLY CROSS	10.0	9	5	4	7	14	1	0	1	0	0	2	1	0	8-5	2-0	0	1.89
Feb 16	HOLY CROSS	9.0	7	5	3	5	11	3	1	0	1	0	0	0	0	8-5	3-0	1	2.25
Feb 17	HOLY CROSS	9.0	4	1	1	5	11	0	0	0	1	0	0	0	0	6-1	4-0	1	1.95
Feb 22	CORNELL	9.0	4	0	0	1	11	0	0	0	1	0	1	1	0	17-0	5-0	1	1.57
Feb 23	CORNELL	9.0	5	3	2	7	11	2	0	0	1	0	1	0	0	10-3	6-0	1	1.64
Feb 24	CORNELL	9.0	7	4	4	5	12	2	0	1	0	0	1	2	0	12-4	7-0	1	1.97
Feb 26	DALLAS BAPTIST	9.0	9	4	4	3	11	2	1	0	0	0	0	2	0	10-4	8-0	1	2.22
Mar 01	vs Texas A&M	8.0	5	5	5	4	5	1	0	2	1	0	1	0	0	2-5	8-1	1	2.56
Mar 02	vs Rice	9.0	9	6	6	8	12	2	1	2	1	0	1	0	1	3-6	8-2	1	2.90
Mar 03	vs Texas State	9.0	6	4	4	5	10	0	1	0	4	0	0	2	0	5-4	9-2	1	3.00
Mar 08	NEBRASKA	9.0	12	12	11	8	10	1	1	3	2	0	3	0	0	4-12	9-3	1	3.67
Mar 09	NEBRASKA	9.0	8	2	1	4	12	0	0	0	0	0	0	1	0	0-2	9-4	1	3.46
Mar 10	NEBRASKA	9.0	4	3	3	8	9	0	0	0	4	0	2	1	0	10-3	10-4	1	3.43
Mar 13	ABILENE CHRISTIAN	9.0	6	3	3	3	8	0	0	2	0	0	0	1	0	6-3	11-4	2	3.40
Mar 15	CAL POLY	9.0	2	0	0	2	10	1	0	0	0	0	1	1	0	3-0	12-4	3	3.19
Mar 16	CAL POLY	9.0	8	3	3	3	2	0	0	0	0	1	1	1	0	1-3	12-5	3	3.18
Mar 17	CAL POLY	9.0	7	3	3	5	5	1	0	0	1	0	0	1	0	14-3	13-5	3	3.17
Mar 19	at Sam Houston State	8.0	8	8	6	1	6	0	2	0	0	0	2	2	0	7-8	13-6	3	3.34
*Mar 22	WEST VIRGINIA	9.0	9	5	5	3	12	2	0	1	1	0	0	0	0	6-5	14-6	3	3.42
*Mar 23	WEST VIRGINIA	9.0	3	0	0	1	4	0	0	0	0	0	0	1	0	12-0	15-6	3	3.26
*Mar 24	WEST VIRGINIA	8.0	7	4	4	5	9	0	0	1	2	0	1	0	0	10-4	16-6	4	3.31
Mar 26	TEXAS SOUTHERN	8.0	4	3	3	8	11	1	0	0	1	0	0	1	0	13-3	17-6	4	3.31
Mar 27	TEXAS SOUTHERN	11.0	5	2	1	5	9	0	0	0	1	0	0	2	0	3-2	18-6	4	3.18
*Mar 30	at Kansas	9.0	3	2	2	3	16	0	0	1	0	0	0	0	0	8-2	19-6	4	3.13
*Mar 30	at Kansas	9.0	4	0	0	4	7	0	0	0	0	0	1	1	0	8-0	20-6	4	3.01
*Mar 31	at Kansas	8.0	15	12	9	6	6	7	0	1	1	0	1	2	1	7-12	20-7	4	3.25
Apr 02	at Dallas Baptist	9.0	6	1	1	5	9	0	0	1	0	0	0	0	0	5-1	21-7	4	3.17
*Apr 05	TEXAS	9.0	9	5	3	6	5	4	0	1	1	0	0	3	0	6-5	22-7	4	3.16
*Apr 06	TEXAS	9.0	9	8	8	7	10	1	0	1	0	0	2	0	0	6-8	22-8	4	3.32
Apr 09	at UT Arlington	12.0	10	2	2	8	9	4	1	0	1	0	0	0	1	1-2	22-9	4	3.25
Totals	·	280.0	209	115	101	146	288	35	8	18	26	1	23	26	3	223-115	22-9	4	3.25

### INDIVIDUAL GAME HIGHS

### INDIVIDUAL GAME HIGHS

### Batting

At bats: 7 - Thomas, Andy at UT Arlington (Apr 09, 2019)

Runs scored: 3 - (11 times )

Hits: 5 - Cunningham, Richard vs Holy Cross (Feb 16, 2019)

5 - Thomas, Andy vs Cal Poly (Mar 17, 2019)

RBIs: 5 - Wehsener, Chase vs Cornell (Feb 22, 2019)

Haring, Cole vs West Virginia (Mar 23, 2019)
Thomas, Andy vs Cal Poly (Mar 17, 2019)

Doubles: 4 - Thomas, An Triples: 1 - (13 times) Home runs: 2 - (4 times)

Total bases: 10 - Haring, Cole vs West Virginia (Mar 23, 2019)

Walks: 3 - Wehsener, Chase vs Nebraska (Mar 10, 2019)

3 - Downey, Davion at Sam Houston State (Mar 19, 2019)

3 - Downey, Davion at Kansas (Mar 30, 2019)

Strikeouts: 3 - (7 times)

Sac hits: 2 - Cunningham, Richard vs West Virginia (Mar 22, 2019)

Sac flies: 1 - (19 times ) Stolen bases: 2 - (4 times )

Hit by pitch: 2 - Downey, Davion vs Holy Cross (Feb 15, 2019)

2 - Downey, Davion vs Cornell (Feb 24, 2019)
2 - Downey, Davion vs Dallas Baptist (Feb 26, 2019)

Caught stealing: 2 - Loftin, Nick vs Texas Southern (Mar 27, 2019)

Runners LOB: 6 - Cunningham, Richard vs Abilene Christian (Mar 13, 2019)

### Fielding

Putouts: 18 - Langeliers, Shea at Kansas (Mar 30, 2019)

Assists: 5 - (8 times)

Errors: 2 - Bissonette, Josh vs Holy Cross (Feb 16, 2019)

2 - Loftin, Nick at Kansas (Mar 31, 2019)

Passed balls: 1 - Harper, Kyle vs Holy Cross (Feb 17, 2019)

1 - Harper, Kyle vs Cornell (Feb 24, 2019)

1 - Harper, Kyle vs Texas State (Mar 03, 2019 at Houston, Texas)

### Pitching

Innings pitched: 7.0 - Kettler, Hayden vs Holy Cross (Feb 15, 2019)

7.0 - Dickens, Paul vs Cal Poly (Mar 15, 2019)

7.0 - Winston, Jimmy at Kansas (Mar 30, 2019)

Runs allowed: 7 - Kettler, Hayden vs Nebraska (Mar 08, 2019) Earned runs: 6 - Kettler, Hayden vs Nebraska (Mar 08, 2019) Walks allowed: 5 - Thomas, Tyler vs Cornell (Feb 23, 2019)

5 - Needham, Anderson vs Nebraska (Mar 10, 2019)

5 - Needham, Anderson vs Texas Southern (Mar 26, 2019)

Strikeouts: 12 - Dickens, Paul at Kansas (Mar 30, 2019)
Hits allowed: 7 - Dickens, Paul vs Texas (Apr 06, 2019)
Doubles allowed: 3 - Winston, Jimmy vs Texas (Apr 05, 2019)

Triples allowed: 1 - (8 times)

Homers allowed: 2 - Kettler, Hayden vs Texas A&M (Mar 01, 2019 at Houston, Texas)

2 - Kettler, Hayden vs Nebraska (Mar 08, 2019)

Wild pitches: 4 - Needham, Anderson vs Texas State (Mar 03, 2019 at Houston, Texas)

TEAM GAME HIGHS

### TEAM GAME HIGHS

### Batting

At bats: 49 - at UT Arlington (Apr 09, 2019) 17 - vs Cornell (Feb 22, 2019) Runs scored: 22 - vs Cal Poly (Mar 17, 2019) Hits: 16 - vs Cornell (Feb 22, 2019) RBIs: Doubles: 6 - vs Cornell (Feb 23, 2019) 6 vs Cornell (Feb 24, 2019) - vs Cal Poly (Mar 17, 2019) 6 2 - vs Cornell (Feb 22, 2019) Triples: 2 - vs Rice (Mar 02, 2019 at Houston, Texas) 2 - vs West Virginia (Mar 22, 2019) 4 - vs Dallas Baptist (Feb 26, 2019) Home runs: Total bases: 39 - vs Cal Poly (Mar 17, 2019) Walks: 10 - vs Holy Cross (Feb 15, 2019) 10 - vs Texas Southern (Mar 26, 2019) 10 - at Kansas (Mar 30, 2019) Strikeouts: 15 - vs Texas A&M (Mar 01, 2019 at Houston, Texas) Sac hits: 2 - vs Holy Cross (Feb 17, 2019) 2 - vs West Virginia (Mar 22, 2019) 2 - vs Texas Southern (Mar 27, 2019) 2 - (4 times) Sac flies: 4 - vs Holy Cross (Feb 16, 2019) Stolen bases: 4 - vs Cal Poly (Mar 15, 2019) 5 vs Holy Cross (Feb 15, 2019) Hit by pitch: 3 - vs Texas Southern (Mar 27, 2019) Caught stealing: Runners LOB: 18 - at UT Arlington (Apr 09, 2019) Hit into DP: 2 - (7 times ) Fielding Putouts: 36 - at UT Arlington (Apr 09, 2019) 18 - vs Cal Poly (Mar 16, 2019) Assists:

4 - vs Holy Cross (Feb 16, 2019) Errors: 1 - vs Holy Cross (Feb 17, 2019) Passed balls: 1 - vs Cornell (Feb 24, 2019)

1 - vs Texas State (Mar 03, 2019 at Houston, Texas)

DPs turned: 3 - vs Texas (Apr 05, 2019)

### **Pitching**

Innings pitched: 12.0 - at UT Arlington (Apr 09, 2019) Runs allowed: 12 - vs Nebraska (Mar 08, 2019) 12 - at Kansas (Mar 31, 2019) 11 - vs Nebraska (Mar 08, 2019) Earned runs: 8 - (5 times ) Walks allowed: 16 - at Kansas (Mar 30, 2019) Strikeouts: Hits allowed: 15 - at Kansas (Mar 31, 2019) Doubles allowed: 7 - at Kansas (Mar 31, 2019) Triples allowed: 2 - at Sam Houston State (Mar 19, 2019) Homers allowed:

3 - vs Nebraska (Mar 08, 2019)

Wild pitches: 4 - vs Texas State (Mar 03, 2019 at Houston, Texas)

SUMMARY

### 2019 Baylor Bears Baseball Games Summary for Baylor (as of Apr 10, 2019) (All games)

Score by Baylor Opponent		ngs	<b>1</b> 17 17	<b>2</b> 20 12	<b>3</b> 25 15	<b>4</b> 35 14	<b>5</b> 22 12	<b>6</b> 25 17	<b>7</b> 37 10	<b>8</b> 26 9	<b>9</b> 11 7	<b>EX</b> 5 2		otal 223 115
		ecord	when .											
		Co Non-Co Hom Awa Ne Da Nigl vs Le	Overa onference onference ne game outral sing ay game ont game oft starte ont starte	all ce ce es es te es es	22- 6- 16- 18- 3- 1- 11- 2- 20-	2 7 4 3 2 5 4				After	t r 7 le t r 8 le t	eadin railin tie eadin railin tie eadin railin tie	9d 9 9d 9 9	15-1 6-6 1-2 17-0 2-8 3-1 15-0 1-8 4-1
		1-Ru 2-Ru 5+Ru Extr	ın game ın game ın game a inning	es es es gs	4- 0- 13- 2-	2 3 2 1		0.5		2+	hon hom	ne ru e rur	n IS	9-6 5-3 8-0
	9	Scoring	Shutou 0-2 rur 3-5 rur	าร	5- 0- 4-	4		Ор		ent 0 1 	hon		n	14-4 7-2 1-3
			6-9 rur 10+ rur	ns ns	8- 10-	3 0					1	erroi erroi erroi	r	15-4 4-2 3-3
	Ор		0-2 rur 3-5 rur 6-9 rur 10+ rur	าร าร	9- 13- 0- 0-	2 3				o. mad	1	erro	or	5-3 9-3 8-3
	Op	op. scor Sc	st innir red in 1 cores fir cores fir	st st	8- 5- 13- 9-	3 4		(	C Out-	Out-hit -hit by Hi	opp	oner oner re tie	nt	22-3 0-6 0-0
Record v Runs W-L	<b>vhen</b> 0 0-1	<b>team</b> s 1 0-2	scores: 2 0-1	3 2-1	0-		5 2-0	6 4-		7 0-2		8 -0	9 0-0	10+ 10-0
Record v Runs W-L	<b>vhen</b> 0 5-0	<b>oppon</b> 1 2-0	<b>ent sc</b> o 2 2-2	3 5-1	4-		5 4-1	6 0-		7 0-0		8 -2	9 0-0	10+ 0-2
Record v Inn. W-L	<b>vhen</b> 1 5-2	leadin 2 8-3	<b>g after</b> 3 9-2	: 4 13-1		5 -1	6 15-1	-	7 -0	8 15-0				
Record v Inn. W-L	<b>vhen</b> 1 2-2	trailin 2 6-3	<b>g after</b> 3 5-5	<b>:</b> 4 4-7		5 ·5	6 6-6	7 2-	7 -8	8 1-8				
Record v Inn. W-L 1	<b>vhen</b> 1 .5-5	2	<b>fter:</b> 3 8-2	4 5-1	5 1-	5 ·3	6 1-2	7 3-	7 -1	8 4-1				
Current lo Longest v Longest lo	vinnin	g strea	k: 8											

Home attendance : 42658 ( 22 dates avg = 1939 ) Away attendance : 31975 ( 8 dates avg = 3996 ) Total attendance: 74633 ( 30 dates avg = 2487 )

SEASON/CAREER STATS

## 2019 Baylor Bears Baseball Individual Season/Career Summary for Baylor (as of Apr 12, 2019) (All games Sorted by Batting avg)

Record: 22-9 Home: 18-4 Away: 3-3 Neutral: 1-2 Big 12: 6-2

15 Hill, Kyle 22 Helton, Blake 25 Helmer, Brooks 35 Helmer, Brooks 18 Bradford, Cody 34 Needham, Anderson 16 Thomas, Tyler 2 Loftin, Nick 55 Gilbert, William 36 Segner, Ryan Totals Opponents	Player 24 Winston, Jimmy 41 Boyd, Luke 31 Caruso, Daniel 10 Leckich, Ryan 30 Ashkinos, Jacob 40 Dickens, Paul 28 Kettler, Hayden	3 Bertelsman, Ryan 8 Harper, Kyle 50 Mueller, Mack 13 Seay, Hunter 45 Weaver, Cole 11 Martinez, Ricky 20 Raguse, T.J. 29 Walsh, Jake 35 Helmer, Brooks Totals Opponents	Player  33 Wendzel, Davis 2 Loftin, Nick 27 Wehsener, Chase 25 Thomas, Andy 1 Haring, Cole 21 Cunningham, Richard 23 Langeliers, Shea 9 Downey, Davion 14 Bissonette, Josh
0.00 2.45 4.50 4.91 7.07 7.63 9.00 11.57 13.50 6.82	ERA 0.95 1.90 2.01 2.13 2.13 2.95 4.01 4.24	.385 .313 .273 .250 .200 .000 .000 .000 .313	Avg .383 .363 .333 .330 .311 .311 .264 .263
1-1 1-1 1-1 1-1 1-1 1-0 1-0 1-0 1-0 1-0	22 0 2 2 2 2 2 2 2 2 2 2 2 2 2 2 2 2 2	10-5 11-9 13-9 5-0 6-2 7-2 4-2 1-0 1-0 31-31	G-GS 31-31 31-31 30-28 24-24 25-24 25-24 31-31 31-31 31-31 31-21 31-31
31 31 31 31	<b>App</b> 120 131 131 131	26 32 33 33 33 33 4 11 11 1000	<b>AB</b> 135 108 135 137 137 138 138 138 138 138
<u>3</u> 2000533000	<b>S</b>	3 9 4 4 1 1 1 1 1 1 1 1 1 1 1 1 1 1 1 1 1 1	
000000000	0000000		7 20 20 20 20 20 20 20 20 20 20 20 20 20
<u> </u>	<b>Sho</b>	100000000000000000000000000000000000000	<b>1</b> 30 36 46 <b>1</b> 30 36 36 26 26 26 26 26 26 26 26 26 26 26 26 26
400000042	SEASON	3590000321	28 13 13 12 12 12 12 12 12 12 12 12 12 12 12 12
17.1 18.1 4.0 7.1 14.0 15.1 2.0 2.1 2.2 280.0 269.1	38.0 23.2 25.1 21.1 42.2 23.1	83000000	38 H
		3300000111	<b>H</b>
110 110 110 110 110 110 110 110 110 110	H gam 11 16 16 27 11 11 16 19	10 7 6 0 0 0 1 1 104	26 10 18 26 27 18 28 28 28 23
0 8 8 11 15 15 3 223	es So <b>R</b> 6 6 7 19	1128	10 10 10 10 10 10 10 10 10 10 10 10 10 1
101 101 101 101 101 101 101	rted b <b>ER</b> 5 5 7 19	23 48 00 1 1 2 0 2 2 0	10 10 10 10 10 10 10 10 10 10 10 10 10 1
5 4 4 19 146 146	y Earr 13 13 10 9 13 14 14	6 12 12 12 12 13 14 14 12 12 12 12 12 12 12 12 12 12 12 12 12	\$0 1 10 10 10 10 10 10 10 10 10 10 10 10 10 1
21 3 3 18 21 21 288 207	(All games Sorted by Earned run avg)  H R ER BB SO EI  27 6 4 13 26 1.  11 6 5 13 31 5.  16 5 5 10 17 4.  21 9 6 9 28 4.  11 7 7 13 21 4.  34 19 19 14 54 4.  19 12 11 11 24 3.	2-3 0-0 0-0 0-0 0-0 0-0 0-1 0-0 0-0 0-0 15-27	Sb-Aft 11-12 6-8 1-2 0-0 4-7 4-4 2-3 2-2 0-1
3.17 2.45 4.50 4.95 7.07 4.33 4.33 11.57	ERA 1.40 5.48 4.05 4.13 4.21 4.01 3.76	345 313 273 261 250 288 .000	Avg .325 .328 .333 .333 .272 .272 .279 .228
		0008820013335	
112-8 1-1-1-1-1-1-1-1-1-1-1-1-1-1-1-1-1-1-1	5-0 5-0 5-2 13-6	13-5 11-9 13-9 18-3 23-3 23-3 7-2 4-107 1-0	G-GS 139-136 86-84 30-28 96-86 81-80 81-80 186-182 134-134 30-29
33 4 4 7 86	App ( 23 31 20 44 23 9	3 1 1 1 1 1 1 1 1 1 1 1 1 1 1 1 1 1 1 1	<b>AB</b> 489 357 108 327 708 524 136 641
00000000	<b>GS</b> C C C C C C C C C C C C C C C C C C C	4400000	101 86 21 53 58 148 107
0000000	CG s	107 107	159 117 36 109 85 222 146 31
0000000	Sho C.		
00000000	CAREER Sv 0 0 0 0 0 0 0 0 0 0 0 0 0 0 0 0 0 0	007100321	CAREER 2B 3B 42 3 1 21 1 1 23 2 1 1 1 2 3 2 1 1 4 5 1
159.0 18.1 4.0 96.1 14.0 68.2 4.0 2.1 2.2	58.0 46.0 26.2 65.1 47.0 42.2 148.1	00000001	B HR 1 1 1 1 1 1 1 1 1 1 1 1 1 1 1 1 1 1 1
127 1 17 1 196 1 96 2 56 2 56 2 3	<b>H</b> 1 140	10 10 10 10 10 10 10 10 10 10 10 10 10 1	R RBI 1050 1050 1050 1050 1060 1060 1060 1060
4 3 2 6 6 8	7 12 7 7 7 7 7 7 7 7 7 7 7 7 7 7 7 7 7 7	006-100	900 900 320 320 320 320 320 320 320 320 320 3
		0004-20220	B Hbp 0 26 0 26 2 7 2 7 7 7 7 7 7 7 7 7 9 34 4 12 8 16
5 4 3 3 3 3 3 3 3 4 3 3 3 3 4 3 4 3 4 3	<b>ER</b> 9 9 12 28 12 28 12 28 12 12 12 12 12 12 12 12 12 12 12 12 12	12 12 12 12 12 13 14 15 16 16 16 16 16 16 16 16 16 16 16 16 16	\$6 5 86 86 87 81 81 81 81 81 81 81 81 81 81 81 81 81
97 45 74 0	<b>BB</b> 22 33 33 13 13 13 13 13 13 13 13 13 13 13		
153 7 80 80 24	\$0 38 48 48 60 48 54	9936525 <u>%</u>	Sb-Att 15-20 11-16 1-2 4-5 8-13 8-13 15-19 7-12 7-7

GAMES 32-34 - OKLAHOMA 2019 BAYLOR BASEBALL GAME NOTES



30 - JACOB ASHKINOS RHP • R/R • 6-1 • 225 • R-SO • 1L ALEDO, TEXAS (ALEDO HS)

### **2019 SEASON HIGHS**

Relief Innings: 3.0 (2x, last 3/9 at UTA) Starter Innings: 2.0 (at DBU, 4/2) Strikeouts: 5 (3/24 vs. West Virginia)

Scoreless Appearance Streak: 3 appearances

(March 3-March 10) Winning Streak: N/A

### **CAREER GAME HIGHS**

Relief Innings: 3.0 (2x, last 3-19-19 at SHSU) Starter Innings: 4.0 (3x, last 3-25-18 vs. KU)

Strikeouts: 9 (3-20-18 at DBU)

Scoreless Appearance Streak: 3 appearances

(March 3-March 10, 2019) Winning Streak: N/A

### 2019 GAME-BY-GAME

			#3	0 As	hkin	os, J	acob	- 13 a	ppear	rance	s (All	game	es)							
Date Mar 03	Opponent vs Texas State	GS	IP 1.0	H	R	ER	ВВ	so 0	2B	3B	HR	WP	BK	НВР	IBB	Score 5-4	<b>W-L</b> 0-0	Sv 0	ERA 0.00	NP 10
Mar 08	NEBRASKA		1.0	1	0	0	2	2	0	0	0	1	0	0	0	4-12	0-0	0	0.00	34
Mar 10	NEBRASKA		1.0	Ó	Ŏ	ŏ	ō	ō	Ŏ	Ŏ	Ŏ	1	ŏ	ĭ	Ŏ	10-3	0-0	ŏ	0.00	12
Mar 13	ABILENE CHRISTIAN		1.0	1	1	1	1	1	0	0	1	0	0	0	0	6-3	0-0	0	2.25	20
Mar 16	CAL POLY		1.0	2	2	2	0	0	0	0	0	0	0	1	0	1-3	0-1	0	5.40	30
Mar 19	at Sam Houston State		3.0	- 1	0	0	0	4	0	0	0	0	0	0	0	7-8	0-1	0	3.38	41
Mar 22	WEST VIRGINIA		0.2	- 1	0	0	1	1	0	0	0	1	0	0	0	6-5	0-1	0	3.12	14
Mar 24	WEST VIRGINIA		2.2	1	1	1	1	5	0	0	1	1	0	1	0	10-4	0-1	0	3.18	46
Mar 27	TEXAS SOUTHERN		2.0	0	0	0	0	4	0	0	0	0	0	0	0	3-2	0-1	0	2.70	28
Mar 30	at Kansas-2		2.0	1	0	0	2	2	0	0	0	0	0	0	0	8-0	0-1	0	2.35	51
Apr 02	at Dallas Baptist	*	2.0	2	0	0	1	- 1	0	0	0	0	0	0	0	5-1	0-1	0	2.08	35
Apr 06	TEXAS .		1.0	- 1	3	3	3	- 1	0	0	0	0	0	- 1	0	6-8	0-2	0	3.44	36
Apr 09	at UT Arlington	*	3.0	0	0	0	2	0	0	0	0	0	0	0	0	1-2	0-2	0	2.95	35
Totals		2	21.1	11	7	7	13	21	0	0	2	4	0	4	0	72-55	0-2	0	2.95	-

ASHKIN	DS' CAI	REER	STATS																			
Season	ERA	W-L	APP-GS	CG	SHO	SV	IP	Н	R	ER	BB	SO	2B	3B	HR	BF	B/AVG	WP	HBP	BK	SFA	SHA
2018	5.26	0-2	10-3	0	0	0	25.2	26	17	15	18	27	7	2	3	121	.257	3	1	0	1	0
2019	2.95	0-2	13-2	0	0	0	21.1	11	7	7	13	21	0	0	2	93	.147	4	4	0	0	1
CAREER	4.21	0-4	23-5	0	0	0	47	37	24	22	31	48	7	2	5	214	.210	7	5	0	1	1



### 3 - RYAN BERTELSMAN

OF • R/R • 6-0 • 195 • R-SO • 1L FRIENDSWOOD, TEXAS (FRIENDSWOOD HS)

### **2019 SEASON HIGHS**

Hits: 3 vs. Holy Cross (2/16/19) Runs: 3 vs. Holy Cross (2/16/19) Doubles: 1 vs. Cornell (2/22/19) Triples: 1 vs. Rice (3/2/19)

Homers: 1 vs. Holy Cross (2/16/19) Total Bases: 6 vs. Holy Cross (2/16/19)

RBI: 3 vs. Holy Cross (2/16/19) Walks: 1 vs. Nebraska (3/9/19) Steals: 1 vs. ACU (3/13/19) Hitting Streak: 2 games (2/15-2/16) On-Base Streak: 2 games (2/15-2/16)

### CAREER HIGHS

Hits: 3 vs. Holy Cross (2/16/19) Runs: 3 vs. Holy Cross (2/16/19) Doubles: 1 vs. Cornell (2/22/19) Triples: 1 vs. Rice (3/2/19)

Homers: 1 vs. Holy Cross (2/16/19) Total Bases: 6 vs. Holy Cross (2/16/19) RBI: 3 vs. Holy Cross (2/16/19)

Walks: 1 vs. Nebraska (3/9/19) Steals: 1 vs. ACU (3/13/19)

Hitting Streak: 2 games (2/15-2/16/19) On-Base Streak: 2 games (2/15-2/16/19)

### 2019 GAME-BY-GAME

			#3	Ве	rtels	man,	Ryan	- 10	game	es (A	II gan	nes)									
Date Feb 15 Feb 16	Opponent HOLY CROSS HOLY CROSS-1	Pos ph ph/dh	<b>AB</b> 1 4	R 0 3	H 1 3	<b>RBI</b> 0	2B 0	3B 0	HR 0	<b>BB</b> 0	<b>SB</b> 0	cs 1	<b>HBP</b> 0	SAC 0	<b>SF</b>	<b>GDP</b> 0	<b>K</b> 0	<b>PO</b> 0	<b>A</b> 0	E 0	Avg 1.000 .800
Feb 16 Feb 17	HOLY CROSS-2 HOLY CROSS	*dh *dh	3	0	0	1	0	0	0	0	0	0	0	0	1	0	1	0	0	0	.500 .455
Feb 22 Mar 02	CORNELL vs Rice	*dh *dh	4	0	1	2	0	1	0	0	0	0	0	0	0	0	1	0	0	0	.400 .368
Mar 09 Mar 13 Mar 19	NEBRASKA ABILENE CHRISTIAN at Sam Houston State	*dh pr ph/dh	0	0	0	0	0	0	0	0	1	0	0	0	0	0	0	0	0	0	.333 .333 .333
Mar 27 Totals	TEXAS SOUTHERN	ph 5gs	26 26	0	2 10	10	0	0	0	0	<u>0</u> 2	0	0	0	0 1	0	6	0	0	0	.385 .385

On base pct. .393 • Slugging pct. .615

BERTEL	SMAN'	'S CARI	EER S	TATS																		
Season	AVG.	GP-GS	AB	R	Н	2B	3B	HR	RBI	SLG%	BB	HBP	SO	GDP	OB%	SF	SH	SB	P0	Α	E	FLD%
2017	.000	3-0	3	0	0	0	0	0	0	.000	0	0	2	0	.000	0	0	0	0	0	0	.000
2019	.385	10-5	26	4	10	1	1	1	10	.615	1	0	6	0	.393	1	1	2	0	0	0	.000
CAREER	.345	13-5	29	4	10	1	1	1	10	.552	1	0	8	0	.355	1	1	2	0	0	0	.000



14 - JOSH BISSONETTE

IF • R/R • 6-0 • 185 • SR • 3L ANAHEIM HILLS, CALIF. (ORANGE LUTHERAN HS)

### 2019 SEASON HIGHS

Hits: 3 (3-10 vs. Nebraska) Runs: 3 (2-22 vs. Cornell) Doubles: 2 (2-23 vs. Cornell) Triples: 1 (2x, 3-17 vs. Cal Poly) Homers: 1 (2x, last 3/13 vs. ACU) RBI: 2 (4x, last 3/26 vs. TSU) Walks: 2 (3x, last 4/9 at UTA)

Steals: N/A

Hitting Streak: 7 (Feb. 17-March 2) On-Base Streak: 12 (Feb. 15-March 8)

### **CAREER HIGHS**

Hits: 4 (3-26-16 at DBU) Runs: 3 (3-26-16 at DBU)

Doubles: 2 (2x, last 2-23-19 vs. Cornell) Triples: 1 (4x, last 3-17-19 vs. Cal ) Homers: 2 (3-26-16 at DBU) Total Bases: 11 (3-26-16 at DBU) RBI: 5 (5-8-18 vs. PVAMU)

Walks: 3 (2x, last 2-18-17 vs. Niagara) Steals: 1 (4x, last 3-11-18 vs. GW) Hitting Streak: 7 (Feb. 17-March 2, 2019) On-Base Streak: 14 (March 13-April 8, 2016)

			#1	4 Bi	ioza	nette,	Josh	- 31	gam	es (A	II gar	nes)									
Date Feb 15	Opponent HOLY CROSS	Pos *2b	<b>AB</b> 3	<b>R</b> 0	H 0	RBI 1	<b>2B</b> 0	<b>3B</b> 0	HR 0	<b>BB</b> 0	<b>SB</b> 0	cs 0	<b>НВР</b>	SAC	SF 1	GDP 0	<b>K</b> 0	<b>PO</b> 2	<b>A</b> 0	<b>E</b> 0	Avg .000
Feb 16 Feb 16	HOLY CROSS-1 HOLY CROSS-2	*2b *2b	2	1	2	1	0	0	0	2	0	0	0	1	0	0	2	1	2	1	.400 .250
Feb 17 Feb 22	HOLY CROSS CORNELL	*2b *2b	3 4	1	2	1	0	0	0	1	0	0	0	0	0	0	0	1	3	0	.364
Feb 23 Feb 24	CORNELL CORNELL	*2b *2b	4	1	2	1	2	0	0	0	0	0	0	0	0	0	0	3	2	0	.421
Feb 26 Mar 01	DALLAS BAPTIST vs Texas A&M	*2b *2b	4	1	1	0	0	0	0	0	0	0	0	0	0	1	0	0	2	0	.385
Mar 02 Mar 03	vs Rice vs Texas State	*2b *2b	3	Ŏ	1	Ŏ	1	Ŏ	Ŏ	0 1	Ŏ	Ŏ	Ŏ	Ŏ	Ŏ	Ŏ	0	2	3	Ö	.375
Mar 08 Mar 09	NEBRASKA NEBRASKA	*2b *2b	3	1	0	0	Ŏ	Ŏ	0	1	0	Ŏ	0	Ŏ	Ŏ	0	2	3	2	1	.316
Mar 10	NEBRASKA ABILENE CHRISTIAN	*2b *2b	4	2	3	1	0	0	0	1	0	1	0	0	0	0	Ó	2	0	0	.333
Mar 13 Mar 15	CAL POLY	*2b	4	0	0	0	0	0	0	0	0	0	0	0	0	0	1	2	1	0	.302
Mar 16 Mar 17	CAL POLY CAL POLY	*2b *2b	5	1	2	2	1	1	0	0	0	0	0	0	0	0	0	3	2	0	.281 .290
Mar 19 Mar 22	at Sam Houston State WEST VIRGINIA	*2b *2b	3	1	2	1	0	1	0	0	0	0	0	0	0	0	0	5	2	0	.277 .290
Mar 23 Mar 24	WEST VIRGINIA WEST VIRGINIA	*2b *2b	3 4	1	2	1	0	0	0	0	0	0	0	1	0	1	1	0 1	2	0	.292 .303
Mar 26 Mar 27	TEXAS SOUTHERN TEXAS SOUTHERN	*2b *2b	4 5	1	2	2	0	0	0	0	0	0	0	0	1	0	0	3 4	2	0	.312 .306
Mar 20	at Kanaga 1	*2h	2	- 1	Λ	0	0	n	n	2	0	Ò	n	0	0	- 1	0	- 1	- 1	0	205

0

0020

On base pct. .359 • Slugging pct. .405

at Kansas-1 at Kansas-2 at Kansas at Dallas Baptist TEXAS

TEXAS at UT Arlington

\*2b \*2b \*2b \*2b \*2b \*2b \*2b \*2b \*2b \*31gs

Mar 23 Mar 24 Mar 26 Mar 27 Mar 30 Mar 30 Mar 31 Apr 02 Apr 05 Apr 06 Apr 09 Totals

2019 GAME-BY-GAME

							BISS	DNETT	TE'S (	CAREEF	R STA	TS										
Season	AVG.	GP-GS	AB	R	Н	2B	3B	HR	RBI	SLG%	BB	HBP	SO	GDP	OB%	SF	SH	SB	PO	Α	E	FLD%
2016	.236	52-52	157	28	37	3	0	3	22	.312	29	5	21	3	.366	3	7	1	76	142	8	.965
2017	.272	55-53	180	25	49	7	1	0	21	.322	26	2	25	1	.370	0	10	2	117	128	6	.907
2018	.269	57-57	193	32	52	10	1	7	39	.440	27	7	33	7	.374	3	6	2	100	134	4	.983
2019	.261	31-31	111	21	29	4	3	2	17	.405	16	2	16	6	.359	2	2	0	61	74	5	.964
CAREER	.261	195-193	641	106	167	24	5	12	99	.370	98	16	95	17	.368	8	25	5	354	478	23	.973



41 — LUKE BOYD
RHP • R/R • 6-2 • 180 • JR • 2L
OJAI, CALIF.
(NORDHOFF HS)

Relief Innings: 2.2 (at UTA 4/9) Starter Innings: 2.0 (2x, last at SHSU 3/19) Strikeouts in Start: 4 (vs. ACU 3/13 Strikeouts in Relief: 5 (at UTA 4/9) Scoreless Appearance Streak: 6 appearances

(3/10-3/31)

Winning Streak: 3 games (3/13-pres.)

### **CAREER HIGHS**

Relief Innings: 2.2 (2x, last at UTA 4/9/19) Starter Innings: 5.0 (2-20-17 vs. Nevada)

Strikeouts: 5 (at UTA 4/9/19)

Scoreless Appearance Streak: 6 appearances

(3/10-3/31)

Winning Streak: 3 games (3/13-pres)

On hose	not 000 • Clugging not	000													un	IVILO	J2-J7	UI	LAII	רואות
2019	GAME-BY-G/	AME																		
				#41	Boyo	d, Lu	ke - 1	5 арр	earan	ces (	All ga	ımes)								
Date Feb 16 Feb 17 Feb 23 Feb 26 Mar 02 Mar 10 Mar 13 Mar 15 Mar 19 Mar 27 Mar 31 Apr 02 Apr 05 Apr 09 Totals	Opponent HOLY CROSS-1 HOLY CROSS CORNELL DALLAS BAPTIST vs Rice NEBRASKA ABILENE CHRISTIAN CAL POLY at Sam Houston State WEST VIRGINIA TEXAS SOUTHERN at Kansas at Dallas Baptist TEXAS at UT Arlington	<b>GS</b> * *	1.0 1.0 2.0 2.0 1.0 2.0 1.0 2.0 1.0 2.0 1.1 2.0 1.0 2.0 2.0 2.0	H 00 02 1 00 1 1 2 0 4 0 0 0	R 1 0 0 1 1 1 0 0 0 0 0 0 0 0 0 0 0 0 0	ER 1 0 0 1 1 1 0 0 0 0 0 0 0 0 0 0 0 0 0	BB 1 0 1 3 1 0 0 1 1 1 1 0 0 2 1	\$0 4 2 3 3 2 1 4 3 0 1 1 1 1 0 5 3 1	2B 0 0 0 1 0 0 1 0 0 0 1 0 0 0 1 0 0 0 0	3B 0 0 0 0 0 0 0 0 0 0 0 0 0 0 0 0	HR 000000000000000000000000000000000000	WP 0 0 0 0 0 0 0 0 0 0 0 0 0 0 0 0 0 0 0	00 00 00 00 00 00 00 00 00 00 00 00 00	HBP 0 0 0 0 0 0 0 0 0 0	1BB 0 0 0 0 0 0 0 0 0 0 0 0 0 0 0 0 0 0	Score 8-5 6-1 10-3 10-4 3-6 10-3 6-3 3-0 7-8 10-4 3-2 7-12 5-1 6-5 95-59	W-L 0-0 0-0 0-0 0-0 1-0 1-0 2-0 2-0 2-0 3-0 3-0	Sv 0 0 0 0 0 0 0 0 0 0 0 0 0 0 0 0 0 0 0	4.50 3.00 2.25 3.00 3.38 3.00 2.45 2.25 1.93 1.76 2.45 2.33 2.14 1.90	NP 30 22 12 37 29 15 23 19 20 25 25 16 8 17 30
iolais		2	20.2	1.1	U	J	10	O I	4	U	U		U	U		00-00	0-0	U	1.30	

BOYD'S	CAREE	R ST	ATS																			
Season	ERA	W-L	APP-GS	CG	SHO	SV	IP	Н	R	ER	BB	SO	2B	3B	HR	BF	B/AVG	WP	HBP	BK	SFA	SHA
2017	11.25	1-0	7-1	0	0	0	12.0	15	15	15	14	9	2	1	1	61	.333	0	1	0	0	1
2018	6.97	0-1	9-0	0	0	0	10.1	16	8	8	6	8	3	0	0	52	.390	1	2	1	0	3
2019	1.90	3-0	15-2	0	0	0	23.2	11	6	5	13	31	4	0	0	90	.145	1	0	0	0	1
CAREER	5.48	4-1	31-3	0	0	0	46	42	29	28	33	48	9	1	1	203	.259	2	3	1	0	5

GAMES 32-34 - OKLAHOMA 2019 BAYLOR BASEBALL GAME NOTES



18 — CODY BRADFORD

LHP • L/L • 6·3 • 195 • JR • 2L

ALEDO, TEXAS
(ALEDO HS)

### **2019 SEASON HIGHS**

Relief Innings: N/A

Starter Innings: 3.0 vs. Texas State (3/3) Strikeouts: 4 vs. Texas State (3/3)

Scoreless Appearance Streak: 1 game (2/16)

Winning Streak: N/A

### **CAREER HIGHS**

Relief Innings: N/A

Starter Innings: 9.0 (2x, last 4-27-18 at KSU) Strikeouts: 10 (2x, last 5-11-18 vs. OSU) Scoreless Appearance Streak: N/A

Winning Streak: N/A

### 2019 GAME-BY-GAME

### #18 Bradford, Cody - 3 appearances (All games)

Date Feb 16	Opponent HOLY CROSS-2	GŞ	IP 2.1	н 1	<b>R</b> 2	ER 0	<b>BB</b>	so 3	<b>2B</b> 0	3B 0	HR 0	<b>WP</b> 0	<b>вк</b> 0	<b>HBP</b> 0	<b>IBB</b> 0	Score 8-5	<b>W-L</b> 0-0	<b>Sv</b> 0	ERA 0.00	NP 34
Feb 24	CORNELL	*	2.0	2	2	2	2	2	0	0	1	0	0	0	0	12-4	0-0	0	4.15	43
Mar 03	vs Texas State	*	3.0	3	2	2	1	4	0	1	0	0	0	0	0	5-4	0-0	0	4.91	55
Totals		3	7.1	6	6	4	4	9	0	1	1	0	0	0	0	25-13	0-0	0	4.91	-

BRADFO	RD'S C	AREE	R STAT	ſS																		
Season	ERA	W-L	APP-GS	CG	SHO	SV	IP	Н	R	ER	BB	SO	2B	3B	HR	BF	B/AVG	WP	HBP	BK	SFA	SHA
2017	5.52	5-5	15-14	0	0	0	73.1	89	45	45	20	43	17	2	13	317	.309	1	4	1	2	2
2018	2.51	7-6	14-14	2	2	0	96.2	85	29	27	26	87	17	2	3	388	.240	3	3	0	2	3
2019	4.91	0-0	3-3	0	0	0	7.1	6	6	4	4	9	0	1	1	33	.214	0	0	0	0	1
CAREER	3.86	12-11	32-31	2	2	0	177.1	180	80	76	50	139	34	5	17	738	.269	4	7	1	4	6



21 — RICHARD CUNNINGHAM OF • L/L • 5-10 • 195 • SR • 3L AUSTIN, TEXAS

(STEPHEN F. AUSTIN HS)

Hits: 5 (2/16 vs. Holy Cross) Runs: 3 (3x, last 3/31 at Kansas) Doubles: 2 (2/16 vs. Holy Cross)

Triples: 1 (2x, 3/2 vs. Rice, 2/16 vs. Holy Cross)

Homers: 1 (4x, last 3/30 at Kansas)

RBI: 3 (3/30 at Kansas) Walks: 2 (2/22 vs. Cornell) Steals: 1 (4x, last 3/31 at Kansas)

Hitting Streak: 4 games (Feb. 26-March 3) On-Base Streak: 7 games (Feb. 22-March 3)

### CAREER HIGHS

Hits: 5 (2x, 2-16-19 vs. Holy Cross, 5-11-18 vs, OSU)

Runs: 4 (2x, last 5-11-18 vs. OSU) Doubles: 3 (2-28-17 vs. UAPB) Triples: 1 (12x, last 3-2-19 vs. Rice)

Homers: 2 (4-6-18 at UT) RBI: 8 (2-27-16 vs. Stony Brook)

Walks: 3 (2x, 2-26-17 vs. South Alabama) Steals: 1 (11x, last 2-16-19 vs. Holy Cross) Hitting Streak: 13 (May 10, 2017-Feb. 16,

2018)

On-Base Streak: 15 (March 18-April 9, 2016)

### 2019 GAME-BY-GAME

			#21	Cun	ning	ham,	Richa	ard -	31 ga	mes	(All ç	game	es)								
Date Feb 15	Opponent HOLY CROSS	Pos *of	<b>AB</b> 5	<b>R</b> 2	н 3	RBI 0	2B 1	<b>3B</b> 0	HR 0	<b>BB</b> 0	<b>SB</b> 0	cs 0	HBP 1	SAC 0	SF 0	GDP 0	<b>K</b> 1	<b>РО</b> 1	<b>A</b> 0	<b>E</b>	Avg .600
Feb 16	HOLY CROSS-1	*of	5	0	0	1	0	0	0	0	0	0	0	0	1	0	2	2	0	0	.300
Feb 16	HOLY CROSS-2	*of	5	3	5	2	2	1	0	0	1	0	0	0	0	0	0	4	0	0	.533
Feb 17	HOLY CROSS	*of	5	0	0	- 1	0	0	0	0	0	0	0	0	0	0	- 1	0	0	0	.400
Feb 22	CORNELL	*of	3	2	1	0	0	0	0	2	0	0	0	0	0	0	0	1	0	0	.391
Feb 23	CORNELL	*of	5	3	3	Ò	1	Ō	0	Ó	0	0	0	Ō	Ó	0	Q	2	Ō	0	.429
Feb 24	CORNELL	*of	4	Ö	0	1	0	0	0	1	0	0	0	0	1	0	1	3	0	0	.375
Feb 26	DALLAS BAPTIST	*of	4	1	2	2	Ò	0	0	1	0	0	Ò	0	0	0	- 1	0	0	Ō	.389
Mar 01	vs Texas A&M	*of	3	1	1	Ŏ	1	Q	0	Ŏ	Ŏ	0	1	Ŏ	0	0	- 1	2	Q	Ü	.385
Mar 02	vs Rice	*of	4	1	1	Ó	Ö	1	Q	0	0	0	0	0	0	0	1	1	1	0	.372
Mar 03	vs Texas State	*of	5	2	2	1	1	Q	1	Ŏ	Ŏ	Ŏ	Q	Ŭ.	Q	Q	2	1	Ŏ	Q	.375
Mar 08	NEBRASKA	*of	5	Ŏ	0	Ü	Ŏ	0	0	0	Ŏ	Ŏ	Ų	0	0	0	1	3	Ü	1	.340
Mar 09	NEBRASKA	*of	3	Q	0	Q	Q	Õ	0	Õ	Õ	Ŏ	1	0	Õ	Õ	1	1	Ŏ	0	.321
Mar 10	NEBRASKA	*of	5	2	3	1	1	0	0	0	Ų	Ŏ	Ü	0	0	Ü	0	Ų	Ü	0	.344
Mar 13	ABILENE CHRISTIAN	*of	5	Q	1	Ŭ.	Ŏ	0	0	0	- 1	0	Q	0	0	0	2	1	Ŏ	0	.333
Mar 15	CAL POLY	*of	3	1	Ų	Ŏ	Ŏ	0	0	1	1	Ŏ	Ŏ	0	Õ	0	- 1	3	Ŏ	0	.319
Mar 16	CAL POLY	*of	4	Ŭ	1	Ú	Ŭ	0	0	0	Ŏ	0	Ü	•	0	U		2	Ũ	0	.315
Mar 17	CAL POLY	*of	5	2	3	Ų	Ŏ	0	Ų	Õ	Ŏ	0	0	Q	Õ	0	1	3	Ŏ	0	.333
Mar 19	at Sam Houston State	*of	4	- ]	1	- 1	Ŏ	Ų	1	0	Ŏ	0	Ŭ	1	0	0	Ų	2	0	1	.329
Mar 22	WEST VIRGINIA	*of	3	1	2	- 1	Ŏ	1	Ŏ	Ŏ	Ŏ	Ŏ	Ŏ	2	0	Ŏ	- 1	2	Ŏ	Ü	.341
Mar 23	WEST VIRGINIA	*of	4	1	Ų	1	Ų	Ų	Ų	Ų	Ų	Ų	Ų	Ų	1	Ŭ	1	4	Ŭ	Ŭ	.326
Mar 24	WEST VIRGINIA	*of	4	- !	ı	- !	Ň	0	Ŭ	0	0	0	ı	0	0	0	0	- 1	Ü	Ü	.323
Mar 26	TEXAS SOUTHERN	*of	Ď	1	3	1	Ų	0	0	Ų	Ų	Ų	Ų	0	0	Ų	0	1	Ŭ	0	.337
Mar 27	TEXAS SOUTHERN	*of	6	Ų	Ų	U	Ŭ	0	Ų	Ų	0	0	Ų	0	0	ı	0	3	0	0	.317
Mar 30	at Kansas-1	*of *of	4	ı	1	3	Ų	0	- 1	ļ	Ų	0	ļ	Ų	0	Ų	1	္	Ų	0	.315
Mar 30	at Kansas-2		o o	2	3	2	Ŭ	0	0	0	Ų	0	Ų	0	0	ı	0	o o	0	0	.327
Mar 31	at Kansas	*of *of	4	3	2	4	Ų	0		0	ı		ļ			0	1	- 1	0	0	.333
Apr 02	at Dallas Baptist	*of	3	Ų	Ų	ļ	0	Ü	0	Ų	0	0	0	0	0	0	0	4	0	0	.320
Apr 05	TEXAS TEXAS	*of		1	1	1	0	1		1	0	•	Ü	1		•	0	2	0	0	
Apr 06 Apr 09	at UT Arlington	*of	5		1	Ų	V		0	1	0	0	1	0	0	0	1	4	0	0	.315
Totals	at UT Amington		135	33	42	23	7	4	4	8	<u> </u>	0	7	4	3	2	24	61	1	2	.311
Totals		31gs	133	JJ	42	23	- 1	4	4	0	4	U	- 1	4	3		24	UI	- 1		.011

On base pct. .373 • Slugging pct. .511

CUNNIN	GHAM	'S CAR	EER S	TATS	}																	
Season	AVG.	GP-GS	AB	R	Н	2B	3B	HR	RBI	SLG%	BB	HBP	SO	GDP	OB%	SF	SH	SB	PO	Α	Е	FLD%
2016	.287	52-51	178	40	51	9	5	5	26	.478	19	11	35	1	.386	2	4	3	120	10	1	.993
2017	.306	48-45	170	30	52	15	3	5	29	.518	11	7	37	0	.365	4	1	2	127	7	4	.971
2018	.342	55-55	225	45	77	14	2	9	38	.542	11	9	43	2	.396	0	4	6	5	0	1	.33
2019	.311	31-31	135	33	42	7	4	4	23	.511	8	7	24	2	.373	3	4	4	61	1	2	.969
CAREER	.314	186-182	708	148	222	45	14	23	116	.514	49	34	139	5	.381	9	13	15	313	18	8	.976

GAMES 32-34 - OKLAHOMA 2019 BAYLOR BASEBALL GAME NOTES



31 - DANIEL CARUSO RHP • R/R • 6-0 • 160 • R-S0 • RS LOS ANGELES, CALIF. (LOYOLA HS)

### **SEASON HIGHS**

Relief Innings: 4.0 (vs. Texas Southern 3/26)

Starter Innings: N/A

Strikeouts: 4 (vs. TSU 3/26/19)

Scoreless Appearance Streak: 5 appearances

(2/16-3/9)

Winning Streak: 1 game (2x, last 3/26 vs. TSU)

### **CAREER HIGHS**

Relief Innings: 4.0 (vs. TSU 3/26/19)

Starter Innings: N/A

Strikeouts: 4 (vs. TSU 3/26/19)

Scoreless Appearance Streak: 5 appearances

(2/16/19-3/9/19)

Winning Streak: 1 game (2x, last 3/26/19 vs.

TSU)

### 2019 GAME-BY-GAME

			#	31 C	arus	o, Da	niel -	15 ap	peara	ances	s (All	games	s)							
Date Feb 16 Feb 23	Opponent HOLY CROSS-2 CORNELL	GS	2.0 1.0	H 1	<b>R</b> 0	<b>ER</b> 0	BB 1	<b>so</b>	2B 1	3B 0	<b>HR</b> 0	<b>WP</b> 0	<b>BK</b> 0	<b>HBP</b> 0	1 <b>BB</b> 0 0	Score 8-5 10-3	<b>W-L</b> 1-0 1-0	<b>Sv</b> 0 0	ERA 0.00 0.00	NP 37 14
Mar 01	vs Texas A&M		1.0	Ŏ	Ŏ	Ŏ	Ó	1	ŏ	Ŏ	Ŏ	Ŏ	ŏ	Ŏ	Ō	2-5	1-0	Õ	0.00	8
Mar 03 Mar 09	vs Texas State NEBRASKA		1.2 2.0	2	0	0	1	2	0	0	Ŏ	0	0	0	0	5-4 0-2	1-0 1-0	0	0.00	32 39
Mar 13 Mar 16	ABILENE CHRISTIAN CAL POLY		1.0 2.0	2	2	0	0	0	0	0	1	0	0	0	0	6-3 1-3	1-0 1-0	0	2.08 1.69	18
Mar 17 Mar 19	CAL POLY at Sam Houston State		1.0	0	0	0	1	0	0	0	0	0	0	0	0	14-3 7-8	1-0 1-1	0	1.54	14 10
Mar 23 Mar 26	WEST VIRGINIA TEXAS SOUTHERN		2.0 4.0	1	Ö	Ö	Ŏ	Ŏ	Ŏ	Ó	Ŏ	Ŏ	Ŏ	Ŏ	0	12-0 13-3	1-1 2-1	Ŏ	1.93	28 51
Mar 30	at Kansas-1		1.0	1	0	0	1	1	0	0	0	0	0	0	0	8-2	2-1	0	1.42	22
Apr 02 Apr 06	at Dallas Baptist TEXAS		1.0 1.1	0	1	1	2	1	0	0	0	0	0	1	0	5-1 6-8	2-1 2-1	0	1.35 1.69	16 29
Apr 09 Totals	at UT Arlington	0	1.0 22.1	3 16	<u>1</u>	<u>1</u>	10	17	2	1	1	0	0	1	0	1-2 98-52	2-1 2-1	0	2.01	21

CARUSO	'S CAR	EER S	STATS																			
Season	ERA	W-L	APP-GS	CG	SHO	SV	IP	Н	R	ER	BB	SO	2B	3B	HR	BF	B/AVG	WP	НВР	BK	SFA	SHA
2017	14.54	0-0	5-0	0	0	0	4.1	9	8	7	3	1	0	0	2	26	.450	1	2	0	1	0
2019	2.01	2-1	15-0	0	0	0	22.1	16	5	5	10	17	2	1	1	94	.195	0	1	0	0	1
CAREER	4.05	2-1	20-0	0	0	0	26.2	25	13	12	13	18	2	1	3	120	.245	1	3	0	1	1



40 - PAUL DICKENS LHP • L/L • 6-5 • 225 • R-JR • TR **FORT WORTH, TEXAS** (NAVARRO JC/HOME SCHOOL)

Relief Innings: 3.2 (vs. Holy Cross 2/16) Starter Innings: 7.0 (vs. Cal Poly 3/15) Strikeouts as a Starter: 12 (at Kansas 3/30) Strikeouts in Relief: 5 (vs. Rice 3/2)

Scoreless Appearance Streak: 1 appearance,

2x (Feb. 23, March 15)

Winning Streak: 1 game, 3x (Feb. 23, March

15, March 30)

### **CAREER HIGHS**

Relief Innings: 3.2 (vs. Holy Cross 2/16/19) Starter Innings: 7.0 (vs. Cal Poly 3/15/19) Strikeouts as a Starter: 12 (at Kansas 3/30/19) Strikeouts in Relief: 5 (vs. Rice 3/2/19) Scoreless Appearance Streak: 1 appearance, 2x (2/23/19, 3/15/19)

Winning Streak: 1 game, 3x (2/23/19, 3/15/19,

3/30/19)

### DICKENS FILE

12 strikeouts vs. Kansas on March 30, 2019 are the most in school history since Logan Verrett tallied 14 against Louisiana Tech on March 11, 2011.

2019	GAME-BY-	GAME																			
			;	#40 I	Dicke	ns, F	Paul -	9 apı	oearar	ices	(All g	ames)									
Date Feb 16	Opponent HOLY CROSS-2	GS	1P 3.2	Н 4	<b>R</b> 3	ER 3	<b>вв</b> 3	so 4	<b>2B</b> 2	3 <b>B</b>	HR 0	<b>WP</b> 1	<b>вк</b> 0	<b>HBP</b> 0	<b>IBB</b> 0	Score 8-5	<b>W-L</b> 0-0	<b>Sv</b> 0	<b>ERA</b> 7.36	NP 78	
Feb 23	CORNELL		3.1	2	0	0	1	3	1	Ō	0	0	0	0	0	10-3	1-0	0	3.86	51	
Feb 26 Mar 02	DALLAS BAPTIST	*	3.0	2	2	2	0	4	1	1	0	0	Q	Q	Q	10-4 3-6	1-0 1-0	0	4.50 4.85	50 59	
Mar 09	VS Rice NERRASKA	*	5.0	5	1	1	1	7	0	0	Ó	0	0	0	0	0-2	1-0	0	4.00	83	

DICKENS	S' CARI	ER S	STATS																			
Season	ERA	W-L	APP-GS	CG	SHO	SV	IP	Н	R	ER	ВВ	SO	2B	3B	HR	BF	B/AVG	WP	НВР	ВК	SFA	SHA
2019	4.01	3-1	9-6	0	0	0	42.2	34	19	19	14	54	6	3	4	174	.217	2	1	0	1	1
CAREER	4.01	3-1	9-6	0	0	0	42.2	34	19	19	14	54	6	3	4	174	.217	2	1	0	1	1



9 — DAVION DOWNEY

OF • L/L • 6-0 • 200 • SO • 1L

BOWLING GREEN, KY

(WARREN EAST HS)

Hits: 3 vs.DBU (2/26) Runs: 3 vs. DBU (2/26)

Doubles: 1, 7x, last 3/26 vs. TSU

Triples: 1 vs. TSU (3/26) Homers: 2 vs. DBU (2/26) RBI: 4 (VS. TSU, 3/26)

Walks: 3 (2x, last 3/30 at Kansas) Steals: 1 (2x, last 3/9 vs. Nebraska) Hitting Streak: 8 (Feb. 15-Feb. 26) On-Base Streak: 8 (Feb. 15-Feb. 26)

### **CAREER HIGHS**

Hits: 5 (4-27-18 at KSU) Runs: 3, 3x, last 2/26 vs. DBU Doubles: 2 (4-27-18 at KSU) Triples: 1 (2x, last 3/26/19 vs.TSU) Homers: 2 (vs. DBU 2/26/19) RBI: 4 (2x, last 3/26/19 vs.TSU) Walks: 3 (3x, last 3/30/19 at Kansas) Steals: 1 (3x, last 3/9/19 vs. Nebraska) Hitting Streak: 7 (Feb. 15-pres)

On-Base Streak: 8 (Feb. 15-Feb. 26, 2019)

2019	3 GAME-BY-G/	AME																			
			#	9 Do	wne	y, Da	vion	· 30 g	game	s (All	gam	es)									
Date Feb 15	Opponent HOLY CROSS	Pos *of	AB	<b>R</b> 2	H	RBI	<b>2B</b>	3B ()	HR 0	<b>вв</b> 2	SB ()	cs 0	<b>нвр</b> 2	SAC 0	SF	GDP	<b>K</b> 0	PO 2	<b>A</b> 0	<b>E</b>	Avg 1.000
Feb 16	HOLY CROSS-1	*of	5	1	2	1	1	ŏ	ő	Ó	Ö	ő	1	Ŏ	ŏ	Õ	2	2 2	Ŏ	ő	.500
Feb 16	HOLY CROSS-2	*of	4	Ó	2	1	Ó	0	Ŏ	1	1	0	Ó	Õ	0	0	Ō	2	0	1	.500
Feb 17	HOLY CROSS	*of	3	2	2	2	1	0	1	Ō	0	0	0	1	0	0	Ó	1	Ō	0	.538
Feb 22	CORNELL	*of	5	2	1	_1_	0	0	0	1	0	0	0	0	0	Õ	1	- 1	0	Ŏ	.444
Feb 23 Feb 24	CORNELL CORNELL	*of *of	3	1	1	2	1	0	0	0	Ų	0	2	0	0	0	1	4	0	0	.429 .417
Feb 24	DALLAS BAPTIST	*of	3	3	3		Ų	0	2	0	0	0	2	0	0	0	Ų	2	0	0	.481
Mar 01	vs Texas A&M	*of	4	ŏ	ŏ	2	ŏ	ŏ	Ó	ŏ	Õ	ő	Ó	ŏ	ŏ	1	0	5	1	ŏ	.419
Mar 02	vs Rice	*of	3	Ĭ	Ŏ	Ŏ	Ŏ	Ŏ	Ŏ	Ĭ	Ŏ	Ŏ	Ŏ	Ŏ	Ŏ	Ó	2	2	Ó	Ŏ	.382
Mar 03	vs Texas State	*of	5	0	1	1	0	0	0	0	0	0	0	0	0	0	1	2	0	0	.359
Mar 08	NEBRASKA	*of	4	0	0	0	0	0	0	0	Ō	0	0	0	0	0	2	2	Ō	0	.326
Mar 09	NEBRASKA	*of	3	0	0	0	0	0	0	0	1	0	1	0	0	0	1	1	1	0	.304
Mar 10 Mar 13	NEBRASKA ABILENE CHRISTIAN	*of *of	2	0	2	0	0	0	0	1	0	0	0	0	0	0	0	- 1	Ü	0	.314
Mar 15	CAL POLY	*of	3	Ö	0	Ö	Ö	0	Ö	1	ñ	0	0	0	0	0	2	3	Ö	Ö	.281
Mar 16	ČAL POLY	*of	š	ŏ	ĭ	ŏ	ŏ	ŏ	ŏ	1	ŏ	ŏ	ŏ	ŏ	ŏ	ŏ	ō	ĭ	ŏ	ŏ	.283
Mar 17	CAL POLY	*of	4	2	2	2	1	0	0	0	0	0	0	0	0	0	0	0	0	0	.297
Mar 19	at Sam Houston State	*of	1	1	0	1	0	0	0	3	0	0	Ó	0	1	0	0	1	0	0	.292
Mar 22	WEST VIRGINIA	*of	3	0	0	0	Q	0	0	0	0	0	1	0	0	0	2	Q	0	0	.279
Mar 24 Mar 26	WEST VIRGINIA TEXAS SOUTHERN	*of *of	2	2	2	4	1	Ų	0	2	Ų	0	Ų	0	0	0	Ų	4	Ü	0	.286 .301
Mar 27	TEXAS SOUTHERN	*of	3	6	0	0	'n	Ų	0		0	0	ó	0	0	1	2	2	0	0	.289
Mar 30	at Kansas-1	*of	2	ŏ	Ö	Ŏ	Ŏ	ŏ	ő	3	Ŏ	ő	ŏ	Ŏ	ŏ	Ó	1	1	ŏ	ő	.282
Mar 30	at Kansas-2	*of	4	ŏ	Ŏ	ŏ	ŏ	ŏ	ŏ	ŏ	ŏ	ŏ	ŏ	ŏ	ŏ	Ŏ	1	1	Ŏ	ŏ	.268
Mar 31	at Kansas	ph/of	1	0	Ō	Ō	Ō	0	Õ	1	Ō	Ō	0	Ō	0	Ō	1	Ó	Ō	Ō	.265
Apr 02	at Dallas Baptist	*of	3	0	0	0	0	0	0	1	0	0	0	0	0	0	0	1	0	0	.256
Apr 05	TEXAS	*of	4	0	2	3	0	0	0	0	0	0	1	0	0	0	0	1	1	0	.267
Apr 06	TEXAS at LIT Arlington	*of *of	5	0	0	0	0	0	0	0	0	0	0	0	0	0	1	2	U	0	.255
Apr 09 Totals	at UT Arlington	29gs	99	22	26	23	7	1	4	19	2	0	12	2	2	2	28	<u>5</u>	3	1	.263 .263
iotalo		2090	00		20	20	,		7		_	U	12	_		_	20	01	9		.200

On base pct. .432 • Slugging pct. .475

DOWNEY	"S CA	REER S	TATS																			
Season	AVG.	GP-GS	AB	R	Н	2B	3B	HR	RBI	SLG%	BB	HBP	SO	GDP	OB%	SF	SH	SB	PO	Α	Е	FLD%
2018	.274	55-53	179	31	49	10	1	4	33	.408	31	9	33	0	.399	4	5	1	117	2	2	.983
2019	.263	30-29	99	22	26	7	1	4	23	.475	19	12	28	2	.432	2	2	2	51	3	1	.982
CAREER	.270	85-82	278	53	75	17	2	8	56	.432	50	21	61	2	.411	6	7	3	168	5	3	.983



1 — COLE HARING

OF • R/R • 5-10 • 185 • SR • 1L

KATY, TEXAS

(KATY HS/MCLENNAN CC)

Hits: 4 (3/23 vs. West Virginia)

Runs: 2, 4x, (last 3/23 vs. West Virginia)

Doubles: 1 (3/16 vs. Cal Poly)

Triples: N/A

Homers: 2 (3/23 vs. West Virginia) RBI: 5 (3/23 vs. West Virginia) Walks: 2 (2/16 vs. Holy Cross) Steals: 2 (2/17 vs. Holy Cross) Hitting Streak: 5 (Feb. 15-Feb. 22) On-Base Streak: 9 (3/16-3/30)

### CAREER STATS

Hits: 4 (3/23/19 vs. West Virginia)
Runs: 2 (14x, last 3/23/19 vs. West Virginia)
Doubles: 1 (14x, last 3/16/19 vs. Cal Poly)
Triples: 1 (2x, last 5-8-18 vs. PVAMU)
Homers: 2 (3x, 3-23-19 vs. West Virginia)
RBI: 5 (2x, last 3-23-19 vs. West Virginia)
Walks: 2 (3x, last 2/16/19 vs. Holy Cross)
Steals: 2 (2/17/19 vs. Holy Cross)
Hitting Streak: 8 (March 24-April 3, 2018)
On-Base Streak: 11 (March 24-April 8, 2018)

### HARING FILE

Connected on first-career grand slam in game one the doubleheader at Kansas, March 30. Bears won, 8-2.


### 2019 GAME-BY-GAME

				#1	Harir	ıg, Co	le - 2	5 ga	mes	(All g	ames	s)									
Date Feb 15	Opponent HOLY CROSS	Pos *Of	<b>AB</b> 4	<b>R</b> 2	Н 1	RBI 2	<b>2B</b> 0	<b>3B</b> 0	HR 0	<b>BB</b> 0	<b>SB</b> 0	cs 0	<b>HBP</b> 0	SAC 0	<b>SF</b> 0	GDP 0	<b>K</b> 1	<b>PO</b> 2	<b>A</b> 0	<b>E</b> 0	Avg .250
Feb 16 Feb 16	HOLY CROSS-1 HOLY CROSS-2	ph/of *of	3	2	2	1	0	0	0	0	0	0	0	0	0	0	1	0	0	0	.429 .400
Feb 17	HOLY CROSS	*of	3	1	1	1	0	0	0	0	2	0	1	0	0	0	0	2	0	0	.385
Feb 22 Feb 23	CORNELL CORNELL	*of/of *of	5	2	2	1	0	0	0	1	0	0	0	0	1	0	1	0	0	0	.389
Feb 24	CORNELL	*of	5	1	3	4	ŏ	Ō	1	ŏ	ŏ	ŏ	Ō	ŏ	Ó	0	ŏ	Ĭ.	0	Õ	.370
Feb 26	DALLAS BAPTIST	*of	5	1	2	0	0	0	0	0	0	1	0	0	0	0	1	2	0	0	.375
Mar 01 Mar 15	vs Texas A&M CAL POLY	*of *of	3	0	0	0	0	0	0	0	0	0	0	0	0	0	1	1	0	0	.364
Mar 16	CAL POLY	*of	4	ĭ	2	0	ĭ	ŏ	ŏ	ŏ	ĭ	ŏ	ŏ	ŏ	ŏ	ŏ	1	ż	1	ŏ	.350
Mar 17 Mar 19	CAL POLY at Sam Houston State	*of/of *of	4	1	1	2	0	0	1	0	0	0	0	0	0	0	0	3	0	0	.341
Mar 22	WEST VIRGINIA	*of	3	0	0	0	0	0	0	0	0	1	1	0	0	0	1	1	0	0	.314
Mar 23	WEST VIRĞINIA	*of	5	2	4	5	Ŏ	Ŏ	2	Õ	Ŏ	Ó	Ó	Ŏ	Ŏ	Ŏ	1	1	Ŏ	Ŏ	.357
Mar 24 Mar 26	WEST VIRGINIA TEXAS SOUTHERN	*of *of	3	0	0	0	0	0	0	1	0	0	0	0	0	0	1	1	0	0	.339
Mar 27	TEXAS SOUTHERN	*of/of	4	1	3	1	ŏ	ŏ	ŏ	1	ő	1	ő	ő	ŏ	ő	Ó	2	Ö	ő	.358
Mar 30	at Kansas-1	*of	5	1	2	4	0	Õ	1	Õ	0	0	0	Õ	0	0	- 1	1	Õ	0	.361
Mar 30 Mar 31	at Kansas-2 at Kansas	*of *of/of	4	0	1	0	1	0	0	2	0	0	0	0	0	0	2	2	0	0	.342
Apr 02	at Dallas Baptist	*of	3	ĭ	Ó	ŏ	Ó	ŏ	ŏ	1	ŏ	ŏ	ŏ	ŏ	Ŏ	ŏ	1	1	ŏ	ŏ	.329
Apr 05	TEXAS TEXAS	*of *of	4	0	1	2	0	0	0	0	0	0	0	0	0	0	2	2 5	0	0	.326
Apr 06 Apr 09	at UT Arlington	*of	4 6	0	1	0	0	1	0	0	0	0	0	0	0	0	0	3	0	0	.322
Totals		24gs	96	18	30	26	2	1	6	10	4	3	2	Ö	1	Ö	19	42	1	Ö	.312

On base pct. .385 • Slugging pct. .542

HARING'	'S CAR	EER ST	TATS																			
Season	AVG.	GP-GS	AB	R	Н	2B	3B	HR	RBI	SLG%	BB	HBP	SO	GDP	OB%	SF	SH	SB	P0	Α	E	FLD%
2018	.255	56-56	216	40	55	13	2	7	32	.431	17	5	62	1	.322	1	3	4	140	3	6	.960
2019	.313	25-24	96	18	30	2	1	6	26	.542	10	2	19	0	.385	1	0	4	42	1	0	1.000
CAREER	.272	81-80	312	58	85	15	3	13	58	.465	27	7	81	1	.342	2	3	8	182	4	6	.969

GAMES 32-34 - OKLAHOMA 2019 BAYLOR BASEBALL GAME NOTES



8 — KYLE HARPER C/OF • R/R • 6-0 • 190 • RS-FR • RS HOUSTON, TEXAS (CYPRESS CREEK HS)

### 2019 SEASON HIGHS

Hits: 2 (4x, last 3/1 vs. Texas A&M) Runs: 1 (4x, last 3/1 vs. Texas A&M) Doubles: 1 (2x, last 2/24 vs. Cornell)

Triples: N/A

Homers: 1 (2/24 vs. Cornell) RBI: 2 (2x, last 2/24 vs. Cornell) Walks: 1 (3/8 vs. Nebraska)

Steals: N/A

Hitting Streak: 6 (Feb. 17- March 1) On-Base Streak: 6 (Feb. 17- March 1)

### **CAREER STATS**

Hits: 2 (4x, last 3/1/19 vs. Texas A&M) Runs: 1 (4x, last 3/1/19 vs. Texas A&M) Doubles: 1 (2x, last 2/24 vs. Cornell)

Triples: N/A

Homers: 1 (2/24/19 vs. Cornell) RBI: 2 (2x, last 2/24/19 vs. Cornell) Walks: 1 (3/8/19 vs. Nebraska)


Steals: N/A

Hitting Streak: 6 (Feb. 17- March 1, 2019) On-Base Streak: 6 (Feb. 17- March 1, 2019)

### 

On base pct. .361 • Slugging pct. .469

HARPER	'S CAF	REER ST	<b>TATS</b>																			
Season	AVG.	GP-GS	AB	R	Н	2B	3B	HR	RBI	SLG%	BB	HBP	SO	GDP	OB%	SF	SH	SB	PO	Α	E	FLD%
2019	.323	10-9	31	4	10	2	0	1	7	.484	1	2	3	2	.371	1	0	0	80	11	0	1.000
CAREER	.323	10-9	31	4	10	2	0	1	7	.484	1	2	3	2	.371	1	0	0	80	11	0	1.000



15 — KYLE HILL

RHP • R/R • 5-11 • 195 • SR • 3L

CORPUS CHRISTI, TEXAS

CALALLEN HS

Relief Innings: 2.0 (2x, last 4/9 at UTA)

Starter Innings: N/A

Strikeouts: 3 (4/6 vs. Texas)

Scoreless Appearance Streak: 16 appearanc-

es (Feb. 15-pres)

Winning Streak: 4 games (Feb. 16-pres)

### **CAREER HIGHS**

Relief Innings: 5.1 (3-13-16 vs. NMSU) Starter Innings: 7.0 (4-3-16 vs. Kansas) Strikeouts: 7 (3-13-16 vs. NMSU)

Scoreless Appearance Streak: 16 appearances

(Feb. 15, 2019-pres)

Winning Streak: 4 games (2/16/19-pres)

2019	9 GAME-BY-G	AME																		
				#15	Hill	, Kyl	e - 16	appe	aranc	es (A	dl gan	nes)								
Date Feb 16 Feb 24 Feb 26 Mar 03 Mar 10 Mar 13 Mar 19 Mar 22 Mar 22 Mar 27 Mar 31 Apr 06 Apr 09	Opponent HOLY CROSS-1 HOLY CROSS-2 CORNELL DALLAS BAPTIST vs Texas State NEBRASKA ABILENE CHRISTIAN CAL POLY at Sam Houston State WEST VIRGINIA TEXAS SOUTHERN at Kansas at Dallas Baptist TEXAS at UT Aflington	GS	1.0 1.0 1.0 1.0 1.1 1.0 1.0 1.0 2.0 1.0 2.0 1.0 1.0	H 0 1 0 0 0 0 1 0 0 0 1 0 0 0 1	R 0 0 0 0 0 0 0 0 0 0 0 0 0 0 0 0 0 0 0	ER 000000000000000000000000000000000000	BB 2 0 0 1 0 0 0 0 0 0 0 1 0 2	so 1 1 2 2 1 1 1 2 1 0 0 1 1 1 3 2	2B 0 0 0 0 0 0 0 0 0 0 0 0 0 0 0 0 0 0 0	3B 0 0 0 0 0 0 0 0 0 0 0 0 0 0 0 0 0 0 0	HR 0 0 0 0 0 0 0 0 0 0 0 0 0 0 0 0 0 0 0	WP 0 0 0 0 0 0 0 0 0 0 0 0 0 0 0 0 0 0 0	8K 0 0 0 0 0 0 0 0 0 0 0 0 0 0 0 0 0 0 0	HBP 0 0 0 0 0 0 0 0 0 0 0 0 0 0 0 0 0 0 0	00 00 00 00 00 00 00 00 11	8-5 8-5 12-4 10-4 10-3 6-3 3-0 7-8 6-5 10-4 3-2 7-12 5-1 6-8 1-2	W-L 1-0 1-0 1-0 2-0 2-0 2-0 2-0 3-0 3-0 4-0 4-0 4-0 4-0	Sv 0 1 1 1 1 1 1 2 3 3 3 3 4 4 4 4 4 4 4 4 4 4 4 4 4 4 4	ERA 0.00 0.00 0.00 0.00 0.00 0.00 0.00 0.	NP 27 16 14 17 17 13 18 15 8 7 9 22 12 12 22 29
Totals		0	17.1	6	0	0	6	21	2	0	0	1	0	0	1	107-70	4-0	4	0.00	-

HILL'S C	AREER	STA	ΓS																			
Season	ERA	W-L	APP-GS	CG	SHO	SV	IP	Н	R	ER	BB	SO	2B	3B	HR	BF	B/AVG	WP	HBP	BK	SFA	SHA
2016	5.28	1-4	15-8	0	0	0	44.1	49	29	26	27	31	10	3	4	208	.283	3	0	2	2	6
2017	2.98	3-3	30-0	0	0	0	42.1	36	19	14	32	54	5	1	2	193	.235	5	1	1	3	4
2018	2.62	4-1	25-3	0	0	1	55.0	36	20	16	32	47	5	2	4	234	.185	0	1	2	1	5
2019	0.00	4-0	16-0	0	0	4	17.1	6	0	0	6	21	2	0	0	63	.109	1	0	0	1	1
CAREER	3.17	12-8	86-11	0	0	5	159	127	68	56	97	153	22	6	10	698	.220	9	2	5	7	16



28 — HAYDEN KETTLER
RHP • R/R • 6-2 • 190 • JR • 2L
COPPELL, TEXAS
(COPPELL HS)

Relief Innings: N/A

Starter Innings: 7.0 (2/15 vs. Holy Cross)

Strikeouts: 9 (2/22 vs. Cornell)

Scoreless Appearance Streak: 2 appearances,

13.0 innings (Feb. 15-Feb. 22)

Winning Streak: 2 games (Feb., 15-Feb. 22)

### **CAREER HIGHS**

Relief Innings: 3.2 (4-5-17 vs. Lamar) Starter Innings: 7.0 (4x, last 2-15-19 vs. Holy

Cross)

Strikeouts: 9 (2/22/19 vs. Cornell)


Scoreless Appearance Streak: 3 (April 14-21,

2017)

Winning Streak: 2 games (Feb., 15-Feb. 22, 2019)

2019	9 GAME-BY	/-GAME																		
			#	28 K	Cettle	r, Ha	yden	- 5 ap	peara	nces	(All ç	james	)							
Date Feb 15	Opponent HOLY CROSS	GS	1 <b>P</b> 7.0	Н 4	<b>R</b> 0	ER 0	BB 1	<b>SO</b> 8	<b>2B</b> 0	3B 0	HR 0	<b>WP</b> 0	<b>BK</b> 0	<b>HBP</b> 2	<b>IBB</b> 0	Score 12-0	<b>W-L</b> 1-0	<b>Sv</b> 0	ERA 0.00	NP 86
Feb 22 Mar 01	CORNELL vs Texas A&M	*	6.0 4.0	3	5	5	3	9	0	0	2	1	0	0	0	17-0 2-5	2-0 2-1	0	0.00 2.65	90 70
Mar 08 Mar 31	NEBRASKA at Kansas	*	2.0	6	0	6	3	1	2	0	0	0	0	<u> </u>	0	4-12 7-12	2-2 2-2	0	4.64 4.24	100 53
Totals		5	23.1	19	12	11	11	24	3	U	4	2	0	5	U	42-29	2-2	U	4.24	-

KETTLER	'S CAR	REER	STATS																			
Season	ERA	W-L	APP-GS	CG	SHO	SV	IP	Н	R	ER	BB	SO	2B	3B	HR	BF	B/AVG	WP	HBP	BK	SFA	SHA
2017	3.35	3-0	19-4	0	0	0	37.2	37	19	14	19	27	9	0	4	164	.266	1	3	0	1	1
2018	3.81	8-4	16-16	0	0	0	87.1	84	51	37	36	56	17	2	10	384	.254	5	10	0	3	4
2019	4.24	2-2	5-5	0	0	0	23.1	19	12	11	11	24	3	0	4	104	.218	2	5	0	0	1
CAREER	3.76	13-6	40-25	0	0	0	148.1	140	82	62	66	107	29	2	18	652	.251	8	18	0	4	6



23 — SHEA LANGELIERS
C • R/R • 6·0 • 190 • JR • 2L
KELLER, TEXAS
KELLER HS

Hits: 3 (3/22 vs. West Virginia)

Runs: 2 (2x, last 3/26 vs. Texas Southern)

Doubles: 1 (2x, last 3/19 at SHSU)

Triples: 1 (3/19 at SHSU) Homers: 1 (4/2 at DBU)

RBI: 2 (2x, last 3/24 vs. West Virginia) Walks: 2 (2x, last 4/5 vs, Texas) Steals: 1 (2x, 3/27 vs. Texas Southern)

Hitting Streak: 5 (3/17 - 3/24) On-Base Streak: 8 (3/17-3/30

### **CAREER HIGHS**

Hits: 4 (2x, last 5-18-17 vs. KSU)

Runs: 4 (4-22-17 atTCU)

Doubles: 2 (5x, last 5-17-18 at WVU)
Triples: 1 (5x, last 3/19/19 at SHSU)
Homers: 2 (2x, last 5-19-17 vs. KSU)
Total Bases: 9 (2x, last 3-26-18 vs. PVAMU)

RBI: 4 (4-2-17 at Washington) Walks: 3 (4-9-17 at Texas Tech)


Steals: 1 (4x, last 3-15-19 vs. Cal Poly) Hitting Streak: 12 (April 30-May 25, 2017) On-Base Streak: 17 (April 18-May 25, 2017)

2019	9 GAME-BY-G/	AME																			
			#2	23 La	angel	liers,	Shea	- 21	game	es (Al	ll gan	nes)									
Date Feb 15 Feb 16 Feb 16	Opponent HOLY CROSS HOLY CROSS-1 HOLY CROSS-2	Pos *C *C *C	AB 4 5 4	R 1 1	H 0 2	<b>RBI</b> 0 0	2B 0 0	3B 0 0	HR 0 0	BB 1 1	<b>SB</b> 0 0	<b>cs</b> 0 0	0 0 0	<b>SAC</b> 0 0	<b>SF</b> 0 0 0	<b>GDP</b> 0 0	K 1 1	PO 8 11 12	<b>A</b> 0 4 0	0 0 0	Avg .000 .222 .231
Mar 10 Mar 13 Mar 15 Mar 16	NEBRASKA ABILENE CHRISTIAN CAL POLY CAL POLY	*dh *c *c *c	3	1 0 1	0	0 2	0	0	0	1	0	1	0	0	0	0 1 0 1	0 1 0 1	0 7 11	0 1 0	0	.278 .238 .250 .214
Mar 17 Mar 19 Mar 22	CAL POLY CAL POLY at Sam Houston State WEST VIRGINIA	*c *c *c	5 3 4	1 2	1 2 3	1 1 0	0	0	0	0	0	0	0	0	0	0	0	7 7 12	0	0	.212 .250 .300
Mar 23 Mar 24 Mar 26	WEST VIRĞINIA WEST VIRĞINIA TEXAS SOUTHERN	*c *c *c	5 5 3	0 2	1 0	1 2 1	1 1 0	0 0	0 0	0 0 2	0	0	0	0	0	0 0	1 0 1	3 8 10	2 2 4	0	.311 .300 .283
Mar 27 Mar 30 Mar 30	TEXAS SOUTHERN at Kansas-1 at Kansas-2	*c *c *c	5 4 5	1 0	1 1 0	0	0	0	0	0 1 0	0	0	0	0	0	0	0 1 3	18 8	0	0	.276 .274 .254
Mar 31 Apr 02 Apr 05	at Kansas at Dallas Baptist TEXAS	*C *C *C	4 4 3	1	1 2 1	1 0	0	0	0 1 0	0 2	0	0	0	0	0	0	0	5 6 6	3 2	0	.254 .267 .269
Apr 06 Apr 09 Totals	TEXAS at UT Arlington	*c *c 21gs	4 5 87	0 0 15	0 2 23	0 11	0 0 5	0	0	1 12	0	0	0	0	0	0	1 1 15	10 8 169	1 1 28	0	.256 .264 .264

On base pct. .360 • Slugging pct. .379

Season         AVG.         GP-GS         AB         R         H         2B         3B         HR         RBI         SLG%         BB         HBP         SO         GDP         OB%         SF         SH         SB         PO         A         E         FLD%           2017         .313         55-55         211         43         66         14         2         10         38         .540         24         3         37         4         .388         2         3         1         390         54         4         .991           2018         .252         58-58         226         49         57         18         2         11         44         .496         35         2         45         8         .351         5         0         4         449         54         3         .994           2019         .264         21-21         87         15         23         5         1         1         11         .379         12         1         15         2         .360         0         1         2         169         28         0         1.000	LANGELI	ERS' C	AREEF	R STA	TS																		
2018 .252 58-58 226 49 57 18 2 11 44 .496 35 2 45 8 .351 5 0 4 449 54 3 .994	Season	AVG.	GP-GS	AB	R	Н	2B	3B	HR	RBI	SLG%	BB	HBP	SO	GDP	OB%	SF	SH	SB	PO	Α	Е	FLD%
	2017	.313	55-55	211	43	66	14	2	10	38	.540	24	3	37	4	.388	2	3	1	390	54	4	.991
2019 .264 21-21 87 15 23 5 1 1 11 .379 12 1 15 2 .360 0 1 2 169 28 0 1.000	2018	.252	58-58	226	49	57	18	2	11	44	.496	35	2	45	8	.351	5	0	4	449	54	3	.994
	2019	.264	21-21	87	15	23	5	1	1	11	.379	12	1	15	2	.360	0	1	2	169	28	0	1.000
CAREER .279 134-134 524 107 146 37 5 22 93 .494 71 6 97 14 .367 7 4 7 1008 136 7 .994	CAREER	.279	134-134	524	107	146	37	5	22	93	.494	71	6	97	14	.367	7	4	7	1008	136	7	.994

GAMES 32-34 - OKLAHOMA 2019 BAYLOR BASEBALL GAME NOTES



19 — RYAN LECKICH
LHP • S/L • 5·10 • 190 • JR • 2L
PORT NECHES, TEXAS
(NECHES GROVES HS)

### **SEASON HIGHS**

Relief Innings: 2.1 vs. Holy Cross 2-17

Starter Innings: N/A Strikeouts: 4 (at DBU, 4/2)

Scoreless Appearance Streak: 3, 3x (Feb. 15-

Feb. 24) (March 10-16) (March 30-April 2) Winning Streak: 2 games (2/17-pres)

### **CAREER HIGHS**

Relief Innings: 4.2 (3-6-18 at UTA) Starter Innings: 5.0 (4-18-18 vs. UAPB) Strikeouts: 7 (4-18-18 vs. UAPB)

Scoreless Appearance Streak: 5 (Feb. 24-March 11,

2018)

Winning Streak: 2 games (2/17-pres)

### 2019 GAME-BY-GAME

### #10 Leckich, Ryan - 17 appearances (All games)

Date Feb 15	Opponent HOLY CROSS	GS	1.0	<b>н</b> 0	<b>R</b> 0	ER 0	<b>BB</b> 0	so 1	<b>2B</b> 0	3B 0	HR 0	<b>WP</b> 0	<b>вк</b> 0	<b>НВР</b>	IBB 0	<b>Score</b> 12-0	<b>W-L</b> 0-0	<b>Sv</b> 0	ERA 0.00	<b>NP</b> 19
Feb 17	HOLY CROSS		2.1	1	Q	Ŏ	Ŏ	2	Q.	Q	Ŭ.	Q.	Q	Ŏ	Ŏ	6-1	1-0	Ö	0.00	43
Feb 24	CORNELL		1.0	Ų	Ų	Ų	Ų	1	Ų	Ü	Ü	Ū	Ü	Ü	Ü	12-4	1-0	Ü	0.00	16
Feb 26	DALLAS BAPTIST		2.0	4	1	1	1	1	1	0	Ō	0	0	0	0	10-4	2-0	0	1.42	29
Mar 02	vs Rice		2.0	1	0	0	0	3	0	0	0	0	0	1	0	3-6	2-0	0	1.08	31
Mar 09	NEBRASKA		2.0	1	1	0	2	3	0	0	0	0	0	0	0	0-2	2-0	0	0.87	34
Mar 10	NEBRASKA		1.0	0	0	0	0	3	0	0	0	0	0	0	0	10-3	2-0	0	0.79	14
Mar 13	ABILENE CHRISTIAN		1.0	1	0	0	1	1	0	0	0	0	0	0	0	6-3	2-0	0	0.73	18
Mar 16	CAL POLY		2.0	1	0	0	0	1	0	0	0	0	0	0	0	1-3	2-0	0	0.63	22
Mar 19	at Sam Houston State		1.0	2	3	1	0	1	0	0	0	0	0	1	0	7-8	2-0	0	1.17	24
Mar 22	WEST VIRGINIA		2.0	2	0	0	Ó	2	0	0	0	0	0	0	0	6-5	2-0	0	1.04	20
Mar 24	WEST VIRGINIA	*	0.2	2	3	3	3	1	0	0	0	0	0	0	0	10-4	2-0	0	2.50	41
Mar 30	at Kansas-1		2.0	0	0	Ó	0	3	0	0	0	0	0	0	0	8-2	2-0	0	2.25	24
Mar 31	at Kansas		0.1	0	0	0	0	0	0	0	0	0	0	0	0	7-12	2-0	0	2.21	6
Apr 02	at Dallas Baptist		2.0	1	0	0	0	4	0	0	0	0	0	0	0	5-1	2-0	0	2.01	28
Apr 05	TEXAS		1.2	3	1	1	1	1	1	0	0	0	0	0	0	6-5	2-0	0	2.25	35
Apr 09	at UT Arlington		1.1	2	0	0	1	0	1	1	0	0	0	0	0	1-2	2-0	0	2.13	25
Totals		1	25.1	21	9	6	9	28	3	1	0	0	0	2	0	110-65	2-0	0	2.13	-

LECKICH	I'S CAR	EER	STATS																			
Season	ERA	W-L	APP-GS	CG	SHO	SV	IP	Н	R	ER	BB	SO	2B	3B	HR	BF	B/AVG	WP	HBP	BK	SFA	SHA
2017	4.50	0-0	7-0	0	0	0	8.0	10	5	4	2	4	3	0	0	38	.294	1	2	1	0	0
2018	5.62	3-2	20-3	0	0	0	32.0	35	21	20	13	28	8	1	3	143	.285	1	4	0	0	3
2019	2.13	2-0	17-1	0	0	0	25.1	21	9	6	9	28	3	1	0	107	.228	0	2	0	1	3
CARFER	4.13	5.2	44-4	n	n	n	65 1	66	35	30	24	60	14	2	3	288	265	2	8	1	1	6



2 - NICK LOFTIN INF • R/R • 6-1 • 165 • SO • 1L **CORPUS CHRISTI, TEXAS** W.B. RAY HS

### HITTING

Hits: 3 (6x, 3/31 vs. Kansas) Runs: 3 (3/17 vs. Cal Poly) Doubles: 2 (3/8 vs. Nebraska) Triples: 1 (2/22 vs. Cornell) Homers: 2 (3/13 vs. ACU) RBI: 4 (3/30 at Kansas) Walks: 2 vs. Holy Cross 2-15 Steals: 2 vs. Holy Cross 2-16 (2DH) Hitting Streak: 13 (March 17-pres) On-Base Streak: 17 (March 10-pres.)

### **PITCHING**

Relief Innings: 1.0 (3/17 vs. Cal Poly)

Starter Innings: N/A

Strikeouts: 1 (2x, last 3/17 vs. Cal Poly) Scoreless Appearance Streak: N/A

Winning Streak: N/A

### **CAREER HIGHS**

### HITTING

Hits: 4 (4-27-18 at KSU) Runs: 4 (4-28-18 at KSU)

Doubles: 2 (3x, last 3-8-19 vs. Nebraska)

Triples: 1 (2/22/19 vs. Cornell) Homers: 2 (3/13/19 vs. ACU) RBI: 4 (2x, last 3-30-19 at Kansas) Walks:2 vs. Holy Cross 2-15-19 Steals: 2 vs. Holy Cross (2-16) (2 DH) Hitting Streak: 13 (March 10, 2019-pres) On-Base Streak: 21 (April 8-May 19, 2018)

### **PITCHING**

Relief Innings: 1.0 (4x, last 3/17/19 vs. Cal Poly)

Starter Innings: N/A

Strikeouts: 2 (4-2-18 vs. Texas State) Scoreless Appearance Streak: N/A

Winning Streak: N/A

				#2	Lofti	n, Nic	ck - 3	1 gaı	nes (	All g	ames	)								
Date Feb 15	Opponent HOLY CROSS	Pos *SS	AB 3	<b>R</b> 2	<b>H</b> 0	RBI ()	<b>2B</b>	3B 0	HR ()	<b>BB</b> 2	SB ()	CS HE	BP SAC	<b>SF</b> ()	GDP ()	<b>K</b> 0	PO 1	<b>A</b> 2	<b>E</b> 0	Avg .000
Feb 16	HOLY CROSS-1	*SS	6	1		Õ	1	ŏ		Ō	Ŏ	ŏ	ŏ ŏ	Ŏ	Ŏ	Õ	4	5	Õ	.333
Feb 16	HOLY CROSS-2	*SS	ă	1	3	ĭ	Ó	ŏ	0	ĭ	ž	ň	ŏŏ	ŏ	ŏ	ŏ	- 1	ŏ	ĭ	.385
Feb 17	HOLY CROSS	*ss/p	5	1	2	Ó	Ŏ	Ō	Õ	Ó	0	Ō	0 0	Ō	Õ	Õ	Ó	Ĭ.	Ó	.389
Feb 22	CORNELL	*ss	5	2	2	2	0	1	0	Ó	Ó	0	0 0	0	1	0	2	1	Ó	.391
Feb 23	CORNELL	*ss	4	1	2	3	0	0	0	1	1	0	0 0	0	0	1	0 5	2	1	.407
Feb 24	CORNELL	*ss	6	2	2	0	1	0	0	0	0	0	0 0	0	0	0	5	3	0	.394
Feb 26	DALLAS BAPTIST	*ss	5	0	0	0	0	0	0	0	0	0	0 0	0	1	1	3	1	0	.342
Mar 01	vs Texas A&M	*ss	4	0	0	0	0	0	0	0	0	0	0 0	0	0	2	0	1	0	.310
Mar 02	vs Rice	*ss	3	0	2	1	1	0	0	0	1	0	0 0	1	0	0	2	2	0	.333
Mar 03	vs Texas State	*ss	5	2	3	1	1	0	0	0	0	0	0 0	0	0	Ō	- 1	3	0	.360
Mar 08	NEBRASKA	*ss	4	0	2	0	2	0	0	0	0	0	0 0	0	Ō	- 1	1	3	0	.370
Mar 09	NEBRASKA	*ss	4	0	Q	0	0	0	0	Ō	0	0	0 0	0	1	1	0	4	1	.345
Mar 10	NEBRASKA	*ss	4	Q	1	Q	0	0	0	- 1	Õ	Ŏ.	0 0	0	0	Q	2	3	0	.339
Mar 13	ABILENE CHRISTIAN	*ss	4	2	2	2	0	0	2	1	0	Ü	0 0	0	0	0		3	0	.348
Mar 15	CAL POLY	*ss	3	Ŏ	0	0	0	0	0	Ų	0	Ŭ.	1 0	0	0	Ų	0	5	0	.333
Mar 16	CAL POLY	*ss,	2	Ŏ	Ó	Ų	Õ	0	0	1	0	Ŏ	0 1	0	Õ	1	2	1	0	.324
Mar 17	CAL POLY	*ss/p	þ	3	3	1	0	0	1	Ŭ	0	0	1 0	0	0	0	- ]	3	0	.342
Mar 19	at Sam Houston State	*ss	5	1	1	1	Ŭ	Ų	Ų	Ų	Ų	Ŭ	0 0	Ų	Ŭ	2	1	2	1	.333
Mar 22	WEST VIRGINIA	*ss	3	2	2	1	0	V	0	ļ	0	Ų.	0 0	ļ	0	0	1	ļ	0	.345
Mar 23	WEST VIRGINIA WEST VIRGINIA	*ss	4	2	2	1	Ų	Ų	Ü	Ü	0	Ü	1 0	0		Ų	- 1	5	0	.352
Mar 24 Mar 26	TEXAS SOUTHERN	*ss *ss	o o	2	2	١	Ó	0	0	0	Ų	0	0 0	0	0	0	2	2	Ų	.355 .361
Mar 27	TEXAS SOUTHERN	*SS	4	4	3	4	0	0	0	1	1	2	0 0	0	0	0		1	1	.376
Mar 30	at Kansas-1	*SS	4	1	2		0	0	V	1	ή.	6	0 0	0	0	0	2	3	Ó	.377
Mar 30	at Kansas-2	*SS	5	2	3	1	1	ő	1	Ó	0	0	0 0	ő	Ö	0	1	3	0	.387
Mar 31	at Kansas	*SS	5	1	3	2	- 1	ň	1	ň	Õ	ň	0 0	ň	Õ	ň	3	3	2	.397
Apr 02	at Dallas Baptist	*SS	4	'n	1	2	Ó	ŏ	'n	Ŏ	Ŏ	ŏ	ŏŏ	1	Ŏ	ő	2	1	Ó	.392
Apr 05	TEXAS	*SS	5	1	1	ń	ŏ	ŏ	ŏ	ŏ	ŏ	ŏ	0 0	Ó	ŏ	ň	2	Δ	ŏ	.384
Apr 06	TEXAS	*SS	4	2	- 1	Õ	Ŏ	Ő	Ö	Ö	0	ň	1 0	Ŏ	Õ	ő	2	3	Õ	.380
Apr 09	at UT Arlington	*SS	6	ō	Ó	ŏ	ŏ	ŏ	Õ	Õ	ŏ	ŏ	1 0	ŏ	1	Õ	ō	4	ŏ	.363
Totals	at 0 : / amigton	31gs	135	34	49	26	9	Ť	5	11	6	2	5 2	3	4	10	46	77	8	.363
		. 3-			-	-	-		_		-			_		-	-			

On base pct. .422 • Slugging pct. .556

2019 GAME-BY-GAME

### #2 Loftin, Nick - 2 appearances (All games)

Date	Opponent	GS	IΡ	н	R	ER	BB	SO	2B	3B	HR	WP	BK	HBP	IBB	Score	W-L	Sv	ERA	NP
Feb 17	HOLY CROSS		1.0	1	0	0	0	1	0	0	0	0	0	0	0	6-1	0-0	0	0.00	18
Mar 17	CAL POLY		1.0	2	2	2	0	1	1	0	0	1	0	0	0	14-3	0-0	0	9.00	25
Totals		0	2.0	3	2	2	0	2	1	0	0	1	0	0	0	20-4	0-0	0	9.00	

							LOFTI	N'S C	AREE	R STA	ſS											
Hitting																						
Season	AVG.	GP-GS	AB	R	Н	2B	3B	HR	RBI	SLG%	BB	HBP	SO	GDP	OB%	SF	SH	SB	PO	Α	Е	FLD%
2018	.306	55-53	222	52	68	12	0	6	36	.441	21	2	20	7	.370	1	8	5	91	78	12	.934
2019	.363	31-31	135	34	49	9	1	5	26	.556	11	5	10	4	.422	3	2	6	46	77	8	.939
CAREER	.328	86-84	357	86	117	21	1	11	62	.485	32	7	30	11	.390	4	10	11	137	155	20	.936
Pitching																						
Season	ERA	W-L	APP-GS	CG	SHO	SV	IP	Н	R	ER	BB	SO	2B	3B	HR	BF	B/AVG	WP	HBP	BK	SFA	SHA
2018	0.00	0-0	2-0	0	0	0	2.0	0	0	0	0	3	0	0	0	6	.000	0	0	0	0	0
2019	9.00	0-0	2-0	0	0	0	2.0	3	2	2	0	2	1	0	0	9	.375	1	0	0	1	0



50 — MACK MUELLER

OF/1B • R/R • 6-3 • 225 • JR • TR

ABILENE, TEXAS

(CISCO COLLEGE/RICE/WYLIE HS)

Hits: 3 (vs. Nebraska 3/10)

Runs: 2 (2x, last vs. Nebraska 3/10) Doubles: 1 (3x, last 3/31 at Kansas)

Triples: N/A

Homers: 1 (vs. Cornell 2/22) RBI: 3 (vs. Nebraska 3/10) Walks: 2 (vs. Holy Cross 2/15)

Steals: N/A

Hitting Streak: 1 game (3x) On-Base Streak: 1 game

### **CAREER HIGHS**

Hits: 3 (vs. Nebraska 3/10/19)

Runs: 2 (2x, last vs. Nebraska 3/10/19) Doubles: 1 (3x, last 3/31/19 at Kansas)

Triples: N/A

Homers: 1 (vs. Cornell 2/22/19) RBI: 3 (vs. Nebraska 3/10/19) Walks: 2 (vs. Holy Cross 2/15/19)

Steals: N/A

Hitting Streak: 1 game (3x) On-Base Streak: 1 game

											_		0 0		0	2710			97111		
201	9 GAME-BY-G <i>I</i>	AME																			
				#50 I	Muel	ller, N	lack ·	- 13 g	james	s (All	gam	es)									
Date	Opponent	Pos	AB	R	Н	RBI	2B	3B	HR	BB	SB	cs	НВР	SAC	SF	GDP	K	PO	A	E	Avg .000
Feb 15 Feb 16	HOLY CROSS HOLY CROSS-1	*1b *1b	1	Ü	0	ı	Ŭ	Ŭ	0	2	Ŭ	Ü	0	Ü	1	Ü	1	5	1	1	.000
Feb 22	CORNELL	ph/of	1	1	1	1	ň	ň	1	ň	ň	ň	ň	ň	ň	ň	'n	1	'n	'n	.200
Feb 23	CORNELL	*dh	à	1	Ó	Ó	ñ	ñ	Ó	ñ	ñ	ñ	Ö	ñ	ñ	ñ	2	Ó	ñ	ň	.111
Mar 03	vs Texas State	of	ó	Ó	ŏ	ŏ	ŏ	ŏ	ŏ	ŏ	ŏ	ŏ	ŏ	ŏ	ŏ	ŏ	ō	ĭ	ŏ	ŏ	.111
Mar 08	NEBRASKA	*of	3	2	2	1	1	Ō	Ō	Ō	Ō	Ō	1	Ō	Ō	Ō	1	1	Õ	Ō	.250
Mar 09	NEBRAŠKA	*of	3	0	0	0	0	0	0	0	0	0	0	0	0	0	1	1	0	0	.200
Mar 10	NEBRASKA	*of	5	2	3	3	0	0	0	0	0	0	0	0	0	0	2	2	0	0	.300
Mar 13	ABILENE CHRISTIAN	*of	2	1	- 1	0	1	0	0	1	0	0	- 1	0	0	0	- 1	2	0	0	.318
Mar 17	CAL POLY	ph/of	1	0	0	0	0	0	0	0	0	0	0	0	0	0	1	0	0	0	.304
Mar 23	WEST VIRGINIA	*of	5	1	- 1	0	0	0	0	0	0	0	0	0	0	0	1	1	0	0	.286
Mar 27	TEXAS SOUTHERN	ph/of	2	0	0	0	0	0	0	0	0	0	0	0	0	0	2	1	0	0	.267
Mar 31	at Kansas	*of	3	_1_	_1	0	1_	0	Q	0	0	0	0	0	0	0	0	1_	0	1_	.273
Totale		Qne	33	<u>a</u>	a	6	٠,	Λ	- 1	٦	Λ	Λ	2	_	- 1	Λ	12	10	- 1	2	773

On base pct. .359 • Slugging pct. .455

MUELLE	R'S CA	REER S	STATS	;																		
Season	AVG.	GP-GS	AB	R	Н	2B	3B	HR	RBI	SLG%	BB	HBP	SO	GDP	OB%	SF	SH	SB-ATT	PO	Α	E	FLD%
2019	.273	13-9	33	9	9	3	0	1	6	.455	3	2	12	0	.359	1	0	0	19	1	2	.909
CAREER	.273	13-9	33	9	9	3	0	1	6	.455	3	2	12	0	.359	1	0	0	19	1	2	.909



34 — ANDERSON NEEDHAM
RHP • R/R • 6-4 • 190 • FR • HS
HEATH, TEXAS
(ROCKWALL HEATH HS)

Relief Innings: 4.0 vs. Cornell (2/24) Starter Innings: 4.2 vs. Holy Cross (2/17) Strikeouts: 6 (2x, last 2/24 vs. Cornell) Scoreless Appearance Streak: N/A Winning Streak: 1 game (Feb. 24)

### **CAREER HIGHS**

Relief Innings: 4.0 vs. Cornell (2/24/19) Starter Innings: 4.2 vs. Holy Cross (2/17/19) Strikeouts: 6 (2x, last 2/24/19 vs. Cornell) Scoreless Appearance Streak: N/A Winning Streak: 1 game (Feb. 24, 2019)

2019 GAME-BY-GAME	
	#34 Needham, Anderson - 6 appearances (All games)

Date Feb 17	Opponent HOLY CROSS	GS *	IP 4.2	н 2	<b>R</b> 1	ER 1	вв 4	<b>so</b> 6	<b>2B</b> 0	3B 0	HR 0	WP 1	<b>вк</b> 0	<b>HBP</b> 0	<b>IBB</b> 0	Score 6-1	<b>W-L</b> 0-0	<b>Sv</b> 0	<b>ERA</b> 1.93	<b>NP</b> 81
Feb 24	CORNELL		4.0	4	2	2	3	6	1	0	0	0	0	0	0	12-4	1-0	0	3.12	71
Mar 03	vs Texas State		0.1	1	2	2	3	1	0	0	0	4	0	0	0	5-4	1-0	0	5.00	24
Mar 10	NEBRASKA	*	2.0	1	3	3	5	1	0	0	0	1	0	0	0	10-3	1-0	0	6.55	49
Mar 17	CAL POLY		1.0	1	0	0	0	1	0	0	0	0	0	0	0	14-3	1-0	0	6.00	16
Mar 26	TEXAS SOUTHERN	*	2.0	2	3	3	5	3	1	0	0	0	0	0	0	13-3	1-0	0	7.07	54
Totals		3	14.0	11	11	11	20	18	2	0	0	6	0	0	0	60-18	1-0	0	7.07	_

NEEDHA	M'S CA	REEF	STAT	S																		
Season	ERA	W-L	APP-GS	CG	SHO	SV	IP	н	R	ER	BB	SO	2B	3B	HR	BF	B/AVG	WP	HBP	BK	SFA	SHA
2019	7.07	1-0	6-3	0	0	0	14.0	11	11	11	20	18	2	0	0	68	.234	6	0	0	0	1
CAREER	7.07	1-0	6-3	0	0	0	14.0	11	11	11	20	18	2	0	0	68	.234	6	0	0	0	1



20 — T.J. RAGUSE OF • L/L • 6·1 • 205 • SR • 3L GEORGETOWN, TEXAS (GEORGETOWN HS)

Hits: N/A Runs: N/A Doubles: N/A Triples: N/A Homers: N/A Total Bases: N/A

RBI: N/A Walks: N/A Steals: N/A

Hitting Streak: N/A

On-Base Streak: 1 game (2/16)

### **CAREER HIGHS**

Hits: 4 (4-15-18 at Memphis)
Runs: 3 (5x, last 4-27-18 at KSU)
Doubles: 2 (5-14-16 vs. TCU)

Triples: N/A

Homers: 1 (3x, Isat 4-27-18 at KSU)
Total Bases: 6 (4-27-18 at KSU)
RBI: 3 (4x, Iast 5-19-17 vs. KSU)
Walks: 3 (3x, Iast 4-17-18 vs. UAPB)
Steals: 1 (8x, Iast 5-19-17 vs. KSU)

Hitting Streak: 11 (April 18-May 13, 2018) On-Base Streak: 18 (April 7-May 13, 2018)

### 

On base pct. .200 • Slugging pct. .000

RAGUSE	'S CAF	REER S	TATS																			
Season	AVG.	GP-GS	AB	R	Н	2B	3B	HR	RBI	SLG%	BB	HBP	SO	GDP	OB%	SF	SH	SB-ATT	PO	Α	Е	FLD%
2016	.300	36-25	90	19	27	8	0	1	18	.422	19	1	19	1	.427	0	1	1	0	0	0	.000
2017	.266	49-48	169	26	45	5	0	1	23	.314	31	1	29	2	.377	3	3	7	80	6	5	.945
2018	.324	35-32	108	22	35	4	0	1	19	.389	10	1	12	1	.380	2	1	0	37	3	3	.930
2019	.000	4-2	4	0	0	0	0	0	0	.000	0	1	3	0	.200	0	0	0	0	0	0	.000
CAREER	.288	124-107	371	67	107	17	0	3	60	.358	60	4	63	4	.389	5	5	8	117	9	8	.940



25 — ANDY THOMAS C/1B • L/R • 6-2 • 210 • JR • 2L MURRIETA, CALIF. (MURRIETA HS)

Hits: 5 vs. Cal Poly (3/17) Runs: 2 vs., Cal Poly (3/17) Doubles: 4 vs. Cal Poly (3/17)

Triples: N/A

Homers: 1 vs. West Virginia (3/24) RBI: 4 vs. West Virginia (3/24)

Walks: 2 (5x, last3/26 vs. Texas Southern)

Steals: N/A

Hitting Streak: 7 games (3/23-3/31) On-Base Streak: 14 games (3/10-3/31)

### **CAREER HIGHS**

Hits: 5 (3-17-19 vs. Cal Poly)
Runs: 3 (2x, last 4-24-18 atTXST)
Doubles: 4 (3-17-19 vs. Cal Poly)
Triples: 1 (2x, last 5-10-17 vs. PVAMU)
Homers: 1 (2x, last 2-17-18 vs. HBU)

Total Bases: 6 (2x, last 3-10-19 vs. Nebraska) RBI: 4 (2x, last 3/24/19 vs. West Virginia)

Walks: 4 (3-26-18 vs. PVAMU) Steals: 1 (4x, last 5-26-18 vs. OU)

Hitting Streak: 12 (Feb. 16-March 10, 2018) On-Base Streak: 20 (April 2-May 17, 2018)

### 2018 GAME-BY-GAME

			,	Ŧ25	ınon	ias, A	nay ·	· 24 g	jame	s (All	gam	es)									
Date Feb 26	Opponent DALLAS BAPTIST	Pos *dh	<b>AB</b> 1	<b>R</b> 0	Н 0	RBI 1	<b>2B</b> 0	3 <b>B</b> 0	<b>HR</b> 0	<b>BB</b> 2	<b>SB</b> 0	cs 0	<b>HBP</b> 0	SAC	SF 1	GDP 0	<b>K</b> 0	<b>PO</b> 0	<b>A</b> 0	<b>E</b>	Avg .000
Mar 01	vs Texas A&M	*dh	3	0	0	0	0	0	0	0	0	0	0	0	0	0	3	0	0	0	.000
Mar 02	vs Rice	*c	4	0	0	0	0	0	0	0	0	0	0	0	0	0	2	14	0	0	.000
Mar 03	vs Texas State	*dh	2	0	1	1	0	0	Q	2	0	0	0	0	0	0	0	0	0	0	.100
Mar 08	NEBRASKA	*dh	4	Q	1	Q	Q	Q	Q	Q	Q	Q	Q	Q	Q	1	1	.0	Q	Q	.143
Mar 09	NEBRASKA	*c	3	0	0	0	0	0	0	0	0	0	0	0	0	0	0	12	Ó	0	.118
Mar 10	NEBRASKA	*c.	5	Q	3	3	3	Ŏ	Ŏ	Q	Ŏ	Ŏ	Ŏ	Q	Ŏ	0	Q	10	1	Ŏ	.227
Mar 13	ABILENE CHRISTIAN	*dh	2	1	1	1	Ų	Ŏ	Ü	2	Ũ	0	Ŏ	Ü	Ŏ	0	1	Ŏ	Ŏ	0	.250
Mar 15	CAL POLY	*dh	4	Ŏ	_ 1	1	1	Ŏ	Ŏ	Q	Ŏ	Ŏ	Ŏ	Q	Ŏ	0	2	Ŏ	Ŏ	Ŏ	.250
Mar 1 <u>6</u>	CAL POLY	*dh	3	Q	1	Ų	Ų	Ŏ	Ŏ	1	Ŏ	Ŏ	Ŏ	Ŏ	Ŏ	Ü	1	Ŭ	Ŏ	Ü	.258
Mar 17	CAL POLY	*dh	5	- 2	5	1	4	Ŏ	Ũ	Ų	Ũ	Ũ	Ŏ	Ü	Ŏ	Ü	Ũ	Ũ	Ŏ	Ų	.361
Mar 19	at Sam Houston State	*1b	4	1	1	Ų	Ŏ	Ŏ	Ŭ	1	Ŏ	Ŏ	Ŏ	Ŏ	Ŏ	Ŏ	Ų	9	Ŏ	1	.350
Mar 22	WEST VIRGINIA	*dh	3	Ų	Ų	1	Ũ	Ŏ	Ũ	- 1	Ũ	Ũ	Ŭ	Ü	Ŏ	Ü	1	Ŭ	Ŭ	Ŭ	.326
Mar 23	WEST VIRGINIA	*dh	4	1	1	Ų	Ŏ	Ŏ	Ų	1	Ŏ	Ŏ	Ŏ	Ŏ	Ŏ	Ŏ	Ŭ	Ŏ	Ŏ	Ŏ	.319
Mar 24	WEST VIRGINIA	*dh	3	2	- ]	4	Ų	Ŏ	1	2	Ŏ	Ŏ	Ŏ	Ŭ	Ŏ	Ų	Ŏ	Ŭ	Ŭ	Ŏ	.320
Mar 26	TEXAS SOUTHERN	*dh	3	2	1	1	1	Ŏ	Ú	2	Ŭ	Ŏ	Ŏ	Ŭ	Ŏ	1	Ú	Ŏ	Ŏ	Ŭ	.321
Mar 27	TEXAS SOUTHERN	*dh	4	Ų	2	Ų	Ŏ	Ŏ	Ŏ	Ŏ	Ŏ	Ŏ	Ŏ	Ŭ	Ų	Ŭ	Ŭ	Ŭ	Ŭ	Ŏ	.333
Mar 30	at Kansas-1	*dh	4	1	1	- ]	Ŭ	Ŏ	Ú	Ŏ	Ŭ	Ŏ	Ŏ	Ŭ	1	Ŭ	2	Ŏ	Ŏ	Ŭ	.328
Mar 30	at Kansas-2	*dh	5	Ŏ	3	- ]	2	Ŏ	Ŏ	Ŏ	Ŏ	Ŏ	Ŏ	Ŏ	Ŏ	Ŭ	1	Ŭ	Ŭ	Ŏ	.348
Mar 31	at Kansas	*dh	5	Ŭ	2	1	Ŭ	Ŏ	Ŭ	Ŏ	Ŭ	Ŏ	Ŏ	Ŭ	Ŏ	Ŭ	2	Ŏ	Ŏ	Ŭ	.352
Apr 02	at Dallas Baptist	*dh	5	Ų	Ų	Ų	Ų	Ų	Ų	Ų	Ų	Ų	Ų	Ų	Ų	Ŭ	2	Ų	Ų	Ų	.329
Apr 05	TEXAS .	*dh	4	ļ	ļ	Ų	Ų	Ų	Ų	ļ	Ų	Ų	Ų	Ų	Ň	Ų	ļ	Ų	Ņ	Ŏ	.325
Apr 06	TEXAS	*dh	4	Ü	3	ı	ı	Ų	Ü	Ų	Ü	Ų	Ų	Ü	Ų	Ü	Ų	Ų	Ü	Ü	.345
Apr 09 Totals	at UT Arlington	*dh	91	11	30	18	12	V	Ų	15	Ų.	0	V	V	<u> </u>	<u> </u>	20	45	<u> </u>	Ų	.330
rotais		24gs	91	1.1	30	10	12	U	- 1	10	U	U	U	U	2		20	40	- 1	- 1	.530

On base pct. .417 • Slugging pct. .495

THOMAS	S' CAR	EER ST	ATS																			
Season	AVG.	GP-GS	AB	R	Н	2B	3B	HR	RBI	SLG%	BB	HBP	SO	GDP	OB%	SF	SH	SB	PO	Α	E	FLD%
2017	.450	14-4	20	7	9	1	2	1	8	.850	5	1	1	0	.577	0	0	0	46	3	3	.942
2018	.324	58-58	216	35	70	10	0	1	34	.384	41	2	30	9	.435	1	3	4	428	42	5	.989
2019	.330	24-24	91	11	30	12	0	1	18	.495	15	0	20	2	.417	2	0	0	45	1	1	.979
CAREER	.333	96-86	327	53	109	23	2	3	60	.443	61	3	51	11	.439	3	3	4	519	46	9	.984



16 — TYLER THOMAS

LHP • L/L • 6-1 • 170 • S0 • 1L

KELLER, TEXAS
(KELLER HS)

Relief Innings: 2.0 (4/9 at UTA) Starter Innings: 3.2 (2/23 vs. Cornell) Strikeouts: 6 (2/16 vs. Holy Cross) Scoreless Appearance Streak: N/A

Winning Streak: N/A

### **CAREER HIGHS**

Relief Innings: 2.2 (2-24-18 at UCLA)

Starter Innings: 5.0 (3x, last 5-13-18 vs. OSU)

Strikeouts: 7 (5-13-18 vs. OSU) Scoreless Appearance Streak: N/A

Winning Streak: N/A

### 2019 GAME-BY-GAME

### #16 Thomas, Tyler - 7 appearances (All games) Date Opponent GS IP H R ER BB SO 2B 3B HR WP BK HBP IBB Score W-L SV ERA NP (Bb 16 HOLY CROSS-1 \* 3.0 5 3 2 3 6 0 0 0 0 0 2 0 8-5 0-0 0 6.00 80 60 23 CORNELL \* 3.2 3 3 2 5 5 1 0 0 1 1 0 1 0 10-3 0-0 0 5.40 73 (Har 10 2 vs Rice \* 2.0 2 3 3 4 2 1 0 1 0 0 0 0 3-6 0-1 0 7.27 56 (Har 17 CAL POLY \* 2.0 2 1 1 1 3 3 0 0 0 0 0 0 0 1 14-3 0-1 0 6.75 46 (Har 27 TEXAS SOUTHERN \* 1.0 1 0 0 0 0 0 0 0 0 0 0 0 0 3-2 0-1 0 6.17 41 (Har 31 at Kansas 12 4 5 5 5 2 3 2 0 0 0 0 0 1 1 7-12 0-1 0 8.78 44 (br 0.09 at UT Arfington 5 15.1 18 15 13 19 21 4 0 1 2 0 4 1 46-33 0-1 0 7.63 24 (totals)

THOMAS	S' CARE	ER S	TATS																			
Season	ERA	W-L	APP-GS	CG	SHO	SV	IP	Н	R	ER	BB	SO	2B	3B	HR	BF	B/AVG	WP	HBP	BK	SFA	SHA
2018	3.38	3-3	16-14	0	0	0	53.1	38	25	20	55	59	5	3	1	247	.209	6	5	0	4	1
2019	7.63	0-1	7-5	0	0	0	15.1	18	15	13	19	21	4	0	1	86	.290	2	4	0	0	1
CAREER	4.33	3-4	23-19	0	0	0	68.2	56	40	33	74	80	9	3	2	333	.230	8	9	0	4	2



45 — COLE WEAVER

INF/OF • L/R • 5-10 • 170 • SR • 2L

CARLSBAD, CALIF.

(SANTA FE CHRISTIAN HS/SAINT JOHN'S)

Hits: 1 (2/24 vs. Cornell) Runs: 1 (2/24 vs. Cornell)

Doubles: N/A Triples: N/A Homers: N/A RBI: N/A Walks: N/A Steals: N/A

Hitting Streak: 1 game (2/24-pres) On-Base Streak: 1 game (2/24-pres)

### **CAREER HIGHS**

Hits: 1 (5x, last 2-24-19 vs. Cornell) Runs: 1 (5x, last 2-24-19 vs. Cornell)

Doubles: N/A Triples: N/A Homers: N/A

Total Bases: 1 (4x, last 2-15-19 vs. Holy Cross)

RBI: 2 (2-18-17 vs. Niagara) Walks: 1 (3-18-18 vs. TTU)

Steals: N/A

Hitting Streak: 1 game (2/24-pres) On-Base Streak: 1 game (2/24-pres)

### 2019 GAME-BY-GAME

																			_	_	
				#45	Wea	ver, (	Cole -	- 6 aa	ames	(All c	ame	s)									
						,				` '	, .	-,									
Date	Opponent	Pos	AB	R	Н	RBI	2B	3B	HR	BB	SB	CS	HBP	SAC	SF	GDP	K	PO	Α	Е	Avg
Feb 15	HOLY CROSS	*dh	2	0	0	0	0	0	0	0	0	0	- 1	1	0	0	1	0	0	0	.00Ō
Feb 16	HOLY CROSS-1	*of	1	0	0	0	0	0	0	0	0	0	- 1	0	0	0	0	1	0	0	.000
Feb 23	CORNELL	ph	1	0	0	0	0	0	0	0	0	0	0	0	0	0	0	0	0	0	.000
Feb 24	CORNELL	ph/2b	1	1	1	0	0	0	0	0	0	0	0	0	0	0	0	0	0	0	.200
Mar 17	CAL POLY	Зb	0	0	0	0	0	0	0	0	0	0	0	0	0	0	0	0	0	0	.200
Mar 27	TEXAS SOUTHERN	pr	0	0	0	0	0	0	0	0	0	0	0	0	0	0	0	0	0	0	.200
Totals		2gs	5	1	1	0	0	0	0	0	0	0	2	1	0	0	1	1	0	0	.200

On base pct. .429 • Slugging pct. .200

WEAVER	R'S CAI	REER S	TATS																			
Season	AVG.	GP-GS	AB	R	Н	2B	3B	HR	RBI	SLG%	BB	HBP	SO	GDP	OB%	SF	SH	SB	P0	Α	E	FLD%
2017	.500	6-0	4	3	2	0	0	0	2	.500	0	0	0	0	.500	0	0	0	2	3	1	.833
2018	.182	11-1	11	1	2	0	0	0	0	.182	1	0	2	0	.250	0	0	0	4	0	0	1.000
2019	.200	6-2	5	1	1	0	0	0	0	.200	0	2	1	0	.429	0	1	0	1	0	0	1.000
CAREER	.250	23-3	20	5	5	0	0	0	2	.250	1	2	3	0	.348	0	1	0	7	3	1	.909



 $\frac{37 - \text{CHASE WEHSENER}}{\text{INF • R/L • 6-1 • 185 • RFR • RS}}$ 

SAN DIEGO, CALIF. (CHRISTIAN HS)

### **SEASON HIGHS**

Hits: 3 (4x, last 4/2 at DBU) Runs: 3 (at Kansas 3/30)

Doubles: 1(3x, last 3/30 at Kansas)

Triples: 1(3/30 at Kansas)

Homers: N/A

RBI: 5 (2/22 vs. Cornell) Walks: 3 (3/10 vs. Nebraska) Steals: 1 (4/2 at DBU)

Hitting Streak: 9 games (3/26-pres) On-Base Streak: 9 games (3/26-pres)

### **CAREER HIGHS**

Hits: 3 (3x, last 4/2/19 at DBU) Runs: 3 (3/30/19 at Kansas)

Doubles: 1(3x, last 3/30/19 at Kansas)

Triples: 1 (3/30/19 at Kansas)

Homers: N/A

RBI: 5 (2/22/19 vs. Cornell) Walks:3 (3/10/19 vs. Nebraska) Steals: 1(4/2/19 at DBU)

Hitting Streak: 9 games (3/26/19-pres) On-Base Streak: 9 games (3/26/19-pres)

2019	9 GAME-BY-G <i>I</i>	AME																		
			#3	7 W	ehse	ner, C	hase	- 30	gam	es (A	II gar	nes)								
Date Feb 15 Feb 16 Feb 16 Feb 27 Feb 23 Feb 24 Feb 26 Mar 01 Mar 02 Mar 03 Mar 09 Mar 109	Opponent HOLY CROSS HOLY CROSS-1 HOLY CROSS-2 HOLY CROSS-2 HOLY CROSS CORNELL CORNELL CORNELL DALLAS BAPTIST VS Texas A&M VS Rice VS Texas State NEBRASKA NEBRASKA NEBRASKA ABILENE CHRISTIAN	Pos ph/1b 1b *1b *1b *1b *1b *1b *1b *1b *1b *1	<b>AB</b> 1 2 5 4 4 4 5 4 3 4 3 2 3	R 0 1 1 0 1 0 1 0 1 0 1 0 1 0 1 0 1 0 1	H 0 0 1 0 3 2 2 2 0 1 0 2 0 0 1	RBI 0 0 0 0 5 0 0 0 0 0 0 0 0 0 0 0 0 0 0	2B 0 0 0 0 0 0 0 0 0	3B 0 0 0 0 0 0 0 0 0 0 0 0 0 0 0 0 0 0 0	HR 0 0 0 0 0 0 0 0 0 0 0 0 0 0 0 0 0 0 0	es (A BB 0 1 0 0 1 0 0 0 0 0 0 0 0 0 0 0 0 0	SB 0 0 0 0 0 0 0 0 0 0 0 0 0 0 0 0 0 0 0	CS HB 0 0 0 0 0 0 0 0 0 0 0 0 0 0 0 0 0 0 0	P SAC 00 00 00 00 00 00 00 00 00 00 00 00 00 00	<b>SF</b> 0 0 0 0 0 0 0 0 0 0 0 0 0 0 0 0 0 0 0	GDP 0 0 0 0 0 0 0 0 0 0	K001201010110100	PO 1 65 13 66 7 7 8 3 9 7 6 8 11	A 0 0 0 0 0 0 0 0 1 0 1 0 1 0	E 0 0 0 0 0 0 0 0 0 0 0 0 0 0 0 0 0 0 0	Avg .000 .000 .125 .083 .250 .300 .320 .345 .312 .306 .282 .306 .282 .283 .271
Mar 15 Mar 16 Mar 17 Mar 22 Mar 23 Mar 24 Mar 26 Mar 27 Mar 30 Mar 30 Mar 30 Mar 31 Apr 02 Apr 05 Apr 06 Apr 09 Totals	CAL POLY CAL POLY CAL POLY CAL POLY WEST VIRGINIA WEST VIRGINIA WEST VIRGINIA TEXAS SOUTHERN TEXAS SOUTHERN at Kansas-1 at Kansas-2 at Kansas at Dallas Baptist TEXAS TEXAS at UT Arlington	*1b *1b *1b *1b *1b *1b *1b *1b *1b *1b	3 2 4 4 4 4 4 5 3 4 4 5 108	0 0 0 1 1 0 0 0 1 3 1 1 1 1 0	00 1 1 3 0 1 1 2 3 1 3 2 3 6	0 0 1 0 1 0 0 0 0 0 0 0	0 0 0 0 0 0 0 0 0 0 0 0 0 0 0 0 0 0 0	000000000000000000000000000000000000000	000000000000000000000000000000000000000	0 1 0 0 0 0 1 1 0 0 0 1 0 0 0 1	000000000000000000000000000000000000000	0 0 0 0 0 0 0 0 0 0 0 0 0 0 0 0 0 0 0 0	00 0 00 0 00 0 00 0 00 0 00 0 00 0 00	000000000000000000000000000000000000000	000000000000000000000000000000000000000	1 1 0 1 0 1 0 0 0 0 0 2 0 1 1 8	14 8 4 15 8 5 10 2 6 9 10 9 5 14 228	1 2 0 0 0 0 0 1 1 1 1 1 2 0 0	000000000000000000000000000000000000000	259 250 250 250 270 264 263 266 277 299 293 316 313 330 333

On base pct. .395 • Slugging pct. .380

WEHSE	VER'S (	CAREE	R STA	TS																		
Season	AVG.	GP-GS	AB	R	Н	2B	3B	HR	RBI	SLG%	BB	HBP	SO	GDP	OB%	SF	SH	SB	PO	Α	Е	FLD%
2019	.333	30-28	108	21	36	3	1	0	10	.380	10	1	18	0	.395	0	3	1	228	15	0	1.000
CAREER	.333	30-28	108	21	36	3	1	0	10	.380	10	1	18	0	.395	0	3	1	228	15	0	1.000



33 — DAVIS WENDZEL
INF • R/R • 6-0 • 205 • JR • 2L
SAN CLEMENTE, CALIF.
(J SERRA HS)

Hits: 3 (5x, last 4/6 vs. Texas)
Runs: 3 (3x, last 2/24 vs. Cornell)
Doubles: 2 (2x, last 2/24 vs. Cornell)

Triples: N/A

Homers: 2 (2/26 vs. DBU) RBI: 4 (3/17 vs. Cal Poly)

Walks: 2 4x (last 3/26 vs. Texas Southern) Steals: 2 (2x, last 3/15 vs. Cal Poly) Hitting Streak: 9 games (Feb. 15-March 1) On-Base Streak: 11 games (March 22-pres)

### **CAREER HIGHS**

Hits: 4 (5-10-17 vs. PVAMU)

Runs: 3 (5x, last 2-24-19 vs. Cornell)

Doubles: 2 (5x, last 2-24-19 vs. Cornell)

Triples: 1 (3x, last 5-8-18 vs. PVAMU)

Homers: 2 (2x, 2-26-19 vs. DBU, 4-22-17 at

TCU)

RBI: 5 (4-28-18 at KSU)

Walks: 3 (2x, last 4-20-18 vs.TCU) Steals: 2 (2x, last 3/15/19 vs. Cal Poly) Hitting Streak: 17 (April 13-May 13, 2018) On-Base Streak: 37 (March 10-May 13, 2018)

### 2019 GAME-BY-GAME

			7	733 V	Vend	izei, L	avis	- 31 (	game	s (Al	I gam	ies)									
Date	Opponent	Pos	AB	R	Н	RBI	2B	3B	HR	ВВ	SB	cs	НВР	SAC	SF	GDP	K	РО	Α	Е	Avg
Feb 15	HÖLY CROSS	*3b/ss	4	3	3	2	1	0	0	2	0	0	0	0	0	0	0	2	2	0	.75Ŏ
Feb 16	HOLY CROSS-1	*3b	5	0	_ 1	0	0	0	0	0	1	0	_ 1	0	0	0	1	0	1	0	.444
Feb 16	HOLY CROSS-2	*3b	4	1	2	2	0	0	0	0	0	0	0	0	1	0	0	0	1	0	.462
Feb 17	HOLY CROSS	*3b/ss	4	- 1	- 1	- 1	- 1	0	0	1	0	0	0	0	0	0	0	0	5	0	.412
Feb 22	CORNELL	*3b/ss	3	3	3	0	0	0	0	2	1	0	1	0	0	0	0	0	1	0	.500
Feb 23	CORNELL	*3b	3	0	2	- 1	2	0	0	1	- 1	0	1	0	0	0	0	1	1	0	.522
Feb 24	CORNELL	*3b	4	3	2	1	2	0	0	0	2	0	1	0	0	0	0	0	0	0	.519
Feb 26	DALLAS BAPTIST	*3b	4	2	2	3	0	0	2	1	0	0	0	0	0	0	1	0	2	0	.516
Mar 01	vs Texas A&M	*3b	3	0	2	2	0	0	0	0	1	0	0	0	_1	0	1	0	2	0	.529
Mar 02	vs Rice	*3b	4	0	0	0	0	0	0	0	0	0	0	0	0	0	3	1	3	0	.474
Mar 03	vs Texas State	*3b	5	- 1	2	1	- 1	0	0	0	0	0	0	0	0	0	1	1	2	0	.465
Mar 08	NEBRASKA	*3b	4	0	- 1	0	0	0	0	0	0	0	0	0	0	0	1	0	3	0	.447
Mar 09	NEBRASKA	*3b	4	0	- 1	0	Ō	0	0	0	0	0	0	0	0	0	0	3	2	0	.431
Mar 10	NEBRASKA	*3b	4	- 1	- 1	1	Ò	Ō	Q	Q	Q	Ō	1	0	0	0	2	2	3	0	.418
Mar 13	ABILENE CHRISTIAN	*3b	4	- 1	1	Ü	1	0	0	0	Ū	0	0	0	0	0	1	1	3	Ü	.407
Mar 15	CAL POLY	*3b	3	1	- 1	0	Ō	Ō	Q	1	2	Ō	Ó	0	0	Ó	1	1	1	0	.403
Mar 16	CAL POLY	*3b	3	0	1	0	0	0	0	0	Ü	0	1	0	0	1	0	1	3	Ü	.400
Mar 17	CAL POLY	*3b/ss	5	2	3	4	Ō	Ō	1	Q	Q	Ō	0	0	0	0	Ō	Q	4	0	.414
Mar 19	at Sam Houston State	*3b	5	Q	Q	Q	Q	Q	Q	0	Q	Q	Q	Q	Ó	Q	2	Q	1	Q	.387
Mar 22	WEST VIRGINIA	*3b	4	0	1	2	Ö	0	0	Q	Ō	0	0	0	1	0	1	2	2	0	.380
Mar 23	WEST VIRGINIA	*3b	4	2	2	1	1	Ŏ	Ŏ	1	1	Ŏ	Q	Ŏ	Ŏ	Ŏ	Ŏ	2	5	0	.386
Mar 24	WEST VIRGINIA	*3b	2	1	Ų	0	Ũ	Ũ	Ū	2	Ũ	Ü	1	Ū	Ũ	Ü	Ų	Ū	1	0	.376
Mar 26	TEXAS SOUTHERN	*3b	3	2	1	Q	Ŏ	Ŏ	Ŏ	2	Ŏ	Q	Q	Q	Õ	Q	1	Ŏ	Q	Ŏ	.375
Mar 27	TEXAS SOUTHERN	*3b	4	Ö	3	0	0	0	0	1	Ö	0	1	0	0	Ó	0	0	1	0	.391
Mar 30	at Kansas-1	*3b	3	- 1	2	Q	Ŏ	Ŏ	Q	2	1	Q	Õ	Q	Õ	1	0	Ŏ	1	Ŏ	.400
Mar 30	at Kansas-2	*3b	4	1	- 1	- 1	Q	Ŏ	1	1	Ŏ	Ŏ	Q	Q	Õ	Ŏ	1	Q	1	0	.394
Mar 31	at Kansas	*3b	4	Ü	1	1	1	Ü	Ü	Ü	Ų	Ü	1	Ü	Ü	Ü	Ü	2	Ų	0	.388
Apr 02	at Dallas Baptist	*3b	3	Q	Q	Q	Q	Ŏ	Ŏ	2	1	Ŏ	Q	Q	Õ	Ŏ	2	2	1	Q	.377
Apr 05	TEXAS	*3b	3	1	2	1	1	Ü	Ü	1	Ū	Ų	1	Ü	Ü	Ü	1	1	4	1	.385
Apr 06	TEXAS	*3b	5	2	3	2	- 1	Õ	0	Q	0	1	0	0	0	Ŏ	1	Q	1	0	.395
<u>Apr 09</u>	at UT Arlington	*3b	6	0	1	0	1_	0	<u> 0</u>	1_	0	<u> </u>	0	0	0	0	3	1	3	<u> 0</u>	.383
Totals		31gs	120	29	46	26	13	0	4	21	11	- 1	10	0	3	2	24	23	60	- 1	.383

On base pct. .500 • Slugging pct. .592

WENDZE	EL'S C	AREER S	STAT	S																		
Season	AVG.	GP-GS	AB	R	Н	2B	3B	HR	RBI	SLG%	BB	HBP	SO	GDP	OB%	SF	SH	SB	PO	Α	E	FLD%
2017	.301	50-47	153	34	46	7	2	8	30	.529	30	4	22	3	.428	0	6	0	77	43	7	.945
2018	.310	58-58	216	38	67	22	1	8	49	.532	39	12	40	2	.435	4	0	4	37	69	3	.972
2019	.383	31-31	120	29	46	13	0	4	26	.592	21	10	24	2	.500	3	0	11	23	60	1	.988
CAREER	.325	139-136	489	101	159	42	3	20	105	.546	90	26	86	7	.449	7	6	15	137	172	11	.966

2019 GAME-RY-GAME



24 — JIMMY WINSTON RHP • B/R • 6-4 • 200 • RSO • 1L HOUSTON, TEXAS (LAMAR HS)

### **SEASON HIGHS**

Relief Innings: 4.0 vs. Holy Cross 2-16 (Gm 1) Starter Innings: 7.0 at Kansas 3-30 (Gm 2)

Strikeouts: 5 (at Kansas 3-30)

Scoreless Appearance Streak: 7 appearances

(12.0) (Feb. 22-March 16)

Winning Streak: 3 games (3/23-pres)

### **CAREER HIGHS**

Relief Innings: 4.0 vs. Holy Cross (2-16-19,

Gm 1)

Starter Innings: 7.0 at Kansas 3-30-19 (Gm 2)

Strikeouts: 5 (at Kansas 3-30-19)

Scoreless Appearance Streak: 7 appearances

(12.0 inn) (Feb. 22, 2019-March 16) Winning Streak: 3 games (3/23/19-pres)

-0.0	G/IIIIE E I	741171																		
			#2	4 W	insto	n, Ji	mmy	- 12 a	ppear	ance	s (All	game	s)							
Date Feb 16	Opponent HOLY CROSS-1	GS	IP 4.0	н 4	<b>R</b> 1	ER 1	вв 1	<b>so</b> 3	<b>2B</b> 1	<b>3B</b> 0	HR 1	<b>WP</b> 0	<b>BK</b> 0	<b>HBP</b> 0	<b>IBB</b> 0	Score 8-5	<b>W-L</b> 0-0	Sv 0	ERA 2.25	NP 60
Feb 22 Feb 24	CORNELL CORNELL		1.0	1	0	0	0	1	0	0	0	1	0	0	0	17-0 12-4	0-0 0-0	0	1.80	12 22
Feb 26	DALLAS RAPTIST		1.0	1	Λ	Λ	Λ	1	Λ	Λ	Λ	Λ	Λ	Λ	Λ	10-4	0-0	Λ	1 29	13

Date	Opponent	GS	IP	н	ĸ	EK	BB	30	ZB	3B	пĸ	WP	BN	пвр	IBB	Score	W-L	٥v	EKA	NP
Feb 16	HÖLY CROSS-1		4.0	4	1	1	1	3	1	0	1	0	0	0	0	8-5	0-0	0	2.25	60
Feb 22	CORNELL		1.0	1	0	0	0	1	0	0	0	1	0	0	0	17-0	0-0	0	1.80	12
Feb 24	CORNELL		1.0	1	0	0	0	1	1	0	0	0	0	- 1	0	12-4	0-0	0	1.50	22
Feb 26	DALLAS BAPTIST		1.0	1	0	0	0	1	0	0	0	0	0	0	0	10-4	0-0	0	1.29	13
Mar 01	vs Texas A&M		3.0	1	0	0	1	3	1	0	0	0	0	1	0	2-5	0-0	0	0.90	45
Mar 03	vs Texas State		1.2	1	0	0	0	0	0	0	0	0	0	0	0	5-4	0-0	0	0.77	15
Mar 08	NEBRASKA		0.2	0	0	0	0	1	0	0	0	0	0	1	0	4-12	0-0	0	0.73	14
Mar 10	NEBRAŠKA		3.0	3	0	0	2	3	0	0	0	1	0	1	0	10-3	1-0	0	0.59	45
Mar 16	CAL POLY	*	4.0	4	1	1	3	0	0	0	0	0	1	0	0	1-3	1-0	0	0.93	72
Mar 23	WEST VIRGINIA	*	6.0	2	0	0	1	4	0	0	0	0	0	0	0	12-0	2-0	0	0.71	63
Mar 30	at Kansas-2	*	7.0	3	Ó	Ó	2	5	Ó	Ó	Ó	0	Ó	1	0	8-0	3-0	Ó	0.56	80
Apr 05	TEXAS	*	5.2	6	4	2	3	4	3	0	1	1	0	0	0	6-5	3-0	0	0.95	98
Totals		4	38.0	27	6	4	13	26	6	0	2	3	1	- 5	0	95-45	3-0	0	0.95	

WINSTO	IN'S CA	REER	STATS																			
Season	ERA	W-L	APP-GS	CG	SHO	SV	IP	Н	R	ER	BB	SO	2B	3B	HR	BF	B/AVG	WP	HBP	BK	SFA	SHA
2018	2.25	2-0	11-2	0	0	0	20.0	17	6	5	9	12	3	0	1	83	.236	1	1	0	1	0
2019	0.95	3-0	12-4	0	0	0	38.0	27	6	4	13	26	6	0	2	149	.206	3	5	1	0	0
Career	1.40	5-0	23-6	0	0	0	58	44	12	9	22	38	9	0	3	232	.217	4	6	1	1	0

### **GAME BY GAME**

### #55 Gilbert, William - 3 appearances (All games)

Date	Opponent	GS	IP	Н	R	ER	BB	so	2B	3B	HR	WP	BK	HBP	IBB	Score	W-L	Sv	ERA	NP
Feb 15	HÖLY CROSS		1.0	1	0	0	0	2	0	0	0	1	0	0	0	12-0	0-0	0	0.00	29
Mar 08	NEBRASKA		0.1	1	3	3	3	0	0	0	1	0	0	0	0	4-12	0-0	0	20.25	18
Mar 26	TEXAS SOUTHERN		1.0	0	0	0	2	2	0	0	0	1	0	0	0	13-3	0-0	0	11.57	20
Totals		0	2.1	2	3	3	5	4	0	0	1	2	0	0	0	29-15	0-0	0	11.57	_

### #35 Helmer, Brooks - 2 games (All games)

Date	Opponent	Pos	AB	R	Н	RBI	2B	3B	HR	BB	SB	CS	HBP	SAC	SF	GDP	K	PO	Α	Ε	Avg
Mar 17	CÄL POLY	ph/1b	1	0	0	0	0	0	0	0	0	0	0	0	0	0	1	0	0	0	.00Ŏ
Apr 02	at Dallas Baptist	þ	0	0	0	0	0	0	0	0	0	0	0	0	0	0	0	0	1	0	.000
Totals		0as	1	0	0	0	0	0	0	0	0	0	0	0	0	0	1	0	1	0	.000

On base pct. .000 • Slugging pct. .000

### #35 Helmer, Brooks - 4 appearances (All games)

Date	Opponent	GS	IP	Н	R	ER	BB	so	2B	3B	HR	WP	BK	HBP	IBB	Score	W-L	Sv	ERA	NP
Mar 23	WĖST VIRGINIA		1.0	0	0	0	0	0	0	0	0	0	0	0	0	12-0	0-0	0	0.00	8
Mar 26	TEXAS SOUTHERN		1.0	0	0	0	0	2	0	0	0	0	0	0	0	13-3	0-0	0	0.00	14
Apr 02	at Dallas Baptist		2.0	2	1	1	2	1	0	0	1	0	0	0	0	5-1	1-0	0	2.25	28
Apr 09	at UT Arlington		0.0	2	1	1	2	0	1	0	0	0	0	0	0	1-2	1-1	0	4.50	19
Totals	•	0	4.0	4	2	2	4	3	1	0	1	0	0	0	0	31-6	1-1	0	4.50	-

### #22 Helton, Blake - 4 games (All games)

Date	Opponent	Pos	AB	R	Н	RBI	2B	3B	HR	BB	SB	CS	HBP	SAC	SF	GDP	K	PO	Α	Ε	Avg
Mar 08	NEBRASKA	р	0	0	0	0	0	0	0	0	0	0	0	0	0	0	0	0	1	0	.00Ŏ
Mar 24	WEST VIRGINIA	þ	0	0	0	0	0	0	0	0	0	0	0	0	0	0	0	0	1	0	.000
Mar 27	TEXAS SOUTHERN	þ	0	0	0	0	0	0	0	0	0	0	0	0	0	0	0	0	2	0	.000
Mar 31	at Kansas	p	0	0	0	0	0	0	0	0	0	0	0	0	0	0	0	0	1	0	.000
Totals		0gs	0	0	0	0	0	0	0	0	0	0	0	0	0	0	0	0	5	0	.000

On base pct. .000 • Slugging pct. .000

### #22 Helton, Blake - 7 appearances (All games)

Date	Opponent	GS	IP	Н	R	ER	ВВ	SO	2B	3B	HR	WP	BK	HBP	IBB	Score	W-L	Sv	ERA	NP
Feb 22	CÖRNELL		1.0	0	0	0	0	0	0	0	0	0	0	0	0	17-0	0-0	0	0.00	10
Mar 08	NEBRASKA		2.0	4	2	2	0	1	0	1	0	0	0	0	0	4-12	0-0	0	6.00	29
Mar 13	ABILENE CHRISTIAN		3.0	1	0	0	1	1	0	0	0	0	0	0	0	6-3	0-0	0	3.00	33
Mar 17	CAL POLY		4.0	2	0	0	3	0	0	0	0	0	0	0	0	14-3	1-0	0	1.80	56
Mar 24	WEST VIRGINIA		2.1	2	0	0	0	2	0	0	0	1	0	0	0	10-4	1-0	0	1.46	34
Mar 27	TEXAS SOUTHERN		4.0	3	2	1	0	3	0	0	0	0	0	0	0	3-2	1-0	0	1.65	47
Mar 31	at Kansas		2.0	5	4	2	1	0	1	0	1	1	0	0	0	7-12	1-1	0	2.45	41
Totals		0	18.1	17	- 8	5	5	7	1	1	1	2	0	0	0	61-36	1-1	0	2.45	_

### #11 Martinez, Ricky - 7 games (All games)

Date	Opponent	Pos	AB	R	H	RBI	2B	3B	HR	BB	SB	CS	HBP	SAC	SF	GDP	K	PO	A	E	Avg
Feb 15	HOLY CROSS	ph/3b	Ŏ	Ŏ	Ŏ	Ŏ	Ŭ	Ŏ	Ŭ	ļ	Ŏ	Ŭ	Ŏ	Ŏ	Ŏ	Ŏ	Ŏ	Ŭ	Ŏ	Ŏ	.000
Feb 17	HOLY CROSS	3b	Ų	Ų	Ų	Ũ	Ũ	Ũ	Ũ	Ũ	Ũ	Ų	Ų	Ũ	Ų	Ų	Ų	Q	Ū	Ũ	.000
Feb 22	CORNELL	ph/3b	0	0	0	0	0	0	0	0	0	0	1	0	0	0	0	0	0	0	.000
Feb 24	CORNELL	*dh	4	0	2	1	1	0	0	0	0	0	0	0	0	0	0	0	0	0	.500
Mar 01	vs Texas A&M	ph/of	3	0	0	0	0	0	0	0	0	0	0	0	0	0	3	2	0	0	.286
Mar 03	vs Texas State	*of	3	0	0	0	0	0	0	0	0	0	0	0	0	1	1	0	0	0	.200
<u>Mar 16</u>	CAL POLY	ph	1	0	0	0	0	0	0	0	0	0	0	0	0	0	0	0	0	0	.182
Totals		2gs	11	0	2	1	1	0	0	1	0	0	1	0	0	1	4	2	0	0	.182

On base pct. .308 • Slugging pct. .273

### **GAME BY GAME**

### #20 Raguse, T.J. - 4 games (All games)

Date	Opponent	Pos	AB	R	Н	RBI	2B	3B	HR	ВВ	SB	CS	HBP	SAC	SF	GDP	K	PO	Α	Ε	Avg
Feb 16	HÖLY CROSS-1	*dh	1	0	0	0	0	0	0	0	0	1	1	0	0	0	1	0	0	0	.00ŏ
Feb 22	CORNELL	ph	1	0	0	0	0	0	0	0	0	0	0	0	0	0	0	0	0	0	.000
Mar 03	vs Texas State	ph	1	0	0	0	0	0	0	0	0	0	0	0	0	0	1	0	0	0	.000
<u>Mar 19</u>	at Sam Houston State	*dh	1	0	0	0	0	0	0	0	0	0	0	0	0	0	1	0	0	0	.000
Totals		2gs	4	0	0	0	0	0	0	0	0	1	1	0	0	0	3	0	0	0	.000

On base pct. .200 • Slugging pct. .000

### #13 Seay, Hunter - 5 games (All games)

Date	Opponent	Pos	AB	R	Н	RBI	2B	3B	HR	ВВ	SB	CS	HBP	SAC	SF	GDP	K	PO	Α	Ε	Avg
Feb 15	HOLY CROSS	ph/of	1	0	0	0	0	0	0	0	0	0	0	0	0	0	1	0	0	0	.00Ō
Feb 16	HOLY CROSS-2	ph	1	0	0	0	0	0	0	0	0	0	0	0	0	0	1	0	0	0	.000
Feb 24	CORNELL	þh	1	0	0	0	0	0	0	0	0	0	0	0	0	0	0	0	0	0	.000
Mar 17	CAL POLY	ph/of	1	0	1	0	0	0	0	0	0	0	0	0	0	0	0	1	0	0	.250
Mar 24	WEST VIRGINIA	pr	0	1	0	0	0	0	0	0	0	0	0	0	0	0	0	0	0	0	.250
Totals		0gs	4	1	1	0	0	0	0	0	0	0	0	0	0	0	2	1	0	0	.250

On base pct. .250 • Slugging pct. .250

### #36 Segner, Ryan - 1 game (All games)

Date	Opponent	Pos	AB	R	Н	RBI	2B	3B	HR	BB	SB	CS	HBP	SAC	SF	GDP	K	PO	Α	Ε	Avg
Mar 19	at Sam Houston State	р	0	0	0	0	0	0	0	0	0	0	0	0	0	0	0	0	1	0	.00ŏ
Totals		0as	0	0	0	0	0	0	0	0	0	0	0	0	0	0	0	0	1	0	.000

On base pct. .000 • Slugging pct. .000

### #36 Segner, Ryan - 3 appearances (All games)

Date Feb 22	Opponent CORNELL	GS	I <b>P</b> 1.0	H ()	<b>R</b> 0	ER ()	BB ()	so 1	<b>2B</b>	3B ()	<b>HR</b> ()	<b>WP</b> ()	<b>BK</b> ()	HBP ()	IBB ()	Score 17-0	<b>W-L</b> 0-0	Sv ()	<b>ERA</b> 0.00	<b>NP</b> 16
Mar 08	NEBRASKA		0.2	Ŏ	Ŏ	Ŏ	Ŏ	1	Ŏ	Ŏ	Ŏ	Ŏ	Ŏ	Ŏ	Ŏ	4-12	Ŏ-Ŏ	Ŏ	0.00	7
Mar 19	at Sam Houston State		1.0	3	4	4	0	0	0	1	0	0	0	1	0	7-8	0-0	0	13.50	27
Totals		0	2.2	3	4	4	0	2	0	1	0	0	0	1	0	28-20	0-0	0	13.50	_

### #29 Walsh, Jake - 1 game (All games)

Date	Opponent	Pos	AB	R	Н	RBI	2B	3B	HR	BB	SB	CS	HBP :	SAC	SF	GDP	K	РО	Α	Ε	Avg
Feb 22	CÖRNELL	ph/c	1	0	0	0	0	0	0	0	0	0	0	0	0	0	0	1	0	0	.000
Totals		Oas	1	0	0	0	0	0	0	0	0	0	0	0	0	0	0	1	0	$\overline{}$	000

On base pct. .000 • Slugging pct. .000

### **LAST FIVE GAMES**

Record: 2-3 Home: 1-1 Away: 1-2 Big 12: 1-2

Player	avg	gp-gs	ab	r	h	2b	3b	hr	rbi	tb	slg%	bb	hp	so g	gdp	ob%	sf	sh	sb-att	ро	а	e fld%
37 Wehsener, Chase	.476	5-5	21	4	10	0	0	0	0	10	.476	2	0	6	0	.522	0	0	1-1	47	4	0 1.000
33 Wendzel, Davis	.333	5-5	21	3	7	4	0	0	4	11	.524	4	2	7	0	.481	0	0	1-2	6	9	1 .938
50 Mueller, Mack	.333	1-1	3	1	1	1	0	0	0	2	.667	0	0	0	0	.333	0	0	0-0	1	0	1 .500
23 Langeliers, Shea	.300	5-5	20	2	6	0	0	1	2	9	.450	3	0	3	0	.391	0	1	0-0	35	9	0 1.000
25 Thomas, Andy	.280	5-5	25	1	7	1	0	0	2	8	.320	1	0	6	0	.308	0	0	0-0	0	0	0 .000
2 Loftin, Nick	.250	5-5	24	4	6	1	0	1	4	10	.417	0	2	0	1	.296	1	0	0-0	10	15	2 .926
9 Downey, Davion	.235	5-4	17	1	4	0	0	1	4	7	.412	2	1	5	0	.350	0	1	0-0	9	1	0 1.000
21 Cunningham, Richard	.227	5-5	22	5	5	0	1	0	4	7	.318	2	2	4	0	.346	0	1	1-1	10	0	0 1.000
1 Haring, Cole	.200	5-5	20	1	4	1	1	0	2	7	.350	3	0	5	0	.304	0	0	0-0	13	0	0 1.000
14 Bissonette, Josh	.158	5-5	19	3	3	0	0	0	1	3	.158	4	0	4	1	.304	0	0	0-0	10	13	0 1.000
Totals	.276	5	192	25	53	8	2	3	23	74	.385	21	7	40	2	.367	1	3	3-4	141	55	6 .970
Opponents	.265	5	185	28	49	16	1	4	26	79	.427	32	3	39	4	.380	1	2	0-0	145	42	7 .964

LOB - Team (54), Opp (54). DPs turned - Team (5), Opp (2). IBB - Team (2), Cunningham,R 1, Wendzel 1, Opp (2).

### (Last Five Games Sorted by Earned run avg)

Player	era	w-l	app g	s	сg	sho	sv	ip	h	r	er	bb	so	2b	3b	hr	b/avg	wp	hp	bk s	sfa s	sha_
15 Hill, Kyle	0.00	0-0	4	0	0	0/0	0	5.0	3	0	0	3	7	2	0	0	.167	0	0	0	0	0
28 Kettler, Hayden	0.00	0-0	1	1	0	0/0	0	2.0	2	0	0	3	1	2	0	0	.250	0	0	0	0	0
10 Leckich, Ryan	1.69	0-0	4	0	0	0/0	0	5.1	6	1	1	2	5	2	1	0	.273	0	0	0	0	1
41 Boyd, Luke	2.84	1-0	4	0	0	0/0	0	6.1	4	3	2	3	7	2	0	0	.190	0	0	0	0	0
24 Winston, Jimmy	3.18	0-0	1	1	0	0/0	0	5.2	6	4	2	3	4	3	0	1	.273	1	0	0	0	0
30 Ashkinos, Jacob	4.50	0-1	3	2	0	0/0	0	6.0	3	3	3	6	2	0	0	0	.143	0	1	0	0	0
31 Caruso, Daniel	5.40	0-0	3	0	0	0/0	0	3.1	4	2	2	3	2	1	0	0	.286	0	1	0	0	0
40 Dickens, Paul	6.35	0-0	1	1	0	0/0	0	5.2	7	4	4	2	5	0	0	1	.292	0	0	0	0	0
22 Helton, Blake	9.00	0-1	1	0	0	0/0	0	2.0	5	4	2	1	0	1	0	1	.556	1	0	0	1	1
35 Helmer, Brooks	9.00	1-1	2	0	0	0/0	0	2.0	4	2	2	4	1	1	0	1	.400	0	0	0	0	0
16 Thomas, Tyler	12.27	0-0	2	0	0	0/0	0	3.2	5	5	5	2	5	2	0	0	.313	1	1	0	0	0
Totals	4.40	2-3	5	5	0	0/0	0	47.0	49	28	23	32	39	16	1	4	.265	3	3	0	1	2
Opponents	4.28	3-2	5	5	0	0/0	1	48.1	53	25	23	21	40	8	2	3	.276	5	7	1	1	3

PB - Team (0), Opp (1). Pickoffs - Team (1), Langeliers 1.

### LAST 10 GAMES

Record: 7-3 Home: 4-1 Away: 3-2 Big 12: 4-2

Player	avg	gp-gs	ab	r	h	2b	3b	hr	rbi	tb	slg%	bb	hp	so g	gdp	ob%	sf	sh	sb-att	ро	а	e i	fld%
37 Wehsener, Chase	.425	10-10	40	8	17	1	1	0	1	20	.500	4	1	7	0	.489	0	1	1-2	78	7	0	1.000
2 Loftin, Nick	.383	10-10	47	12	18	3	0	2	12	27	.574	3	2	1	1	.434	1	1	2-4	16	26	4	.913
33 Wendzel, Davis	.378	10-10	37	8	14	4	0	1	5	21	.568	12	4	9	1	.566	0	0	2-3	6	13	1	.950
25 Thomas, Andy	.341	10-10	44	6	15	4	0	1	9	22	.500	5	0	9	1	.400	1	0	0-0	0	0	0	.000
21 Cunningham, Richard	.283	10-10	46	10	13	0	1	2	11	21	.457	3	4	5	2	.377	0	1	1-1	23	0	0	1.000
1 Haring, Cole	.250	10-10	40	4	10	1	1	1	8	16	.400	6	0	9	0	.348	0	0	0-1	21	0	0	1.000
23 Langeliers, Shea	.214	10-10	42	6	9	1	0	1	5	13	.310	6	0	8	0	.313	0	1	1-1	88	18	0	1.000
14 Bissonette, Josh	.205	10-10	39	6	8	0	0	0	4	8	.205	6	0	6	2	.304	1	0	0-0	22	27	0	1.000
3 Bertelsman, Ryan	1.000	1-0	2	0	2	0	0	0	1	2	1.000	0	0	0	0	1.000	0	0	0-0	0	0	0	.000
9 Downey, Davion	.226	10-9	31	5	7	2	1	1	8	14	.452	8	2	10	1	.415	0	1	0-0	18	1	0	1.000
50 Mueller, Mack	.200	2-1	5	1	1	1	0	0	0	2	.400	0	0	2	0	.200	0	0	0-0	2	0	1	.667
45 Weaver, Cole	.000	1-0	0	0	0	0	0	0	0	0	.000	0	0	0	0	.000	0	0	0-0	0	0	0	.000
13 Seay, Hunter	.000	1-0	0	1	0	0	0	0	0	0	.000	0	0	0	0	.000	0	0	0-0	0	0	0	.000
Totals	.306	10	373	67	114	17	4	9	64	166	.445	53	13	66	8	.407	3	5	7-12	276	102	8	.979
Opponents	.217	10	332	39	72	17	1	6	37	109	.328	57	5	91	8	.338	2	4	4-8	277	92	11	.971

LOB - Team (103), Opp (85). DPs turned - Team (9), Opp (8). IBB - Team (6), Wendzel 4, Cunningham, R 1, Haring 1, Opp (2).

### (Last 10 Games Sorted by Earned run avg)

Player	era	w-I	app gs	сg	sho	sv	ip	h	r	er	bb	so	2b	3b	hr	b/avg	wp	hp	bk s	sfa s	<u>:ha</u>
15 Hill, Kyle	0.00	1-0	6 0	0	0/0	1	8.0	4	0	0	3	8	2	0	0	.148	1	0	0	0	1
28 Kettler, Hayden	0.00	0-0	1 1	0	0/0	0	2.0	2	0	0	3	1	2	0	0	.250	0	0	0	0	0
55 Gilbert, William	0.00	0-0	1 0	0	0/0	0	1.0	0	0	0	2	2	0	0	0	.000	1	0	0	0	0
24 Winston, Jimmy	1.42	1-0	2 2	0	0/1	0	12.2	9	4	2	5	9	3	0	1	.200	1	1	0	0	0
41 Boyd, Luke	1.86	2-0	6 0	0	0/0	0	9.2	6	3	2	5	9	2	0	0	.188	0	0	0	0	0
31 Caruso, Daniel	2.16	1-0	5 0	0	0/0	0	8.1	7	2	2	5	7	1	0	0	.219	0	1	0	0	0
30 Ashkinos, Jacob	2.84	0-1	6 2	0	0/1	0	12.2	5	4	4	9	13	0	0	1	.116	1	2	0	0	1
22 Helton, Blake	3.24	0-1	3 0	0	0/0	0	8.1	10	6	3	1	5	1	0	1	.333	2	0	0	1	1
10 Leckich, Ryan	4.50	0-0	6 1	0	0/0	0	8.0	8	4	4	5	9	2	1	0	.258	0	0	0	1	1
40 Dickens, Paul	4.63	1-0	2 2	0	0/0	0	11.2	9	6	6	4	17	0	0	2	.205	0	0	0	0	0
35 Helmer, Brooks	6.00	1-1	3 0	0	0/0	0	3.0	4	2	2	4	3	1	0	1	.308	0	0	0	0	0
16 Thomas, Tyler	9.64	0-0	3 1	0	0/0	0	4.2	6	5	5	6	5	2	0	0	.316	1	1	0	0	0
34 Needham, Anderson	13.50	0-0	1 1	0	0/0	0	2.0	2	3	3	5	3	1	0	0	.400	0	0	0	0	0
Totals	3.23	7-3	10 10	0	1/1	1	92.0	72	39	33	57	91	17	1	6	.217	7	5	0	2	4
Opponents	6.34	3-7	10 10	0	0/0	1	92.1	114	67	65	53	66	17	4	9	.306	7	13	2	3	5

PB - Team (0), Opp (1). Pickoffs - Team (3), Needham 1, Langeliers 1, Helton 1. SBA/ATT - Langeliers (4-8), Leckich (2-2), Needham (0-2), Helton (0-1), Dickens (1-1), Caruso (1-1), Boyd (0-1).

30

### RADIO / TV ROSTER



Jacob Ashkinos RHP • R-So. (1L) R/R • 6-1 • 225 Aledo, Texas (Cisco College)



Ryan Bertelsman

OF • R-So. (1L)

R/R • 6-0 • 195

Friendswood, Texas
(Friendswood HS)

3



Josh Bissonette

IF • Sr. (3L)

R/R • 6-0 • 185

Anaheim Hills, Calif.

(Orange Lutheran HS)



Luke Boyd
RHP • Jr. (2L)
R/R • 6-2 • 180
Ojai, Calif.
(Nordhoff HS)



Cody Bradford

LHP • Jr. (2L)

L/L • 6-3 • 195

Aledo, Texas
(Aledo HS)



Daniel Caruso
RHP • R-So. (1L)
L/R • 6-0 • 160
Los Angeles, Calif.
(Loyola HS)



Richard Cunningham

OF • Jr. (2L)

L/L • 5-10 • 195

Austin, Texas
(Stephen F. Austin HS)



Paul Dickens
LHP • Jr. (TR)
L/L • 6-5 • 225
Fort Worth, Texas
(Navarro College)



Davion Downey

OF • So. (1L)

L/L • 6-O • 200

Bowling Green, Ky.

(Warren East HS)

9

8



Logan Freeman
RHP ● Jr. (TR)
R/R ● 6-1 ● 215
Buffalo, Texas
(McLennan CC)

44



54

22

Collin Garrett
RHP • R-JR. (1L)
R/R • 6-5 • 250
Montgomery, Texas
(Montgomery HS)



William Gilbert
RHP • So. (HS)
R/R • 6-6 • 220
Plano, Texas
(Trinity Christian Academy)



Cole Haring

OF • Sr. (1L)

R/R • 5-10 • 185

Katy, Texas

(McLennan CC)



Kyle Harper
C/1B • R-Fr. (RS)
R/R • 6-0 • 190
Houston, Texas
(Cypress Creek HS)





Blake Helton
RHP • Fr. (HS)
R/R • 6-4 • 175
Austin, Texas
(Lake Travis HS)



Kyle Hill
RHP • Sr. (3V)
R/R • 5·11 • 195
Corpus Christi, Texas
(Calallen HS)



Hayden Kettler
RHP • Jr. (2L)
R/R • 6-2 • 190
Coppell, Texas
(Coppell HS)



Shea Langeliers
C • Jr. (2L)
R/R • 6-0 • 190
Keller, Texas
(Keller HS)

Shea Langeliers
C • Jr. (2L)
C • Jr.



Ryan Leckich

LHP • Jr. (2L)

S/L • 5-10 • 190

Port Neches, Texas
(Neches Groves HS)

2

13

45



Nick Loftin
IF/RHP • So. (1V)
R/R • 6·1 • 165
Corpus Christi, Texas
(W.B. Ray HS)



Ricky Martinez

IF • Fr. (HS)

R/R • 6-0 • 190

Morgan Hill, Calif.
(St. Francis HS)



50

Mack Mueller OF/1B ● Jr. (TR) R/L ● 6-3 ● 225 Abilene, Texas (Cisco College)



Anderson Needham
RHP • Fr. (HS)
R/R • 6-4 • 190
Heath, Texas
(Rockwall Heath HS)



T.J. Raguse

OF • Sr. (3L)

L/L • 6-1 • 205

Georgetown, Texas
(Georgetown HS)



Hunter Seay

OF/LHP • Jr. (2L)

L/L • 6-0 • 180

Keller, Texas
(Keller HS)



Ryan Segner
RHP • Fr. (HS)
R/R • 6-2 • 190
Fredricksburg, Texas
(Fredricksburg HS)



Andy Thomas

C/1B • Jr. (2L)

L/R • 6-2 • 210

Murrieta, Calif.

(Murrieta HS)



Tyler Thomas

LHP • So. (1V)

L/L • 6-1 • 170

Keller, Texas
(Keller HS



 Jake Walsh
 2 €

 C • Fr. (HS)
 R/R • 6-3 • 175

 Carrollton, Texas
 (Trinity Christian HS)



Cole Weaver
IF • Sr. (2L)
L/R • 5-10 • 170
Carlsbad, Calif.
(St. John's)



Chase Wehsener

1B • R-Fr. (HS)

R/L • 6-1 • 185

San Diego, Calif.
(Christian HS)

5



Davis Wendzel

IF • Jr. (2L)

R/R • 6-0 • 205

San Clemente, Calif.

(J Serra Catholic HS)



Branson Wilson
RHP • Fr. (HS)
R/R • 6-3 • 190
Fort Worth, Texas
(Southwest Christian HS)





Steve Rodriguez
Head Coach
Pepperdine, 2001
4th season



37

Jon Strauss
Assistant Coach
Long Beach State, 1996
4th season



33

Mike Taylor
Assistant Coach
Prairie View A&M, 1997
4th season



Ruben Noriega
Assistant Coach
Lindenwood, 2009
4th season

**27**