



Follow Baylor Basketball on Twitter, Instagram and Facebook: @BaylorMBB

# GAME 20

# NR/NR BAYLOR (13-6, 4-2 Big 12) vs. NR/NR OKLAHOMA (15-5, 3-4 Big 12)

Q

Jan. 28, 2019 • 8:05 p.m. CT • Watch: ESPNU and ESPN App • Listen: ESPN Central Texas and Sirius/XM Norman, Okla. • Lloyd Noble Center (11,528) • Social Media: @BaylorMBB | #SicOU| #1TGF

# MEDIA INFORMATION

TV: ESPNU and ESPN App

Talent: Kevin Connors (pxp), Chris Spatola (analyst) BU Radio: Baylor-IMG College / ESPN Central Texas

Talent: John Morris (pxp), Pat Nunley (analyst)

Satellite: XM 381, Internet 972 Social Media: @BaylorMBB | #SicOU | #1TGF All-Time Series Oklahoma leads 45-15

Waco	Oklahoma leads 19-8
Norman	Oklahoma leads 23-5
Neutral	Oklahoma leads 3-2
Drew Era	Oklahoma leads 22-10
First Meeting	1916-17 – OU 42-28 (Norman)
Last Season	1/30/18 — OU 98-96 (Norman)
	2/27/18 — BU 87-64 (Waco)

# 2018-19 SCHEDULE & RESULTS

DATE N6	BU –	OPP –	<b>OPPONENT</b> TEXAS SOUTHERN	TV FSSW-Alt.	<b>TIME</b> L, 69-72
N10	-	-	SOUTHERN <sup>1</sup>	FSSW	W, 80-53
N12	-	-	PRAIRIE VIEW A&M	FSSW-Alt.	W, 91-80
N16	-	-	NICHOLLS STATE <sup>1</sup>	FSSW	W, 81-54
N23	-	-	vs. Ole Miss <sup>2</sup>	CBSSN	L, 70-78
N24	_	_	vs. George Mason <sup>2</sup>	ECTV	W, 72-61
N27	-	_	SOUTH DAKOTA	FSSW+	W, 63-57
D1	-	-	at Wichita State	CBSSN	L, 63-71
D15	_	−/rv	at Arizona	ESPN2	W, 58-49
D18	_	—	STEPHEN F. AUSTIN	FSSW-Alt.	L, 58-59
D21	_	_	OREGON	ESPN2	W, 57-47
D29	-	-	NEW ORLEANS	FSSW+	W, 84-44
J5	_	rv/rv	• at TCU	ESPNU	L, 81-85
J8	_	20/21	<ul> <li>IOWA STATE</li> </ul>	ESPNEWS	W, 73-70
J12	_	7/9	<ul> <li>KANSAS</li> </ul>	ESPN	L, 68-73
J14	_	_	<ul> <li>at Oklahoma State</li> </ul>	ESPNU	W, 73-69
J19	_	8/9	<ul> <li>TEXAS TECH</li> </ul>	ESPN2	W, 73-62
J21	_	_	<ul> <li>at West Virginia</li> </ul>	ESPNU	W, 85-73
J26	_	_	ALABAMA <sup>3</sup>	ESPNU	W, 73-68
J28	-	-	<ul> <li>at Oklahoma</li> </ul>	ESPNU	8 p.m.
F2	_	_	• TCU	ESPNU	7 p.m.
F6	_	_	<ul> <li>at Texas</li> </ul>	LHN	7 p.m.
F9	_	_	<ul> <li>KANSAS STATE</li> </ul>	ESPN/2	5 p.m.
F11	_	_	<ul> <li>OKLAHOMA</li> </ul>	ESPN/2	8 p.m.
F16	_	_	<ul> <li>at Texas Tech</li> </ul>	ESPN/2/U	1 p.m.
F19	_	_	<ul> <li>at Iowa State</li> </ul>	ESPN2/U	8 p.m.
F23	_	-	<ul> <li>WEST VIRGINIA</li> </ul>	ESPN/2/U	1 p.m.
F27	-	-	<ul> <li>TEXAS</li> </ul>	ESPN2/U	8 p.m.
M2	_	_	<ul> <li>at Kansas State</li> </ul>	ESPN2/U	7 p.m.
M6	_	_	<ul> <li>OKLAHOMA STATE</li> </ul>	ESPN2/U	8 p.m.
M9	_	_	<ul> <li>at Kansas</li> </ul>	ESPN/2	1 p.m.
M13-10	6		Big 12 Championship <sup>4</sup>	TBD	TBD

# SCHEDULE KEY

1 – Emerald Coast Classic (Waco, Texas); 2 – Emerald Coast Classic (Niceville, Fla.); 3 – SEC/Big 12 Challenge (Waco, Texas); 4 – Big 12 Championship (Sprint Center; Kansas City, Mo.) Rankings: AP/Coaches; All times Central

# BAYLOR ATHLETICS COMMUNICATIONS DAVID KAYE Assistant AD

254-709-5147 • David\_Kaye@baylor.edu

# **STORY LINES**

- Baylor brings a 4-game winning streak into its 8 p.m. CT Monday game at Oklahoma.
- Monday's game will be televised on ESPNU with Kevin Connors and Chris Spatola on the call.
- Monday is the 61st series meeting. BU trails in the series 15-45, including a 5-23 mark in Norman.
- Baylor is 10-10 in its last 20 games against OU after snapping a 30-game losing streak in the series in 2010.
- Baylor has won 3 of 4 vs. Oklahoma and is looking to win 4 of 5 for the first time in series history.
- BU's last 3 trips to Norman include a 2-point loss in 2016, a 26-point win in 2017 and a 2-point loss in 2018.
- Baylor fell 98-96 in last year's game at OU. BU's 96 points were its most in a loss since Jan. 23, 1995.
  - The Bears split last year's series with an 87-64 win on Feb. 27 Senior Night in Waco.
- BU is coming off a 73-68 win over Alabama, improving to 5-1 in Big 12/SEC Challenge history.
- BU extended its winning streak to 3 straight with an 85-73 win at West Virginia last Monday.
- Prior to the win in Morgantown, BU beat No. 8 Texas Tech (Jan. 19) and won at Oklahoma State (Jan. 14).
- BU is looking to become the first team to win 3 straight Big 12 road games since Kansas started 3-0 on the road in 2018. The last team other than KU to win 3 straight Big 12 road games was OSU in 2017.
- Baylor is shooting 39% (40-of-103; 10.0 made 3FGs/game) from 3-point range in its last 4 games after shooting 29% (99-of-339; 6.6 made 3FGs/game) in its first 15 games.
- In 5 games without **Tristan Clark**, BU is averaging 74.4 ppg, up from 71.4 ppg prior to his injury. The Bears are shooting 3% lower overall without Clark, but they're shooting 7% better from 3-point range.
- Scott Drew is in his 16th season in Waco and is the Bears' all-time wins leader (309-201).
- Baylor returned 3 letterwinners from last year's team, the nation's fewest among Power-5 teams.
- Mario Kegler averaged 17.5 points and 7.0 rebounds last week (18p/7r at WVU; 17p/7r vs. Alabama).
- Makai Mason has scored in double-figures in a career-best 11 straight (16.5 ppg, 32.7 mpg during streak).
- Mason posted a season-high 29 points in last Monday's win at WVU, including 8-of-8 on 2-point FGs.
- King McClure is the lone returning senior, while Clark and Mark Vital are back as sophomores.
- BU added 9 newcomers for 2018-19, including 5 transfers (two Division I, two JuCo, one Division III).
- Clark was ruled out for the season after suffering a left-knee injury in the Jan. 20 win over Iowa State.
- Vital is 1 of 2 players nationally with more offensive than defensive rebounds (73-66; min. 100 rebs.).
- Jared Butler joined the starting lineup with Clark out and is averaging 13.2 ppg and 4.0 apg in 5 starts.
- Butler is shooting 42% on 3FGs (14-of-33) in the last 5 games after 23% (10-of-44) in his first 14 games.
- In conference games, Baylor leads the Big 12 in scoring offense (75.5), offensive efficiency (111.2), offensive reheard not (200) defensive reheard at (200) and and (200) an
- offensive rebound pct. (.399), defensive rebound pct. (.725), rebounding margin (+7.2) and assists (15.5). • BU is 4th nationally in offensive rebounding percentage (38.4), and **Vital** ranks 6th nationally (16.4).
- Baylor is 26-2 when leading at halftime since the start of the 2017-18 season (11-2 this season).
- BU is 81-17 since 2015-16 when leading at any point in the 2nd half of a game (13-2 this season).
- Baylor is 32-34 in Big 12 road games since 2012, second-best in the league behind only Kansas (43-22).
- Drew is coaching his 511th game at Baylor (309-201). His .606 winning percentage is best in BU history.

TEAM INFORMATION LAST GAME STA					TAF	RTE	RS		
<b>BAYLOR</b> (13-6,	4-2 Big 12)	#	Ρ	NAME					MPG
Ranking	NR – AP, NR – Coaches	10	_	Makai Mason		15.5	2.8	2.9	32.1
Head Coach	Scott Drew (Butler, 1993)	3	G	King McClure		10.5	5.5	2.3	29.8
Career Record	329-212 (17th season)	4	F	Mario Kegler	RSo.	9.2	6.2	0.9	27.1
BU Record	309-201 (16th season)	12	G	Jared Butler	Fr.	8.3	2.3	2.4	22.9
vs. Oklahoma	10-22	11	F	Mark Vital	RSo.	5.9	7.3	2.2	26.4
	15-5, 3-4 Big 12)	#	P G	NAME Christian James		<b>PPG</b> 16.8	<b>RPG</b> 7.4	<b>APG</b> 2.0	<b>MPG</b> 32.8
Ranking	NR — AP, NR — Coaches	35		Brady Manek		11.5	6.8	0.7	27.7
Head Coach	Lon Kruger (Kansas State, 1975)	21	F	Kristian Doolittle	Jr.	8.7	6.4	1.0	25.9
Career Record	634-400 (33rd season)	1	G	Rashard Odomes	Sr.	6.8	2.1	1.1	15.6
OU Record vs. BU	155-96 (8th season) 10-7 (8-7 at OU; 2-0 at K-State)	24		Jamal Bieniemy	Fr.	4.4	2.5	2.9	20.8
SID Ben Colo	adelli — bcoldagelli@ou.edu	* -	Blo	cks per game					

# PRONUNCIATIONS John JAKUS JAYK-us Matthew MAYER MYE-er OBIM OKEKE OH-bihm oh-KAY-kay MACIO Teague may-SEE-oh Mark VITAL VYE-tuhl

# PARTICIPATION

**CONSECUTIVE STARTS** 

- 21 Mark Vital
- 19 King McClure
- 16 Makai Mason
- 13 Mario Kegler
- 5 Jared Butler

# CONSECUTIVE GAMES PLAYED

- 68 King McClure
- 44 Mark Vital
- 19 Devonte Bandoo, Jared Butler, Matthew Mayer
- 16 Makai Mason
- 14 Flo Thamba
- 13 Mario Kegler
- 5 Freddie Gillespie

# **CAREER STARTS**

- 66 MaCio Teague (66 at UNC Asheville)
- 53 King McClure
- 46 Makai Mason (30 at Yale)
- 44 Tristan Clark
- 44 Mario Kegler (31 at Mississippi State)
- 37 Mark Vital
- 25 Freddie Gillespie (23 at Carleton)
- 18 Jake Lindsey
- 6 Jared Butler
- 5 Devonte Bandoo
- 1 Darius Allen

# **CAREER GAMES PLAYED (NCAA)**

- 119 King McClure
- 104 Jake Lindsey
- 78 Makai Mason (62 at Yale)
- 67 MaCio Teague (67 at UNC Asheville)
- 52 Mark Vital
- 48 Tristan Clark
- 45 Mario Kegler (32 at Mississippi State)
- 42 Freddie Gillespie (31 at Carleton)
- 34 Davion Mitchell (34 at Auburn)
- 19 Devonte Bandoo, Jared Butler, Matthew Mayer
- 18 Flo Thamba
- 11 Obim Okeke
- 7 Darius Allen

# ON THE CALL

- Monday's game will be broadcast on ESPNU with Kevin Connors and Chris Spatola calling the action.
- Connors is calling his 4th Baylor game, while Spatola is calling his 5th Baylor game this season and 7th overall. The
- pair worked on 3 Baylor games, all of which were BU wins (vs. Iowa State, at Oklahoma State, at West Virginia).

# QUICK HITS

- Baylor beat Alabama to move to 5-1 all-time in Big 12/SEC Challenges, the best record of any team in either league.
- Baylor is one of nine teams to be nationally ranked in each of the last 11 seasons dating back to 2007-08 Baylor, Duke, Gonzaga, Kansas, Kentucky, Louisville, Michigan State, Notre Dame and North Carolina.
- BU is 40-68 against AP-ranked teams since 2007-08 after going 0-27 in Drew's first 4 rebuilding seasons.
- Baylor defeated 7 top-10 teams in the last 3 seasons, including a 6-3 mark vs. top-10 teams in Waco.
- Baylor is 12-22 against AP Top 10 teams since March 2012. BU started the Drew era 1-26 vs. top-10.
- Baylor has won 89% of its games when leading at the half since 2011-12 (144-18).
- Baylor is 184-85 over the last 7 seasons, averaging 24.4 wins per season since 2012.
- Baylor's 184 wins since 2011-12 are second-most in the Big 12 behind only Kansas (226).
- Baylor is 275-132 since 2007-08, the first year Drew's staff had a full allotment of scholarships.
- Baylor has the nation's 11th-longest active streak with at least one 3-point FG made in 888 straight games.

# **SERIES HISTORY VS. OKLAHOMA**

- Baylor trails 15-45 in the all-time series, including a 5-23 mark in Norman and a 10-22 record in the Drew era.
- Baylor's victories over OU in Norman came in 1954, 1977, 2010, 2012 and most recently on Dec. 30, 2016.
- Baylor is 10-10 in its last 20 games against OU after snapping a 30-game losing streak in the series in 2010.
- Both teams have swept the season series 3 times since 2010 (BU in 2010, 2012, 2017; OU in 2013, 2014, 2016).

# DREW ERA HIGHLIGHTS

- Drew is coaching his 511th game at Baylor (309-201). His .606 winning percentage is best in BU history.
- Baylor has a .676 winning percentage (275-132) since Drew's first year with no scholarship restrictions in 2007-08 and a .684 winning percentage (184-85) over the last 7 seasons since 2011-12.
- In Drew's 16 seasons as Baylor head coach, BU has been ranked in 211 of 511 games. Prior to Drew, BU was ranked
- in 2 of 2,197 games over 97 seasons. In 10 seasons since 2008-09, BU has been ranked in 208 of 376 games.
- BU has graduated 91 percent of its scholarship seniors since Drew took over in 2003 (31 of 34).
- In Drew's first 15 seasons at Baylor, 38 players have gone on to professional careers.
- Baylor has won 5 tournament titles under Drew 2007 Paradise Jam, 2011 Las Vegas Classic, 2013 Postseason NIT, 2016 Battle 4 Atlantis and 2017 Hall of Fame Classic. BU is 20-4 in regular-season tournaments since 2013-14.

# A WIN WOULD ...

- Be Scott Drew's 310th win at Baylor and the 330th of his Division I coaching career.
- Improve BU's record to 82-41 during King McClure's 4-year career and 79-41 in games McClure has played.
- Extend Baylor's winning streak to 5 straight games, tying its longest since starting 15-0 in 2016-17.
- Improve Baylor's record against Oklahoma to 11-10 since snapping a 30-game series losing streak in 2010.
- Be Baylor's 6th win in Norman and improve the Bears to 5-5 in their last 10 trips to Norman (started 1-18).
- Give Baylor 3 straight wins in Big 12 road games for the first time since February 2016.

# 2018-19 BAYLOR BASKETBALL ROSTER

NO.	NAME	POS	HT	WT	CL.·EXP.	HOMETOWN/PREVIOUS SCHOOL
0	Flo Thamba	F	6-10	245	FrHS	Kinshasa, Democratic Republic of Congo/Mountain Mission School [Va.]
1	Darius Allen	G	6-4	205	JrJC	Melbourne, Fla./Chaminade-Madonna Prep (Palm Beach [Fla.] State)
2	Devonte Bandoo	G	6-3	195	JrJC	Brampton, Ont./Faith Baptist HS (Hutchinson [Kan.] CC)
3	King McClure	G	6-3	215	Sr3L	Dallas, Texas/Triple A Academy
4	Mario Kegler	G/F	6-7	230	RS0 SQ	Jackson, Miss./Oak Hill Academy (Mississippi State)
5	MaCio Teague	G,	6-3	190	Jr.#-TR	Cincinnati, Ohio/Walnut Hills HS (UNC Asheville)
10	Makai Mason	G	6-1	185	RSr.^-TR	Greenfield, Mass./Hotchkiss School (Yale)
11	Mark Vital	G/F	6-5	230	RSo.^-1L	Lake Charles, La./Advanced Prep International
12	Jared Butler	G	6-3	185	FrHS	Reserve, La./Riverside Academy
13	Jackson Moffatt	G/F	6-6	210	FrHS	Magnolia, Texas/Magnolia HS
15	Obim Okeke	G	6-0	225	JrSQ	Las Vegas, Nev./Bishop Gorman HS
22	Jake Lindsey	G	6-5	200	Sr3L	Houston, Texas/Olympus HS [Utah]
24	Matthew Mayer	G/F	6-9	200	FrHS	Austin, Texas/Westlake HS
25	Tristan Clark	F	6-9	240	So1L	San Antonio, Texas/Wagner HS
33	Freddie Gillespie	F	6-8	240	RJr.*-SQ	St. Paul, Minn./East Ridge HS (Carleton)
45	Davion Mitchell	G	6-1	200	So.#-TR	Hinesville, Ga./Liberty County HS (Auburn)
^ - sa	at out 2016-17 as re	dshirt	* - sa	at out 2	2017-18 as i	redshirt # - will sit out 2018-19 to satisfy NCAA transfer rules

## - Sat out 2010-17 as reusinit

# COACHING & SUPPORT STAFF

Head Coach: Scott Drew (Butler, 1993), 17th season overall, 16th season at Baylor Associate Head Coach: Jerome Tang (Charter Oak State, 2007), 16th season Assistant Coaches: Alvin Brooks III (Idaho State, 2002), 3rd season; John Jakus (Trinity International, 1999), 2nd season Special Assistant & Director of Player Development: Jared Nuness (Valparaiso, 2001), 9th season Director of Operations: Bill Peterson (Eckerd, 1979), 2nd season Associate Director of Operations & Recruiting: Aditya Malhotra (Baylor, 2006), 6th season

Director of Video Operations: Ty Beard (Baylor, 2009), 2nd season

# 2018-19 BAYLOR BASKETBALL GAME NOTES BEST RECORD IN BIG 12/SEC CHALLENGE

- Baylor's 5-1 record in the Big 12/SEC Challenge is the best of any team in either league.
- 2019 Baylor won 73-68 on Jan. 26, 2019 against Alabama in a game that featured 12 ties and 12 lead changes.
- 2018 The Bears' lone loss came on the road at No. 20 Florida, 81-60, on Jan. 27, 2018.
- 2017 Baylor rallied from 15 points down to win at Ole Miss, 78-75, on Jan. 28, 2017.
- 2016 The Bears knocked off Georgia, 83-73, in their first home game in the challenge on Jan. 30, 2016.
- 2015 Baylor improved to 2-0 in the challenge with a 66-63 win at Vanderbilt on Dec. 3, 2014.
- 2014 Baylor defeated No. 3 Kentucky, 67-62, at Cowboys Stadium in the inaugural challenge on Dec. 6, 2013.

# **3-GUARD LINEUP LEADING BEARS' RESURGENCE**

Baylor switched to a 3-guard lineup after Tristan Clark's season-ending injury, swapping freshman guard Jared Butler into the starting lineup. The Bears moved 6-foot-5 sophomore Mark Vital to the starting 5-spot.
 In 5 games without Clark, Baylor is averaging 4.8 more 3-point attempts per game (26.8-22.0) and making 3.4

- more 3-pointers per game (9.8-6.4). BU's 2-point percentage has suffered, dropping from 55% to 46%.
- BU is 4-1 despite opponents shooting .453 vs. Baylor's .419, because BU averages 9.6 more FGA than opponents.
- Baylor's offense is averaging 3.0 more PPG and 1.4 more RPG despite missing Clark's 14.6 PPG and 6.3 RPG.
- Seven BU players average more ppg in 5 games since Clark's injury than in 14 games with Clark Butler (+6.7),
- Gillespie (+2.6), Mason (+1.3), Kegler (+1.2), McClure (+1.0), Thamba (+1.0) and Bandoo (+0.6).
- Five Bears have increased rebounding McClure (+2.1), Thamba (+2.0), Butler (+1.2), Vital (+0.4) and Gillespie (+0.3).

# **CLARK OUT FOR SEASON WITH LEFT KNEE INJURY**

• Sophomore forward Tristan Clark is out for the year after suffering a left-knee injury in the Jan. 8 win over Iowa State.

• Clark started the first 14 games this season and was leading the nation with a .737 field goal percentage, which

was on pace to become the 4th-best single-season mark in NCAA Division I history.

• **Clark** averaged 14.6 points, 6.3 rebounds, 2.4 blocks, 1.7 assists and 1.1 steals in 29.8 minutes per game prior to the injury. At the time of the injury, he was 7th in the Big 12 in scoring, 9th in rebounding and 3rd in blocks.

# ONE OF THE GREATEST REBUILDS IN NCAA HISTORY

- Scott Drew became Baylor head coach in 2003, starting of one of the greatest rebuilds in NCAA history.
- Drew is now in his 16th season at Baylor and is the school's all-time wins leader (309).
- Baylor is one of nine teams to be nationally ranked in each of the last 11 seasons dating back to 2007-08 Baylor, Duke, Gonzaga, Kansas, Kentucky, Louisville, Michigan State, Notre Dame and North Carolina.
- Baylor has had a nation-leading four players selected in the NBA Draft since 2010 who weren't ranked in the ESPN100 out of high school Quincy Acy, Ekpe Udoh, Pierre Jackson and Taurean Prince.
- Six Baylor players have been selected in the last six NBA Drafts, 10th-most nationally.
- In Drew's first 15 seasons at Baylor, 38 players have gone on to professional careers.
- Drew (48) is the youngest of 11 coaches to take his current program to four Sweet 16s since 2010.
- The Bears have advanced to postseason play in a school-record seven straight seasons (5 NCAA, 2 NIT).
- BU is 20-4 in regular-season tournaments since 2013-14, including wins in 14 of its last 15 games.
- Drew has won 20+ games in nine of the last 11 years the Bears had 3 seasons of 20+ wins prior to his arrival.

# **MCCLURE LEADING AS LONE RETURNING SENIOR**

• Senior **King McClure**, Baylor's lone player with 3 + years in the program. He has played in 119 games at Baylor, while his teammates who played in Saturday's game vs. Alabama have combined to play 168 games at BU.

• McClure slid to the starting 3-spot with Clark's injury. He posted a career-high 29 points with 9 rebounds and 4 assists in a career-high 38 minutes of the Jan. 14 win at Oklahoma State.

- McClure has made 2 starts this season as point guard, 9 starts as shooting guard and 8 starts at the 3-spot.
- McClure has posted 20+ points 4 times this season after doing so in 1 of 100 games over his first 3 years.
- In 5 games since Clark's injury, McClure is averaging 11.2 points, 7.0 rebounds, 2.0 assists and 1.6 steals.

# MASON RETURNS AFTER MISSING TWO SEASONS

- Makai Mason has started the last 16 games after missing the majority of the previous 2+ seasons due to injury.
- Mason leads the team with 15.5 points, 2.9 assists and 32.1 minutes per game.
- Mason is on a career-best streak of 11 straight games scoring in double-figures, averaging 16.5 points in that span.
- Mason posted a season-high 29 points in 38 minutes of BU's win at West Virginia (1/21), including 8-of-8 on 2-pt FGs.
- Mason led the Bears to a huge road win at Arizona (12/15) with a game-high 22 points and career-high 7 rebounds.
- Mason has a season high 25 points in the win over No. 20 Iowa State (1/8), including 7 points in the final 2 minutes.
- He has scored 10+ points in 15 of 16 games played, including 5 games with 18+ points.

# BUTLER STEPS INTO STARTING ROLE WITH CLARK OUT

• Freshman guard **Jared Butler** leads the team with a 1.84 assist-to-turnover ratio (46a/25t). He's played in all 19 games and joined the starting lineup at the 2-spot for the last 5 games with **Tristan Clark's** injury.

- In 5 starts with Clark out, Butler is averaging 13.2 points, 4.0 assists and 1.2 steals in 29.6 minutes per game.
- Butler is shooting 42% on 3FGs (14-of-33) in the last 5 games after 23% (10-of-44) in his first 14 games.
- Butler has led the team in scoring twice and assists three times since Clark's injury. He had team-highs with 14
- points and 4 assists vs. No. 7 Kansas and led the team with 19 points and 5 assists vs. No. 8 Texas Tech.
- Butler also had 16 points (4-of-7 on 3FGs) and 4 assists in a career-high 35 minutes of the win at OSU.



# THE DREW FILE

PERSONAL Birthdate: Oct. 23, 1970 Birthplace: Kansas City, Mo. Family: Wife, Kelly; daughter Mackenzie, sons Peyton and Brody

# EDUCATION

College: Butler, 1993; Valparaiso, 1994 (Master's)

# **COACHING EXPERIENCE**

 1993-01
 Valparaiso (assistant coach)

 2001-02
 Valparaiso (associate head coach)

 2002-03
 Valparaiso (head coach)

 2003-pres.
 Baylor (head coach)

# THE DREW WORKSHEET

YEAR	SCHOOL	OVERALL	CONF.
2002-03	Valparaiso	20-11	12-2
2003-04	Baylor	8-21	3-13
2004-05	Baylor	9-19	1-15
2005·06‡	Baylor	4-13	4-12
2006-07	Baylor	15-16	4-12
2007-08	Baylor <sup>1</sup>	21-11	9-7
2008-09	Baylor <sup>2</sup>	24-15	5-11
2009-10	Baylor <sup>1</sup>	28-8	11-5
2010-11	Baylor	18-13	7-9
2011-12	Baylor <sup>1</sup>	30-8	12-6
2012·13*	Baylor <sup>2</sup>	23-14	9-9
2013-14	Baylor <sup>1</sup>	26-12	9-9
2014-15	Baylor <sup>1</sup>	24-10	11-7
2015-16	Baylor <sup>1</sup>	22-12	10-8
2016-17	Baylor <sup>1</sup>	27-8	12-6
2017-18	Baylor <sup>2</sup>	19-15	8-10
2018-19	Baylor	13-6	4-2
TOTAL	17th season	329-212	129-143
BAYLOR	16th season	309-201	117-141
‡ Baylor played	no non-conference sc	hedule due to NCA	A sanctions.

<sup>1</sup> NCAA Tournament Appearances | <sup>2</sup> NIT Appearances

# DREW VS. 2018-19 OPPONENTS

OPPONENT	CAREER
Alabama	1-1
Arizona	1-0
George Mason	1-0
lowa State	
Kansas	4-23
Kansas State	11-14
New Orleans	1-0
Nicholls State	1-0
Oklahoma	10-22
Oklahoma State	17-15
Ole Miss	1-1
Oregon	2-1
Prairie View A&M	
South Dakota	1-0
Southern	9-0
Stephen F. Austin	2-2
Texas	
TCU	11-3
Texas Southern	8-1
Texas Tech	
West Virginia	
Wichita State	1-2
CAREER W-L TOTAL	329-212

MISCELI	ANEO	JS ST	ATIS	TICS	
Current Streak					Won 4

Guilent Streak	
Current Home Streak	Won 2
Current Road/Neutral Streak	Won 2
Last Win	Jan. 26 vs. Alabama (73-68)
Last Home Win	Jan. 26 vs. Alabama (73-68)
Last Away Win	Jan. 21 at West Virginia (85-73)
Last Loss	Jan. 12 vs. Kansas (68-73)
Last Home Loss	Jan. 12 vs. Kansas (68-73)
Last Away Loss	Jan. 5 at TCU (81-85)

# 2018-19 RECORD BY STARTING LINEUP

Mason (g), McClure (g), Kegler (f), Vital (f), Clark (f)	5-3
Mason (g), Butler (g), McClure (g), Kegler (f), Vital (f)	4-1
Mason (g), McClure (g), Bandoo (g), Vital (f), Clark (f)	2-1
McClure (g), Bandoo (g), Vital (g), Clark (f), Gillespie (f)	2-0
Butler (g), McClure (g), Allen (g), Vital (f), Clark (f)	0-1

# **RECORD WHEN...**

	201	8-19	DREW
	ALL	B12	ERA
Leading or tied at halftime	11-2	4-0	249-45
Trailing at halftime	2-4	0-2	62-156
Shoot 50 percent or higher	3-0	1-0	146-12
Shoot lower than 50 percent	10-6	3-2	165-189
Shoot higher pct than opponent	10-1	2-0	272-27
Shoot lower percentage than opp	3-5	2-2	39-174
Opp. shoot lower than 50 percent	11-4	3-0	295-107
Opp. shoot 50 percent or higher	2-2	1-2	16-94
Score fewer than 60 points	2-1	0-0	11-50
Score 60-plus points	11-5	4-2	300-151
Score 70-plus points	10-2	4-1	262-65
Score 80-plus points	6-1	2-1	132-12
Score 90-plus points	1-0	0-0	56-3
Score 100-plus points	0-0	0-0	20-0
Opp. score fewer than 50 points Opp. score fewer than 60 points Opp. score fewer than 70 points Opp. score fewer than 80 points Opp. score 80 plus points Opp. score 80 plus points	3-0 6-1 10-1 12-5 1-1	0-0 0-0 2-0 4-1 0-1	32-1 113-9 218-51 293-136 18-65
Opp. score 90-plus points	0-0	0-0	3-19
More rebounds than opponent	12-4	4-2	237-75
Equal/fewer rebounds than opp.	1-2	0-0	74-126
40+ rebounds	5-2	1-1	122-30
Fewer than 40 rebounds	8-4	3-1	189-171
Fewer turnovers than opp.	6-2	1-0	153-65
Equal/more turnovers than opp.	7-4	3-2	158-136
Games decided by 5 or fewer pts	3-4	2-2	65-59
OT games	0-0	0-0	18-5
Games as AP ranked team	0-0	0-0	148-63
Games vs. AP ranked opponents	2-1	2-1	40-95
Games following a loss	6-1	2-0	103-93
Games following a win	7-4	2-2	207-109
More points in paint than opp.	8-6	1-2	223-82
Equal/fewer pts in paint than opp.	5-0	3-0	88-119
More points off TO than opp.	6-2	1-1	186-68
Equal/fewer pts off TO than opp.	7-4	3-1	125-133
More bench points than opp.	6-5	0-2	179-99
Equal/fewer bench points than opp.	7-1	4-0	132-102
More 2nd-chance points than opp.	10-4	3-2	177-105
Equal/fewer 2nd-ch. pts than opp.	3-2	1-0	134-96
Playing in November	5-2	0-0	72-14
Playing in December	3-2	0-0	73-19
Playing in January	5-2	4-2	67-63
Playing in February	0-0	0-0	55-65
Playing in March	0-0	0-0	42-39
Playing in April	0-0	0-0	2-1

# **KEGLER SETTLING IN AFTER LONG LAYOFF**

• Mario Kegler went 629 days between games after sitting out the 2017-18 following his transfer from Mississippi State and then missing the first 6 games this season.

- Kegler had started the last 13 games and ranks 3rd on the team in rebounding (6.2), 4th in scoring (9.2), 2nd in blocks (0.8) and 4th in minutes (27.1).
- Kegler averaged 17.5 points and 7.0 rebounds while leading Baylor to a 2-0 record last week.
- Kegler posted game-highs with 17 points and 7 rebounds in 27 minutes of Saturday's win vs. Alabama.
- Kegler went 5-of-5 on 2-point attempts on his way to a career-high 18 points in Monday's win at West Virginia.

# **VITAL DOING THE DIRTY WORK**

• Despite being undersized at 6-foot-5, **Mark Vital** slid to the starting 5-spot with **Tristan Clark** out. Vital leads the Big 12 and ranks 6th nationally in offensive rebounding (3.8), and ranks 5th in the Big 12 in total rebounding (7.3 rpg).

- Vital had team-highs with 13 rebounds. 5 assists and 2 steals in 32 minutes of the Jan. 14 win at Oklahoma State.
- In 5 games with Clark out, Vital is averaging 5.0 offensive rebounds and 2.8 assists per game.
- Vital posted 17 rebounds in Baylor's win at Arizona, which were 3 more than all Arizona players combined (14).

# **PROTECTING HALFTIME LEADS**

- Baylor went 15-0 last season when leading at halftime and is 29-2 in its last 31 games when leading at the half.
- Baylor has won 89% of its games (144-18) when leading at the half since 2011-12 (11-2 in 2018-19, 15-0 in 2017-18,
- 18-3 in 2016-17, 18-2 in 2015-16, 21-7 in 2014-15, 18-2 in 2013-14, 17-1 in 2012-13 and 26-1 in 2011-12).
- BU has won 37% of games in which its been tied or trailing at the half since 2011-12, going 40-67 in those.
- BU has led at halftime in 162 of 269 games over the last eight seasons, and BU is 184-85 since 2011-12.

# TWENTY-TWO WINS VS. RANKED TEAMS IN LAST FIVE SEASONS

- Baylor has gone 22-28 against ranked teams since the start of the 2014-15 season (2-1 this season).
- BU's 2-1 record this year includes wins vs. No. 8 Texas Tech and No. 20 Iowa State and a loss to No. 7 Kansas.
- BU is 40-68 against AP-ranked teams since 2007-08 after going 0-27 in Drew's first four rebuilding seasons.
- Baylor has won multiple games vs. AP Top 25 teams in each of the last 12 seasons. The Bears have defeated at
- least five ranked teams in four of the last five seasons dating back to 2013-14.
- BU has knocked off seven AP top-10 teams in the last 3 seasons (7-7 vs. AP Top 10).

# **NON-CONFERENCE HIGHLIGHTS**

- Baylor finished 9-4 in non-conference play, with marquee wins at Arizona, vs. Oregon and vs. Alabama.
- BU out-rebounded Alabama 35-31 on Jan. 26, becoming the 2nd team to out-rebound UA in 19 games this season.
- BU held Oregon to 47 points on Dec. 15, the Ducks' fewest in a game since scoring 46 vs. Cal on Feb. 21, 2013.
- BU won 58-49 at Arizona on Dec. 1, becoming the first team to hold UA below 50 points since Feb. 26, 2011.
- The win at Arizona snapped the Wildcats 52-game non-conference home winning streak.
- With the wins at Arizona and vs. Oregon, Baylor improved to 11-4 vs. the Pac-12 in the Drew era.
- With the win over Alabama, Baylor improved to 10-5 against SEC teams in 7 seasons since 2012-13.
- Baylor is 35-9 in games against non-Big 12 teams over the last 3 seasons, including home victories against No. 4

Oregon, No. 7 Xavier, Oregon and Alabama, neutral site wins vs. No. 10 Louisville, vs. No. 24 Michigan State, vs. VCU, vs. USC, vs. Wisconsin and vs. Creighton and road wins at Arizona and Ole Miss.

# KEGLER'S BIG DAY LEADS BU TO BIG 12/SEC CHALLENGE WIN OVER ALABAMA

• Mario Kegler had game-highs with 17 points and 7 rebounds to lead Baylor to a 73-68 win over Alabama on Jan. 26.

- There were 12 ties and 12 lead changes in the game, and BU trailed 59-56 with 5 minutes left.
- The Bears got 13 points and 4 assists from Makai Mason, while Freddie Gillespie chipped in a career high 8
- points in 16 minutes off the bench. Matthew Mayer added 9 points, 5 rebounds and 3 assists off the bench.
  BU controlled the glass 35-31, becoming the 2nd team to out-rebound Alabama in 19 games this season.

# MASON AND KEGLER PUSH BEARS TO WIN AT WEST VIRGINIA

- Makai Mason and Mario Kegler guided Baylor to an 85-73 win at West Virginia on Jan. 21.
- The duo combined to shoot 13-of-13 on 2-point field goal attempts, with Mason posting a season-high 29 points (8-of-8 on 2FGs) and Kegler recording a career-high 18 points (5-of-5 on 2FGs).
- Devonte Bandoo had 13 points, 4 assists and just 1 turnover in 28 minutes off the bench.
- As a team, BU shot 68% (21-of-31) on 2-point field goals, helping to offset shooting 30% (8-of-27) on 3-pointers.

• BU turned the ball over only 2 times in the first half and built a 15-point halftime lead, which helped the Bears overcome 16 second-half turnovers. Despite the turnover woes, BU led by at least 8 points the entire 2nd half.

# BUTLER'S STRONG SECOND HALF LEADS BEARS TO WIN OVER NO. 8 TEXAS TECH

Freshman Jared Butler led the Bears with 19 points and 5 assists (14 points, 2 assists and 3 steals in the 2nd half), while Makai Mason added 16 points to help the Bears to a 73-62 win over No. 8 Texas Tech on Jan. 19.
Baylor trailed 23-10 midway through the 1st half, but BU closed the half on a 23-8 run to lead 33-31 at halftime.
Butler scored Baylor's first 8 points in the 2nd half, and after Tech cut the BU lead to 2 points with 5 minutes left, Butler made a 3-pointer and converted a 3-point play on consecutive possessions to extend the lead back to 8 points.
BU went 10-of-10 at the foul line in the final 3 minutes, with Freddie Gillespie and Mason making 4 apiece.

# 2018-19 BAYLOR BASKETBALL GAME NOTES MCCLURE'S CAREER NIGHT LEADS TO HUGE ROAD WIN AT OKLAHOMA STATE

• King McClure had a career-high 29 points with 9 rebounds and 4 assists in a career-high 38 minutes to lead Baylor

- to a crucial 73-69 win at Oklahoma State on Jan. 14. The Bears' 15 made 3-pointers were their most since 2014.
- BU shot 60% from 3-point range (15-of-25) and only 27% from inside the 3-point line (8-of-30).

• Baylor's trio of starting guards shot a combined 14-of-23 from 3-point range, with Jared Butler posting 16 points

and 4 assists, including 4-of-7 on 3-pointers, and Makai Mason adding 13 points on 3-of-5 from downtown.

• OSU also had a hot shooting night, making 45% from downtown (13-of-29) and only 32% inside the arc (9-of-28).

# TWO BIG DEFICITS TOO MUCH VS. NO. 7 KANSAS IN FIRST GAME WITHOUT CLARK

 Baylor lost 73-68 vs. No. 7 Kansas in its first game without Tristan Clark on Jan. 12. The Bears started 0-of-15 from the field and fell behind 18-2, then cut that deficit to 24-22 late in the first half.

- KU closed the half on an 11-3 run to take a 10-point halftime lead, and the Bears fell behind by as many as 23.
- BU trailed 68-48 with 4 minutes left and mounted a ferocious comeback to cut it to 72-68 in the final minute.

• Baylor out-rebounded Kansas 49-30, including 26-4 in offensive boards. Mark Vital had twice as many offensive rebounds (8) as the entire Kansas team (4) and finished with 10 points and 9 boards in his first start at the 5-spot. • Jared Butler led BU with 14 points and 4 assists in his first start since the season opener.

# **BEARS CLOSE STRONG TO BEAT NO. 20 IOWA STATE**

• Makai Mason scored 7 of his game-high 25 points in the final 2 minutes, helping BU beat No. 20 Iowa State 73-70 on Jan. 8. Mason hit the game tying bucket with 1:48 to play, then gave BU the lead for good with 38 seconds left.

 The Bears won despite shooting 6.4% lower (BU-,436; ISU-,500) and attempting one fewer field goal than lowa State. BU went a season-best 17-of-20 at the free throw line.

Devonte Bandoo had 13 points off the bench, including 2 free throws with 5 seconds left to give BU a 3-point lead.

# **RALLY FROM 19 DOWN FALLS SHORT IN BIG 12 OPENER AT TCU**

• Baylor rallied from 19 points down in the 2nd half to cut TCU's lead to 82-81 with 18 seconds left, but the Bears missed a potential game-tying 3-pointer with 8 seconds remaining and fell 85-81 in their Big 12 opener on Jan. 5. • BU trailed by 12 at the break and got back in the game despite TCU shooting 65% in the 2nd half. BU's 53 points in the 2nd half were its most in a half in a Big 12 game since scoring 60 at in the 2nd half at Iowa State on Jan. 9, 2016. • Matthew Mayer posted 17 points in 14 minutes off the bench, while Tristan Clark had 18 points, 6 rebounds and 4 assists, and Makai Mason recorded 15 points and 3 assists.

# **STRONG DEFENSIVE EFFORT LEADS BAYLOR PAST OREGON**

• Baylor posted a strong defensive effort to earn a 57-47 win over Oregon on Dec. 21.

• BU held Oregon to 16 first-half points and limited the Ducks to their fewest points in a game since Feb. 21, 2013.

Baylor built a 20-5 lead and led by 16 points in the 2nd half before a furious Oregon rally cut it to 47-45 with 3:32

to play. BU closed the game on a 10-2 run, with Makai Mason scoring 6 of his 14 points during the closing run.

# **BAYLOR SNAPS ARIZONA'S 52-GAME NON-CONFERENCE HOME WINNING STREAK**

 An incredible rebounding effort helped the Bears record a marguee non-conference road win at Arizona, snapping the Wildcats' 52-game non-conference home winning streak with a 58-49 win on Dec. 15 in Tucson.

Baylor became the first team to hold Arizona below 50 points since 2011 and the first to do so in Tucson since 2009.

- BU out-rebounded Arizona 51-19, and Mark Vital's 17 rebounds were 3 more than all 9 Arizona players combined
- (14 player rebounds, 5 team rebounds). The Bears had 19 offensive rebounds and led 19-2 in second-chance points.

• Makai Mason posted a game-high 22 points and a career-best 7 rebounds to lead the Bears to victory.

# **DREW JOINS ELITE COMPANY WITH 300TH WIN**

• Head coach Scott Drew earned his 300th win at Baylor with the Bears' victory over George Mason on Nov. 24. • Drew is 1 of 17 active coaches with 300 wins at his current school (thru 1/26/19): Mike Krzyzewski (1043), Jim Boeheim (940), Tom Izzo (592), Bob McKillop (568), Mark Few (554), Bill Self (463), Phil Martelli (439), Roy Williams (439), Jay Wright (437), Mike Brey (414), Randy Bennett (405), Rick Byrd (402), Greg Kampe (347), Leonard Hamilton (319), Fran O'Hanlon (318), Scott Drew (309) and Matt Painter (308).

# **BEARS PICKED 9TH IN BIG 12 PRESEASON COACHES POLL**

• Baylor was picked 9th in the 2019 Big 12 Preseason Coaches Poll, ahead of only Oklahoma State.

BU received 20 points, one point back of Oklahoma in 8th and 10 points ahead of 10th place Oklahoma State.

 Baylor's 9th-place projection is the lowest the Bears have been picked since 2009-10, when BU was tabbed 10th, won 28 games and tied for second place in the league before advancing to the NCAA Tournament Elite Eight.

# SECOND-MOST WINS AMONG BIG 12 TEAMS LAST 8 YEARS

- Baylor's 184-85 record since 2011-12 trails only Kansas (226-54) among Big 12 teams (thru 1/27/19).
- Iowa State (175-86) is 3rd, West Virginia (163-99) is 4th, Kansas State (162-96) is 5th, Oklahoma (156-96) is 6th,
- Texas (141-116) is 7th, Oklahoma State (140-113) is 8th, TCU (129-125) is 9th and Texas Tech (125-121) is 10th.
- Baylor has averaged 24.4 wins per season over six seasons since 2011-12.

# GAME 20 - at OKLAHOMA

# SEASON HONORS

# **TRISTAN CLARK**

Big 12 Player of the Week (Dec. 31) Emerald Coast Classic All Tournament Team

# KING McCLURE

Big 12 co-Player of the Week (Jan. 21)

DOUBLE-FIG	URE G	AMES
POINTS	18-19	CAREER
Makai Mason	15	50 <i>(35 at Yale)</i>
Tristan Clark	11	21
King McClure	7	33
Mario Kegler	6	22 (16 at Mississippi State)
Jared Butler	6	6
Mark Vital	5	14
Devonte Bandoo	5	5
Matthew Mayer	4	4
Freddie Gillespie	-	14 (14 at Carleton)
REBOUNDS	18-19	CAREER
Mark Vital	4	6
King McClure	2	2
Tristan Clark	1	3
Mario Kegler	1	1
Freddie Gillespie	-	9 (9 at Carleton)
DOUBLE-DOUBLES	18-19	CAREER
DOUBLE-DOUBLES Tristan Clark	<b>18-19</b>	CAREER 3
		•
Tristan Clark	1	3
Tristan Clark Mark Vital	1	3 1

20+ POINTS	18-19	CAREER	
King McClure	4	5	
Makai Mason	3	12 <i>(9 at Yale)</i>	
Tristan Clark	2	2	
Devonte Bandoo	1	1	
Jared Butler	1	1	
Freddie Gillespie	-	1 (1 at Carleton)	

# GAME TRENDS

	W/L	TIME	TIME	TIME
	SCORE	LEADING	TRAILING	TIED
Texas So.	L, 69-72	36:20	2:18	1:22
Southern	W, 80-53	35:26	1:28	3:06
PVAMU	W, 91-80	38:41	-	1:19
Nicholls St.	W, 81-54	36:00	3:12	0:48
vs. Ole Miss	L, 70-78	0:32	36:09	3:19
vs. GMU	W, 72-61	29:55	8:18	1:47
South Dakota	W, 63-57	8:05	30:13	1:42
at Wichita State	L, 63-71	-	38:16	1:44
at Arizona	W, 58-49	14:50	17:01	8:09
SFA	L, 58-59	27:47	6:35	5:38
Oregon	W, 57-47	38:25	0:50	0:45
New Orleans	W, 84-44	31:53	5:22	2:45
at TCU	L, 81-85	0:21	37:43	1:56
lowa State	W, 73-70	22:47	12:31	4:42
Kansas	L, 68-73	0:19	38:25	1:16
at Oklahoma St.	W, 73-69	16:34	19:23	4:03
Texas Tech	W, 73-62	22:19	15:54	1:47
at West Virginia	W, 85-73	39:38	0:09	0:13
Alabama	W, 73-68	19:24	11:21	9:15
TOTAL		419:16	285:08	55:36

LAKGESI	LEADS	ČI.	JEFIL	112	
	W/L	HAL	FTIME	LARGEST	LARGEST
	SCORE	MA	RGIN	LEAD	DEFICIT
Texas So.	L, 69-72	+13	(40-27)	+17	-3
Southern	W, 80-53	+3	(31-27)	+ 29	-2
PVAMU	W, 91-80	+11	(47-36)	+18	_
Nicholls St.	W, 81-54	+16	(37-21)	+40	-2
vs. Ole Miss	L, 70-78	-4	(39-43)	+2	-13
vs. GMU	W, 72-61	+ 1	(28-27)	+14	-4
South Dakota	W, 63-57	-2	(27-29)	+6	-9
at Wichita State	L, 63-71	-29	(15-44)	-	-33
at Arizona	W, 58-49	-3	(20-23)	+11	-6
SFA	L, 58-59	+8	(33-25)	+10	-3
Oregon	W, 57-47	+12	(28-16)	+16	-2
New Orleans	W, 84-44	+16	(37-21)	+45	-3
at TCU	L, 81-85	-12	(28-40)	+2	-19
lowa State	W, 73-70	+ 8	(38-30)	+ 8	-7
Kansas	L, 68-73	-10	(25-35)	+2	-23
at Oklahoma St.	W, 73-69	+ 5	(40-35)	+5	-8
Texas Tech	W, 73-62	+2	(33-31)	+13	-13
at West Virginia	W, 85-73	+15	(46-31)	+21	-1
Alabama	W, 73-68	+6	(36-30)	+6	-5

# **SPECIALTY STATISTICS**

[PP - Points in the paint; POT - Points off turnovers; 2nd - Second chance points; BP - Points off the bench]

Image: Constraint of the system         Image: Constraint of the system <thimage: consystem<="" th="">         Image: Constraint of the syste</thimage:>									
OPPONENT	PP	POT	2ND	BP					
Texas Southern	42-32	20-14	15-11	21-5					
	36-24	33-4	14-6	33-16					
Prairie View A&M	38-20	17-23	10-12	33-17					
Nicholls State	28-14	15-8	22-13	31-21					
vs. Ole Miss	38-30	9-20	4-13	25-13					
vs. George Mason	22-22	19-21	10-2	11-8					
South Dakota	28-26	10-12	9-19	11-9					
at Arizona	32-18	2-11	19-2	10-13					
SFA	28-22	11-14	16-7	11-5					
Oregon	34-12	15-10	12-2	4-9					
lowa State	24-32	7-9	13-5	15-16					
Kansas	32-24	17-15	14-5	24-13					
at Oklahoma State	14-16	10-15	12-21	9-23					
Texas Tech	26-24	13-18	11-2	15-20					
at West Virginia	32-34	16-13	20-12	20-52					
Alabama	38-48	24-13	18-9	21-22					
BAYLOR TOTAL	608	297	264	362					
Baylor Average	32.0	15.6	13.9	19.1					
OPP TOTAL	480	266	177	318					
Opp Average	25.3	14.0	9.3	16.7					

# **GAME-BY-GAME STARTERS**

	1	2	3	4	5
Texas So.	Butler	McClure	Allen	Vital	Clark
Southern	McClure	Bandoo	Vital	Clark	Gillespie
PVAMU	McClure	Bandoo	Vital	Clark	Gillespie
Nicholls St.	Mason	Bandoo	McClure	Vital	Clark
vs. Ole Miss	Mason	Bandoo	McClure	Vital	Clark
vs. GMU	Mason	Bandoo	McClure	Vital	Clark
South Dakota	Mason	McClure	Kegler	Vital	Clark
at Wichita St.	Mason	McClure	Kegler	Vital	Clark
at Arizona	Mason	McClure	Kegler	Vital	Clark
SFA	Mason	McClure	Kegler	Vital	Clark
Oregon	Mason	McClure	Kegler	Vital	Clark
New Orleans	Mason	McClure	Kegler	Vital	Clark
at TCU	Mason	McClure	Kegler	Vital	Clark
lowa State	Mason	McClure	Kegler	Vital	Clark
Kansas	Mason	Butler	McClure	Kegler	Vital
at OSU	Mason	Butler	McClure	Kegler	Vital
Texas Tech	Mason	Butler	McClure	Kegler	Vital
at WVU	Mason	Butler	McClure	Kegler	Vital
Alabama	Mason	Butler	McClure	Kegler	Vital

# **BIG 12'S SECOND-BEST ROAD MARK SINCE 2012**

• Baylor is 32-34 in Big 12 road games since 2012, second-best in the league behind only Kansas (43-23).

• BU is 23-25 in Big 12 road games since 2014, which is also second-best in the league behind only Kansas (30-18).

2018-19 BAYLOR BASKETBALL GAME NOTES

LAST 8 YEARS (2012-PRES.)	LAST 6 YEARS (2014-PR
Kansas — 43-23	Kansas — 30-18
Baylor — 32-34	Baylor — 23-25
West Virginia — 25-31	West Virginia — 22-25
lowa State – 25-41	lowa State — 18-30
Kansas State — 25-41	Oklahoma — 16-32
Oklahoma — 20-46	Kansas State — 14-34
Oklahoma State — 19-47	Texas — 13-35
Texas — 18-48	Oklahoma State — 13-35
Texas Tech — 11-56	Texas Tech — 10-39
TCU — 6-50	TCU — 6-41

# **GRADUATING 91 PERCENT OF SENIORS**

• Since **Scott Drew** took over the Baylor Basketball program in 2003, 31 of 34 scholarship players who have played their fourth years under Drew have graduated from Baylor.

• King McClure officially graduated from Baylor on Dec. 15, the same day the Bears won at Arizona. He'll be recognized during the Dec. 29 home game against New Orleans.

 Players recruited by Drew to graduate at Baylor: Tim Bush, Patrick Fields, Aaron Bruce, Mamadou Diene, Delbert Simpson, Curtis Jerrells, Henry Dugat, Kevin Rogers, Tweety Carter, Josh Lomers, Ekpe Udoh, Fred Ellis, Quincy Acy, Anthony Jones, J'mison Morgan, A.J. Walton, Cory Jefferson, Brady Heslip, Gary Franklin, Kenny Chery, Royce O'Neale, Lester Medford, Rico Gathers, Taurean Prince, Al Freeman, Johnathan Motley, Ishmail Wainright, Manu Lecomte, Jo Lual-Acuil Jr., Nuni Omot and King McClure.

# **38 PRO PLAYERS IN DREW ERA**

• In Scott Drew's 15 years at Baylor, 38 of his players have gone on to professional careers, including all four seniors from last year's squad — Manu Lecomte, Jo Lual-Acuil Jr., Terry Maston and Nuni Omot.

• Five of Drew's players are currently playing in the NBA, and they all graduated from Baylor – Quincy Acy (Nets), Johnathan Motley (Clippers), Royce O'Neale (Jazz), Taurean Prince (Hawks) and Ekpe Udoh (Jazz).

• A complete list of pro players from the Drew era is on page 155 of the 2018-19 men's basketball media almanac.

# FROM UNRANKED TO NBA DRAFT PICKS

• Baylor has had a nation-leading four players selected in the NBA Draft since 2010 who weren't ranked in the ESPN100 out of high school.

The only other schools with three such players were Colorado, Marquette, Missouri, New Mexico and Connecticut.
Baylor developed Quincy Acy, Ekpe Udoh, Pierre Jackson and Taurean Prince into NBA Draft picks after

joining the program as unranked recruits.

# SIX NBA DRAFT PICKS IN LAST SEVEN SEASONS

• Baylor's six NBA Draft picks over the last seven years are the nation's 10th most, trailing only Kentucky, Duke, Syracuse, Kansas, North Carolina, UCLA, Arizona, Louisville and Michigan.

• A program-record three Baylor players were selected in the 2012 NBA Draft — Perry Jones III (28th pick; Oklahoma City Thunder), Quincy Acy (37th pick; Toronto Raptors) and Quincy Miller (38th pick; Denver Nuggets). Pierre Jackson (42nd pick, Philadelphia 76ers; traded to New Orleans Pelicans) was chosen in the 2013 draft, Cory Jefferson (60th pick; San Antonio Spurs; traded to Brooklyn Nets) was selected in 2014 and Taurean Prince (12th pick; Utah Jazz; traded to Atlanta Hawks) was chosen in 2016.

# **BEARS INK JORDAN TURNER FOR 2019-20**

Baylor signed Jordan Turner to a National Letter of Intent in November. He'll join the program in the summer of 2019.
Turner, a 6-foor-7, 180-pound forward, is the No. 11 recruit in the state of Texas. He's currently playing his senior season at Sunrise Christian Academy in Bel Aire, Kansas.

• Turner recently had 30 points and 8 rebounds in Sunrise Christian's 65-53 win over Holy Spirit.

# FOUR NCAA TOURNAMENT APPEARANCES IN LAST FIVE SEASONS

Baylor has its school-record streak of four consecutive NCAA Tournament appearances snapped in 2018.
BU is 1 of 29 teams to appear in four NCAA Tournaments since 2014, joining Arizona, Butler, Cincinnati, Dayton, Duke, Gonzaga, Iowa State, Kansas, Kentucky, Michigan, Michigan State, New Mexico State, North Carolina, Oklahoma, Oregon, Providence, Purdue, SFA, Texas, Texas Southern, UCLA, VCU, Villanova, Virginia, West Virginia, Wichita State, Wisconsin and Xavier.

# **POINT GUARDS THRIVE IN DREW'S SYSTEM**

• Seven of Baylor's eight starting point guards during the Scott Drew era have earned All-Big 12 recognition.

• Baylor's starting point guard has earned All-Big 12 recognition in 13 of 14 seasons since 2004-05.

 Manu Lecomte (2017, 2018), Lester Medford (2016), Kenny Chery (2014, 2015), Pierre Jackson (2012, 2013), Tweety Carter (2010), Curtis Jerrells (2007, 2008, 2009) and Aaron Bruce (2005, 2006, 2007) have been named All-Big 12. • Baylor is on a school-record streak of seven consecutive postseason berths, matching the total number of postseason berths in the program's 97 seasons prior to the **Scott Drew** era.

• Baylor is 1 of 16 teams to appear in every postseason since 2012, joining Arizona, BYU, Cincinnati, Duke, Gonzaga, Iona,

Kansas, Kentucky, Michigan State, New Mexico State, North Carolina, Oregon, Saint Mary's, Virginia and Wichita State. • The Bears earned NCAA Tournament bids in 2012, 2014, 2015, 2016 and 2017 and NIT bids in 2013 and 2018.

Baylor has made postseason appearances in 10 of 11 seasons since 2008. Prior to that, Baylor's only postseason

berths were in 1946 (NCAA), 1948 (NCAA), 1950 (NCAA), 1987 (NIT), 1988 (NCAA), 1990 (NIT) and 2001 (NIT).

• Baylor is 20-9 in postseason national tournaments during the Drew era after going 3-9 prior to Drew's arrival.

# **RANKED IN 11 STRAIGHT SEASONS**

Baylor is one of nine teams to be nationally ranked in each of the last 11 seasons dating back to 2007-08 – Baylor, Duke, Gonzaga, Kansas, Kentucky, Louisville, Michigan State, Notre Dame and North Carolina.
 BU cracked a string of 38 consecutive unranked seasons when it was tabbed No. 25 in 2007-08.

• The Bears reached as high as No. 19 in 2008-09, No. 19 in 2009-10, No. 9 in 2010-11, No. 3 in 2011-12, No. 16 in 2012-13, No. 7 in 2013-14, No. 14 in 2014-15, No. 13 in 2015-16, No. 1 in 2016-17 and No. 16 in 2017-18.

# **HISTORY OF DEVELOPMENT WITH REDSHIRTS**

• Baylor has a track record of success when players redshirt under Scott Drew. Ekpe Udoh, Johnathan Motley, Cory Jefferson, Brady Heslip, Royce O'Neale, Jo Lual-Acuil Jr. and Manu Lecomte have all gone on to professional careers after redshirting.

• Mark Vital, Mario Kegler and Freddie Gillespie have all redshirted while at Baylor.

• Davion Mitchell and MaCio Teague are both redshirting this season while sitting out to satisfy NCAA transfer rules.

# **ENTIRE STAFF RETURNS**

• Scott Drew's entire coaching staff returns for the 2018-19 season.

• Jerome Tang is in his second season as associate head coach and has been on Drew's staff all 16 seasons at Baylor.

• Assistant coaches Alvin Brooks III (third season) and John Jakus (second season) also return to the bench.

• Special assistant & director of player development Jared Nuness is back for his 9th season, while associate director of operations & recruiting Aditya Malhotra returns for his 6th season. Director of operations Bill Peterson and director of video operations Ty Beard are both back for their second seasons.

# **BAYLOR BASKETBALL ON THE RADIO**

• Baylor basketball is aired live via the Baylor-IMG College Radio Network on ESPN Central Texas and flagship station 1660AM ESPN Radio (KRZI) in Waco and worldwide on Sirius/XM Radio.

- Games are broadcast by the "Voice of the Bears" John Morris and former Baylor basketball standout Pat Nunley.
- Morris is in his 35th year doing Baylor broadcasts, while Nunley is in his 38th season as color analyst.
- All of Baylor's games can be heard live on the Internet at www.BaylorBears.com and via the TuneIn App.

# SCOTT DREW COACHING TREE

• Three current DI head coaches got their first DI head coaching jobs immediately after stints on Scott Drew's BU staff.

Matthew Driscoll is in his 10th season as head coach at North Florida after six seasons as a Baylor assistant.
Grant McCasland is in his second season as head coach at North Texas. He spent five years as a Baylor assistant before taking over as Arkansas State head coach for one season in 2016-17.

• Paul Mills is in his second season as head coach at Oral Roberts. He was a member of Drew's original Baylor staff in 2003-04 and spent 14 years with Drew, the final eight as an assistant coach.

• Those three former Baylor assistants have combined to win 206 games as head coaches (thru 11/18/18).

# ONE OF 16 TEAMS WITH FOUR SWEET 16 APPEARANCES SINCE 2010

• Baylor is one of 16 teams nationally to make four Sweet 16 appearances in the last nine years.

• The Bears are joined by Arizona, Duke, Florida, Gonzaga, Kansas, Kentucky, Louisville, Michigan, Michigan State, North Carolina, Ohio State, Syracuse, West Virginia, Wisconsin and Xavier.

• Scott Drew is the youngest of 11 coaches nationally to lead his current program to four Sweet 16s since 2010. Drew (48) is joined by Arizona's Sean Miller (49), Gonzaga's Mark Few (55), Kansas' Bill Self (55), Kentucky's John Calipari (59), Michigan State's Tom Izzo (63), North Carolina's Roy Williams (68), Duke's Mike Krzyzewski (71), Syracuse's Jim Boeheim (73),

# **UP NEXT**

- Baylor returns home to host TCU at 7 p.m. CT Saturday on ESPNU. The Bears lost 85-81 at TCU to open Big 12 play.
- BU then heads back on the road to face Texas in Austin at 7 p.m. CT Wednesday on LHN.

# GAME 20 – at OKLAHOMA TEAM NATIONAL RANKINGS

Games Thru Jan. 26, 2019

	NAT'L
Adjusted Offensive Efficiency (110.3)	55th
Adjusted Defensive Efficiency (95.7)	50th
Scoring Defense (64.5)	29th
Effective FG Percentage Defense (.479)	65th
Rebounding Margin (+6.5)	25th
Blocked Shots Per Game (5.1)	24th
Block Percentage (14.8)	13th
Offensive Rebounds Per Game (13.6)	15th
Offensive Rebound Percentage (38.4)	4th

# **BIG 12/NATIONAL RANKINGS**

Games Thru Jan. 26, 2019

# MAKAI MASON


	BIG 12	NAT'L
Scoring (15.5)	5th	
Assists (2.9)	11th	
Free Throw Percentage (.836)	5th	
3-Point FG Made (2.0)	8th	
Minutes (32.1)	12th	

# KING MCCLURE

	BIG 12	NAT'L
Scoring (10.5)	21st	
Rebounding (5.5)	15th	
Steals (1.6)	6th	
3-Point Percentage (.383)	9th	
3-Pointers Made/Game (1.9)	10th	
Defensive Rebounds (4.2)	13th	
Minutes (30.1)	19th	
Double-Doubles (1)	12th	

# MARK VITAL

	BIG 12	NAT'L
Rebounding (7.3)	5th	
Offensive Rebounding (3.8)	1st	6th
Minutes (26.4)	30th	
Double-Doubles (1)	12th	



1 – DARIUS ALLEN G • 6-4 • 205 • JR. • JC **MELBOURNE, FLA. (PALM BEACH STATE)** 

# SEASON/CAREER HIGHS

Points: - 6 vs. Southern (11/10/18) FG: - 2 vs. Southern (11/10/18); vs. Prairie View A&M (11/12/18) FGA: - 7 vs. Southern (11/10/18); vs. Prairie View A&M (11/12/18) **3FG:** – 1, three times 3FGA: - 6 vs. Southern (11/10/18) FT: - 1, three times FTA: - 3 vs. Southern (11/10/18) Rebounds: - 5 vs. Texas Southern (11/6/18) Assists: - 2 vs. Prairie View A&M (11/12/18) Turnovers: - 2 vs. Texas Southern (11/6/18) Blocks: - 2 vs. Southern (11/10/18); vs. Nicholls (11/16/18) Steals: - 2 vs. Ole Miss (11/23/18) Minutes Played: - 26 vs. Texas Southern (11/6/18)

MISCELLANEOUS		
	18-19	BU RECORD
Double-Figure Points:	-	_
Double-Figure Rebounds:	-	_
Double-Doubles:	_	_
5+ Assists:	-	_
2+ Blocks:	2	2-0
Led team in Points:	-	_
Led team in Rebounds:	-	_
Led team in Blocks:	2	2-0
Led team in Assists:	_	_

# ALLEN NOTEBOOK

at Texas Tech at lowa State

West Virginia

at Kansas State

**Oklahoma State** 

at Kansas

Texas

- JuCo transfer guard, played previous two seasons at Palm Beach State in Palm Beach Gardens, Fla.
- Has played in 8 games, coming off bench 7 times and making 1 start
- Saw first action in more than 3 weeks when he played 2 minutes off bench late in 1st half at West Virginia (1/21)
- Started and played 26 minutes in Baylor debut vs. Texas Southern (11/6), had 2 points and 5 rebounds
- Scored in double-figures in 34 in 59 career JuCo games played, including seven games of 20+ points
- Averaged 14.5 points, 4.5 rebounds and 2.0 steals per game as sophomore in 2017-18
- Recorded 4 double doubles at Palm Beach State, averaging 25.5 points and 10.3 rebounds in those 4 games
- Played high school basketball at Florida Air Academy as junior and at Chaminade Madonna Prep as senior
- Dunked so hard in a game at Florida Air Academy that lights went out in gym at City of Palms Classic

2018-19 GAME	-BY-G/	AME											
OPPONENT	DATE	GS	MIN	FG	3FG	FT	OR-DR-TR	PF	Α	Т	В	S	PTS
Texas Southern	11/6	*	26	1-5	0-3	0-2	2-3-5	0	1	2	1	1	2
Southern	11/10		19	2-7	1-6	1.3	1-1-2	1	0	0	2	1	6
Prairie View A&M	11/12		16	2-7	1-4	0-0	0-1-1	2	2	1	0	1	5
Nicholls State	11/16		11	1-3	0-1	1-2	1-0-1	1	0	0	2	0	3
vs. Ole Miss	11/23		13	1-2	0-1	0-0	0-1-1	4	1	1	1	2	2
vs. George Mason	11/24		5	1-2	0-1	1-2	0-1-1	0	0	1	0	0	3
South Dakota	11/27			DNP									
at Wichita State	12/1			DNP									
at Arizona	12/15			DNP									
Stephen F. Austin	12/18			DNP									
Oregon	12/21			DNP									
New Orleans	12/29		4	1-1	1-1	0-0	0-1-1	0	0	0	0	0	3
at TCU	1/5			DNP									
lowa State	1/8			DNP									
Kansas	1/12			DNP									
at Oklahoma State	1/14			DNP									
Texas Tech	1/19			DNP									
at West Virginia	1/21		2	0-0	0-0	0-0	0-0-0	0	0	0	0	1	0
Alabama	1/26			DNP									
at Oklahoma	1/28												
TCU	2/2												
at Texas	2/6												
Kansas State	2/9												
Oklahoma	2/11												

ALLEN'S (	CAREER	STATS															
YEAR	GP-GS	MIN-AVG	FG-A	PCT	3FG-A	PCT	FT-A	PCT	OFF·DEF·TOT	AVG	PF∙D	Α	TO	В	S	TP	AVG
2018-19 (JR.)	8-1	96-12.0	9-27	.333	3-17	.176	3-9	.333	4-8-12	1.5	8-0	4	5	6	6	24	3.0
CAREER	8-1	96-12.0	9-27	.333	3.17	.176	3.9	.333	4-8-12	1.5	8-0	4	5	6	6	24	3.0

2/16

2/19

2/23

2/27

3/2

3/6

# **2018-19 BAYLOR BASKETBALL GAME NOTES**



# 2 – DEVONTE BANDOO

G • 6-3 • 195 • JR. • JC **BRAMPTON, ONTARIO (HUTCHINSON CC)** 

# SEASON/CAREER HIGHS

Points: - 25 vs. Southern (11/10/18)
FG: - 7 vs. Southern (11/10/18)
FGA: - 12 vs. Southern (11/10/18)
3FG: - 4 vs. Southern (11/10/18)
3FGA: - 8 vs. Southern (11/10/18)
FT: - 7 vs. Southern (11/10/18)
FTA: - 7 vs. Southern (11/10/18)
Rebounds: - 6 vs. Southern (11/10/18)
Assists: - 4 vs. New Orleans (12/29/18); at West Virginia (1/21/19)
Turnovers: – 2, four times
Blocks: - 1 at Oklahoma State (1/14/19); vs. Texas Tech (1/19/19)
Steals: - 3 vs. Southern (11/10/18)
Minutes Played: - 37 vs. Prairie View A&M (11/12/18)

18-19	BU RECORI
5	4-1
_	_
_	_
1	1-0
_	_
1	1-0
1	1-0
1	1-0
1	1-0
6	4-2
	5 - 1 - 1 1 1 1 1

# **BANDOO NOTEBOOK**

at Kansas State

Oklahoma State

at Kansas

- Canadian JuCo transfer guard, played previous two seasons at Hutchinson (Kan.) Community College
- Has seen action in all 19 games, making 5 starts; played 30+ minutes in 3 games and 20+ minutes 7 times
- Last 6 Games: 8.3 PPG, 11-of-21 (52%) from 3-point range; Prior 10 Games: 3.1 PPG, 4-of-22 (18%) from 3-point range
- Posted 50 points in 103 minutes over last 6 games; had 17 points in 84 minutes over prior 7 games after moving to reserve role
  - Had 13 points, team-high 4 assists and just 1 turnover in 28 minutes off bench in win at West Virginia (1/21)
  - Came off bench to score 13 points in 11 minutes in win over No. 20 Iowa State (1/8). Hit clutch free throws with 5 seconds left.
  - Made first start at Baylor and had game-highs in points (25), rebounds (6), steals (3) and minutes (34) vs. Southern (11/10)
  - Played 30 minutes off bench in Baylor debut vs. Texas Southern (11/6), posting 10 points, 2 rebounds and 2 assists
  - Scored 1,072 points over 72 games during JuCo career, averaging 14.9 points in 27.1 minutes per game
  - Hutchinson went 63-9 in games Bandoo played; scored in double figures in 60 of 72 games, including 11 games with 20+ points • Finished JuCo career with streak of 21 consecutive games scoring in double figures, averaging 19.0 ppg during streak
  - Started 35 games as sophomore at Hutch, averaging 16.6 points, 5.8 rebounds and 2.9 assists in 32.1 minutes per game
  - Shot .438 from 3-point range in 2017-18, connecting on 64-of 146 attempts
  - Helped Hutchinson win 2017 NJCAA Division I national title, scoring team-high 22 points in championship game

2018-19 GAME-	BY-G/	ME											
OPPONENT	DATE	GS	MIN	FG	3FG	FT	OR·DR·TR	PF	Α	Т	В	S	PTS
Texas Southern	11/6		30	4-8	1-2	1.1	0-2-2	1	2	2	0	0	10
Southern	11/10	*	34	7-12	4-8	7.7	1-5-6	0	2	0	0	3	25
Prairie View A&M	11/12	*	37	6-9	2-5	2-2	0-1-1	3	2	2	0	0	16
Nicholls State	11/16	*	24	3-6	1-3	0-0	0-1-1	1	2	0	0	2	7
vs. Ole Miss	11/23	*	7	0-2	0-0	0-0	0-1-1	0	0	1	0	0	0
vs. George Mason	11/24	*	20	3-6	1-4	0-0	0-3-3	1	0	1	0	0	7
South Dakota	11/27		7	0-0	0-0	0-0	0-0-0	0	2	0	0	0	0
at Wichita State	12/1		17	1-5	0-2	0-0	0-2-2	0	0	1	0	0	2
at Arizona	12/15		13	1-4	0-1	0-0	1-2-3	1	0	0	0	0	2
Stephen F. Austin	12/18		16	0-4	0-4	3-4	0-2-2	0	2	1	0	0	3
Oregon	12/21		11	1-4	0-2	0-0	0-0-0	1	2	1	0	0	2
New Orleans	12/29		16	3-7	2-5	0-0	0-1-1	0	4	1	0	0	8
at TCU	1/5		4	0-1	0-1	0-0	0-0-0	1	0	0	0	0	0
lowa State	1/8		11	4-5	3-4	2-2	0-0-0	0	1	1	0	0	13
Kansas	1/12		14	3-6	2-4	1.1	1-1-2	3	0	2	0	0	9
at Oklahoma State	1/14		18	1-5	1-2	0-0	0-2-2	1	0	2	1	0	3
Texas Tech	1/19		20	2-7	2-4	2-2	0-1-1	0	0	0	1	0	8
at West Virginia	1/21		28	4-9	3-6	2-2	0-1-1	2	4	1	0	1	13
Alabama	1/26		12	2-5	0-1	0-0	2-0-2	1	1	0	0	2	4
at Oklahoma	1/28												
TCU	2/2												
at Texas	2/6												
Kansas State	2/9												
Oklahoma	2/11												
at Texas Tech	2/16												
at Iowa State	2/19												
West Virginia	2/23												
Texas	2/27												

BANDOO'S	S CAREE	R STATS															
YEAR	GP-GS	MIN-AVG	FG-A	PCT	3FG-A	PCT	FT-A	PCT	OFF·DEF·TOT	AVG	<b>PF</b> ·D	Α	TO	В	S	TP	AVG
2018-19 (JR.)	19-5	338-17.8	45-105	.429	22-58	.379	20-21	.952	5-25-30	1.6	16-0	24	16	2	8	132	6.9
CAREER	19-5	338-17.8	45-105	.429	22-58	.379	20-21	.952	5-25-30	1.6	16-0	24	16	2	8	132	6.9

3/2

3/6



# 12 – JARED BUTLER G • 6-3 • 185 • FR. • HS

**RESERVE, LA. (RIVERSIDE ACADEMY)** 

# SEASON/CAREER HIGHS

Points: - 22 vs. Prairie View A&M (11/12/18) FG: - 7 vs. Prairie View A&M (11/12/18); vs. Texas Tech (1/19/19) FGA: - 15 vs. Texas Tech (1/19/19) 3FG: - 4 vs. Kansas (1/12/19); at Oklahoma State (1/14/19) 3FGA: - 8 vs. Kansas (1/12/19); vs. Texas Tech (1/19/19) FT: - 6 vs. New Orleans (12/29/18) FTA: - 8 vs. New Orleans (12/29/18) Rebounds: - 5 vs. Ole Miss (11/23/18) Assists: - 6 vs. New Orleans (12/29/18) Turnovers: - 3, four times Blocks: - 1 three times Steals: - 3 vs. Texas Tech (1/19/19) Minutes Played: - 35 at Oklahoma State (1/14/19)

MISCE	LLANE	OUS

Double-Figure Points:	6	4-2
Double-Figure Rebounds:	_	_
Double-Doubles:	_	_
20+ Points:	1	1-0
5+ Assists:	4	4-0
Led team in Points:	3	2-1
Led team in Rebounds:	_	_
Led team in Assists:	4	3-1
Led team in Blocks:	1	1-0
Led team in Bench Points:	6	5-1

18-19

**BU RECORD** 

# BUTLER NOTEBOOK

Kansas State Oklahoma

at Texas Tech

at Iowa State

West Virginia

at Kansas State

Oklahoma State

at Kansas

Texas

- Consensus top 100 national recruit, ranked as high as No. 75 nationally in 2018 recruiting class
- True freshman PG, has played in every game and made 6 starts, including each of last 5 games
- Moved to starting lineup after Tristan Clark's injury in 5 games since, averaging 13.2 points, 4.0 assists and 1.2 steals
- Led Bears with 19 points and 5 assists in win vs. No. 8 Texas Tech (1/19) had 14 pts, 2 assts and 3 steals in 2nd half
- Played career-high 35 minutes, recording 16 points (4-of-7 from 3-point range) and 4 assists in win at Oklahoma State (1/14)
- Made 2nd career start vs. Kansas (1/12), led team with 14 points and 4 assists, added 4 rebounds in 31 minutes
  - Posted 16 points, 6 assists and just 1 turnover in 25 minutes off bench vs. New Orleans (12/29)
- Had 22 points in 31 mins off bench vs. PVAMU (11/12) first BU true freshman with 20+ pts since Isaiah Austin on 2/27/13
- Became first BU freshman point guard to start in collegiate debut since Curtis Jerrells in 2005, logged 21 minutes vs. TXSO (11/6)
- Originally enrolled at Alabama in summer 2018, but transferred to Baylor in August and received immediate eligibility
- Two-time All-State selection at Riverside, helped team win three state championships, including first as 8th grader in 2014 • Earned first-team All-State honors after averaging 27.4 points, 8.8 rebounds, 8.4 assists and 3.0 steals in 2017-18
- New Orleans Times-Picayune 2017-18 Player of the Year
- From same hometown as former Baylor stars Tweety Carter and Rico Gathers

2018-19 GAME-	BY-G/	ME											
OPPONENT	DATE	GS	MIN	FG	3FG	FT	OR-DR-TR	PF	Α	Т	В	S	PTS
Texas Southern	11/6	*	21	1-6	0-3	0-0	0-0-0	4	1	3	0	2	2
Southern	11/10		20	3-7	2-4	1-2	0-2-2	2	5	0	0	1	9
Prairie View A&M	11/12		31	7-10	3-5	5-6	1-3-4	2	1	1	1	0	22
Nicholls State	11/16		25	1-9	1-6	2-2	0-4-4	1	1	1	0	0	5
vs. Ole Miss	11/23		33	4-11	0-5	3-3	0-5-5	2	1	2	0	2	11
vs. George Mason	11/24		22	0-5	0-5	4-4	0-0-0	4	1	1	0	1	4
South Dakota	11/27		16	1-5	0-1	0-0	0-3-3	3	0	0	1	1	2
at Wichita State	12/1		12	2-3	1-2	0-0	0-0-0	0	0	1	0	0	5
at Arizona	12/15		13	2-4	1-3	0-0	0-1-1	1	0	1	1	1	5
Stephen F. Austin	12/18		14	0-5	0-4	2-2	0-1-1	1	1	0	0	1	2
Oregon	12/21		15	1-2	0-0	0-0	1-0-1	1	3	1	0	1	2
New Orleans	12/29		25	4-7	2-4	6-8	0-2-2	0	6	1	0	1	16
at TCU	1/5		19	2-4	0-1	0-0	1-2-3	5	4	0	0	0	4
lowa State	1/8		22	0-2	0-1	2-2	0-2-2	1	2	3	0	1	2
Kansas	1/12	*	31	4-9	4-8	2-2	1-3-4	3	4	3	0	1	14
at Oklahoma State	1/14	*	35	6-12	4-7	0-0	0-3-3	3	4	2	0	1	16
Texas Tech	1/19	*	29	7-15	2-8	3-3	1-0-1	2	5	1	0	3	19
at West Virginia	1/21	*	22	2-6	2-4	2-4	1-3-4	4	2	3	0	0	8
Alabama	1/26	*	31	3-8	2-6	1-2	0-4-4	2	5	1	0	1	9
at Oklahoma	1/28												
TCU	2/2												
at Texas	2/6												

<b>BUTLER'S</b>	CAREER	STATS															
YEAR	GP-GS	MIN-AVG	FG-A	PCT	3FG-A	PCT	FT·A	PCT	OFF·DEF·TOT	AVG	<b>PF</b> ·D	Α	TO	В	S	TP	AVG
2018-19 (FR.)	19-6	436-22.9	50-130	.385	24-77	.312	33-40	.825	6-38-44	2.3	41-1	46	25	3	18	157	8.3
CAREER	19-6	436-22.9	50·130	.385	24-77	.312	33-40	.825	6-38-44	2.3	41-1	46	25	3	18	157	8.3

2/9

2/11

2/16

2/19

2/23

2/27

3/2

3/6

# 2018-19 BAYLOR BASKETBALL GAME NOTES



# 25 – TRISTAN CLARK F • 6-9 • 240 • SO. • 1L SAN ANTONIO, TEXAS (WAGNER HS)

# SEASON HIGHS

Points: - 27 vs. Ole Miss (11/23/18) FG: - 11 vs. Ole Miss (11/23/18) FGA: - 13 vs. Ole Miss (11/23/18); at TCU (1/5/19) 3FG: - 1 vs. Texas Southern (11/6/18) 3FGA: - 1, four times FT: - 7 vs. Prairie View A&M (11/12/18) FTA: - 10 vs. SFA (12/18/18) Rebounds: - 12 vs. New Orleans (12/29/18) Assists: - 4, three times Turnovers: - 4 vs. Oregon (12/21/18) Blocks: - 6 vs. South Dakota (11/27/18) Steals: - 3 vs. SFA (12/18/18) Minutes Played: - 38 vs. Oregon (12/21/18)

# CAREER HIGHS

Points: - 27 vs. Ole Miss (11/23/18) FG: - 11 vs. Ole Miss (11/23/18) FGA: - 13, three times 3FG: -1, three times 3FGA: - 2 at Iowa State (1/13/18) FT: - 7 vs. Prairie View A&M (11/12/18) FTA: - 10 vs. SFA (12/18/18) Rebounds: - 15 at Iowa State (1/13/18) Assists: – 4, four times Turnovers: - 4 vs. Oregon (12/21/18) Blocks: - 6 vs. South Dakota (11/27/18) Steals: - 3 vs. SFA (12/18/18) Minutes Played: - 38 vs. Oregon (12/21/18)

# MISCELLANEOUS

	18-19	CAREER	BU RECORD
Double-Figure Points:	11	21	13-8
Double-Figure Rebounds:	1	3	2-1
Double-Doubles:	1	3	2-1
20+ Points:	2	2	0-2
2+ Blocks:	11	20	13-7
Led team in Points:	5	6	1-5
Led team in Rebounds:	5	11	5-6
Led team in Blocks:	12	19	10-9
Led team in Assists:	3	5	3-2

# **CLARK NOTEBOOK**

- Strong, skilled sophomore power forward; consensus four-star recruit out of San Antonio's Wagner High School
- Ruled out for season after suffering left-knee injury on Jan. 8 vs. Iowa State expected to have surgery next week
  - Led nation with .737 field goal percentage until he fell from qualification on Jan. 26 (min. 75% games played)
  - Scored in double-figures in 11 of 14 games this season after doing so in 10 of 33 games last year
- Started first 14 games this season and recorded multiple blocks in 11 of 14 games, including 3 games with 5 + blocks
- Earned first Big 12 Player of the Week honor after 17 points (8 of 9 FGs), 12 rebounds and 5 blocks vs. New Orleans (12/29/18)
  - Shot perfect 9-of-9 from field for 24 points in career-high 37 minutes vs. SFA (12/18/18)
- Blocked career-high 6 shots vs. South Dakota (11/27/18), helping team record 12 blocks, tied for 4th-most in program history
- Scored career-high 27 points on 11 of 13 shooting in career-high 35 minutes vs. Ole Miss (11/23/18)
- Notched then-career-highs in points (17), blocks (5) and assists (4) in 27 minutes of win vs. Prairie View A&M (11/12/18)
- Current .6629 career FG% (177-of-267) would break program record if he met the 200 FGM minimum (Josh Lomers .6627)
- Led team with .608 field goal percentage in 2017-18, 2nd best by a freshman in program history (Quincy Acy .655)
- 30 starts last season were 3rd-most by a true freshman in program history (Quincy Miller 36 in 2012, Isaiah Austin 35 in 2013)
- Named 2017 6A Player of the Year by Texas Association of Basketball Coaches
- · Ranked No. 8 recruit in Texas and No. 106 overall in 2017 class by 247Sports composite rankings
- Played all 39 games as senior, averaging 17.5 points, 10.1 rebounds, 2.8 assists and 2.1 blocks per game

# 2018-19 GAME-BY-GAME

at Kansas

OPPONENT	DATE	GS	MIN	FG	3FG	FT	OR·DR·TR	PF	Α	Т	В	S	PTS
Texas Southern	11/6	*	19	5-7	1-1	0-0	2-1-3	5	0	1	2	0	11
Southern	11/10	*	22	8-9	0-0	1-1	4-2-6	4	1	1	2	0	17
Prairie View A&M	11/12	*	27	5-5	0-0	7-9	2-5-7	3	4	2	5	1	17
Nicholls State	11/16	*	25	5-7	0-0	0-1	2-3-5	2	4	1	2	1	10
vs. Ole Miss	11/23	*	35	11-13	0-0	5-8	1-5-6	4	1	1	2	0	27
vs. George Mason	11/24	*	34	2-4	0-0	3-4	2-2-4	5	1	1	2	2	7
South Dakota	11/27	*	27	3-5	0-0	2-2	2-4-6	3	0	0	6	0	8
at Wichita State	12/1	*	29	5-8	0-1	2-3	4-4-8	2	1	3	3	1	12
at Arizona	12/15	*	26	4-5	0-1	0-0	2-4-6	3	2	3	0	1	8
Stephen F. Austin	12/18	*	37	9-9	0-0	6-10	4-3-7	2	1	1	2	3	24
Oregon	12/21	*	38	6-10	0-0	1.3	3-5-8	2	1	4	2	1	13
New Orleans	12/29	*	29	8-9	0-0	1.1	1-11-12	1	0	2	5	2	17
at TCU	1/5	*	35	7-13	0-1	4-6	2-4-6	2	4	3	1	1	18
lowa State	1/8	*	34	6-10	0-0	4-6	0-4-4	3	3	0	0	2	16
Kansas	1/12			DNP									
at Oklahoma State	1/14			DNP									
Texas Tech	1/19			DNP									
at West Virginia	1/21			DNP									
Alabama	1/26			DNP									
at Oklahoma	1/28												
TCU	2/2												
at Texas	2/6												
Kansas State	2/9												
Oklahoma	2/11												
at Texas Tech	2/16												
at Iowa State	2/19												
West Virginia	2/23												
Texas	2/27												
at Kansas State	3/2												
Oklahoma State	3/6												

CLARK'S (	CAREER	STATS															
YEAR	GP·GS	MIN-AVG	FG·A	PCT	3FG-A	PCT	<b>FT</b> ·A	PCT	OFF·DEF·TOT	AVG	PF·D	Α	TO	В	S	TP	AVG
2017-18 (FR.)	33-30	657-19.9	93-153	.608	2-7	.286	36-55	.655	47-101-148	4.5	80-3	25	38	29	18	224	6.8
2018-19 (SO.)	14-14	417-29.8	84-114	.737	1-4	.250	36-54	.667	31-57-88	6.3	41-2	23	23	34	15	205	14.6
CAREER	47-44	1074-22.9	177-267	.663	3-11	.273	72·109	.661	78-158-236	5.0	121-5	48	61	63	33	429	9.1



**33 – FREDDIE GILLESPIE** 

F • 6-8 • 240 • RJR. • SQ

ST. PAUL, MINN. (CARLETON)

# **SEASON/CAREER HIGHS**

Points: — 8 vs. Alabama (1/26/19) FG: — 4 vs. Alabama (1/26/19) FGA: — 6 vs. Alabama (1/26/19) 3FG: — 3FGA: — FT: — 4 at Oklahoma State (1/14/19); vs. Texas Tech (1/19/19) FTA: — 4 at Oklahoma State (1/14/19); vs. Texas Tech (1/19/19) Rebounds: — 7 vs. Texas Southern (11/6/18) Assists: — 1 vs. Prairie View A&M (11/12/18); vs. Alabama (1/26/19) Turnovers: — 3 vs. Kansas (11/12/19) Blocks: — 2 vs. Prairie View A&M (11/12/18) Steals: — 2 vs. Kansas (1/12/19) Minutes Played: — 22 vs. Southern (11/10/18)

MISCELLANEOUS		
	18-19	BU RECOR
Double-Figure Points:	_	_
Double-Figure Rebounds:	_	_
Double-Doubles:	_	_
2+ Blocks:	1	1-0
Led team in Points:	_	_
Led team in Rebounds:	1	1-0
Led team in Blocks:	1	0-1
Led team in Assists:	_	_
Led team in Bench Points:	1	1-0

# **GILLESPIE NOTEBOOK**

- Former walk-on forward, sat out 2017-18 after transferring from Division III Carleton College in Northfield, Minn.
- Has seen 66 minutes of action over 5 games since Tristan Clark's injury; played in only 1 of 9 games immediately before injury
- Scored career-high 8 points n 16 minutes of SEC/Big 12 Challenge win over Alabama (1/26)
- Played 20 minutes off bench in win over No. 8 Texas Tech (1/19), posting 6 points and 5 rebounds, including 4 late free throws
- Came off bench for 13 minutes of action on Jan. 12 vs. Kansas; most since starting game 3 of season on Nov. 12
- Made first start at Baylor and had 6 rebounds in 22 minutes vs. Southern (11/10)
- Made Baylor debut with 7 points and 7 rebounds in 18 minutes off bench vs. Texas Southern (11/6)
- Awarded scholarship prior to 2018-19 season
- Played only 16 minutes during 2015-16 freshman season at Carleton, totaling 4 points, 7 rebounds and 2 blocks
- Developed into 2nd-team All-MIAC and All-MIAC Defensive Team selection as sophomore in 2016-17
- Averaged 10.0 points, 8.3 rebounds and 23.6 blocks in 22.8 minutes per game during sophomore season
- First played organized basketball in eighth grade and missed parts of three high school seasons with injuries
- AP distinction scholar and summa cum laude graduate at East Ridge High School in Woodbury, Minn.

2018-19 GAME-	BY-GA	ME											
OPPONENT	DATE	GS	MIN	FG	3FG	FT	OR·DR·TR	PF	Α	Т	В	S	PTS
Texas Southern	11/6		18	3-4	0-0	1-3	5-2-7	4	0	1	0	0	7
Southern	11/10	*	22	0-1	0-0	0-0	4-2-6	4	0	0	0	0	0
Prairie View A&M	11/12	*	16	0-1	0-0	0-0	0-2-2	2	1	2	2	0	0
Nicholls State	11/16		8	0-1	0-0	0-1	0-0-0	3	0	0	0	0	0
vs. Ole Miss	11/23		5	0-0	0-0	0-0	1-0-1	1	0	2	0	0	0
vs. George Mason	11/24			DNP									
South Dakota	11/27			DNP									
at Wichita State	12/1			DNP									
at Arizona	12/15			DNP									
Stephen F. Austin	12/18			DNP									
Oregon	12/21			DNP									
New Orleans	12/29		4	2-2	0-0	0-0	0-0-0	0	0	0	1	0	4
at TCU	1/5			DNP									
lowa State	1/8			DNP									
Kansas	1/12		13	1-4	0-0	0-0	2-1-3	1	0	3	1	2	2
at Oklahoma State	1/14		9	0-0	0-0	4-4	1-1-2	2	0	0	0	1	4
Texas Tech	1/19		20	1-2	0-0	4-4	2-3-5	3	0	1	0	1	6
at West Virginia	1/21		8	1-2	0-0	0-0	3-1-4	4	0	0	0	0	2
Alabama	1/26		16	4-6	0-0	0-0	1-0-1	2	1	1	0	0	8
at Oklahoma	1/28												
TCU	2/2												
at Texas	2/6												
Kansas State	2/9												
Oklahoma	2/11												
at Texas Tech	2/16												
at Iowa State	2/19												
West Virginia	2/23												
Texas	2/27												
at Kansas State	3/2												
Oklahoma State	3/6												
at Kansas	3/9												

GILLESPIE	'S CAR	LETON STAT	rs														
YEAR	GP-GS	MIN-AVG	FG-A	PCT	3FG-A	PCT	FT·A	PCT	OFF·DEF·TOT	AVG	<b>PF</b> ·D	Α	TO	В	S	TP	AVG
2015-16 (FR.)	4-0	16-4.0	1-2	.500	0-0	.000	2-8	.250	0-7-7	1.8	2-0	1	0	2	1	4	1.0
2016-17 (SO.)	27-23	616-22.8	117-220	.532	0-0	.000	35-60	.583	72-152-224	8.3	75-3	22	37	69	15	269	10.0
CAREER	31.23	632·20.4	118-222	.532	0-0	.000	37-68	.544	72-159-231	7.5	77.3	23	37	71	16	273	8.8
GILLESPIE	'S BAY	LOR STATS															
YEAR	GP·GS	MIN-AVG	FG-A	PCT	3FG-A	PCT	<b>FT</b> ·A	PCT	OFF·DEF·TOT	AVG	<b>PF</b> ·D	Α	TO	В	S	TP	AVG
2018-19 (RJR.	) 11-2	139-12.6	12-23	.522	0-0	.000	9-12	.750	19-12-31	2.8	26-0	2	10	4	4	33	3.0
BU CAREER	11.2	139-12.6	12.23	.522	0.0	.000	9-12	.750	19-12-31	2.8	26-0	2	10	4	4	33	3.0
NCAA CAREER	42-25	771-18.4	130-245	.531	0-0	.000	46-80	.575	91-171-262	6.2	103-3	25	47	75	20	306	7.3

# 2018-19 BAYLOR BASKETBALL GAME NOTES



**4 — MARIO KEGLER** G/F • 6-7 • 230 • RSO. • SO JACKSON, MISS. (MISSISSIPPI STATE)

# SEASON HIGHS

Points: — 18 at West Virginia (1/21/19)
FG: – 7 vs. Alabama (1/26/19)
FGA: — 16 at Wichita State (12/1/18)
3FG: – 1, six times
3FGA: - 6 vs. South Dakota (11/27/18); at Wichita State (12/1/18)
FT: — 5 at West Virginia (1/21/19)
FTA: - 8 vs. South Dakota (11/27/18)
Rebounds: – 10 vs. Iowa State (1/8/19)
Assists: - 3 vs. Kansas (1/12/19)
Turnovers: – 5 at Arizona (12/15/18)
Blocks: - 3 vs. South Dakota (11/27/18); at Oklahoma State (1/14/19)
Steals: - 2 vs. New Orleans (12/29/18); vs. Kansas (1/12/19)
Minutes Played: - 34 at Wichita State (12/1/18)

# **CAREER HIGHS**

Points: – 18 at West Virginia (1/21/19)
FG: – 7 vs. South Carolina (2/11/17); vs. Alabama (1/26/19)
FGA: — 16 at Wichita State (12/1/18)
3FG: - 4 vs. Georgia State (12/4/16); vs. Tennessee (2/4/17)
3FGA: - 8 vs. Georgia State (12/4/16)
FT: – 5, three times
FTA: — 8 vs. South Dakota (11/27/18)
Rebounds: – 10 vs. Iowa State (1/8/19)
Assists: – 5 at Arkansas (1/10/17)
Turnovers: — 5 at South Carolina (2/28/17); at Arizona (12/15/18)
Blocks: - 3 vs. South Dakota (11/27/18); at Oklahoma State (1/14/19)
Steals: – 2, eight times
Minutes Played: - 35 vs. East Tennessee State (12/14/16)

# MISCELLANEOUS

	18-19	BU RECORD
Double-Figure Points:	6	5-1
Double-Figure Rebounds:	1	1-0
Double-Doubles:	_	_
2+ Blocks:	2	2-0
Led team in Points:	2	1-1
Led team in Rebounds:	2	2-0
Led team in Blocks:	1	1-0
Led team in Assists:	_	_

1253-27.8

152-367

.414

46-155

.297

KEGLER'S	S MISSIS	SIPPI STAT	E STATS														
YEAR	<b>GP</b> ·GS	MIN-AVG	FG-A	PCT	3FG-A	PCT	FT-A	PCT	OFF·DEF·TOT	AVG	PF-D	Α	TO	В	S	TP	AVG
2016-17 (FR.)	32-31	901-28.2	106-252	.421	40-116	.345	58-88	.659	37-138-175	5.5	78-2	37	60	8	22	310	9.7
MSU CAREE	R 32-31	901-28.2	106-252	.421	40-116	.345	58-88	.659	37-138-175	5.5	78-2	37	60	8	22	310	9.7
<b>KEGLER'S</b>		ρετλτο															
													= 0	_	_		
YEAR	GP·GS	MIN-AVG	FG-A	PCT	3FG-A	PCT	FT-A	PCT	OFF-DEF-TOT	AVG	PF-D	A	TO	В	S	TP	AVG
2018-19 (RSC	).) 13-13	352-27.1	46-115	.400	6-39	.154	22-35	.629	21-59-80	6.2	38-0	12	29	10	8	120	9.2
<b>BU CAREER</b>	13-13	352-27.1	46-115	.400	6-39	.154	22-35	.629	21-59-80	6.2	38-0	12	29	10	8	120	9.2

80-123

.650

58-197-255

5.7

116-2

49 89 18 30

3/6 3/9

**Oklahoma State** 

at Kansas

# **KEGLER NOTEBOOK**


- Long, athletic wing, sat out 2017-18 season after transferring following freshman year Mississippi State
- Has scored 10+ points in 6 games at Baylor and has grabbed 5+ rebounds in 12 of 13 games played at BU
- Averaged 17.5 points and 7.0 rebounds in pair of wins last week, posting 17p/7r vs. Alabama and 18p/7r at West Virginia
- Had career high 10 rebounds to go with 7 points, 2 assists, 1 block and 1 steal in win over No. 20 Iowa State (1/8/19)
- Scored then season high 13 points, including crucial late-game 3-pointer, in only 22 minutes of win at Arizona (12/15/18)
- Posted 12 points, 6 rebounds and career-high 3 blocks in 31 minutes vs. South Dakota (11/27/18)
- Made BU debut on Nov. 27 vs. South Dakota, going 629 days between last game at MSU and first game at Baylor
- Started 31 games as true freshman at Mississippi State in 2016-17, averaging 9.7 points and 5.5 rebounds in 28.2 minutes
- Started all 18 games in SEC play, averaging 10.8 points, 5.6 rebounds and 1.6 assists in 29.2 minutes per game
- Scored in double-figures in 16 of 32 games at MSU, including career-highs of 17 points and 9 boards at Tennessee (2/4/17)
   Sank multiple 3-pointers in 13 games, including 5-game stretch when he went a combined 13-of-22 from downtown
- Ranked No. 47 recruit nationally in 2016 ESPN100 and No. 52 overall in 247Sports composite rankings

2018-19 GAME	:-BY-G/	AME											
OPPONENT	DATE	GS	MIN	FG	3FG	FT	OR-DR-TR	PF	Α	Т	В	S	PTS
Texas Southern	11/6			DNP									
Southern	11/10			DNP									
Prairie View A&M	11/12			DNP									
Nicholls State	11/16			DNP									
vs. Ole Miss	11/23			DNP									
vs. George Mason	11/24			DNP									
South Dakota	11/27	*	31	4-11	1-6	3-8	2-4-6	1	1	1	3	0	12
at Wichita State	12/1	*	34	5-16	0-6	2-2	3-3-6	4	0	2	0	0	12
at Arizona	12/15	*	22	4-9	1-3	4-4	1-5-6	4	0	5	0	0	13
Stephen F. Austin	12/18	*	23	0-6	0-2	0-0	1-4-5	4	1	3	1	1	0
Oregon	12/21	*	28	2-5	0-2	3-5	0-6-6	4	2	4	0	0	7
New Orleans	12/29	*	30	5-9	0-2	0-0	2-6-8	3	1	2	1	2	10
at TCU	1/5	*	29	4-7	0-1	1-2	1-4-5	4	1	3	0	1	9
lowa State	1/8	*	32	3-10	0-2	1-1	3-7-10	1	2	2	1	1	7
Kansas	1/12	*	31	2-8	1-4	0-1	2-4-6	3	3	2	1	2	5
at Oklahoma State	1/14	*	17	0-4	0-0	1-4	1-2-3	3	0	2	3	0	1
Texas Tech	1/19	*	21	4-8	1-3	0-0	1-4-5	3	0	1	0	0	9
at West Virginia	1/21	*	27	6-9	1-4	5-5	1-6-7	3	1	2	0	1	18
Alabama	1/26	*	27	7-13	1-4	2-3	3-4-7	1	0	0	0	0	17
at Oklahoma	1/28												
TCU	2/2												
at Texas	2/6												
Kansas State	2/9												
Oklahoma	2/11												
at Texas Tech	2/16												
at lowa State	2/19												
West Virginia	2/23												
Texas	2/27												
at Kansas State	3/2												

NCAA CAREER 45-44

9.6

430



# $\frac{10 - \text{MAKAI MASON}}{\text{G} \cdot 6 \cdot 1 \cdot 185 \cdot \text{RSR} \cdot \text{TR}}$

GREENFIELD, MASS. (YALE)

# SEASON HIGHS

Points: - 29 at West Virginia (1/21/19) FG: - 10 at West Virginia (1/21/19) FGA: - 16 at West Virginia (1/21/19) 3FGA: - 9 vs. lowa State (1/8/19); vs. Texas Tech (1/19/19) 3FGA: - 9 vs. lowa State (1/8/19) FT: - 8 vs. George Mason (11/24/18) FTA: - 9 at West Virginia (1/21/19) Rebounds: - 7 at Arizona (12/15/18) Assists: - 5 vs. Ole Miss (11/23/18); vs. New Orleans (12/29/18) Turnovers: - 5 at West Virginia (1/21/19) Blocks: -Steals: - 2 vs. New Orleans (12/29/18) Minutes Played: - 38, three times

# **CAREER HIGHS**

Points: — 31 vs. Baylor (3/19/16)
FG: — 10 at West Virginia (1/21/19)
FGA: – 18, four times
3FG: - 5 vs. Princeton (1/30/16)
3FGA: – 9 at Dartmouth (2/12/16); vs. Iowa State (1/8/19)
FT: - 11 vs. Baylor (3/19/16)
FTA: - 11 vs. Baylor (3/19/16); at SMU (11/22/15)
Rebounds: – 7 at Arizona (12/15/18)
Assists: - 8 at Duke (11/25/15)
Turnovers: - 6 at Princeton (2/19/16); vs. Vermont (12/5/15)
Blocks: – 1, four times
Steals: - 3, three times
Minutes Played: - 40 vs. Duke (3/19/16); vs. Dartmouth (2/27/16)

# MISCELLANEOUS

	18-19	BU RECORD
Double-Figure Points:	15	11-4
Double-Figure Rebounds:	_	_
Double-Doubles:	-	-
20+ Points:	3	3-0
5+ Assists:	2	1-1
Led team in Points:	4	4-0
Led team in Rebounds:	_	_
Led team in Assists:	6	4-2

Mſ	ITER	UUK		

- First graduate transfer in program history, joined Bears after graduating from Yale in May 2018 with political science degree
  - Committed to Baylor in summer 2017, prior to fourth and final season at Yale
- Started and scored 9+ points while playing 20+ minutes in all 16 games played; has played 30+ minutes in 13 of last 15 games

2018-19 BAYLOR BASKETBALL GAME NOTES

- Riding career-best streak of 11 straight games with 10+ points, averaging 16.5 points in 33.2 minutes per game during streak
- Led BU to win at West Virginia (1/21/19) with season-high 29 points in 38 minutes, including 8-of-8 on 2-point field goals
- Scored 25 points, including 7 points in final 2 minutes, to lead Baylor to 73-70 win over No. 20 Iowa State (1/8/19)
- Posted 22 points and career-high 7 rebounds in 35 minutes of win at Arizona (12/15/18)
- Had 18 points in both Emerald Coast Classic games in Florida, vs. Ole Miss (11/23/18) and George Mason (11/24/18)
- Made Baylor debut vs. Nicholls (11/16/18), posted 11 points in 21 minutes while limited due to ankle sprain
- Has scored in double figures in 49 of 77 career games (15 of 16 at Baylor), including 12 games of 20+ points (3 at BU)
- Played 61 games over first two seasons at Yale, but limited to just 1 game over final two seasons by injuries
- Helped Bulldogs to 45-17 record in 62 career games played, including 24-5 in Ivy League
- Three-time Ivy League Player of the Week and 2016 first-team All-Ivy selection
- Started all 30 games and averaged 16.0 points and 3.8 assists in 32.7 minutes per game as sophomore in 2015-16
- Scored career-high 31 points and went perfect 11-of-11 at foul line in 2016 NCAA Tournament first round win over Baylor

# 2018-19 GAME-BY-GAME

MASON

ZUTO TJ GAIVIE				50	250	FT		DE	٨	т	B	6	DTC
OPPONENT Texas Southern	<b>DATE</b> 11/6	GS	MIN	FG DNP	3FG	FT	OR-DR-TR	PF	Α	Т	В	S	PTS
Southern	11/10			DNP									
Prairie View A&M	11/12	*	0.1	DNP	0.5		110	•	4	•	•	4	
Nicholls State	11/16	*	21	4-7	3-5	0-0	1-1-2	0	1	2	0	1	11
vs. Ole Miss	11/23		35	6-14	1.5	5-5	0-0-0	4	5	1	0	1	18
vs. George Mason	11/24	*	38	5-14	0-4	8-8	0-1-1	3	2	3	0	0	18
South Dakota	11/27	*	30	3-8	2-4	2-5	1-3-4	0	4	3	0	0	10
at Wichita State	12/1	*	30	2-11	1-5	4-4	0-3-3	4	1	3	0	0	9
at Arizona	12/15	*	35	8-15	2-7	4-6	2-5-7	2	1	3	0	0	22
Stephen F. Austin	12/18	*	33	5-10	1-3	0-0	0-3-3	2	4	4	0	1	11
Oregon	12/21	*	34	5-10	2-6	2-2	0-3-3	1	4	0	0	0	14
New Orleans	12/29	*	26	4-8	2-5	3-4	1-4-5	1	5	3	0	2	13
at TCU	1/5	*	33	4-12	2-7	5-6	0-3-3	3	3	3	0	1	15
lowa State	1/8	*	38	8-15	4-9	5-6	0-3-3	2	3	2	0	0	25
Kansas	1/12	*	32	3-12	2-8	3-4	0-1-1	4	2	3	0	0	11
at Oklahoma State	1/14	*	28	4-10	3-5	2-2	0-2-2	4	2	2	0	0	13
Texas Tech	1/19	*	32	4-10	4-7	4-4	0-0-0	4	2	1	0	0	16
at West Virginia	1/21	*	38	10-16	2-8	7-9	0-4-4	1	4	5	0	1	29
Alabama	1/26	*	31	5-10	1-4	2-2	0-3-3	1	4	4	0	1	13
at Oklahoma	1/28												
TCU	2/2												
at Texas	2/6												
Kansas State	2/9												
Oklahoma	2/11												
at Texas Tech	2/16												
at Iowa State	2/19												
West Virginia	2/23												
Texas	2/27												
at Kansas State	3/2												
Oklahoma State	3/6												
at Kansas	3/9												

MASON'S	YALE S	TATS															
YEAR	GP·GS	MIN-AVG	FG-A	PCT	3FG-A	PCT	FT-A	PCT	OFF·DEF·TOT	AVG	PF∙D	Α	TO	В	S	TP	AVG
2014-15 (FR.)	31-0	595-19.2	63-139	.453	17-48	.354	48-66	.727	14-55-69	2.2	52-0	49	33	2	20	191	6.2
2015-16 (SO.)	30-30	980-32.7	161-377	.427	55-154	.357	104-129	.806	15-68-83	2.8	55-0	115	91	2	25	481	16.0
2016-17 (JR.)		-redshirt-															
2017-18 (RJR.	) 1-0	21-21.0	2-6	.333	2-3	.667	2-5	.400	0-0-0	0.0	0-0	1	1	0	0	8	8.0
CAREER	62-30	1596-25.7	226-522	.433	74-205	.361	154-200	.770	29-123-152	2.5	107-0	165	125	4	45	680	11.0
MASON'S	BAYLO	R STATS															
YEAR	GP-GS	MIN-AVG	FG-A	PCT	3FG-A	PCT	FT-A	PCT	OFF·DEF·TOT	AVG	PF-D	Α	TO	В	S	TP	AVG
2018-19 (RSR.	.) 16-16	514-32.1	80-182	.440	32-92	.348	56-67	.836	5-39-44	2.8	36-0	47	42	0	9	248	15.5
BU CAREER	16-16	514-32.1	80.182	.440	32-92	.348	56-67	.836	5-39-44	2.8	36-0	47	42	0	9	248	15.5
NCAA CAREER	78-46	2110-27.1	306-704	.435	106-297	.357	210-267	.787	34-162-196	2.5	143-0	212	167	4	54	928	11.9

# **2018-19 BAYLOR BASKETBALL GAME NOTES**



**24 – MATTHEW MAYER** G/F • 6-9 • 200 • FR. • HS

**AUSTIN, TEXAS (WESTLAKE HS)** 

# SEASON/CAREER HIGHS

Points: - 18 vs. Nicholls (11/16/18)
FG: - 7 vs. Nicholls (11/16/18)
FGA: - 12 vs. Nicholls (11/16/18)
3FG: - 3 vs. Nicholls (11/16/18)
3FGA: - 6 vs. Nicholls (11/16/18)
FT: – 5, three times
FTA: - 7 at TCU (1/5/19)
Rebounds: - 7 vs. Ole Miss (11/23/18)
Assists: - 3 vs. Alabama (1/26/19)
Turnovers: - 5 vs. Ole Miss (11/23/18)
Blocks: – 2 vs. Alabama (1/26/19)
Steals: - 1, nine times
Minutes Played: - 30 vs. Ole Miss (11/23/18)

MISCELLANEOUS		
	18-19	BU RECORI
Double-Figure Points:	4	2-2
Double-Figure Rebounds:	_	_
Double-Doubles:	_	_
5+ Assists:	_	_
Led team in Points:	1	1-0
Led team in Rebounds:	1	0-1
Led team in Blocks:	1	1-0
Led team in Assists:	_	_
Led team in Bench Points:	7	4-3

# MAYER NOTEBOOK

West Virginia

**Oklahoma State** 

at Kansas

Texas at Kansas State

- Freshman wing with length, range and ability to score in bunches
- Played off bench in all 19 games this season, including 13 games with double digit minutes played
- Has scored in double-figures off bench in 4 games this season, including 18 vs. Nicholls State and 17 at TCU
- Played solid floor game with 9 points, 5 rebounds, 3 assists, 2 blocks and 1 steal in 22 minutes off bench vs. Alabama (1/26)
- Scored 17 points on just 5-of-9 shooting in 14 minutes off bench at TCU (1/5)
- Posted game-high 18 points in just 18 minutes off bench vs. Nicholls State (11/16)
- Came off bench for 12 points, 2 rebounds and 2 assists in 16 minutes vs. Southern (11/10)
- Had 6 rebounds (5 offensive) in just 11 minutes off bench in collegiate debut vs. Texas Southern (11/6)
- Four-star recruit from Austin's Westlake High School, ranked among top 100 recruits nationally in 2018 class
- Helped Westlake to 36-4 record as senior in 2017-18, playing alongside Xavier's Keonte Kennedy and Texas' Brock Cunningham
- Scored 15 points during a 12-minute scrimmage period at Vanderbilt in October
- Committed to Baylor in June 2017, more than a year prior to enrolling at BU

2018-19 GAME-	RY-G/	ME											
OPPONENT	DATE	GS	MIN	FG	3FG	FT	OR-DR-TR	PF	Α	Т	В	S	PTS
Texas Southern	11/6		11	0-8	0-2	0-1	5-1-6	0	0	2	0	0	0
Southern	11/10		16	3-9	1-4	5-6	0-2-2	2	2	0	0	1	12
Prairie View A&M	11/12		9	2-4	0-0	0-0	0-2-2	2	1	0	1	0	4
Nicholls State	11/16		18	7-12	3-6	1-2	1-4-5	1	0	0	1	0	18
vs. Ole Miss	11/23		30	3-7	1-4	5-6	2-5-7	4	1	5	0	0	12
vs. George Mason	11/24		10	1-4	0-1	0-0	0-1-1	2	0	2	0	0	2
South Dakota	11/27		15	3-9	2-4	1-2	0-4-4	1	2	0	0	0	9
at Wichita State	12/1		11	1-3	0-1	2-3	1-0-1	1	0	0	1	0	4
at Arizona	12/15		14	0-3	0-1	1-2	1-0-1	1	2	0	0	0	1
Stephen F. Austin	12/18		7	2-5	2-3	0-0	1-0-1	1	0	0	1	1	6
Oregon	12/21		9	0-1	0-1	0-0	0-0-0	0	0	2	0	0	0
New Orleans	12/29		12	1-6	1-2	0-0	0-0-0	0	2	0	1	1	3
at TCU	1/5		14	5-9	2-3	5-7	0-2-2	0	1	0	0	1	17
lowa State	1/8		8	0-2	0-2	0-0	0-0-0	0	0	1	0	1	0
Kansas	1/12		12	3-10	0-2	1-1	2-1-3	3	1	0	0	1	7
at Oklahoma State	1/14		2	0-1	0-0	0-0	0-0-0	0	0	0	0	1	0
Texas Tech	1/19		3	0-2	0-2	0-0	0-1-1	1	0	0	0	1	0
at West Virginia	1/21		13	0-3	0-2	0-2	1-1-2	1	1	0	0	0	0
Alabama	1/26		22	4-8	0-2	1-1	1-4-5	0	3	1	2	1	9
at Oklahoma	1/28												
TCU	2/2												
at Texas	2/6												
Kansas State	2/9												
Oklahoma	2/11												
at Texas Tech	2/16												
at Iowa State	2/19												

MAYER'S CAREER STATS																	
YEAR	GP-GS	MIN-AVG	FG-A	PCT	3FG-A	PCT	FT-A	PCT	OFF·DEF·TOT	AVG	PF∙D	Α	TO	В	S	TP	AVG
2018-19 (FR.)	19-0	236-12.4	35-106	.330	12-42	.286	22-33	.667	15-28-43	2.3	20-0	16	13	7	9	104	5.5
CAREER	19-0	236-12.4	35-106	.330	12-42	.286	22-33	.667	15-28-43	2.3	20-0	16	13	7	9	104	5.5

2/23

2/27

3/2

3/6 3/9



# **3 – KING MCCLURE** G • 6-3 • 215 • SR. • 3L **DALLAS, TEXAS (TRIPLE A ACADEMY)**

# SEASON HIGHS

Points: – 29 at Oklahoma State (1/14/19)
FG: - 10 vs. Texas Southern (11/6/18)
FGA: - 18 vs. Texas Southern (11/6/18)
3FG: – 7 at Oklahoma State (1/14/19)
3FGA: - 11 vs. GMU (11/24/18); at Oklahoma State (1/14/19)
FT: – 6 vs. George Mason (11/24/18)
FTA: – 7 vs. George Mason (11/24/18)
Rebounds: – 14 vs. George Mason (11/24/18)
Assists: - 7 vs. Southern (11/10/18)
Turnovers: - 5, three times
Blocks: – 2 vs. New Orleans (12/29/18)
Steals: – 5 vs. Oregon (12/21/18)
Minutes Played: – 38 at Oklahoma State (1/14/19)

# CAREER HIGHS

Points: – 29 at Oklahoma State (1/14/19)
FG: - 10 vs. Texas Southern (11/6/18)
FGA: — 18 vs. Texas Southern (11/6/18)
3FG: – 7 at Oklahoma State (1/14/19)
3FGA: - 12 vs. Randall (12/9/17)
FT: - 7 vs. Texas Tech (2/17/18)
FTA: — 8 vs. Texas Tech (2/17/18)
Rebounds: – 14 vs. George Mason (11/24/18)
Assists: – 7 vs. Southern (11/10/18)
Turnovers: – 5, four times
Blocks: – 2 vs. New Orleans (12/29/18)
Steals: - 5 vs. Savannah State (11/23/15); vs. Oregon (12/21/18)
Minutes Played: - 38 at Oklahoma State (1/14/19)

# MISCELLANEOUS

	18-19	CAREER	BU RECORD
Double-Figure Points:	7	33	23-10
Double-Figure Rebounds:	2	2	1.1
Double-Doubles:	1	1	1-0
20+ Points:	4	5	4-1
5+ Assists:	2	5	3-2
Led team in Points:	4	9	6-3
Led team in Rebounds:	4	4	3-1
Led team in Assists:	4	5	3-2
Led team in Bench Points:	_	12	7-5

McCLURE	'S CARE	ER STATS															
YEAR	GP·GS	MIN-AVG	FG-A	PCT	3FG-A	PCT	FT-A	PCT	OFF·DEF·TOT	AVG	<b>PF</b> ·D	Α	TO	В	S	TP	AVG
2015-16 (FR.)	34-0	444-13.1	52-116	.448	29-77	.377	18-27	.667	8-31-39	1.1	47-0	22	14	4	30	151	4.4
2016-17 (SO.)	32-13	459-14.3	54-122	.443	28-77	.364	24-32	.750	9-31-40	1.3	41-0	26	25	2	14	160	5.0
2017-18 (JR.)	34-21	814-23.9	93-237	.392	42-120	.350	49-64	.766	16-68-84	2.5	79-0	57	53	1	31	277	8.1
2018-19 (SR.)	19-19	572-30.1	73-178	.410	36-94	.383	17-24	.708	25-79-104	5.5	45-0	44	40	6	31	199	10.5
CAREER	119-53	2289-19.2	272-653	.417	135-368	.367	108-147	.735	58-209-267	2.2	212·0	149	132	13	106	787	6.6

2/11

2/16 2/19

2/23

2/27

3/2

3/6

3/9

# MCCLURE NOTEBOOK

2010 10 CAME DV CAME

Oklahoma

Texas

at Texas Tech

at Iowa State West Virginia

at Kansas State

**Oklahoma State** 

at Kansas

- Strong, physical senior guard, has played 119 games and made 53 starts during 4-year Baylor career
- Switched from No. 22 to No. 3 prior to senior season to honor teammate Jake Lindsey, who will miss 2018-19 season
- Shifted from shooting guard to 3-spot in 3-guard lineup with Tristan Clark out averaging 11.2 ppg, 7.0 rpg in 5 games since
  - Has scored 20+ points in 4 games this season after doing so in 1 of 100 games over first 3 seasons at Baylor
- Posted career-highs in points (29), minutes (38) and 3FGs (7-of-11), added 9 rebounds and 4 assists in win at OSU (1/14/19)
  - Recorded career-first double-double with 27 points, 14 rebounds, 4 assists and 3 steals in 36 minutes vs. George Mason (11/24/18)
  - Set school record for rebounds by a guard with 14 vs. GMU and had double double before halftime (12p/10r)
  - Set then-career highs in points (23), field goals made (10) and attempted (18) and minutes (36) in season opener vs. TXSO (11/6/18)
  - Told basketball career was over due to heart condition in June 2015; had procedure and was cleared to resume in September 2015
- Scored in double-figures 13 times last season, has 33 career games of 10+ points, including 5 games with 20-plus points
- Posted then-career-highs of 19 points and 32 minutes in Hall of Fame Classic title game win vs. Creighton (11/21/17)
- Sparked comeback vs. Louisville (11/25/16) in Battle 4 Atlantis championship with 15 2nd-half points; played final 15 minutes • Consensus top 100 recruit in 2015 class, ranked No. 54 nationally by 247Sports.com
- Three-time All-State selection, averaged at least 21 ppg in all four years of high school

2018-19 GAME-BY-GAME													
OPPONENT	DATE	GS	MIN	FG	3FG	FT	OR·DR·TR	PF	Α	Т	В	S	PTS
Texas Southern	11/6	*	36	10-18	3-5	0-1	0-5-5	3	5	2	1	1	23
Southern	11/10	*	25	1-6	0-2	0-0	0-3-3	3	7	4	0	1	2
Prairie View A&M	11/12	*	30	8-11	5-8	0-0	1-7-8	2	2	5	1	1	21
Nicholls State	11/16	*	21	5-8	1-4	0-0	1-2-3	3	3	1	1	1	11
vs. Ole Miss	11/23	*	31	0-4	0-3	0-0	1-1-2	3	1	3	0	2	0
vs. George Mason	11/24	*	36	8-17	5-11	6-7	3-11-14	3	4	2	0	3	27
South Dakota	11/27	*	33	6-11	3-6	0-0	1-5-6	2	0	1	0	0	15
at Wichita State	12/1	*	29	4-12	2-5	0-0	1-5-6	2	1	0	0	1	10
at Arizona	12/15	*	27	0-3	0-1	0-1	0-2-2	1	3	5	0	4	0
Stephen F. Austin	12/18	*	30	2-10	1.7	0-0	0-3-3	3	1	2	0	2	5
Oregon	12/21	*	34	2-8	2-4	2-2	1-3-4	2	1	4	0	5	8
New Orleans	12/29	*	24	3-8	2-5	0-0	2-1-3	2	3	3	2	2	8
at TCU	1/5	*	32	3-8	0-2	1-1	1-3-4	2	2	0	0	0	7
lowa State	1/8	*	33	2-7	1-4	1-1	3-3-6	4	1	0	0	0	6
Kansas	1/12	*	28	1-8	0-3	2-2	3-7-10	2	2	0	0	2	4
at Oklahoma State	1/14	*	38	9-14	7.11	4-4	2-7-9	1	4	1	0	0	29
Texas Tech	1/19	*	37	3-9	2-5	0-0	1-5-6	2	4	2	0	4	8
at West Virginia	1/21	*	31	4-10	0-3	0-3	2-6-8	4	0	5	0	1	8
Alabama	1/26	*	17	2-6	2-5	1-2	2-0-2	1	0	0	1	1	7
at Oklahoma	1/28												
TCU	2/2												
at Texas	2/6												
Kansas State	2/9												

# **2018-19 BAYLOR BASKETBALL GAME NOTES**



0 – FLO THAMBA F • 6-10 • 245 • FR. • HS KINSHASA, CONGO (MOUNTAIN MISSION SCHOOL)

# SEASON/CAREER HIGHS

Points: - 6 vs. Southern (11/10/18); vs. Kansas (1/12/19) FG: - 3 vs. Southern (11/10/18); vs. Kansas (1/12/19) FGA: - 5 vs. Kansas (1/12/19) 3FG: — 3FGA: -FT: - 3 vs. Nicholls (11/16/18) FTA: - 4, three times Rebounds: - 6 vs. Kansas (1/12/19); at West Virginia (1/21/19) Assists: - 2 at West Virginia (1/21/19) Turnovers: - 2, three times Blocks: - 2, three times Steals: - 1, three times Minutes Played: - 21 at Oklahoma State (1/14/19)

MISCELLANEOUS		
	18-19	BU RECORD
Double-Figure Points:	-	_
Double-Figure Rebounds:	-	_
Double-Doubles:	-	_
2+ Blocks:	3	3-0
Led team in Points:	-	_
Led team in Rebounds:	_	_
Led team in Blocks:	4	3-1
Led team in Assists:	-	-

# THAMBA NOTEBOOK

at Texas Tech

at Iowa State

West Virginia

at Kansas State

Oklahoma State

at Kansas

Texas

- Freshman big man with 7 foot 5 wingspan, originally from Kinshasa, Democratic Republic of the Congo
- Averaging 16.6 minutes in 5 games since Tristan Clark's injury saw 15+ minutes just once in 14 games prior to injury
  - Has played off bench in all but 1 game this season, including 9 games with double digit minutes
  - Chipped in 5 points, career-high 6 rebounds and career-high 2 assists in 16 minutes of win at West Virginia (1/21)
  - Played career high 21 minutes off bench in win at Oklahoma State (1/14), team was + 13 when he was on floor
    - Had career highs of 6 points and 6 rebounds in just 13 minutes off bench on Saturday vs. Kansas
    - Posted 6 points, 5 rebounds and 1 block in 13 minutes off bench vs. Southern (11/10)
    - Had 4 points, 3 rebounds and 1 block in 9 minutes off bench in collegiate debut vs. Texas Southern (11/6)
    - Grew up in South Africa, emigrated to United States in 2014

2/16

2/19

2/23

2/27

3/2

3/6

- Late addition to 2018 signing class, ranked No. 243 overall and No. 34 center by 247Sports
- Averaged 14.0 points, 10.0 rebounds and 1.5 blocks per game as senior at Mountain Mission School in Grundy, Va.

2018-19 GAM	E-RV-C/	лме											
OPPONENT	DATE	GS	MIN	FG	3FG	FT	OR-DR-TR	PF	Α	Т	В	S	PTS
Texas Southern	11/6		9	2-3	0-0	0-1	2-1-3	0	0	1	1	0	4
Southern	11/10		13	3-3	0-0	0-0	2-3-5	1	0	1	1	0	6
Prairie View A&M	11/12		4	1-1	0-0	0-0	0-0-0	2	0	0	0	0	2
Nicholls State	11/16		14	1-2	0-0	3-4	0-3-3	3	1	1	0	0	5
vs. Ole Miss	11/23			DNP									
vs. George Mason	11/24		19	0-0	0-0	2-4	1-0-1	3	1	0	1	0	2
South Dakota	11/27		4	0-2	0-0	0-0	2-0-2	1	0	0	0	0	0
at Wichita State	12/1		5	0-0	0-0	0-0	0-0-0	2	0	0	0	0	0
at Arizona	12/15		14	1-2	0-0	0-0	3-1-4	1	0	1	1	0	2
Stephen F. Austin	12/18		4	0-1	0-0	0-0	0-2-2	1	0	0	1	0	0
Oregon	12/21		2	0-0	0-0	0-0	0-0-0	0	0	0	0	0	0
New Orleans	12/29		11	0-0	0-0	2-2	2-1-3	4	0	2	2	1	2
at TCU	1/5		1	0-0	0-0	0-0	0-0-0	1	0	1	0	0	0
lowa State	1/8		6	0-1	0-0	0-0	0-1-1	1	0	0	2	0	0
Kansas	1/12		13	3-5	0-0	0-0	3-3-6	1	0	1	1	1	6
at Oklahoma State	1/14		21	1-1	0-0	0-0	0-0-0	2	1	2	1	0	2
Texas Tech	1/19		16	0-0	0-0	1-2	0-2-2	2	0	2	0	1	1
at West Virginia	1/21		16	2-2	0-0	1-4	3-3-6	3	2	1	0	0	5
Alabama	1/26		17	0-2	0-0	0-0	1-4-5	1	0	0	2	0	0
at Oklahoma	1/28												
TCU	2/2												
at Texas	2/6												
Kansas State	2/9												
Oklahoma	2/11												

THAMBA'	THAMBA'S CAREER STATS																
YEAR	GP-GS	MIN-AVG	FG-A	PCT	3FG-A	PCT	FT-A	PCT	OFF·DEF·TOT	AVG	PF-D	Α	TO	В	S	TP	AVG
2018-19 (FR.)	18-0	189-10.5	14-25	.560	0-0	.000	9-17	.529	19-24-43	2.4	29-0	5	13	13	3	37	2.1
CAREER	18-0	189-10.5	14-25	.560	0.0	.000	9-17	.529	19-24-43	2.4	29-0	5	13	13	3	37	2.1



# 11 – MARK VITAL

G/F • 6-5 • 230 • RSO. • 1L
LAKE CHARLES, LA. (ADVANCED PREP INT'L [TEXAS])

# SEASON HIGHS

Points: – 11, three times
FG: - 5 vs. Kansas (1/12/19)
FGA: - 13 vs. Kansas (1/12/19)
3FG: – 1, three times
3FGA: — 3 vs. Texas Southern (11/6/18)
FT: - 6 vs. Nicholls (11/16/18)
FTA: - 10 vs. Prairie View A&M (11/12/18); vs. Nicholls (11/16/18)
Rebounds: — 17 at Arizona (12/15/18)
Assists: – 5, three times
Turnovers: - 6 vs. SFA (12/18/18)
Blocks: – 2, four times
Steals: - 5 vs. SFA (12/18/18)
Minutes Played: - 37 vs. South Dakota (11/27/18)

# CAREER HIGHS

Points: – 12, three times
FG: – 5, seven times
FGA: - 13 vs. Kansas (1/12/19)
3FG: – 1, four times
3FGA: — 3 vs. Texas Southern (11/6/18)
FT: - 6 vs. Nicholls (11/16/18)
FTA: - 10 vs. Prairie View A&M (11/12/18); vs. Nicholls (11/16/18)
Rebounds: – 17 at Arizona (12/15/18)
Assists: – 8 vs. Oklahoma State (1/15/18)
Turnovers: — 7 vs. Kansas (2/10/18)
Blocks: - 3 vs. Kansas (2/10/18)
Steals: - 5 vs. SFA (12/18/18)
Minutes Played: – 38 at Texas (2/12/18)

# MISCELLANEOUS

	18-19	CAREER	BU RECORD
Double-Figure Points:	5	14	7-7
Double-Figure Rebounds:	4	6	5-1
Double-Doubles:	1	1	1-0
5+ Assists:	3	7	6-1
2+ Blocks	4	8	6-2
Led team in Points:	_	1	0-1
Led team in Rebounds:	10	18	13-5
Led team in Assists:	6	12	7-5
Led team in Blocks:	3	7	5-2
Led team in Bench Points:	_	6	5-1

VITAL'S	VITAL'S CAREER STATS																
YEAR	GP·GS	MIN-AVG	FG-A	PCT	3FG-A	PCT	FT·A	PCT	OFF·DEF·TOT	AVG	PF·D	Α	TO	В	S	TP	AVG
2016-17 (FR.	)	-redshirt-															
2017-18 (RFF	R.) 33-18	786-23.8	87-181	.481	1-10	.100	47-93	.505	75-109-184	5.6	73-0	71	68	21	26	222	6.7
2018-19 (RSI	D.) 19-19	502-26.4	41-98	.418	3-15	.200	28-67	.418	73-66-139	7.3	51-1	42	41	11	22	113	5.9
CAREER	52-37	1288-24.8	128-279	.459	4-25	.160	75-160	.469	148-175-323	6.2	124-1	113	109	32	48	335	6.4

2/11

2/16 2/19

2/23

2/27

3/2

3/6 3/9

# 2018-19 BAYLOR BASKETBALL GAME NOTES

PTS 10 3

> > 2 6

# VITAL NOTEBOOK

Oklahoma

Texas

at Texas Tech

at Iowa State West Virginia

at Kansas State

**Oklahoma State** 

at Kansas

- High-flying redshirt sophomore guard/forward from Lake Charles, La., sat out 2016-17 season before debuting in 2017-18
- Moved to starting 5-spot with Tristan Clark's injury averaging 5.0 offensive rebounds and 2.8 assists in 5 games since
  - Started all 19 games this season (5 games at 5-spot, 12 games at 4-spot, 2 games at 3-spot)
  - Led team with 13 rebounds, 5 assists and 2 steals in 32 minutes of win at Oklahoma State (1/14/19)
- Had career-high 17 rebounds (9 offensive) in win at Arizona (12/15/18), out rebounding all 9 Arizona players combined (14 rebounds)
  - Career-first double-double with 11 points, 11 rebounds and 5 assists in 29 minutes vs. Nicholls State (11/16/18)
  - Has scored in double figures 14 times during BU career, has 6 games with double digit rebounds and 1 double double
  - Played in 33 games during redshirt freshman season, came off bench in first 11 games, then started 18 of final 22
  - Grabbed career-high 11 rebounds, had career-high 3 blocks and 2 assists in 32 minutes of win over No. 10 Kansas (2/10/18)
  - Nicknamed "Baby Rico" after former Baylor All-American power forward and fellow Louisianan Rico Gathers
  - Ranked No. 1 in Louisiana and No. 55 nationally in 2016 recruiting class by 247Sports.com
  - Featured by Yahoo! as "Middle School Basketball's Most Impressive Dunker" in 2012

<ul> <li>Known for highlight reel of</li> <li>Committed to Baylor in S</li> </ul>					• •			st				
2018-19 GAME-	BY-GA	ME										
OPPONENT	DATE	GS	MIN	FG	3FG	FT	OR-DR-TR	PF	Α	Т	В	S
Texas Southern	11/6	*	28	4-8	1-3	1-2	5-4-9	4	3	5	0	2
Southern	11/10	*	27	1-8	1-2	0-2	2-4-6	3	2	2	2	0
Prairie View A&M	11/12	*	30	0-3	0-1	4-10	0-3-3	2	4	3	1	1
Nicholls State	11/16	*	29	2-6	1-2	6-10	6-5-11	1	5	2	0	0
vs. Ole Miss	11/23	*	11	0-1	0-0	0-0	1-1-2	5	1	2	0	0
vs. George Mason	11/24	*	16	1-2	0-0	0-0	2-4-6	4	0	2	2	0
South Dakota	11/27	*	37	3-6	0-1	1-2	3-6-9	3	2	3	2	2
at Wichita State	12/1	*	33	3-4	0-0	3-4	3-5-8	3	2	3	2	1
at Arizona	12/15	*	36	2-6	0-2	1-7	9-8-17	3	2	2	1	1
Stephen F. Austin	12/18	*	36	3-5	0-1	1-5	7-5-12	2	1	6	0	5
Oregon	12/21	*	29	4-4	0-0	3-6	4-4-8	3	1	0	0	0
New Orleans	12/29	*	18	0-1	0-0	0-4	1-3-4	2	1	0	0	3
at TCU	1/5	*	33	4-5	0-0	3-5	3-1-4	4	4	1	0	2
lowa State	1/8	*	16	1-3	0-1	2-2	2-0-2	2	0	1	0	1
Kansas	1/12	*	26	5-13	0-2	0-4	8-1-9	3	1	0	0	0
at Oklahoma State	1/14	*	32	2-8	0-0	1-1	6-7-13	1	5	2	1	2
Texas Tech	1/19	*	23	3-5	0-0	0-1	5-3-8	0	5	5	0	0
at West Virginia	1/21	*	15	0-1	0-0	2-2	2-2-4	4	3	1	0	2
Alabama	1/26	*	27	3-9	0-0	0-0	4-0-4	2	0	1	0	0
at Oklahoma	1/28											
TCU	2/2											
at Texas	2/6											
Kansas State	2/9											



# 2018-19 BAYLOR BASKETBALL Baylor Combined Team Statistics (as of Jan 26, 2019) All games





RECORD:	OVERALL	HOME	AWAY	NEUTRAL
ALL GAMES	13-6	9-3	3-2	1-1
CONFERENCE	4-2	2-1	2-1	0-0
NON-CONFERENCE	9-4	7-2	1-1	1-1

					Total		3-Point F-Thro		F-Throw Rebounds													
##	Player	gp-gs	min	avg	fg-fga	fg%	3fg-fga	3fg%	ft-fta	ft%	off	def	tot	avg	pf	dq	а	to	blk	stl	pts	avg
10	Mason, Makai	16-16	514	32.1	80-182	.440	32-92	.348	56-67	.836	5	39	44	2.8	36	0	47	42	0	9	248	15.5
25	Clark, Tristan	14-14	417	29.8	84-114	.737	1-4	.250	36-54	.667	31	57	88	6.3	41	2	23	23	34	15	205	14.6
03	McClure, King	19-19	572	30.1	73-178	.410	36-94	.383	17-24	.708	25	79	104	5.5	45	0	44	40	6	31	199	10.5
04	Kegler, Mario	13-13	352	27.1	46-115	.400	6-39	.154	22-35	.629	21	59	80	6.2	38	0	12	29	10	8	120	9.2
12	Butler, Jared	19-6	436	22.9	50-130	.385	24-77	.312	33-40	.825	6	38	44	2.3	41	1	46	25	3	18	157	8.3
02	Bandoo, Devonte	19-5	338	17.8	45-105	.429	22-58	.379	20-21	.952	5	25	30	1.6	16	0	24	16	2	8	132	6.9
11	Vital, Mark	19-19	502	26.4	41-98	.418	3-15	.200	28-67	.418	73	66	139	7.3	51	1	42	41	11	22	113	5.9
24	Mayer, Matthew	19-0	236	12.4	35-106	.330	12-42	.286	22-33	.667	15	28	43	2.3	20	0	16	13	7	9	104	5.5
01	Allen, Darius	8-1	96	12.0	9-27	.333	3-17	.176	3-9	.333	4	8	12	1.5	8	0	4	5	6	6	24	3.0
98	Gillespie, Freddie	11-2	139	12.6	12-23	.522	0-0	.000	9-12	.750	19	12	31	2.8	26	0	2	10	4	4	33	3.0
00	Thamba, Flo	18-0	189	10.5	14-25	.560	0-0	.000	9-17	.529	19	24	43	2.4	29	0	5	13	13	3	37	2.1
15	Okeke, Obim	4-0	9	2.3	0-4	.000	0-4	.000	0-0	.000	0	0	0	0.0	3	0	0	1	0	1	0	0.0
	Team										36	31	67		1			2				
	Total	19	3800		489-1107	.442	139-442	.314	255-379	.673	259	466	725	38.2	355	4	265	260	96	134	1372	72.2
	Opponents	19	3800		429-1031	.416	129-381	.339	238-360	.661	186	415	601	31.6	359	11	238	270	77	119	1225	64.5

TEAM STATISTICS	BU	OPP		Date	Opponent		Score	Att.
SCORING	1372	1225	_	11/06/18	TEXAS SOUTHERN	L	69-72	4327
Points per game	72.2	64.5		11/10/18	SOUTHERN	W	80-53	4344
Scoring margin	+7.7	-		11/12/18	PRAIRIE VIEW A&M	W	91-80	4019
FIELD GOALS-ATT	489-1107	429-1031		11/16/18	NICHOLLS STATE	W	81-54	8721
Field goal pct	.442	.416		11/23/18	vs Ole Miss	L	70-78	1250
3 POINT FG-ATT	139-442	129-381		11/24/18	vs George Mason	W	72-61	1250
3-point FG pct	.314	.339		11/27/18	SOUTH DAKOTA	W	63-57	4083
3-pt FG made per game	7.3	6.8		12/01/18	at Wichita St.	L	63-71	10506
FREE THROWS-ATT	255-379	238-360		12/15/18	at Arizona	W	58-49	13058
Free throw pct	.673	.661		12/18/18	STEPHEN F. AUSTIN	L	58-59	4336
F-Throws made per game	13.4	12.5		12/21/18	OREGON	W	57-47	7411
REBOUNDS	725	601		12/29/18	NEW ORLEANS	W	84-44	6123
Rebounds per game	38.2	31.6	*	01/05/19	at TCU	L	81-85	6396
Rebounding margin	+6.5	-	*	01/08/19	IOWA STATE	W	73-70	5930
ASSISTS	265	238	*	01/12/19	KANSAS	L	68-73	9091
Assists per game	13.9	12.5	*	01/14/19	at Oklahoma St.	W	73-69	8194
TURNOVERS	260	270	*	01/19/19	TEXAS TECH	W	73-62	9018
Turnovers per game	13.7	14.2	*	01/21/19	at West Virginia	W	85-73	9936
Turnover margin	+0.5	-		01/26/19	ALABAMA	W	73-68	7094
Assist/turnover ratio	1.0	0.9						
STEALS	134	119	*	= Conference	ame			
Steals per game	7.1	6.3			5			
Steals per game	7.1	6.3						

BLOCKS

Baylor

Opponents

Blocks per game ATTENDANCE

Score by Periods

Home games-Avg/Game Neutral site-Avg/Game 96

5.1

-

74497

Totals

1372

1225

12-6208

1st 2nd

628 744

571 654

77

4.1 50590

5-9618 2-1250



# 2018-19 BAYLOR BASKETBALL Baylor Combined Team Statistics (as of Jan 22, 2019) Conference games only



RECORD:	OVERALL	HOME	AWAY	NEUTRAL
ALL GAMES	4-2	2-1	2-1	0-0
CONFERENCE	4-2	2-1	2-1	0-0
NON-CONFERENCE	0-0	0-0	0-0	0-0

					Total		3-Poi	nt	F-Throw		Rebounds											
##	Player	gp-gs	min	avg	fg-fga	fg%	3fg-fga	3fg%	ft-fta	ft%	off	def	tot	avg	pf	dq	а	to	blk	stl	pts	avg
10	Mason, Makai	6-6	201	33.5	33-75	.440	17-44	.386	26-31	.839	0	13	13	2.2	18	0	16	16	0	2	109	18.2
25	Clark, Tristan	2-2	69	34.5	13-23	.565	0-1	.000	8-12	.667	2	8	10	5.0	5	0	7	3	1	3	34	17.0
12	Butler, Jared	6-4	158	26.3	21-48	.438	12-29	.414	9-11	.818	4	13	17	2.8	18	1	21	12	0	6	63	10.5
03	McClure, King	6-6	199	33.2	22-56	.393	10-28	.357	8-11	.727	12	31	43	7.2	15	0	13	8	0	7	62	10.3
04	Kegler, Mario	6-6	157	26.2	19-46	.413	3-14	.214	8-13	.615	9	27	36	6.0	17	0	7	12	5	5	49	8.2
02	Bandoo, Devonte	6-0	94	15.7	14-33	.424	11-21	.524	7-7	1.000	1	5	6	1.0	7	0	5	6	2	1	46	7.7
11	Vital, Mark	6-6	145	24.2	15-35	.429	0-3	.000	8-15	.533	26	14	40	6.7	14	0	18	10	1	7	38	6.3
24	Mayer, Matthew	6-0	52	8.7	8-27	.296	2-11	.182	6-10	.600	3	5	8	1.3	5	0	3	1	0	5	24	4.0
98	Gillespie, Freddie	4-0	50	12.5	3-8	.375	0-0	.000	8-8	1.000	8	6	14	3.5	10	0	0	4	1	4	14	3.5
00	Thamba, Flo	6-0	73	12.2	6-9	.667	0-0	.000	2-6	.333	6	9	15	2.5	10	0	3	7	4	2	14	2.3
01	Allen, Darius	1-0	2	2.0	0-0	.000	0-0	.000	0-0	.000	0	0	0	0.0	0	0	0	0	0	1	0	0.0
	Team										16	9	25		1							
	Total	6	1200		154-360	.428	55-151	.364	90-124	.726	87	140	227	37.8	120	1	93	79	14	43	453	75.5
	Opponents	6	1200		149-317	.470	44-109	.404	90-139	.647	53	131	184	30.7	112	4	89	74	30	42	432	72.0

TEAM STATISTICS	BU	OPP		Date	Opponent		Score	Att.
SCORING	453	432	*	01/05/19	at TCU	L	81-85	6396
Points per game	75.5	72.0	*	01/08/19	IOWA STATE	W	73-70	5930
Scoring margin	+3.5	-	*	01/12/19	KANSAS	L	68-73	9091
FIELD GOALS-ATT	154-360	149-317	*	01/14/19	at Oklahoma St.	W	73-69	8194
Field goal pct	.428	.470	*		TEXAS TECH	W	73-62	9018
3 POINT FG-ATT	55-151	44-109	*	01/21/19	at West Virginia	W	85-73	9936
3-point FG pct	.364	.404						
3-pt FG made per game	9.2	7.3	*	= Conference	ame			
FREE THROWS-ATT	90-124	90-139			- <u>5</u>			
Free throw pct	.726	.647						
F-Throws made per game	15.0	15.0						
REBOUNDS	227	184						
Rebounds per game	37.8	30.7						
Rebounding margin	+7.2	-						
ASSISTS	93	89						
Assists per game	15.5	14.8						
TURNOVERŠ	79	74						
Turnovers per game	13.2	12.3						
Turnover margin	-0.8	-						
Assist/turnover ratio	1.2	1.2						
STEALS	43	42						
Steals per game	7.2	7.0						
BL G G K G		00						

Steals per game BLOCKS

Blocks per game ATTENDANCE

Score by Periods

Baylor

Opponents

Home games-Avg/Game Neutral site-Avg/Game

7.2 14

2.3

-

453

432

24039

3-8013

1st 2nd Totals

210 243 202 230

30

5.0 24526

3-8175 0-0

# TEAM GAME-BY-GAME

				Total		3-Point	ers	Free three	ows		Rebou	nds								
Opponent	Date	Score		fg-fga	pct	3fg-fga	pct	ft-fta	pct	off	def	tot	avg	pf	а	t/o	blk	stl	pts	avg
TEXAS SOUTHERN	11/06/18	69-72	L	30-67	.448	6-19	.316	3-11	.273	21	19	40	40.0	23	12	19	5	6	69	69.0
SOUTHERN	11/10/18	80-53	W	28-63	.444	9-27	.333	15-21	.714	15	24	39	39.5	20	19	9	7	8	80	74.5
PRAIRIE VIEW A&M	11/12/18	91-80	W	31-51	.608	11-23	.478	18-27	.667	7	25	32	37.0	20	17	16	11	4	91	80.0
NICHOLLS STATE	11/16/18	81-54	W	29-63	.460	10-29	.345	13-22	.591	16	28	44	38.8	17	17	8	6	5	81	80.2
vs Ole Miss	11/23/18	70-78	L	25-54	.463	2-18	.111	18-22	.818	8	23	31	37.2	27	11	18	3	7	70	78.2
vs George Mason	11/24/18	72-61	W	21-54	.389	6-26	.231	24-29	.828	10	24	34	36.7	25	9	13	5	6	72	77.2
SOUTH DAKOTA	11/27/18	63-57	W	23-57	.404	8-22	.364	9-19	.474	11	30	41	37.3	14	11	8	12	3	63	75.1
at Wichita St.	12/01/18	63-71	L	23-62	.371	4-22	.182	13-16	.813	13	24	37	37.2	18	5	13	6	4	63	73.6
at Arizona	12/15/18	58-49	W	22-51	.431	4-19	.211	10-20	.500	19	32	51	38.8	17	10	20	3	7	58	71.9
STEPHEN F. AUSTIN	12/18/18	58-59	L	21-55	.382	4-24	.167	12-21	.571	14	25	39	38.8	16	11	18	5	14	58	70.5
OREGON	12/21/18	57-47	W	21-44	.477	4-15	.267	11-18	.611	11	22	33	38.3	14	14	17	2	7	57	69.3
NEW ORLEANS	12/29/18	84-44	W	31-59	.525	10-25	.400	12-19	.632	11	31	42	38.6	13	22	14	12	14	84	70.5
at TCU	01/05/19	81-85	L	29-59	.492	4-16	.250	19-27	.704	11	22	33	38.2	23	19	11	1	6	81	71.3
IOWA STATE	01/08/19	73-70	W	24-55	.436	8-23	.348	17-20	.850	10	23	33	37.8	14	12	10	3	6	73	71.4
KANSAS	01/12/19	68-73	L	25-75	.333	9-31	.290	9-15	.600	26	23	49	38.5	23	13	14	3	9	68	71.2
at Oklahoma St.	01/14/19	73-69	W	23-55	.418	15-25	.600	12-15	.800	12	24	36	38.4	17	16	13	6	5	73	71.3
TEXAS TECH	01/19/19	73-62	W	24-58	.414	11-29	.379	14-16	.875	12	19	31	37.9	17	16	13	1	10	73	71.4
at West Virginia	01/21/19	85-73	W	29-58	.500	8-27	.296	19-31	.613	16	29	45	38.3	26	17	18	0	7	85	72.2
ALABAMA	01/26/19	73-68	W	30-67	.448	6-22	.273	7-10	.700	16	19	35	38.2	11	14	8	5	6	73	72.2
Baylor		1372		489-1107	.442	139-442	.314	255-379	.673	259	466	725	38.2	355	265	260	96	134	1372	72.2
Opponents		1225		429-1031	.416	129-381	.339	238-360	.661	186	415	601	31.6	359	238	270	77	119	1225	64.5

# **OPPONENT GAME-BY-GAME**

				Total		3-Pointe	ers	Free thr	ows		Rebou	nds								
Opponent	Date	Score		fg-fga	pct	3fg-fga	pct	ft-fta	pct	off	def	tot	avg	pf	а	t/o	blk	stl	pts	avg
TEXAS SOUTHERN	11/06/18	69-72	L	25-52	.481	9-21	.429	13-21	.619	12	23	35	35.0	17	18	18	4	5	72	72.0
SOUTHERN	11/10/18	80-53	W	17-45	.378	4-12	.333	15-21	.714	7	24	31	33.0	22	7	21	2	4	53	62.5
PRAIRIE VIEW A&M	11/12/18	91-80	W	28-61	.459	11-22	.500	13-25	.520	15	16	31	32.3	22	14	13	1	8	80	68.3
NICHOLLS STATE	11/16/18	81-54	W	18-55	.327	4-26	.154	14-18	.778	11	23	34	32.8	20	7	13	4	4	54	64.8
vs Ole Miss	11/23/18	70-78	L	22-56	.393	5-20	.250	29-36	.806	11	24	35	33.2	21	14	13	4	8	78	67.4
vs George Mason	11/24/18	72-61	W	18-49	.367	2-14	.143	23-31	.742	7	20	27	32.2	23	5	14	2	4	61	66.3
SOUTH DAKOTA	11/27/18	63-57	W	22-63	.349	5-23	.217	8-11	.727	13	29	42	33.6	19	9	8	4	5	57	65.0
at Wichita St.	12/01/18	63-71	L	26-66	.394	10-32	.313	9-17	.529	16	28	44	34.9	17	13	15	3	6	71	65.8
at Arizona	12/15/18	58-49	W	19-53	.358	9-28	.321	2-6	.333	5	14	19	33.1	21	15	10	3	7	49	63.9
STEPHEN F. AUSTIN	12/18/18	58-59	L	22-52	.423	7-17	.412	8-14	.571	8	26	34	33.2	19	10	19	5	10	59	63.4
OREGON	12/21/18	57-47	W	18-44	.409	7-18	.389	4-6	.667	4	14	18	31.8	16	12	17	4	6	47	61.9
NEW ORLEANS	12/29/18	84-44	W	16-61	.262	7-22	.318	5-8	.625	15	21	36	32.2	15	8	22	4	7	44	60.4
at TCU	01/05/19	81-85	L	30-53	.566	6-14	.429	19-34	.559	8	21	29	31.9	20	22	10	3	6	85	62.3
IOWA STATE	01/08/19	73-70	W	28-56	.500	7-18	.389	7-8	.875	4	22	26	31.5	17	14	10	2	6	70	62.9
KANSAS	01/12/19	68-73	L	24-44	.545	9-16	.563	16-27	.593	4	26	30	31.4	19	13	14	11	6	73	63.5
at Oklahoma St.	01/14/19	73-69	W	22-57	.386	13-29	.448	12-17	.706	13	22	35	31.6	12	17	10	7	5	69	63.9
TEXAS TECH	01/19/19	73-62	W	21-45	.467	5-15	.333	15-19	.789	8	21	29	31.5	18	12	17	3	8	62	63.8
at West Virginia	01/21/19	85-73	W	24-62	.387	4-17	.235	21-34	.618	16	19	35	31.7	26	11	13	4	11	73	64.3
ALABAMA	01/26/19	73-68	W	29-57	.509	5-17	.294	5-7	.714	9	22	31	31.6	15	17	13	7	3	68	64.5
Opponents		1225		429-1031	.416	129-381	.339	238-360	.661	186	415	601	31.6	359	238	270	77	119	1225	64.5
Baylor		1372		489-1107	.442	139-442	.314	255-379	.673	259	466	725	38.2	355	265	260	96	134	1372	72.2

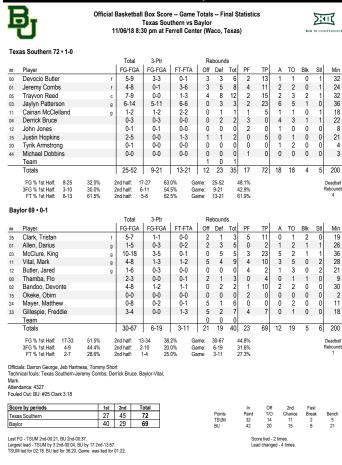
2018-19 BAYLOR BASKETBALL Baylor Team Game-by-Game Comparison (as of Jan 26, 2019) All games

BIG 12 CONFERENCE

Opponent	1st	2nd	Score	Mar	Total FG	FG Pct	<b>3-Pointers</b>	<b>3FG Pct</b>	Free Throws	FT Pct	Rebounds	spu	Assist	T/Over	Block	Steal	Fouls
TEXAS SOUTHERN	40/27	29/45	69-72	(3)	30-67/25-52	.448/.481	6-19/9-21	.316/.429	3-11/13-21	.273/.619	40/35	÷5	12/18	19/18	5/4	6/5	23/17
SOUTHERN	31/27	49/26	80-53	+27	28-63/17-45	.444/.378	9-27/4-12	.333/.333	15-21/15-21	.714/.714	39/31	ę	19/7	9/21	7/2	8/4	20/22
PRAIRIE VIEW A&M	47/36	44/44	91-80	+11	31-51/28-61	.608/.459	11-23/11-22	.478/.500	18-27/13-25	.667/.520	32/31	Ŧ	17/14	16/13	11/1	4/8	20/22
NICHOLLS STATE	37/21	44/33	81-54	+27	29-63/18-55	.460/.327	10-29/4-26	.345/.154	13-22/14-18	.591/.778	44/34	+10	17/7	8/13	6/4	5/4	17/20
Ole Miss	39/43	31/35	70-78	(8)	25-54/22-56	.463/.393	2-18/5-20	.111/.250	18-22/29-36	.818/.806	31/35	(4)	11/14	18/13	3/4	7/8	27/21
George Mason	28/27	44/34	72-61	+11	21-54/18-49	.389/.367	6-26/2-14	.231/.143	24-29/23-31	.828/.742	34/27	+۲	9/5	13/14	5/2	6/4	25/23
SOUTH DAKOTA	27/29	36/28	63-57	9+	23-57/22-63	.404/.349	8-22/5-23	.364/.217	9-19/8-11	.474/.727	41/42	(1)	11/9	8/8	12/4	3/5	14/19
Wichita St.	15/44	48/27	63-71	(8)	23-62/26-66	.371/.394	4-22/10-32	.182/.313	13-16/9-17	.813/.529	37/44	(2)	5/13	13/15	6/3	4/6	18/17
Arizona	20/23	38/26	58-49	6+	22-51/19-53	.431/.358	4-19/9-28	.211/.321	10-20/2-6	.500/.333	51/19	+32	10/15	20/10	3/3	7/7	17/21
STEPHEN F. AUSTIN	33/25	25/34	58-59	(1)	21-55/22-52	.382/.423	4-24/7-17	.167/.412	12-21/8-14	.571/.571	39/34	\$ <sup>2</sup>	11/10	18/19	5/5	14/10	16/19
OREGON	28/16	29/31	57-47	+10	21-44/18-44	.477/.409	4-15/7-18	.267/.389	11-18/4-6	.611/.667	33/18	+15	14/12	17/17	2/4	2/6	14/16
NEW ORLEANS	37/21	47/23	84-44	+40	31-59/16-61	.525/.262	10-25/7-22	.400/.318	12-19/5-8	.632/.625	42/36	9	22/8	14/22	12/4	14/7	13/15
TCU	28/40	53/45	81-85	(4)	29-59/30-53	.492/.566	4-16/6-14	.250/.429	19-27/19-34	.704/.559	33/29	44	19/22	11/10	1/3	6/6	23/20
IOWA STATE	38/30	35/40	73-70	÷3	24-55/28-56	.436/.500	8-23/7-18	.348/.389	17-20/7-8	.850/.875	33/26	+۲	12/14	10/10	3/2	6/6	14/17
KANSAS	25/35	43/38	68-73	(2)	25-75/24-44	.333/.545	9-31/9-16	.290/.563	9-15/16-27	.600/.593	49/30	+19	13/13	14/14	3/11	9/6	23/19
Oklahoma St.	40/35	33/34	73-69	+4	23-55/22-57	.418/.386	15-25/13-29	.600/.448	12-15/12-17	.800/.706	36/35	Ŧ	16/17	13/10	6/7	5/5	17/12
TEXAS TECH	33/31	40/31	73-62	+11	24-58/21-45	.414/.467	11-29/5-15	.379/.333	14-16/15-19	.875/.789	31/29	42	16/12	13/17	1/3	10/8	17/18
West Virginia	46/31	39/42	85-73	+12	29-58/24-62	.500/.387	8-27/4-17	.296/.235	19-31/21-34	.613/.618	45/35	+10	17/11	18/13	0/4	7/11	26/26
ALABAMA	36/30	37/38	73-68	÷5	30-67/29-57	.448/.509	6-22/5-17	.273/.294	7-10/5-7	.700/.714	35/31	+4	14/17	8/13	5/7	6/3	11/15

Note: Game totals are displayed in the format TEAM/OPPONENT for each category

# GAME 1 – TEXAS SOUTHERN 72, BAYLOR 69



# GAME 3 – BAYLOR 91, PRAIRIE VIEW A&M 80

	<b>B</b> irie View A&M 80 • 1-1			l Box Scor Prairie Viev 00 pm at F	v A&M vs	Baylo	r			cs			816	12 COP	
ria	ITTE VIEW AGINI OU * 1-1		Total	3-Ptr		Re	ebound	ls							
##	Player		FG-FGA	FG-FGA	FT-FTA	Off	Def	Tot	PF	TP	А	TO	Blk	Stl	Min
13	Iwin Ellis	f	1-1	0-0	2-2	2	1	3	5	4	0	0	0	1	16
01	Taishaun Johnson	g	3-7	0-1	5-10	0	3	3	1	11	3	2	0	0	36
02	Darius Williams	g	5-7	5-5	1-3	0	0	0	2	16	0	0	0	0	10
03	Gary Blackston	g	7-15	2-6	2-4	1	5	6	3	18	3	5	0	2	32
15	Gerard Andrus	g	7-13	0-0	0-2	6	3	9	3	14	1	2	0	1	39
00	Chancellor Ellis	J.	4-9	4-9	0-0	1	1	2	3	12	2	1	0	0	22
04	Antione Lister		0-0	0-0	0-0	0	0	0	0	0	0	1	0	0	4
05	Kevonte Corley		0-1	0-0	0-0	0	0	0	2	0	0	0	1	1	4
10	Tyler Singleton		0-0	0-0	0-0	0	0	0	0	0	0	0	0	0	2
11	Dennis Jones		1-6	0-1	1-2	1	1	2	2	3	5	0	0	1	24
14	Leon Sneed		0-2	0-0	2-2	0	0	0	1	2	0	0	0	2	10
21	Faite Williams		0-0	0-0	0-0	0	0	0	0	0	0	0	0	0	1
	Team					4	2	6				2			
	Totals		28-61	11-22	13-25	15	16	31	22	80	14	13	1	8	200
	FG % 1st Half: 11-29 3FG % 1st Half: 5-11 FT % 1st Half: 9-14	45.5%	2nd half: 6	6-11 54	.5% Ga	ame: ame: ame:	28-61 11-22 13-25	Ę	5.9% 0.0% 2.0%						Deadball Rebound: 5

Baylor 91 • 2-1

			Total	3-Ptr		R	ebound	ls							
	Player		FG-FGA	FG-FGA	FT-FTA	Off	Def	Tot	PF	TP	Α	TO	Blk	Stl	Min
25	Clark, Tristan	f	5-5	0-0	7-9	2	5	7	3	17	4	2	5	1	27
33	Gillespie, Freddie	f	0-1	0-0	0-0	0	2	2	2	0	1	2	2	0	16
02	Bandoo, Devonte	g	6-9	2-5	2-2	0	1	1	3	16	2	2	0	0	37
03	McClure, King	g	8-11	5-8	0-0	1	7	8	2	21	2	5	1	1	30
11	Vital, Mark	g	0-3	0-1	4-10	0	3	3	2	4	4	3	1	1	30
00	Thamba, Flo		1-1	0-0	0-0	0	0	0	2	2	0	0	0	0	4
01	Allen, Darius		2-7	1-4	0-0	0	1	1	2	5	2	1	0	1	16
12	Butler, Jared		7-10	3-5	5-6	1	3	4	2	22	1	1	1	0	31
24	Mayer, Matthew		2-4	0-0	0-0	0	2	2	2	4	1	0	1	0	9
	Team					3	1	4							
	Totals		31-51	11-23	18-27	7	25	32	20	91	17	16	11	4	200
	FG % 1st Half: 14-26 53.8% 3FG % 1st Half: 7-13 53.8% FT % 1st Half: 12-18 66.7%	2	2nd half: 4	-10 40	.0% Ga	ame: ame: ame:	31-51 11-23 18-27	2	60.8% 17.8% 66.7%						Deadball Rebounds 6
Techr Atten Foule	als: Ray Natili(R) Jeffrey Anderson (U1) iical fouls: Prairie View A&M-Darius Will Jance: 4019 d Out: PV AMU: #13 Ellis 9:10	iams. B	aylor-None.												
Scor	e by periods	1st		otal					In	0		2nd	Fa		
Prairi	ie View A&M	36		80			Points PV		Paint 20	T/I 23		Chance 12	Bre 2		Bench 17
Baylo	or	47	44	91			BU		38	17		10	1		33

Score tied - 2 times. Lead changed - 0 times

Last FG - PV 2nd-00:01, BU 2nd-00:08. Largest lead - PV None, BU by 18 2nd-02:36. PV led for 00:00. BU led for 38:41. Game was tied for 00:44

# GAME 2 - BAYLOR 80, SOUTHERN 53

Official Basketball Box Score -- Game Totals -- Final Statistics

11/10/18 5:00 pm at Ferrell Center (Waco, Texas)

2:11

# Southern 53 • 0-2

Sou	thern 53 • 0-2																
				Total	3-Ptr				bound								
##	Player			FG-FGA	FG-FG	A FT-	FTA	Off	Def	Tot	PF	TP	Α	TO	Blk	Stl	Min
20	Sydney Umude		f	2-6	0-0	0	-2	0	5	5	0	4	0	0	0	1	23
21	Bryan Assie		f	1-4	0-0	2.	-3	1	2	3	2	4	0	1	2	0	23
14	Aaron Ray		g	0-1	0-1	0.	-0	0	4	4	5	0	2	1	0	1	22
22	Eddie Reese		g	6-9	1-2	5	-6	1	3	4	2	18	0	7	0	1	28
32	Jayden Sadler		g	3-8	0-1	5	-5	0	1	1	2	11	3	4	0	0	31
00	Richard Lee			2-7	2-5	0	-0	0	0	0	2	6	0	1	0	0	15
03	Trevor Blackmon	n		0-0	0-0	1.	-3	0	0	0	3	1	1	2	0	1	10
04	Isaiah Rollins			0-2	0-1	2.	-2	0	0	0	0	2	0	0	0	0	6
10	Hassan Husein			0-0	0-0	0-		1	0	1	0	0	0	0	0	0	7
12	Alex Ennis			1-1	0-0	0.		1	1	2	2	2	0	1	0	0	10
13	Torrey Mayo			0-0	0-0	0-		0	0	0	0	0	0	0	0	0	1
23	Marcel Burton			1-4	1-2	0.		0	1	1	3	3	0	1	0	0	11
24	Osa Wilson			1-2	0-0	0-		0	2	2	1	2	0	2	0	0	6
25	Brendon Brooks			0-1	0-0	0.	-0	0	1	1	0	0	1	0	0	0	7
	Team							3	4	7				1			
	Totals			17-45	4-12	15	-21	7	24	31	22	53	7	21	2	4	200
	FG % 1st Half:	9-21 42.9%	6 3	2nd half:	8-24	33.3%	Gam	o	17-45		37.8%						Deadball
		3-4 75.09		2nd half:	1-8	12.5%	Gam		4-12		33.3%						Rebounds
	FT % 1st Half:	6-9 66.79	6 2	2nd half:	9-12	75.0%	Gam	e:	15-21	3	71.4%						3
Bau	lor 80 • 1-1																
Бау	101 00 • 1-1			Total	3-Ptr				bound								
														-			
22	Player			FG-FGA	FG-FG			Off	Def	Tot	PF 4	TP	A	TO	Blk	Stl	Min
25	Clark, Tristan		f	8-9	0-0	1.		4	2	6		17	1	1	2	0	22
33	Gillespie, Freddi		f	0-1	0-0	0-		4	2	6	4	0	0	0	0	0	22 34
02	Bandoo, Devont	e	g	1-6		0		0	5	6	0	25 2	2	4	0	3	25
03	McClure, King		g		0-2												
11	Vital, Mark Thamba, Flo		g	1-8 3-3	1-2	0-		2	4	6 5	3	3	2	2	2	0	27 13
00				2-7	1-6	1.	-	2	3	2	1	6	0	0	2	1	13
01	Allen, Darius			3-7	2-4	1.		0	2	2	2	9	5	0	2	1	20
12	Butler, Jared			0-1	0-1	0		0	2	2	2	9	0	1	0	1	20
15	Okeke, Obim Maver, Matthew			3-9	1-4	5		0	2	2	2	12	2	0	0	1	16
24	Team			3-9	1-4	5	-0	1	2	2	2	12	2	0	U	- 1	10
	Totals			28-63	9-27	15	.21	15	24	39	20	80	19	9	7	8	200
												001	13	3	'	0	
		1-27 40.79			7-36	47.2%	Gam		28-63		14.4%						Deadball
		3-12 25.09 6-8 75.09			6-15 9-13	40.0% 69.2%	Gam		9-27 15-21		33.3% 71.4%						Rebounds 2
	FT 76 TSLFIdil.	0-0 75.03	~~ ^	chu nali.	5-15	09.270	Gam	е.	13-21		1.470						-
	als: Doug Sirmons, By			n													
	nical fouls: Southern-N dance: 4344	lone. Baylor-Non	е.														
	ed start due to baskel	tissue Start time	annroxi	nately 5.50													
	d Out: Southern: #14		approxi	natory 5.50.													
_		.,															
	e by periods		1st		Total				Points		In Paint	0 T/		2nd Chance	Fa		Denek
Sout			27	26	53				SU		Paint 24	4		6	Bre 4		Bench 16
Bayle	or		31	49	80				BU		36	3		14	4		33
l ast 🗆	G - SU 2nd-00:01, BU 2	nd-01:42									с.	core tied	- 3 tim-	ie.			
Larger	st lead - SU by 2 1st-18:	06, BU by 29 2nd-0										ad chan					
SU lea	d for 01:28. BU led for 35	5:26. Game was tie	ed for 03:0	16.													

Southern vs Baylo

# GAME 4 – BAYLOR 81, NICHOLLS STATE 54

Total

3-Ptr

Б

Nicholls State 54 • 2-3

Official Basketball Box Score -- Game Totals -- Final Statistics Nicholls State vs Baylor 11/16/18 11:00 am at Ferrell Center (Waco, Texas)

2:11

3-Ptr Total Rebounds FG-FGA 2-3 2-7 FG-FGA 0-0 Off Def Tot Player FT-FTA PF TP то BI Stl Min 15 aa 01 Regis, Daniel 03 Johnson, Kevin 2 2 2 0-0 1-4 1 2 3 1 0 0 30 11 Peppers, Gavin 0-8 0-7 2-2 2 2 0 3 0 28 0 3 0 30 Jefferson, Jeremiah 4-11 1-7 4-4 0 0 15 0-2 1-1 2-2 0-1 0-0 25 6 4 22 02 3-8 1-2 2-2 2-6 0-2 0-1 0-1 2-2 0-0 Moore, Brandon 3 2 0 2 3 0 4 0 5 0 2 Buford, Jeremiah Clement, Thomas 0 3 0 0 0 0 2 12 3 Alatishe, Abdul 0 05 5 0 10 Schiller, Trent 0-1 0 0 0 0 4 2-2 0-0 0
0
0 23 Harvey, Elvis 0-0 0-0 0 3 0 0 0 13 17 24 Garrick, Danny 35 Lyons, Ryghe 0-3 0 0 0-3 2-3 0-0 0-0 0 2 2 0 0 16 Team Totals 18-55 4-26 14-18 11 23 34 20 54 13 4 200 FG % 1st Half: 7-26 3FG % 1st Half: 2-13 FT % 1st Half: 5-6 2nd half: 2nd half: 2nd half: 11-29 2-13 9-12 37.9% 15.4% 75.0% 18-55 32.7% 26.9% Game: Deadball Rebounds Game: Game: 15.4% 83.3% 4-26 14-18 15.4% 77.8%

Rebounds

Baylor 81 • 3-1

FG-FGA FG-FGA FT-FTA TP Player Off Def Tot A TO Blk Stl Min **a**a 25 02 Clark, Tristan Bandoo, Devonte McClure, King 5-7 3-6 0-0 0-1 2 10 4 25 24 21 21 29 14 11 1-3 0-0 0 2 0 0 5-8 4-7 0-0 03 1-4 3 3 0 1 3 1 10 Mason, Makai 3-5 0-0 1 1 11 2 0 2-6 1-2 1-3 6-10 3-4 1-2 Vital, Mark 1-2 11 11 2 0 5 3 0 5 1 Thamba, Flo 0-0 0 3 3 0 0 01 Allen, Darius 0 0 1-6 0-2 2-2 0-0 1-2 12 Butler Jared 1-9 0 4 1 1 0 0 25 4 0 5 0 1 0-2 7-12 Okeke, Obim 0 0 4 0 0 15 24 0 18 Mayer, Matthew 3-6 1 3 0 0 33 Gillespie, Freddie 0-1 0-0 0-1 0 0 0 0 8 0 Team Totals 29-63 10-29 13-22 16 28 17 17 200 81 5 FG % 1st Half: 14-31 3FG % 1st Half: 6-16 FT % 1st Half: 3-9 2nd half: 2nd half: 2nd half: 15-32 29-63 46.0% 34.5% 59.1% Deadball Rebounds 45.2% 46.9% Game: Game: 37.5% 33.3% 4-13 10-13 30.8% 76.9% 10-29 13-22 Officials: Darron George, Jeff Malham, Tyler Kumpf Technical fouls: Nicholls State-None. Baylor-None. Attendance: 8721 Fouled Out: Nicholls: #23 Harvey 4:33 Score by periods 
 1st
 2nd

 21
 33

 37
 44
 Total 54 81 Off T/O 8 15 Fast Break 0 6 Paint 14 28 Chance 13 22 Bench 21 31 Points NICH BU

Nicholls State

Baylor Last FG - NICH 2nd-00:29, BU 2nd-05:26. Largest lead - NICH by 2 1st-19:12, BU by 40 2nd-05:26. NICH led for 03:12. BU led for 36:00. Game was tied for 00:48.

Score tied - 2 times. Lead changed - 7 times

# GAME 20 - at OKLAHOMA GAME 5 – OLE MISS 78, BAYLOR 70

E	3		Off			Baylo	ore Game or vs Ole M t The Arena	ss				cs			BIG	12 COI	
Bay	lor 70 • 3-2																
					Total	3-Ptr	1		ebound								
##	Player				FG-FGA		FT-FTA	Off	Def	Tot	PF	TP	Α	TO	Blk	Stl	Min
02	Bandoo, Devo	nte			0-2	0-0	0-0	0	1	1	0	0	0	1	0	0	7
03	McClure, King				0-4	0-3	0-0	1	1	2	3	0	1	3	0	2	31
10	Mason, Makai				6-14	1-5	5-5	0	0	0	4	18	5	1	0	1	35
11	Vital, Mark				0-1	0-0	0-0	1	1	2	5	0	1	2	0	0	11
25	Clark, Tristan				11-13	0-0	5-8	1	5	6	4	27	1	1	2	0	35
01	Allen, Darius				1-2	0-1	0-0	0	1	1	4	2	1	1	1	2	13
12	Butler, Jared				4-11	0-5	3-3	0	5	5	2	11	1	2	0	2	33
24	Mayer, Matthe	w			3-7	1-4	5-6	2	5	7	4	12	1	5	0	0	30
33	Gillespie, Fred				0-0	0-0	0-0	1	0	1	1	0	0	2	0	0	5
	Team	10.0						2	4	6		Ŭ	Ů	~	Ŭ	Ŭ	Ŭ
	Totals				25-54	2-18	18-22	8	23	31	27	70	11	18	3	7	200
	FG % 1st Half: 3FG % 1st Half: FT % 1st Half:	12-26 1-6 14-16	46.2% 16.7% 87.5%	2		1-12	8.3% G	ame: ame: ame:	25-54 2-18 18-22		46.3% 11.1% 31.8%	- 1					Deadball Rebounds 1
##	Player Hinson.B.				Total FG-FGA 3-10	3-Ptr FG-FGA 1-6	FT-FTA	Re Off 2	ebound Def 1	is Tot 3	PF 3	TP 9	A 1	<u>то</u> 1	Blk 1	Stl	Min 29
02	Shuler.D.				1-5	0-2	2-3	0	4	4	1	4	3	3	0	2	38
03	Davis.T.				2-11	0-3	3-4	1	3	4	5	7	2	2	1	1	24
12	Stevens,B.				7-13	1-2	2-2	3	5	8	2	17	1	4	0	1	33
21	Tyree,B.				6-11	3-5	13-17	1	1	2	3	28	3	0	Ő	2	33
01	Naylor,Z.				0-0	0-0	0-0	0	0	0	1	0	1	0	Ő	0	3
13	Olejniczak, D.				0-0	0-0	0-0	0	3	3	2	Ő	0	1	1	ŏ	7
14	Buffen.K.				3-5	0-2	3-3	1	6	7	2	9	2	1	1	Ő	23
20	Davis.D.				0-0	0-0	2-3	0	0	0	1	2	1	0	0	1	5
23	Rodriguez,L.				0-1	0-0	2-2	1	1	2	1	2	0	1	0	Ó	5
23	Team				01	00	22	2	0	2		-	0		0	Ŭ	0
	Totals				22-56	5-20	29-36	11	24	35	21	78	14	13	4	8	200
	FG % 1st Half: 3FG % 1st Half: FT % 1st Half:	12-32 3-12 16-19	37.5% 25.0% 84.2%	2	nd half:	2-8 2	5.0% G	ame: ame: ame:	22-56 5-20 29-36		39.3% 25.0% 30.6%						Deadball Rebounds 7
Techi Atten	als: Mike Eades, Do nical fouls: Baylor-N dance: 1250 e by periods			1S 1st	2nd	Total					In	0		2nd	Fa	ist	
Bayle	or			39	31	70			Points BU		Paint 38	T/		Chance 4	Bre		Bench 25
Ole I	Aiss			43	35	78			MISS		38	2		4			25 13
Large	G - BU 2nd-00:04, Mi st lead - BU by 2 1st-1 I for 00:32. MISS led 1	19:11, MISS	by 13 1st-1		3:19.							core tied aad char					

# GAME 7 – BAYLOR 63, SOUTH DAKOTA 57

Official Basketball Box Score -- Game Totals -- Final Statistics South Dakota vs Bavlor 11/27/18 7:00 pm at Ferrell Center; Waco, Texas South Dakota 57 • 3-3 Total 3-Ptr Rebounds FG-FGA FT-FTA ΤP FG-FGA Off Def Tot PF

A TO Blk Stl Player Min \*\* 12 Trey Burch-Manning Matt Johns 6-13 0-1 5-5 6 0 8 14 4 17 6 10 0 0 37 1 1 2-2 4-15 2-2 0-4 13 0-0 2 1 0 0 20 29 2 8 6 4 2 0 2-2 0-1 22 Tyler Peterson 5 0 2 1 0 0 03 Triston Simoson 3-9 2-7 1-5 2 4 2 8 7 6 0 2 0 37 0-1 38 Brandon Armstrong 3-11 0 20 5 3 7 2 1 16 00 Stanley Umude 3-7 0-0 1-2 1 3 1 Jay Harvey Logan Power 0-0 1-6 0-0 0-4 0-0 0 0 2 0 0 1 0 2 0 0 0 0 2 0 5 18 33 Team Totals 22-63 5-23 8-11 13 29 42 19 57 9 8 5 200 2nd half: 11-40 2nd half: 1-16 2nd half: 5-6 Game: Game: Game: FG % 1st Half: 11-23 47.8% 27.5% 22-63 34.9% Deadball 3FG % 1st Half: 4-7 FT % 1st Half: 3-5 57.1% 60.0% 6.3% 83.3% 5-23 8-11 21.7% 72.7% Rebounds 0,2 Baylor 63 • 5-2 Total 3-Pt Rebounds Player Clark, Tristan FG-FGA 3-5 FG-FGA FT-FTA 0-0 2-2 Off Def Tot PF TP A TO BIK Sti Min 27 0 25 2-2 0-0 2 4 3 8 15 12 10 7 0 0 6 0 0 0 2 0 6 6 4 9 2 0 3 4 03 McClure, King g 6-11 3-6 5 2 0 1 0 33 Kegler, Mario 4-11 1-6 3-8 31 1 2-5 1-2 0-0 3 0 3 0 10 Mason, Makai 3-8 3-6 2-4 0-1 1 30 37 Vital Mark 2 3 Thamba, Flo 0-2 0-0 2 0 1 0 0 4 0 00 02 Bandoo, Devonte 0-0 0-0 0-0 0 0 0 3 0 2 9 2 0 0 0 1 0 12 Butler, Jared 1-5 0-1 0-0 3 0 0 16 0 24 Mayer, Matthew 3-9 2-4 1-2 0 4 1 0 0 15

Team Totals 23-57 8-22 9-19 30 14 63 11 12 3 41 FG % 1st Half: 10-31 3FG % 1st Half: 4-14 FT % 1st Half: 3-8 2nd half: 13-26 2nd half: 4-8 2nd half: 6-11 50.0% 50.0% 54.5% 32.3% 28.6% Game: Game: Game: 23-57 8-22 9-19 Deadball Rebounds 2,1 40.4% 36.4% 37.5% 47.4%

Officials: Joe DeRosa, Keith Kimball, Nathan Ferrell Technical fouls: South Dakota-None. Baylor-None. Attendance: 4083

Score by periods 
 1st
 2nd
 Total

 29
 28
 57

 27
 36
 63
 Points USD Paint 26 28 South Dakota Baylor Last FG - USD 2nd-04:58, BU 2nd-01:00. Largest lead - USD by 9 1st-10:23, BU by 6 2nd-00:30. USD led for 30:13. BU led for 08:05. Game was tied for 01:42. Score tied - 5 times. Lead changed - 8 times.

# GAME 6 - BAYLOR 72, GEORGE MASON 61

Б George Mason 61 • 2-5 Player 01 Kier,J. 04 Livingston,O. Grayer,J 05 23 Greene J

Official Basketball Box Score – Game Totals – Final Statistics George Mason vs Baylor 11/24/18 3:00 PM at The Arena (Niceville, Fla.

2:11 BIG 12 CONFE

### 3-Ptr Rebounds Total FG-FGA FG-FGA FT-FTA Off Def Tot PF TP TO Blk Stl Min А 6 3 36 37 16 3-9 0-2 0-0 2 4 3 2 6 26 1 2 4 0 2 8-18 2-7 8-9 2 1 0-4 2-4 2-4 0-3 0 2 0 0 2 2 3 4 2 2 0-1 0-0 0-0 0-0 0 26 25 9 0 2 0 1 0 2-4 2-5 0-0 0-0 11-14 0-0 Reuter,J. 2 0 2 0 15 0 2 1 31 1 0 Mar,G. 0 00 10 Hartwell,J. 0-1 0-0 0-0 0 0 0 0 0 0 0 0 5 8 1 0 0 3 3 Wilson,A. 0-3 0-0 0 0 0 0 12 0-0 0 1 1 20 Douglas-Stanley, J. 0-0 0-0 0-0 0 0 1 0 0 0 0 0 3 0-1 0-0 2-4 0-0 32 Boyd,I. 1-3 2-2 0 32 3 2 1 0 0 0 0 23 12 Calixte,G. 33 1 Team Totals 18-49 2-14 23-31 27 23 4 200 61 5 14 2 FG % 1st Half: 8-24 3FG % 1st Half: 1-6 FT % 1st Half: 10-13 2nd half: 10-25 2nd half: 1-8 2nd half: 13-18 36.7% 14.3% 74.2% 33.3% 40.0% Game: 18-49 Deadbal 16.7% 76.9% 12.5% 72.2% Game: 2-14 Game: 23-31 Rebounds 6,3

### Bavior 72 • 4-2

					Total	3-Ptr			Re	bound	s							
#	Player				FG-FGA	FG-FGA	FT-I	FTA	Off	Def	Tot	PF	TP	Α	TO	Blk	Stl	Min
)2	Bandoo, Devo	nte		*	3-6	1-4	0.	-0	0	3	3	1	7	0	1	0	0	20
13	McClure, King			*	8-17	5-11	6	7	3	11	14	3	27	4	2	0	3	36
10	Mason, Makai			*	5-14	0-4	8	-8	0	1	1	3	18	2	3	0	0	38
11	Vital, Mark			*	1-2	0-0	0.	-0	2	4	6	4	2	0	2	2	0	16
25	Clark, Tristan			*	2-4	0-0	3.	4	2	2	4	5	7	1	1	2	2	34
00	Thamba, Flo				0-0	0-0	2	4	1	0	1	3	2	1	0	1	0	19
01	Allen, Darius				1-2	0-1	1.	-2	0	1	1	0	3	0	1	0	0	5
12	Butler, Jared				0-5	0-5	4	4	0	0	0	4	4	1	1	0	1	22
24	Mayer, Matthe	w			1-4	0-1	0.	-0	0	1	1	2	2	0	2	0	0	10
	Team								2	1	3							
	Totals				21-54	6-26	24	-29	10	24	34	25	72	9	13	5	6	200
	FG % 1st Half:	10-30	33.3%	1	2nd half: 1	11-24	15.8%	Gam	ie:	21-54	1	38.9%						Deadball
	3FG % 1st Half:	2-14	14.3%	1	2nd half:	4-12	33.3%	Gam	ie:	6-26	2	23.1%					F	Rebounds
	FT % 1st Half:	6-10	60.0%	- 2	2nd half: 1	18-19 !	94.7%	Gam	ie:	24-29	8	32.8%						5,2

Technical fouls: George Mason-None. Baylor-None Attendance: 1250

Score by periods	1st	2nd	Total
George Mason	27	34	61
Baylor	28	44	72
t FG - MASON 2nd-01:03, BU 2nd-02:36. gest lead - MASON by 4 1st-05:49. BU by 1	4 2nd-01:5	5.	

MASON led for 08:18. BU led for 29:55. Game was tied for 01:47.

# GAME 8 – WICHITA STATE 71, BAYLOR 63

Official Basketball Box Score -- Game Totals -- Final Statistics Baylor vs Wichita St. 12/01/18 7:10 pm at Wichita, Kan. (Charles Koch Arena)

2:11

Duy															
			Total	3-Ptr		Re	bound	ls							
##	Player		FG-FGA	FG-FGA	FT-FTA	Off	Def	Tot	PF	TP	Α	TO	Blk	Stl	Min
04	Kegler, Mario	f	5-16	0-6	2-2	3	3	6	4	12	0	2	0	0	34
11	Vital, Mark	f	3-4	0-0	3-4	3	5	8	3	9	2	3	2	1	33
25	Clark, Tristan	f	5-8	0-1	2-3	4	4	8	2	12	1	3	3	1	29
03	McClure, King	g	4-12	2-5	0-0	1	5	6	2	10	1	0	0	1	29
10	Mason, Makai	g	2-11	1-5	4-4	0	3	3	4	9	1	3	0	1	30
00	Thamba, Flo		0-0	0-0	0-0	0	0	0	2	0	0	0	0	0	5
02	Bandoo, Devonte		1-5	0-2	0-0	0	2	2	0	2	0	1	0	0	17
12	Butler, Jared		2-3	1-2	0-0	0	0	0	0	5	0	1	0	0	12
24	Mayer, Matthew		1-3	0-1	2-3	1	0	1	1	4	0	0	1	0	11
	Team					1	2	3							
	Totals		23-62	4-22	13-16	13	24	37	18	63	5	13	6	4	200
	FG % 1st Half: 6-28 3FG % 1st Half: 1-12 FT % 1st Half: 2-3	8.3%	2nd half: 3	-10 30	.0% Ga	ame: ame: ame:	23-62 4-22 13-16	1	37.1% 18.2% 81.3%						Deadball Rebounds 0,2

Wichita St. 71 • 4-3

Baylor 63 • 5-3

2:11

200

2nd Chance 19 9 Off T/O 12 10

Fast Break 0 2

			Total	3-Ptr		Re	bound	ls							
##	Player		FG-FGA	FG-FGA	FT-FTA	Off	Def	Tot	PF	TP	Α	TO	Blk	Stl	Min
01	McDUFFIE, Markis	f	6-14	1-7	2-2	1	3	4	3	15	0	4	0	1	30
21	ECHENIQUE, Jaime	с	1-6	0-1	1-4	1	8	9	3	3	1	2	1	1	28
00	DENNIS, Dexter	g	2-7	0-2	1-2	3	3	6	1	5	1	0	0	0	31
03	TORRES, Ricky	g	2-4	0-2	0-0	0	0	0	0	4	3	1	0	1	21
04	HAYNES-JONES, Samaj.	g	7-17	6-11	1-1	2	8	10	2	21	3	4	1	0	32
02	BURTON, Jamarius		0-1	0-0	0-0	0	1	1	1	0	0	0	0	2	14
05	BROWN, Rod		0-1	0-0	1-2	1	0	1	0	1	0	0	0	0	8
10	STEVENSON, Erik		7-13	3-8	1-2	1	4	5	2	18	2	1	0	1	22
12	UDEZE, Morris		0-0	0-0	0-0	0	0	0	2	0	0	0	0	0	3
33	MIDTGAARD, Asbjorn		0-0	0-0	1-2	0	0	0	0	1	0	0	1	0	2
44	PB-CHANDLER, Isaiah		1-3	0-1	1-2	3	1	4	3	3	3	2	0	0	9
	Team					4	0	4				1			
	Totals		26-66	10-32	9-17	16	28	44	17	71	13	15	3	6	200
	FG % 1st Half: 17-39 43.6%		nd half 9	-27 33	.3% G	ame:	26-66	:	39.4%						Deadball
	3FG % 1st Half: 9-23 39.1%	2	2nd half:	1-9 11	.1% G	ame:	10-32		31.3%					F	lebounds
	FT % 1st Half: 1-4 25.0%	2	2nd half: 8	8-13 61	.5% G	ame:	9-17	5	52.9%						6,1
Tech	als: Todd Austin, Chuck Jones, Doug Shon nical fouls: Baylor-None. Wichita StNon dance: 10506														

re by periods	1st	2nd	Total		In	Off	2nd	Fast
/lor	15	48	63	Points	Paint	T/O	Chance	Break
Vichita St.	44	27	71	BU WICH	32 26	18 20	15 19	12 17
.ast FG - BU 2nd-00:01, WICH 2nd-00:51. .argest lead - BU None, WICH by 33 1st-02:40. &U led for 00:00. WICH led for 38:16. Game. wa						re tied - 0 d changed	times. I - 0 times.	

### GAME 9 – BAYLOR 58, ARIZONA 49 Ð Official Basketball Box Score -- Game Totals -- Final Statistics Baylor vs Arizona 12/15/18 9:00 pm at McKale Center (Tucson, Ariz.) Baylor 58 • 6-3 Total 3-Ptr Rebounds FG-FGA FG-FGA FT-FTA Off Def Tot PF TP Player A TO Blk ## ## Player 04 Kegler, Mario 11 Vital, Mark 25 Clark, Tristan 03 McClure, King 10 Mason, Makai Off Def 101 1 5 6 9 8 17 2 4 6 0 2 2 2 5 7 3 1 4 1 2 3 0 1 1 1 0 1 4-9 2-6 1-3 0-2 4-4 1-7 4 3 13 5 8 0 22 2 2 2 5 0 2 3 1 0 0 0 2 4-5 0-1 0-0 3 1 2 1 0-3 8-15 1-2 1-4 2-4 0-3 0-1 2-7 0-0 0-1 1-3 0-1 0-1 4-6 0-0 0-0 0-0 1-2 g

	FG % 1st Half: 3FG % 1st Half: FT % 1st Half:	8-29 2-13 2-4	27.6% 15.4% 50.0%	2	2nd half: 2nd half: 2nd half: 2nd half:	14-22 2-6 8-16	63.6% 33.3% 50.0%	Game: Game: Game:	22-51 4-19 10-20	2	3.1% 1.1% 0.0%						Deadball Rebounds 6
Ariz	ona 49 • 7-4																
					Total	3-P	tr .	R	lebound	ls .							
##	Player				FG-FG	A FG-F	GA FT	-FTA Off	f Def	Tot	PF	TP	Α	TO	Blk	Stl	Min
04	Chase Jeter			с	3-4	0-0	) (	)-3 1	1	2	4	6	1	2	0	3	26
02	Brandon Willia	ms		g	1-9	1-7	' 0	)-1 0	3	3	3	3	4	3	0	2	29
05	Brandon Rand	olph		g	6-16	3-8	3 (	)-0 0	0	0	3	15	1	0	1	2	28
12	Justin Colema	n		g	2-6	1-4	1 2	2-2 0	1	1	1	7	3	0	0	0	34
24	Emmanuel Ako	ot		g	2-5	1-2	2 (	)-0 0		0	2	5	2	0	0	0	15
03	Dylan Smith				3-5	3-5	i (	)-0 0	2	2	1	9	2	3	1	0	21
10	Ryan Luther				0-1	0-1		)-0 0		1	4	0	1	1	0	0	19
11	Ira Lee				2-5	0-0	) (	)-0 0	5	5	3	4	0	1	1	0	20
23	Alex Barcello				0-2	0-1	0	)-0 0	0	0	0	0	1	0	0	0	8
	Team							4	1	5							
	Totals				19-53	9-2	8 2	2-6 5	14	19	21	49	15	10	3	7	200
	FG % 1st Half:	9-23	39.1%		nd half:	10-30	33.3%	Game:	19-53		5.8%						Deadhall
	3FG % 1st Half:	3-10	30.0%		2nd half:	6-18	33.3%	Game:	9-28		2.1%						Rebounds
	FT % 1st Half:	2-5	40.0%	2	2nd half:	0-1	0.0%	Game:	2-6	3	13.3%						1
Tech	als: Michael Greens nical fouls: Baylor-N dance: 13058			n Higg	ins												
Scor	e by periods			1st	2nd	Total					In	0		2nd	Fa		
Bayle	or			20	38	58			Points BU		Paint 32	T/( 2		Chance 19	Bre		Bench 10
Arizo	ina			23	26	49			UA		18	11		2	1		13

22-51 4-19 10-20 19

00 Thamba, Flo Thamba, Flo Bandoo, Devonte Butler, Jared Mayer, Matthew Team Totals

02 12

24

Last FG - BU 2nd-02:54, UA 2nd-00:45. Largest lead - BU by 11 2nd-03:18, UA by 6 2nd-19:43. BU led for 14:50. UA led for 17:01. Game was tied for 08:09.

	3	Off			l Box Scor Orego 00 pm at Fo	n vs Baylo	r				cs			810	12 001	NFEREN
Ore	egon 47 • 8-4			<b>.</b>	3-Ptr											
	Player			Total FG-FGA	3-Ptr FG-FGA	FT-FTA	Off	bound Def	1S Tot	PF	тр	А	то	Blk	Sti	Mir
02	Kina.Louis		f	2-8	0-2	1-2	1	1	2	2	5	4	5	0	2	20
13	White.Paul		f	2-10	1-3	0-0	0	2	2	5	5	0	2	Ő	0	3
14	Wooten,Kenny		f	2-2	0-0	0-0	3	1	4	3	4	0	2	4	0	3
00	Richardson, Will		g	3-4	1-1	3-4	0	2	2	3	10	3	4	0	4	3
03	Pritchard, Payton		g	5-13	4-10	0-0	0	3	3	1	14	3	1	0	0	3
04	Amin,Ehab			0-1	0-0	0-0	0	0	0	0	0	0	0	0	0	
10	Bailey Jr., Victor			3-5	1-2	0-0	0	1	1	1	7	1	2	0	0	2
33	Okoro, Francis			1-1	0-0	0-0	0	1	1	1	2	1	0	0	0	1
	Team						0	3	3				1			
	Totals			18-44	7-18	4-6	4	14	18	16	47	12	17	4	6	20
	FG % 1st Half: 7-24	29.2%	2	2nd half: 1	1-20 55	.0% Ga	me:	18-44		40.9%						Deadb
	3FG % 1st Half: 1-6	16.7%					me:	7-18		88.9%					F	Rebour 2
	FT % 1st Half: 1-2	50.0%	-	2nd half:	3-4 75	.0% Ga	me:	4-6		6.7%						
Ba	ylor 57 • 7-4															
				Total	3-Ptr		Re	ebound	ls .							
#	Player			FG-FGA	FG-FGA	FT-FTA	Off	Def	Tot	PF	TP	Α	TO	Blk	Stl	Mi
25	Clark, Tristan		f	6-10	0-0	1-3	3	5	8	2	13	1	4	2	1	3
13	McClure, King		g	2-8	2-4	2-2	1	3	4	2	8	1	4	0	5	3
04	Kegler, Mario		g	2-5	0-2	3-5	0	6	6	4	7	2	4	0	0	
10	Mason, Makai		g g	5-10	2-6	2-2	0	3	3	4 1	7 14	2 4	0	0	0	3
10 11	Mason, Makai Vital, Mark			5-10 4-4	2-6 0-0	2-2 3-6	0 0 4	3 4	3 8	4 1 3	7 14 11	2 4 1	0	0	0	3 2
10 11 00	Mason, Makai Vital, Mark Thamba, Flo		g	5-10 4-4 0-0	2-6 0-0 0-0	2-2 3-6 0-0	0 0 4 0	3 4 0	3 8 0	4 1 3 0	7 14 11 0	2 4 1 0	0 0 0	0 0 0	0 0 0	3
04 10 11 00 02	Mason, Makai Vital, Mark Thamba, Flo Bandoo, Devonte		g	5-10 4-4 0-0 1-4	2-6 0-0 0-0 0-2	2-2 3-6 0-0 0-0	0 0 4 0 0	3 4 0 0	3 8 0 0	4 1 3 0	7 14 11 0 2	2 4 1 0 2	0 0 0	0 0 0 0 0	0 0 0 0 0	2 3 2 1
10 11 00 02 12	Mason, Makai Vital, Mark Thamba, Flo Bandoo, Devonte Butler, Jared		g	5-10 4-4 0-0 1-4 1-2	2-6 0-0 0-0 0-2 0-0	2-2 3-6 0-0 0-0 0-0	0 0 4 0 0 1	3 4 0 0 0	3 8 0 0	4 1 3 0 1	7 14 11 0 2 2	2 4 1 0 2 3	0 0 0 1	0 0 0 0 0	0 0 0 0	3 2 1 1
10 11 00 02 12	Mason, Makai Vital, Mark Thamba, Flo Bandoo, Devonte Butler, Jared Mayer, Matthew		g	5-10 4-4 0-0 1-4	2-6 0-0 0-0 0-2	2-2 3-6 0-0 0-0	0 0 4 0 0 1	3 4 0 0 0 0	3 8 0 0 1	4 1 3 0	7 14 11 0 2	2 4 1 0 2	0 0 1 1 2	0 0 0 0 0	0 0 0 0 0	3 2 1
10 11 10 12	Mason, Makai Vital, Mark Thamba, Flo Bandoo, Devonte Butler, Jared Mayer, Matthew Team		g	5-10 4-4 0-0 1-4 1-2 0-1	2-6 0-0 0-0 0-2 0-0 0-1	2-2 3-6 0-0 0-0 0-0 0-0	0 0 4 0 0 1 0 2	3 4 0 0 0 0 0 1	3 8 0 0 1 0 3	4 1 3 0 1 1 0	7 14 11 0 2 2 0	2 4 1 0 2 3 0	0 0 1 1 2 1	0 0 0 0 0 0 0 0 0 0 0	0 0 0 0 1	3 2 1 1
10 11 10 12	Mason, Makai Vital, Mark Thamba, Flo Bandoo, Devonte Butler, Jared Mayer, Matthew Team Totals		g	5-10 4-4 0-0 1-4 1-2 0-1 21-44	2-6 0-0 0-0 0-2 0-0 0-1 4-15	2-2 3-6 0-0 0-0 0-0 0-0 0-0 11-18	0 0 4 0 1 0 2 11	3 4 0 0 0 0 1 22	3 8 0 0 1	4 1 3 0 1	7 14 11 0 2 2	2 4 1 0 2 3	0 0 1 1 2	0 0 0 0 0	0 0 0 0	3 2 1 1
10 11 00 02 12	Mason, Makai Vital, Mark Thamba, Flo Bandoo, Devonte Butler, Jared Mayer, Matthew Team Totals FG % 1st Half: 11-24	45.8%	9	5-10 4-4 0-0 1-4 1-2 0-1 21-44 21-44	2-6 0-0 0-2 0-0 0-1 4-15 0-20 50	2-2 3-6 0-0 0-0 0-0 0-0 0-0 11-18 0% Ga	0 0 4 0 1 0 2 11 me:	3 4 0 0 0 1 22 21-44	3 8 0 1 0 3 33	4 1 3 0 1 1 0 14	7 14 11 0 2 2 0	2 4 1 0 2 3 0	0 0 1 1 2 1	0 0 0 0 0 0 0 0 0 0 0	0 0 0 1 0 7	3 2 1 1 20 Deadb
10 11 00 02 12	Mason, Makai Vital, Mark Thamba, Flo Bandoo, Devonte Butter, Jared Mayer, Matthew Team Totals FG % 1st Half: 11-24 3FG % 1st Half: 3-9	33.3%	9	5-10 4-4 0-0 1-4 1-2 0-1 21-44 21-44	2-6 0-0 0-2 0-0 0-1 4-15 0-20 50 1-6 50	2-2 3-6 0-0 0-0 0-0 11-18 0% Ga 7% Ga	0 4 0 1 0 2 11 me: me:	3 4 0 0 0 1 22 21-44 4-15	3 8 0 1 0 3 33	4 1 3 0 1 1 0 14 14 47.7% 26.7%	7 14 11 0 2 2 0	2 4 1 0 2 3 0	0 0 1 1 2 1	0 0 0 0 0 0 0 0 0 0 0	0 0 0 1 0 7	3 2 1 1 20 Deadb Rebour
10 11 00 02 12	Mason, Makai Vital, Mark Thamba, Flo Bandoo, Devonte Butler, Jared Mayer, Matthew Team Totals FG % 1st Half: 11-24		9	5-10 4-4 0-0 1-4 1-2 0-1 21-44 21-44	2-6 0-0 0-2 0-0 0-1 4-15 0-20 50 1-6 50	2-2 3-6 0-0 0-0 0-0 11-18 0% Ga 7% Ga	0 0 4 0 1 0 2 11 me:	3 4 0 0 0 1 22 21-44	3 8 0 1 0 3 33	4 1 3 0 1 1 0 14	7 14 11 0 2 2 0	2 4 1 0 2 3 0	0 0 1 1 2 1	0 0 0 0 0 0 0 0 0 0 0	0 0 0 1 0 7	3 2 1 1 20 Deadb
10 11 00 02 12 24	Mason, Makai Vilal, Mark Thamba, Flo Bandoo, Devonte Butter, Jared Mayer, Matthew Team Totals FG% 1st Haif: 11-24 3FG% 1st Haif: 3-5 FT% 1st Haif: 3-5	33.3% 60.0% Antinio Pe	9 9	5-10 4-4 0-0 1-4 1-2 0-1 21-44 21-44	2-6 0-0 0-2 0-0 0-1 4-15 0-20 50 1-6 50	2-2 3-6 0-0 0-0 0-0 11-18 0% Ga 7% Ga	0 4 0 1 0 2 11 me: me:	3 4 0 0 0 1 22 21-44 4-15	3 8 0 1 0 3 33	4 1 3 0 1 1 0 14 14 47.7% 26.7%	7 14 11 0 2 2 0	2 4 1 0 2 3 0	0 0 1 1 2 1	0 0 0 0 0 0 0 0 0 0 0	0 0 0 1 0 7	3 2 1 1 20 Deadb Rebour
10 11 00 02 12 24	Mason, Makai Vital, Mark Thamba, Flo Bandoo, Devonte Butter, Jared Mayer, Matthew Team Totals FG % 1st Half: 11-24 3FG % 1st Half: 3-9 FT % 1st Half: 3-9 FT % 1st Half: 3-9 FT % 1st Half: 3-9	33.3% 60.0% Antinio Pe	9 9	5-10 4-4 0-0 1-4 1-2 0-1 21-44 21-44	2-6 0-0 0-2 0-0 0-1 4-15 0-20 50 1-6 50	2-2 3-6 0-0 0-0 0-0 11-18 0% Ga 7% Ga	0 4 0 1 0 2 11 me: me:	3 4 0 0 0 1 22 21-44 4-15	3 8 0 1 0 3 33	4 1 3 0 1 1 0 14 14 47.7% 26.7%	7 14 11 0 2 2 0	2 4 1 0 2 3 0	0 0 1 1 2 1	0 0 0 0 0 0 0 0 0 0 0	0 0 0 1 0 7	3 2 1 1 20 Deadt Rebour
10 11 00 02 12 24	Mason, Makai Vilal, Mark Thamba, Flo Bandoo, Devonte Butter, Jared Mayer, Matthew Team Totals FG% 1st Haif: 11-24 3FG% 1st Haif: 3-5 FT% 1st Haif: 3-5	33.3% 60.0% Antinio Pe	9 9	5-10 4-4 0-0 1-4 1-2 0-1 21-44 21-44	2-6 0-0 0-2 0-0 0-1 4-15 0-20 50 1-6 50	2-2 3-6 0-0 0-0 0-0 11-18 0% Ga 7% Ga	0 4 0 1 0 2 11 me: me:	3 4 0 0 0 1 22 21-44 4-15	3 8 0 1 0 3 33	4 1 3 0 1 1 0 14 14 47.7% 26.7%	7 14 11 0 2 2 0	2 4 1 0 2 3 0	0 0 1 1 2 1	0 0 0 0 0 0 0 0 0 0 0	0 0 0 1 0 7	3 2 1 1 20 Deadb Rebour
Diffic Tech	Mason, Makai           Vital, Mark           Thamba, Flo           Bandoo, Devonte           Butter, Jarrad           Mayer, Matthew           Totals           FG%, 1st Haff.           FG%, 1st Haff.           Totals           FT% 1st Haff.           FT% 1st Haff.           Striker, Steppen-None, Bay           Mance. 7411           ed Out. UO: #13 White 00:35	33.3% 60.0% Antinio Pe Ior-None.	g g	5-10 4-4 0-0 1-4 1-2 0-1 21-44 21-44 2nd half: 11 2nd half: 8	2-6 0-0 0-2 0-0 0-1 4-15 0-20 50 1-6 16 1-13 61	2-2 3-6 0-0 0-0 0-0 11-18 0% Ga 7% Ga	0 4 0 1 0 2 11 me: me:	3 4 0 0 0 1 22 21-44 4-15	3 8 0 1 3 33	4 1 3 0 1 1 1 0 14 14 87.7% 26.7% 51.1%	7 14 11 0 2 2 0 0 57	2 4 1 0 2 3 0 14	0 0 0 1 1 2 1 17	000000000000000000000000000000000000000	0 0 0 0 1 0 7	3 2 1 1 20 Deadb Rebour
10 11 00 02 12 24 Offic Fech Atter	Mason, Makai Vital, Mark Thamba, Flo Bandoo, Devonte Butter, Jared Mayer, Matthew Team Totals FG% tait Halt: 11-24 3FG% tait Halt: 3-5 iak: Ray Natik Kipo Kisainger mical foxis: Oregon-None. Bay Idance: 7411 ed Out: U0: 415 White 00:35 re by periods	33.3% 60.0% Antinio Pe Ior-None.	9 9 22 2 2 2 2 2 2 2 2 2 2 2 2 2 2 2 2	5-10 4-4 0-0 1-4 1-2 0-1 21-44 21-44 2nd half: 11 2nd half: 8 2nd T	2-6 0-0 0-2 0-2 0-1 4-15 0-20 50 1-6 16 16 16 16 16 10 10 10 10 10 10 10 10 10 10 10 10 10	2-2 3-6 0-0 0-0 0-0 11-18 0% Ga 7% Ga	0 4 0 1 0 2 11 me: me:	3 4 0 0 0 0 1 22 21-44 4-15 11-18	3 8 0 0 1 0 3 33	4 1 3 0 1 1 0 14 47.7% 26.7% 51.1%	7 14 11 0 2 2 0 0 57	2 4 1 0 2 3 0 14	0 0 0 1 1 2 1 17 2nd	0 0 0 0 0 0 0 2	0 0 0 0 0 1 0 7	3 2 1 1 1 20 Deadb Rebour 5
10 11 00 02 12 24 Offic Tech Atter Fould	Mason, Makai Vital, Mark Thamba, Fio Bandoo, Devonte Butter, Jared Mayer, Matthew Team Totals FG % 1at Half: 11-24 3FG % 1at Half: 3-3 FF % 1at Half: 3-5 FF % 1at Half: 3-5 iala: Ray Natti Kipp Kissinger Manor: 7411 ed Out: 10: #13 White 00:35 re by periods gon	33.3% 60.0% , Antinio Pe lor-None.	9 9 1 1 1 5 1 5	5-10 4-4 0-0 1-4 1-2 0-1 21-44 21-44 21-44 21-44 21-44 21-44 21-44 21-44 21-44 21-44 21-44 21-44 21-44 21-44 21-44 21-44 21-4 21-	2-6 0-0 0-2 0-0 0-1 4-15 50-20 50 1-6 1-6 1-6 1-6 1-6 1-6 1-7 61	2-2 3-6 0-0 0-0 0-0 11-18 0% Ga 7% Ga	0 4 0 1 0 2 11 me: me:	3 4 0 0 0 0 1 22 21-44 4-15 11-18 Points	3 8 0 0 1 0 3 33	4 1 3 0 1 1 1 0 1 1 4 7.7% 6.7% 51.1%	7 14 11 0 2 2 0 0 57	2 4 1 0 2 3 0 14	0 0 0 1 1 2 1 17 2nd Chance 2	0 0 0 0 0 0 0 2	0 0 0 0 1 0 7 7	3. 2! 1 1 1! 200 Deadb Rebour 5
10 11 00 02 12 24 Offic Fech Atter	Mason, Makai Vital, Mark Thamba, Fio Bandoo, Devonte Butter, Jared Mayer, Matthew Team Totals FG % 1at Half: 11-24 3FG % 1at Half: 3-3 FF % 1at Half: 3-5 FF % 1at Half: 3-5 iala: Ray Natti Kipp Kissinger Manor: 7411 ed Out: 10: #13 White 00:35 re by periods gon	33.3% 60.0% , Antinio Pe lor-None.	9 9 22 2 2 2 2 2 2 2 2 2 2 2 2 2 2 2 2	5-10 4-4 0-0 1-4 1-2 0-1 21-44 21-44 21-44 21-44 21-44 21-44 21-44 21-44 21-44 21-44 21-44 21-44 21-44 21-44 21-44 21-44 21-4 21-	2-6 0-0 0-2 0-2 0-1 4-15 0-20 50 1-6 16 16 16 16 16 10 10 10 10 10 10 10 10 10 10 10 10 10	2-2 3-6 0-0 0-0 0-0 11-18 0% Ga 7% Ga	0 4 0 1 0 2 11 me: me:	3 4 0 0 0 0 1 22 21-44 4-15 11-18 Points	3 8 0 0 1 0 3 33	4 1 3 0 1 1 1 0 14 14. 56.7% 51.1%	7 14 11 0 2 2 0 0 57	2 4 1 0 2 3 0 14	0 0 0 1 1 2 1 17 2nd Chance	0 0 0 0 0 0 0 2	0 0 0 0 1 0 7 7	3 2 1 1 1 20 Deadt Rebour 5

2:11

Stl Min

7 200

5 2 0 1

58 10 20

Score tied - 8 times. Lead changed - 4 times.

1

0 1

32 51 17

3

# GAME 20 - at OKLAHOMA

Def         Tot         PF         TP         A         TO         Bik         Stil         I           1         2         2         1         4         2         1         6         6         4         15         0         1         0         3         7         8         1         5         1         2         0         1         6         7         2         1         1         2         1         1         2         1         1         2         1         1         2         1         1         2         1         1         2         1         1         2         1         1         2         1         1         2         1         1         1         1         1         1         1         2         1         1         1         2         1
Def         TO         PF         TP         A         TO         Bik         SU         P           1         2         2         2         1         4         2         1           6         6         4         15         0         1         0         3           7         8         1         5         1         2         0         1           6         7         2         11         1         2         2         1
$\begin{array}{cccccccccccccccccccccccccccccccccccc$
6         6         4         15         0         1         0         3           7         8         1         5         1         2         0         1           6         7         2         11         1         2         2         1
7 8 1 5 1 2 0 1 6 7 2 11 1 2 2 1
6 7 2 11 1 2 2 1
2 4
26 34 19 59 10 19 5 10 2
2-52 42.3% Dea
7-17 41.2% Rebo
3-14 57.1%
3 7 2 24 1 1 2 3
3 3 3 5 1 2 0 2
4 5 4 0 1 3 1 1
3 3 2 11 4 4 0 1
5 12 2 7 1 6 0 5 2 2 1 0 0 0 1 0
2 2 0 3 2 1 0 0
25 39 16 58 11 18 5 14 2
20 39 10 30 11 18 5 14 2
1-55 38.2% Dea
4-24 16.7% Rebo
2-21 57.1% 3.
2-21 01.170
2-21 37.170
2-21 07.170 -
221 01.170 T
<u></u>
in Off 2nd Fast

Last FG - UNO 2nd-00:06, BU 2nd-00:21. Largest lead - UNO by 3 1st-17:01, BU by 45 2nd-01:59 UNO led for 05:22. BU led for 31:53. Game was tied for 02:45.

# GAME 12 – BAYLOR 84. NEW ORLEANS 44

5	AIVIE IZ – BA		U	n 04	t, IVC	WU	ηL	E/A	110	) 4	4					
Ę	ۍ ۲	Officia			New Orle	e Game eans vs Ba errell Cent	ylor				s			816	12 CO	
Nev	v Orleans 44 • 5-6			Total	3-Ptr		D,	ebound	10							
==	Player		h	FG-FGA	FG-FGA	FT-FTA		Def	Tot	PF	TP	А	то	Blk	Stl	Min
10	Gates, Gerrale		H	1-7	0-0	0-2	2	3	5	0	2	0	10	<u>ык</u> 1	0	23
10 55	Plaisance, Scott		F F	1-4	0-0	1-2	1	3	4	2	2	1	4	0	2	23
01	Rosser, Damion		6 H.	2-10	1-1	0-0	2	3	5	2	5	2	3	0	1	33
04	Robinson, Bryson		9	3-14	3-10	2-2	2	4	6	1	11	1	4	2	1	29
33	Charles. Ezekiel			2-9	1-5	0-0	0	2	2	4	5	3	2	0	0	28
05	Bohannon, Charles			0-1	0-1	0-0	0	0	0	0	0	1	0	0	0	6
12	Haynes, Amari	- 1		4-5	0-0	0-0	3	3	6	4	8	0	4	1	1	18
12	Rosa, Jorge			2-5	2-5	0-0	0	1	1	1	6	0	1	0	1	18
20	Robinson, Larry	- 1		0-3	0-0	0-0	0	0	0	1	0	0	1	0	1	7
20	Riek, Bol		4	1-3	0-0	2-2	1	1	2	0	4	0	1	0	0	11
21	Team			1-0	0-0	2-2	4	1	5	0	4	0	1	0	0	
	Totals		H	16-61	7-22	5-8	15	21	36	15	44	8	22	4	7	200
	Totals		1			1 2-0	13	21	501	15	44	0	22	4		200
	FG % 1st Half: 7-26 26.9						ime:	16-61		6.2%						Deadball
	3FG % 1st Half: 5-13 38.5 FT % 1st Half: 2-4 50.0						ime: ime:	7-22 5-8		1.8%						Rebounds 2
	F1 % Ist Hall: 2-4 50.0	70		id naii: 3	)-4 /0	.0% Ga	me.	0-C	c	12.5%						-
Bay	lor 84 • 8-4															
				Total	3-Ptr		Re	ebound	ls							
	Player			FG-FGA	FG-FGA	FT-FTA	Off	Def	Tot	PF	TP	А	то	Blk	Stl	Min
25	Clark, Tristan		4	8-9	0-0	1-1	1	11	12	1	17	0	2	5	2	29
03	McClure, King		9	3-8	2-5	0-0	2	1	3	2	8	3	3	2	2	24
04	Kegler, Mario			5-9	0-2	0-0	2	6	8	3	10	1	2	1	2	30
10	Mason, Makai		9	4-8	2-5	3-4	1	4	5	1	13	5	3	0	2	26
11	Vital, Mark			0-1	0-0	0-4	1	3	4	2	0	1	0	õ	3	18
00	Thamba, Flo		B	0-0	0-0	2-2	2	1	3	4	2	0	2	2	1	11
01	Allen. Darius			1-1	1-1	0-0	0	1	1	0	3	0	0	0	0	4
02	Bandoo. Devonte		1	3-7	2-5	0-0	0	1	1	0	8	4	1	Ő	0	16
12	Butler, Jared			4-7	2-3	6-8	0	2	2	0	16	6	1	0	1	25
15	Okeke. Obim		1	0-1	0-1	0-0	0	0	0	0	0	0	0	0	0	1
24	Mayer, Matthew			1-6	1-2	0-0	0	0	0	0	3	2	0	1	1	12
33	Gillespie, Freddie		1	2-2	0-0	0-0	0	0	0	0	4	0	0	1	0	4
33	Team	1		22		00	2	1	3	0	4	0	0		0	4
	Totals		H	31-59	10-25	12-19	11	31	42	13	84	22	14	12	14	200
			1								34		.4	.2		
	FG % 1st Half: 14-27 51.9						ime:	31-59		2.5%						Deadball
	3FG % 1st Half: 4-9 44.4 FT % 1st Half: 5-8 62.5						ime: ime:	10-25 12-19		0.0%						Rebounds 3
	ri // istriali. 5-0 02.5	/0		iu nan: 7	-11 03	.u.no Ga	ine.	12-19	c	IJ.2 /0						-
Tech	als: John Higgins, Jeb Hartness, Chan nical fouls: New Orleans-None. Baylor-		re													
Atten	dance: 6123															
Scor	e by periods	1st	$\mathbf{H}$	2nd T	otal					In	Off		2nd	Fa	**	
	Orleans	21	H		44			Points		Paint	T/C		Chance	Bre		Bench
Bayl		37	╟		84			UNO		18	11		11	Ó		18
Dayi	л	1 37	μ	71				BU		40	33		19	6		36

Score tied - 3 times. Lead changed - 4 times.

# GAME 20 - at OKLAHOMA GAME 13 - TCII 85 BAVI OB 81

	3			l Box Scor Bayl I at Scholl	or vs TCU					s			BIG	12 00	NFEREN
Bay	ylor 81 • 8-5, 0-1														
			Total	3-Ptr			bound							. 1	1
##	Player		FG-FGA	FG-FGA	FT-FTA	Off	Def	Tot	PF	TP	A	TO	Blk	Stl	M
25	Clark, Tristan	f	7-13	0-1	4-6	2	4	6	2	18	4	3	1	1	3
03	McClure, King	g	3-8	0-2	1-1 1-2	1	3	4	2	7	2	0	0	0	1
04	Kegler, Mario	9	4-7	2-7	5-6	0	4	3	4	15	3	3	0	1	
10	Mason, Makai	g	4-12	0-0	3-5	3	3	4	4	11	4	1	0	2	
11 00	Vital, Mark Thamba, Flo	g	0-0	0-0	0-0	0	0	4	4	0	4	1	0	0	
00	Bandoo, Devonte		0-0	0-0	0-0	0	0	0	1	0	0	0	0	0	
12	Butler, Jared		2-4	0-1	0-0	1	2	3	5	4	4	0	0	0	
12	Mayer, Matthew		5-9	2-3	5-7	0	2	2	0	17	4	0	0	1	
24	Team		5-5	2-0	5-1	3	3	6	1			0	0	- 1	
	Totals		29-59	4-16	19-27	11	22	33	23	81	19	11	1	6	20
тс	3FG % 1st Half: 2-9 FT % 1st Half: 4-7 U 85 • 12-1, 1-0		2nd half: 1	5-20 75		ame:	4-16 19-27	7	5.0% 0.4%						
##	FT % 1st Half: 4-7 U 85 • 12-1, 1-0 Player	57.1%	2nd half: 1 Total FG-FGA	5-20 75 3-Ptr FG-FGA	.0% Ga	Re Off	19-27 bound Def	s Tot	0.4%	TP	A	TO	Bik	Sti	5
## 15	FT % 1st Half: 4-7 U 85 • 12-1, 1-0 Player MILLER, JD	57.1% f	Total FG-FGA 4-7	5-20 75 3-Ptr FG-FGA 0-0	.0% Ga FT-FTA 5-9	Re Off 3	19-27 bound Def 7	s Tot 10	0.4% PF 1	13	4	1	0	Sti	5 N
## 15 21	FT % 1st Half: 4-7 U 85 • 12-1, 1-0 Player MILLER, JD SAMUEL, Kevin	57.1% f c	2nd half: 1 Total FG-FGA 4-7 3-6	5-20 75 3-Ptr FG-FGA 0-0 0-0	.0% Ga FT-FTA 5-9 1-4	Re Off 3 3	19-27 bound Def 7 4	7 s Tot 10 7	0.4% PF 1 3	13 7	4 0	1	0 2	Stl 1	5 N
## 15 21 01	FT % 1st Half: 4-7 U 85 • 12-1, 1-0 Player MILLER, JD SAMUEL, Kevin BANE, Desmond	57.1% f c g	2nd half: 1 Total FG-FGA 4-7 3-6 8-11	5-20 75 3-Ptr FG-FGA 0-0 0-0 3-4	.0% Ga FT-FTA 5-9 1-4 3-3	Re Off 3 3 1	19-27 bound Def 7 4 4	7 s Tot 10 7 5	0.4% PF 1 3 5	13 7 22	4 0 3	1 1 1	0 2 0	Stl 1 1	5 N
## 15 21 01 22	FT % 1st Half: 4-7 U 85 • 12-1, 1-0 Player MILLER, JD SAMUEL, Kevin BANE, Desmond NEMBHARD, RJ	57.1% f c g g	2nd half: 1: Total FG-FGA 4-7 3-6 8-11 3-5	5-20 75 3-Ptr FG-FGA 0-0 0-0 3-4 2-3	.0% Ga FT-FTA 5-9 1-4 3-3 2-4	Re Off 3 3 1 0	19-27 bound Def 7 4 4 2	7 s Tot 10 7 5 2	PF 1 3 5 3	13 7 22 10	4 0 3 3	1 1 1 0	0 2 0 1	Sti 1 1 1	N
## 21 01 22 25	FT % 1st Half: 4-7 U 85 • 12-1, 1-0 Player MILLER, JD SAMUEL, Kevin BANE, Desmond NEMBHARD, RJ NEMBHARD, RJ ROBINSON, Alex	57.1% f c g	2nd half: 1: Total FG-FGA 4-7 3-6 8-11 3-5 6-14	5-20 75 3-Ptr FG-FGA 0-0 0-0 3-4 2-3 0-3	.0% Ga FT-FTA 5-9 1-4 3-3 2-4 6-10	Re Off 3 3 1 0 0	19-27 bound Def 7 4 4 2 0	7 s Tot 10 7 5 2 0	PF 1 3 5 3 4	13 7 22 10 18	4 0 3 3 10	1 1 1 0 4	0 2 0 1 0	Sti 1 1 1 2	N
## 15 21 01 22 25 05	FT % 1st Half: 4-7 U 85 • 12-1, 1-0 Player MILLER, JD SAMUEL, Kevin BANE, Desmond NEMBHARD, RJ ROBINSON, Alex DAVIS, Kendric	57.1% f c g g	Total FG-FGA 4-7 3-6 8-11 3-5 6-14 2-3	5-20 75 3-Ptr FG-FGA 0-0 0-0 3-4 2-3	.0% Ga FT-FTA 5-9 1-4 3-3 2-4 6-10 2-4	Re Off 3 3 1 0	19-27 bound Def 7 4 4 2	7 s Tot 10 7 5 2	PF 1 3 5 3	13 7 22 10 18 6	4 0 3 3	1 1 1 0	0 2 0 1 0 0	Stl 1 1 1 0 2	N
## 15 21 01 22 25	FT % 1st Haif: 4-7 U 85 • 12-1, 1-0 Player MILLER, JD SAMUEL, Kevin BANE, Desmond NEMBHARD, RJ ROBINSON, Alex DAVIS, Kendric MAYEN, Lat	57.1% f c g g	2nd half: 1: Total FG-FGA 4-7 3-6 8-11 3-5 6-14	5-20 75 3-Ptr FG-FGA 0-0 0-0 3-4 2-3 0-3 0-1	.0% Ga FT-FTA 5-9 1-4 3-3 2-4 6-10	Re Off 3 3 1 0 0 0	19-27 bound Def 7 4 4 2 0 1	7 s Tot 10 7 5 2 0 1	PF 1 3 5 3 4 2	13 7 22 10 18	4 0 3 3 10 1	1 1 1 0 4 2	0 2 0 1 0	Sti 1 1 1 2	5 N
## 21 01 22 25 05 11	FT % 1st Half: 4-7 U 85 • 12-1, 1-0 Player MILLER, JD SAMUEL, Kevin BANE, Desmond NEMBHARD, RJ ROBINSON, Alex DAVIS, Kendric	57.1% f c g g	Total FG-FGA 4-7 3-6 8-11 3-5 6-14 2-3 0-0	5-20 75 3-Ptr FG-FGA 0-0 0-0 3-4 2-3 0-3 0-1 0-0	.0% Ga FT-FTA 5-9 1-4 3-3 2-4 6-10 2-4 0-0	Re Off 3 3 1 0 0 0 0	19-27 bound Def 7 4 4 2 0 1 1	7 Tot 10 7 5 2 0 1 1	0.4% PF 1 3 5 3 4 2 0	13 7 22 10 18 6 0	4 0 3 10 1 0	1 1 1 0 4 2 1	0 2 0 1 0 0 0	Stl 1 1 1 0 2 1 0	N N
## 21 01 22 25 05 11	FT % 1st Haif: 4-7 U 85 • 12-1, 1-0 Player MILLER, JD SAMUEL, Kevin BANE, Desmond NEMBHARD, RJ ROBINSON, Alex DAVIS, Kendric MAYEN, Lat NOI, Kouat	57.1% f c g g	Total FG-FGA 4-7 3-6 8-11 3-5 6-14 2-3 0-0	5-20 75 3-Ptr FG-FGA 0-0 0-0 3-4 2-3 0-3 0-1 0-0	.0% Ga FT-FTA 5-9 1-4 3-3 2-4 6-10 2-4 0-0	Re Off 3 3 1 0 0 0 0 0 0	19-27 bound Def 7 4 4 2 0 1 1 1 1	7 Tot 10 7 5 2 0 1 1 1 1	0.4% PF 1 3 5 3 4 2 0	13 7 22 10 18 6 0	4 0 3 10 1 0	1 1 1 0 4 2 1	0 2 0 1 0 0 0	Stl 1 1 1 0 2 1 0	5 N
## 21 01 22 25 05 11	FT % 1st Half: 4-7 U 85 • 12-1, 1-0 Player MILLER, JD SAMUEL, Kevin BANE, Desmond NEMBHARD, RJ ROBINSON, Alex DAVIS, Kendric MAYEN, Lat NOI, Kouat Team	57.1% f c g g g	Total         FG-FGA           4-7         3-6           8-11         3-5           6-14         2-3           0-0         4-7	5-20 75 3-Ptr FG-FGA 0-0 0-0 3-4 2-3 0-1 0-0 1-3 	0% Ga FT-FTA 5-9 1-4 3-3 2-4 6-10 2-4 0-0 0-0 19-34	Re Off 3 3 1 0 0 0 0 0 0 1 8	19-27 bound Def 7 4 4 2 0 1 1 1 1 1	7 Tot 10 7 5 2 0 1 1 1 2 29	0.4% PF 1 3 5 3 4 2 0 2	13 7 22 10 18 6 0 9	4 0 3 10 1 0 1	1 1 1 0 4 2 1 0	0 2 0 1 0 0 0 0	Stil 1 1 1 0 2 1 0 0	5 M
## 21 01 22 25 05 11	FT % 1st Half: 4-7 U 85 • 12-1, 1-0 Player MILLER, JD SAMUEL, Kevin BANE, Desmond NEMBHARD, RJ ROBINSON, Alex DAVIS, Kendric MAYEN, Lat NOI, Kouat Team Totals FG % 1st Half: 13-27 376 C % 1st Half: 3-7	57.1% f c 9 9 9 9	Total         FG-FGA           4-7         3-6           8-111         3-5           6-14         2-3           0-0         4-7           30-53         2nd half: 1           2nd half: 1         1	5-20 75 3-Ptr FG-FGA 0-0 0-0 3-4 2-3 0-3 0-1 0-0 1-3 0-1 0-0 1-3 6-14 7-26 65 3-7 42	0% Ga FT-FTA 5-9 1-4 3-3 2-4 6-10 2-4 0-0 0-0 19-34 4% Ga 9% Ga	Re Off 3 3 1 0 0 0 0 0 1 8 ame: ame:	19-27 bound <u>Def</u> 7 4 4 2 0 1 1 1 1 1 21 30-53 6-14	7 Tot 10 7 5 2 0 1 1 1 1 2 29 5 4 4	0.4% PF 1 3 5 3 4 2 0 2 20 6.6% 2.9%	13 7 22 10 18 6 0 9	4 0 3 10 1 0 1	1 1 1 0 4 2 1 0	0 2 0 1 0 0 0 0	Stl 1 1 1 0 2 1 0 0 0	5 N
## 21 01 22 25 05 11	FT % 1st Half: 4-7 U 85 • 12-1, 1-0 Player MILLER, JD SAMUEL, Kevin BANE, Desmond NEMBHARD, RJ ROBINSON, Alex DAVIS, Kendric MAYEN, Lat NOI, Kouat Team Totals FG % 1st Half: 13-27 376 % 1st Half: 3-7	57.1% f c 9 9 9 9	Total         FG-FGA           4-7         3-6           8-111         3-5           6-14         2-3           0-0         4-7           30-53         2nd half: 1           2nd half: 1         1	5-20 75 3-Ptr FG-FGA 0-0 0-0 3-4 2-3 0-3 0-1 0-0 1-3 0-1 0-0 1-3 6-14 7-26 65 3-7 42	0% Ga FT-FTA 5-9 1-4 3-3 2-4 6-10 2-4 0-0 0-0 19-34 4% Ga 9% Ga	Re Off 3 3 1 0 0 0 0 0 1 8 ame: ame:	19-27 bound <u>Def</u> 7 4 4 2 0 1 1 1 1 1 21 30-53 6-14	7 Tot 10 7 5 2 0 1 1 1 1 2 29 5 4 4	0.4% PF 1 3 5 3 4 2 0 2 20 6.6% 2.9%	13 7 22 10 18 6 0 9	4 0 3 10 1 0 1	1 1 1 0 4 2 1 0	0 2 0 1 0 0 0 0	Stl 1 1 1 0 2 1 0 0 0 6	5 M
## 15 21 01 22 25 05 11 12 Offic	FT % 1st Haif: 4-7 U 85 • 12-1, 1-0 Player MILLER, JD SAMUEL, Kevin BANE, Desmond NEMBHARD, RJ ROBINSON, Alex DAVIS, Kendric MAYEN, Lat NOI, Kouat Team Totals FG % 1st Haif: 13-27	57.1% f c 9 9 9 9 9 9 9 9	Total         FG-FGA           4-7         3-6           8-111         3-5           6-14         2-3           0-0         4-7           30-53         2nd half: 1           2nd half: 1         1	5-20 75 3-Ptr FG-FGA 0-0 0-0 3-4 2-3 0-3 0-1 0-0 1-3 0-1 0-0 1-3 -1 6-14 7-26 65 3-7 42	0% Ga FT-FTA 5-9 1-4 3-3 2-4 6-10 2-4 0-0 0-0 19-34 4% Ga 9% Ga	Re Off 3 3 1 0 0 0 0 0 1 8 ame: ame:	19-27 bound <u>Def</u> 7 4 4 2 0 1 1 1 1 1 21 30-53	7 Tot 10 7 5 2 0 1 1 1 1 2 29 5 4 4	0.4% PF 1 3 5 3 4 2 0 2 20 6.6%	13 7 22 10 18 6 0 9	4 0 3 10 1 0 1	1 1 1 0 4 2 1 0	0 2 0 1 0 0 0 0	Stl 1 1 1 0 2 1 0 0 0 6	5 M
## 15 21 01 22 25 05 11 12 Offic Tech	FT % 1st Haif: 4-7 FT % 1st Haif: 4-7 U 85 • 12-1, 1-0 Player MILLER, JD SAMUEL, Kevin BANE, Desmond NEMBHARD, RJ ROBINSON, Alex DAVIS, Kendric MAYEN, Lat NOI, Kouat Team Totals FG % 1st Haif: 13-27 3FG % 1st Haif: 11-14 FT % 1st Haif: 11-14	57.1% f c 9 9 9 9 9 9 9 9	Image: Part Arrowship         Total           FG-FGA         4-7           3-6         8-11           3-5         6-14           2-3         0-0           4-7         30-53           2nd half:         1           2nd half:         1	5-20 75 3-Ptr FG-FGA 0-0 0-0 3-4 2-3 0-3 -4 2-3 0-1 0-0 1-3 -0 1-3 -0 6-14 7-26 65 3-7 42 5-20 40	0% Ga FT-FTA 5-9 1-4 3-3 2-4 6-10 2-4 0-0 0-0 19-34 4% Ga 9% Ga	Re Off 3 3 1 0 0 0 0 0 1 8 ame: ame:	19-27 bound <u>Def</u> 7 4 4 2 0 1 1 1 1 1 21 30-53 6-14	7 Tot 10 7 5 2 0 1 1 1 1 2 29 5 4 4	0.4% PF 1 3 5 3 4 2 0 2 20 6.6% 2.9%	13 7 22 10 18 6 0 9	4 0 3 10 1 0 1	1 1 1 0 4 2 1 0	0 2 0 1 0 0 0 0	Stl 1 1 1 0 2 1 0 0 0 6	5 N
## 15 21 01 22 25 05 11 12 Offic Tech Atter Sco	FT % 1st Haif: 4-7 U 85 • 12-1, 1-0 Player MILLER, JD SAMUEL, Kevin BANE, Desmond NEMBHARD, RJ ROBINSON, Alex DAVIS, Kendric MAYEN, Lat NOI, Kouat Team Totals FG % 1st Haif: 13-27 3FG % 1st Haif: 3-7 FT % 1st Haif: 11-14 iais: Kelly Self, Daron George, nical fouls: Baylor TEAM. TCU diance: 6396 re by periods	57.1% f c 9 9 9 9 9 9 9 9 9 9 9 9 9 9 9 9 9 9	Image: 2nd half:         1           Total         FG-FGA           4-7         3-6           8-11         3-5           6-14         2-3           0-0         4-7           30-53         2nd half:         1           2nd half:         2         2           2nd half:         2         2           2nd half:         2         2	5-20 75 3-Ptr FG-FGA 0-0 0-0 3-4 2-3 0-1 0-0 1-3 0-1 0-1 1-3 -26 65 3-7 42 -20 40 -24 -25 -20 40 -24 -25 -25 -25 -25 -25 -25 -25 -25	0% Ga FT-FTA 5-9 1-4 3-3 2-4 6-10 2-4 0-0 0-0 19-34 4% Ga 9% Ga	Re Off 3 3 1 0 0 0 0 0 1 8 ame: ame:	19-27 bound <u>Def</u> 7 4 4 2 0 1 1 1 1 21 30-53 6-14 19-34	7 Tot 10 7 5 2 0 1 1 1 1 2 29 5 4 4	PF 1 3 5 5 3 4 2 0 2 0 2 0 2 0 6.6% 2.9% 5.9%	13 7 22 10 18 6 0 9 85	4 0 3 3 10 1 0 1 22	1 1 1 0 4 2 1 0 10	0 2 0 1 0 0 0 0 3	Stil 1 1 1 0 2 1 0 0 0 6	5 N 20 Dead Rebou 9
## 15 21 01 22 25 05 11 12 Offic Tech Atter	FT % 1st Half: 4-7 U 85 • 12-1, 1-0 Player MILLER, JD SAMUEL, Kevin BANE, Desmond NEMBHARD, RJ ROBINSCN, Alex DAVIS, Kendric MAYEN, Lat NOI, Kouat Team Totals FG % 1st Half: 13.27 3FG % 1st Half: 13.27 aFG % 1st Half: 13.77 FT % 1st Half: 11.42 FG	57.1% f c 9 9 9 9 9 9 9 9 9 9 9 9 9 9 9 9	Image: Product of the state of the	5-20 75 3-Ptr FG-FGA 0-0 0-0 3-4 2-3 0-3 0-1 0-0 1-3 -0-1 0-0 1-3 -0-1 0-0 1-3 -0-0 1-3 -0-0 0-0 0-0 0-0 0-0 0-0 0-0	0% Ga FT-FTA 5-9 1-4 3-3 2-4 6-10 2-4 0-0 0-0 19-34 4% Ga 9% Ga	Re Off 3 3 1 0 0 0 0 0 1 8 ame: ame:	19-27 bound <u>Def</u> 7 4 4 2 0 1 1 1 1 1 21 30-53 6-14	7 Tot 10 7 5 2 0 1 1 1 1 2 29 5 4 4	PF 1 3 5 3 4 2 20 6.6% 2.9% 5.9%	13 7 22 10 18 6 0 9 85	4 0 3 3 10 1 0 1 22	1 1 1 1 0 4 2 1 0 0	0 2 0 1 0 0 0 0 3	Stil         1           1         1           0         2           1         0           0         0           6         asst	5 N

Last FG - BU 2nd-00:18, TCU 2nd-02:56. Largest lead - BU by 2 1st-18:04, TCU by 19 2nd-16:37. BU led for 00:21. TCU led for 37:43. Game was tied for 01:56.

E	₿ī				Box Scor Kansa pm CT at	s vs Baylo	or				cs			BIG	2:00	
Kar	usas 73 • 14-2, 3-1 #7/9	-						,		,						
				Total	3-Ptr		Re	bound	s.							
##	Player		F	G-FGA	FG-FGA	FT-FTA	Off	Def	Tot	PF	TP	Α	TO	Blk	Stl	Mi
01	Dedric Lawson		f	7-12	0-0	3-6	1	2	3	2	17	1	4	5	5	3
00	Marcus Garrett		9	1-2	0-0	2-4	1	2	3	4	4	4	2	1	0	2
05	Quentin Grimes		9	2-7	1-4	2-2	0	6	6	1	7	1	1	2	0	2
11	Devon Dotson		9	3-4	1-1	7-10	0	5	5	5	14	5	3	1	0	3
24	Lagerald Vick		9	6-10	6-8	0-1	0	3	3	1	18	2	4	1	0	3
02	Charlie Moore			0-2	0-1	0-0	0	0	0	0	0	0	0	0	0	
13	K.J. Lawson			1-2	0-0	1-2	1	0	1	1	3	0	0	0	0	1
30	Ochai Agbaji			4-5	1-2	1-2	1	2	3	2	10	0	0	0	1	2
33	David McCormack			0-0	0-0	0-0	0	0	0	1	0	0	0	0	0	
44	Mitch Lightfoot			0-0	0-0	0-0	0	2	2	2	0	0	0	1	0	
	Team						0	4	4							
	Totals			24-44	9-16	16-27	4	26	30	19	73	13	14	11	6	20
	FG % 1st Half: 13-26 3FG % 1st Half: 5-10	50.0% 50.0%						24-44		54.5%						Deadt
Bay	FT % 1st Half: 4-6	66.7%	2nd					9-16 16-27 bound	Ę	6.3% 59.3%						
	FT % 1st Half: 4-6		2nd	I half: 12	2-21 57		Re Off	16-27 bound	s Tot	9.3% PF	TP	А	TO	Blk	Sti	4,1
	FT % 1st Half: 4-6 <b>/lor 68 • 9-6, 1-2</b> <u>Player</u> McClure, King	66.7%	2nd	Total Total FG-FGA 1-8	2-21 57 3-Ptr FG-FGA 0-3	1% Ga FT-FTA 2-2	Re Off 3	bound Def	s Tot 10	9.3% PF 2	4	2	0	0	Sti 2	Rebour 4,1 <u>Mi</u> 2
## 03	FT % 1st Half: 4-6	66.7%	2nd F 9	Total Total T-8 2-8	2-21 57 3-Ptr FG-FGA 0-3 1-4	1% Ga FT-FTA 2-2 0-1	Re Off 3 2	16-27 bound Def 7 4	s Tot 10 6	9.3% PF 2 3	4 5	2 3	0	0 1	Stl 2 2	4,1 M 2 3
## )3 )4	FT % 1st Half: 4-6 vlor 68 • 9-6, 1-2 Player McClure, King Kegler, Mario Mason, Makai	66.7%	2nd F 9 9	Total <u>-G-FGA</u> 1-8 2-8 3-12	3-Ptr FG-FGA 0-3 1-4 2-8	1% Ga FT-FTA 2-2 0-1 3-4	Re Off 3 2 0	16-27 bound Def 7 4 1	s Tot 10 6 1	9.3% PF 2 3 4	4 5 11	2 3 2	0 2 3	0 1 0	Stl 2 2 0	4,1 M 2 3 3
## 03 04 10	FT % 1st Half: 4-6 /lor 68 • 9-6, 1-2 Player McClure, King Kegler, Mario Mason, Makai Vital, Mark	66.7%	2nd F 9 9	Total -G-FGA 1-8 2-8 3-12 5-13	2-21 57 3-Ptr FG-FGA 0-3 1-4 2-8 0-2	1% Ga FT-FTA 2-2 0-1 3-4 0-4	Re Off 3 2 0 8	16-27 bound Def 7 4 1	s Tot 10 6 1 9	PF 2 3 4 3	4 5 11 10	2 3 2 1	0 2 3 0	0 1 0 0	Stl 2 2 0	4,1 M 2 3 3 2
## 03 04 10 11 12	FT % 1st Half: 4-6 /lor 68 • 9-6, 1-2 Player McClure, King Kegler, Mario Mason, Makai Vital, Mark Butler, Jared	66.7%	2nd F 9 9	Total <u>-G-FGA</u> 1-8 2-8 3-12 5-13 4-9	2-21 57 3-Ptr FG-FGA 0-3 1-4 2-8 0-2 4-8	1% Ga FT-FTA 2-2 0-1 3-4 0-4 2-2	Re Off 3 2 0 8 1	16-27 bound Def 7 4 1 1 3	s Tot 10 6 1 9 4	PF 2 3 4 3 3	4 5 11 10 14	2 3 2 1 4	0 2 3 0 3	0 1 0 0	Stl 2 2 0 0	4,1 2 3 3 2 3
10 10 11 12	FT % 1st Half: 4-6 vlor 68 • 9-6, 1-2 Player McClure, King Kegler, Mario Mason, Makai Vital, Mark Butler, Jared Thamba, Flo	66.7%	2nd F 9 9 9	Total <u>=G-FGA</u> 1-8 2-8 3-12 5-13 4-9 3-5	3-Ptr FG-FGA 0-3 1-4 2-8 0-2 4-8 0-0	1% Ga FT-FTA 2-2 0-1 3-4 0-4 2-2 0-0	Re Off 3 2 0 8 1 3	16-27 bound Def 7 4 1 1 3 3	s Tot 10 6 1 9 4 6	PF 2 3 4 3 3 1	4 5 11 10 14 6	2 3 2 1 4 0	0 2 3 0 3 1	0 1 0 0 0	Stl 2 2 0 0 1 1	4,1 2 3 2 3 2 3 1
## 03 04 10 11 12 00	FT % 1st Half: 4-6 <b>/lor 68 • 9-6, 1-2</b> Player McClure, King Kegler, Mario Mason, Makai Vital, Mark Butler, Jared Thamba, Flo Bandoo, Devonte	66.7%	2nd F 9 9 9 9	Total <u>-G-FGA</u> 1-8 2-8 3-12 5-13 4-9 3-5 3-6	3-Ptr FG-FGA 0-3 1-4 2-8 0-2 4-8 0-0 2-4	1% Ga FT-FTA 2-2 0-1 3-4 0-4 2-2 0-0 1-1	Re Off 3 2 0 8 1 3 1	16-27 bound Def 7 4 1 1 3 3 1	s Tot 10 6 1 9 4 6 2	PF 2 3 4 3 3 1 3	4 5 11 10 14 6 9	2 3 2 1 4 0 0	0 2 3 0 3 1 2	0 1 0 0 0 1	Stl 2 2 0 0 1 1 0	4,1 M 2 3 3 2 3 1 1
## 03 04 10 11 12 00 02 24	FT % 1st Half: 4-6 Alor 68 • 9-6, 1-2 Player McClure, King Kegler, Mario Mason, Makai Vital, Mark Butler, Jared Thamba, Flo Bandoo, Devonte Mayer, Matthew	66.7%	2nd F 9 9 9 9	Total <u>-G-FGA</u> 1-8 2-8 3-12 5-13 4-9 3-5 3-6 3-10	3-Ptr FG-FGA 0-3 1-4 2-8 0-2 4-8 0-0 2-4 0-2	1% Ga FT-FTA 2-2 0-1 3-4 0-4 2-2 0-0 1-1 1-1	Re Off 3 2 0 8 1 3 1 2	16-27 bound Def 7 4 1 3 3 1 1 1	s Tot 10 6 1 9 4 6 2 3	PF 2 3 4 3 3 1 3 3 3	4 5 11 10 14 6 9 7	2 3 2 1 4 0 0	0 2 3 0 3 1 2 0	0 1 0 0 0 1 0 0	Stl 2 2 0 0 1 1 0 1	4,1 M 2 3 3 2 3 3 1 1 1 1
24 24 24 24	FT % 1st Half: 4-6 <b>/lor 68 • 9-6, 1-2</b> Player McClure, King Kegler, Mario Mason, Makai Vital, Mark Butler, Jared Thamba, Flo Bandoo, Devonte Mayer, Matthew Gillespie, Freddie	66.7%	2nd F 9 9 9 9	Total <u>-G-FGA</u> 1-8 2-8 3-12 5-13 4-9 3-5 3-6	3-Ptr FG-FGA 0-3 1-4 2-8 0-2 4-8 0-0 2-4	1% Ga FT-FTA 2-2 0-1 3-4 0-4 2-2 0-0 1-1	Re Off 3 2 0 8 1 3 1 2 2 2 2	16-27 bound Def 7 4 1 1 3 3 1 1 1 1	s Tot 10 6 1 9 4 6 2 3 3	PF 2 3 4 3 3 1 3	4 5 11 10 14 6 9	2 3 2 1 4 0 0	0 2 3 0 3 1 2	0 1 0 0 0 1	Stl 2 2 0 0 1 1 0	4,1 M 2 3 3 2 3 3 1 1 1 1
24 24 24 24	FT % 1st Half: 4-6 <b>/lor 68 • 9-6, 1-2</b> Player McClure, King Kegler, Mario Mason, Makai Vital, Mark Butler, Jared Thamba, Flo Bandoo, Devonte Mayer, Matthew Gillespie, Freddie Team	66.7%	2nd F 9 9 9 9 9 9	Total <u>-G-FGA</u> 1-8 2-8 3-12 5-13 4-9 3-5 3-6 3-10 1-4	2-21 57 3-Ptr FG-FGA 0-3 1-4 2-8 0-2 4-8 0-2 4-8 0-2 4-8 0-2 4-0-2 0-0	1% Ge FT-FTA 2-2 0-1 3-4 0-4 2-2 0-0 1-1 1-1 1-1 0-0	Re Off 3 2 0 8 1 3 1 2 2 2 4	16-27 bound Def 7 4 1 1 3 3 1 1 1 1 1	s Tot 10 6 1 9 4 6 2 3 3 5	PF 2 3 4 3 1 3 3 1 3 1	4 5 11 10 14 6 9 7 2	2 3 2 1 4 0 0 1 0	0 2 3 0 3 1 2 0 3	0 1 0 0 1 0 0 1	Stil 2 2 0 0 0 1 1 1 0 1 2	4,1 M 2 3 3 2 3 1 1 1 1 1 1
## 03 04 10 11 12 00 02 24	FT % 1st Half: 4-6 <b>/lor 68 • 9-6, 1-2</b> Player McClure, King Kegler, Mario Mason, Makai Vital, Mark Butler, Jared Thamba, Flo Bandoo, Devonte Mayer, Matthew Gillespie, Freddie	66.7%	2nd F 9 9 9 9 9 9	Total <u>-G-FGA</u> 1-8 2-8 3-12 5-13 4-9 3-5 3-6 3-10	3-Ptr FG-FGA 0-3 1-4 2-8 0-2 4-8 0-0 2-4 0-2	1% Ga FT-FTA 2-2 0-1 3-4 0-4 2-2 0-0 1-1 1-1	Re Off 3 2 0 8 1 3 1 2 2 2 2	16-27 bound Def 7 4 1 1 3 3 1 1 1 1	s Tot 10 6 1 9 4 6 2 3 3	PF 2 3 4 3 3 1 3 3 3	4 5 11 10 14 6 9 7	2 3 2 1 4 0 0	0 2 3 0 3 1 2 0	0 1 0 0 0 1 0 0	Stl 2 2 0 0 1 1 0 1	4,1 M 2 3 3 2 3 1 1 1 1 1 1
## 03 04 10 11 12 00 02 24	FT % 1st Half: 4-6 plor 68 • 9-6, 1-2 Player McClure, King Kegler, Mario Mason, Makai Vital, Mark Butler, Jared Thamba, Flo Bandoo, Devonte Mayer, Matthew Gillespie, Freddie Team Totals FG % 1st Half: 9-28	66.7%	2nd F 9 9 9 9 9 9 9 9 9 9 9 9 9 9 9 9 9 9	Total =G-FGA 1-8 2-8 3-12 5-13 4-9 3-5 3-6 3-10 1-4 25-75 thalf: 16	3-Ptr FG-FGA 0-3 1-4 2-8 0-2 4-8 0-0 2-4 0-2 4-8 0-0 2-4 0-2 0-0 9-31 5-47 34	1% Ga FT-FTA 2-2 0-1 3-4 2-2 0-0 1-1 1-1 0-0 9-15 0% Ga	Re Off 3 2 0 8 1 3 1 2 2 2 4 26	16-27 bound <u>Def</u> 7 4 1 1 3 3 1 1 1 1 1 23 25-75	s Tot 10 6 1 9 4 6 2 3 3 5 5 49	PF 2 3 4 3 1 3 1 3 1 23 83.3%	4 5 11 10 14 6 9 7 2	2 3 2 1 4 0 0 1 0	0 2 3 0 3 1 2 0 3	0 1 0 0 1 0 0 1	Stil 2 2 0 0 0 1 1 1 0 1 2 9	4,1 M 2 3 3 2 2 3 3 1 1 1 1 1 1 20 Deadt
## 03 04 10 11 12 00 02 24	FT % 1st Half: 4-6 //or 68 • 9-6, 1-2 Player McClure, King Kegler, Mario Mason, Makai Vital, Mark Butler, Jared Thamba, Flo Bandoo, Devonte Mayer, Matthew Gillespie, Freddle Team Totals FG % 1st Half: 9-28 3FG % 1st Half: 4-10	66.7% 32.1% 40.0%	2nd F 9 9 9 9 9 9 9 2 1 2nd 2nd	Ihalf:         12           Total         -G-FGA           1-8         2-8           3-12         5-13           5-13         4-9           3-5         3-6           3-10         1-4           25-75         Ihalf:         16           Ihalf:         16         5	3-Ptr FG-FGA 0-3 1-4 2-8 0-2 4-8 0-0 2-4 0-2 0-0 9-31 5-47 34 2-2 2-2 2-2 2-2 2-2 2-2 2-2 2-	1% Ga FT-FTA 2-2 0-1 3-4 0-4 2-2 0-0 1-1 1-1 0-0 9-15 0% Ga 8% Ga	Re           Off           3           2           0           8           1           3           1           2           4           26           ime:	16-27 bound <u>Def</u> 7 4 1 1 3 3 1 1 1 1 23 25-75 9-31	s Tot 10 6 1 9 4 6 2 3 3 5 49	PF 2 3 4 3 3 1 3 3 1 2 3 3 3 3 2 9,0%	4 5 11 10 14 6 9 7 2	2 3 2 1 4 0 0 1 0	0 2 3 0 3 1 2 0 3	0 1 0 0 1 0 0 1	Stil 2 2 0 0 0 1 1 1 0 1 2 9	4,1 M 2 3 3 2 3 3 1 1 1 1 1 1 1 20 Deadt Rebour
<b>Bay</b> ## 03 04 10 11 12 00 02 24 33	FT % 1st Half: 4-6 <b>/lor 68 • 9-6, 1-2</b> Player McClure, King Kegler, Mario Mason, Makai Vital, Mark Butler, Jared Thamba, Flo Bandoo, Devonte Mayer, Matthew Gillespie, Freddie Team	66.7%	2nd F 9 9 9 9 9	Total <u>-G-FGA</u> 1-8 2-8 3-12 5-13 4-9 3-5 3-6 3-10 1-4	3-Ptr FG-FGA 0-3 1-4 2-8 0-2 4-8 0-2 4-8 0-2 4-8 0-2 4-8 0-2 0-0	1% Ge FT-FTA 2-2 0-1 3-4 0-4 2-2 0-0 1-1 1-1 1-1 0-0	Re Off 3 2 0 8 1 3 1 2 2 2 4	16-27 bound Def 7 4 1 1 3 3 1 1 1 1 1	s Tot 10 6 1 9 4 6 2 3 3 5	PF 2 3 4 3 1 3 3 1 3 1	4 5 11 10 14 6 9 7 2	2 3 2 1 4 0 0 1 0	0 2 3 0 3 1 2 0 3	0 1 0 0 1 0 0 1	Stil 2 2 0 0 0 1 1 1 0 1 2	4
## 03 04 10 11 12 00 02 24	FT % 1st Half: 4-6 plor 68 • 9-6, 1-2 Player McClure, King Kegler, Mario Mason, Makai Vital, Mark Butler, Jared Thamba, Flo Bandoo, Devonte Mayer, Matthew Gillespie, Freddie Team Totals FG % 1st Half: 9-28	66.7%	2nd F 9 9 9 9 9 9 9 2 1 2nd 2nd	Ihalf:         12           Total         -G-FGA           1-8         2-8           3-12         5-13           5-13         4-9           3-5         3-6           3-10         1-4           25-75         Ihalf:         16           Ihalf:         16         5	3-Ptr FG-FGA 0-3 1-4 2-8 0-2 4-8 0-0 2-4 0-2 0-0 9-31 5-47 34 2-2 2-2 2-2 2-2 2-2 2-2 2-2 2-	1% Ga FT-FTA 2-2 0-1 3-4 0-4 2-2 0-0 1-1 1-1 1-1 0-0 9-15 0% Ga 8% Ga	Re Off 3 2 0 8 1 3 1 2 2 2 4 26 ime:	16-27 bound <u>Def</u> 7 4 1 1 3 3 1 1 1 1 1 23 25-75	s Tot 10 6 1 9 4 6 2 3 3 5 49	PF 2 3 4 3 1 3 1 3 1 23 83.3%	4 5 11 10 14 6 9 7 2	2 3 2 1 4 0 0 1 0	0 2 3 0 3 1 2 0 3	0 1 0 0 1 0 0 1	Stil 2 2 0 0 0 1 1 1 0 1 2 9	4, M
## 03 04 10 11 12 00 02 24 33 Offici Fech	FT % 1st Half: 4-6 //or 68 • 9-6, 1-2 Player McClure, King Kegler, Mario Mason, Makai Vital, Mark Butler, Jared Thamba, Flo Bandoo, Devonte Mayer, Matthew Gillespie, Freddle Team Totals FG % 1st Half: 9-28 3FG % 1st Half: 4-10	66.7% 32.1% 40.0% 75.0%	2nd F 9 9 9 9 9 9 9 2 1 2nd 2nd	Ihalf:         12           Total         -G-FGA           1-8         2-8           3-12         5-13           5-13         4-9           3-5         3-6           3-10         1-4           25-75         Ihalf:         16           Ihalf:         16         5	3-Ptr FG-FGA 0-3 1-4 2-8 0-2 4-8 0-0 2-4 0-2 0-0 9-31 5-47 34 2-2 2-2 2-2 2-2 2-2 2-2 2-2 2-	1% Ga FT-FTA 2-2 0-1 3-4 0-4 2-2 0-0 1-1 1-1 0-0 9-15 0% Ga 8% Ga	Re           Off           3           2           0           8           1           3           1           2           4           26           ime:	16-27 bound <u>Def</u> 7 4 1 1 3 3 1 1 1 1 23 25-75 9-31	s Tot 10 6 1 9 4 6 2 3 3 5 49	PF 2 3 4 3 3 1 3 3 1 2 3 3 3 3 2 9,0%	4 5 11 10 14 6 9 7 2	2 3 2 1 4 0 0 1 0	0 2 3 0 3 1 2 0 3	0 1 0 0 1 0 0 1	Stil 2 2 0 0 0 1 1 1 0 1 2 9	4,1 M 2 3 3 2 2 3 3 3 2 2 3 3 1 1 1 1 1 1 20 Deadl
*** 03 04 10 11 12 00 02 24 33 Offici	FT % 1st Half: 4-6 /lor 68 • 9-6, 1-2 Player McClure, King Kegler, Mario Mason, Makai Vital, Mark Butler, Jared Thamba, Flo Bandoo, Devonte Mayer, Matthew Gillespie, Freddie Team Totals FG % 1st Half: 9-28 3FG % 1st Half: 4-10 FT % 1st Half: 3-4 als: Ray Natii, Antino Petty, Cl inola flock Kanasa-None, Bayle didore: 9091 ed Out KU: #11 Dotson 0.99	66.7% 32.1% 40.0% 75.0% hris Rastatter x-None.	2nd F 9 9 9 9 9 9 9 9 9 9 9 9 9	Total G-FGA 1-8 2-8 3-12 5-13 3-5 3-5 3-5 3-5 3-10 1-4 25-75 I half: 10 half: 5 6	3-Ptr FG-FGA 0-3 1-4 2-8 0-3 1-4 2-8 0-2 4-8 0-0 2-4 0-0 2-4 0-0 2-4 0-0 9-31 5-47 34-21 23-11 54	1% Ga FT-FTA 2-2 0-1 3-4 0-4 2-2 0-0 1-1 1-1 0-0 9-15 0% Ga 8% Ga	Re           Off           3           2           0           8           1           3           1           2           4           26           ime:	16-27 bound <u>Def</u> 7 4 1 1 3 3 1 1 1 1 23 25-75 9-31	s Tot 10 6 1 9 4 6 2 3 3 5 49	PF 2 3 4 3 3 1 3 3 1 23 33.3% 29.0%	4 5 11 10 14 6 9 7 2 68	2 3 2 1 4 0 0 1 0 13	0 2 3 0 3 1 2 0 3 1 1 2 0 3	0 1 0 0 1 0 0 1 3	Stil 2 2 0 0 0 1 1 1 0 1 2 9	4,1 M 2 3 3 2 2 3 3 3 2 2 3 3 1 1 1 1 1 1 2 0 Deadl Rebou
## 03 04 10 11 12 00 02 24 33 Offici Tech Atter Fould	FT % 1st Half: 4-6 //or 68 • 9-6, 1-2 Player McClure, King Kegler, Mario Mason, Makai Vital, Mark Butler, Jared Thamba, Flo Bandoo, Devonte Mayer, Matthew Gillespie, Freddle Team Totals FG % 1st Half: 9-28 3FG % 1st Half: 3-4 FG % 1st Half: 3-4 Gild Scholl & 10 Joson 0.09 me by periods	66.7% 32.1% 40.0% 75.0%	2nd F 9 9 9 9 2nd 2nd 2nd 2nd 2nd 2nd	Total <u>G-FGA</u> 1-8 2-8 3-12 5-13 4-9 3-5 5-13 4-9 3-12 5-13 4-9 3-12 5-13 4-9 3-12 5-13 4-9 3-12 5-13 4-9 3-12 5-13 4-9 3-12 5-13 4-9 3-12 5-13 4-9 3-12 5-13 4-9 3-16 1-8 3-12 5-13 4-9 3-16 1-8 3-12 5-13 4-9 3-16 1-8 1-8 3-16 1-8 1-8 1-8 1-8 1-8 1-8 1-8 1-8	3-Ptr FG-FGA 0-3 1-4 2-8 0-2 4-8 0-0 2-4 0-2 0-0 9-31 5-47 34 2-2 2-2 2-2 2-2 2-2 2-2 2-2 2-	1% Ga FT-FTA 2-2 0-1 3-4 0-4 2-2 0-0 1-1 1-1 0-0 9-15 0% Ga 8% Ga	Re Off 3 2 0 8 1 3 1 2 2 4 26 ime: ime:	16-27 bound <u>Def</u> 7 4 1 1 3 3 1 1 1 1 23 25-75 9-31	s Tot 10 6 1 9 4 6 2 3 3 5 49	PF 2 3 4 3 3 1 3 3 1 2 3 3 3 3 2 9,0%	4 5 11 10 14 6 9 7 2	2 3 2 1 4 0 0 1 0 1 3 3	0 2 3 0 3 1 2 0 3	0 1 0 0 1 0 0 1	Stil 2 2 0 0 0 1 1 1 0 0 1 2 9	4,1 M 2 3 3 2 3 3 1 1 1 1 1 1 1 20 Deadt Rebour

Last FG - KU 2nd-06:28, BU 2nd-00:26. Largest lead - KU by 23 2nd-06:28, BU by 2 1st-18:44. KU led for 38:25. BU led for 00:19. Game was tied for 01:16.

2:11

NG 12 CONE

# GAME 14 – BAYLOR 73, #20 IOWA STATE 70

Official Basketball Box Score -- Game Totals -- Final Statistics lowa State vs Baylor 01/08/19 6:00 pm CT at Ferrell Center (Waco, Texas)

₿J

þ

Baylor 73 • 10-6, 2-2

				Total	3-Ptr		Re	ebound	ls							
##	Player			FG-FGA	FG-FGA	FT-FTA	Off	Def	Tot	PF	TP	Α	TO	Blk	Stl	Min
12	Jacobson, Michael		f	4-8	0-1	3-4	1	2	3	2	11	1	0	0	0	22
01	Weiler-Babb, Nick		g	4-12	1-3	0-0	2	4	6	4	9	3	2	0	1	37
03	Shayok, Marial		g	9-15	1-2	0-0	1	3	4	2	19	3	4	0	1	38
11	Horton-Tucker, Talen		g	3-5	2-4	0-0	0	5	5	2	8	2	1	1	0	30
22	Haliburton, Tyrese		g	3-5	1-3	0-0	0	3	3	2	7	2	1	1	2	30
02	Lard, Cameron			1-1	0-0	1-1	0	1	1	0	3	0	1	0	0	7
05	Wigginton, Lindell			3-8	2-5	3-3	0	3	3	2	11	2	1	0	1	24
23	Talley Jr., Zoran			0-0	0-0	0-0	0	0	0	0	0	1	0	0	0	1
33	Young, Solomon			1-2	0-0	0-0	0	1	1	3	2	0	0	0	1	11
	Team						0	0	0							
	Totals			28-56	7-18	7-8	4	22	26	17	70	14	10	2	6	200
	FG % 1st Half: 11-25	44.0%					ame:	28-56		50.0%						Deadball
	3FG % 1st Half: 3-6	50.0%					ame:	7-18		38.9%					F	Rebounds
	FT % 1st Half: 5-6	83.3%	-	2nd half: 2	2-2 100.	.0% Ga	ame:	7-8	1	37.5%						1,1

##	Player				FG-FGA	FG-FG	GA	FT-FTA	Off	Def	Tot	PF	TP	Α	TO	Blk	Stl	Min
25	Clark, Tristan			f	6-10	0-0		4-6	0	4	4	3	16	3	0	0	2	34
03	McClure, King			g	2-7	1-4		1-1	3	3	6	4	6	1	0	0	0	33
04	Kegler, Mario			g	3-10	0-2		1-1	3	7	10	1	7	2	2	1	1	32
10	Mason, Makai			g	8-15	4-9		5-6	0	3	3	2	25	3	2	0	0	38
11	Vital, Mark			g	1-3	0-1		2-2	2	0	2	2	4	0	1	0	1	16
00	Thamba, Flo				0-1	0-0		0-0	0	1	1	1	0	0	0	2	0	6
02	Bandoo, Devor	nte			4-5	3-4		2-2	0	0	0	0	13	1	1	0	0	11
12	Butler, Jared				0-2	0-1		2-2	0	2	2	1	2	2	3	0	1	22
24	Mayer, Matthew	w			0-2	0-2		0-0	0	0	0	0	0	0	1	0	1	8
	Team								2	3	5							
	Totals				24-55	8-23	3	17-20	10	23	33	14	73	12	10	3	6	200
	FG % 1st Half:	15-29	51.7%	1	2nd half: 9	9-26	34.6	5% Ga	ame:	24-55	4	13.6%						Deadball
	3FG % 1st Half:	5-14	35.7%	- 2	2nd half:	3-9	33.3	3% Ga	ame:	8-23	3	4.8%					F	Rebounds
	FT % 1st Half:	3-3	100.0%	1	2nd half: 1	4-17	82.4	4% Ga	ame:	17-20	8	\$5.0%						1,1
	als: Gary Maxwell, F nical fouls: Iowa Stat			Petti	grew													
	dance: 5930																	

e by periods	1st	2nd	Total		In	Off	2nd	Fast	
a State	30	40	70	Points	Paint	T/O	Chance	Break	
ylor	38	35	73	ISU BU	32 24	9 7	5 13	6 4	
ast FG - ISU 2nd-00:15, BU 2nd-01:48. argest lead - ISU by 7 1st-07:11, BU by 8 1st-00 SU led for 12:31. BU led for 22:47. Game was t		:42				re tied - 6 d changed	times. I - 10 times.		

# GAME 16 – BAYLOR 73, OKLAHOMA STATE 69

Official Basketball Box Score -- Game Totals -- Final Statistics Baylor vs Oklahoma St. 01/14/19 8:00 pm CT at Stillwater, Okla. (Gallagher-Iba Arena)

2:11 BIG 12 CONFE

			Total	3-Ptr		Re	bound	ls .							
##	Player		FG-FGA	FG-FGA	FT-FTA	Off	Def	Tot	PF	TP	Α	TO	Blk	Stl	Min
04	Kegler, Mario	f	0-4	0-0	1-4	1	2	3	3	1	0	2	3	0	17
11	Vital, Mark	f	2-8	0-0	1-1	6	7	13	1	5	5	2	1	2	32
03	McClure, King	g	9-14	7-11	4-4	2	7	9	1	29	4	1	0	0	38
10	Mason, Makai	g	4-10	3-5	2-2	0	2	2	4	13	2	2	0	0	28
12	Butler, Jared	g	6-12	4-7	0-0	0	3	3	3	16	4	2	0	1	35
00	Thamba, Flo		1-1	0-0	0-0	0	0	0	2	2	1	2	1	0	21
02	Bandoo, Devonte		1-5	1-2	0-0	0	2	2	1	3	0	2	1	0	18
24	Mayer, Matthew		0-1	0-0	0-0	0	0	0	0	0	0	0	0	1	2
33	Gillespie, Freddie		0-0	0-0	4-4	1	1	2	2	4	0	0	0	1	9
	Team					2	0	2							
	Totals		23-55	15-25	12-15	12	24	36	17	73	16	13	6	5	200
	FG % 1st Half: 14-29 3FG % 1st Half: 11-14 FT % 1st Half: 1-1	78.6%	2nd half: 4	-11 36	.4% Ga		23-55 15-25 12-15	6	41.8% 50.0% 30.0%						Deadball Rebounds 1

Oklahoma St. 69 • 8-9, 2-3

UKI	ahoma St. 69 • 8-9	, 2-3					_									
				Total	3-Ptr		, Re	bound	is							
##	Player			FG-FGA	FG-FGA	FT-FTA	Off	Def	Tot	PF	TP	Α	TO	Blk	Stl	Min
12	Cameron McGriff		f	3-10	3-8	6-8	5	5	10	0	15	3	2	2	2	29
14	Yor Anei		f	3-4	0-0	5-5	1	1	2	4	11	1	0	2	0	24
04	Thomas Dziagwa		g	3-10	3-7	0-0	0	0	0	1	9	1	0	0	0	32
13	Isaac Likekele		g	0-2	0-0	0-1	1	7	8	1	0	5	3	1	0	26
21	Lindy Waters, III		g	4-7	3-4	0-0	2	3	5	1	11	2	2	2	0	31
01	Curtis Jones			7-13	4-8	0-0	0	2	2	0	18	1	0	0	2	18
02	Maurice Calloo			0-5	0-1	0-0	1	0	1	1	0	0	0	0	0	14
05	Duncan Demuth			0-2	0-0	0-0	0	0	0	3	0	1	0	0	0	8
23	Michael Weather	s		2-4	0-1	1-3	2	4	6	1	5	3	3	0	1	18
	Team						1	0	1							
	Totals			22-57	13-29	12-17	13	22	35	12	69	17	10	7	5	200
		-28 42.9% -13 46.2%					ame: ame:	22-57 13-29		38.6% 14.8%						Deadball Rebounds
	FT % 1st Half: 5	-5 100.0%	2	2nd half: 7	-12 58	.3% Ga	ame:	12-17		70.6%						3
	als: Keith Kimble, Joe D nical fouls: Baylor-None															

Attendance: 8194

periods	1st	2nd	Total		In	Off	2nd	Fast
	40	33	73	Points	Paint	T/O	Chance	Break
na St.	35	34	69	BU OSU	14 16	10 15	12 21	11

Largest lead - BU by 5 1st-00:52, OSU by 8 1st-10:09. BU led for 16:10. OSU led for 19:48. Game was tied for 04:02.

Б

# GAME 17 - BAYLOR 73, #8 TEXAS TECH 62



			Total	3-Ptr		Re	bound	s							
1Ø	Player		FG-FGA	FG-FGA	FT-FTA	Off	Def	Tot	PF	TP	Α	TO	Blk	Stl	Min
11	Owens, Tariq		2-4	0-0	4-4	4	2	6	5	8	1	1	1	0	30
32	Odiase,Norense		0-1	0-0	0-0	0	2	2	0	0	0	1	2	0	15
13	Mooney,Matt		1-6	0-3	0-1	0	1	1	3	2	1	3	0	1	28
23	Culver, Jarrett			1-4	0-0	1	8	9	2	19	5	7	0	3	37
25	Moretti.Davide		3-4	1-2	6-7	0	3	3	1	13	2	2	0	3	37
00	Edwards,Kyler		1-5	0-2	2-2	0	2	2	1	4	2	1	0	1	21
01	Francis.Brandone		4-8	3-4	3-5	1	1	2	4	14	0	1	0	0	23
13	Corprew.Deshawn		1-1	0-0	0-0	1	0	1	2	2	1	1	0	0	8
10	Ondigo,Malik		0-0	0-0	0-0	0	0	0	0	0	0	0	0	0	1
	Team					1	2	3							
	Totals		21-45	5-15	15-19	8	21	29	18	62	12	17	3	8	200
	FG % 1st Half: 9-21	42.9%	2nd half	12-24 50	0% Ga	Ime:	21-45	4	67%						Deadha
	3FG % 1st Half: 3-7	42.9%	2nd half:	2-8 25	.0% Ga	ime:	5-15		3.3%					1	Reboun
	FT % 1st Half: 10-12	83.3%	2nd half:	5-7 71	.4% Ga	ime:	15-19	7	8.9%						1
Rav	lor 73 • 11-6, 3-2														
Juj			Total	3-Ptr		Re	bound	s							
t#	Plaver		FG-FGA		FT-FTA		Def	Tot	PF	TP	А	то	Blk	Stil	Mir
11	Vital, Mark		3-5	0-0	0-1	5	3	8	0	6	5	5	0	0	2
25	Kegler, Mario		4-8	1-3	0-0	1	4	5	3	9	0	1	0	0	2
13	McClure, King			2-5	0-0	1	5	6	2	8	4	2	Ő	4	3
10	Mason, Makai			4-7	4-4	0	Ő	Ő	4	16	2	1	0	0	3
20	Butler, Jared			2-8	3-3	1	0	1	2	19	5	1	Ő	3	29
00	Thamba, Flo		0-0	0-0	1-2	0	2	2	2	1	0	2	Ő	1	10
21	Mayer, Matthew		0-2	0-2	0-0	0	1	1	1	0	0	0	0	1	
22	Bandoo, Devonte		2-7	2-4	2-2	0	1	1	0	8	0	0	1	Ó	19
81	Gillespie, Freddie		1-2	0-0	4-4	2	3	5	3	6	Ő	1	0	1	20
	Team		1.2			2	0	2	Ŭ	Ŭ	Ŭ		Ŭ	- 1	
_	Totals		24-58	11-29	14-16	12	19	31	17	73	16	13	1	10	200
	FG % 1st Half: 13-34	38.2%	2nd half	11-24 45					1.4%						
		38.9%					24-58 11-29		1.4% 7.9%						Deadba Reboun 3

GAME 19 - BAYLOR 73, ALABAMA 68

5	Official Basketball 01/26/19 11:0	Alabama	vs Baylor	tals Final Stat er (Waco, Texas					BIG
ama 68 • 12-7, 3-3 SEC									
Plaver	Total FG-FGA	3-Ptr FG-FGA	FT-FTA	Rebounds Off Def Tot	PF	тр	А	TO	Blk

Alabama 68 • 12-7, 3-3 SEC	

Ę

			Total	3-Ptr		Re	bound	s							
##	Player		FG-FGA	FG-FGA	FT-FTA	Off	Def	Tot	PF	TP	Α	TO	Blk	Stl	Min
00	Hall, Donta	f	5-10	0-0	1-1	3	4	7	1	11	0	1	3	0	29
02	Lewis Jr., Kira	g	6-12	1-4	2-2	1	4	5	3	15	6	3	1	2	31
10	Jones, Herbert	g	0-2	0-0	0-0	0	3	3	5	0	3	1	0	0	15
12	Ingram, Dazon	g	2-2	0-0	1-2	0	3	3	1	5	2	2	0	1	26
34	Mack, Tevin	g	7-13	0-2	1-2	1	1	2	2	15	1	1	1	0	26
01	Norris, Riley		6-6	4-4	0-0	2	0	2	1	16	2	2	2	0	23
03	Reese, Alex		1-3	0-2	0-0	2	1	3	0	2	0	0	0	0	9
05	Johnson Jr, Avery		0-1	0-0	0-0	0	1	1	1	0	1	0	0	0	9
23	Petty, John		1-7	0-5	0-0	0	1	1	0	2	2	1	0	0	22
30	Smith, Galin		1-1	0-0	0-0	0	2	2	1	2	0	1	0	0	10
	Team					0	2	2				1			
	Totals		29-57	5-17	5-7	9	22	31	15	68	17	13	7	3	200
	FG % 1st Half: 14-26					ame:	29-57		50.9%						Deadball
	3FG % 1st Half: 1-7					ame:	5-17		29.4%					F	Rebounds
	FT % 1st Half: 1-2	50.0%	2nd half: 4	1-5 80	.0% G	ame:	5-7	1	71.4%						2

Baylor 73 • 13-6, 4-2 B12

			Total	3-Ptr		Re	bound	s .							
**	Player		FG-FGA	FG-FGA	FT-FTA	Off	Def	Tot	PF	TP	Α	TO	Blk	Stl	Mir
03	McClure, King	g	2-6	2-5	1-2	2	0	2	1	7	0	0	1	1	17
04	Kegler, Mario	9	7-13	1-4	2-3	3	4	7	1	17	0	0	0	0	27
10	Mason, Makai	g	5-10	1-4	2-2	0	3	3	1	13	4	4	0	1	31
11	Vital, Mark	9	3-9	0-0	0-0	4	0	4	2	6	0	1	0	0	27
12	Butler, Jared	9	3-8	2-6	1-2	0	4	4	2	9	5	1	0	1	31
00	Thamba, Flo		0-2	0-0	0-0	1	4	5	1	0	0	0	2	0	17
02	Bandoo, Devonte		2-5	0-1	0-0	2	0	2	1	4	1	0	0	2	12
24	Mayer, Matthew		4-8	0-2	1-1	1	4	5	0	9	3	1	2	1	22
33	Gillespie, Freddie		4-6	0-0	0-0	1	0	1	2	8	1	1	0	0	10
	Team					2	0	2							
	Totals		30-67	6-22	7-10	16	19	35	11	73	14	8	5	6	200
	FG % 1st Half: 15-37	40.5%	2nd half:	15-30 50.	.0% Ga	ime:	30-67	4	4.8%						Deadba
	3FG % 1st Half: 6-15	40.0%	2nd half:	0-7 0.	.0% Ga	ime:	6-22		27.3%						Reboun
	FT % 1st Half: 0-0	0.0%	2nd half:	7-10 70.	.0% Ga	ime:	7-10	7	70.0%						2
	ials: Joe DeRosa, James Lucki nnical fouls: Alabama-None. Ba			7-10 70.	0% Ga	ime:	7-10	7	0.0%						
Atter Big 1	ndance: 7094 12/SEC Challenge ed Out: Alabama:#10 Jones 00	:24													
Atter Big 1 Foul Sco	12/SEC Challenge led Out: Alabama:#10 Jones 00 <b>re by periods</b>	1st		Total			Dointe		In Paint	Of		2nd	Fa		Banch
Atter Big 1 Foul Sco	12/SEC Challenge led Out: Alabama:#10 Jones 00 pre by periods pama		2nd 38 37	Total 68 73			Points		In Paint 48	Of T/C 13	Do	2nd Chance 9	Fa Bre	ak	Bench 22

Last FG - BAMA 2nd-00:04, BU 2nd-00:37. Largest lead - BAMA by 5 1st-12:29, BU by 6 1st-00:22. BAMA led for 11:21. BU led for 19:24. Game was tied for 09:10.



2:11

BIG 12 CONFEREN

# Official Basketball Box Score -- Game Totals -- Final Statistics Baylor vs West Virginia 01/21/19 9:00 pm ET at WVU Coliseum, Morgantown, W.Va.

Baylor 85 • 12-6 4-2 B12

2:11

2:11 6 12 CONFE

BIG 12 CONFERI

18																
10				Total	3-Ptr		Re	bound	ls .							
	Player			FG-FGA	FG-FGA	FT-FTA	Off	Def	Tot	PF	TP	Α	TO	Blk	Stl	Min
34	Kegler, Mario		f	6-9	1-4	5-5	1	6	7	3	18	1	2	0	1	27
11	Vital, Mark		f	0-1	0-0	2-2	2	2	4	4	2	3	1	0	2	15
03	McClure, King		g	4-10	0-3	0-3	2	6	8	4	8	0	5	0	1	31
10	Mason, Makai		g	10-16	2-8	7-9	0	4	4	1	29	4	5	0	1	38
12	Butler, Jared		g	2-6	2-4	2-4	1	3	4	4	8	2	3	0	0	22
00	Thamba, Flo			2-2	0-0	1-4	3	3	6	3	5	2	1	0	0	16
01	Allen, Darius			0-0	0-0	0-0	0	0	0	0	0	0	0	0	1	2
02	Bandoo, Devonte			4-9	3-6	2-2	0	1	1	2	13	4	1	0	1	28
24	Mayer, Matthew			0-3	0-2	0-2	1	1	2	1	0	1	0	0	0	13
33	Gillespie, Freddie			1-2	0-0	0-0	3	1	4	4	2	0	0	0	0	8
	Team						3	2	5							
	Totals			29-58	8-27	19-31	16	29	45	26	85	17	18	0	7	200
	FG % 1st Half: 18-35	51.4%	3	2nd half: 1	1-23 47	.8% Ga	ame:	29-58	5	60.0%						Deadball
	3FG % 1st Half: 6-16	37.5%					ame:	8-27		9.6%					1	Rebounds 5
	FT % 1st Half: 4-14	28.6%	-	2nd half: 18	5-17 88	.2% Ga	ame:	19-31	6	1.3%						5
Wes	t Virginia 73 • 9-10, 1-6	B12														
	•			Total	3-Ptr		Re	bound	ls							
10	Player			FG-FGA	FG-FGA	FT-FTA	Off	Def	Tot	PF	TP	А	TO	Blk	Stl	Min
15	West, Lamont		f	1-3	0-1	2-4	1	1	2	1	4	0	1	0	2	17
23	Ahmad, Esa		f	3-6	0-1	3-4	3	4	7	3	9	3	4	1	1	31
12	Gordon, Andrew		с	1-3	0-0	0-1	2	1	3	0	2	0	2	2	0	11
10	Haley, Jermaine		g	2-5	0-1	0-2	2	2	4	4	4	2	2	0	0	21
14	Harler, Chase		g	1-2	0-1	0-0	0	0	0	2	2	0	0	0	0	5
00	Doomes, Trey			1-3	0-0	0-1	0	0	0	0	2	0	0	0	2	5
01	Culver, Derek			1-8	0-0	1-4	1	7	8	4	3	0	1	0	0	24
02	Knapper, Brandon			6-12	1-4	2-2	0	0	0	2	15	2	2	0	3	16
03	Bolden, James			5-11	2-4	10-10	1	1	2	5	22	3	1	0	1	26
05	McCabe, Jordan			0-0	0-0	0-0	0	0	0	1	0	1	0	0	0	5
11	Matthews Jr., Emmitt			0-2	0-1	0-0	0	0	0	0	0	0	0	1	0	10
21	Harris, Wesley			2-6	1-4	2-4	2	2	4	4	7	0	0	0	2	26
31	Routt, Logan			1-1	0-0	1-2	2	0	2	0	3	0	0	0	0	3
	Totals			24-62	4-17	21-34	16	19	35	26	73	11	13	4	11	200
	FG % 1st Half: 8-24	33.3%	3				ame:	24-62		8.7%						Deadball
															1	Rebounds
	FT % 1st Half: 14-22	63.6%	1	2nd half: 7	-12 58	.3% Ga	ame:	21-34	6	1.8%						6,1
Officia	Team           Totals           FG % 1st Half:           8-24           3FG % 1st Half:           1-6	16.7% 63.6% ar, Tom Ea	des	24-62 2nd half: 16 2nd half: 3 2nd half: 7	4-17 6-38 42 1-11 27	21-34 1% Ga 3% Ga	2 16 ame: ame:	1 19 24-62 4-17	3	26 18.7% 13.5%	73	11	13	4		11

Largest lead - BU by 21 2nd-15:54, WVU by 1 1st-19:47. BU led for 39:38. WVU led for 00:09. Game was tied for 00:13.



# 2017-18 Baylor Basketball Baylor Combined Team Statistics (as of Jan 05, 2019) 2017-18 vs. OU



RECORD:	OVERALL	HOME	AWAY	NEUTRAL
ALL GAMES	1-1	1-0	0-1	0-0
CONFERENCE	1-1	1-0	0-1	0-0
NON-CONFERENCE	0-0	0-0	0-0	0-0

					Total		3-Poi	nt	F-Thr	w	Rebounds											
<u>##</u>	Player	gp-gs	min	avg	fg-fga	fg%	3fg-fga	3fg%	ft-fta	ft%	off	def	tot	avg	pf	dq	а	to	blk	stl	pts	avg
20	Lecomte,Manu	2-2	67	33.5	16-34	.471	8-19	.421	5-6	.833	0	4	4	2.0	6	0	9	3	0	4	45	22.5
21	Omot,Nuni	2-1	58	29.0	10-16	.625	8-11	.727	4-6	.667	4	6	10	5.0	2	0	5	2	1	2	32	16.0
00	Lual-Acuil Jr.,Jo	2-2	60	30.0	14-27	.519	1-3	.333	2-2	1.000	3	17	20	10.0	7	0	0	5	4	2	31	15.5
31	Maston, Terry	2-1	39	19.5	12-23	.522	0-1	.000	3-4	.750	4	7	11	5.5	3	0	1	3	1	0	27	13.5
11	Vital,Mark	2-1	47	23.5	8-17	.471	0-0	.000	3-4	.750	7	5	12	6.0	6	0	3	3	1	3	19	9.5
22	McClure,King	2-0	37	18.5	5-12	.417	1-5	.200	3-4	.750	1	3	4	2.0	5	0	3	1	0	1	14	7.0
03	Lindsey,Jake	2-2	45	22.5	2-4	.500	0-1	.000	2-3	.667	0	7	7	3.5	8	1	11	3	0	2	6	3.0
25	Clark, Tristan	2-1	32	16.0	2-5	.400	1-1	1.000	0-0	.000	0	3	3	1.5	5	0	1	1	2	2	5	2.5
10	Jolly,Tyson	1-0	12	12.0	1-3	.333	0-1	.000	0-0	.000	0	1	1	1.0	1	0	0	0	0	0	2	2.0
30	Davis, Jonathan	1-0	2	2.0	1-2	.500	0-0	.000	0-0	.000	0	0	0	0.0	0	0	0	0	0	0	2	2.0
34	Okeke,Obim	1-0	1	1.0	0-1	.000	0-1	.000	0-0	.000	0	0	0	0.0	0	0	0	0	0	0	0	0.0
	Team										4	2	6					2				
	Total	2	400		71-144	.493	19-43	.442	22-29	.759	23	55	78	39.0	43	1	33	23	9	16	183	91.5
	Opponents	2	400		53-117	.453	18-48	.375	38-53	.717	16	48	64	32.0	31	0	24	30	9	9	162	81.0

# #12 OKLAHOMA 98, BAYLOR 96 (NORMAN)

B		Basketball B D/18 8:00 P	aylor v	s Oklał	nom	a			cs				2	民
Baylor 96 • 12-10, 2-7	,													
		Total	3-Ptr		Rel	bour	nds							
## Player		FG-FGA	FG-FGA	FT-FTA	Off	Def	Tot	PF	TP	А	то	Blk	Stl	Min
00 Lual-Acuil Jr., Jo	f	7-13	0-2	0-0	3	6	9	4	14	0	1	2	0	28
11 Vital,Mark	f	3-5	0-0	3-4	2	3	5	4	9	2	1	1	2	26
5 Clark, Tristan	f	2-5	1-1	0-0	0	2	2	3	5	1	0	2	0	24
3 Lindsey,Jake	g	2-3	0-0	2-3	0	2	2	5	6	4	1	0	0	23
o Lecomte, Manu	g	10-22	7-15	2-3	0	3	3	3	29	5	2	0	3	33
o Jolly, Tyson		1-3	0-1	0-0	0	1	1	1	2	0	0	0	0	12
1 Omot,Nuni		7-9	6-6	3-4	1	2	3	1	23	0	1	0	1	26
2 McClure,King		1-5	1-4	1-2	0	1	1	2	4	1	0	0	0	15
1 Maston, Terry		2-9	0-0	0-0	2	3	5	0	4	1	0	1	0	13
Team					2	1	3				2			
Totals		35-74	15-29	11-16	10	24	34	23	96	14	8	6	6	200
FG % 1st Half: 6-14 42.9 FT % 1st Half: 6-7 85.7 Iklahoma 98 • 16-5, 0	% 2n	d half: 5	-15 60.0 -9 55.6		ne: 1 ne: 1	11-16	5 68							ebounds 5
		Total	3-Ptr		1 Č	bour								
# Player				FT-FTA			Tot		TP		TO			Min
3 Lattin,Khadeem	f	5-6	0-0	5-5		10	12	2	15	1	2	4	2	32
Manek, Brady	f	6-7	4-5	0-0	2	6	8	1	16	0	1	0	0	32
<ul> <li>Odomes,Rashard</li> </ul>	g	7-16	2-3	2-4	1	3	4	4	18	1	1	0	2	33
Young,Trae	g	11-20	6-11	16-19	0	4	4	2	44	9	6	1	0	38
McGusty,Kameron	g	1-5	0-3	3-4	0	2	2	2	5	0	2	0	0	31
Mcneace,Jamuni		0-0	0-0	0-0	0	0	0	0	0	0	0	1	0	5
Shepherd, Jordan		0-0	0-0	0-0	0	0	0	2	0	0	0	1	0	6
Lazenby,Ty		0-0	0-0	0-0	0	0	0	1	0	0	0	0	0	6
1 Doolittle, Kristian		0-2	0-0	0-0	0	2	2	2	0	0	0	0	0	15
Polla,Hannes		0-0	0-0	0-0	0	0	0	1	0	0	1	0	0	2
Team		20.50	12.22	26.22	1	2	3	17	00		10	7		200
Totals FG % 1st Half: 17-29 58.6 FG % 1st Half: 7-12 58.3 FT % 1st Half: 11-15 73.3	% 2n	30-56 half: 13 half: 5 half: 5 half: 15	-27 48.1 -10 50.0	L% Gar )% Gar	6 ne: 3 ne: 1 ne: 2	12-22	2 54	.6% .5%	90	11	15	/		200 Deadball ebounds 2
fficials: Joe DeRosa, James L echnical fouls: Baylor-None. ttendance: 10574 st. Attendance: 8332	Oklahor	na-None.												
Score by periods	1st		otal			Dela		In	0		2nd		ast	Develo
Baylor	46		96			Poin BU	ts	Paint 39	T/ 1		hance 15		еак .2	Bench 33
Iklahoma	52	46 9	98			ου		34	g		11		6	0
ast FG - BU 2nd-01:05, OU 2nd- argest lead - BU by 5 1st-16:22,	OU by 9	9 1st-05:35							core ti ead ch					

Largest lead - BU by 5 1st-16:22, OU by 9 1st-05:35. BU led for 08:37. OU led for 27:07. Game was tied for 04:16.

# **BAYLOR 87, OKLAHOMA 64 (WACO)**

**B** 

Oklahoma vs Baylor
02/27/18 8:05 p.m. at Ferrell Center (Waco, Texas)

Ok	lahoma 64 • 17-12(7-1	10	)RV/RV	,											
	-		Total	3-Ptr		Reb	oun	ds							
##	Player		FG-FGA	FG-FGA	FT-FTA	Off	Def	Tot	PF	TP	Α	то	Blk	Stl	Min
21	Doolittle, Kristian	f	3-5	1-1	0-0	2	4	6	0	7	2	1	0	0	19
04	Mcneace,Jamuni	с	2-4	0-0	2-2	2	2	4	3	6	0	1	0	0	21
00	James,Christian	g	5-10	3-7	1-1	0	2	2	4	14	3	3	0	0	30
11	Young,Trae	g	7-20	2-11	2-2	0	2	2	2	18	5	8	0	2	36
20	McGusty,Kameron	g	2-6	0-2	2-4	2	2	4	2	6	1	1	0	0	23
01	Odomes,Rashard		1-4	0-1	0-0	2	1	3	0	2	0	0	0	1	18
02	Giles,Chris		0-1	0-0	0-0	0	0	0	0	0	0	0	0	0	2
03	Lattin,Khadeem		0-0	0-0	3-6	0	3	3	2	3	1	1	1	2	19
05	Freeman,Matt		1-4	0-3	0-0	0	0	0	1	2	0	1	0	0	6
13	Shepherd, Jordan		0-0	0-0	0-1	0	0	0	0	0	0	1	0	0	4
14	Lazenby,Ty		1-2	0-0	0-0	0	0	0	0	2	0	0	0	0	7
35	Manek,Brady		1-4	0-1	2-5	0	0	0	0	4	0	0	1	0	15
44	Polla,Hannes		0-1	0-0	0-0	2	0	2	0	0	1	0	0	0	0+
	Team					0	3	3							
	Totals		23-61	6-26	12-21	10	19	29	14	64	13	17	2	5	200
3FC	6 % 1st Half: 1-12 8.3%	2nc	half: 5	-36 50.0 -14 35.7 -6 66.7	% Gan	ne: 2 ne: ( ne: 1	5-26	23	.7% .1% .1%						Deadball ebounds 6,2
Ba	ylor 87 • 18-12 (8-9)														

Official Basketball Box Score -- Game Totals -- Final Statistics

### Total 3-Ptr Rebounds TP A TO Blk 17 0 4 2 9 5 1 1 23 0 3 0 0 7 2 0 16 4 1 0 10 1 2 0 0 0 1 0 0 0 1 0 Stl Min 2 32 1 32 0 26 2 22 1 34 1 21 1 22 2 8 0 2 0 1 ## Player 00 Lual-Acuil Jr.,Jo 21 Omot,Nuni PF 3 1 3 3 2 3 2 0 0 0 Maston,Terry Lindsey,Jake Lecomte,Manu Vital,Mark McClure,King Clark,Tristan Davis,Jonathan 22 25 30 Davis, Jonatha34 Okeke, Obim Team Totals 2 1 3 36-70 4-14 11-13 13 31 44 20 \_\_\_\_ 3 10 200 87 19 15 FG % 1st Half: 18-36 50.0% 2nd half: 18-34 52.9% 3FG % 1st Half: 2-7 28.6% 2nd half: 2-7 28.6% FT % 1st Half: 1-2 50.0% 2nd half: 10-11 90.9% Game: 36-70 51.4% Game: 4-14 28.6% Game: 11-13 84.6% Deadball Rebounds 2 Officials: R-John Higgins, U1- Kipp Kissinger, U2-Bert Smith Technical fouls: Oklahoma-None. Baylor-None. Attendance: 7334 Senior Night 2018

 
 1st
 2nd
 Total

 19
 45
 64

 39
 48
 87
 Score by periods Oklahoma Baylor Last FG - OU 2nd-00:04, BU 2nd-01:13. Largest lead - OU by 5 1st-19:17, BU by 30 2nd-05:21. OU led for 05:20. BU led for 33:08. Game was tied for 01:32.

In Paint 26 52 
 Off
 2nd
 Fast

 T/O
 Chance
 Break
 Bench

 14
 11
 4
 13

 21
 11
 4
 22
 Points OU BU Score tied - 2 times. Lead changed - 5 times.

2:11

# Individual Career History vs Oklahoma



BIG 12 CONFERENCE

							Clark,Tr	istan												
			Total		3-Point		F-Throw	s		Rebo	unds								Scori	ng
Season	gp-gs	min/avg	fg-fga	pct	fg-fga	pct	ft-fta	pct	off	def	tot	avg	pf	fo	ast	to	blk	stl	pts	avg
2017-18	2-1	32/16.0	2-5	.400	1-1	1.000	0-0	.000	0	3	3	1.5	5	0	1	1	2	2	5	2.5
TOTAL	2-1	32/16.0	2-5	.400	1-1	1.000	0-0	.000	0	3	3	1.5	5	0	1	1	2	2	5	2.5
							Lindsey	,Jake												
			Total		3-Point		F-Throw	s		Rebo	unds								Scori	ng
Season	gp-gs	min/avg	fg-fga	pct	fg-fga	pct	ft-fta	pct	off	def	tot	avg	pf	fo	ast	to	blk	stl	pts	avg
2015-16	2-0	14/7.0	1-3	.333	0-0	.000	0-0	.000	0	2	2	1.0	2	0	3	2	1	1	2	1.0
2016-17	2-0	40/20.0	3-8	.375	0-1	.000	2-2	1.000	2	3	5	2.5	2	0	0	6	0	4	8	4.0
2017-18	2-2	45/22.5	2-4	.500	0-1	.000	2-3	.667	0	7	7	3.5	8	1	11	3	0	2 7	6	3.0
TOTAL	6-2	99/16.5	6-15	.400	0-2	.000	4-5	.800	2	12	14	2.3	12	1	14	11	1	7	16	2.7
							McClure	,King												
		1	Total	I	3-Point	. I	F-Throw	e		Rebo	unde	1						1	Scori	na
Season	gp-gs	min/avg	fg-fga	pct	fg-fga	pct	ft-fta	pct	off	def	tot	avg	pf	fo	ast	to	blk	stl	pts	avg
2015-16	<u>97 95</u> 2-0	40/20.0	11-14	.786	4-6	.667	2-3	.667	0	3	3	1.5	3	0	1	3	0	7	28	14.0
2016-17	2-1	32/16.0	1-5	.200	1-4	.250	0-0	.000	Ő	Ő	0	0.0	5	Ő	2	1	Ő	1	3	1.5
2017-18	2-0	37/18.5	5-12	.417	1-5	.200	3-4	.750	1	3	4	2.0	5	Õ	3	1	Õ	1	14	7.0
TOTAL	6-1	109/18.2	17-31	.548	6-15	.400	5-7	.714	1	6	7	1.2	13	0	6	5	0	9	45	7.5
							Vital,M	lark												
		1	Total	I	3-Point		F-Throw			Rebo	unde	I						1	Scori	na

			Total		3-Point		F-Throw	/s		Rebo	unds								Scori	ng
Season	gp-gs	min/avg	fg-fga	pct	fg-fga	pct	ft-fta	pct	off	def	tot	avg	pf	fo	ast	to	blk	stl	pts	avg
2017-18	2-1	47/23.5	8-17	.471	0-0	.000	3-4	.750	7	5	12	6.0	6	0	3	3	1	3	19	9.5
TOTAL	2-1	47/23.5	8-17	.471	0-0	.000	3-4	.750	7	5	12	6.0	6	0	3	3	1	3	19	9.5

THE LAST TIME	
THE LAST TIME A BAYLOR TEAM.	
Scored 110 Points	
Scored 90 Points	
	40 vs. New Orleans (12/29/
•	
Shot 90 pct from FT line	
Shot less than 40 pct from FT line	
	60 vs. Huston-Tillotson (1/21/
	51 at Arizona (12/15/
	at West Virginia (1/21/
Had two 20-point scorers	Jared Butler (22), King McClure (21) vs. PVAMU (11/12/
Had two 25-point scorers Jo Lual-Acu	il Jr. (31), Manu Lecomte (25) vs. Savannah State (12/17/
	vs. Long Beach State (3/20/
	vs. Kansas State (1/22)
	vs. Nicholls State (11/16/
	vs. Randall (12/9/
	vs. Central Arkansas (11/10/ vs. Texas A&M (3/5/
	vs. Central Arkansas (11/10/
	vs. Savannah State (12/17/
	vs. Savannah State (12/17/
	Tristan Clark (15), Terry Maston (10) at Iowa State (1/13/
Scored 50-plus points in first half	61 vs. Savannah State (12/17/
Scored 50-plus points in second half	53 at TCU (1/5/
	vs. Savannah State (12/17/
	61 vs. Savannah State (12/17/
•	
Scored 20 points or fewer in 1st half	
	20 of Toyon Tool (2)17/
Scored 20 points or fewer in 2nd half	
Scored 20 points or fewer in 2nd half Dvercame a 20-point deficit to win	
Scored 20 points or fewer in 2nd half Dvercame a 20-point deficit to win Dvercame a 20-point deficit	vs. Louisville, trailed 32-10, won 66-63 (11/25/ vs. Mississippi State, trailed 40-20 (3/18/
Scored 20 points or fewer in 2nd half Dvercame a 20-point deficit to win Dvercame a 20-point deficit Dvercame a 15-point halftime deficit to win.	vs. Louisville, trailed 32-10, won 66-63 (11/25/ vs. Mississippi State, trailed 40-20 (3/18/ vs. Louisville, trailed 39-24, won 66-63 (11/25/
Scored 20 points or fewer in 2nd half Dvercame a 20-point deficit to win Dvercame a 20-point deficit Dvercame a 15-point halftime deficit to win. Failed to make a 3FG	vs. Louisville, trailed 32-10, won 66-63 (11/25/ vs. Mississippi State, trailed 40-20 (3/18/ vs. Louisville, trailed 39-24, won 66-63 (11/25/ vs. Texas Tech, 0-8 (2/20/
Scored 20 points or fewer in 2nd half Dvercame a 20-point deficit to win Dvercame a 20-point deficit Dvercame a 15-point halftime deficit to win. Failed to make a 3FG Won an OT game	20 at Texas Tech (2/17/ 
Scored 20 points or fewer in 2nd half Dvercame a 20-point deficit to win Dvercame a 20-point deficit Dvercame a 15-point halftime deficit to win. Failed to make a 3FG Won an OT game Lost an OT game	vs. Louisville, trailed 32-10, won 66-63 (11/25/ vs. Mississippi State, trailed 40-20 (3/18/ vs. Louisville, trailed 39-24, won 66-63 (11/25/ vs. Texas Tech, 0-8 (2/20/ 100-91 vs. Iowa State (2/16/
Scored 20 points or fewer in 2nd half Overcame a 20-point deficit to win Overcame a 15-point halftime deficit to win. Failed to make a 3FG Won an 0T game Lost an 0T game Won a 20T game	vs. Louisville, trailed 32-10, won 66-63 (11/25/ vs. Mississippi State, trailed 40-20 (318) vs. Louisville, trailed 39-24, won 66-63 (11/25/ vs. Louisville, trailed 39-24, won 66-63 (11/25/ vs. Texas Tech, 0-8 (2/20/ 
Scored 20 points or fewer in 2nd half Overcame a 20-point deficit to win Overcame a 15-point halftime deficit to win. Failed to make a 3FG Won an OT game Lost an OT game Lost a 20T game	vs. Louisville, trailed 32-10, won 66-63 (11/25/ vs. Mississippi State, trailed 40-20 (3/18/ vs. Louisville, trailed 39-24, won 66-63 (11/25/ vs. Texas Tech, 0-8 (2/20/ 
Scored 20 points or fewer in 2nd half Overcame a 20-point deficit to win Overcame a 20-point deficit Overcame a 15-point halftime deficit to win. Failed to make a 3FG Won an OT game Lost an OT game Won a 2OT game Lost a 2OT game Lost a 3OT game	vs. Louisville, trailed 32-10, won 66-63 (11/25/ vs. Mississippi State, trailed 40-20 (3/18/ vs. Louisville, trailed 39-24, won 66-63 (11/25/ vs. Texas Tech, 0-8 (2/20/ 100-91 vs. lowa State (2/16/ 
Scored 20 points or fewer in 2nd half Overcame a 20-point deficit to win Overcame a 20-point deficit Overcame a 15-point halftime deficit to win. Failed to make a 3FG Won an OT game Won a OT game Lost a OT game Won a 3OT game Won a 3OT game Uost a 3OT game Won a 4OT game	
Scored 20 points or fewer in 2nd half Overcame a 20-point deficit to win Overcame a 15-point halftime deficit to win. Failed to make a 3FG Won an 0T game Lost an 0T game Won a 20T game Lost a 20T game Won a 30T game Lost a 30T game Lost a 30T game Lost a 40T game Lost a 40T game	vs. Louisville, trailed 32-10, won 66-63 (11/25/ vs. Mississippi State, trailed 40-20 (318) vs. Louisville, trailed 39-24, won 66-63 (11/25/ vs. Texas Tech, 0-8 (2/20/ 
Scored 20 points or fewer in 2nd half Overcame a 20-point deficit to win Overcame a 15-point halftime deficit to win. Failed to make a 3FG Won an 0T game Lost an 0T game Won a 20T game Won a 20T game Won a 30T game Lost a 30T game Lost a 30T game Lost a 40T game Lost a 40T game Won a 50T game	

# THE LAST TIME A BAYLOR PLAYER.

THE LAST TIME A BAYLUK PLAYER	
Recorded a Triple-Double (Pts/Reb/Ast)	
Recorded a Triple-Double (Pts/Reb/Blk)	Ekpe Udoh (18/17/10) vs. Morgan State (1/6/10)
	Terry Maston (12p/10r) vs. TAMU-CC (11/13/17)
Recorded a Double-Double Before Halftime	King McClure (12p/10r) vs. George Mason (11/24/18)
	Nuni Omot (30) at Kansas State (3/3/18)
	Nuni Omot (30) at Kansas State (3/3/18)
Scored 20 Points in a 1st Half	King McClure (20) at Oklahoma State (1/14/19)
Scored 25 Points in a 2nd Half	Manu Lecomte (25) vs. Oklahoma State (1/15/18)
	Manu Lecomte (22) vs. West Virginia (3/9/18)
Scored 30 Points off the Bench	Nuni Omot (30) at Kansas State (3/3/18)
Scored 25 Points off the Bench	Terry Maston (26) vs. Mississippi State (3/18/18)
Scored 20 Points off the Bench	Jared Butler (21) vs. PVAMU (11/12/18)
	King McClure (6-7) at Oklahoma State (1/14/19)
Made 5+ 3-pointers in a 2nd Half	Nuni Omot (5-7) at Kansas State (3/3/18)
Had 20 Rebounds	Jo Lual-Acuil Jr. (20) vs. Savannah State (12/17/17)
	Mark Vital (17) at Arizona (12/15/18)
	Mark Vital (9) at Arizona (12/15/18)
	Mark Vital (8) vs. Kansas (1/12/19)
	Johnathan Motley (14 in 2nd half) vs. Texas (1/17/17)
	King McClure (10 in 1st half) vs. George Mason (11/24/18)
	Tyson Jolly (10) vs. Randall (12/9/17)
	Jake Lindsey (11 AST/0 TO) vs. Kansas State (3/9/17)
	Tristan Clark (5) vs. New Orleans (12/29/18)
	Tristan Clark (6) vs. South Dakota (11/27/18)
	Jo Lual-Acuil Jr. (7) vs. Oklahoma (2/21/17)
	King McClure (5) vs. Oregon (12/21/18)
	Lester Medford (7) vs. Savannah State (11/23/15)
	ual-Acuil Jr. (48) & Manu Lecomte (46) at Texas (2/12/18)
	Terry Maston (2FG) vs. Texas Tech, 59-57 (2/17/18)
	s Jo Lual-Acuil Jr. (Dunk) at Texas, 74-73 <i>2ot</i> (2/12/18)
Made a Game-Winning Shot at Buzzer	Lester Medford (3FG) at Texas Tech, 63-60 (1/16/16)

# THE LAST TIME A BAYLOR OPPONENT...

Scored 100 Points	102 at Kansas (1/2/16)
Scored 90 Points	
Scored Fewer than 50 Points at Home	
Scored Fewer than 50 Points	
Scored Fewer than 40 Points	
Won by 30 Points	
Shot 65 pct from floor	
Shot 60 pct from floor	
Shot less than 25 pct from floor	23.4 (11-47) vs. Prairie View A&M (12/2/15)
Shot 55 pct from 3FG	
Shot less than 15 pct from 3FG	
Made 15 3-point field goals	
Shot 95 pct from FT line	
Shot less than 50 pct from FT line	
Had 50 Rebounds	
Had fewer than 20 Rebounds	
Had 20 Offensive Rebounds	5
Had 25 Assists	
Had 20 Turnovers	
Had fewer than 5 Turnovers	
Had 13 Steals	
Had 12 Steals	<b>0</b>
Had 12+ Blocked Shots	5
Had 10+ Blocked Shots	
Had no Blocked Shots	
Had two 20-point scorers	
Had three 20-point scorers Abdel Nader (26), Georges Nian	
Had five double-figure scorers	
Had four 15+ point scorers	
Had two double-figure rebounders Kenrich William	
Scored 50-plus points in 1st half	
Scored 50-plus points in 2nd half	
Scored 20 points or fewer in 1st half	
Scored 20 points or fewer in 2nd half	
Failed to make a 3FG	

# THE LAST TIME A BAYLOR OPPOSING PLAYER

Scored 30 Points	Barry Brown (34) vs. Kansas State (1/22/18)
Had 20 Rebounds	Jamahl Mosley (20) vs. Colorado [Kansas City] (3/8/01)
Had 15 Rebounds	Mohamed Bamba (16) at Texas (2/12/18)
Had 10 Assists	Alex Robinson (10) at TCU (1/5/19)
Had 8 Turnovers	Trae Young (8) vs. Oklahoma (2/27/18)
Had 7 Turnovers	Jarrett Culver (7) vs. Texas Tech (1/19/19)
Had 6 Blocked Shots	Sagaba Konate (9) vs. West Virginia (2/20/18)
Had 5 Steals	Dedric Lawson (5) vs. Kansas (1/12/19)
Had 6 Steals	Jevon Carter (6) vs. West Virginia (3/9/18)

# 2018-19 BAYLOR BASKETBALL GAME NOTES

# 2018-19 INDIVIDUAL SUPERLATIVES

CATEGORY	BAYLOR	OPPONENT
Points Scored	29, King McClure at Oklahoma State (1/14)	28, Breein Tyree vs. Ole Miss (11/23)
	29, Makai Mason at West Virginia (1/21)	
Field Goals Made	11, Tristan Clark vs. Ole Miss (11/23)	9, Marial Shayok vs. Iowa State (1/8)
		9, Jarrett Culver vs. Texas Tech (1/19)
FGs Attempted	18, King McClure vs. Texas Southern (11/6)	18, Otis Livingston vs. George Mason (11/24)
		18, Davonte Fitzgerald vs. SFA (12/18)
Highest FG % (min 5 made)	1.000 (9-9), Tristan Clark vs. SFA (12/18)	1.000 (6-6), Riley Norris vs. Alabama (1/26)
	1.000 (5-5), Tristan Clark vs. PVAMU (11/12)	
3-Point FGs Made	7, King McClure at Oklahoma State (1/14)	6, Samaj. Haynes-Jones at Wichita State (12/1)
		6, Lagerald Vick vs. Kansas (1/12)
3-Point FGs Attempted	11, King McClure vs. George Mason (11/24)	11, Jaylyn Patterson vs. Texas Southern (11/6)
	11, King McClure at Oklahoma State (1/14)	11, Samaj. Haynes-Jones at Wichita State (12/1)
3-Point FG % (min 5 att)	.636 (7-11), King McClure at Oklahoma State (1/14)	1.000 (5-5), Darius Williams vs. PVAMU (11/12)
Free Throws Made	8, Makai Mason vs. George Mason (11/24)	13, Breein Tyree vs. Ole Miss (11/23)
Free Throws Attempted	10, Mark Vital vs. NSU (11/16) & vs. PVAMU (11/12)	17, Breein Tyree vs. Ole Miss (11/23)
	10, Tristan Clark vs. SFA (12/18)	
Free Throw % (min 6 att)	1.000 (8-8), Makai Mason vs. George Mason (11/24)	1.000 (10-10), James Bolden at West Virginia (1/21)
	1.000 (7-7), Devonte Bandoo vs. Southern (11/10)	1.000 (6-6), Jaylyn Patterson vs. Texas Southern (11/6)
Offensive Rebounds	9, Mark Vital at Arizona (12/15)	6, Gerard Andrus vs. PVAMU (11/12)
		6, Trey Burch-Manning vs. South Dakota (11/27)
Defensive Rebounds	11, King McClure vs. George Mason (11/24)	8, five times
	11, Tristan Clark vs. New Orleans (12/29)	
Total Rebounds	17, Mark Vital at Arizona (12/15)	14, Trey Burch-Manning vs. South Dakota (11/27)
Assists	7, King McClure vs. Southern (11/10)	10, Alex Robinson at TCU (1/5)
Turnovers	5, Matthew Mayer vs. Ole Miss (11/23)	7, Eddie Reese vs. Southern (11/10)
	5, King McClure, three times	7, Jarrett Culver vs. Texas Tech (1/19)
	5, Mark Vital vs. Texas Southern (11/6) & vs. Texas Tech (1/19)	
	5, Tristan Clark vs. Texas Southern (11/6)	
	5, Makai Mason at West Virginia (1/21)	
Blocked Shots	6, Tristan Clark vs. South Dakota (11/27)	5, Dedric Lawson vs. Kansas (1/12)
Steals	5, Mark Vital vs. SFA (12/18)	5, Dedric Lawson vs. Kansas (1/12)
	5, King McClure vs. Oregon (12/21)	
Minutes Played	38, Makai Mason, three times	39, Gerard Andrus vs. PVAMU (11/12)
	38, Tristan Clark vs. Oregon (12/21)	39, Payton Pritchard vs. Oregon (12/21)
	38, King McClure at Oklahoma State (1/14)	

# 2018-19 TEAM SUPERLATIVES

BAYLOR HIGH	<b>BAYLOR LOW</b>	CATEGORY	<b>OPPONENT HIGH</b>	<b>OPPONENT LOW</b>
91 vs. PVAMU (11/12)	57 vs. Oregon (12/21)	Points Scored	85 at TCU (1/5)	44 vs. New Orleans (12/29)
47 vs. PVAMU (11/12)	15 at Wichita State (12/1)	Points, 1st Half	44 at Wichita State (12/1)	16 vs. Oregon (12/21)
53 at TCU (1/5)	25 vs. SFA (12/18)	Points, 2nd Half	45 vs. TSU (11/6) & at TCU (1/5)	23 vs. New Orleans (12/29)
	_	Points/Overtime	_	
31 vs. PVAMU (11/12) & vs. UNO (12/2	29) 21, three times	Field Goals Made	30 at TCU (1/5)	16 vs. New Orleans (12/29)
75 vs. Kansas (1/12)	44 vs. Oregon (12/21)	Field Goal Attempts	66 at Wichita State (12/1)	44 vs. Ore. (12/21) & vs. KU (1/12)
.608 (31-51) vs. PVAMU (11/12)	.333 (25-75) vs. Kansas (1/12)	FG Percentage	.566 (30-53) at TCU (1/5)	.262 (16-61) vs. New Orleans (12/29)
15 at Oklahoma State (1/14)	2 vs. Ole Miss (11/23)	3-Point FGs Made	13 at Oklahoma State (1/14)	2 vs. George Mason (11/24)
31 vs. Kansas (1/12)	15 vs. Oregon (12/21)	3-Point FG Attempts	32 at Wichita State (12/1)	12 vs. Southern (11/10)
.600 (15-25) at OSU (1/14)	.111 (2-18) vs. Ole Miss (11/23)	3-Point FG Percentage	.563 (9-16) vs. Kansas (1/12)	.143 (2-14) vs. George Mason (11/24)
24 vs. George Mason (11/24)	3 vs. Texas So. (11/6)	Free Throws Made	29 vs. Ole Miss (11/23)	2 at Arizona (12/15)
31 at West Virginia (1/21)	10 vs. Alabama (1/26)	Free Throw Attempts	36 vs. Ole Miss (11/23)	6 at Ariz. (12/15) & vs. Ore. (12/21)
.875 (14-16) vs. Texas Tech (1/19)	.273 (3-11) vs. Texas So. (11/6)	Free Throw Percentage	.875 (7-8) vs. lowa State (1/8)	.333 (2-6) at Arizona (12/15)
26 vs. Kansas (1/12)	7 vs. PVAMU (11/12)	Offensive Rebounds	16 at WSU (12/1) & at WVU (1/21)	4, three times
32 at Arizona (12/15)	19, three times	Defensive Rebounds	29 vs. South Dakota (11/27)	14 at Ariz. (12/15) & vs. Ore. (12/21)
51 at Arizona (12/15)	31 vs. Ole Miss (11/23) & vs. TTU (1/19)	Total Rebounds	44 at Wichita State (12/1)	18 vs. Oregon (12/21)
22 vs. New Orleans (12/29)	5 at Wichita State (12/1)	Assists	22 at TCU (1/5)	5 vs. George Mason (11/24)
20 at Arizona (12/15)	8, three times	Turnovers	22 vs. New Orleans (12/29)	8 vs. South Dakota (11/27)
12 vs. USD (11/27) & vs. UNO (12/29)	0 at West Virginia (1/21)	Blocked Shots	11 vs. Kansas (1/12)	1 vs. PVAMU (11/12)
14 vs. SFA (12/18) & vs. UNO (12/29)	3 vs. South Dakota (11/27)	Steals	11 at West Virginia (1/21)	3 vs. Alabama (1/26)
27 vs. Ole Miss (11/23)	11 vs. Alabama (1/26)	Fouls	26 at West Virginia (1/21)	12 at Oklahoma State (1/14)

			Flo	) Th	am	ba					F • 6-10 • 245 • Fr. • Kinshasa, Congo
	U	(3)	SEA B12 CAR	MIN 10.5 12.2 10.5	PTS 2.1 2.3 2.1	<b>REB</b> 2.4 2.5 2.4	<b>BLK</b> 0.7 0.7 0.7	FG% .560 .667 .560	<b>3FG%</b> .000 .000 .000	FT% .529 .333 .529	<ul> <li>Freshman big man with 7-foot-5 wingspan, originally from Democratic Republic of the Congo</li> <li>Averaging 16.6 minutes in 5 games with Clark out — played 15 + min. in just 1 game prior to injury</li> <li>Had 5 points and season-highs of 6 rebounds and 2 assists in 16 minutes of win at WVU (1/21)</li> <li>Grew up in South Africa, emigated to United States in 2014</li> </ul>
				rius		len					Averaged 14.0 points, 10.0 rebounds and 1.5 blocks as senior at Mountain Mission School in Grundy, Va.
<b>2018-19</b> 13-6 <b>BIG 12</b> 4-2	1		SEA B12 CAR	MIN 12.0 2.0 12.0	<b>PTS</b> 3.0 0.0 3.0	<b>REB</b> 1.5 0.0 1.5	<b>AST</b> 0.5 0.0 0.5	<b>FG%</b> .333 .000 .333	<b>3FG%</b> .176 .000 .176	FT% .333 .000 .333	G • 6-4 • 205 • Jr. • Melbourne, Fla. • JuCo transfer guard, played previous two seasons at Palm Beach State in Palm Beach Gardens, Fla. • Averaged 14.5 points, 4.5 rebounds and 2.0 steals per game as sophomore at PBS in 2017-18 • Scored in double-figures in 34 in 59 career JuCo games played, including seven games of 20+ points • Recorded 4 double doubles at Palm Beach State, averaging 25.5 points and 10.3 rebounds in those 4 games • Dunked so hard in a game at Ploida Air Academy that fights went out in gym at City of Palms Classic
AP NR			De	von	te	Ban	doc	)			G • 6-3 • 195 • Jr. • Brampton, Ontario
COACHES	<b>1</b>	66		MIN	PTS	REB	AST	FG%	3FG%	FT%	Canadian JuCo transfer guard, played previous two seasons at Hutchinson (Kan.) Community College
NR KENPOM 43rd	Z		SEA B12 Car	17.8 15.7 17.8	6.9 7.7 6.9	1.6 1.0 1.6	1.3 0.8 1.3	.429 .424 .429	.379 .524 .379	.952 1.000 .952	Last & Games: 8.3 PPG, 52% 3765 (11-of-21); Prior 10 Games: 3.1 PPG, 18% 3765 (4-of-22)     13 points, 4 assists and 1 turnover in 28 minutes off bench at WVU (1/21); most minutes since Nov. 12     Scored 1,072 points over 72 games during JuCo career, averaging 14.9 points in 27.1 minutes per game     Started 35 games as sophomore at Hutch, averaging 16.6 points, 5.8 rebounds and 2.9 assists
4JIU			Kir	na N	AcC	Clur	e				G ● 6-3 ● 215 ● Sr. ● Dallas, Texas
20 ter)				MIN	PTS	REB	AST	FG%	3FG%	FT%	• Senior guard, has played in 119 career games at Baylor; rest of rotation has played 168 gms at BU
<b>BAYLOR</b> at OKLAHOMA   GAME 20 Jan. 28, 2019 (Norman, Okla. / Lloyd Noble Center)	J	Jør.	SEA B12 Car	30.1 33.2 19.2	10.5 10.3 6.6	5.5 7.2 2.2	2.3 2.2 1.3	.410 .393 .417	.383 .357 .367	.708 .727 .735	<ul> <li>Scored 20 + pts in 4 games this season (career-high 29 at OSU) after doing so in 1 of 100 over first 3 yrs</li> <li>Graduated on Dec. 15 with degree in Health, Kimesiology &amp; Leisure Studies, 3.5 years after enrolling</li> <li>Told basketball career was over due to Hypertrophic Cardiomyopathy (HCM) diagnosis in June 2015; had Implantable Cardioverter Defibrilator (ICD) surgically implanted as precaution, cleared in Oct. 2015.</li> </ul>
A   Nol			Ma	ario	Ke	gle	r				G/F ● 6-7 ● 230 ● RSo. ● Jackson, Miss.
10M oyd		66	1410	MIN	PTS	REB	AST	FG%	3FG%	FT%	• Sat out 2017-18 season following transfer from Mississippi State after starting 31 games as FR in 16-17
LAH / LI	4		SEA B12	27.1 26.2	9.2 8.2	6.2 6.0	0.9 1.2	.400 .413	.154 .214	.629 .615	<ul> <li>Averaged 17.5 ppg, 7.0 rpg while leading Bears to 2·0 record last week with wins at WVU and vs. Bama</li> <li>Career-high 18 points, added 7 rebounds in win at WVU (1/21); went 5·5 on 2-pt FGs and 5·5 on FTs</li> </ul>
OKI kla.	•		*CAR	27.8	9.6	5.7	1.1	.414	.297	.650	<ul> <li>Made BU debut on Nov. 27 after going 629 days between games; had 12 pts, 6 rebs, 3 blks vs. USD</li> <li>Has scored in double-figures in 22 of 45 games during collegiate career (6 of 13 at Baylor)</li> </ul>
<b>t</b> at 1, 0				<b>ika</b> i		aso		n State			G ● 6-1 ● 185 ● RSr. ● Greenfield, Mass.
LOF mar	10		IVIC	MIN	PTS	REB	AST	FG%	3FG%	FT%	First graduate transfer in program history, joined Bears after graduating from Yale in May 2018
AYI Nor		20	SEA	32.1	15.5	2.8	2.9	.440	.348	.836	<ul> <li>Riding career-best streak of 11 straight games of 10 + pts, averaging 16.5 ppg in 33.2 mpg during streak</li> <li>Made at least one 3FG in 13 straight games; has 11 games with 2 + 3FGs, 4 games with 3 + 3FGs</li> </ul>
<b>B</b> . 2019 (		P		-		2.2 2.5 three season	2.7 2.7 as at Yale	.440 <i>.435</i>	.386 <i>.357</i>	.839 <i>.787</i>	<ul> <li>Had season-high 29 points in 38 minutes of win at WVU (1/21); went 8-of-8 on 2-point FGs and 7-9 FTs</li> <li>Played 61 games over first two seasons at Yale, limited to just 1 game over final two seasons by injuries</li> </ul>
8, 2			Ma		Vita						$G/F \bullet 6.5 \bullet 230 \bullet RSo. \bullet Lake Charles, La.$
n. 2	11	36	SEA	MIN 26.4	PTS 5.9	<b>REB</b> 7.3	<b>AST</b> 2.2	<b>FG%</b> .418	3FG% .200	<b>FT%</b> .418	<ul> <li>Moved to starting 5 spot with Tristan Clark out – averaging 5.0 off. rebs. and 2.8 assists since</li> <li>Leads Big 12 and 6th nationally in offensive rebounding (3.84/gm); 1 of 2 players nationally with more</li> </ul>
Ja			B12	24.2	6.3	6.7	3.0	.429	.000	.533	offensive (73) than defensive (66) rebounds (min. 120 rebs.; SIU Edwardsville's Brandon Jackson 66-64) • Grabbed career-high 17 rebs (9 offensive) in win at Arizona, more than all 9 UA players combined (14)
			CAR	24.8	6.4	6.2	2.2	.459	.160	.469	<ul> <li>Nicknamed "Baby Rico" after former Baylor All-American forward and fellow Louisianan Rico Gathers</li> </ul>
			Ja	red	-	tler					G ● 6-3 ● 185 ● Fr. ● Reserve, La.
S	17			MIN	PTS	REB	<b>AST</b> 2.4	FG%	<b>3FG%</b> .312	FT% .825	G • 6-3 • 185 • Fr. • Reserve, La. • Consensus top-100 national recruit, ranked as high as No. 75 nationally in 2018 recruiting class • Started last 5 games after Clark injury, averaging 13.2 points, 4.0 assists and 1.2 steals in 29.6 mpg
tes	12		Ja SEA B12 CAR		-		<b>AST</b> 2.4 3.5 2.4	FG% .385 .438 .385	<b>3FG%</b> .312 .414 .312	FT% .825 .818 .825	Consensus top-100 national recruit, ranked as high as No. 75 nationally in 2018 recruiting class
otes	12		SEA B12 CAR	MIN 22.9 26.3 22.9	<b>PTS</b> 8.3 10.5 8.3	<b>REB</b> 2.3 2.8	2.4 3.5 2.4	.385 .438 .385	.312 .414	.825 .818	Consensus top-100 national recruit, ranked as high as No. 75 nationally in 2018 recruiting class     Started last 5 games after Clark injury, averaging 13.2 points, 4.0 assists and 1.2 steals in 29.6 mpg     Had 19 points (14 in 2nd half), 5 assists and 3 steals in 29 minutes of win over No. 8 Texas Tech (1/19)     • 2 time All-State selection at Riverside, helped team win 3 state titles, including first as 8th grader in 2014
lotes	12		sea b12 car <b>Ja</b>	MIN 22.9 26.3 22.9	<b>PTS</b> 8.3 10.5 8.3	<b>REB</b> 2.3 2.8 2.3	2.4 3.5 2.4	.385 .438 .385	.312 .414	.825 .818	Consensus top-100 national recruit, ranked as high as No. 75 nationally in 2018 recruiting class     Started last 5 games after Clark injury, averaging 13.2 points, 4.0 assists and 1.2 steals in 29.6 mpg     Had 19 points (14 in 2nd half), 5 assists and 3 steals in 29 minutes of win over No. 8 Texas Tech (1/19)     2-time All-State selection at Riverside, helped team win 3 state titles, including first as 8th grader in 2014     From same hometown as former Baylor stars Tweety Carter and Rico Gathers     G/F • 6-6 • 210 • Fr. • Magnolia, Texas     Freshman walk-on wing from Magnolia High School, remains eligible to redshirt this season
Notes	12 13		SEA B12 CAR	MIN 22.9 26.3 22.9 Cks	PTS 8.3 10.5 8.3 ON	<b>REB</b> 2.3 2.8 2.3	2.4 3.5 2.4	.385 .438 .385 <b>t</b>	.312 .414 .312	.825 .818 .825	Consensus top-100 national recruit, ranked as high as No. 75 nationally in 2018 recruiting class     Started last 5 games after Clark injury, averaging 13.2 points, 4.0 assists and 1.2 steals in 29.6 mpg     Had 19 points (14 in 2nd haft), 5 assists and 3 steals in 29 minutes of win over No. 8 Texas Tech (1/19)     2-time All-State selection at Riverside, helped team win 3 state titles, including first as 8th grader in 2014     From same hometown as former Baylor stars Tweety Carter and Rico Cathers     G/F • 6-6 • 210 • Fr. • Magnolia, Texas     Freshman walk-on wing from Magnolia High School, remains eligible to redshirt this season     Scored 2.066 points during prep career, becoming Magnolia's all-time leading scorer     Named 2018 District 20-5A Offensive MVP after averaging 25.5 points and 8.0 rebounds
t Notes	12 13		SEA B12 CAR Ja SEA	MIN 22.9 26.3 22.9 Cks	PTS 8.3 10.5 8.3 ON	<b>REB</b> 2.3 2.8 2.3	2.4 3.5 2.4	.385 .438 .385 <b>t</b>	.312 .414 .312	.825 .818 .825	<ul> <li>Consensus top-100 national recruit, ranked as high as No. 75 nationally in 2018 recruiting class</li> <li>Started last 5 games after Clark injury, averaging 13.2 points, 40 assists and 1.2 steals in 29.6 mpg</li> <li>Had 19 points (14 in 2nd half), 5 assists and 3 steals in 29 minutes of win over No. 8 Texas Tech (1/19)</li> <li>Ztime All'State selection at Riverside, helped team win 3 state titles, including first as 8th grader in 2014</li> <li>From same hometown as former Baylor stars Tweety Carter and Rico Gathers</li> <li>G/F • 6-6 • 210 • Fr. • Magnolia, Texas</li> <li>Freshman walk-on wing from Magnolia High School, remains eligible to redshirt this season</li> <li>Scored 2,066 points during prep career, becoming Magnolia's all time leading scorer</li> </ul>
st Notes	12 13		SEA B12 CAR Ja SEA B12 CAR	MIN 22.9 26.3 22.9 CKS MIN – –	PTS 8.3 10.5 8.3 ON PTS – – –	REB 2.3 2.8 2.3 MO1 REB   	2.4 3.5 2.4 <b>ffat</b> Ast 	.385 .438 .385 <b>t</b> FG% - - -	.312 .414 .312 3FG% _ _ _	.825 .818 .825	<ul> <li>Consensus top-100 national recruit, ranked as high as No. 75 nationally in 2018 recruiting class</li> <li>Started last 5 games after Clark injury, averaging 13.2 points, 4.0 assists and 1.2 steals in 29.6 mpg</li> <li>Had 19 points (14 in 2nd haft), 5 assists and 3 steals in 29 minutes of win over No. 8 Texas Tech (1/19)</li> <li>Zrime All-State selection at Riverside, helped team win 3 state titles, including first as 8th grader in 2014</li> <li>From same hometown as former Baylor stars Tweety Carter and Rico Gathers</li> <li>G/F • 6.6.6 • 2100 • Fr. • Magnolia, Texas</li> <li>Freshman walk-on wing from Magnolia High School, remains eligible to redshirt this season</li> <li>Scored 2,066 points during prep career, becoming Magnolia's all-time leading scorer</li> <li>Named 2018 District 20-5A Offensive MVP after averaging 25.5 points and 8.0 rebounds</li> <li>3 time first-team All-District 20-5A honoree and 2-time TABC All-Region selection</li> <li>Holds MHS record for single-game scoring with 45-point game</li> </ul>
ast Notes	12 13 15		SEA B12 CAR Ja SEA B12 CAR CAR	MIN 22.9 26.3 22.9 CKS MIN - - - - - im MIN	PTS 8.3 10.5 8.3 PTS - - - - - - OKE PTS	REB 2.3 2.8 2.3 MO1 REB             	2.4 3.5 2.4 Ffat Ast - - (OH-bih Ast	.385 .438 .385 <b>T</b> 	.312 .414 .312 3FG% - - - ay-kay) 3FG%	.825 .818 .825 FT% - - - FT%	<ul> <li>Consensus top-100 national recruit, ranked as high as No. 75 nationally in 2018 recruiting class</li> <li>Started last 5 games after Clark injury, averaging 13.2 points, 4.0 assists and 1.2 steals in 29.6 mpg</li> <li>Had 19 points (14 in 2nd haft), 5 assists and 3 steals in 29 minutes of win over No. 8 Texas Tech (119)</li> <li>Zvime All-State selection at Riverside, helped team win 3 state titles, including first as 8th grader in 2014</li> <li>From same hometown as former Baylor stars Tweety Carter and Rico Gathers</li> <li>G/F ● 6-6 ● 210 ● Fr. ● Magnolia, Texas</li> <li>Freshman walk-on wing from Magnolia High School, remains eligible to redshirt this season</li> <li>Scored 2,066 points during prep career, becoming Magnolia's all-time leading scorer</li> <li>Named 2018 District 20-5A Offensive MVP after averaging 25.5 points and 8.0 rebounds</li> <li>3 time first-team All-District 20-5A honoree and 2-time TABC All-Region selection</li> <li>Holds MHS record for single-game scoring with 45-point game</li> <li>G ● 6-0 ● 225 ● Jr. ● Las Vegas, Nev.</li> <li>Junior walk-on guard, played 3 seasons on BU football team, switched to MBB after 2017 FB season</li> </ul>
ast Notes	12 13 15		SEA B12 CAR Ja SEA B12 CAR Ob SEA	MIN 22.9 26.3 22.9 Cks MIN - - -	PTS 8.3 10.5 8.3 ON PTS - - - - OKE	<b>REB</b> 2.3 2.8 2.3 <b>MO1 REB</b>	2.4 3.5 2.4 <b>Ffat</b> Ast - - -	.385 .438 .385 <b>t</b> FG% - - - - m OH-k	.312 .414 .312 3FG% _ _ _ ay-kay)	.825 .818 .825 FT%   -	<ul> <li>Consensus top-100 national recruit, ranked as high as No. 75 nationally in 2018 recruiting class</li> <li>Started last 5 games after Clark injury, averaging 13.2 points, 4.0 assists and 1.2 steals in 29.6 mpg</li> <li>Had 19 points (14 in 2nd half), 5 assists and 3 steals in 29 minutes of win over No. 8 Texas Tech (1/19)</li> <li>2 time All-State selection at Riverside, helped team win 3 state titles, including first as 8th grader in 2014</li> <li>From same hometown as former Baylor stars Tweety Carter and Rico Gathers</li> <li>G/F • 6-6 • 210 • Fr. • Magnolia, Texas</li> <li>Freshman walk-on wing from Magnolia High School, remains eligible to redshirit this season</li> <li>Scored 2,066 points during prep career, becoming Magnolia's all-time leading scorer</li> <li>Named 2018 District 20-5A Offensive WVP after averaging 25.5 points and 6.0 rebounds</li> <li>3 time first-team All-District 20-5A honoree and 2-time TABC All-Region selection</li> <li>Holds MHS record for single-game scoring with 45-point game</li> <li>G • 6-0 • 225 • Jr. • Las Veggas, Nev.</li> <li>Junior walk-on guard, played 3 seasons on BU foothall team, switched to MBB after 2017 FB season</li> <li>Has come off bench to play in 4 games this season, totaling 9 minutes of action</li> <li>Saw action in 7 games during 2017-18 basketball season, posting 3 points and 3 assists in 21 minutes</li> </ul>
cast Notes	12 13 15		SEA B12 CAR Ja SEA B12 CAR CAR	MIN 22.9 26.3 22.9 Cks MIN - - - - <b>im</b> MIN 2.3	PTS 8.3 10.5 8.3 PTS - - - - OKE PTS 0.0	REB 2.3 2.8 2.3 MO1 REB             	2.4 3.5 2.4 Ffat Ast - - (OH-bih Ast	.385 .438 .385 <b>T</b> 	.312 .414 .312 3FG% - - - ay-kay) 3FG%	.825 .818 .825 FT% - - - FT%	<ul> <li>Consensus top-100 national recruit, ranked as high as No. 75 nationally in 2018 recruiting class</li> <li>Started last 5 games after Clark injury, averaging 13.2 points, 4.0 assists and 1.2 steals in 29.6 mpg</li> <li>Had 19 points (14 in 2nd haft), 5 assists and 3 steals in 29 minutes of win over No. 8 Texas Tech (1/19)</li> <li>2-time All-State selection at Riverside, helped team win 3 state titles, including first as 8th grader in 2014</li> <li>From same hometown as former Baylor stars Tweety Cartra and Rico Cathers</li> <li>G/F • 6-6 • 210 • Fr. • Magnolia, Texas</li> <li>Freshman walk-on wing from Magnolia High School, remains eligible to redshirt this season</li> <li>Scored 2,066 points during prep career, becoming Magnolia's all-time leading scorer</li> <li>Named 2018 District 20-5A Offensive MVP after averaging 25.5 points and 6.0 rebounds</li> <li>3-time first-team All-District 20-5A honoree and 2-time TABC All-Region selection</li> <li>Holds MHS record for single-game scoring with 45-point game</li> <li>G • 6-0 • 225 • Jr. • Las Vegas, Nev.</li> <li>Jurnior walk-on guard, played 3 seasons on BU football team, switched to MBB after 2017 FB season</li> <li>Has come off bench to play in 4 games this season, totaling 9 minutes of action</li> </ul>
ndcast Notes	12 13 15		SEA B12 CAR Ja SEA B12 CAR Ob SEA B12 CAR	MIN 22.9 26.3 22.9 Cks MIN - - - - -	PTS 8.3 10.5 8.3 <b>ON</b> PTS - - - <b>Oke</b> PTS 0.0 - 0.3	REB 2.3 2.8 2.3 MO1 REB  - - - - - - - - - - - - - - - - -	2.4 3.5 2.4 <b>Ffat</b> Ast (OH-bih Ast 0.0	.385 .438 .385 <b>T</b> FG% - - - m OH-k FG% .000 - .083	.312 .414 .312 <b>3FG%</b>  <b>3FG%</b> .000  .091	.825 .818 .825 FT% - - - FT% .000 -	<ul> <li>Consensus top-100 national recruit, ranked as high as No. 75 nationally in 2018 recruiting class</li> <li>Started last 5 games after Clark injury, averaging 13.2 points, 4.0 assists and 1.2 steals in 29.6 mpg</li> <li>Had 19 points (14 in 2nd half), 5 assists and 3 steals in 29 minutes of win over No. 8 Texas Tech (11/19)</li> <li>2 time All-State selection at Riverside, helped team win 3 state titles, including first as 8th grader in 2014</li> <li>From same hometown as former Baylor stars Tweety Carter and Rico Gathers</li> <li>G/F ● 6.6 ● 210 ● Fr. ● Magnolia, Texas</li> <li>Freshman walk-on wing from Magnolia High School, remains eligible to redshirt this season</li> <li>Scored 2.066 points during prep career, becoming Magnolia's all-time leading scorer</li> <li>Named 2018 District 20-5A Offensive MVP after averaging 25.5 points and 8.0 rebounds</li> <li>3-time first-team All-District 20-5A honoree and 2-time TABC All-Region selection</li> <li>Holds MHS record for single-game scoring with 45-point game</li> <li>G ● 6-0 ● 225 ● Jr. ● Las Veggas, Nev.</li> <li>Junior walk-on guard, played 3 seasons on BU football team, switched to MBB after 2017 FB season</li> <li>Has come off bench to play in 4 games this season, totaling 9 minutes of action</li> <li>Saw action in 7 games during 2017-18 basketball season, posting 3 points and 3 assists in 21 minutes</li> <li>Played in 5 football games over 2016 17 seasons arunning back and kick returner</li> </ul>
adcast Notes	12 13 15 21		SEA B12 CAR Ja SEA B12 CAR Ob SEA B12 CAR SEA B12 CAR	MIN 22.9 26.3 22.9 Cks MIN - - - - - - - - - - - - - - - - - - -	PTS 8.3 10.5 8.3 PTS - - - - - 0.0 0.0 - 0.3 0.0 - 0.3 0.0 - 0.3 0.0 - 0.3	REB 2.3 2.8 2.3 MO1 REB             	2.4 3.5 2.4 <b>Ffat</b> Ast - - (OH-bih Ast 0.0 - 0.3 <b>Yei</b>	.385 .438 .385 <b>T</b> FG% - - - - M OH-k FG% .000 - .083 (MYE FG%	.312 .414 .312 <b>3FG%</b> - - - <b>3FG%</b> .000 - .091 <b>3FG%</b>	.825 .818 .825 FT% - - - - .000 FT%	<ul> <li>Consensus top-100 national recruit, ranked as high as No. 75 nationally in 2018 recruiting class</li> <li>Started last 5 games after Clark injury, averaging 13.2 points, 4.0 assists and 1.2 steals in 29.6 mpg</li> <li>Had 19 points (14 in 2nd half), 5 assists and 3 steals in 29 minutes of vim over No. 8 Texas Tech (1/19)</li> <li>Zime All-State selection at Riverside, helped team win 3 state titles, including first as 8th grader in 2014</li> <li>From same hometown as former Baylor stars Tweety Carter and Rico Gathers</li> <li>G/F • 6.6.6 • 210 • Fr. • Magnolia, Texas</li> <li>Freshman walk-on wing from Magnolia High School, remains eligible to redshirt this season</li> <li>Scored 2,066 points during prep career, becoming Magnolia's all-time leading scorer</li> <li>Named 2018 District 20-5A Offensive MVP after averaging 25.5 points and 8.0 rebounds</li> <li>3 time first-team All-District 20-5A honoree and 2-time TABC All-Region selection</li> <li>Holds MHS record for single-game scoring with 45-point game</li> <li>G • 6-0 • 225 • Jr. • Las Veggas, Nev.</li> <li>Junior walk-on to play in 4 games this season, totaling 9 minutes of action</li> <li>saw action in 7 games during 2017-18 basketball season, posting 9 points and 3 sasits in 21 minutes</li> <li>Played in 5 football games over 2016-17 seasons as running back and kick returner</li> <li>Won 5 state titles at Bishop Gorman HS, 3 in basketball and 2 in football</li> <li>G/F • 6-9 • 200 • Fr. • Austin, Texas</li> <li>Freshman wing with length, range and ability to create his own shot off the dribble</li> </ul>
oadcast Notes	12 13 15 24		SEA B12 CAR Ja SEA B12 CAR Ob SEA B12 CAR Ma SEA B12 SEA B12	MIN 22.9 26.3 22.9 CKS MIN - - - - - - - - - - - - - - - - - - -	PTS 8.3 10.5 8.3 PTS - - - - 0 <b>O</b> RE PTS 0.0 - 0.3 0.3 <b>EVW</b> PTS 5.5 4.0	REB 2.3 2.8 2.3 REB - - - - - - - - - - - - - - - 2.2 REB 0.0 - 0.2 2.3 8 2.3 8 2.3 8 2.3 8 2.3 8 2.3 8 2.3 8 2.3 8 2.3 8 2.8 2.3 8 2.8 2.3 8 2.8 2.3 8 2.8 2.3 8 2.8 2.3 8 7 .9 8 2.8 2.8 2.3 8 7 .9 8 2.8 2.8 2.3 8 7 .9 8 7 .9 8 7 .9 8 7 .9 8 7 .9 8 7 .9 8 7 .9 8 8 7 .9 8 7 .9 8 8 7 .9 8 8 8 8 8 7 .9 8 8 8 8 8 8 8 8 8 8 8 8 8 8 8 8 8 8	2.4 3.5 2.4 <b>ffat</b> <b>Ast</b> 0.0 - 0.3 <b>()V(P)</b> <b>Ast</b> 0.8 0.5	.385 438 .385 FG% - - - m OH-k FG% .000 - .083 (MYE FG% .330 .296	.312 .414 .312 3FG% - - - - 3FG% .000 - .091 - er) 3FG% .286 .182	.825 .818 .825 FT% .000 - .000 FT% .667 .600	<ul> <li>Consensus top-100 national recruit, ranked as high as No. 75 nationally in 2018 recruiting class</li> <li>Started last 5 games after Clark injury, averaging 13.2 points, 4.0 assists and 1.2 steals in 29.6 mpg</li> <li>Had 19 points (14 in 2nd haft), 5 assists and 3 steals in 29 minutes of win over No. 8 Texas Tech (1/19)</li> <li>Z-time All-State selection at Riverside, helped team win 3 state titles, including first as 8th grader in 2014</li> <li>From same hometown as former Baylor stars Tweety Carter and Rico Gathers</li> <li>G/F • 6.6 • 210 • Fr. • Magnolia, Texas</li> <li>Freshman walk- on wing from Magnolia High School, remains eligible to redshirt this season</li> <li>Scored 2.066 points during prep career, becoming Magnolia's all-time leading scorer</li> <li>Named 2018 District 20-5A Offensive MVP after averaging 25.5 points and 8.0 rebounds</li> <li>3-time first-team All-District 20-5A honoree and 2-time TABC All-Region selection</li> <li>Holds MHS record for single-game scoring with 45-point game</li> <li>G • 6.0 • 225 • Jr. • Las Veggas, Nev.</li> <li>Junior walk-on guard, played 3 seasons on BU football team, switched to MBB after 2017 FB season</li> <li>Saw action in 7 games during 2017-18 basketball season, posting 3 points and 3 assists in 21 minutes</li> <li>Played in 5 footbal games over 2016-17-zeasons as running back and kick returner</li> <li>Won 5 state titles at Bishop Gorman HS, 3 in basketball and 2 in football</li> <li>G/F • 6.9 • 2000 • Fr. • Austin, Texas</li> <li>Freshman wing with length, range and ability to create his own shot off the chible</li> <li>Had solid floor game with 9 pts, 5 resk, 3 asts, 2 blks, 1 st in 22 minutes of floench ws. Alabama (1/26)</li> <li>Scored 17 points (5-64 9 shotoling lin just 14 minutes of bench in Big 12 opener at TCU (1/5)</li> </ul>
roadcast Notes	12 13 15 24		SEA B12 CAR Ja SEA B12 CAR Ob SEA B12 CAR SEA SEA	MIN 22.9 26.3 22.9 CKS MIN - - - - - - - - - - - - - - - - - - -	PTS 8.3 10.5 8.3 PTS - - - - 0.0 0.0 - 0.3 <b>EWW</b> PTS 5.5	REB 2.3 2.8 2.3 REB - - - - - - - - - - - - - - - - - - -	2.4 3.5 2.4 <b>Ffat</b> Ast 0.0 - 0.3 <b>Vet</b> Ast 0.8	.385 .438 .385 <b>T</b> FG% .000 .083 (MYE FG% .330	.312 .414 .312 <b>3FG%</b> .000 <b>3FG%</b> .091 <b>3FG%</b> .286	.825 .818 .825 FT%  .000  .000 FT% .667	<ul> <li>Consensus top-100 national recruit, ranked as high as No. 75 nationally in 2018 recruiting class</li> <li>Started last 5 games after Clark injury, averaging 13.2 points, 4.0 assists and 1.2 steals in 29.6 mpg</li> <li>Had 19 points (14 in 2nd half), 5 assists and 3 steals in 29 minutes of win over No. 8 Texas Tech (1/19)</li> <li>2 time All-State selection at Riverside, helped team win 3 state titles, including first as 8th grader in 2014</li> <li>From same hometown as former Baylor stars Tweety Carter and Rico Gathers</li> <li>G/F ● 6.6 ● 2100 ● Fr. ● Magnolia, Texas</li> <li>Freshman walk-on wing from Magnolia High School, remains eligible to redshirt this season</li> <li>Scored 2,066 points during prep career, becoming Magnolia's all-time leading scorer</li> <li>Named 2018 District 20-5A Offensive MVP after averaging 25.5 points and 8.0 rebounds</li> <li>3-time first-team All-District 20-5A honoree and 2-time TABC All-Region selection</li> <li>Holds MHS record for single-game scoring with 45-point game</li> <li>G ● 6-0 ● 225 ● Jr. ● Las Veggas, Nev.</li> <li>Junior walk-on guard, played 3 seasons on BU football team, switched to MBB after 2017 FB season</li> <li>Has come off bench to play in 4 games this season, totaling 9 minutes of action</li> <li>Saw action in 7 games during 2017-18 basetball season, posting 3 points and 3 assists in 21 minutes</li> <li>Played in 5 football games over 2016-17 seasons as running back and kick returner</li> <li>Won 5 state titles at Bishop Gorman HS, 3 in basketball and 2 in football</li> <li>G/F ● 6-9 ● 2000 ● Fr. ● Austin, Texas</li> <li>Freshman wing with length, range and ability to create his own shot off the dribble</li> <li>Had solid floor game with 9 tps, 5 rebs, 3 asts, 2 blks, 1 sti in 22 minutes of bench vs. Alabama (1/26)</li> </ul>
Broadcast Notes	12 13 15 24		SEA B12 CAR Ja SEA B12 CAR Ob SEA B12 CAR Ma SEA B12 CAR SEA B12 CAR	MIN 22.9 26.3 22.9 CKS MIN - - - - - - - - - - - - - - - - - - -	PTS 8.3 10.5 8.3 PTS - - - - 0.3 PTS 0.0 - 0.3 <b>PTS</b> 5.5 5.4.0 5.5	REB 2.3 2.8 2.3 REB - - - - - - - - - - - - - - - 2.2 REB 0.0 - 0.2 2.3 8 2.3 8 2.3 8 2.3 8 2.3 8 2.3 8 2.3 8 2.3 8 2.3 8 2.8 2.3 8 2.8 2.3 8 2.8 2.3 8 2.8 2.3 8 2.8 2.3 8 7 .9 8 2.8 2.8 2.3 8 7 .9 8 2.8 2.8 2.3 8 7 .9 8 7 .9 8 7 .9 8 7 .9 8 7 .9 8 7 .9 8 7 .9 8 8 7 .9 8 7 .9 8 8 7 .9 8 8 8 8 8 7 .9 8 8 8 8 8 8 8 8 8 8 8 8 8 8 8 8 8 8	2.4 3.5 2.4 <b>Ifat</b> <b>Ast</b> 0.0 - 0.3 <b>Over</b> 0.3 <b>Over</b> 0.8 0.5 0.8	.385 438 .385 FG% - - - m OH-k FG% .000 - .083 (MYE FG% .330 .296	.312 .414 .312 3FG% - - - - 3FG% .000 - .091 - er) 3FG% .286 .182	.825 .818 .825 FT% .000 - .000 FT% .667 .600	<ul> <li>Consensus top-100 national recruit, ranked as high as No. 75 nationally in 2018 recruiting class</li> <li>Started last 5 games after Clark injury, averaging 13.2 points, 4.0 assists and 1.2 steals in 29.6 mpg</li> <li>Had 19 points (14 in 2nd half), 5 assists and 3 steals in 29 minutes of win over No. 8 Texas Tech (1/19)</li> <li>2-time All-State selection at Riverside, helped team win 3 state titles, including first as 8th grader in 2014</li> <li>From same hometown as former Baylor stars Tweety Carter and Rico Cathers</li> <li>G/F • 6.6 • 210 • Fr. • Magnolia, Texas</li> <li>Freshman walk-on wing from Magnolia High School, remains eligible to redshirt this season</li> <li>Scored 2,066 points during prep career, becoming Magnolia's all-time leading scorer</li> <li>Named 2018 District 20-5A Offensive MVP after averaging 25.5 points and 6.0 rebounds</li> <li>3-time first-team All-District 20-5A honoree and 2-time TABC All-Region selection</li> <li>Holds MHS record for single-game scoring with 45-point game</li> <li>G • 6.0 • 225 • Jr. • Las Veggas, Nev.</li> <li>Junior walk-on guard, played 3 seasons on BU football team, switched to MBB after 2017 FB season</li> <li>Has come off bench to play in 4 games this season, totaling 9 minutes of action</li> <li>Saw action in 7 games during 2017-18 basketball season, posting 3 points and 3 assists in 21 minutes</li> <li>Played in 5 football games over 201617 seasons as running back and kick returner</li> <li>Won 5 state titles at Bishop Gorman HS, 3 in basketball and 2 in football</li> <li>Freshman wing with length, range and ability to create his own shot off the dribble</li> <li>Had solid floor game with 9 pts, 5 rebs, 3 asts, 2 blks, 1 st in 22 minutes off bench vs. Alabama (1/26)</li> <li>Scored 17 points (5-6 shooting) in just 14 minutes off bench in Big 12 opener at TCU (1/5)</li> <li>Scored 17 points (5-6 shooting) in just 14 minutes off bench in Big 12 opener at TCU (1/5)&lt;</li></ul>
Broadcast Notes	12 13 15 24 25		SEA B12 CAR Ja SEA B12 CAR Ob SEA B12 CAR Ma SEA B12 CAR SEA B12 CAR	MIN 22.9 26.3 22.9 Cks MIN - - - - - - - - - - - - - - - - - - -	PTS 8.3 10.5 8.3 PTS - - - - - 0.0 0.0 - 0.3 PTS 0.0 - 0.3 <b>(EVW)</b> 5.5 4.0 5.5 4.0 5.5 <b>(EVW)</b>	REB 2.3 2.8 2.3 <b>MO1</b> REB - - - - - - <b>REB</b> 0.0 - 0.2 <b>REB</b> 2.3 1.3 2.3 2.3 <b>REB</b> 2.3 <b>REB</b> 2.3 <b>REB</b> 2.3 <b>REB</b> 2.3 <b>REB</b> 2.4 <b>REB</b> 2.4 <b>REB</b> 2.5 <b>REB</b> 2.5 <b>REB</b> 2.5 <b>REB</b> 2.5 <b>REB</b> 2.5 <b>REB</b> 2.5 <b>REB</b> 2.5 <b>REB</b> 2.5 <b>REB</b> 2.5 <b>REB</b> 2.5 <b>REB</b> 2.5 <b>REB</b> 2.5 <b>REB</b> 2.5 <b>REB</b> 2.5 <b>REB</b> 2.5 <b>REB</b> 2.5 <b>REB</b> 2.5 <b>REB</b> 2.5 <b>REB</b> 2.5 <b>REB</b> 2.5 <b>REB</b> 2.5 <b>REB</b> 2.5 <b>REB</b> 2.5 <b>REB</b> 2.5 <b>REB</b> 2.5 <b>REB</b> 2.5 <b>REB</b> 2.5 <b>REB</b> 2.5 <b>REB</b> 2.5 <b>REB</b> 2.5 <b>REB</b> 2.5 <b>REB</b> 2.5 <b>REB</b> 2.5 <b>REB</b> 2.5 <b>REB</b> 2.5 <b>REB</b> 2.5 <b>REB</b> 2.5 <b>REB</b> 2.5 <b>REB</b> 2.5 <b>REB</b> 2.5 <b>REB</b> 2.5 <b>REB</b> 2.5 <b>REB</b> 2.5 <b>REB</b> 2.5 <b>REB</b> 2.5 <b>REB</b> 2.5 <b>REB</b> 2.5 <b>REB</b> 2.5 <b>REB</b> 2.5 <b>REB</b> 2.5 <b>REB</b> 2.5 <b>REB</b> 2.5 <b>REB</b> 2.5 <b>REB</b> 2.5 <b>REB</b> 2.5 <b>REB</b> 2.5 <b>REB</b> 2.5 <b>REB</b> 2.5 <b>REB</b> 2.5 <b>REB</b> 2.5 <b>REB</b> 2.5 <b>REB</b> 2.5 <b>REB</b> 2.5 <b>REB</b> 2.5 <b>REB</b> 2.5 <b>REB</b> 2.5 <b>REB</b> 2.5 <b>REB</b> 2.5 <b>REB</b> 2.5 <b>REB</b> 2.5 <b>REB</b> 2.5 <b>REB</b> 2.5 <b>REB</b> 2.5 <b>REB</b> 2.5 <b>REB</b> 2.5 <b>REB</b> 2.5 <b>REB</b> 2.5 <b>REB</b> 2.5 <b>REB</b> 2.5 <b>REB</b> 2.5 <b>REB</b> 2.5 <b>REB</b> 2.5 <b>REB</b> 2.5 <b>REB</b> 2.5 <b>REB</b> 2.5 <b>REB</b> 2.5 <b>REB</b> 2.5 <b>REB</b> 2.5 <b>REBREB</b> <b>REB</b> <b>REB</b> <b>REB</b> <b>REB</b> <b>REB</b> <b>REB</b> <b>REB</b>	2.4 3.5 2.4 <b>Ifat</b> Ast  - 0.0 - 0.3 <b>IVEI</b> Ast 0.8 0.8 0.8 0.8 ( BLK	.385 .438 .385 <b>FG%</b> - - - - - - - - - - - - - - - - - - -	.312 .414 .312 <b>3F6%</b> - - - - <b>3F6%</b> .000 - .091 <b>3F6%</b> <b>3F6%</b>	.825 .818 .825 FT%    FT% .000  .000 FT% .667 .667 .667	<ul> <li>Consensus top-100 national recruit, ranked as high as No. 75 nationally in 2018 recruiting class</li> <li>Started last 5 games after Clark injury, averaging 13.2 points, 4.0 assists and 1.2 steals in 29.6 mpg</li> <li>Had 19 points (14 in 2nd haft), 5 assists and 3 steals in 29 minutes of win over No. 8 Texas Tech (1/19)</li> <li>Zvime All/State selection at Riverside, helped team win 3 state titles, including first as 8th grader in 2014</li> <li>From same hometown as former Baylor stars Tweety Carter and Rico Gathers</li> <li>G/F • 6.6.6 • 210 • Fr. • Magnolia, Texas</li> <li>Freshman walk-on wing from Magnolia High School, remains eligible to redshirt this season</li> <li>Scored 2,066 points during prep career, becoming Magnolia's all-time leading scorer</li> <li>Named 2018 District 20-5A Offensive MVP after averaging 25.5 points and 8.0 rebounds</li> <li>3 time first-team All-District 20-5A honoree and 2-time TABC All-Region selection</li> <li>Holds MHS record for single-game scoring with 45-point game</li> <li>G • 6.0 • 225 • Jr. • Las Vegas, Nev.</li> <li>Junior walk-on guard, played 3 seasons on BU foothall team, switched to MBB after 2017 FB season</li> <li>Has come off bench to play in 4 games this season, totaling 9 minutes of action</li> <li>Saw action in 7 games during 2017 18 basketball season, posting 3 points and 3 assists in 21 minutes</li> <li>Played in 5 football games over 2016 17 seasons as running back and kick returner</li> <li>Won 5 state titles at Bishop Gorman HS, 3 in basketball season for for the dribble</li> <li>Had solid floor game with length, range and ability to create his own shot off the dribble</li> <li>Had solid floor game with 9 pts, 5 rebs, 3 asts, 2 blks, 1 st in 22 minutes of Brench vs. Alabama (1/26)</li> <li>Scored 17 points (5-of-9 shooting) in just 14 minutes off bench in Big 12 opener at TCU (1/5)</li> <li>4-star recruit from Austir's Westlake High School, ranked among top-100</li></ul>
r Broadcast Notes	12 13 15 24 25		SEA B12 CAR Ja SEA B12 CAR Ob SEA B12 CAR Ma SEA B12 CAR SEA B12 CAR	MIN 22.9 26.3 22.9 Cks MIN - - - - - - - - - - - - - - - - - - -	PTS 8.3 10.5 8.3 PTS - - - - 0.0 - 0.0 - 0.3 <b>EVW</b> <b>PTS</b> 5.5 4.0 5.5 4.0 5.5	REB 2.3 2.8 2.3 <b>Mot</b> REB - - - - <b>REB</b> 0.0 - 0.2 <b>REB</b> 0.0 - 0.2 <b>REB</b> 0.0 - 0.2 <b>REB</b> 0.0 - 2.3 <b>REB</b> 2.3 <b>REB</b> 2.3 <b>REB</b> 2.3 <b>REB</b> 2.3 <b>REB</b> 2.3 <b>REB</b> 2.3 <b>REB</b> 2.3 <b>REB</b> 2.3 <b>REB</b> 2.3 <b>REB</b> 2.3 <b>REB</b> 2.3 <b>REB</b> 2.3 <b>REB</b> 2.3 <b>REB</b> 2.3 <b>REB</b> 2.3 <b>REB</b> 2.3 <b>REB</b> 2.3 <b>REB</b> 2.3 <b>REB</b> 2.3 <b>REB</b> 2.3 <b>REB</b> 2.3 <b>REB</b> 2.3 <b>REB</b> 2.3 <b>REB</b> 2.3 <b>REB</b> 2.3 <b>REB</b> 2.3 <b>REB</b> 2.3 <b>REB</b> 2.3 <b>REB</b> 2.3 <b>REB</b> 2.3 <b>REB</b> 2.3 <b>REB</b> 2.3 <b>REB</b> 2.3 <b>REB</b> 2.3 <b>REB</b> 2.3 <b>REB</b> 2.3 <b>REB</b> 2.3 <b>REB</b> 2.3 <b>REB</b> 2.3 <b>REB</b> 2.3 <b>REB</b> 2.3 <b>REB</b> 2.3 <b>REB</b> 2.3 <b>REB</b> 2.3 <b>REB</b> 2.3 <b>REB</b> 2.3 <b>REB</b> 2.3 <b>REB</b> 2.3 <b>REB</b> 2.3 <b>REB</b> 2.3 <b>REB</b> 2.3 <b>REB</b> 2.3 <b>REB</b> 2.3 <b>REB</b> 2.3 <b>REB</b> 2.3 <b>REB</b> 2.3 <b>REB</b> 2.3 <b>REB</b> 2.3 <b>REB</b> 2.3 <b>REB</b> 2.3 <b>REB</b> 2.3 <b>REB</b> 2.3 <b>REB</b> 2.3 <b>REB</b> 2.3 <b>REB</b> 2.3 <b>REB</b> 2.3 <b>REB</b> 2.3 <b>REB</b> 2.3 <b>REB</b> 2.3 <b>REB</b> 2.3 <b>REB</b> 2.3 <b>REB</b> 2.3 <b>REB</b> 2.3 <b>REB</b> 2.3 <b>REB</b> 2.3 <b>REB</b> 2.3 <b>REB</b> 2.3 <b>REB</b> 2.3 <b>REB</b> 2.3 <b>REB</b> 2.3 <b>REB</b> 2.3 <b>REB</b> 2.3 <b>REB</b> 2.3 <b>REB</b> 2.3 <b>REB</b> 2.3 <b>REB</b> 2.3 <b>REB</b> 2.3 <b>REB</b> 2.3 <b>REB</b> 2.3 <b>REB</b> 2.3 <b>REB</b> 2.3 <b>REB</b> 2.3 <b>REB</b> 2.3 <b>REB</b> 2.3 <b>REB</b> 2.3 <b>REB</b> 2.3 <b>REB</b> 2.3 <b>REB</b> 2.3 <b>REB</b> 2.3 <b>REB</b> 2.3 <b>REB</b> 2.3 <b>REB</b> 2.3 <b>REB</b> 2.3 <b>REB</b> 2.3 <b>REB</b> 2.3 <b>REB</b> 2.3 <b>REB</b> 2.3 <b>REB</b> 2.3 <b>REB</b> 2.3 <b>REB</b> 2.3 <b>REB</b> 2.3 <b>REB</b> 2.3 <b>REB</b> 2.3 <b>REB</b> 2.3 <b>REB</b> 2.3 <b>REB</b> 2.3 <b>REB</b> 2.3 <b>RERERERERERERERERERE</b>	2.4 3.5 2.4 <b>Ifat</b>   0.0  0.3 <b>Iyer</b> 0.8 0.5 0.8 (	.385 .438 .385 <b>F6%</b> - - - - - - - - - - - - - - - - - - -	.312 .414 .312 <b>3FG%</b> - - - <b>3FG%</b> .000 - .091 <b>3FG%</b> .000 - .091 <b>3FG%</b> .286 .182 .286	.825 .818 .825 FT% .000 - .000 FT% .667 .600 .667	<ul> <li>Consensus top-100 national recruit, ranked as high as No. 75 nationally in 2018 recruiting class</li> <li>Started 1ast 5 games after Clark injury, averaging 13.2 points, 4.0 assists and 1.2 steals in 28.6 mpg</li> <li>Had 19 points (14 in 2nd half), 5 assists and 3 steals in 29 minutes of win over No. 8 Texas Tech (1/19)</li> <li>Zvime All:State selection at Riverside, helped team win 3 state titles, including first as 8th grader in 2014</li> <li>From same hometown as former Baylor stars Tweety Carter and Rico Gathers</li> <li>G/F • 6.6.6 • 2100 • Fr. • Magnolia, Texas</li> <li>Freshman walk-on wing from Magnolia High School, remains eligible to redshirt this season</li> <li>Scored 2,066 points during prep career, becoming Magnolia's all-time leading scorer</li> <li>Named 2018 District 20-5A Offensive MVP after averaging 25.5 points and 8.0 rebounds</li> <li>3 time first-team All-District 20-5A honoree and 2-time TABC All-Region selection</li> <li>Holds MHS record for single-game scoring with 45-point game</li> <li>G • 6-0 • 2255 • Jr. • Las Veggas, Nev.</li> <li>Junior wall-on guard, played 3 seasons on BU football team, switched to MBB after 2017 FB season</li> <li>Has come off bench to play in 4 games this season, posting 3 points and 3 asists in 21 minutes</li> <li>Played in 5 footbal games over 2016-17 seasons as running back and kick returner</li> <li>Won 5 state titles at Bishop Gorman HS, 3 in basketball saan, posting 3 points and 3 asists in 21 minutes</li> <li>Freshman wing with 19 pts, 5 rebs, 3 asts, 2 blks, 1 st in 22 minutes off bench vs. Alabama (1/26)</li> <li>Scorred 17 points (5 of 9 shooting in just 14 minutes of hench in Big 12 opener at TCU (1/5)</li> <li>4 star ceruit from Austir's Westlack High School, ranked among top-100 ceruits nationally in 2018 class</li> <li>Led WHS to 36-4 in 2017-18, playing with Xavier's Keonte Kennedy and Texas' Brock Cunningham</li> <li>E dataton with. 737 field goap Et</li></ul>
or Broadcast Notes	12 13 15 24 25		SEA B12 CAR Ja SEA B12 CAR Ob SEA B12 CAR Ma SEA B12 CAR Ma SEA B12 CAR SEA B12 CAR	MIN 22.9 26.3 22.9 CKS MIN - - - - - - - - - - - - - - - - - - -	PTS 8.3 10.5 8.3 0 PTS - - - - - - 0.0 0.0 - 0.3 <b>PTS</b> 5.5 4.0 5.5 4.0 5.5 14.6	REB         2.3           2.8         2.3           2.9         2.3           REB         -           -	2.4 3.5 2.4 <b>Ifat</b> <b>Ast</b> 0.0 0.3 <b>OPER</b> 0.8 0.5 0.8 0.8 <b>C</b> <b>BLK</b> 2.4	.385 .438 .385 <b>FG%</b> - - - - - - - - - - - - - - - - - - -	.312 .414 .312 <b>3FG%</b> - - - <b>ay-kay</b> ) <b>3FG%</b> .000 - .091 <b>3FG%</b> .286 <b>3FG%</b> .286 <b>3FG%</b>	.825 .818 .825 FT% - - - - - .000 - .000 FT% .667 .667 .667	<ul> <li>Consensus top-100 national recruit, ranked as high as No. 75 nationally in 2018 recruiting class</li> <li>Started last 5 games after Clark injury, averaging 13.2 points, 4.0 assists and 1.2 steals in 29.6 mpg</li> <li>Had 19 points (14 in 2nd haft), 5 assists and 3 steals in 29 minutes of win over No. 8 Texas Tech (1/19)</li> <li>Z-time All-State selection at Riverside, helped team win 3 state titles, including first as 8th grader in 2014</li> <li>From same hometown as former Baylor stars Tweety Carter and Rico Gathers</li> <li>G/F • 6.6 • 210 • Fr. • Magnolia, Texas</li> <li>Freshman walk on wing from Magnolia High School, remains eligible to redshirt this season</li> <li>Scored 2,066 points during prec career, becoming Magnolia's all-time leading scorer</li> <li>Named 2018 District 20-5A Offensive MVP after averaging 25.5 points and 8.0 rebounds</li> <li>3-time first-team All-District 20-5A honoree and 2-time TABC All-Region selection</li> <li>Holds MHS record for single-game scoring with 45-point game</li> <li>G • 6.0 • 225 • Jr. • Las Vegas, Nev.</li> <li>Junior walk-on guard, played 3 seasons on BU football team, switched to MBB after 2017 FB season</li> <li>Saw action in 7 games during 2017-18 basketball season, posting 3 points and 3 assists in 21 minutes</li> <li>Played in 5 football games over 2016-17 seasons as running back and kick returner</li> <li>Won 5 state titles at Bishop Gorman HS, 3 in basketball and 2 in football</li> <li>G/F • 6.9 • 2000 • Fr. • Austin, Texas</li> <li>Freshman wing with length, range and ability to create his own shot off the dribble</li> <li>Had solid floor game with 9 pts, 5 rebs, 3 asts, 2 blks, 1 st in 22 minutes off bench vs. Alabama (1/26)</li> <li>Scored 17 points (5-6/9 shotoling in just 14 minutes off bench in Big 12 opener at TCU (1/5)</li> <li>4 star recruit from Austin's Westlake High School, ranked among top-100 recruits nationally in 2018 class</li> <li>Led WHS to</li></ul>
vlor Broadcast Notes	12 13 15 24 25		SEA B12 CAR Ja SEA B12 CAR Ob SEA B12 CAR Ma SEA B12 CAR SEA B12 CAR SEA B12 CAR	MIN 22.9 26.3 22.9 CKS MIN - - - - - - - - - - - - - - - - - - -	PTS 8.3 10.5 8.3 PTS - - - - - 0.0 PTS 0.0 - 0.3 <b>PTS</b> 0.0 - 0.3 <b>PTS</b> 0.0 - 0.3 <b>PTS</b> 0.0 - 0.3 <b>PTS</b> 0.0 - 0.3 <b>PTS</b> 0.0 - - - - - - - - - - - - - - - - - -	REB 2.3 2.8 2.3 REB - - - - - - - - - - - - - - - - - - -	2.4 3.5 2.4 <b>Ifat</b> <b>Ast</b> - - - (OH-bih <b>Ast</b> 0.0 - 0.3 <b>Iyen</b> 8 <b>S</b> 1.3 <b>Spi</b> (	.385 .438 .385 <b>F6%</b> - - - - m OH-k F6% .000 .296 .296 .330 .296 .330 .296 .565 .663 <b>F</b> 6%	.312 .414 .312 <b>3FG%</b> - - - <b>ay-kay</b> ) <b>3FG%</b> .000 - - .286 .182 .286 <b>3FG%</b> .286 <b>3FG%</b> .286	.825 .818 .825 FT%  - - - .000 - .000 - .000 FT% .667 .667 .667 .667 .667 .667	<ul> <li>Consensus top-100 national recruit, ranked as high as No. 75 nationally in 2018 recruiting class</li> <li>Started last 5 games after Clark injury, averaging 13.2 points, 4.0 assists and 1.2 steals in 29.6 mpg</li> <li>Had 19 points (14 in 2nd haft), 5 assists and 3 steals in 29 minutes of win over No.8 Texas Tech (1/19)</li> <li>2 time All-State selection at Riverside, helped team win 3 state titles, including first as 8th grader in 2014</li> <li>From same hometown as former Baylor stars Tweety Carter and Rico Gathers</li> <li>G/F • 6.6.9 • 2100 • Fr. • Magnolia, Texas</li> <li>Freshman walk on wing from Magnolia High School, remains eligible to redshirt this season</li> <li>Scored 2.066 points during prep career, becoming Magnolia's all-time leading scorer</li> <li>Named 2018 District 20-5A Offensive MVP after averaging 25.5 points and 8.0 rebounds</li> <li>3 time first-team All-District 20-5A honoree and 2-time TABC All-Region selection</li> <li>Holds MHS record for single-game scoring with 45-point game</li> <li>G • 6.0 • 225 • Jr. • Las Vegas, Nev.</li> <li>Junior walk-on guard, played 3 seasons on BU foothall team, switched to MBB after 2017 FB season</li> <li>Has come off bench to play in 4 games this season, totaling 9 minutes of action</li> <li>Saw action in 7 games during 2017 FB basketball season, posting 3 points and 3 assists in 21 minutes</li> <li>Played in 5 footbal games over 2016 F1 reasons as running back and kick returner</li> <li>Won 5 state titles at Bishop Gorman HS, 3 in basketball and 2 in football</li> <li>G/F • 6.9 • 2400 • Sco. • Scan Antonio, Texas</li> <li>Led WHS to 36-4 in 2017-18, playing with Xavier's Keonte Kennedy and Texas' Brock Cunningham</li> <li>F • 6.9 • 2400 • So. • San Antonio, Texas</li> <li>Led WHS to 36-4 in 2017-18, playing with Xavier's Keonte Kennedy and Texas' Brock Cunningham</li> <li>F • 6.9 • 2400 • So. • San Antonio, Texas</li> <li>Led WHS to 36-4 in 2017-18,</li></ul>
aylor Broadcast Notes	12 13 15 24 25 33		SEA B12 CAR Ja SEA B12 CAR Ob SEA B12 CAR Ma SEA B12 CAR SEA B12 CAR Tri SEA B12 CAR	MIN 22.9 26.3 22.9 CKS MIN - - - - - - - - - - - - - - - - - - -	PTS 8.3 10.5 8.3 10.5 8.3 PTS - - - 0.0 - 0.3 PTS 14.6 17.0 9.1 ie G PTS	REB 2.3 2.8 2.3 <b>MO</b> REB - - - <b>P</b> <b>REB</b> 0.0 - 0.2 <b>REB</b> 0.0 - 0.2 <b>REB</b> 2.3 1.3 2.3 2.3 <b>REB</b> 6.3 5.0 5.0 <b>REB</b>	2.4 3.5 2.4 <b>Ffat</b> Ast 0.0 - 0.3 <b>(OH-bih</b> Ast 0.0 - 0.3 <b>(VCH</b> Bast 0.8 0.5 0.8 <b>(Casterior)</b> BLK Spic BLK	.385 .438 .385 <b>FG%</b> - - - - - - - - - - - - - - - - - - -	.312 .414 .312 <b>3FG%</b> .000  .091 <b>3FG%</b> .286 .182 .286 <b>3FG%</b> <b>3FG%</b>	.825 .818 .825 FT% .000  .000 FT% .667 .667 .667 .667 .667 .667 .667	<ul> <li>Consensus top-100 national recruit, ranked as high as No. 75 nationally in 2018 recruiting class</li> <li>Started 1ast 5 games after Clark injury, averaging 13.2 points, 4.0 assists and 1.2 steals in 28.6 mpg</li> <li>Had 19 points (14 in 2nd half), 5 assists and 3 steals in 29 minutes of win over No. 8 Texas Tech (1/19)</li> <li>Zime All State selection at Riverside, helped team win 3 state titles, including first as 8th grader in 2014</li> <li>From same hometown as former Baylor stars Tweety Carter and Rico Gathers</li> <li>G/F • 6.6.6 • 2100 • Fr. • Magnolia, Texas</li> <li>Freshman walk-on wing from Magnolia High School, remains eligible to redshirt this season</li> <li>Scored 2,066 points during prep career, becoming Magnolia's all-time leading scorer</li> <li>Named 2018 District 20-5A Offensive MVP after averaging 25.5 points and 8.0 rebounds</li> <li>3 time first-team All-District 20-5A honoree and 2-time TABC All-Region selection</li> <li>Holds MHS record for single-game scoring with 45-point game</li> <li>G • 6-0 • 2255 • Jr. • Las Veggas, Nev.</li> <li>Junior wall-on guard, played 3 seasons on BU football team, switched to MBB after 2017 FB season</li> <li>Has come off bench to play in 4 games this season, posting 3 points and 3 asists in 21 minutes</li> <li>Played in 5 footbal games over 2016-17 seasons as running back and kick returner</li> <li>Won 5 state titles at Bishop Gorman HS, 3 in basketball seanon, posting 3 points and 3 asists in 21 minutes</li> <li>Freshman wing with length, range and ability to create his own shot off the dribble</li> <li>Had solid floor game with 9 pts, 5 rebs, 3 asts, 2 blks, 1 st in 22 minutes off bench vs. Alabama (1/26)</li> <li>Scored 17, points (5-04 shooting in just 14 minutes off bench vs. Akabama (1/26)</li> <li>Gereen for wastir's Westlake High School, ranked anong top-100 creatir saintamality in 2018 class</li> <li>Led wHS to 36-4 in 2017-18, playing with Xavier's Keo</li></ul>
<b>Baylor Broadcast Notes</b>	12 13 15 24 25 33		SEA B12 CAR Ja SEA B12 CAR Ob SEA B12 CAR Ma SEA B12 CAR Tri SEA B12 CAR Tri SEA B12 CAR	MIN 22.9 26.3 22.9 Cks MIN - - - - - - - - - - - - - - - - - - -	PTS 8.3 10.5 8.3 PTS - - - - 0.0 PTS 0.0 - 0.3 PTS 0.0 - 0.3 <b>(EWW</b> PTS 5.5 4.0 5.5 4.0 5.5 4.0 5.5 14.6 17.0 9.1 <b>(EWW</b> ) 9.1 <b>(EWW</b> ) 9.1 <b></b>	REB 2.3 2.8 2.3 <b>MO1</b> REB - - - - <b>REB</b> 0.0 - 0.2 <b>REB</b> 0.0 - 0.2 <b>REB</b> 2.3 1.3 2.3 <b>REB</b> 6.3 5.0 <b>S.0</b> <b>S.0</b> <b>S.0</b> <b>S.0</b> <b>S.0</b> <b>S.0</b> <b>S.0</b> <b>S.0</b> <b>S.0</b> <b>S.0</b> <b>S.0</b> <b>S.0</b> <b>S.0</b> <b>S.0</b> <b>S.0</b> <b>S.0</b> <b>S.0</b> <b>S.0</b> <b>S.0</b> <b>S.0</b> <b>S.0</b> <b>S.0</b> <b>S.0</b> <b>S.0</b> <b>S.0</b> <b>S.0</b> <b>S.0</b> <b>S.0</b> <b>S.0</b> <b>S.0</b> <b>S.0</b> <b>S.0</b> <b>S.0</b> <b>S.0</b> <b>S.0</b> <b>S.0</b> <b>S.0</b> <b>S.0</b> <b>S.0</b> <b>S.0</b> <b>S.0</b> <b>S.0</b> <b>S.0</b> <b>S.0</b> <b>S.0</b> <b>S.0</b> <b>S.0</b> <b>S.0</b> <b>S.0</b> <b>S.0</b> <b>S.0</b> <b>S.0</b> <b>S.0</b> <b>S.0</b> <b>S.0</b> <b>S.0</b> <b>S.0</b> <b>S.0</b> <b>S.0</b> <b>S.0</b> <b>S.0</b> <b>S.0</b> <b>S.0</b> <b>S.0</b> <b>S.0</b> <b>S.0</b> <b>S.0</b> <b>S.0</b> <b>S.0</b> <b>S.0</b> <b>S.0</b> <b>S.0</b> <b>S.0</b> <b>S.0</b> <b>S.0</b> <b>S.0</b> <b>S.0</b> <b>S.0</b> <b>S.0</b> <b>S.0</b> <b>S.0</b> <b>S.0</b> <b>S.0</b> <b>S.0</b> <b>S.0</b> <b>S.0</b> <b>S.0</b> <b>S.0</b> <b>S.0</b> <b>S.0</b> <b>S.0</b> <b>S.0</b> <b>S.0</b> <b>S.0</b> <b>S.0</b> <b>S.0</b> <b>S.0</b> <b>S.0</b> <b>S.0</b> <b>S.0</b> <b>S.0</b> <b>S.0</b> <b>S.0</b> <b>S.0</b> <b>S.0</b> <b>S.0</b> <b>S.0</b> <b>S.0</b> <b>S.0</b> <b>S.0</b> <b>S.0</b> <b>S.0</b> <b>S.0</b> <b>S.0</b> <b>S.0</b> <b>S.0</b> <b>S.0</b> <b>S.0</b> <b>S.0</b> <b>S.0</b> <b>S.0</b> <b>S.0</b> <b>S.0</b> <b>S.0</b> <b>S.0</b> <b>S.0</b> <b>S.0</b> <b>S.0</b> <b>S.0</b> <b>S.0</b> <b>S.0</b> <b>S.0</b> <b>S.0</b> <b>S.0</b> <b>S.0</b> <b>S.0</b> <b>S.0</b> <b>S.0</b> <b>S.0</b> <b>S.0</b> <b>S.0</b> <b>S.0</b> <b>S.0</b> <b>S.0</b> <b>S.0</b> <b>S.0</b> <b>S.0</b> <b>S.0</b> <b>S.0</b> <b>S.0</b> <b>S.0</b> <b>S.0</b> <b>S.0</b> <b>S.0S.0</b> <b>S.0</b> <b>S.0</b> <b>S.0</b> <b>S.0</b> <b>S.0</b> <b>S.0</b> <b>S.0</b> <b>S.0</b> <b>S.0</b> <b>S.0</b> <b>S.0</b> <b>S.0</b> <b>S.0</b> <b>S.0</b> <b>S.0</b> <b>S.0</b> <b>S.0</b> <b>S.0</b> <b>S.0</b> <b>S.0</b> <b>S.0</b> <b>S.0</b> <b>S.0</b> <b>S.0</b> <b>S.0</b> <b>S.0</b> <b>S.0</b> <b>S.0</b> <b>S.0</b> <b>S.0</b> <b>S.0</b> <b>S.0</b> <b>S.0</b> <b>S.0</b> <b>S.0</b> <b>S.0</b> <b>S.0</b> <b>S.0</b> <b>S.0</b> <b>S.0</b> <b>S.0</b> <b>S.0</b> <b>S.0</b> <b>S.0</b> <b>S.0</b> <b>S.0</b> <b>S.0</b> <b>S.0</b> <b>S.0</b> <b>S.0</b> <b>S.0</b> <b>S.0</b> <b>S.0</b> <b>S.0</b> <b>S.0</b> <b>S.0</b> <b>S.0</b> <b>S.0</b> <b>S.0</b> <b>S.0</b> <b>S.0</b> <b>S.0</b> <b>S.0</b> <b>S.0</b> <b>S.0</b> <b>S.0</b> <b>S.0</b> <b>S.0</b> <b>S.0</b> <b>S.0</b> <b>S.0</b> <b>S.0</b> <b>S.0</b> <b>S.0</b> <b>S.0</b> <b>S.0</b> <b>S.0</b> <b>S.0</b> <b>S.0</b> <b>S.0</b> <b>S.0</b> <b>S.0</b> <b>S.0</b> <b>S.0</b> <b>S.0</b> <b>S.0</b> <b>S.0</b> <b>S.0</b> <b>S.0</b> <b>S.0</b> <b>S.0</b> <b>S.0</b> <b>S.0</b> <b>S.0</b> <b>S.0</b> <b>S.0</b> <b>S.0</b> <b>S.0</b> <b>S.0</b> <b>S.0</b> <b>S.0</b> <b>S.0</b> <b>S.0</b> <b>S.0</b> <b>S.0</b> <b>S.0</b> <b>S.0</b> <b>S.0</b> <b>S.0</b> <b>S.0</b> <b>S.0</b> <b>S.0</b> <b>S.0</b> <b>S.0</b> <b>S.0</b> <b>S.0</b> <b>S.0</b> <b>S.0</b> <b>S.0</b> <b>S.0</b> <b>S.0</b> <b>S.0</b> <b>S.0</b> <b>S.0</b> <b>S.0</b> <b>S.0S.0</b> <b>S.0</b> <b>S.0S.0S.0S.0S.0S.0S.0S.0</b>	2.4 3.5 2.4 <b>Ifat</b> <b>Ast</b> 0.0 - 0.3 <b>Iyet</b> <b>Ast</b> 0.8 0.5 0.8 <b>Iyet</b> <b>Ast</b> 0.8 <b>Spii</b> <b>BLK</b> 2.4 0.5 1.3 <b>Spii</b> <b>BLK</b> 0.4 0.3	.385 .438 .385 <b>FG%</b> - - - - - - - - - - - - - - - - - - -	.312 .414 .312 <b>3FG%</b> .000 - .091 <b>3FG%</b> .286 .182 .286 <b>3FG%</b> .250 .000 .273 <b>3FG%</b> .000 .000	.825 .818 .825 FT% .000 - .000 FT% .667 .667 .667 .667 .667 .667 .661 FT% .750 1.000	<ul> <li>Consensus top-100 national recruit, ranked as high as No. 75 nationally in 2018 recruiting class</li> <li>Started 1ast 5 games after Clark injury, averaging 13.2 points, 4.0 assists and 1.2 steals in 29.6 mpg</li> <li>Had 19 points (14 in 2nd half), 5 assists and 3 steals in 29 minutes of win over No. 8 Texas Tech (1/19)</li> <li>Zime All State selection at Riverside, helped team win 3 state titles, including first as 8th grader in 2014</li> <li>From same hometown as former Baylor stars Tweety Carter and Rico Gathers</li> <li>G/F • 6.6.6 • 2100 • Fr. • Magnolia, Texas</li> <li>Freshman walk-on wing from Magnolia High School, remains eligible to redshirt this season</li> <li>Scored 2,066 points during prep career, becoming Magnolia's all-time leading scorer</li> <li>Named 2018 District 20-5A Offensive MVP after averaging 25.5 points and 8.0 rebounds</li> <li>3 time first-team All-District 20-5A honoree and 2-time TABC All-Region selection</li> <li>Holds MHS record for single-game scoring with 45-point game</li> <li>G • 6-0 • 225 • Jr. • Las Veggas, Nev.</li> <li>Junior wall-on guard, played 3 seasons on BU football team, switched to MBB after 2017 FB season</li> <li>Has come off bench to play in 4 games this season, posting 3 points and 3 asists in 21 minutes</li> <li>Played in 5 footbal games over 2016-17 seasons as running back and kick returner</li> <li>Won 5 state titles at Bishop Gorman HS, 3 in basketball saaon, posting 3 points and 3 asists in 21 minutes</li> <li>Freshman wing with length, range and ability to create his own shot off the dribble</li> <li>Had solid floor game with 9 pts, 5 rebs, 3 asts, 2 blks, 1 st in 22 minutes off bench vs. Alabama (1/26)</li> <li>Scorred 17 points (5-6/9 shooting in just 14 minutes off bench vs. Alabama (1/26)</li> <li>Gerre 1/7 points (40 pal pet, [46 p</li></ul>
<b>Baylor Broadcast Notes</b>	12 13 15 24 25 33		SEA B12 CAR JA SEA B12 CAR Ob SEA B12 CAR Ma SEA B12 CAR Tri SEA B12 CAR Tri SEA B12 CAR	MIN 22.9 26.3 22.9 <b>Cks</b> MIN - - - - - - - <b>im</b> NIN 2.3 - 2.7 <b>tth</b> NIN 12.4 8.7 12.4 <b>sta</b> MIN 2.3 - 2.7 <b>tth</b> 12.4 <b>sta</b> MIN 2.3 - 2.7 <b>tth</b> 12.4 <b>s</b> 2.5 2.7 <b>s</b> 2.7 <b>s</b> 2.7 <b>s</b> 2.7 <b>s</b> 2.7 <b>s</b> 2.7 <b>s</b> 2.7 <b>s</b> 2.7 <b>s</b> 2.7 <b>s</b> 2.7 <b>s</b> 2.7 <b>s</b> 2.7 <b>s</b> 2.7 <b>s</b> 2.7 <b>s</b> 2.7 <b>s</b> 2.7 <b>s</b> 2.7 <b>s</b> 2.7 <b>s</b> 2.7 <b>s</b> 2.7 <b>s</b> 2.7 <b>s</b> 2.7 <b>s</b> 2.7 <b>s</b> 2.7 <b>s</b> 2.7 <b>s</b> 2.7 <b>s</b> 2.7 <b>s</b> 2.7 <b>s</b> 2.7 <b>s</b> 2.7 <b>s</b> 2.7 <b>s</b> 2.7 <b>s</b> 2.7 <b>s</b> 2.7 <b>s</b> 2.7 <b>s</b> 2.7 <b>s</b> 2.7 <b>s</b> 2.7 <b>s</b> 2.7 <b>s</b> 2.7 <b>s</b> 2.7 <b>s</b> 2.7 <b>s</b> 2.7 <b>s</b> 2.4 <b>s</b> 2.2 <b>s</b> 2.7 <b>s</b> 2.7 <b>s</b> 2.7 <b>s</b> 2.7 <b>s</b> 2.7 <b>s</b> 2.7 <b>s</b> 2.7 <b>s</b> 2.7 <b>s</b> 2.7 <b>s</b> 2.7 <b>s</b> 2.7 <b>s</b> 2.7 <b>s</b> 2.7 <b>s</b> 2.7 <b>s</b> 2.7 <b>s</b> 2.7 <b>s</b> 2.7 <b>s</b> 2.7 <b>s</b> 2.7 <b>s</b> 2.7 <b>s</b> 2.4 <b>s</b> 2.7 <b>s</b> 2.7 <b>s</b> 2.7 <b>s</b> 2.7 <b>s</b> 2.7 <b>s</b> 2.7 <b>s</b> 2.7 <b>s</b> 2.7 <b>s</b> 2.7 <b>s</b> 2.7 <b>s</b> 2.7 <b>s</b> 2.7 <b>s</b> 2.7 <b>s</b> 2.7 <b>s</b> 2.7 <b>s</b> 2.7 <b>s</b> 2.7 <b>s</b> 2.7 <b>s</b> 2.7 <b>s</b> 2.7 <b>s</b> 2.7 <b>s</b> 2.7 <b>s</b> 2.7 <b>s</b> 2.7 <b>s</b> 2.7 <b>s</b> 2.7 <b>s</b> 2.7 <b>s</b> 2.7 <b>s</b> 2.7 <b>s</b> 2.7 <b>s</b> 2.7 <b>s</b> 2.7 <b>s</b> 2.7 <b>s</b> 2.7 <b>s</b> 2.7 <b>s</b> 2.7 <b>s</b> 2.7 <b>s</b> 2.7 <b>s</b> 2.7 <b>s</b> 2.7 <b>s</b> 2.7 <b>s</b> 2.7 <b>s</b> 2.7 <b>s</b> 2.7 <b>s</b> 2.7 <b>s</b> 2.7 <b>s</b> 2.7 <b>s</b> 2.7 <b>s</b> 2.7 <b>s</b> 2.7 <b>s</b> 2.7 <b>s</b> 2.7 <b>s</b> 2.7 <b>s</b> 2.7 <b>s</b> 2.7 <b>s</b> 2.7 <b>s</b> 2.7 <b>s</b> 2.7 <b>s</b> 2.7 <b>s</b> 2.7 <b>s</b> 2.7 <b>s</b> 2.7 <b>s</b> 2.7 <b>s</b> 2.7 <b>s</b> 2.7 <b>s</b> 2.7 <b>s</b> 2.7 <b>s</b> 2.7 <b>s</b> 2.7 <b>s</b> 2.7 <b>s</b> 2.7 <b>s</b> 2.7 <b>s</b> 2.7 <b>s</b> 2.7 <b>s</b> 2.7 <b>s</b> 2.7 <b>s</b> 2.7 <b>s</b> 2.7 <b>s</b> 2.7 <b>s</b> 2.7 <b>s</b> 2.7 <b>s</b> 2.7 <b>s</b> 2.7 <b>s</b> 2.7 <b>s</b> 2.7 <b>s</b> 2.7 <b>s</b> 2.7 <b>s</b> 2.7 <b>s</b> 2.7 <b>s</b> 2.7 <b>s</b> 2.7 <b>s</b> 2.7 <b>s</b> 2.7 <b>s</b> 2.7 <b>s</b> 2.7 <b>s</b> 2.7 <b>s</b> 2.7 <b>s</b> 2.7 <b>s</b> 2.7 <b>s</b> 2.7 <b>s</b> 2.7 <b>s</b> 2.7 <b>s</b> 2.7 <b>s</b> 2.7 <b>s</b> 2.7 <b>s</b> 2.7 <b>s</b> 2.7 <b>s</b> 2.7 <b>s</b> 2.7 <b>s</b> 2.7 <b>s</b> 2.7 <b>s</b> 2.7 <b>s</b> 2.7 <b>s</b> 2.7 <b>s</b> 2.7 <b>s</b> 2.7 <b>s</b> 2.7 <b>s</b> 2.7 <b>s</b> 2.7 <b>s</b> 2.7 <b>s</b> 2.7 <b>s</b> 2.7 <b>s</b> 2.7 <b>s</b> 2.7 <b>s</b> 2.7 <b>s</b> 2.7 <b>s</b> 2.7 <b>s</b> 2.7 <b>s</b> 2.7 <b>s</b> 2.7 <b>s</b> 2.7 <b>s</b> 2.7 <b>s</b> 2.7 <b>s</b> 2.7 <b>s</b> 2.7 <b>s</b> 2.7 <b>s</b> 2.7 <b>s</b> <b>s</b> 2.7 <b>s</b> 2.7 <b>s</b> <b>s</b> <b>s</b> <b>s</b> <b>s</b> <b>s</b> <b>s</b> <b>s</b> <b>s</b> <b>s</b>	PTS 8.3 10.5 8.3 PTS PTS 0.0 - - 0.3 PTS 5.5 4.0 5.5 4.0 5.5 8.3 0 PTS 14.6 17.0 9.1 PTS 14.6 17.0 9.1 1 ie G PTS 3.0 3.5 3.0	REB         2.3           2.8         2.3           2.8         2.3           MOI	2.4 3.5 2.4 <b>Ffat</b> <b>Ast</b> 0.0 - 0.3 <b>OPEN</b> <b>Ast</b> 0.8 0.5 0.8 <b>OPEN</b> <b>Ast</b> 0.8 0.5 0.8 <b>C</b> <b>BLK</b> 0.4 0.3 0.4 0.3 0.4 0.3 0.4	.385 .438 .385 FG% - - - - .083 MOH-k FG% .000 - .083 MOH-k FG% .330 .296 .330 .296 .330 .296 .330 .296 .330 FG% .522 .375 .522	.312 .414 .312 <b>3FG%</b> - - - <b>ay-kay</b> ) <b>3FG%</b> .000 - - .286 <b>3FG%</b> .286 <b>3FG%</b> .286 <b>3FG%</b> .000 .273 <b>3FG%</b> .000 .273	.825 .818 .825 FT% _ _ _ _ _ .000 - .000 - .000 - .000 .667 .667 .667 .667 .667 .667 .667	<ul> <li>Consensus top-100 national recruit, ranked as high as No. 75 nationally in 2018 recruiting class</li> <li>Started last 5 games after Clark injury, averaging 13.2 points, 4.0 assists and 1.2 steals in 29.6 mpg</li> <li>Had 19 points (14 in 2nd half), 5 assists and 3 steals in 29 minutes of win over No. 8 Texas Tech (1/19)</li> <li>Zime AllState selection at Riverside, helped team win 3 state titles, including first as 8th grader in 2014</li> <li>From same hometown as former Baylor stars Tweety Carter and Rico Gathers</li> <li>G/F • 6.6.6 • 2100 • Fr. • Magnolia, Texas</li> <li>Freshman walk on wing from Magnolia High School, remains eligible to redshirt this season</li> <li>Scored 2.066 points during prep career, becoming Magnolia's all-time leading scorer</li> <li>Named 2018 District 20-5A Offensive MVP after averaging 25.5 points and 8.0 rebounds</li> <li>3 time first-team All-District 20-5A honoree and 2-time TABC All-Region selection</li> <li>Holds MHS record for single-game scoring with 45-point game</li> <li>G • 6.0 • 2255 • Jr. • Las Veggas, Nev.</li> <li>Junior walk-on guard, played 3 seasons on BU foothall team, switched to MBB after 2017 FB season</li> <li>Has come off bench to play in 4 games this season, posting 3 points and 3 assists in 21 minutes</li> <li>Played in 5 foothal games over 2016 17 reseasons ar numing back and kick returner</li> <li>Won 5 state titles at Bishop Gorman HS, 3 in basketball season, posting 3 points and 3 assists in 21 minutes</li> <li>Played in 9 parts, for 3 stas, 2 blks, 1 st in 22 minutes of Honch Na. Alabama (1/26)</li> <li>Scored 17 points (5-6/9 shooting) in just 14 minutes off bench in Big 12 opener at TCU (1/5)</li> <li>4-star recruit from Austir's Westlake High School, ranked among top-100 recruits nationally in 2018 class</li> <li>Led WHS to 36-4 in 2017-18, playing with Xavier's Keonte Kennedy and Texas' Brock Cunningham</li> <li>F • 6.9 • 240 • So. • San Antonio, Texas&lt;</li></ul>

Director of Video Operations: Ty Beard Associate Director of Operations & Recruiting: Aditya Malhotra Athletic Trainer: David Chandler Special Assistant & Director of Player Personnel: Jared Nuness Director of Basketball Operations: Bill Peterson Strength Coach: Charlie Melton