

SCORE BY QUARTERS

| Team | 1st | 2nd | 3rd | 4th | Total |
|--------|-----|-----|-----|-----|-------|
| TCU | 7 | 7 | 6 | 9 | 29 |
| Baylor | 7 | 7 | 0 | 14 | 28 |

SCORING SUMMARY

| Qtr | Time | Scoring Play | V-H |
|-----|-------|---|-------|
| 1st | 09:15 | BU - #28 Q.Jones 10 yd rush (#95 J.Mayers kick), 11-76, 05:45 | 0-7 |
| 1st | 01:20 | TCU - #15 M.Duggan 7 yd rush (#39 G.Kell kick), 7-72, 03:36 | 7-7 |
| 2nd | 12:05 | BU - #87 K.Johnson 2 yd rush (#95 J.Mayers kick), 9-75, 04:15 | 7-14 |
| 2nd | 09:00 | TCU - #33 K.Miller 2 yd rush (#39 G.Kell kick), 5-90, 03:05 | 14-14 |
| 3rd | 05:34 | TCU - #27 G.Henderson 26 yd pass from #15 M.Duggan (#39 G.Kell kick missed), 3-51, 01:01 | 20-14 |
| 4th | 14:54 | BU - #87 K.Johnson 12 yd pass from #12 B.Shapen (#95 J.Mayers kick), 10-77, 05:40 | 20-21 |
| 4th | 09:47 | BU - #29 R.Reese 1 yd rush (#95 J.Mayers kick), 5-84, 02:02 | 20-28 |
| 4th | 02:07 | TCU - #3 E.Demercado 3 yd rush (#3 E.Demercado pass from #15 M.Duggan failed), 11-90, 04:41 | 26-28 |
| 4th | 00:00 | TCU - #39 G.Kell 40 yd FG, 9-46, 01:34 | 29-28 |

TIME DETAILS

Kickoff time: 11:10 AM End of Game: 02:13 PM Total elapsed: 03:03

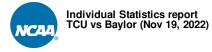
OFFICIALS

Referee: Scott Campbell Umpire: Rick Podraza Linesman: Andy Warner Line judge: Keith Garmond Back judge: Tyree Walton Field judge: Scott Gaines Side judge: Mario Seneca Center judge: Corey Long Replay Official: Jeff Hansen

WEATHER

Weather: Cloudy 39 F Wind: North 9 mph





FULL GAME

| RUSHING | No. | Gain | Loss | Net | TD | Lg | Avg |
|-----------------|-----|------|------|-----|----|----|------|
| Max Duggan | 8 | 50 | 0 | 50 | 1 | 21 | 6.2 |
| Kendre Miller | 10 | 41 | 0 | 41 | 1 | 10 | 4.1 |
| Emari Demercado | 8 | 26 | 0 | 26 | 1 | 8 | 3.2 |
| TEAM | 1 | 0 | 2 | -2 | 0 | 0 | -2.0 |
| Totals: | 27 | 117 | 2 | 115 | 3 | 21 | 4.3 |

| PASSING | | | C-A | -I | Yds | - | ΓD | L | ong | S | ack |
|---------------------|-----|------|------|-----|-------|-----|------|----|-------|-----|------|
| Max Duggan | | | 24-3 | 5-1 | 327 | | 1 | | 77 | | 0 |
| TEAM | | | 0-1 | -0 | 0 | | 0 | | 0 | | 0 |
| | Tot | als: | 24-3 | 6-1 | 327 | | 1 | | 77 | | 0 |
| RECEIVING | | | TAR | No. | Ya | ds | YA | AC | TD | L | ong |
| Taye Barber | | | 6 | 5 | 1(|)8 | 4 | 6 | 0 | | 77 |
| Savion Williams | | | 6 | 4 | 5 | 4 | 1 | 0 | 0 | | 22 |
| Quentin Johnston | | | 7 | 4 | 4 | 8 | 1 | 3 | 0 | | 39 |
| Gunnar Henderson | | | 3 | 3 | 5 | 2 | 6 | 3 | 1 | | 26 |
| Trent Battle | | | 2 | 2 | 2 | 0 | 2 | 4 | 0 | | 10 |
| Kendre Miller | | | 2 | 2 | 1 | 4 | 1 | 2 | 0 | | 13 |
| Emari Demercado | | | 3 | 2 | 6 | 3 | 1 | 7 | 0 | | 7 |
| Jared Wiley | | | 1 | 1 | 1 | 5 | 2 | 2 | 0 | | 15 |
| Blair Conwright | | | 4 | 1 | 1 | 0 | - | 1 | 0 | | 10 |
| Geor'quarius Spivey | | | 1 | 0 | (|) | (|) | 0 | | 0 |
| | Tot | als: | 35 | 24 | 32 | 27 | 13 | 31 | 1 | | 77 |
| PUNTING | | | No. | Yds | Av | g | Lo | ng | In2 | D | тв |
| Jordy Sandy | | | 5 | 180 | 36 | .0 | 4 | 3 | 3 | | 0 |
| | Tot | als: | 5 | 180 | 36 | .0 | 4 | 3 | 3 | | 0 |
| RETURNS | | Pun | t | | Kick | off | | | Inter | cep | ot |
| | No | Yds | s Lg | No | Yd | s | Lg | N | o Yo | ls | Lg |
| Taye Barber | 3 | 21 | 12 | 0 | 0 | | 0 | 0 | (|) | 0 |
| Emari Demercado | 0 | 0 | 0 | 1 | 20 | | 20 | 0 | C |) | 0 |
| Bud Clark | 0 | 0 | 0 | 0 | 0 | | 0 | 1 | (|) | 0 |
| Totals: | 3 | 21 | 12 | 1 | 20 |) | 20 | 1 | 0 |) | 0 |
| FIELD GOALS | | • | Qtr | 1 | Гime | | Dis | st | R | esi | ılt |
| Griffin Kell | | | 4th | (| 00:00 | | 40 |) | G | OC | D |
| KICKOFFS | | | No. | Ya | ards | | Avg | | тв | | ОВ |
| Luke Laminack | | | 5 | 3 | 305 | | 61.0 |) | 1 | | 0 |
| ALL-PURPOSE | | | Rush | R | cv I | ٢R | P | R | IR | Т | otal |
| Taye Barber | | | 0 | 1(| 08 | 0 | 2 | 1 | 0 | 1 | 29 |
| Kendre Miller | | | 41 | 1 | 4 | 0 | 0 |) | 0 | | 55 |
| Savion Williams | | | 0 | 5 | 4 | 0 | C |) | 0 | | 54 |
| Emari Demercado | | | 26 | 6 | 6 | 20 | 0 |) | 0 | | 52 |
| FUMBLES | | | | | | | | | | | |

FUMBLES TCU - None

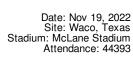
Baylor - Monaray Baldwin 1-0

BAYLOR

| RUSHING | | No. | Gain | Loss | Net | TD | Lg | Avg |
|-----------------|---------|-----|-------|------|-----|-----|----|------|
| Craig Williams | | 19 | 119 | 7 | 112 | 0 | 20 | 5.9 |
| Richard Reese | | 10 | 61 | 5 | 56 | 1 | 27 | 5.6 |
| Qualan Jones | | 5 | 32 | 2 | 30 | 1 | 15 | 6.0 |
| Blake Shapen | | 7 | 30 | 10 | 20 | 0 | 9 | 2.9 |
| Monaray Baldwin | | 3 | 10 | 0 | 10 | 0 | 4 | 3.3 |
| Dillon Doyle | | 1 | 2 | 0 | 2 | 0 | 2 | 2.0 |
| Kelsey Johnson | | 1 | 2 | 0 | 2 | 1 | 2 | 2.0 |
| | Totals: | 46 | 256 | 24 | 232 | 3 | 27 | 5.0 |
| PASSING | | C | -A-I | Yds | TD | Lon | g | Sack |
| Blake Shapen | | 21 | -30-1 | 269 | 1 | 74 | | 1 |
| | Totals: | 21 | -30-1 | 269 | 1 | 74 | | 1 |

| RECEIVING | | | TAR | No. | Yards | YA | C | TD | Long |
|-----------------|-----|------|------|-----|---------|-----|----|-------|------|
| Monaray Baldwin | | | 10 | 6 | 123 | 7 | 4 | 0 | 74 |
| Josh Cameron | | | 3 | 3 | 68 | 1 | 5 | 0 | 42 |
| Kelsey Johnson | | | 5 | 3 | 30 | 1 | 2 | 1 | 12 |
| Craig Williams | | | 3 | 3 | 5 | ę |) | 0 | 6 |
| Hal Presley | | | 2 | 1 | 15 | 0 |) | 0 | 15 |
| Cameron Bonner | | | 1 | 1 | 13 | 0 |) | 0 | 13 |
| Ben Sims | | | 2 | 1 | 4 | 0 |) | 0 | 4 |
| Qualan Jones | | | 2 | 1 | 4 | 0 |) | 0 | 4 |
| Richard Reese | | | 1 | 1 | 4 | ε | 3 | 0 | 4 |
| Dillon Doyle | | | 1 | 1 | 3 | 1 | | 0 | 3 |
| | Tot | als: | 30 | 21 | 269 | 11 | 9 | 1 | 74 |
| PUNTING | | - | No. | Yds | Avg | Lor | ng | In20 | ТВ |
| Issac Power | | | 4 | 188 | 47.0 | 50 | C | 1 | 0 |
| | Tot | als: | 4 | 188 | 47.0 | 50 | D | 1 | 0 |
| RETURNS | | Pun | t | 1 | Kickoff | | I | Inter | cept |
| | No | Yds | : Lg | No | Yds | Lg | No | Yd | s Lg |
| Monaray Baldwin | 1 | -2 | 0 | 4 | 69 | 24 | 0 | 0 | 0 |
| Devin Neal | 0 | 0 | 0 | 0 | 0 | 0 | 1 | 0 | 0 |
| Totals: | 1 | -2 | 0 | 4 | 69 | 24 | 1 | 0 | 0 |

| FIELD GOALS | Qtr | Time | e | Dist | Re | sult |
|-------------------|------|------|----|------|-----|-------|
| John Mayers | 1st | 04:5 | 6 | 46 | MIS | SED |
| KICKOFFS | No. | Yard | s | Avg | ΤВ | OB |
| Noah Rauschenberg | 5 | 325 | | 65.0 | 4 | 0 |
| ALL-PURPOSE | Rush | Rcv | KR | PR | IR | Total |
| Monaray Baldwin | 10 | 123 | 69 | -2 | 0 | 200 |
| Craig Williams | 112 | 5 | 0 | 0 | 0 | 117 |
| Josh Cameron | 0 | 68 | 0 | 0 | 0 | 68 |
| Richard Reese | 56 | 4 | 0 | 0 | 0 | 60 |





| FULL GAME | TCU | BU |
|--------------------------------|---------|---------|
| FIRST DOWNS | 20 | 25 |
| Rushing | 6 | 13 |
| Passing | 13 | 12 |
| Penalty | 1 | 0 |
| NET YARDS RUSHING | 115 | 232 |
| Rushing Attempts | 27 | 46 |
| Average Per Rush | 4.3 | 5.0 |
| Rushing Touchdowns | 3 | 3 |
| Yards Gained Rushing | 117 | 256 |
| Yards Lost Rushing | 2 | 24 |
| NET YARDS PASSING | 327 | 269 |
| Completions-Attempts-Int | 24-36-1 | 21-30-1 |
| Average Per Attempt | 9.1 | 9.0 |
| Average Per Completion | 13.6 | 12.8 |
| Passing Touchdowns | 1 | 1 |
| TOTAL OFFENSE YARDS | 442 | 501 |
| Total offense plays | 63 | 76 |
| Average Gain Per Play | 7.0 | 6.6 |
| Fumbles: Number-Lost | 0-0 | 1-0 |
| Penalties: Number-Yards | 3-35 | 3-14 |
| PUNTS-YARDS | 5-180 | 4-188 |
| Average Yards Per Punt | 36.0 | 47.0 |
| Net Yards Per Punt | 36.4 | 45.5 |
| Inside 20 | 3 | 1 |
| 50+ Yards | 0 | 1 |
| Touchbacks | 0 | 0 |
| Fair catch | 3 | 1 |
| KICKOFF-YARDS | 5-305 | 5-325 |
| Average Yards Per Kickoff | 61.0 | 65.0 |
| Net Yards Per Kickoff | 42.2 | 43 |
| Touchbacks | 1 | 4 |
| Fair Catch Yards | 0 | 0 |
| Punt returns: Number-Yards-TD | 3-21-0 | 12-0 |
| Average Per Return | 7.0 | -2.0 |
| Kickoff returns: Number-Yds-TD | 1-20-0 | 4-69-0 |
| Average Per Return | 20.0 | 17.2 |
| Interceptions: Number-Yds-TD | 1-0-0 | 1-0-0 |
| Fumble Returns: Number-Yds-TD | 0-0-0 | 0-0-0 |
| Miscellaneous Yards | 0 | 0 |
| Possession Time | 26:02 | 33:58 |
| 1st Quarter | 04:45 | 10:15 |
| 2nd Quarter | 04:37 | 10:23 |
| 3rd Quarter | 06:25 | 08:35 |
| 4th Quarter | 10:15 | 04:45 |
| Third-Down Conversions | 4-10 | 6-14 |
| Fourth-Down Conversions | 0-0 | 2-3 |
| Red-Zone Scores-Chances | 3-3 | 4-5 |
| Touchdowns | 3-3 | 4-5 |
| Field goals | 0-3 | 0-5 |
| Sacks By: Number-Yards | 1-10 | 0-0 |
| PAT Kicks | 2-3 | 4-4 |
| 2Pts Conversions | 0-1 | 0-0 |
| Field Goals | 1-1 | 0-1 |
| Points off Turnover | 0 | 0 |
| | | |





FULL GAME

TCU

| # | Name | Solo | Ast | Total | Sacks-Yds | TFL-Yds | FF | FR-Yds | Int-Yds | BrUp | Blks | QBH |
|----|---------------------------|------|-----|-------|-----------|---------|----|--------|---------|------|------|-----|
| 28 | Millard Bradford | 6 | 1 | 7 | 0.0-0 | 0.0-0 | 0 | 0-0 | 0-0 | 1 | 0 | 0 |
| 3 | Mark Perry | 6 | 1 | 7 | 0.0-0 | 1.0-3 | 0 | 0-0 | 0-0 | 0 | 0 | 0 |
| 57 | Johnny Hodges | 4 | 3 | 7 | 0.5-5 | 1.5-6 | 0 | 0-0 | 0-0 | 0 | 0 | 0 |
| 14 | Abe Camara | 5 | 0 | 5 | 0.0-0 | 0.0-0 | 0 | 0-0 | 0-0 | 0 | 0 | 0 |
| 26 | Bud Clark | 4 | 1 | 5 | 0.0-0 | 0.0-0 | 0 | 0-0 | 1-0 | 0 | 0 | 0 |
| 1 | Tre'Vius Hodges-Tomlinson | 4 | 1 | 5 | 0.0-0 | 0.0-0 | 0 | 0-0 | 0-0 | 0 | 0 | 0 |
| 13 | Dee Winters | 4 | 1 | 5 | 0.0-0 | 1.0-4 | 0 | 0-0 | 0-0 | 0 | 0 | 0 |
| 98 | Dylan Horton | 3 | 2 | 5 | 0.5-5 | 1.5-7 | 0 | 0-0 | 0-0 | 0 | 0 | 0 |
| 19 | Shadrach Banks | 3 | 0 | 3 | 0.0-0 | 1.0-1 | 0 | 0-0 | 0-0 | 0 | 0 | 0 |
| 52 | Damonic Williams | 2 | 1 | 3 | 0.0-0 | 0.0-0 | 0 | 0-0 | 0-0 | 0 | 0 | 0 |
| 6 | Jamoi Hodge | 1 | 2 | 3 | 0.0-0 | 0.0-0 | 0 | 0-0 | 0-0 | 1 | 0 | 0 |
| 17 | Deshawn McCuin | 2 | 0 | 2 | 0.0-0 | 0.0-0 | 0 | 0-0 | 0-0 | 0 | 0 | 0 |
| 95 | Terrell Cooper | 1 | 1 | 2 | 0.0-0 | 1.0-3 | 0 | 0-0 | 0-0 | 0 | 0 | 0 |
| 4 | Namdi Obiazor | 1 | 0 | 1 | 0.0-0 | 0.0-0 | 0 | 0-0 | 0-0 | 0 | 0 | 0 |
| 91 | Tymon Mitchell | 1 | 0 | 1 | 0.0-0 | 0.0-0 | 0 | 0-0 | 0-0 | 0 | 0 | 0 |
| 2 | Kee'yon Stewart | 1 | 0 | 1 | 0.0-0 | 0.0-0 | 0 | 0-0 | 0-0 | 0 | 0 | 0 |
| 90 | Caleb Fox | 0 | 1 | 1 | 0.0-0 | 0.0-0 | 0 | 0-0 | 0-0 | 0 | 0 | 0 |
| 93 | George Ellis | 0 | 1 | 1 | 0.0-0 | 0.0-0 | 0 | 0-0 | 0-0 | 0 | 0 | 0 |
| | Totals | 48 | 16 | 64 | 1.0-10 | 7.0-24 | 0 | 0-0 | 1-0 | 2 | 0 | 0 |
| BA | (LOB | | | | | | | | | | | |

BAYLOR

| # | Name | | Solo | Ast | Total | Sacks-Yds | TFL-Yds | FF | FR-Yds | Int-Yds | BrUp | Blks | QBH |
|----|------------------|--------|------|-----|-------|-----------|---------|----|--------|---------|------|------|-----|
| 20 | Devin Lemear | | 7 | 2 | 9 | 0.0-0 | 0.0-0 | 0 | 0-0 | 0-0 | 1 | 0 | 0 |
| 3 | Mark Milton | | 6 | 1 | 7 | 0.0-0 | 0.0-0 | 0 | 0-0 | 0-0 | 1 | 0 | 0 |
| 5 | Dillon Doyle | | 1 | 6 | 7 | 0.0-0 | 0.0-0 | 0 | 0-0 | 0-0 | 1 | 0 | 1 |
| 13 | Al Walcott | | 3 | 1 | 4 | 0.0-0 | 0.0-0 | 0 | 0-0 | 0-0 | 0 | 0 | 0 |
| 19 | AJ McCarty | | 3 | 0 | 3 | 0.0-0 | 0.0-0 | 0 | 0-0 | 0-0 | 0 | 0 | 0 |
| 35 | Jackie Marshall | | 2 | 1 | 3 | 0.0-0 | 0.0-0 | 0 | 0-0 | 0-0 | 0 | 0 | 0 |
| 62 | Siaki Ika | | 1 | 2 | 3 | 0.0-0 | 0.0-0 | 0 | 0-0 | 0-0 | 0 | 0 | 1 |
| 90 | Jaxon Player | | 2 | 0 | 2 | 0.0-0 | 0.0-0 | 0 | 0-0 | 0-0 | 0 | 0 | 0 |
| 2 | Matt Jones | | 2 | 0 | 2 | 0.0-0 | 0.0-0 | 0 | 0-0 | 0-0 | 0 | 0 | 0 |
| 14 | Devin Neal | | 2 | 0 | 2 | 0.0-0 | 0.0-0 | 0 | 0-0 | 1-0 | 0 | 0 | 0 |
| 9 | TJ Franklin | | 1 | 1 | 2 | 0.0-0 | 0.0-0 | 0 | 0-0 | 0-0 | 0 | 0 | 0 |
| 96 | Cole Maxwell | | 1 | 0 | 1 | 0.0-0 | 0.0-0 | 0 | 0-0 | 0-0 | 0 | 0 | 0 |
| 12 | Alfonzo Allen | | 1 | 0 | 1 | 0.0-0 | 1.0-1 | 0 | 0-0 | 0-0 | 0 | 0 | 0 |
| 4 | Christian Morgan | | 1 | 0 | 1 | 0.0-0 | 0.0-0 | 0 | 0-0 | 0-0 | 0 | 0 | 0 |
| 16 | Mike Harris | | 1 | 0 | 1 | 0.0-0 | 0.0-0 | 0 | 0-0 | 0-0 | 0 | 0 | 0 |
| 7 | Bryson Jackson | | 1 | 0 | 1 | 0.0-0 | 0.0-0 | 0 | 0-0 | 0-0 | 0 | 0 | 0 |
| 55 | Garmon Randolph | | 0 | 1 | 1 | 0.0-0 | 0.0-0 | 0 | 0-0 | 0-0 | 0 | 0 | 0 |
| 95 | Gabe Hall | | 0 | 1 | 1 | 0.0-0 | 0.0-0 | 0 | 0-0 | 0-0 | 0 | 0 | 0 |
| | | Totals | 35 | 16 | 51 | 0.0-0 | 1.0-1 | 0 | 0-0 | 1-0 | 3 | 0 | 2 |





TCU

| Pos | ## | OFFENSE | Pos | ## | OFFENSE |
|--|---|---|---|--|---|
| WR | 1 | Johnston, Quentin | RB | 0 | Williams, Craig |
| TE | 12 | Spivey, Geor'quarius | QB | 12 | Shapen, Blake |
| QB | 15 | Duggan, Max | RB | 28 | Jones, Qualan |
| RB | 17 | Battle, Trent | WR | 34 | Cameron, Josh |
| WR | 18 | Williams, Savion | OL | 63 | Miller, Grant |
| RB | 33 | Miller, Kendre | OL | 64 | Keith, Khalil |
| OL | 56 | Ali, Alan | OL | 66 | Gall, Jacob |
| OL | 74 | Coker, Andrew | OL | 72 | Jeffery, Mose |
| OL | 77 | Coleman, Brandon | OL | 76 | Galvin, Connor |
| OL | 78 | Harris, Wes | TE | 8 | Sims, Ben |
| OL | 79 | Avila, Steve | TE | 87 | Johnson, Kelsey |
| | | | | | |
| Pos | ## | DEFENSE | Pos | ## | DEFENSE |
| Pos CB | ## 1 | DEFENSE Hodges-Tomlinson, Tre'Vius | Pos CB | ## 11 | DEFENSE Johnson, Lorando |
| | ## 1 13 | | | | |
| СВ | 1 | Hodges-Tomlinson, Tre'Vius | СВ | 11 | Johnson, Lorando |
| CB LB | 1 13 | Hodges-Tomlinson, Tre'Vius Winters, Dee | CB S | 11 13 | Johnson, Lorando Walcott, Al |
| CB LB S | 1 13 14 | Hodges-Tomlinson, Tre'Vius Winters, Dee Camara, Abe | CB S LB | 11 13 2 | Johnson, Lorando Walcott, Al Jones, Matt |
| CB LB S CB | 1 13 14 24 | Hodges-Tomlinson, Tre'Vius Winters, Dee Camara, Abe Newton, Josh | CB S LB S | 11 13 2 20 | Johnson, Lorando Walcott, Al Jones, Matt Lemear, Devin |
| CB LB S CB S | 1 13 14 24 26 | Hodges-Tomlinson, Tre'Vius Winters, Dee Camara, Abe Newton, Josh Clark, Bud | CB S LB S CB | 11 13 2 20 3 | Johnson, Lorando Walcott, Al Jones, Matt Lemear, Devin Milton, Mark |
| CB LB S CB S S S | 1 13 14 24 26 28 | Hodges-Tomlinson, Tre'Vius Winters, Dee Camara, Abe Newton, Josh Clark, Bud Bradford, Millard | CB S LB S CB LB | 11 13 2 20 3 35 | Johnson, Lorando Walcott, Al Jones, Matt Lemear, Devin Milton, Mark Marshall, Jackie |
| CB LB S CB S S S DL | 1 13 14 24 26 28 52 | Hodges-Tomlinson, Tre'Vius Winters, Dee Camara, Abe Newton, Josh Clark, Bud Bradford, Millard Williams, Damonic | CB S LB S CB LB S | 11 13 2 20 3 35 4 | Johnson, Lorando Walcott, Al Jones, Matt Lemear, Devin Milton, Mark Marshall, Jackie Morgan, Christian |
| CB LB S CB S S S DL LB | 1 13 14 24 26 28 52 57 | Hodges-Tomlinson, Tre'Vius Winters, Dee Camara, Abe Newton, Josh Clark, Bud Bradford, Millard Williams, Damonic Hodges, Johnny | CB S LB S CB LB S LB | 11 13 2 20 3 35 4 5 | Johnson, Lorando Walcott, Al Jones, Matt Lemear, Devin Milton, Mark Marshall, Jackie Morgan, Christian Doyle, Dillon |

BAYLOR

TCU

0-Conwright, Blair, 10-Biddle, Chace, 15-Foster, Josh, 17-McCuin, Deshawn, 19-Wiley, Jared, 19-Banks, Shadrach, 2-Stewart, Kee'yon, 27-McMillan, Jaionte, 27-Henderson, Gunnar, 3-Perry, Mark, 3-Demercado, Emari, 31-Sandy, Jordy, 34-Marcheselli, Zach, 39-Kell, Griffin, 4-Obiazor, Namdi, 4-Barber, Taye, 42-Matiscik, Brent, 47-Ware, Carter, 53-Lanz, John, 55-Rochester, Robby, 6-Jackson, Chase, 66-Bolticoff, Noah, 7-Hudson, Jordan, 71-Williams, Marcus, 75-Brown, Brannon, 76-Hayes, Garrett, 80-Rogers, D'Andre, 81-Curtis, Chase, 82-Honig, Alex, 86-Raymond III, Curtis, 87-Nowell, Blake, 9-Bailey, Emani, 90-Fox, Caleb, 91-Mitchell, Tymon, 93-Ellis, George, 96-Uguak, Lwal, 99-Laminack, Luke

Baylor

1-Power, Issac, 12-Allen, Alfonzo, 14-Neal, Devin, 16-Presley, Hal, 16-Harris, Mike, 19-McCarty, AJ, 23-Jenkins, Jordan, 24-Bonner, Cameron, 25-Hanspard Jr., Byron, 26-Grimes, Garrison, 27-Williams III, Tevin, 28-Bobby, Devyn, 29-Reese, Richard, 29-Noel, Romario, 31-Speaks, Griffin, 32-Jones, Carmello, 33-Williams, Will, 36-Brown, Tyrone, 38-Hamilton, Ben, 41-Miller, Brooks, 43-Yates, Gavin, 44-White, Josh, 47-Parker, Caleb, 54-Utley, Brayden, 55-Randolph, Garmon, 58-Byers, Gavin, 6-Holmes, Gavin, 65-Mazzccua, Micah, 7-Jackson, Bryson, 77-Williams, Tate, 80-Baldwin, Monaray, 81-Davidson, Jonathan, 90-Player, Jaxon, 93-Obi, Victor, 95-Mayers, John, 96-Maxwell, Cole, 97-Lanz, Cooper, 98-Ogbonnaya, Chidi, 99-Rauschenberg, Noah





| | | | Drive | Started | | Drive | Ended | Consu | med |
|------|-----|-------|-------|-----------------|-------|-------|-------------------|----------|-------|
| Team | Qtr | Spot | Time | Obtained | Spot | Time | How lost | PI - Yds | TOP |
| TCU | 1st | TCU25 | 09:15 | Kickoff | TCU30 | 08:06 | Punt | 3 - 5 | 01:09 |
| TCU | | TCU28 | 04:56 | FieldGoalMissed | BU00 | 01:20 | *TOUCHDOWN | 7 - 72 | 03:36 |
| TCU | 2nd | TCU10 | 12:05 | Kickoff | BU00 | 09:00 | *TOUCHDOWN | 5 - 90 | 03:05 |
| TCU | | TCU39 | 03:05 | Downs | BU37 | 01:37 | Punt | 5 - 24 | 01:28 |
| TCU | | TCU20 | 00:04 | Interception | TCU18 | 00:00 | End of half | 12 | 00:04 |
| TCU | 3rd | TCU25 | 15:00 | Kickoff | BU49 | 11:25 | Punt | 8 - 26 | 03:35 |
| TCU | | TCU30 | 10:29 | Punt | TCU45 | 08:40 | Interception | 4 - 15 | 01:49 |
| TCU | | TCU49 | 06:35 | Punt | BU00 | 05:34 | *TOUCHDOWN | 3 - 51 | 01:01 |
| TCU | 4th | TCU25 | 14:54 | Kickoff | TCU43 | 11:49 | Punt | 5 - 18 | 03:05 |
| TCU | | TCU25 | 09:47 | Kickoff | TCU26 | 08:52 | Punt | 3 - 1 | 00:55 |
| TCU | | TCU10 | 06:48 | Punt | BU00 | 02:07 | *TOUCHDOWN | 11 - 90 | 04:41 |
| TCU | | TCU31 | 01:34 | Punt | BU23 | 00:00 | *FIELD GOAL | 9 - 46 | 01:34 |

| тси | Q1 | Q2 | Q3 | Q4 | H1 | H2 | Total |
|------------------------|-------|-------|-------|-------|-------|-------|-------|
| Time of possession | 04:45 | 04:37 | 06:25 | 10:15 | 09:22 | 16:40 | 26:02 |
| 3rd down conversions | 0-1 | 0-1 | 1-2 | 3-6 | 0-2 | 4-8 | 4-10 |
| Average field position | TCU27 | TCU23 | TCU35 | TCU23 | TCU24 | TCU28 | TCU26 |
| 4th down conversions | 0-0 | 0-0 | 0-0 | 0-0 | 0-0 | 0-0 | 0-0 |

BAYLOR

TCU

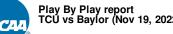
| | | | Drive St | arted | | Driv | Consumed | | | |
|------------|--------------|------|----------|--------------|-------|-------|----------|----------|----------|-------|
| Team | Qtr | Spot | Time | Obtained | Spot | Time | Но | w lost | PI - Yds | TOP |
| BU | 1st | BU24 | 15:00 | Kickoff | TCU00 | 09:15 | *TOU | CHDOWN | 11 - 76 | 05:45 |
| BU | | BU27 | 08:06 | Punt | TCU28 | 04:56 | Mis | sed FG | 8 - 45 | 03:10 |
| BU | | BU25 | 01:20 | Kickoff | TCU00 | 12:05 | *TOU | CHDOWN | 9 - 75 | 04:15 |
| BU | 2nd | BU24 | 09:00 | Kickoff | TCU39 | 03:05 | D | owns | 11 - 37 | 05:55 |
| BU | | BU13 | 01:37 | Punt | TCU11 | 00:04 | Inter | rception | 11 - 76 | 01:33 |
| BU | 3rd | BU16 | 11:25 | Punt | BU13 | 10:29 | F | Punt | 33 | 00:56 |
| BU | | BU10 | 08:40 | Interception | BU19 | 06:35 | F | Punt | 3 - 9 | 02:05 |
| BU | | BU23 | 05:34 | Kickoff | TCU00 | 14:54 | *TOU | CHDOWN | 10 - 77 | 05:40 |
| BU | 4th | BU16 | 11:49 | Punt | TCU00 | 09:47 | *TOU | CHDOWN | 5 - 84 | 02:02 |
| BU | | BU33 | 08:52 | Punt | BU40 | 06:48 | F | Punt | 3 - 7 | 02:04 |
| BU | | BU18 | 02:07 | Kickoff | BU26 | 01:34 | F | Punt | 3 - 8 | 00:33 |
| Baylor | | | | Q1 | Q2 | Q3 | Q4 | H1 | H2 | Total |
| Time of po | ossession | | | 10:15 | 10:23 | 08:35 | 04:45 | 20:38 | 13:20 | 33:58 |
| 3rd down o | conversions | i | | 2-4 | 2-4 | 1-3 | 1-3 | 4-8 | 2-6 | 6-14 |
| Average fi | eld position | | | BU25 | BU19 | BU16 | BU22 | BU23 | BU19 | BU21 |
| 4th down o | conversions | i | | 1-1 | 1-2 | 0-0 | 0-0 | 2-3 | 0-0 | 2-3 |





| | | | Drive | Started | | Drive | Consumed | | |
|------|-----|-------|-------|-----------------|-------|-------|-------------------|----------|-------|
| Team | Qtr | Spot | Time | Obtained | Spot | Time | How lost | PI - Yds | TOP |
| BU | 1st | BU24 | 15:00 | Kickoff | TCU00 | 09:15 | *TOUCHDOWN | 11 - 76 | 05:45 |
| TCU | | TCU25 | 09:15 | Kickoff | TCU30 | 08:06 | Punt | 3 - 5 | 01:09 |
| BU | | BU27 | 08:06 | Punt | TCU28 | 04:56 | Missed FG | 8 - 45 | 03:10 |
| TCU | | TCU28 | 04:56 | FieldGoalMissed | BU00 | 01:20 | *TOUCHDOWN | 7 - 72 | 03:36 |
| BU | | BU25 | 01:20 | Kickoff | TCU00 | 12:05 | *TOUCHDOWN | 9 - 75 | 04:15 |
| TCU | 2nd | TCU10 | 12:05 | Kickoff | BU00 | 09:00 | *TOUCHDOWN | 5 - 90 | 03:05 |
| BU | | BU24 | 09:00 | Kickoff | TCU39 | 03:05 | Downs | 11 - 37 | 05:55 |
| TCU | | TCU39 | 03:05 | Downs | BU37 | 01:37 | Punt | 5 - 24 | 01:28 |
| BU | | BU13 | 01:37 | Punt | TCU11 | 00:04 | Interception | 11 - 76 | 01:33 |
| TCU | | TCU20 | 00:04 | Interception | TCU18 | 00:00 | End of half | 12 | 00:04 |
| TCU | 3rd | TCU25 | 15:00 | Kickoff | BU49 | 11:25 | Punt | 8 - 26 | 03:35 |
| BU | | BU16 | 11:25 | Punt | BU13 | 10:29 | Punt | 33 | 00:56 |
| TCU | | TCU30 | 10:29 | Punt | TCU45 | 08:40 | Interception | 4 - 15 | 01:49 |
| BU | | BU10 | 08:40 | Interception | BU19 | 06:35 | Punt | 3 - 9 | 02:05 |
| TCU | | TCU49 | 06:35 | Punt | BU00 | 05:34 | *TOUCHDOWN | 3 - 51 | 01:01 |
| BU | | BU23 | 05:34 | Kickoff | TCU00 | 14:54 | *TOUCHDOWN | 10 - 77 | 05:40 |
| TCU | 4th | TCU25 | 14:54 | Kickoff | TCU43 | 11:49 | Punt | 5 - 18 | 03:05 |
| BU | | BU16 | 11:49 | Punt | TCU00 | 09:47 | *TOUCHDOWN | 5 - 84 | 02:02 |
| TCU | | TCU25 | 09:47 | Kickoff | TCU26 | 08:52 | Punt | 3 - 1 | 00:55 |
| BU | | BU33 | 08:52 | Punt | BU40 | 06:48 | Punt | 3 - 7 | 02:04 |
| TCU | | TCU10 | 06:48 | Punt | BU00 | 02:07 | *TOUCHDOWN | 11 - 90 | 04:41 |
| BU | | BU18 | 02:07 | Kickoff | BU26 | 01:34 | Punt | 3 - 8 | 00:33 |
| TCU | | TCU31 | 01:34 | Punt | BU23 | 00:00 | *FIELD GOAL | 9 - 46 | 01:34 |





R1

P2

R3

R4

R5

R6

P7 R8

P1

| N | | CU vs Baylor (Nov 19, 2022) St | Site: Waco, adium: McLane St |
|------------|---------------|--|---------------------------------|
| | | | Attendance: |
| | | 1st Quarter | |
| тси | l wins tos | ss and defers; BAY will receive; TCU will defend North end-zone. | |
| Bavl | lor drive | #99 L.Laminack kickoff 59 yards to the BU06 #80 M.Baldwin return 18 yards to the BU24, End Of Play. | |
| | BU24 | No Huddle-Shotgun #0 C.Williams rush left for 5 yards gain to the BU29 (#57 J.Hodges). | |
| | BU29 | No Huddle-Shotgun #28 Q.Jones rush right for 7 yards gain to the BU36 (#28 M.Bradford), 1ST DOWN. | |
| | BU36 | Shotgun #0 C.Williams rush middle for 6 yards gain to the BU42 (#14 A.Camara). | |
| 2-4 | BU42 | No Huddle-Shotgun #12 B.Shapen pass complete deep right to #80 M.Baldwin for 14 yards to the TCU44 (in 1ST DOWN. | #14 A.Camara), |
| 1-10 | TCU44 | 4 No Huddle-Shotgun #0 C.Williams rush right for 19 yards gain to the TCU25 (#14 A.Camara), out of bounds | . 1ST DOWN. |
| | | 5 No Huddle-Shotgun #12 B.Shapen pass complete short left to #0 C.Williams for 6 yards to the TCU19 (#57 | |
| | | B.Clark). | |
| 2-4 3-1 | | 9 No Huddle-Shotgun #12 B.Shapen rush left for 3 yards gain to the TCU16 (#1 T.Hodges-Tomlinson). 6 #0 C.Williams rush left for 0 yards to the TCU16 (#13 D.Winters). | |
| 4-1 | | 5 #5 D.Doyle rush middle for 2 yards gain to the TCU14 (#13 D.Winters), 1ST DOWN. | |
| | | 4 No Huddle-Shotgun #80 M.Baldwin rush right for 4 yards gain to the TCU10 (#14 A.Camara), out of bounds | 5. |
| 2-6 | TCU10 | 0 No Huddle-Shotgun #28 Q.Jones rush right for 10 yards gain to the TCU00 TOUCHDOWN, clock 09:15, 1S | T DOWN. |
| | TCU03 | 3 #95 J.Mayers kick attempt good (H: #1 I.Power, LS: #26 G.Grimes). | |
| | | TCU 0, Baylor 7. 11 plays. 76 yards. 05:45 | |
| | | #99 N.Rauschenberg kickoff 65 yards to the TCU00, Touchback. | |
| | | tarts at 09:15 | |
| |) TCU25 | 5 No Huddle-Shotgun #33 K.Miller rush middle for 1 yard gain to the TCU26 (#35 J.Marshall). | |
| 2-9 3-5 | | 6 No Huddle-Shotgun #15 M.Duggan pass complete short left to #1 Q.Johnston for 4 yards to the TCU30 (#5 0 Shotgun #15 M.Duggan pass incomplete short right to #1 Q.Johnston. | D.Doyle). |
| 4-5 | | 3 3 3 3 3 3 3 3 3 3 3 3 3 3 3 3 3 3 3 | |
| - | | 3 plays, 5 yards, 01:09 | |
| | | e starts at 08:06 | |
| | BU27 | No Huddle-Shotgun #29 R.Reese rush left for 27 yards gain to the TCU46 (#28 M.Bradford), 1ST DOWN. No Huddle-Shotgun #80 M.Baldwin rush left for 3 yards gain to the TCU43 (#3 M.Perry), out of bounds. | |
| | | No Huddle-Shotgun #12 B.Shapen pass complete short middle to #80 M.Baldwin for 10 yards to the TCU33 | (#26 B.Clark). |
| | | 1ST DOWN. | (#20 2101411), |
| | | 3 #29 R.Reese rush right for 10 yards gain to the TCU23 (#57 J.Hodges), 1ST DOWN. | |
| | | 3 #12 B.Shapen pass incomplete short right to #87 K.Johnson broken up by #6 J.Hodge. | |
| 2-10 | TCU23 | 3 No Huddle-Shotgun #28 Q.Jones rush right for 0 yards to the TCU23 (#57 J.Hodges). 3 PENALTY BU False Start (#72 M.Jeffery) 5 yards from TCU23 to TCU28. NO PLAY. | |
| | | No Huddle-Shotgun #12 B.Shapen pass incomplete short left to #80 M.Baldwin. | |
| | | 8 #95 J.Mayers field goal attempt from 46 yards NO GOOD (H: #1 I.Power, LS: #26 G.Grimes), clock 04:56, I | End Of Play. |
| тон | المعادية والم | 8 plays, 45 yards, 03:10 | |
| | | tarts at 04:56 3 No Huddle-Shotgun #33 K.Miller rush middle for 0 yards to the TCU28 (#96 C.Maxwell). | |
| | | No Huddle-Shotgun #35 K.Miller rush middle for 0 yards to the FC026 (#96 C.Maxwell). No Huddle-Shotgun #15 M.Duggan pass complete deep middle to #1 Q.Johnston for 39 yards to the BU33 | (#3 M.Milton). |
| | | 1ST DOWN. | |
| 4 4 0 | | No Lluddle Chateur #15 M Duesen nees complete about left to #17 T Dattle fax 10 yourde to the DLIO2 (#00 F | |

| 1-10 BU33 | No Huddle-Shotgun #15 M.Duggan pass complete short left to #17 T.Battle for 10 yards to the BU23 (#20 D.Lemear), 1ST | P2 |
|-----------|--|----|
| | DOWN. | |
| 1-10 BU23 | No Huddle-Shotgun #33 K.Miller rush middle for 5 yards gain to the BU18 (#90 J.Player). | |

- P3 2-5 BU18 No Huddle-Shotgun #15 M.Duggan pass complete short right to #18 S.Williams for 10 yards to the BU08 (#13 A.Walcott), 1ST DOWN.
- 1-G BU08 No Huddle-Shotgun #15 M.Duggan pass complete short right to #33 K.Miller for 1 yard to the BU07 (#35 J.Marshall).
- No Huddle-Shotgun #15 M.Duggan rush right for 7 yards gain to the BU00 TOUCHDOWN, clock 01:20. 2-G BU07
- BU03 #39 G.Kell kick attempt good (H: #31 J.Sandy, LS: #42 B.Matiscik)

TCU 7, Baylor 7.

7 plays, 72 yards, 03:36

#99 L.Laminack kickoff 65 yards to the BU00, Touchback.

Baylor drive starts at 01:20

- 1-10 BU25 No Huddle #12 B.Shapen pass incomplete short right to #87 K.Johnson.
- 2-10 BU25 PENALTY BU False Start (#64 K.Keith) 5 yards from BU25 to BU20. NO PLAY.
- Shotgun #80 M.Baldwin rush right for 3 yards gain to the BU23 (#19 S.Banks). 2-15 BU20
- 3-12 BU23 No Huddle-Shotgun #12 B.Shapen pass complete deep left to #34 J.Cameron for 42 yards to the TCU35 (#28 M.Bradford), P9 1ST DOWN.

| | | Time | | 1st D | owns | | Conve | ersions | | | |
|---------|-------|-------|---|-------|------|---|-------|---------|---------|----------|-----------|
| Summary | Score | Poss | R | Р | Х | т | 3rd | 4td | Rushing | Passing | Penalties |
| TCU | 7 | 04:45 | 0 | 3 | 0 | 3 | 0-1 | 0-0 | 4-13 | 5-6-0-64 | 0-0 |
| Baylor | 7 | 10:15 | 6 | 3 | 0 | 9 | 1-3 | 1-1 | 14-99 | 4-7-0-72 | 2-10 |





| FIRST QUARTER | | | | | | | | TCU | | | | BU | | |
|-----------------------|------------|------|---------|------|-------|-------|-----------------|--------|------|------------------|------|--------|------|------|
| Score | | | | | | | | 7 | | | | 7 | | |
| FIRST DOWNS | | | | | | | | 3 | | | | 9 | | |
| RUSHES-YARDS (NE | ET) | | | | | | | 4-13 | | | | 14-99 | Э | |
| PASSING YDS (NET |) | | | | | | | 64 | | | | 72 | | |
| Passes Cmp-Att-Int | | | | | | | | 5-6-0 | | | | 4-7-0 |) | |
| TOTAL OFFENSE PI | AYS-YAF | RDS | | | | | | 10-77 | | | | 21-17 | '1 | |
| Fumble Returns-Yards | S | | | | | | | 0-0 | | | | 0-0 | | |
| Punt Returns-Yards | | | | | | | | 0-0 | | | | 0-0 | | |
| Kickoff Returns-Yards | ; | | | | | | | 0-0 | | | | 1-18 | 1 | |
| Interception Returns- | /ards | | | | | | | 0-0 | | | | 0-0 | | |
| Punts (Number-Avg) | | | | | | | | 1-43.0 | | | | 0-0.0 |) | |
| Fumbles-Lost | | | | | | | | 0-0 | | | | 0-0 | | |
| Penalties-Yards | | | | | | | | 0-0 | | | | 2-10 |) | |
| Possession Time | | | | | | | | 04:45 | | | | 10:1 | 5 | |
| Third-Down Conversion | ons | | | | | | | 0 of 1 | | | | 1 of 3 | 3 | |
| Fourth-Down Convers | ions | | | | | | | 0 of 0 | | | | 1 of | 1 | |
| Red-Zone Scores-Cha | ances | | | | | | | 1-1 | | | | 2-2 | | |
| | | тс | U | | | | | | BAYL | OR | | | | |
| Rushing | No. | Gain | Loss | Net | TD Lç | g Avg | Rushing | No. | Gain | Loss | Net | TD | Lg | Avg |
| Max Duggan | 1 | 7 | 0 | 7 | 1 7 | 7.0 | Richard Reese | 2 | 37 | 0 | 37 | 0 | 27 | 18.5 |
| Kendre Miller | 3 | 6 | 0 | 6 | 0 5 | 2.0 | Craig Williams | 4 | 30 | 0 | 30 | 0 | 19 | 7.5 |
| | | | | | | | Qualan Jones | 3 | 17 | 0 | 17 | 1 | 10 | 5.7 |
| | | | | | | | Monaray Baldwin | 3 | 10 | 0 | 10 | 0 | 4 | 3.3 |
| Passing | C-A-I | ١ | /ds T | D L | .ong | Sack | Passing | C-A- | I Y | ′ds ⁻ | ГD | Long | 3 | Sack |
| Max Duggan | 5-6-0 | | 64 0 |) | 39 | 0 | Blake Shapen | 4-7-0 |) . | 72 | 0 | 42 | | 0 |
| Receiving | TAR | No. | Yards | YAC | TD | Long | Receiving | TAR | No. | Yards | S YA | AC | TD | Long |
| Quentin Johnston | 3 | 2 | 43 | 3 | 0 | 39 | Monaray Baldwin | 3 | 2 | 24 | | I | 0 | 14 |
| Trent Battle | 1 | 1 | 10 | 12 | 0 | 10 | Josh Cameron | 1 | 1 | 42 | Ę | 5 | 0 | 42 |
| Savion Williams | 1 | 1 | 10 | 7 | 0 | 10 | Craig Williams | 1 | 1 | 6 | ę | Э | 0 | 6 |
| Kendre Miller | 1 | 1 | 1 | 3 | 0 | 1 | Kelsey Johnson | 2 | 0 | 0 | (|) | 0 | 0 |
| Punting | No. | Yds | Avg | Long | In20 | тв | Punting | No. | Yds | Avg | Loi | ng | In20 | тв |
| Jordy Sandy | 1 | 43 | 43.0 | 43 | 0 | 0 | | | | | | - | | |
| Punt Returns | No. | | Yards | TD |) | Long | Punt Returns | No. | | Yards | | TD | L | ong |
| Kick Returns | No. | | Yards | TD | | Long | Kick Returns | No. | | Yards | | TD | | ong |
| | | | . 4. 40 | | | 9 | Monaray Baldwin | 1 | | 18 | | 0 | | 18 |
| Tackles | UA-A | | Total | Sa | cks | TFL | Tackles | UA- | Δ | Total | | Sacks | | TFL |
| Abe Camara | 4-0 | • | 4 | | .0 | 0.0 | Jackie Marshall | 2-0 | | 2 | | 0.0 | | 0.0 |
| Johnny Hodges | 4-0 3-1 | | 4 | | .0 | 0.0 | Al Walcott | 2-0 | | 1 | | 0.0 | | 0.0 |
| Millard Bradford | 3-1 | | 4 | | .0 | 0.0 | Cole Maxwell | 1-0 | | 1 | | 0.0 | | 0.0 |
| Bud Clark | 1-1 | | | | .0 | 0.0 | Devin Lemear | | | | | 0.0 | | 0.0 |
| | | | 2 | 0 | .0 | 0.0 | Devin Lemear | 1-0 | | 1 | | 0.0 | | |
| Qtr Time Scoring | - | | | | | | | | | | | | | V-H |
| 1st 09:15 BU - #28 | | | | | | | | | | | | | | 0-7 |





2nd Quarter

| | | | 2nd Quarter | |
|----------------|----------------|--------------|---|----------|
| 1- | 10 T(| CU35 | No Huddle-Shotgun #12 B.Shapen pass complete short left to #34 J.Cameron for 9 yards to the TCU26, out of bounds at TCU26. | |
| 2- 1- 2- | 10 T(| CU21 | | R10 |
| 3-0 | 6 T(G T(| CU17 CU02 | No Huddle-Shotgun #28 Q.Jones rush right for 15 yards gain to the TCU02 (#6 J.Hodge; #28 M.Bradford), 1ST DOWN. #87 K.Johnson rush left for 2 yards gain to the TCU00 TOUCHDOWN, clock 12:05. #95 J.Mayers kick attempt good (H: #1 I.Power, LS: #26 G.Grimes). | R11 |
| | | 0000 | TCU 7, Baylor 14. | |
| | | | 9 plays, 75 yards, 04:15 | |
| тс | :U dri | | #99 N.Rauschenberg kickoff 65 yards to the TCU00 #3 E.Demercado return 24 yards to the TCU24 (#12 A.Allen) PENALTY TCU Holding (#12 G.Spivey) 10 yards from TCU20 to TCU10. rts at 12:05 | |
| 1- | 10 T(| | No Huddle-Shotgun #15 M.Duggan pass complete deep left to #4 T.Barber for 77 yards to the BU13, out of bounds at BU13, 1ST DOWN. | P4 |
| 1- 2- | 10 Bl 7 Bl | U13 | No Huddle-Shotgun #3 E.Demercado rush middle for 3 yards gain to the BU10 (#5 D.Doyle; #55 G.Randolph). No Huddle-Shotgun #33 K.Miller rush middle for 4 yards gain to the BU06 (#2 M.Jones). | |
| 3-3 | | U06 | No Huddle-Shotgun #15 M.Duggan pass incomplete short left to #1 Q.Johnston PENALTY BU Pass Interference (#3 M.Milton) 4 yards from BU06 to BU02, 1ST DOWN. NO PLAY. | X5 |
| 1-(2-(| G BI | U02 U02 | No Huddle-Shotgun #15 M.Duggan pass complete short left to #1 Q.Johnston for 0 yards to the BU02 (#20 D.Lemear). Shotgun #33 K.Miller rush middle for 2 yards gain to the BU00 TOUCHDOWN, clock 09:00. | |
| | Bl | U03 | #39 G.Kell kick attempt good (H: #31 J.Sandy, LS: #42 B.Matiscik). | |
| | | | TCU 14, Baylor 14. 5 plays, 90 yards, 03:05 | |
| | | drive s | #99 L.Laminack kickoff 65 yards to the BU00 #80 M.Baldwin return 24 yards to the BU24 (#17 D.McCuin). starts at 09:00 | |
| 1- 2- | 10 Bl 1 Bl | Ū33 | No Huddle-Shotgun #0 C.Williams rush right for 9 yards gain to the BU33 (#3 M.Perry), out of bounds. No Huddle-Shotgun #12 B.Shapen pass complete short left to #0 C.Williams for 4 yards loss to the BU29 (#13 D.Winters). | |
| 3-! 4- | | | No Huddle-Shotgun #0 C.Williams rush middle for 4 yards gain to the BU33 (#13 D.Winters; #93 G.Ellis). #12 B.Shapen pass complete short right to #5 D.Doyle for 3 yards to the BU36 (#26 B.Clark), 1ST DOWN. | P12 |
| 1-1 | 10 BI | U36 | No Huddle-Shotgun #12 B.Shapen pass incomplete short right to #16 H.Presley. No Huddle-Shotgun #12 B.Shapen rush right for 6 yards gain to the BU42 (#98 D.Horton). | |
| 3-4 | 1 Bl | U42 | Shotgun #0 C.Williams rush right for 13 yards gain to the TCU45 (#4 N.Obiazor), out of bounds, 1ST DOWN. | R13 |
| 2-2 | 20 BU | U45 | Shotgun #12 B.Shapen sacked for loss of 10 yards to the BU45 (#57 J.Hodges, #98 D.Horton). No Huddle-Shotgun #12 B.Shapen pass complete short right to #8 B.Sims for 4 yards to the BU49, out of bounds at BU49. No Huddle-Shotgun #12 B.Shapen pass complete deep right to #16 H.Presley for 15 yards to the TCU36 (#1 T.Hodges- | |
| | | | Tomlinson). | |
| 4- | | | #0 C.Williams rush left for 3 yards loss to the TCU39 (#3 M.Perry). 11 plays, 37 yards, 05:55 | |
| | | | rts at 03:05 Shataya #22 K Miller ruch middle for 10 yerde gain to the TCL140 (#12 A Welgett), 1ST DOWN | De |
| 1- | 10 T(| CU49 | Shotgun #33 K.Miller rush middle for 10 yards gain to the TCU49 (#13 A.Walcott), 1ST DOWN. No Huddle-Shotgun #15 M.Duggan pass complete deep right to #33 K.Miller for 13 yards to the BU38 (#20 D.Lemear), 1ST DOWN. | R6 P7 |
| 1- 2-8 | 10 Bl 3 Bl | | No Huddle-Shotgun #33 K.Miller rush right for 2 yards gain to the BU36 (#5 D.Doyle; #35 J.Marshall). No Huddle-Shotgun #15 M.Duggan pass complete short left to #3 E.Demercado for 1 yard loss to the BU37 (#12 A.Allen), out of bounds. | |
| 3-9 4-9 | | | No Huddle-Shotgun #15 M.Duggan pass incomplete short right to #12 G.Spivey. #31 J.Sandy punt 24 yards to the BU13. | |
| Ba | vlor | | 5 plays, 24 yards, 01:28 | |
| | IO BL | U13 | No Huddle-Shotgun #0 C.Williams rush left for 9 yards gain to the BU22, out of bounds at BU22. No Huddle-Shotgun #12 B.Shapen pass complete short right to #80 M.Baldwin for 3 yards to the BU25 (#91 T.Mitchell), 1ST DOWN. | P14 |
| 1- | 10 Bl | U25 | No Huddle-Shotgun #12 B.Shapen pass complete short right to #28 Q.Jones for 4 yards to the BU29, out of bounds at BU29. | |
| 2-0 | 6 Bl | U29 | | P15 |
| | 10 Bl 10 Bl | | No Huddle-Shotgun #12 B.Shapen pass incomplete short right to #28 Q.Jones. No Huddle-Shotgun #12 B.Shapen pass incomplete short left to #80 M.Baldwin. | |
| | IO BI | | | P16 |
| 1- | 10 T(| CU41 | No Huddle-Shotgun #12 B.Shapen pass complete deep middle to #80 M.Baldwin for 14 yards to the TCU27, End Of Play, 1ST DOWN. | P17 |
| 1- | 10 T(| CU27 | No Huddle-Shotgun #12 B.Shapen pass complete short left to #80 M.Baldwin for 8 yards to the TCU19, out of bounds at TCU19. | |
| 2-2 | <u>2</u> T(| CU19 | | P18 |
| | | | Shotgun #12 B.Shapen pass intercepted by #26 B.Clark at TCU00, Touchback. 11 plays, 76 yards, 01:33 | |
| TC | | | rts at 00:04 Knool down by TCUL at TCU19 for loop of 2 yords | |

1-10 TCU20 Kneel down by TCU at TCU18 for loss of 2 yards.

1 plays, -2 yards, 00:04





| | | Time | | 1st D | owns | | Conve | rsions | | | |
|---------|-------|-------|---|-------|------|---|-------|--------|---------|------------|-----------|
| Summary | Score | Poss | R | Р | Х | Т | 3rd | 4td | Rushing | Passing | Penalties |
| TCU | 7 | 04:37 | 1 | 2 | 1 | 4 | 0-1 | 0-0 | 6-19 | 4-5-0-89 | 1-10 |
| Baylor | 7 | 10:23 | 3 | 6 | 0 | 9 | 3-5 | 1-2 | 12-54 | 12-16-1-94 | 1-4 |





| SECOND QUARTER | | | | | | | | | TCU | | | | BU | | |
|------------------------|---------------|-------|------------|--------------|--------|---------|-----------|-----------------|--------|-------------|-------|-----|---------|------|------|
| Score | | | | | | | | | 7 | | | | 7 | | |
| FIRST DOWNS | | | | | | | | | 4 | | | | 9 | | |
| RUSHES-YARDS (NE | T) | | | | | | | | 6-19 | | | | 12-54 | 1 | |
| PASSING YDS (NET) |) | | | | | | | | 89 | | | | 94 | | |
| Passes Cmp-Att-Int | | | | | | | | | 4-5-0 | | | | 12-16 | -1 | |
| TOTAL OFFENSE PL | AYS-YAF | RDS | | | | | | | 11-108 | | | | 28-14 | 8 | |
| Fumble Returns-Yards | 6 | | | | | | | | 0-0 | | | | 0-0 | | |
| Punt Returns-Yards | | | | | | | | | 0-0 | | | | 0-0 | | |
| Kickoff Returns-Yards | ; | | | | | | | | 1-20 | | | | 1-24 | | |
| Interception Returns-Y | ards | | | | | | | | 1-0 | | | | 0-0 | | |
| Punts (Number-Avg) | | | | | | | | | 1-24.0 | | | | 0-0.0 |) | |
| Fumbles-Lost | | | | | | | | | 0-0 | | | | 0-0 | | |
| Penalties-Yards | | | | | | | | | 1-10 | | | | 1-4 | | |
| Possession Time | | | | | | | | | 04:37 | | | | 10:23 | 3 | |
| Third-Down Conversio | ns | | | | | | | | 0 of 1 | | | | 3 of \$ | 5 | |
| Fourth-Down Conversi | ions | | | | | | | | 0 of 0 | | | | 1 of 2 | 2 | |
| Red-Zone Scores-Cha | inces | | | | | | | | 1-1 | | | | 0-1 | | |
| | | тс | U | | | | | | | BAY | LOR | | | | |
| Rushing | No. | Gain | Loss | Net | TD | Lg | Avg | Rushing | No. | Gain | Loss | Net | TD | Lg | Avg |
| Kendre Miller | 4 | 18 | 0 | 18 | 1 | 10 | 4.5 | Craig Williams | 7 | 45 | 3 | 42 | 0 | 13 | 6.0 |
| Emari Demercado | 1 | 3 | 0 | 3 | 0 | 3 | 3.0 | Qualan Jones | 1 | 15 | 0 | 15 | 0 | 15 | 15.0 |
| TEAM | 1 | 0 | 2 | -2 | 0 | 0 | -2.0 | Kelsey Johnson | 1 | 2 | 0 | 2 | 1 | 2 | 2.0 |
| | | | | | | | | Richard Reese | 1 | 0 | 1 | -1 | 0 | 0 | -1.0 |
| Passing | C-A-I | ١ | ′ds T | D | Long | J | Sack | Passing | C-/ | 4- I | Yds | TD | Lor | g | Sack |
| Max Duggan | 4-5-0 | | 89 | 0 | 77 | | 0 | Blake Shapen | 12-1 | 6-1 | 94 | 0 | 17 | , | 1 |
| Receiving | TAR | No. | Yards | YA | C | TD | Long | Receiving | TAR | No. | Yards | YA | AC | TD | Long |
| Taye Barber | 1 | 1 | 77 | 4(|) | 0 | 77 | Monaray Baldwin | 5 | 3 | 25 | 7 | 7 | 0 | 14 |
| Kendre Miller | 1 | 1 | 13 | 9 | | 0 | 13 | Josh Cameron | 2 | 2 | 26 | 1 | 0 | 0 | 17 |
| Quentin Johnston | 1 | 1 | 0 | 3 | | 0 | 0 | Hal Presley | 2 | 1 | 15 | (|) | 0 | 15 |
| Emari Demercado | 1 | 1 | -1 | 5 | | 0 | 0 | Cameron Bonner | 1 | 1 | 13 | (|) | 0 | 13 |
| Punting | No. | Yds | Avg | Lon | g | In20 | тв | Punting | No. | Yds | Avg | Lor | ng | In20 | тв |
| Jordy Sandy | 1 | 24 | 24.0 | 24 | | 1 | 0 | | | | | | | | |
| Punt Returns | No. | | Yards | ٦ | ГD | L | .ong | Punt Returns | No. | | Yards | | TD | L | ong |
| Kick Returns | No. | | Yards | 1 | ГD | L | .ong | Kick Returns | No. | | Yards | | TD | L | ong |
| Emari Demercado | 1 | | 20 | | 0 | | 20 | Monaray Baldwin | 1 | | 24 | | 0 | | 24 |
| Tackles | UA-A | 1 | Total | | Sacks | | TFL | Tackles | UA | -A | Total | : | Sacks | | TFL |
| Dylan Horton | 1-2 3 0.5 0.5 | | | Devin Lemear | 2- | | 2 | | 0.0 | | 0.0 | | | | |
| Mark Perry | 3-0 | | 3 | | 0.0 | | 1.0 | Dillon Doyle | 0-2 | | 2 | | 0.0 | | 0.0 |
| Bud Clark | 2-0 | | 2 | | 0.0 | | 0.0 | Al Walcott | 1- | | - 1 | | 0.0 | | 0.0 |
| Dee Winters | 1-1 | | 2 | | 0.0 | | 1.0 | Alfonzo Allen | 1- | | 1 | | 0.0 | | 1.0 |
| Qtr Time Scoring | | | - | | 0.0 | | | | | - | | | 0.0 | | V-н |
| 2nd 12:05 BU - #87 | - | 2 2 4 | ruch (#05 | 1 May | ore ki | -k) 0 | 75 04.15 | | | | | | | | 0-7 |
| ZHU 12.00 DU - #0/ | 12.30111801 | r∠ yu | 10511 (#95 | J. Way | | JN), 9- | 10, 04.15 | | | | | | | | 0-7 |





3rd Quarter TOULOO

| | | Siu Qualter | |
|-----------------------------------|------------------------------|---|-----|
| | | #99 N.Rauschenberg kickoff 65 yards to the TCU00, Touchback. | |
| | | arts at 15:00 | |
| | | No Huddle-Shotgun #15 M.Duggan pass incomplete short right to #18 S.Williams. No Huddle-Shotgun #15 M.Duggan pass complete deep right to #18 S.Williams for 13 yards to the TCU38 (#3 M.Milton), 1ST DOWN. | P8 |
| 2-8 3-1 1-10 2-10 3-8 | TCU40 TCU47 TCU49 | No Huddle-Shotgun #3 E.Demercado rush middle for 2 yards gain to the TCU40 (#13 A.Walcott). No Huddle-Shotgun #15 M.Duggan pass complete short right to #3 E.Demercado for 7 yards to the TCU47 (#3 M.Milton). No Huddle-Shotgun #15 M.Duggan rush left for 2 yards gain to the TCU49 (#13 A.Walcott; #5 D.Doyle), 1ST DOWN. No Huddle-Shotgun #15 M.Duggan pass incomplete short right to #1 Q.Johnston QB hurried by #62 S.Ika. No Huddle-Shotgun #33 K.Miller rush middle for 2 yards gain to the BU49 (#90 J.Player). No Huddle-Shotgun #15 M.Duggan pass incomplete short middle to #18 S.Williams broken up by #20 D.Lemear. #31 J.Sandy punt 33 yards to the BU16 fair catch by #80 M.Baldwin at BU16. | R9 |
| | 2010 | 8 plays, 26 yards, 03:35 | |
| Bayl | or drive | starts at 11:25 | |
| 1-10 2-13 3-13 | BU16 BU13 BU13 BU13 | No Huddle-Shotgun #29 R.Reese rush left for 3 yards loss to the BU13 (#95 T.Cooper). No Huddle-Shotgun #12 B.Shapen pass incomplete short left to #8 B.Sims. No Huddle-Shotgun #12 B.Shapen pass incomplete short right to #80 M.Baldwin broken up by #28 M.Bradford. #1 I.Power punt 48 yards to the TCU39 #4 T.Barber return 14 yards to the BU47 (#44 J.White) PENALTY TCU Offside declined TCU Personal Foul (#26 B.Clark) 15 yards from TCU45 to TCU30. <i>3 plays, -3 yards, 00:56</i> | |
| TCU | drive sta | arts at 10:29 | |
| 2-10 1-10 | TCU30 TCU40 | Shotgun #15 M.Duggan pass complete short middle to #4 T.Barber for 0 yards to the TCU30 (#4 C.Morgan). No Huddle-Shotgun #33 K.Miller rush left for 10 yards gain to the TCU40 (#14 D.Neal), out of bounds, 1ST DOWN. No Huddle-Shotgun #15 M.Duggan pass complete short left to #1 Q.Johnston for 5 yards to the TCU45 (#19 A.McCarty). No Huddle-Shotgun #15 M.Duggan pass intercepted by #14 D.Neal at BU10, End Of Play. <i>4 plays, 15 yards, 01:49</i> | R10 |
| | | starts at 08:40 | |
| | BU10 BU16 BU15 | No Huddle-Shotgun #0 C.Williams rush left for 6 yards gain to the BU16 (#28 M.Bradford). No Huddle-Shotgun #29 R.Reese rush middle for 1 yard loss to the BU15 (#57 J.Hodges). No Huddle-Shotgun #12 B.Shapen pass complete short right to #29 R.Reese for 4 yards to the BU19 (#3 M.Perry), out of bounds. | |
| 4-1 | BU19 | #1 I.Power punt 44 yards to the TCU37 #4 T.Barber return 12 yards to the TCU49 (#14 D.Neal). 3 plays, 9 yards, 02:05 | |
| TCU | drive sta | arts at 06:35 | |
| | | No Huddle-Shotgun #33 K.Miller rush middle for 5 yards gain to the BU46 (#9 T.Franklin). | |
| | BU46 | No Huddle-Shotgun #15 M.Duggan pass complete deep middle to #27 G.Henderson for 20 yards to the BU26, End Of Play, 1ST DOWN. | |
| 1-10 | BU26 | No Huddle-Shotgun #15 M.Duggan pass complete deep left to #27 G.Henderson for 26 yards to the BU00 TOUCHDOWN, clock 05:34, 1ST DOWN. | P12 |
| | BU03 | #39 G.Kell kick attempt failed (H: #31 J.Sandy, LS: #42 B.Matiscik). | |
| | | TCU 20, Baylor 14. | |
| Bavl | or drive | <i>3 plays, 51 yards, 01:01</i> #99 L.Laminack kickoff 55 yards to the BU10 #80 M.Baldwin return 13 yards to the BU23 (#17 D.McCuin). starts at 05:34 | |
| | BU23 | No Huddle-Shotgun #12 B.Shapen pass complete short right to #87 K.Johnson for 10 yards to the BU33 (#6 J.Hodge), 1ST DOWN. | P19 |

(04:47) Timeout by BAY.

- 1-10 BU33
- No Huddle-Shotgun #0 C.Williams rush left for 7 yards gain to the BU40 (#2 K.Stewart). No Huddle-Shotgun #29 R.Reese rush left for 6 yards gain to the BU46 (#28 M.Bradford), 1ST DOWN. Shotgun #12 B.Shapen rush left for 9 yards gain to the TCU45 (#1 T.Hodges-Tomlinson). 2-3 BU40 R20

1-10 BU46

 TCU45
 (02:51) No Huddle-Shotgun #0 C.Williams rush right for 20 yards gain to the TCU25 (#26 B.Clark), 1ST DOWN.
 R21

 TCU25
 (02:12) No Huddle-Shotgun #0 C.Williams rush right for 2 yards gain to the TCU22 (#14 A.Camara).
 R21

 TCU22
 (01:35) No Huddle-Shotgun #29 R.Reese rush middle for 7 yards gain to the TCU15 (#3 M.Perry; #1 T.Hodges-Tomlinson),
 R22

 2-1

1-10 TCU25

2-7 1ST DOWN.

1-10 TCU15 (01:03) No Huddle-Shotgun #12 B.Shapen rush middle for 3 yards gain to the TCU12 (#98 D.Horton).

2-7 TCU12 (00:31) No Huddle-Shotgun #29 R.Reese rush middle for 0 yards to the TCU12 (#52 D.Williams).

| | | Time | | 1st D | owns | | Conve | ersions | | | | |
|---------|-------|-------|---|-------|------|---|-------|---------|---------|-----------|-----------|--|
| Summary | Score | Poss | R | Р | Х | т | 3rd | 4td | Rushing | Passing | Penalties | |
| TCU | 6 | 06:25 | 2 | 3 | 0 | 5 | 1-2 | 0-0 | 5-21 | 6-10-1-71 | 1-15 | |
| Baylor | 0 | 08:35 | 3 | 1 | 0 | 4 | 0-2 | 0-0 | 11-57 | 2-4-0-14 | 0-0 | |





| THIRD QUARTER | | | | | | | | | TCU | | | | BU | | |
|------------------------|--------|------|-------|-----|-------|----|------|----------------------|-------------|-------|-------|-----|--------|------|------|
| Score | | | | | | | | | 6 | | | | 0 | | |
| FIRST DOWNS | | | | | | | | | 5 | | | | 4 | | |
| RUSHES-YARDS (NE | T) | | | | | | | | 5-21 | | | | 11-57 | 7 | |
| PASSING YDS (NET) | | | | | | | | | 71 | | | | 14 | | |
| Passes Cmp-Att-Int | | | | | | | | | 6-10-1 | | | | 2-4-0 |) | |
| TOTAL OFFENSE PL | AYS-YA | RDS | | | | | | | 15-92 | | | | 15-71 | ł | |
| Fumble Returns-Yards | | | | | | | | | 0-0 | | | | 0-0 | | |
| Punt Returns-Yards | | | | | | | | | 2-18 | | | | 0-0 | | |
| Kickoff Returns-Yards | | | | | | | | | 0-0 | | | | 1-13 | | |
| Interception Returns-Y | ards | | | | | | | | 0-0 | | | | 1-0 | | |
| Punts (Number-Avg) | | | | | | | | | 1-33.0 | | | | 2-46.0 | D | |
| Fumbles-Lost | | | | | | | | | 0-0 | | | | 0-0 | | |
| Penalties-Yards | | | | | | | | | 1-15 | | | | 0-0 | | |
| Possession Time | | | | | | | | | 06:25 | | | | 08:35 | 5 | |
| Third-Down Conversion | ns | | | | | | | | 1 of 2 | | | | 0 of 2 | 2 | |
| Fourth-Down Conversi | ons | | | | | | | | 0 of 0 | | | | 0 of 0 |) | |
| Red-Zone Scores-Cha | nces | | | | | | | | 0-0 | | | | 1-1 | | |
| | | тс | U | | | | | | | BAYI | OR | | | | |
| Rushing | No. | Gain | Loss | Net | TD | Lg | Avg | Rushing | No. | Gain | Loss | Net | TD | Lg | Av |
| Kendre Miller | 3 | 17 | 0 | 17 | 0 | 10 | 5.7 | Craig Williams | 4 | 36 | 0 | 36 | 0 | 20 | 9.0 |
| Emari Demercado | 1 | 2 | 0 | 2 | 0 | 2 | 2.0 | Blake Shapen | 2 | 12 | 0 | 12 | 0 | 9 | 6.0 |
| Max Duggan | 1 | 2 | 0 | 2 | 0 | 2 | 2.0 | Richard Reese | 5 | 13 | 4 | 9 | 0 | 7 | 1.8 |
| Passing | C-A | -1 | Yds | TD | Long | | Sack | Passing | C-A-I | ٢ | ′ds 1 | D | Long | J | Sack |
| Max Duggan | 6-10 | -1 | 71 | 1 | 26 | | 0 | Blake Shapen | pen 2-4-0 1 | | 14 | 0 | 10 | | 0 |
| Receiving | TAR | No. | Yards | YA | с те |) | Long | Receiving | TAR | No. | Yards | YA | NC 1 | TD | Long |
| Gunnar Henderson | 2 | 2 | 46 | 6 | 1 | | 26 | Kelsey Johnson | 1 | 1 | 10 | 8 | 3 | 0 | 10 |
| Savion Williams | 3 | 1 | 13 | 0 | 0 | | 13 | Richard Reese | 1 | 1 | 4 | ε | 3 | 0 | 4 |
| Emari Demercado | 1 | 1 | 7 | 12 | 0 | | 7 | Ben Sims | 1 | 1 0 (| | 0 0 | | 0 | 0 |
| Quentin Johnston | 3 | 1 | 5 | 7 | 0 | | 5 | Monaray Baldwin | 1 | 0 | 0 | (|) | 0 | 0 |
| Punting | No. | Yds | Avg | Lon | g In | 20 | тв | Punting | No. | Yds | Avg | Lor | ng | In20 | тв |
| Jordy Sandy | 1 | 33 | 33.0 | 33 | - | 1 | 0 | Issac Power | 2 | 92 | 46.0 | 48 | 3 | 0 | 0 |
| Punt Returns | No. | | Yards | Т | D | L | ong | Punt Returns | No. | | Yards | | TD | L | ong |
| Taye Barber | 2 | | 18 | | C | | 12 | | | | | | | | |
| Kick Returns | No. | | Yards | Т | D | L | ong | Kick Returns | No. | | Yards | | TD | L | ong |
| | | | | | | | - | Monaray Baldwin | 1 | | 13 | | 0 | | 13 |
| Tackles | | UA-A | Tota | ıl | Sacks | | TFL | Tackles | UA- | A | Total | : | Sacks | | TFL |
| Mark Perry | | 1-1 | 2 | | 0.0 | | 0.0 | Al Walcott | 1-1 | | 2 | | 0.0 | | 0.0 |
| Millard Bradford | | 2-0 | 2 | | 0.0 | | 0.0 | Devin Neal | 2-0 | 2-0 2 | | 0.0 | | 0.0 | |
| Tre'Vius Hodges-Toml | inson | 1-1 | 2 | | 0.0 | | 0.0 | Mark Milton | 2-0 | 2-0 2 | | 0.0 | | | 0.0 |
| Abe Camara | | 1-0 | 1 | | 0.0 | | 0.0 | AJ McCarty | | 1-0 1 | | | 0.0 | | 0.0 |
| | | | | | | | | | | | | | | | |





4th Quarter

| | | 4th Quarter | |
|-------------|-----------------------|---|-----|
| 3-7 | TCU12 | (04:47) Timeout by BAY. (15:00) No Huddle-Shotgun #12 B.Shapen pass complete deep right to #87 K.Johnson for 12 yards to the TCU00 TOUCHDOWN, clock 14:54, 1ST DOWN. | P23 |
| | TCU03 | #95 J.Mayers kick attempt good (H: #1 I.Power, LS: #26 G.Grimes). | |
| | | TCU 20, Baylor 21. | |
| тен | drive et | <i>10 plays, 77 yards, 05:40</i> #99 N.Rauschenberg kickoff 65 yards to the TCU00, Touchback. | |
| | | arts at 14:54 (14:54) No Huddle-Shotgun #15 M.Duggan pass complete short left to #17 T.Battle for 10 yards to the TCU35 (#20 D.Lemear), 1ST DOWN. | P13 |
| 1-10 | TCU35 | (14:18) No Huddle-Shotgun #15 M.Duggan pass complete short left to #0 B.Conwright for 10 yards to the TCU45 (#3 M.Milton), 1ST DOWN. | P14 |
| 2-9 2-19 | TCU46 TCU36 | (13:46) No Huddle-Shotgun #15 M.Duggan rush left for 1 yard gain to the TCU46 (#2 M.Jones), out of bounds. (13:18) No Huddle-Shotgun #15 M.Duggan rush left for 2 yards gain to the TCU48, End Of Play PENALTY TCU Holding (#53 J.Lanz) 10 yards from TCU46 to TCU36. NO PLAY. (12:53) No Huddle-Shotgun #15 M.Duggan rush left for 7 yards gain to the TCU43, End Of Play. | |
| | | (12:10) No Huddle-Shotgun #15 M.Duggan pass incomplete short right to #0 B.Conwright. (11:59) #31 J.Sandy punt 39 yards to the BU18 muffed by #80 M.Baldwin at BU18 recovered by BU #80 M.Baldwin at BU16, End Of Play. | |
| _ | | 5 plays, 18 yards, 03:05 | |
| | | starts at 11:49 | |
| | BU16 BU12 | (11:49) No Huddle-Shotgun #0 C.Williams rush left for 4 yards loss to the BU12, out of bounds at BU12. (11:19) No Huddle-Shotgun #12 B.Shapen pass complete short right to #0 C.Williams for 3 yards to the BU15 (#19 S.Banks). | |
| | BU15 | (10:42) No Huddle-Shotgun #12 B.Shapen pass complete deep middle to #80 M.Baldwin for 74 yards to the TCU11 (#28 M.Bradford), 1ST DOWN. | P24 |
| 1-10 1-G | TCU01 | (10:02) No Huddle-Shotgun #29 R.Reese rush left for 10 yards gain to the TCU01 (#3 M.Perry), 1ST DOWN. (09:54) #29 R.Reese rush middle for 1 yard gain to the TCU00 TOUCHDOWN, clock 09:47. | R25 |
| <u> </u> | 10003 | #95 J.Mayers kick attempt good (H: #1 I.Power, LS: #26 G.Grimes). TCU 20, Baylor 28. | i |
| | | 5 plays, 84 yards, 02:02 | |
| | | #99 N.Rauschenberg kickoff 65 yards to the TCU00, Touchback. arts at 09:47 | |
| | | No Huddle-Shotgun #3 E.Demercado rush middle for 1 yard gain to the TCU26 (#5 D.Doyle; #62 S.Ika). | |
| 2-9 | TCU26 | No Huddle-Shotgun #15 M.Duggan pass incomplete short left to #0 B.Conwright. | |
| 3-9 4-9 | TCU26 | No Huddle-Shotgun #15 M.Duggan pass incomplete short left to #4 T.Barber broken up by #5 D.Doyle. #31 J.Sandy punt 41 yards to the BU33 fair catch by #80 M.Baldwin at BU33. 3 plays, 1 yards, 00:55 | |
| | | starts at 08:52 | |
| 2-8 | BU33 BU35 | No Huddle-Shotgun #0 C.Williams rush middle for 2 yards gain to the BU35 (#52 D.Williams). Shotgun #0 C.Williams rush left for 4 yards gain to the BU39 (#13 D.Winters). | |
| 3-4 4-3 | BU39 BU40 | No Huddle-Shotgun #12 B.Shapen rush right for 1 yard gain to the BU40, End Of Play. #1 I.Power punt 50 yards to the TCU10 fair catch by #4 T.Barber at TCU10. 3 plays, 7 yards, 02:04 | |
| | | arts at 06:48 | |
| 1-10 2-5 | TCU10 TCU15 | No Huddle-Shotgun #15 M.Duggan pass complete short left to #4 T.Barber for 5 yards to the TCU15 (#19 A.McCarty). No Huddle-Shotgun #15 M.Duggan pass complete deep right to #18 S.Williams for 22 yards to the TCU37 (#20 D.Lemear), 1ST DOWN. | P15 |
| 2-4 | TCU43 | No Huddle-Shotgun #15 M.Duggan pass complete short left to #27 G.Henderson for 6 yards to the TCU43, End Of Play. No Huddle-Shotgun #3 E.Demercado rush middle for 3 yards gain to the TCU46 (#62 S.lka). | |
| | TCU46 BU33 BU33 | No Huddle-Shotgun #15 M.Duggan rush middle for 21 yards gain to the BU33 (#20 D.Lemear; #3 M.Milton), 1ST DOWN. No Huddle-Shotgun #15 M.Duggan rush middle for 0 yards to the BU33 (#62 S.Ika; #95 G.Hall). No Huddle-Shotgun #15 M.Duggan pass incomplete short middle to #0 B.Conwright broken up by #3 M.Milton. | R16 |
| | BU33 | No Huddle-Shotgun #15 M.Duggan pass complete deep middle to #19 J.Wiley for 15 yards to the BU18 (#3 M.Milton), 1ST DOWN. | P17 |
| | BU18 | No Huddle-Shotgun #15 M.Duggan pass complete short right to #4 T.Barber for 7 yards to the BU11 (#19 A.McCarty). | |
| 2-3 1-G | | No Huddle-Shotgun #3 E.Demercado rush left for 8 yards gain to the BU03 (#20 D.Lemear; #5 D.Doyle), 1ST DOWN. Shotgun #3 E.Demercado rush middle for 3 yards gain to the BU00 TOUCHDOWN, clock 02:07. | R18 |
| | BU03 | #15 M.Duggan pass attempt failed. TCU 26, Baylor 28. | |
| L | | 11 plays, 90 yards, 04:41 | I |
| | | #99 L.Laminack kickoff 61 yards to the BU04 #80 M.Baldwin return 14 yards to the BU18, out of bounds at BU18. starts at 02:07 | |
| | BU18 | No Huddle-Shotgun #0 C.Williams rush middle for 2 yards gain to the BU20 (#52 D.Williams; #6 J.Hodge). (01:59) Timeout by TCU. | |
| 2-8 3-10 | BU20 BU18 | No Huddle-Shotgun #28 Q.Jones rush left for 2 yards loss to the BU18 (#98 D.Horton). (01:54) Timeout by TCU. No Huddle-Shotgun #12 B.Shapen rush left for 8 yards gain to the BU26 (#95 T.Cooper; #57 J.Hodges). | |
| 4-2 | BU26 | (01:44) Timeout by TCU. #1 I.Power punt 46 yards to the TCU28 #4 T.Barber return 3 yards to the TCU31 (#16 M.Harris). | |
| тси | drive sta | 3 plays, 8 yards, 00:33 | |
| 1-10 | TCU31 | No Huddle-Shotgun #15 M.Duggan pass incomplete short right to #3 E.Demercado QB hurried by #5 D.Doyle. | |





2-10 TCU31 No Huddle-Shotgun #15 M.Duggan pass complete deep middle to #4 T.Barber for 19 yards to the TCU50, End Of Play, 1ST P19 DOWN.

- 1-10 BU50 No Huddle-Shotgun #15 M.Duggan pass complete short right to #18 S.Williams for 9 yards to the BU41 (#3 M.Milton).
- 2-1 BU41 No Huddle-Shotgun #15 M.Duggan rush left for 0 yards to the BU41 (#7 B.Jackson).

3-1 BU41 No Huddle-Shotgun #15 M.Duggan rush middle for 12 yards gain to the BU29 (#20 D.Lemear), 1ST DOWN. R20

1-10 BU29 No Huddle-Shotgun #3 E.Demercado rush middle for 3 yards gain to the BU26 (#9 T.Franklin; #5 D.Doyle).

2-7 BU26 No Huddle TCU pass incomplete, Spike.

3-7 BU26 No Huddle-Shotgun #3 E.Demercado rush right for 3 yards gain to the BU23 (#20 D.Lemear).

4-4 BU23 #39 G.Kell field goal attempt from 40 yards GOOD (H: #31 J.Sandy, LS: #42 B.Matiscik), clock 00:00. TCU 29, Baylor 28.

| 9 plays, 46 yards, | 01:34 |
|--------------------|-------|

| | | Time | | 1st D | owns | | Conve | rsions | | | |
|---------|-------|-------|---|-------|------|---|-------|--------|---------|------------|-----------|
| Summary | Score | Poss | R | Р | Х | Т | 3rd | 4td | Rushing | Passing | Penalties |
| TCU | 9 | 10:15 | 3 | 5 | 0 | 8 | 3-6 | 0-0 | 12-62 | 9-15-0-103 | 1-10 |
| Baylor | 14 | 04:45 | 1 | 2 | 0 | 3 | 2-4 | 0-0 | 9-22 | 3-3-0-89 | 0-0 |





| FOURTH QUARTER | | | | | | | | TCU | | | | BU | | |
|--|---|--------------------|---|---------------------------------|---|---|--|--|----------|-----------------------------------|-------|--|------|---|
| Score | | | | | | | | 9 | | | | 14 | | |
| FIRST DOWNS | | | | | | | | 8 | | | | 3 | | |
| RUSHES-YARDS (NE | :T) | | | | | | | 12-62 | | | | 9-22 | | |
| PASSING YDS (NET) |) | | | | | | | 103 | | | | 89 | | |
| Passes Cmp-Att-Int | | | | | | | | 9-15-0 | | | | 3-3-0 | | |
| TOTAL OFFENSE PL | AYS-YAF | RDS | | | | | | 27-165 | | | | 12-11 | 1 | |
| Fumble Returns-Yards | 3 | | | | | | | 0-0 | | | | 0-0 | | |
| Punt Returns-Yards | | | | | | | | 1-3 | | | | 12 | | |
| Kickoff Returns-Yards | ; | | | | | | | 0-0 | | | | 1-14 | | |
| Interception Returns- | ards | | | | | | | 0-0 | | | | 0-0 | | |
| Punts (Number-Avg) | | | | | | | | 2-40.0 | | | | 2-48.0 |) | |
| Fumbles-Lost | | | | | | | | 0-0 | | | | 1-0 | | |
| Penalties-Yards | | | | | | | | 1-10 | | | | 0-0 | | |
| Possession Time | | | | | | | | 10:15 | | | | 04:45 | 5 | |
| Third-Down Conversio | ns | | | | | | | 3 of 6 | | | | 2 of 4 | Ļ | |
| Fourth-Down Conversions | | | | | | | | 0 of 0 | | | | 0 of (|) | |
| Red-Zone Scores-Cha | inces | | | | | | | 1-1 | | | | 1-1 | | |
| | | тс | U | | | | | | BAYL | .OR | | | | |
| Rushing | No. | Gain | Loss | Net | TD Lo |) Avg | Rushing | No. | Gain | Loss | Net | TD | Lg | Avg |
| Max Duggan | 6 | 41 | 0 | 41 | 0 21 | 6.8 | Richard Reese | 2 | 11 | 0 | 11 | 1 | 10 | 5.5 |
| Emari Demercado | 6 | 21 | 0 | 21 | 1 8 | 3.5 | Blake Shapen | 2 | 9 | 0 | 9 | 0 | 8 | 4.5 |
| | | | | | | | Craig Williams | 4 | 8 | 4 | 4 | 0 | 4 | 1.0 |
| | | | | | | | Qualan Jones | 1 | 0 | 2 | -2 | 0 | 0 | -2.0 |
| Passing | C-A- | 1 | Yds | TD | Long | Sack | Passing | C-A-I | Y | ds T | D | Long | I | Sack |
| Max Duggan | 9-14-0 | 0 | 103 | 0 22 | | 0 | Blake Shapen | 3-3-0 | 6 | 39 | 1 | 74 | | 0 |
| TEAM | 0-1-0 |) | 0 | 0 | 0 | 0 | | | | | | | | |
| Receiving | TAR | No. | Yards | YA | С ТД | Long | Receiving | TAR | No. | Yards | YA | C | TD | Long |
| Taye Barber | 4 | 3 | 31 | 5 | 0 | 19 | Monaray Baldwin | 1 | 1 | 74 | 6 | 6 | 0 | 74 |
| Savion Williams | 2 | 2 | 31 | 3 | 0 | 22 | Kelsey Johnson | 1 | 1 | 12 | 0 1 1 | | 12 | |
| Jared Wiley | 1 | 1 | 15 | 2 | 0 | 15 | Craig Williams | 1 | 1 | 3 | C |) | 0 | 3 |
| Trent Battle | 1 | 1 | 10 | 12 | 0 | 10 | | | | | | | | |
| Punting | No. | Yds | Avg | Lon | g In20 | тв | Punting | No. | Yds | Avg | Lor | g | In20 | ТВ |
| Jordy Sandy | 2 | 80 | 40.0 | 41 | 1 | 0 | Issac Power | 2 | 96 | 48.0 | 50 |) | 1 | 0 |
| Punt Returns | No. | | Yards | т | D | Long | Punt Returns | No. | | Yards | | ГD | Long | |
| | | | | | | 3 | Monaray Baldwin | 1 | | -2 | | 0 | 0 | |
| | 1 | | 3 | (| | | | | | | | ΓD | | ong |
| Taye Barber | 1 No . | | 3 Yards | | | | Kick Beturns | No. | | Yards | | | _ | - |
| Taye Barber Kick Returns | 1 No. | | 3 Yards | T | | Long | Kick Returns | No. | | Yards | | | | 14 |
| Taye Barber Kick Returns | No. | | Yards | Т | D | Long | Monaray Baldwin | 1 | Δ | 14 | | 0 | | 14 TFI |
| Taye Barber Kick Returns Tackles | No. UA-A | | Yards Total | T | D acks | Long TFL | Monaray Baldwin Tackles | 1 UA- 4 | | 14 Total | | 0 Sacks | | TFL |
| Taye Barber Kick Returns Tackles Damonic Williams | No. UA-4 1-1 | | Yards Total 2 | T S | Dacks | Long TFL 0.0 | Monaray Baldwin Tackles Devin Lemear | 1 UA- / 4-2 | ! | 14 Total 6 | | 0 Sacks 0.0 | | TFL 0.0 |
| Taye Barber Kick Returns Tackles Damonic Williams Dee Winters | No. UA-A 1-1 1-0 | | Yards Total 2 1 | T S | acks 0.0 0.0 | Long TFL 0.0 0.0 | Monaray Baldwin Tackles Devin Lemear Mark Milton | 1 UA- 4-2 3-1 | | 14 Total 6 4 | | 0 Sacks 0.0 0.0 | | TFL 0.0 0.0 |
| Taye Barber Kick Returns Tackles Damonic Williams Dee Winters Dylan Horton | No. UA-A 1-1 1-0 1-0 | | Yards Total 2 1 1 | T S | D acks 0.0 0.0 0.0 0.0 | Long TFL 0.0 0.0 1.0 | Monaray Baldwin Tackles Devin Lemear Mark Milton Dillon Doyle | 1 UA- - 4-2 3-1 0-3 | <u>!</u> | 14 Total 6 4 3 | | 0 Sacks 0.0 0.0 0.0 | | TFL 0.0 0.0 0.0 |
| Taye Barber Kick Returns Tackles Damonic Williams Dee Winters Dylan Horton Jamoi Hodge | No. UA-A 1-1 1-0 1-0 0-1 | | Yards Total 2 1 | T S | acks 0.0 0.0 | Long TFL 0.0 0.0 | Monaray Baldwin Tackles Devin Lemear Mark Milton | 1 UA- 4-2 3-1 | <u>!</u> | 14 Total 6 4 | | 0 Sacks 0.0 0.0 | | TFL 0.0 0.0 0.0 0.0 |
| Taye Barber Kick Returns Tackles Damonic Williams Dee Winters Dylan Horton Jamoi Hodge Qtr Time Scoring | No. UA-A 1-1 1-0 1-0 0-1 Play | | Yards Total 2 1 1 1 1 | S | D acks 0.0 0.0 0.0 0.0 0.0 | Long TFL 0.0 0.0 1.0 0.0 | Monaray Baldwin Tackles Devin Lemear Mark Milton Dillon Doyle Siaki Ika | 1 UA- - 4-2 3-1 0-3 | <u>!</u> | 14 Total 6 4 3 | | 0 Sacks 0.0 0.0 0.0 | | TFL 0.0 0.0 0.0 0.0 V-H |
| Taye Barber Kick Returns Tackles Damonic Williams Dee Winters Dylan Horton Jamoi Hodge Qtr Time Scoring 4th 14:54 BU - #87 | No. UA-A 1-1 1-0 1-0 0-1 Play K.Johnson | n 12 ya | Yards Total 2 1 1 1 1 d pass fro | T S m #12 E | D acks 0.0 0.0 0.0 0.0 0.0 3.Shapen | Long TFL 0.0 0.0 1.0 0.0 (#95 J.May | Monaray Baldwin Tackles Devin Lemear Mark Milton Dillon Doyle | 1 UA- - 4-2 3-1 0-3 | <u>!</u> | 14 Total 6 4 3 | | 0 Sacks 0.0 0.0 0.0 | | TFL 0.0 0.0 0.0 0.0 V-H 0-7 |
| Taye Barber Kick Returns Tackles Damonic Williams Dee Winters Dylan Horton Jamoi Hodge Qtr Time Scoring 4th 14:54 BU - #87 4th 09:47 BU - #29 | No. UA-4 1-1 1-0 1-0 0-1 Play K.Johnson R.Reese | n 12 ya 1 yd ru | Yards Total 2 1 1 1 1 0 d pass fro sh (#95 J | T S m #12 E .Mayers | D acks 0.0 0.0 0.0 0.0 3.Shapen 5 kick), 5-8 | Long TFL 0.0 0.0 1.0 0.0 (#95 J.May 4, 02:02 | Monaray Baldwin Tackles Devin Lemear Mark Milton Dillon Doyle Siaki Ika yers kick), 10-77, 05:40 | 1 UA-, 4-2 3-1 0-3 1-2 | <u>!</u> | 14 Total 6 4 3 | | 0 Sacks 0.0 0.0 0.0 | | TFL 0.0 0.0 0.0 0.0 V-H |
| Taye Barber Kick Returns Kick Returns Tackles Damonic Williams Dee Winters Dylan Hortor Jamoi Hodge Qtr Time 4th 14:54 BU - #87 4th 09:47 BU - #29 | No. UA-4 1-1 1-0 1-0 0-1 Play K.Johnson R.Reese | n 12 ya 1 yd ru | Yards Total 2 1 1 1 1 0 d pass fro sh (#95 J | T S m #12 E .Mayers | D acks 0.0 0.0 0.0 0.0 3.Shapen 5 kick), 5-8 | Long TFL 0.0 0.0 1.0 0.0 (#95 J.May 4, 02:02 | Monaray Baldwin Tackles Devin Lemear Mark Milton Dillon Doyle Siaki Ika | 1 UA-, 4-2 3-1 0-3 1-2 | <u>!</u> | 14 Total 6 4 3 | | 0 Sacks 0.0 0.0 0.0 | | TF 0.0 0.0 0.0 0.0 V 0 0 |

