MEN'S BASKETBALL CONTACT
MATT DUNAWAY • MDUNAWAY@ATHLETICS.MSSTATE.EDU
CELL (727) 215-3857

34

∆tale Mississippi State (21-12 • 8-10 SEC) vs. Baylor (19-14 • 10-10 Big 12)



LENOVO CENTER • RALEIGH, NORTH CAROLINA • FRIDAY, MARCH 21 • 11:15 AM CT • TV: CBS • PARAMOUNT PLUS APP
RADIO: 96.1 WZLA-FM • STARKVILLE • ONLINE: WWW.HAILSTATE.COM/WATCH • HAIL STATE APP • THE VARSITY NETWORK APP



NOV: 6-1 • DEC: 6-0 • JAN: 4-4 • FEB: 3-4 • MAR: 2-3 HOME: 10-5 • AWAY: 6-5 • NEUTRAL: 5-2 • OT: 2-1

DATE	OPPONENT • TV	SCORE • TIME
11/04	West Georgia • SECN+	W • 95-60
11/08	Georgia State • SECN+	W • 101-66
11/12	Southeastern Louisiana • SECN+	W • 80-59
Mid-Sc	outh Showdown • Southaven, Mississipp	i
11/17	vs. Utah • ESPN2	W • 78-73
11/22	at SMU • Southern Methodist • ACCN EXTRA	W • 84-79
Arizon	a Tipoff • Tempe, Arizona	
	vs. UNLV • Nevada-Las Vegas • CBS-SN	W • 80-58
11/29	vs. Butler • CBS-SN	L•87-77
SEC/AC	C Challenge • Starkville, Mississippi	
12/04	No. 18 Pitt • SECN	W • 80-57
12/08	Prairie View A&M • SECN+	W • 91-84
T Town	n Tipoff • Tupelo, Mississippi	
12/14	vs. McNeese • ESPNU	W • 66-63
Magno	olia Madness • Jackson, Mississippi	
12/17	vs. Central Michigan • SECN+	W • 83-59
	at No. 21 Memphis • CBS	W • 79-66
12/30	Bethune-Cookman • SECN	W • 87-73
01/04	South Carolina • SEC • SECN	W • 85-50
01/07	at Vanderbilt • SEC • ESPNU	W • 76-64
01/11		L•95-90
01/14	at No. 1 Auburn • SEC • SECN	L • 88-66
01/18	No. 21 Ole Miss • SEC • ESPN2	W • 84-81 • OT
01/21	at No. 6 Tennessee • SEC • ESPN2	L•68-56
01/25	at South Carolina • SEC • SECN	W • 65-60 • OT
01/28		L • 88-84
02/01		L • 88-61
02/08	<u> </u>	W • 76-75
02/11		L • 81-68
02/15	at No. 19 Ole Miss • SEC • ESPN2	W • 81-71
02/18		W • 70-54
02/22		L • 93-87
02/25		L • 111-73
03/01		W • 81-69
	Texas • SEC • SECN	L • 87-82 • OT
03/08		L•93-92
	urnament • Nashville, Tennessee	
	vs. LSU • SECN	W • 91-62
	vs. No. 21 Missouri • SECN	L • 85-73
	Tournament	
03/21	vs. Baylor • CBS	11:15 AM

 Home games are in Maroon and are Bolded - Rankings reflect Associated Press Top 25 on gameday.

WHAT'S INSIDE • TABLE OF CONTENTS

MUNI 2 INSIDE . INDIE OL CONTENIS	
2024-25 Overall Stats • 2024-25 SEC Stats	2-3
Player Nuggets • Records Watch • Matchup Breakdown	4-6
Mizzou Leftovers • Notebook • Pro Dawgs • Jans Halftime Comeback	cs 7-11
Baylor Series History • NCAA Tournament History & Results	12-13
NCAA Tournament • Individual & Team Records	14-19
SEC Standings/Leaders • NET Rankings/Breakdown • Top 25	20-21
Team Game-by-Game Stats • Speciality Stats	22-23
Player Game Highs • Performance Lists • Records Breakdowns	24-26
2024-25 Box Scores	27-35
Coach Jans Team and Player Game Records	36-41
Player Game-by-Game Career Stats	42-46
Player Pages • Player Season/Career Highs	47-58
Coach Jans • Assistant Coaches/Support Staff	59-60
TV/Radio Chart • Roster • Pronunciation Guide	61

NEED TO KNOW

STATE'S BEST DURING THE COACH JANS ERA

• State secured its 3rd straight NCAA Tournament bid for the 3rd time in program history during the 2024-25 season. The last time the Bulldogs accomplished the feat was in 2002-03, 2003-04 and 2004-05.

STATE IN THE RANKINGS AND VERSUS RANKED TEAMS

- State has recorded 10 victories over Associated Press Top 25 squads under Coach Jans which is State's best three-year total in school history.
- The Bulldogs been ranked at some point inside the AP Top 25 during each of Coach Jans' first three seasons. The last time the Maroon and White achieved that feat was in 2002-03. 2003-04 and 2004-05.
- State has been ranked for 13 total weeks fueled by 11 straight weeks (12/23/24-03/03/25) in the AP Top 25 poll this season. The last time the Bulldogs were ranked in the month of March was 2003-04.
- State's AP Top 25 watermark under Coach Jans is No. 14 which was reached three times earlier this season.

STATE'S BEST IN 2024-25

- State's victories over No. 18 Pitt, at No. 21 Memphis, versus No. 21 Ole Miss, at No. 19 Ole Miss and against No. 7 Texas A&M gave the Bulldogs five wins over AP Top 25 foes for the first time in program history during the regular season.
- The Bulldogs have posted a 20-6 mark on the season versus non AP top 10 squads. Entering 03/18, eight of State's 11 SEC losses have come against teams ranked inside the NCAA NET's top 16.
- As of 03/18, State has dialed up 15 of its 21 victories versus KenPom top 100 opponents fueled by six wins inside the top 50.

COACH JANS • STRONG VERSUS THE NON-CONFERENCE

- The Bulldogs have dialed up a 35-5 mark versus non-SEC opponents and have held 23 of those non-SEC opponents to 60 points or less during the Coach Jans era.
- State has posted an 11-4 record against fellow non-conference Power 6 squads (ACC • BIG EAST • Big Ten • Big 12 • former Pac-12) under Coach lans
- Nine of the 11 wins have come on road/neutral floors with the Bull-dogs posting an average 8.9 margin-of-victory in those nine contests.

DATE	OPPONENT • CONFERENCE	SCORE
03/21/2025	vs. Baylor • Big 12	
12/04/2024	Pitt • ACC	W • 80-57
11/29/2024	vs. Butler • BIG EAST	L•87-77
11/22/2024	at SMU • ACC	W • 84-79
11/17/2024	vs. Utah • Big 12	W • 78-73
03/21/2023	vs. Michigan State • Big Ten	L•69-51
12/23/2023	vs. Rutgers • Big Ten	W • 70-60
11/28/2023	at Georgia Tech • ACC	L•67-59
11/19/2023	vs. Northwestern • Big Ten	W • 66-57
11/18/2023	vs. Washington State • Pac-12	W • 76-64
11/08/2023	vs. Arizona State • Pac-12	W • 71-56
03/14/2023	vs. Pitt • ACC	L•60-59
01/28/2023	No. 11 TCU • Big 12	W • 81-74 • OT
12/11/2022	at Minnesota • Big Ten	W • 69-51
11/23/2022	vs. Utah • Pac-12	W • 52-49
11/21/2022	vs. Marquette • BIG EAST	W • 58-55

COACH JANS • ELITE WINNING PERCENTAGE • NCAA COACHES

- As of 03/18, Coach Jans owns an .713 winning percentage (206-83) in his 9th season as a NCAA Division I head coach.
- The .713 clip is tied for 6th best among active coaches with at least five seasons of experience as NCAA Division I head coach.

NCAA WINNING PERCENTAGE \bullet DIVISION I RECORD ONLY

RANK	COACH • SCHOOL	WIN PCT • RECORD
1	Mark Few • Gonzaga	.831 • 740-151
2	Bill Self • Kansas	.758 • 816-260
3	John Calipari • Arkansas	.752 • 833-274
4	Brian Dutcher • San Diego State	.747 • 198-67
5	Randy Bennett • Saint Mary's	.717 • 561-221
6	Chris Jans • Mississippi State	.713 • 206-83
	Rick Pitino • St. John's	.713 • 761-307
	Darian DeVries • West Virginia	.713 • 169-68

COACH JANS • 1 OF 4 IN SEC HISTORY

• Coach Jans is one of four coaches in SEC history to amass at least 21 wins and secure a NCAA Tournament berth during each of his first three seasons.

SEASONS	COACH • SCHOOL	RECORD
2023 • 24 • 25	Chris Jans • State	21-13 • 21-14 • 21-12
2010 • 11 • 12	John Calipari • Kentucky	35-3 • 29-9 • 38-2
2006 • 07 • 08	Bruce Pearl • Tennessee	22-8 • 24-11 • 31-5
1998 • 99 • 2000	Tubby Smith • Kentucky	35-4 • 28-9 • 23-10

CHRIS JANS • 1 OF 3 NCAA 3RD YEAR COACHES

• State's NCAA Tournament trips over the last two seasons enabled Coach Jans to join Jon Scheyer (Duke) and Rodney Terry (Texas) as the only NCAA third-year coaches to secure back-to-back NCAA Tournament bids.

COACH JANS • 2ND IN THE CLASS • SEC 3RD YEAR COACHES

- As of 03/18, Coach Jans has amassed 63 victories at State which is second among the SEC third-year coaches who have coached all three of their seasons inside the league.
- Coach Jans is the only active coach at their respective SEC school to post a trio of 20-win seasons during his first three seasons with John Calipari in his first season at Arkansas and Eric Musselman coaching at Southern Cal.

RANK	COACH • SCHOOL	WINS		
1	Todd Golden • Florida	69		
2	Chris Jans • State	63		
3	Mike White • Georgia	56		
4	Dennis Gates • Missouri	55		
5	Lamont Paris • South Carolina	49		
6	Matt McMahon • LSU	45		

COACH JANS • WHY'S HE CALLED THE DENTIST

- CBS Sports Insider Jon Rothstein referred to Coach Jans as 'The Dentist' following State's 70-64 win at Arkansas on 02/11/2023.
- Rothstein On State: "Ever had a root canal without novocaine? That's what it's like playing Mississippi State."
- State has held its opponents to less than 70 points in 63 of 102 games (61.7 percent) under Coach Jans. The Bulldogs have posted a 51-12 mark in those 63 contests.



2024-25 Mississippi St. Men's Basketball Combined Team Statistics All games

Page 1/1 as of Mar 14, 2025

Game Records

Guille Mecolus				
Record	Overall	Home	Away	Neutral
ALL GAMES	21-12	10-5	6-5	5-2
CONFERENCE	8-10	4-5	4-5	0-0
NON-CONFERENCE	13-2	6-0	2-0	5-2

	Score by Periods				
	Team	1st	2nd	ОТ	тот
	Mississippi St.	1220	1381	31	2632
ı	Opponents	1151	1268	28	2447

Team Box Score

Na	No. Player		Total		3-Poir	-Point F-Throw		Rebounds														
NO.	Player	GP-GS	MIN	AVG	FG-FGA	FG%	3FG-3FGA	3FG%	FT-FTA	FT%	OFF	DEF	TOT	AVG	PF	DQ	Α	то	BLK	STL	PTS	AVG
12	HUBBARD, Josh	33-33	1084:59	32.9	191-485	.394	104-303	.343	130-148	.878	9	64	73	2.2	62	0	105	38	3	30	616	18.7
3	MURPHY, KeShawn	33-3	796:08	24.1	163-288	.566	4-26	.154	58-95	.611	77	169	246	7.5	63	1	54	50	38	30	388	11.8
0	HARRIS JR., Claudell	33-17	749:08	22.7	107-272	.393	66-194	.340	32-42	.762	13	80	93	2.8	41	0	39	23	4	28	312	9.5
2	KUGEL, Riley	32-14	716:19	22.4	106-248	.427	37-115	.322	46-61	.754	35	62	97	3.0	61	3	50	44	7	35	295	9.2
22	MELENDEZ, RJ	33-28	740:05	22.4	102-231	.442	32-114	.281	58-77	.753	51	94	145	4.4	74	1	28	33	22	32	294	8.9
4	MATTHEWS, Cameron	33-31	965:59	29.3	92-179	.514	6-25	.240	49-99	.495	78	139	217	6.6	90	2	118	80	23	82	239	7.2
1	CLARY, Kanye	7-4	132:57	19.0	14-38	.368	2-10	.200	14-20	.700	0	9	9	1.3	9	0	18	5	0	8	44	6.3
23	NWOKO, Michael	33-31	507:45	15.4	83-156	.532	1-7	.143	40-66	.606	63	89	152	4.6	77	3	23	23	27	13	207	6.3
5	JONES JR., Shawn	33-4	641:11	19.4	58-130	.446	18-60	.300	28-37	.757	37	48	85	2.6	57	0	30	11	20	30	162	4.9
21	RUSSELL, Martavious	11-0	55:51	5.1	10-17	.588	4-8	.500	0-2	.000	3	5	8	0.7	4	0	2	3	2	1	24	2.2
34	CHOL, Gai	15-0	65:26	4.4	9-16	.563	0-1	.000	4-5	.800	8	4	12	0.8	10	0	2	4	0	3	22	1.5
7	FOUMENA, Jeremy	9-0	25:47	2.9	3-9	.333	1-6	.167	3-4	.750	2	3	5	0.6	6	0	1	1	2	0	10	1.1
6	WARREN, Dellquan	25-0	160:29	6.4	6-18	.333	2-10	.200	1-5	.200	1	21	22	0.9	17	0	33	19	4	11	15	0.6
8	ALEXANDER, Harrison	11-0	24:52	2.3	1-6	.167	1-6	.167	0-0	.000	0	4	4	0.4	0	0	1	2	0	0	3	0.3
40	JACKSON III, Trey	5-0	08:05	1.6	0-2	.000	0-1	.000	1-2	.500	1	1	2	0.4	2	0	0	0	0	1	1	0.2
Tea	m										50	39	89					15				
Tot	al	33	6675		945-2095	.451	278-886	.314	464-663	.700	428	831	1259	38.2	573	10	504	351	152	304	2632	79.8
Op	ponents	33	6675		837-1906	.439	304-842	.361	469-675	.695	348	828	1176	35.6	572	12	445	442	104	202	2447	74.2

Team Statistics

	MS	OPP
Scoring	2632	2447
Points per game	79.8	74.2
Scoring margin	+5.6	-
Field goals-att	945-2095	837-1906
Field goal pct	.451	.439
3 point fg-att	278-886	304-842
3-point FG pct	.314	.361
3-pt FG made per game	8.4	9.2
Free throws-att	464-663	469-675
Free throw pct	.700	.695
F-Throws made per game	14.1	14.2
Rebounds	1259	1176
Rebounds per game	38.2	35.6
Rebounding margin	+2.5	-
Assists	504	445
Assists per game	15.3	13.5
Turnovers	351	442
Turnovers per game	10.6	13.4
Turnover margin	+2.8	-
Assist/turnover ratio	1.4	1.0
Steals	304	202
Steals per game	9.2	6.1
Blocks	152	104
Blocks per game	4.6	3.2
Winning streak	0	-
Home win streak	0	-
Attendance	133067	132465
Home games-Avg/Game	15-8871	11-12042
Neutral site-Avg/Game	-	7-6136

Team Results

Date	Opponent	Opponent Score		Att.
11/04/2024	West Ga.	W	95-60	9125
11/08/2024	Georgia St.	W	101-66	8726
11/12/2024	Southeastern La.	w	80-59	8744
11/17/2024	vs Utah	W	78-73	2595
11/22/2024	at SMU	W	84-79	5468
11/28/2024	vs UNLV	W	80-58	1736
11/29/2024	vs Butler	L	77-87	1978
12/04/2024	Pittsburgh	W	90-57	9492
12/08/2024	Prairie View	w	91-84	7111
12/14/2024	vs McNeese	W	66-63	3846
12/17/2024	vs Central Mich.	W	83-59	2536
12/21/2024	at Memphis	W	79-66	14565
12/30/2024	Bethune-Cookman	W	87-73	6567
01/04/2025	South Carolina	W	85-50	8075
01/07/2025	at Vanderbilt	w	76-64	8688
01/11/2025	Kentucky	L	90-95	9551
01/14/2025	at Auburn	L	66-88	9121
01/18/2025	Ole Miss	Wot	84-81	9448
01/21/2025	at Tennessee	L	56-68	21678
01/25/2025	at South Carolina	Wot	65-60	13203
01/29/2025	Alabama	L	84-88	9283
02/01/2025	Missouri	L	61-88	9584
02/08/2025	at Georgia	w	76-75	10169
02/11/2025	Florida	L	68-81	9401
02/15/2025	at Ole Miss	W	81-71	9759
02/18/2025	Texas A&M	W	70-54	9313
02/22/2025	at Oklahoma	L	87-93	7140
02/25/2025	at Alabama	L	73-111	13474
03/01/2025	LSU	w	81-69	9357
03/04/2025	Texas	Lot	82-87	9290
03/08/2025	at Arkansas	L	92-93	19200
03/12/2025	vs LSU	W	91-62	13912
03/13/2025	vs Missouri	L	73-85	16347





2024-25 Mississippi St. Men's Basketball Combined Team Statistics In Conference games

Page 1/1 as of Mar 08, 2025

Game Records

bullie Records												
Record	Overall	Home	Away	Neutral								
ALL GAMES	8-10	4-5	4-5	0-0								
CONFERENCE	8-10	4-5	4-5	0-0								
NON-CONFERENCE	0-0	0-0	0-0	0-0								

Score by Periods				
Team	1st	2nd	ОТ	тот
Mississippi St.	623	723	31	1377
Opponents	648	740	28	1416

Team Box Score

					Tota	1	3-Poir	nt	F-Thre	ow		Rebounds										
No.	Player	GP-GS	MIN	AVG	FG-FGA		3FG-3FGA			FT%	OFF			AVG	PF	DQ	Α	то	BLK	STL	PTS	AVG
12	HUBBARD, Josh	18-18	617:09	34.3	99-268	.369	54-169	.320	87-97	.897	4	37	41	2.3	36	0	60	27	1	14	339	18.8
3	MURPHY, KeShawn	18-0	452:57	25.2	102-169	.604	0-10	.000	24-49	.490	45	86	131	7.3	36	0	23	30	23	9	228	12.7
22	MELENDEZ, RJ	18-18	458:32	25.5	59-138	.428	17-67	.254	34-45	.756	33	57	90	5.0	43	0	13	21	17	16	169	9.4
0	HARRIS JR., Claudell	18-11	412:39	22.9	57-146	.390	33-104	.317	21-25	.840	3	53	56	3.1	28	0	16	13	2	13	168	9.3
2	KUGEL, Riley	17-7	381:55	22.5	51-127	.402	21-65	.323	28-37	.757	15	32	47	2.8	31	0	22	24	5	20	151	8.9
4	MATTHEWS, Cameron	18-18	585:16	32.5	51-114	.447	5-23	.217	29-55	.527	41	72	113	6.3	51	1	61	53	15	43	136	7.6
23	NWOKO, Michael	18-18	292:58	16.3	41-81	.506	0-4	.000	16-27	.593	28	49	77	4.3	43	1	16	9	13	9	98	5.4
5	JONES JR., Shawn	18-0	360:12	20.0	25-63	.397	10-35	.286	16-21	.762	21	25	46	2.6	30	0	19	7	13	20	76	4.2
21	RUSSELL, Martavious	3-0	15:40	5.2	2-3	.667	0-0	.000	0-0	.000	1	2	3	1.0	3	0	1	1	1	0	4	1.3
34	CHOL, Gai	4-0	10:15	2.6	2-3	.667	0-0	.000	0-0	.000	2	0	2	0.5	3	0	0	0	0	0	4	1.0
6	WARREN, Dellquan	14-0	77:37	5.5	2-7	.286	0-3	.000	0-3	.000	1	11	12	0.9	6	0	15	10	1	4	4	0.3
7	FOUMENA, Jeremy	1-0	02:22	2.4	0-0	.000	0-0	.000	0-0	.000	0	1	1	1.0	0	0	0	0	0	0	0	0.0
8	ALEXANDER, Harrison	4-0	06:07	1.5	0-0	.000	0-0	.000	0-0	.000	0	2	2	0.5	0	0	0	2	0	0	0	0.0
40	JACKSON III, Trey	1-0	01:21	1.4	0-1	.000	0-0	.000	0-0	.000	0	0	0	0.0	1	0	0	0	0	0	0	0.0
Tea	ım										28	20	48					9				
Tot	al	18	3675		491-1120	.438	140-480	.292	255-359	.710	222	447	669	37.2	311	2	246	206	91	148	1377	76.5
Op	ponents	18	3675		487-1078	.452	188-502	.375	254-357	.711	199	457	656	36.4	308	5	267	220	64	122	1416	78.7

Team Statistics

	MS	OPP
Scoring	1377	1416
Points per game	76.5	78.7
Scoring margin	-2.2	-
Field goals-att	491-1120	487-1078
Field goal pct	.438	.452
3 point fg-att	140-480	188-502
3-point FG pct	.292	.375
3-pt FG made per game	7.8	10.4
Free throws-att	255-359	254-357
Free throw pct	.710	.711
F-Throws made per game	14.2	14.1
Rebounds	669	656
Rebounds per game	37.2	36.4
Rebounding margin	+0.7	-
Assists	246	267
Assists per game	13.7	14.8
Turnovers	206	220
Turnovers per game	11.4	12.2
Turnover margin	+0.8	-
Assist/turnover ratio	1.2	1.2
Steals	148	122
Steals per game	8.2	6.8
Blocks	91	64
Blocks per game	5.1	3.6
Winning streak	0	-
Home win streak	0	-
Attendance	83302	112432
Home games-Avg/Game	9-9256	9-12492
Neutral site-Avg/Game	-	0-0

Team Results

Date	Opponent		Score	Att.
01/04/2025	South Carolina	W	85-50	8075
01/07/2025	at Vanderbilt	W	76-64	8688
01/11/2025	Kentucky	L	90-95	9551
01/14/2025	at Auburn	L	66-88	9121
01/18/2025	Ole Miss	Wot	84-81	9448
01/21/2025	at Tennessee	L	56-68	21678
01/25/2025	at South Carolina	Wot	65-60	13203
01/29/2025	Alabama	L	84-88	9283
02/01/2025	Missouri	L	61-88	9584
02/08/2025	at Georgia	W	76-75	10169
02/11/2025	Florida	L	68-81	9401
02/15/2025	at Ole Miss	W	81-71	9759
02/18/2025	Texas A&M	w	70-54	9313
02/22/2025	at Oklahoma	L	87-93	7140
02/25/2025	at Alabama	L	73-111	13474
03/01/2025	LSU	w	81-69	9357
03/04/2025	Texas	Lot	82-87	9290
03/08/2025	at Arkansas	L	92-93	19200



RECORDS WATCH

SEASON · POINTS

RK	PLAYER • SEASON	PTS • GMS
3	Bailey Howell • 1957-58	695 • 25
4	Bailey Howell • 1958-59	688 • 25
5	Bailey Howell • 1956-57	647 • 25
6	Quinndary Weatherspoon • 2018-19	629 • 34
7	Josh Hubbard • 2024-25	616 • 33
8	Darryl Wilson • 1995-96	613 • 34

CAREER • POINTS • THRU 68 GMS

RK	PLAYER • SEASONS	PTS
1		1850
<u> </u>	Bailey Howell • 1957-58-59	
2	Jerry Jenkins • 1973-74-75	1299
3	Josh Hubbard • 2024-25	1214
4	Jim Ashmore • 1954-55-56	1210
5	Cameron Burns • 1989-90-91	1177

CAREER • POINTS

RK	PLAYER • SEASONS	PTS
24	Iverson Molinar • 2020-21-22	1279
25	Jack Bouldin • 1970-71-72	1257
26	Jerry Graves • 1959-60-71	1245
27	Erick Dampier • 1994-95-96	1231
28	Dave Williams • 1966-67-68	1219
	Leland Mitchell • 191-62-63	1219
30	Josh Hubbard • 2024-25	1214
31	Mario Austin • 2001-02-03	1199

CONSECUTIVE GAMES • THREE-POINTER MADE

RK	PLAYER • SEASONS	3-PT
1	Josh Hubbard • 2024-25	46
2	Darryl Wilson • 1995-96	39
3	Dee Bost • 2010-11	29
4	Bart Hyche • 1997-98	26
5	Barry Stewart • 2009-10	25

SEASON • THREE-POINTS MADE

RK PLAYER • SEASON		3FGM • GMS
1	Josh Hubbard • 2023-24	108 • 35
2	Josh Hubbard • 2024-25	104 • 33
3	Darryl Wilson • 1995-96	97 • 34
4	Darryl Wilson • 1994-95	94 • 30
5	Ravern Johnson • 2009-10	87 • 35

CAREER • THREE-POINTERS MADE

RK	PLAYER • SEASONS	3FGM
4	Dee Bost • 2009-10-11-12	237
5	Tyson Carter • 2017-18-19-20	216
6	Josh Hubbard • 2024-25	212
7	Timmy Bowers • 2001-02-03-04	197

CAREER • REBOUNDS

RK	PLAYER • SEASONS	REB
5	Gavin Ware • 2013-14-15-16	888
6	Tolu Smith III • 2021-22-23-24	865
7	Cameron Matthews • 2021-22-23-24-25	861
8	Erick Damper • 1994-95-96	859

SEASON • STEALS

KK	PLAYER • SEASON	STL • GMS
1	Chuck Evans • 1991-92	83 • 28
2	Chuck Evans • 1992-93	82 • 29
	Cameron Matthews • 2024-25	82 • 33
4	Derrick Zimmerman • 2001-02	75 • 35
5	Cameron Matthews • 2023-24	73 • 35

SEC · CAREER · STEALS

RK	PLAYER • SCHOOL	STL
1	Clarence Ceasar • LSU	310
2	Ethan Martin • LSU	279
3	Devon Downey • South Carolina	277
4	Cameron Matthews • State	274
5	Chuck Eidson • South Carolina	272
	Alex Caruso • Texas A&M	272

MISSISSIPPI STATE • ROTATION PLAYERS • NUMERICAL ORDER

NO. 0 • CLAUDELL HARRIS JR. • G • 6-4 • 200 • SR. • HAHNVILLE, LOUISIANA
2024-25 • 9.5 PPG • 107-272 FG • 66-194 3-PT FG • 32-42 FT • 2.8 RPG • 1.2 APG • 0.8 SPG
LAST GAME • VS. NO. 21 MISSOURI • 0 PTS • 0-3 FG • 0-3 3-PT FG • 0-0 FT
2023-24 • BOSTON COLLEGE • 13.7 PPG • 169-419 FG • 88-238 3-PT FG • 52-73 FT • 3.7 RPG • 2.1 APG • 0.8 SPG

- Harris Jr. has played in 129 games with 67 of 81 starts over last 3 seasons.
- Amassed 1,630 points with averages of 10.3 PPG (2021-22 CS) 17.4 PPG (2022-23 CS) 13.7 PPG (2023-24 BC) 9.5 PPG (2024-25 State).
- Posted 10+ PTS in 16 games in 2024-25 where State has an 12-4 record.
- Collected 87 career outings of 10+ PTS fueled by 19 times of 20+ PTS.
- Drained a three-pointer in 23 of last 26 games headed by 20 straight (12/04-02/22). Hit multiple treys in 20 of 33 outings this season.
- Made 265 three-pointers sparked by 79 games with multiple treys.
- Career-high: 34 PTS High Point (01/11/2023) Charleston Southern

- 2024-25 season-high: 21 PTS Prairie View A&M (12/08)
- 2024-25 SEC best: 18 PTS at Arkansas (03/08)
- Harris Jr.'s last 4 efforts of 10+ PTS (02/15-03/13) and 8 of his 16 outings on the season have come off the bench ... Pumped home 12 of his 15 PTS versus No. 7 Texas A&M (02/18) during the 2nd half.
- Notched 20 PTS against West Georgia (11/04) ... First State player since at least 1988-89 to fire in 20 PTS off the bench during a season opener.
- Named 2021–22 All-Big South Freshman Team and 2022–23 All-Big South Second Team during his first two seasons at Charleston Southern.
- Prepped at Hahnville HS under Yussef Jasmine in Louisiana ... Father, Claudell Harris Sr., played basketball at Southeastern Louisiana in 1990-91.

NO. 2 • RILEY KUGEL • G • 6-5 • 210 • JR. • ORLANDO, FLORIDA 2024-25 • 9.2 PPG • 106-248 FG • 37-115 3-PT FG • 46-61 FT • 3.0 RPG • 1.6 APG • 1.1 SPG LAST GAME • VS. NO. 21 MISSOURI • 3 PTS • 0-7 FG • 0-3 3-PT FG • 3-3 FT • 4 REB • 4 ASST • 3 STL • 1 BLK 2023-24 • FLORIDA • 9.2 PPG • 110-279 FG • 34-109 3-PT FG • 48-69 FT • 3.5 RPG • 1.5 APG • 1.1 SPG

- Kugel has played in 97 games with 42 starts between State and Florida.
- Totaled 912 points with averages of 9.9 PPG (2022-23 UF) 9.2 PPG (2023-24 UF) 9.2 PPG (2024-25 State).
- Fired in 10 of his 16 games with 10+ points off the bench at State. The Bulldogs are 11-5 when he scores in double figures this season.
- Posted 10+ PTS during 9 of his last 16 games (01/18-03/13) since missing the game at No. 1 Auburn due to multiple injuries.
- Racked up 45 career games of 10+ PTS fueled by 11 efforts of 20+ PTS.
- Kugel and Murphy have combined to tally 29 GMS of 10+ PTS off bench which is 3rd among SEC bench duos (03/18).

- Career high: 25 PTS vs. No. 13 Baylor (11/24/2023) Florida
- SEC career-best: 24 PTS vs. Kentucky (02/22/2023) Florida
- State season-high: 22 PTS vs. Butler (11/29) with 17 PTS in 2nd half.
- State SEC best: 21 PTS vs. No. 21 Ole Miss (01/18) fueled by go-ahead 3-pointer inside the closing minutes of overtime.
- 34 career games with 2+ treys and 34 career games with multiple assists.
- Named 2022-23 All-SEC Freshman Team (Coaches) and 2023-24 All-SEC Preseason First Team (Coaches) during his two seasons at Florida.
- Prepped at Dr. Phillips HS in Orlando, Florida ... Ranked No. 67 in ESPN's Class of 2022 ... Originally signed with State in November 2021.

NO. 3 KESHAWN MURPHY • F • 6-10 • 230 • R JR. • BIRMINGHAM, ALABAMA 2024-25 • 11.8 PPG • 163-288 FG • 4-26 3-PT FG • 58-95 FT • 7.5 RPG • 1.6 APG • 1.2 BPG • 0.9 SPG LAST GAME • VS. NO. 21 MISSOURI • 18 PTS • 6-12 FG • 0-0 3-PT FG • 6-8 FT • 8 REB • 4 STL • 2 ASST 2023-24 • 4.7 PPG • 39-85 FG • 5-28 3-PT FG • 16-23 FT • 3.1 RPG • 1.0 APG

- Murphy has made 70 of 73 appearances over last 3 seasons off the bench.
- Improved PPG each year and nearly quadrupled his mark from last season to this season: 3.3 (2022-23) 4.7 (2023-24) 11.8 (2024-25).
- Massive jump in RPG each year and more than doubled his mark from last season to this season: (1.7 2022-23) 3.1 (2023-24) 7.5 (2024-25).
- One of the SEC's top 6th men and the league's most improved players ... Paces all SEC players with a 60.4 FG PCT in league games.
- 10+ PTS in 6 straight games (01/25-02/15) and in 13 of his last 17 outings (01/14-03/13) ... Dialed up 13.6 PPG (231 PTS) and 7.5 RPG (127 REB) during the 17-game run.
- \bullet 1 of 4 SEC players with at least 19 GMS of 10+ PTS off the bench in 2024-25 and has secured 14 of those 19 outings against SEC squads.
- Murphy and Kugel have combined to tally 29 GMS of 10+ PTS off bench which is 3rd among SEC duos (03/18) only behind Johnson/Pettiford (Auburn) and Holloway/Dioubate (Alabama).

- Career-high: 20 PTS No. 18 Pittsburgh (12/04) SEC/ACC Challenge
- SEC career-best: 18 PTS 5x All versus top 25 vs. No. 21 Mizzou (03/13) at No. 6 Bama (02/25) No. 3 UF (02/11) No. 4 Bama (01/25) No. 21 0M (01/18)
- State is 11-9 this season and 16-10 for his career when he scores 10+ points ignited by 10 of his top 11 sccoring efforts coming in 2024-25.
- 2024-25 SEC ranks (03/18): 7.45 RPG (8th) 1.15 BPG (14th).
- All 5 career double-doubles in 2024-25 where State has posted a 3-2 mark.
- 18 PTS/11 REB at No. 6 BAMA (02/25) 18 PTS/13 REB vs. No. 3 UF (02/11)
- 18 PTS/11 REB vs. No. 21 OM (01/18) 14 PTS/13 REB vs. UNLV (11/28)
- 18 PTS/14 REB vs. Utah (11/17)
- Distributed 2+ ASST in 25 career games headed by 16x in 2024-25.
- Notched 2+ BLK in 14 career games sparked by 11x in 2024-25
- Prepped under Denton Johnson at Ramsay HS in Alabama ... Rated No. 86 prospect in ESPN's Class of 2021 ... Redshirted the 2021-22 season.

HONOR ROLL

CHRIS JANS • HEAD COACH

- 8 of 9 Seasons with 20+ wins
- 5 NCAA Tournament Appearances
- 4 Conference Regular Season Championships
- 3 Conference Tournament Titles
- 3 Conference Coach of the Year Awards
- 1 Season of 30+ wins

CHRIS JANS • HEAD COACH & ASSISTANT COACH

- 15 Seasons of 20+ Wins
- 10 NCAA Tournament Appearances
- 8 Conference Regular Season Championships
- 6 Conference Coach of the Year Awards
- 5 Conference Tournament Titles
- 4 Seasons of 30+ Wins

JOSH HUBBARD

- 2024-25 John R. Wooden Award Midseason Watch List
- 2024-25 Oscar Robertson Trophy Midseason Watch List
- 2024-25 NABC All-Southeast District 1st Team
- 2024-25 All-SEC 2nd Team Coaches Media
- 2024-25 Preseason All-America Sports Illustrated HM
- 2024-25 Lute Olson Award Early Season Watch List
- 2024-25 Bob Cousy Award Preseason Watch List
- 2024-25 Preseason All-SEC 2nd Team Media & Coaches
- 2024-25 Preseason All-SEC 3rd Team Lindy's
- 2024-25 Arizona Tipoff All-Tournament Team
- 2023-24 All-SEC 2nd Team Coaches Media
- 2023-24 All-SEC Freshman Team Coaches
- 2023-24 All-SEC Tournament Team
- 2023-24 Bailey Howell Trophy Recipient
- 2023-24 5x SEC Freshman of the Week
- 2023-24 SEC First-Year Academic Honor Roll
- ESPN No. 88 National Recruit Class of 2023

CAMERON MATTHEWS

- 2024-25 NABC All-Southeast District 2nd Team
- Naismith Defensive Player of the Year Watch List 1 of 15
- 2024-25 All-SEC Defensive Team Coaches
- 2024-25 Top 10 Glue Guy Jon Rothstein • 2023-24 All-SEC Defensive Team • Coaches
- 2023-24 Top 10 Glue Guy Jon Rothstein

KESHAWN MURPHY

• ESPN No. 86 National Recruit • Class of 2021

DELLOUAN WARREN

• ESPN No. 81 National Recruit • Class of 2024

CLAUDELL HARRIS JR. • CHARLESTON SOUTHERN

- 2022-23 All-Big South Second Team
- 2021-22 All-Big South Freshman Team

RILEY KUGEL • FLORIDA

- 2023-24 Jerry West Award Preseason Watch List
- 2023-24 All-SEC Preseason First Team Coaches
- 2023-24 All-SEC Preseason Second Team Media
- 2022-23 All-SEC Freshman Team Florida
- ESPN No. 67 National Recruit Class of 2022

RJ MELENDEZ • ILLINOIS

• ESPN No. 56 National Recruit • Class of 2021

KING GRACE • SIGNEE

ESPN No. 70 National Recruit • Class of 2025

TEE BARTLETT - SIGNEE

• ESPN No. 89 National Recruit • Class of 2025

JAMARION DAVIS-FLEMING • SIGNEE

• ESPN No. 92 National Recruit • Class of 2025

MISSISSIPPI STATE • ROTATION PLAYERS • NUMERICAL ORDER

NO. 4 • CAMERON MATTHEWS • F • 6-7 • 235 • G SR. • OLIVE BRANCH, MISSISSIPPI 2024-25 • 7.2 PPG • 92-179 FG • 6-25 3-PT FG • 49-99 FT • 6.6 RPG • 3.6 APG • 2.5 SPG • 0.7 BPG LAST GAME • VS. NO. 21 MISSOURI • 4 PTS • 2-2 FG • 0-0 3-PT FG • 0-1 FT • 5 REB • 3 ASST • 1 STL 2023-24 • 9.4 PPG • 131-210 FG • 2-23 3-PT FG • 66-119 FT • 6.8 RPG • 2.9 APG • 2.1 SPG • 0.7 BPG

- Matthews has started in 99 of 102 games over the last three seasons and compiled 31 of his 34 outings with 10+ PTS under Coach Jans.
- As of 03/18, the only player in SEC history and the only NCAA active player to pile up at least 975 points, 850 rebounds, 375 assists and 250 steals.
- 1 of 15 players on the Naismith Defensive Player of the Year Watch List.
- · Two-time All-SEC Defensive Team pick and was a candidate for SEC Defensive Player of the Year ... Joined Jarvis Varnado (2007-08 • 2008-09 • 2009-10) as the only State players to earn multiple All-SEC Defensive nods.
- Impacts winning with +653 plus/minus ratio in 101 GMS under Coach Jans
- Notched 38 GMS with at least a +10 mark and 13x with at least a +20 mark.
- 2024-25 plus/minus rating of +183 with 22 of 33 games as positive.
- 274 STL is 1st in State history Broke State record vs. McNeese (12/14)
- 274 STL is 4th in SEC history and 5th among NCAA active players (03/18)
- Last State player to lead the SEC in SPG: Winsome Frazier (2003-04)
- 861 REB is 7th in State history

- Career-high: 19 PTS 2x No. 6 Kentucky (01/11) vs. Memphis (03/28/2021)
- 2024-25 SEC ranks (03/18): 2.48 SPG (1st) 3.58 APG (T-7th) 6.58 RPG (13th) • 1.47 ASST-TO (14th).
- 8 career double-doubles with 2 in 2024-25 versus ranked teams: 10 PTS/11 REB • No. 21 OM (01/18) • 19 PTS/10 REB/6 STL • No. 6 UK (01/11)
- Over Matthews' career: State is 23-11 when he scores 10+ points, 16-5 when he has 5+ assists and 8-1 when he has 5+ steals.
- Career-high: 8 ASST at SMU (11/22) 66 GMS with 3+ ASST (03/20)
- Career-best: 7 STL at Missouri (02/10/2024) 42 GMS with 3+ STL (03/20)
- 80 of his 98 games with 2+ ASST (81.6 percent), 77 of his 95 games with 5+ REB (81.1 percent) and 60 of his 79 games with 2+ STL (75.9 percent) over the last three seasons under Coach Jans.
- 166 games played which is 1st in State history and sits T-6th among NCAA active players (03/18).

NO. 5 • SHAWN JONES JR. • G • 6-5 • 205 • JR. • HOUSTON, TEXAS

2024-25 • 4.9 PPG • 58-130 FG • 18-60 3-PT FG • 28-37 FT • 2.6 RPG • 0.9 APG • 0.9 SPG • 0.6 BPG LAST GAME • VS. NO. 21 MISSOURI • 10 PTS • 4-6 FG • 2-3 3-PT FG • 0-0 FT • 2 REB • 2 ASST • 2 STL • 1 BLK 2023-24 • 4.5 PPG • 58-138 FG • 18-65 3-PT FG • 23-30 FT • 2.0 RPG • 1.0 APG • 0.7 SPG

- Jones Jr. has made 79 of 92 appearances off the bench during his career with 4 of his top 5 scoring efforts coming against SEC opponents.
- Has 5 career games with 10+ points
- Career-high: 11 PTS 2x Prairie View A&M (12/08)
- SEC career-best: 11 PTS South Carolina (02/28/2023)
- SEC season's best: 10 PTS vs. No. 21 Missouri (03/13) Texas (03/04)
- Posted 7.3 PPG over his last 4 outings (03/04-03/13)
- Collected 9 PTS, 5 REB and 2 BLK vs. LSU (03/12)
- Added 9 PTS and 5 REB at No. 21 Memphis (12/21)
- Started his career as a walkon after he prepped at Shadow Creek HS in Texas under David President.

NO. 12 • JOSH HUBBARD • G • 5-11 • 190 • SO. • MADISON, MISSISSIPPI 2024-25 • 18.7 PPG • 191-485 FG • 104-303 3-PT FG • 130-148 FT • 3.2 APG • 2.2 RPG • 0.9 SPG LAST GAME • VS. NO. 21 MISSOURI • 24 PTS • 8-22 FG • 3-14 3-PT FG • 5-7 FT • 1 REB • 1 STL 2023-24 • 17.1 PPG • 184-478 FG • 108-304 3-PT FG • 122-143 FT • 2.2 RPG • 1.7 APG • 0.7 SPG

- Hubbard has started in 47 consecutive games (01/27/2024-03/13/2025) and scored 10+ points in 40 of last 41 outings (02/24/2024-03/13/2025).
- On 2024-25 John R. Wooden Award and Oscar Robertson Trophy Midseason Watch Lists ... Consensus 2024-25 All-SEC Preseason 2nd Team after he earned 2023-24 All-SEC 2nd Team and All-SEC Freshman Team.
- 2024-25 SEC ranks (03/18): 18.67 PPG (T-3rd) 2.76 ASST-TO (1st) 3.15 3-PT FGs (2nd) • 87.8 FT PCT (6th) • 34.3 3-PT FG PCT (7th) • 3.18 APG (13th)
- 1214 PTS is the most during the 2000s and 7th highest in league history among SEC freshmen/sophomores.
- The 43rd State player to eclipse 1,000 PTS in his 58th career game at Georgia (02/08) and currently ranks 30th in program history (SEE PAGE 2).
- 1 of 4 major conference players (ACC, BIG EAST, Big Ten, Big 12, SEC) with 600+ PTS and 100+ ASST (03/18) ... Flagg (Duke), Jones (Marguette) and Sears (Alabama).
- Drained 212 career three-pointers which is 6th in program history after he canned 100+ treys back-to-back seasons fueled by a school-record 108 triples last season ... Sank multiple treys in 58 of 68 career games.
- Hit a three-pointer in 46 straight games (02/07/24-03/13/25) which broke Darryl Wilson's previous mark which stood for 29 seasons (SEE PAGE 2).

- Career-high: 38 PTS No. 4 Alabama (01/29) 25 PTS in 2nd half
- 38 PTS are the most for a State player during the 2000s, and the most points in program history versus a ranked opponent.
- Notched 10+ points in 62 of 68 games with 17 of his 26 efforts of 20+ points coming against SEC opponents.
- Posted 22.4 PPG (291 PTS) fueled by 45 triples over his last 13 games (01/29-03/13) ... Fired in 20 of 30 points in 2nd half vs. LSU (03/01) ... Dialed up 25 points and a career-high four steals in win over No. 7 Texas A&M (02/18).
- Set State's freshmen scoring record with 598 points in 2023-24 ... Notched 17.1 PPG which was 1st among SEC freshman ... Led nation with 13 games of 20+ points among true freshmen.
- 2023-24 season's best: 34 points No. 16 Kentucky (02/27/2024)
- Non-conference career-high: 29 points vs. Northwestern (11/19/2023)
- 2023-24 & 2024-25 Bailey Howell Trophy Winner awarded to state of Mississippi's top college player ... State has won 7 of 8 Howell Trophies since 2017-18.
- Prepped at Madison-Ridgeland Academy under Richard Duease ... Rated No. 88 recruit in ESPN's Class of 2023 ... Finished as the state of Mississippi's all-time leading school scorer with 4,367 points ... Previous record stood for 37 years held by State's Robert Woodard.

STATS COMPARISON			
STATE	CATEGORY	BAYLOR	
79.8	PTS PG	76.5	
74.2	OPP PTS PG	69.2	
+5.6	MARGIN	+7.3	
45.1	FG PCT	44.8	
43.9	OPP FG PCT	44.3	
31.4	3-PT FG PCT	35.1	
36.1	OPP 3-PT FG PCT	35.0	
8.4	3-PT FGM PG	8.5	
9.2	OPP 3-PT FGM PG	7.9	
70.0	FT PCT	74.5	
14.1	FTM PG	13.8	
14.2	OPP FTM PG	12.9	
38.2	REB PG	36.0	
35.6	OPP REB PG	32.7	
+2.6	REB MARGIN	+3.3	
15.3	ASST PG	14.6	
10.6	TO PG	11.0	
13.4	TO FORCED PG	12.7	
+2.8	TO MARGIN	+1.7	
1.4	ASST-TO RATIO	1.3	
9.2	STL PG	7.6	
4.6	BLK PG	2.9	

HALF TOTALS • HIGHS/LOWS

MOST 1ST HALF POINTS

 STATE
 52
 Bethune-Cookman • 12/30/2024

 OPP
 53
 at No. 6 Alabama • 02/25/2025

FEWEST 1ST HALF POINTS

SIAIL	16	at No. 6 Tennessee • 01/21/2025
OPP	18	South Carolina • 01/04/2025

MOST 2ND HALF POINTS

STATE 55		West Georgia • 11/04/2024	
OPP	59	at Oklahoma • 02/22/2025	

FEWEST 2ND HALF POINTS

 STATE
 27
 at South Carolina • 01/25/2025

 OPP
 22
 Southeastern Louisiana • 11/12/2024

LARGEST HALFTIME LEAD

STATE	25 • 43-18	South Carolina • 01/04/2025
OPP	26 • 53-27	at No. 6 Alahama • 02/25/2025

LARGEST MARGIN OF VICTORY

STATE	35 • 85-50	South Carolina • 01/04/2025
	35 • 101-66	Georgia State • 11/08/2024
	35 • 95-60	West Georgia • 11/04/2024
OPP	38 • 111-73	at No. 6 Alabama • 02/25/2025

LARGEST DEFICIT ERASED TO WIN

 STATE
 15 • 27-12
 Prairie View A&M • 12/08/2024

 OPP
 8 • 12-4
 Texas • 03/04/2025

ON THE AIR - SOCIAL MEDIA

- TV CBS Paramount Plus
- Ch. 4 DirecTV Ch. 4/7761 Dish
- Ch. 1004 MaxxSouth Ch. 4 C-Spire

lan Eagle • Play-by-Play Grant Hill • Analyst Bill Raftery • Analyst Tracy Wolfson • Sideline

RADIO • WLZA-FM 96.1 • Starkville • West Point

- Hail State On-Demand www.HailState.com/Watch
- Hail State App The Varsity Network App

Neil Price • Play-by-Play Richard Williams • Analyst

SOCIAL MEDIA

Facebook

www.Facebook.com/HailStateMBK

• X • Instagram • Coach Jans @HailStateMBK • @CoachChrisJans

MISSISSIPPI STATE • ROTATION PLAYERS • NUMERICAL ORDER

NO. 22 • RJ MELENDEZ • F • 6-7 • 210 • SR. • ARECIBO, PUERTO RICO

2024-25 • 8.9 PPG • 102-231 FG • 32-114 3-PT FG • 58-77 FT • 4.4 RPG • 1.0 SPG • 0.8 APG • 0.7 BPG

LAST GAME • VS. NO. 21 MISSOURI • 12 PTS • 3-11 FG • 1-7 3-PT FG • 5-8 FT • 4 REB • 1 ASST

2023-24 • GEORGIA • 9.6 PPG • 125-277 FG • 35-115 3-PT FG • 60-68 FT • 4.1 RPG • 1.1 SPG • 0.8 APG

- Melendez has played in 123 games with 54 starts over his four seasons.
- Notched 915 points with averages of 3.8 PPG (2021-22 ILL) 6.0 PPG (2022-23 ILL) 9.6 PPG (2023-24 UGA) 8.9 (2024-25 State)
- Compiled 45 career games of 10+ points where his teams have posted a cumlative 27-18 record.
- Tallied 17 games of 10+ PTS where State is 10-7 this season with 11 of 17 occassions in SEC action ... 10 PTS during 6 of last 9 outings (02/15-03/13).
- His Illinois teams were 43-26 with 2022 and 2023 NCAA Tournament trips.
- His Georgia squad went 20-17 and made the 2024 NIT Final Four.

- Career-high: 35 PTS at Florida (01/27/2024) Georgia
- SEC career-high: 19 PTS at Vanderbilt (01/07) State
- Non-conference season's best: 18 PTS McNeese (12/14)
- Tacked on 17 PTS and 5 REB at No. 19 Ole Miss (02/15)
- Registered 15 PTS and 10 REB at No. 1 Auburn (01/14)
- Collected 15 PTS, 8 REB, 3 ASST and 2 STL versus Texas (03/04)
- State's 1st player from Puerto Rico ... Notable NBA Players from Puerto Rico include Jose Alvarado (New Orleans Pelicans) Carlos Arroyo Jose Barea.
- Prepped at Central Pointe Christian Academy in Kissimmee, Florida ... Rated the No. 56 prospect ESPN's Class of 2021.

NO. 23 • MICHAEL NWOKO • C • 6-10 • 245 • SO. • TORONTO, ONTARIO • CANADA 2024-25 • 6.3 PPG • 83-156 FG • 1-7 3-PT FG • 40-66 FT • 4.6 RPG • 0.8 BPG • 0.7 APG LAST GAME • VS. NO. 21 MISSOURI • 2 PTS • 1-3 FG • 0-0 3-PT FG • 0-0 FT • 1 REB • 1 BLK 2023-24 • MIAMI • 2.7 PPG • 33-59 FG • 0-2 3-PT FG • 11-18 FT • 2.0 RPG

- Nwoko has played in 62 games between State and Miami and found a home where he's started 30 straight games (11/17-03/13) in 2024-25.
- Improved PPG: 2.7 PPG (2023-24 UM) 6.3 PPG (2024-25 State)
- Solid jump in RPG: 2.0 RPG (2023-24 UM) 4.6 RPG (2024-25 State)
- Collected 7 games of 10+ points where State has a 5-2 record.
- Secured 9 of his top 10 scoring efforts in Maroon and White this season.
- Career-high: 18 PTS 2x vs. Central Michigan (12/17) State
- 1st double-double: 18 PTS/11 REB No. 18 Pittsburgh (12/04) State
- SEC-high: 11 PTS 2x at Georgia (02/08) at South Carolina (01/25)
- Provided 16 of his 21 games with 5+ REB for the Bulldogs.
- All 6 games with 2+ BLK are this season at State.
- Played high school at Prolific Prep in Napa, California ... Represented Canada at 2022 FIBA U18 Americas Championship and 2023 FIBA U19 World Cup.

NO. 6 • DELLQUAN WARREN • G • 6-2 • 180 • FR. • ERIE, PENNSYLVANIA 2024-25 • 0.6 PPG • 6-18 FG • 2-10 3-PT FG • 1-5 FT • 1.3 APG • 0.9 RPG LAST GAME • VS. NO. 21 MISSOURI • 0 PTS • 0-0 FG • 0-0 3-PT FG • 0-0 FT

- Warren has seen action in 25 games off the bench which includes each of State's last 13 SEC games (01/29-03/13).
- Dished out 2+ assists in 9 games and added 2+ steals on 3 occassions.
- Season-high: 4 assists vs. LSU (03/12) Georgia State (11/08)
- Season-high: 3 steals West Georgia (11/04)

- Season-high: 5 PTS vs. LSU (03/12) SEC Tournament
- Notched 2 PTS, 3 REB and 3 ASST vs. South Carolina (01/04)
- Played his final prep season at Our Savior Lutheran in New York which is same program as State's Dashawn Davis (2022-23 • 2023-24) ... Rated No. 78 in ESPN's Class of 2024 ... Recruited by FSU and Penn State among others.

NO. 34 • GAI CHOL • C • 7-0 • 245 • SO. • JUBA, SOUTH SUDAN
2024-25 • 1.5 PPG • 9-16 FG • 0-1 3-PT FG • 4-5 FT • 0.8 RPG

LAST GAME • VS. NO. 21 MISSOURI • DNP • 0 PTS • 0-0 FG • 0-0 3-PT FG • 0-0 FT
2023-24 • 2.1 PPG • 12-20 FG • 0-0 3-PT FG • 10-10 FT • 1.4 RPG

MATCHUP BREAKDOWN

MISSISSIPPI STATE
Record

 Ranking
 RV • AP • USA Today

 Last Game
 L • 85-73 • vs. No. 21 Missouri • 03/13

21-12 • 8-10 SEC

Head Coach Chris Jans State Record 63-39 • 3rd Season

NCAA Division I Record
Jans vs. Baylor
Leading Scorer
Leading Rebounder
Leading Assists
Leading Steals
Leading Steals
Leading Blocks

North Season

First Meeting
Josh Hubbard • 18.7 PPG
KeShawn Murphy • 7.5 RPG
Cameron Matthews • 3.6 APG
Leading Steals
Leading Blocks

North Season

KeShawn Murphy • 1.2 BPG

BAYLOR

 Record
 19-14 • 10-10 Big 12

 Ranking
 NR • AP • USA Today

L • 76-74 • vs. No. 9 Texas Tech • 03/13

Head CoachScott DrewSchool Record463-258 • 22nd SeasonNCAA Division I Record483-269 • 23rd Season

Drew vs. State 1-1

Leading Scorer
Leading Rebounder
Leading Assists
Leading Steals
Leading Blocks

Norchad Omier • 15.9 PPG
Norchad Omier • 10.9 RPG
Robert Wright • 4.3 APG
V.J. Edgecombe • 2.1 SPG
Norchad Omier • 1.0 BPG

THE LEFTOVERS • MISSOURI

TEAM NOTES

- No. 21 Missouri scored 16 of the last 20 points over the last 4:13 of the contest to break a tie score and emerge with an 85-73 decision over Mississippi State during Thursday's second round of the 2025 SEC Tournament
- The contest featured 17 ties and nine lead changes, the latest coming at 69-69.
- The Bulldogs sit at 21-12 and will await an at-large bid to next week's NCAA Tournament. The NCAA Field
 of 68 will be announced Sunday at 5 p.m. CT televised by CBS.
- Missouri claimed both meetings with State during 2024-25. However, the Bulldogs still hold an all-time series advantage at 14-8. Tonight's meeting was the first between the two programs at the SEC Tournament.
- With Missouri leading 28-20 at the 8:19 mark of the first half, the Bulldogs held them scoreless for over three and a half minutes before tying the game, 28-28, with an and-one from KeShawn Murphy at the 4:54 to go.
- The Tigers scored the last five of the opening half to take a 39-34 spread into the locker capped by a Caleb Grill triple at the buzzer.
- After being fouled on a three-point attempt, Riley Kugel sank three free throws to give State a 45-43 edge with 14:40 remaining in the second half. It marked the Bulldogs first lead since a 10-9 advantage with 15:23 left during the opening half.
- A key to Missouri salting the game away down the stretch was connecting on all eight of their foul shots inside the final minute.
- State fell to 4-2 this season and 17-7 over the last three seasons under Coach Jans in games played at a neutral site.
- The Bulldogs forced 14 of the game's 22 turnovers and converted on 15 of the contest's 26 points off miscues.
- The Maroon and White has committed 351 turnovers this season, shattering the program's lowest total through 33 games.
- The Bulldogs tallied 11 steals to bring its season total to 304 which is the most in program history through 33 games.
- The 11 steals are also tied for the fourth most forced in an SEC Tournament game in program history.
- State grabbed 14 of the game's 23 offensive rebounds which led to a 17-12 advantage in second-chance points
- The Maroon and White dropped to 11-6 in 2024-25 and 34-12 over the last three seasons under Coach Jans when making 15+ free throws.
- As a team, State connected on 24-of-66 from the field (36.4 percent), recorded a 6-of-30 clip from three-point territory (20.0 percent) and was 19-of-27 on its foul shots (70.4 percent).
- The Bulldogs dropped to 19-8 this season and 45-15 over the last three seasons under Coach Jans when scoring at least 70 points.
- State is averaging 79.8 points through 33 games, which is the Bulldogs' highest scoring average since the 1990-91 season and fifth-best in program history.
- The Bulldogs have drained 277 three-pointers this season which sits at fourth-best in program history through 33 games.
- Conversely, Missouri recorded a 27-for-55 shooting effort (49.1 percent), hit on a 8-for-24 three-point clip (33.3 percent), and knocked down 23-28 at the charity stripe (82.1 percent).

JOSH HUBBARD

- Started his 47th consecutive game over the last two seasons.
- Notched a team-leading 24 points on 8-of-22 shooting.
- Hubbard has recorded four games of 20+ points at the SEC Tournament and is now tied with Darryl Wilson (1994-95-96) for the most in program history.
- His 24 points are the third-highest by a State player versus a ranked opponent during a SEC Tournament game.
- •The 24-point performance gives Hubbard 1214 career points which allows him to pass Mario Austin (2001-02-03) for 30th place in program history.
- Hubbard owns most points scored among SEC freshmen and sophomore players during the 2000s. The
 1214 points are also seventh in SEC history for players during their freshman and sophomore seasons.
- Hubbard also continued to build on the most points scored by a State player during their freshman and sophomore seasons in program history.

- Hubbard also has notched 616 points this season, which surpassed Iverson Molinar (2021-22), his own freshman season mark (2023-24) and Darryl Wilson (1995-96) to take 7th place in program history. He is 13 points away from eclipsing Quinndary Weatherspoon (2018-19) for 6th place.
- The 1214 points also are the third-most in program history through 68 career games trailing only Bailey Howell (1957-58-59) and Jerry Jenkins (1973-74-75).
- Hubbard is the only player in school history to make 100 three pointers in two seasons. He's up to 104 this season and 212 for his career, which sits at sixth place in program history.
- Posted double figures in 62 of 68 games with 17 of his 26 efforts of 20+ points coming against SEC opponents.
- Buried at least one trey in 46 straight games dating back to the Georgia game on 02/07/2024. The 46-game run is the longest streak in program history.
- Knocked down multiple triples in 29 of 33 games this season and in 58 of 68 career games.
- Made at least five free throws in four of his last five outings.
- Has hit five or more free throws in 14 games this season and 27 times over his career.

RILEY KUGE

- Started in nine straight games, in 13 games total this season and for the 42nd time during his career.
- Added three points to go along with four boards, four assists, three steals and a rejection.
- · Notched multiple assists in 12 games this season and in 34 career outings.
- Swiped multiple steals in nine outings this season and in 21 career games.

RJ MELENDEZ

- Made his 28th start in State's last 29 games and his 54th career start over 123 games.
- Secured his 12 points, four rebounds and an assist.
- State is 11-6 this season when Melendez scores in double figures and teams that Melendez are a part of are 27-18.
- Hit five free throws in a game for the 5th time this season and the 13th career occasion.

CAMERON MATTHEWS

- Started in 99 of the team's last 102 games over the last three seasons under Coach Jans.
- Competed in his program-leading 166th game.
- Began the scoring with a layup over the defender on the inside.
- Has a cumulative +/- total of +653 over his last three seasons under Coach Jans.
- Added four points, five boards, three dimes and a steal.
- Brought his career steal total to 274 as he continues to build on his school record which he set during the McNeese game on 12/14.
- Matthews' 274 steals steals sit him at fourth place all-time in SEC history.
- Brought his season steals total to 82 which ties him with Chuck Evans (1992-93) for second place in program history.
- His five rebounds moved his career total to 861 which allowed him to surpass Erick Dampier (1994-95-96) for 7th place on State's all-time list.
- Grabbed at least five boards in 28 out of 33 games this season and in 95 career games.
- Distributed multiple assists in 29 games this season and 98 times over his career.

MICHAEL NWOKO

- Made his 30th straight start and his 32nd career start between State and Miami over the last two seasons.
- Tucked away two points, one rebound and a block in the effort.

BENCH

- State's bench outscored the Tigers' reserves by a 28-20 margin.
- KeShawn Murphy and Shawn Jones Jr. were responsible for all 28 of State's reserve points.
- Murphy stuffed the stat sheet by equaling his SEC season-high with 18 points, led the team with eight rebounds, tied his career-best with four steals and added two dimes.
- The 18 points tied the third-most by a State player off the bench during a SEC Tournament game.
- His 18 points are the most for a State player off the bench since Aric Holman ripped off 20 points versus No. 8 Tennessee on 03/15/2019.
- \bullet Dished out multiple dimes in 16 games this season and in 25 career outings.
- Grabbed at least five rebounds in 28 out of 33 games this season and in 36 career games.
- Seven of Murphy's nine career outings with multiple takeaways have come during the 2024-25 season.
- Shawn Jones Jr. matched his SEC season best with 10 points to go along with two assists, two steals, two rebounds and a block.
- Four of his five career outings of 10+ points have come against SEC opponents.
- Tied a career high with two triples made for the second straight contest and has buried multiple in 10 career names
- Swiped multiple steals in nine outings this season and in 18 career games.

WINDICATORS • TEAM

- State is 19-8 this season and 45-15 over the last three seasons under Coach Jans when scoring 70 or more points. Conversely, the Bulldogs are 14-1 this season and 51-12 over the last three seasons under Coach Jans when holding their opponents to less than 70 points.
- State is 19-4 this season and 56-17 over the last three seasons under Coach Jans when shooting 40.0 percent or higher. Also, the Bulldogs are 13-0 this season and 38-5 over the last three seasons under Coach Jans when holding their opponent to under a 40 percent shooting clip.
- State is 14-3 this season and 48-15 over the last three seasons under Coach Jans when outrebounding its opponent. The Bulldogs also are 10-4 this season and 32-10 over the last three seasons under Coach Jans when grabbing 40+ rebounds.
- State is 15-2 this season and 49-7 over the last three seasons under Coach Jans when leading at the half.
- State is 10-5 this season and 40-13 over the last three seasons under Coach Jans when making more free throws than its opponent.
- State is 11-6 this season and 34-12 over the last three seasons under Coach Jans when making 15 or more free throws. When upping the mark to 20-plus made foul shots, the Bulldogs are 3-1 this season and 10-2 over the last three seasons under Coach Jans.
- State is 12-7 this season and 25-11 over the last three seasons under Coach Jans when four players score in double figures.
- When adding a 5th player to reach double figures, State has secured a 7-3 mark this season. Overall, Coach Jans is 21-3 over his nine seasons as a NCAA Division I coach when his teams accomplish the feat.
- State is 6-3 this season and 27-11 over the last three seasons under Coach Jans during day games. Day games are considered contests that tipoff before 5 p.m. local time.
- State is 2-1 this season and 5-3 over the last three seasons under Coach Jans in overtime games. Coach Jans has notched a 9-4 mark over his nine-year coaching career during overtime games.
- State posted a 12-1 mark in non-conference action and improved to 35-3 during non-conference regular season games under Coach Jans. The 35 non-conference victories are the most in program history over a three-season span eclipsing Rick Stansbury's previous mark of 34 in 2001-02, 2002-03 and 2003-04.

WINDICATORS • PLAYERS

- State is 4-4 this season and 23-11 over the last four seasons when Cameron Matthews scores 10+ points.
- State is 8-1 this season and 16-5 over the his five-year career when Cameron Matthews has 5+ assists.
- State is 8-1 over the last three seasons when Cameron Matthews has 5+ steals.
- State is 9-4 this season when Cameron Matthews leads the team in rebounds and 4-1 this season when Matthews has secured 10+ rebounds
- State is 20-12 this season and 38-24 over the last two seasons when Josh Hubbard scores 10+ points.
- State is 8-5 this season and 14-12 over the last two seasons when Josh Hubbard scores 20+ points.
- State is 7-2 this season when Josh Hubbard has 5+ assists.
- State is 11-9 this season and 16-10 over the last three seasons when KeShawn Murphy scores 10+ points.
- $\bullet \, \text{State is 3-0 this season and 4-1 over the last three seasons when KeShawn Murphy leads \, \text{State in scoring.} } \\$
- State is 11-7 this season and 13-7 over the last three seasons when KeShawn Murphy leads State in rebounding.
- State is 3-2 this season when KeShawn Murphy complies a double-double.
- State is 5-2 this season when Michael Nwoko dials up 10+ points.
- State is 2-0 this season when Michael Nwoko secures a double-double.
- State is 2-0 this season and teams that Claudell Harris Jr. are apart of are 14-5 when he scores 20+ points. The Bulldogs also are 12-4 when Harris Jr. scores 10+ points this season.
- \bullet State is 11-5 this season when Riley Kugel scores 10+ points.
- State is 4-1 this season when Riley Kugel leads the team in scoring.
- State is 10-7 this season and teams that R.J. Melendez are apart of are 27-18 when he scores 10+ points.

LET'S DANCE

- In total, Mississippi State has secured 10 of its 14 NCAA Tournament selections since the 2001-02 season. The Bulldogs are making their first back-to-back-to-back NCAA Tournament trips going back to the 2002-03, 2003-04 and 2004-05 seasons. The only other time State strung together three NCAA Tournament bids in a row was in 2001-02, 2002-03 and 2003-04.
- State was one of a single NCAA Tournament record 14 SEC schools chosen among the NCAA's Field of 68. The Maroon and White are joined by SEC regular season champion Auburn, SEC Tournament champion Florida along with Alabama, Arkansas, Georgia, Kentucky, Missouri, Oklahoma, Ole Miss, Tennessee, Texas, Texas A&M and Vanderbilt.
- The Bulldogs advanced to the 1996 NCAA Final Four under Richard Williams, who is the program's radio analyst, when Mississippi State defeated VCU Virginia Commonwealth, Princeton, UConn Connecticut and Cincinnati.

BOTH STATE BASKETBALL TEAMS IN MARCH MADNESS FOR THE 6TH TIME

• The State men's and women's basketball teams have qualified for the NCAA Tournament during the same season for the second time in the last three seasons, the third time since 2018-19 and for the sixth time overall in school history. The Bulldogs are 1 of 8 SEC programs to have both their men's and women's team in this year's big dance.

SEASON • TEAM	SEED	POSTSEASON
2002 • Men	3	NCAA 32
2002 • Women	12	NCAA 32
2003 • Men	5	NCAA 64
2003 • Women	3	NCAA 32
2009 • Men	13	NCAA 64
2009 • Women	11	NCAA 32
2019 • Men	5	NCAA 64
2019 • Women	1	NCAA 8
2023 • Men	12	NCAA 68
2023 • Women	11	NCAA 32
2025 • Men	8	
2025 • Women	9	

STATE VERSUS THE NCAA FIELD OF 68

- This season, State has faced 16 teams in the 2025 NCAA Tournament field. The Maroon and White dialed up wins in both of their non-conference decisions over McNeese on 12/14 and at Memphis on 12/21.
- The Tigers have gone on to post a 20-2 mark since the State game with setbacks to Temple and Wichita State, whereas McNeese has won 22 of its 23 decisions with the lone loss to Nicholls following the State matchup.

THE 8-9 MATCHUP IN THE BIG DANCE

• Friday's matchup with Baylor will mark State's second straight NCAA Tournament game in an 8-9 matchup held in the state of North Carolina.

DATE	OPPONENT • STATE SEED	SCORE
03/18/2005	vs. Stanford • [9]	W • 93-70
03/21/2008	vs. Oregon • [8]	W • 76-69
03/21/2024	vs. Michigan State • [8]	L•69-51

1 OF 3 NATIONALLY WITH AT LEAST 2 NCAA NET QUAD 1 ROAD WINS IN NON-CONFERENCE

• As of 03/18, State is one of three teams in the country (Memphis, Tennessee) with at least two NCAA NET Quad 1 true road wins during the non-conference action.

SCH00L	NCAA NET Q1 NON-CON ROAD WINS	
State	at Memphis ∙ at SMU	
Tennessee	at Illinois • at Louisville	
Memphis	at Clemson • at Virginia • at San Francisco	

1 OF 5 NATIONALLY WITH AT LEAST 6 NCAA NET QUAD 1/QUAD 2 NON-CONFERENCE WINS

- As of 03/18, State is one of five teams (Alabama, Auburn, Memphis, Texas A&M) in the country with at least 6 non-conference wins against NCAA NET Quad 1/Quad 2 teams this season.
- Only State and Auburn have posted a 6-1 record or better in those NCAA NET Quad 1/Quad 2 non-conference games.

SCH00L	NCAA NET Q1/Q2 RECORD
Auburn	6-1
State	6-1

 As of 03/18, the Bulldogs are one of seven SEC teams (Alabama, Auburn, Florida, Ole Miss, Tennessee, Texas A&M) and one of 27 teams nationally with at least 13 total NCAA NET Quad 1 and Quad 2 wins.

JOSH AMONG THE SEC'S BEST EVER AS A FRESHMEN AND SOPHOMORE

• Josh Hubbard has racked up 1214 points which is tops among SEC freshmen and sophomore players during the 2000s as he surpassed Florida's Nick Calathes at last week's SEC Tournament. The 1214 points also are 7th in SEC history for players during their freshmen and sophomore seasons.

RANK	PLAYER • SCHOOL	YEARS	PTS
1	Mahmoud Abdul-Rauf • LSU	1989-90	1854
2	Allan Houston • Tennessee	1990-91	1415
3	Bernard King • Tennessee	1975-76	1290
4	Jacky Dorsey • Georgia	1975-76	1234
5	Shaquille O'Neal • LSU	1990-91	1219
6	James Robinson • Alabama	1991-92	1215
7	Josh Hubbard • State	2024-25	1214
8	Nick Calathes • Florida	2008-09	1170

 Hubbard joins Erick Dampier (1993-94 • 2nd, 1994-95 • 1st) as the only State players to notch All-SEC status during their freshman and sophomore seasons.

JOSH THE ONLY ONE AT STATE IN THE 600 PTS/100 ASST CLUB

- Josh Hubbard became the 6th player at State to pile up over 500 points and 100 assists during the same season. Since then, Hubbard has upped his mark to becoming the only player to amass over 600 points and 100 assists for the Maroon and White in the same year.
- Nationally, Hubbard is one of four players among the power 5 basketball conferences (ACC BIG EAST Big Ten Big 12 SEC) to dial up over 600 points and 100 assists this season.

SCH00L	PLAYER	CLASS	PTS • ASST
State	Josh Hubbard	So.	616 • 105
Marquette	Kam Jones	Sr.	638 • 195
Alabama	Mark Sears	G Sr.	616 • 163
Duke	Cooper Flagg	Fr.	604 • 131

JOSH MAKES IT MULTIPLE 550+ PTS SEASONS

• Josh Hubbard is the 3rd player in State history with consecutive 550-point seasons after his 17-point output at Arkansas (03/08) during the regular season finale.

SEASONS	PLAYER	PTS • FR • SO • JR • SR
1957-58-59	Bailey Howell	• 647 • 695 • 688
2006-07-08	Jamont Gordon	• 561 • 584 •
2024-25	Josh Hubbard	598 • 616

KESHAWN AND RILEY HAVE BEEN ONE OF THE SEC'S TOP BENCH DUOS

- \bullet As of 03/18, KeShawn Murphy and Riley Kugel are 2 of 12 SEC players to produce at least 10 games of 10+ PTS off the bench.
- The 29 combined outings of 10+ points for Murphy and Kugel are third-most among SEC duos. The pair is joined by Auburn's Tahaad Pettiford and Chaney Johnson as the only duos to have each member with 10+ games of double figues off the bench.

RANK	DUO • SCHOOL	10+ BENCH GMS
1	Aden Holloway and Mouhamed Dioubate • Alabama	33
	Tahaad Pettiford and Chaney Johnson • Auburn	30
3	KeShawn Murphy and Riley Kugel ∙ State	29
4	Caleb Grill • Marques Warrick	27

MURPH KICKING IT INTO A DIFFERENT GEAR OVER THE LAST 17 GAMES

- KeShawn Murphy piled up 10+ points in 6 straight games (01/25-02/15) and in 12 of his last 17 outings dating back to the Auburn game (01/14-03/13).
- Over the 17-game run, Murphy has posted 13.6 points (231 PTS) on 59.3 percent shooting (99-of-167) coupled with 7.5 rebounds (127 REB) per game fueled by a trio of double-doubles.
- Murphy has produced 14 of his 19 outings of 10+ points off the bench versus SEC opponents. His 19 outings of 10+ points is good enough for a 3rd place tie.

RANK	PLAYER • SCHOOL	10+ BENCH GMS • SEC
1	Aden Holloway • Alabama	22 • 15
	Jaemyn Brakefield • Ole Miss	21 • 14
3	Caleb Grill • Missouri	19 • 15
	KeShawn Murphy • State	19 • 14
5	Tahaad Pettiford • Auburn	17 • 11
	Jordan Gainey • Tennessee	17•9

THE MOST GAMES EVER AGAINST AP TOP 25 OPPONENTS IN 2024-25

- Everyone talks about their SEC schedule being a gauntlet, but the Bulldogs have had to face off with the SEC's elite not only this season but in all three seasons under Coach Jans.
- State played 10 of 13 games against AP Top 25 competition (01/11-02/25) with seven of those 10 ranked outings versus AP Top 10 foes that started against No. 6 Kentucky and wrapped up at No. 6 Alabama.
- Playing AP Top 25 games is no stranger to State under Coach Jans as three of the program's top six singleseason marks are listed below.

RANK	TEAM	AP TOP 25 GMS • COACH
1	2024-25	12 · Jans
2	2023-24	9 • Jans
	1999-2000	9 • Stansbury
5	2022-23	8 • Jans
	2001-02	8 • Stansbury
	1983-84	8 • Boyd

• Over the last three seasons and heading into NCAA Tournament/NIT action, State has played 27 games against SEC ranked opponents which includes a league-best 16 SEC matchups versus AP Top 10 foes.

TEAM	AP TOP 10 SEC OPP
Mississippi State	16
Florida	12
Georgia	12
Kentucky	12
Vanderbilt	12
TEAM	AP TOP 25 SEC OPP
Vanderbilt	28
Mississippi State	27
Alabama	26
	Mississippi State Florida Georgia Kentucky Vanderbilt TEAM Vanderbilt Mississippi State

STATE'S KEN POM NUMBERS UNDER COACH JANS

• As of 03/18, State has improved its adjusted offensive efficiency under Coach Jans during each of its first three seasons and has climbed into the nation's top 25 this season. From Coach Jans first season until now, the Bulldogs have jumped 153 spots in the Ken Pom rankings.

SEASON	ADJUSTED OFFENSIVE EFFICIENCY	KEN POM RANK
2022-23	104.8	176th
2023-24	113.0	73rd
2024-25	118.8	23rd

LIMITING TURNOVERS AT A RECORD RATE THRU 33 GAMES

• State has committed only 351 turnovers which shatters a program-low dating back to at least 1979-80 season.

RANK	TEAM	TO • GMS
1	2024-25	351
2	1984-85	378 • 28
3	1988-89	390 • 28
	1986-87	390 • 28

• The Bulldogs have had 12 games of committing less than 10 turnovers and notched a 7-5 mark in 2024-25. State has accomplished the feat 22 times over three seasons en route to a 15-7 record under Coach Jans which includes a program-low for a single-game with 2 turnovers at Arkansas (03/08).

SWIPING STEALS AT A RECORD PACE THRU 33 GAMES

• State's defense has collected 304 steals which is the most in program history thru 33 games. The top two marks have come under Coach Jans.

RANK	TEAM	STL • GMS
1	2024-25	304
2	2022-23	292
2	2003-04	280 • 30
4	2001-02	276

• The Bulldogs have recorded 10+ steals on 12 occasions and are 10-2 this season. Overall, State has dialed up double-digit steals 36 times under Coach Jans and compiled a 29-7 record.

NOTEBOOK

RAINING TRIPLES THRU 33 GAMES

• State's offense has canned 278 three-pointers which is 4th most in program history.

RANK	TEAM	3-PT FGM
1	2009-10	300
2	2018-19	284
3	2008-09	281
4	2024-25	277
5	2006-07	261

- The Bulldogs have hit 10+ treys on 11 ocassions and gone 7-4 this season. Overall, State has compiled a 12-5 record in three seasons under Coach Jans when sinking double-digit triples.
- The Maroon and White canned a program SEC Tournament mark of 15 treys versus LSU (03/12).

THE OFFENSE THRU 33 GAMES

• State's offense has piled up 79.8 points per game which is the program's 5th highest mark and best since the 1990-91 season.

RANK	TEAM	PPG
1	1956-57	84.8 • FINAL
2	1974-75	81.0 • FINAL
3	1990-91	80.8 • FINAL
4	1976-77	80.1 • FINAL
5	2024-25	79.8
6	1973-74	77.9 • FINAL

THE BENCH BRIGADE

• As of 03/18, State's bench has dialed up 995 points at a 30.15 per game clip which is 3rd among SEC schools.

RANK	SCH00L	BENCH PPG
1	Missouri	36.12
2	Alabama	33.91
3	Mississippi State	30.15
4	Vanderbilt	29.03
5	Auburn	26.97

• During the Coach Jans era, State has racked up 40+ bench points on 15 occassions which includes six times this season. The Bulldogs are 6-0 in 2024-25 and 14-1 overall when scoring 40+ bench points.

STRONG IN THE PAINT

• As of 03/18, State has racked up a 1216 paint points at a 36.85 per game clip which is tied for 3rd on the SEC leaderboard.

RANK	SCH00L	PAINT PPG
1	Alabama	39.09
2	Florida	37.76
3	Mississippi State	36.85
	Kentucky	36.85
5	Vanderbilt	36.06

• State has amassed 40+ points in the paint 31 times over three seasons under Coach Jans which includes 12 occassions this season. The Bulldogs are 10-2 this season and 23-8 overall when scoring at least 40 paint points.

CASHING IN ON SECOND CHANCE POINTS

• As of 03/18, State has piled up 469 points at a 14.21 per game clip which is 3rd among SEC schools.

RANK	SCHOOL	2ND CHANCE PPG
1	Texas A&M	17.00
2	Florida	15.42
3	Mississippi State	14.21
4	Auburn	14.12
5	Alabama	13.82

MORE ON COACH JANS

- Coach Jans has built the foundation of his programs on a culture of accountability. His teams have racked up 20-plus victories on 14 occasions during his 15 seasons as a head coach at the NCAA Division I and NJCAA junior college ranks. The only time that a Coach Jans team didn't reach the 20-win plateau was in 2020-21 when his New Mexico State squad played a 20-game schedule with zero home games.
- As a junior college head coach, Coach Jans won the 1997-98 NJCAA Division II National Championship with a 31-6 record at Kirkwood Community College in Cedar Rapids, Iowa. His entire Kirkwood squad was inducted into the school's Hall of Fame on 02/09/2024.
- Coach Jans got his first taste of the Division I level as an assistant coach at Idaho (1999-2001) under David Farrar and at Illinois State (2004-07) on Porter Moser's staff.
- Coach Jans played a vital role as an assistant coach at Wichita State for Gregg Marshall which was headed by a 2013 NCAA Final Four run, five NCAA Tournament trips and four Missouri Valley Conference regular season championships.
- Coach Jans was the 2015 Joe B. Hall National Coach of the Year recepient after a 21-win campaign during his first season as a NCAA Division I head coach while at Bowling Green.
- Coach Jans ushered in an unprecedented run of success over a five-year span at New Mexico State where he guided the Aggies to a 122-32 record sparked by three NCAA Tournament trips. The program was in-line for a 4th NCAA Tournament appearance before the 2019-20 postseason was cancelled.
- As the WAC's standard bearer, Coach Jans and his New Mexico State teams won four WAC regular season crowns and amassed a 64-13 record in conference games. The .831 clip was the second-highest conference winning percentage in the nation during the five-year span.
- His New Mexico State squad pulled a patented 12-5 upset over Connecticut during the 2022 Big Dance in Buffalo, New York. Coach Jans is the last coach to defeat two-time defending national champion UConn led by Dan Hurley in NCAA Tournament play and was the last coach to defeat the Huskies on a neutral court, a span of 984 days, until Memphis defeated UConn at the 2024 Maui Invitational.
- In 2022-23, Coach Jans became the 3rd coach in SEC history to start his opening campaign with at least 11 straight victories at State. Since then, Chris Beard of Ole Miss has joined the list.

FIRST-YEAR COACHING STARTS • SEC HISTORY

RANK	COACH · SCHOOL · SEASON	RECORD
1	John Calipari • Kentucky • 2009-10	19-0
2	Floyd Burdette • Alabama • 1946-47	14-0
3	Chris Beard • Ole Miss • 2023-24	13-0
4	Chris Jans • Mississippi State • 2022-23	11-0

COACH JANS IS 2ND AMONG SEC 3RD YEAR COACHES

- As of 03/18, Coach Jans has amassed 63 victories at State which is 2nd among the SEC third-year coaches who have coached all three of their seasons inside the SEC.
- Coach Jans is the only active SEC coach at his respective school to post a pair of 20-win seasons during their first two SEC seasons with John Calipari entering his first season at Arkansas and Eric Musselman now coaching at Southern Cal.

RANK	COACH • SCHOOL	WINS	
1	Todd Golden • Florida	69	
2	Chris Jans • Mississippi State	63	
3	Michael White • Georgia	56	
4	Dennis Gates • Missouri	55	
5	Lamont Paris • South Carolina	49	
6	Matt McMahon • LSU	45	

COACH JANS • THE BEST AT STATE IN 1ST 3 SEASONS

• As of 03/18, State has collected 63 wins under Coach Jans which is a new program watermark for a head coach during his first three seasons.

RANK	SEASONS • COACH	WINS
1	2023-24-25 • Chris Jans	63
2	2016-17-18 • Ben Howland	55
3	1999-2000-01 • Rick Stansbury	52
4	1956-57-58 • Babe McCarthy	49

NOTEBOOK

COACH JANS • HALFTIME COMEBACKS

- Coach Jans has registered 30 halftime comebacks wins as a head coach. The Bulldogs have secured multiple comebacks during all three seasons and 10 halftime comebacks total with Coach Jans at the helm.
- 18 of the 30 halftime comebacks for Coach Jans have came against a conference opponent and 12 of the 30 comebacks having resulted in at least a 10-point victory.
- Coach Jans squads have earned halftime comebacks in consecutive games three times, most recently against Utah and at SMU earlier this season.
- The other two occassions came at Central Michigan and at Northern Illinois in 2014-15 while Coach Jans was at Bowling Green in addition to games against Grand Canyon and Cal State Bakersfield in 2018-19 while Coach Jans was at New Mexico State.

COACH JANS HALFTIME COMEBACKS • 30

MISS	ISSIPP	I STAT	E • 10
------	--------	--------	--------

MISSISSIPPI STATE • 1	U		
SEASON • DATE	OPPONENT	HALFTIME SCORE • DEFICIT	FINAL
2024-25 • 03/01/2025	LSU [SEC]	37-35 • -2	81-69
2024-25 • 02/18/2025	[7] Texas A&M [SEC]	as A&M [SEC] 31-30 • -1	
2024-25 • 11/22/2024	at SMU • Southern Methodist	38-33 • -5	84-79
2024-25 • 11/17/2024	vs. Utah	39-28 • -11	78-73
2023-24 • 03/14/2024	vs. LSU [SEC-T]	29-22 • -7	70-60
2023-24 • 02/21/2024	Ole Miss [SEC]	44-40 • -4	83-71
2023-24 • 11/19/2023	vs. Northwestern	29-27 • -2	66-57
2022-23 • 02/18/2023	at Ole Miss [SEC]	33-32 • -1	69-61 • OT
2022-23 • 12/17/2022	Nicholls	30-27 • -3	68-66
2022-23 • 11/07/2022	Texas A&M-Corpus Christi	30-25 • -5	63-44
NEW MEXICO STATE • 1	12		
SEASON • DATE	OPPONENT	HALFTIME SCORE • DEFICIT	FINAL
2021-22 • 02/03/2022	Cal Baptist [WAC]	33-23 • -10	68-57
2021-22 • 12/15/2021	at Washington State	35-22 • -13	64-61
2021-22 • 12/06/2021	at New Mexico	31-27 • -4	78-76 • OT
2021-22 • 11/18/2021	vs. Davidson	33-28 • -5	75-64
2020-21 • None			
2019-20 • 02/09/2020	at Kansas City [WAC]	30-27 • -3	67-61
2019-20 • 01/05/2020	at Cal Baptist [WAC]	37-36 • -1	86-71
2018-19 • 02/16/2019	Seattle U [WAC]	29-22 • -7	59-53
2018-19 • 01/19/2019	at Utah Valley [WAC]	39-33 • -6	83-78
2018-19 • 01/12/2019	Cal State Bakersfield [WAC]	29-22 • -7	73-62
2018-19 • 01/10/2019	Grand Canyon [WAC]	41-38 • -3	77-75
2017-18 • 03/09/2018	vs. Seattle U [WAC-T]	43-37 • -6	84-79
2017-18 • 02/10/2018	Grand Canyon [WAC]	40-34 • -6	74-70
BOWLING GREEN • 8			
SEASON • DATE	OPPONENT	HALFTIME SCORE • DEFICIT	FINAL
2014-15 • 03/17/2015	at Saint Francis [CIT]	33-30 • -3	67-64
2014-15 • 02/07/2015	at Northern Illinois [MAC]	31-28 • -3	69-65
2014-15 • 02/04/2015	at Central Michigan [MAC]	30-28 • -2	76-74 • OT
2014-15 • 01/17/2015	Ball State [MAC]	27-23 • -4	58-46
2014-15 • 01/07/2015	at Kent State [MAC]	35-26 • -9	68-64
2014-15 • 12/28/2014	at South Florida • USF	34-31 • -3	79-70
2014-15 • 12/13/2014	Cleveland State	31-24 • -7	67-57
2014-15 • 11/19/2014	Wright State	28-27 • -1	70-55

STATE'S BEST • SEC HALFTIME COMEBACKS • RANKED OPPONENTS

• The Bulldogs have earned 12 halftime comebacks versus SEC ranked opponents since the 1980-81 season and have overcame a 10-plus point deficit on three occassions, each of which is bolded below.

SEASON • DATE	OPPONENT	HALFTIME SCORE • DEFICIT	FINAL
2024-25 • 02/18/2025	[7] Texas A&M	31-30 • -1	70-54
2020-21 • 01/05/2021	[13] Missouri	39-27 • -12	78-63
2009-10 • 01/09/2010	at [14] Ole Miss	42-37 • -5	80-75
2003-04 • 02/11/2004	at [25] South Carolina	34-32 • -2	79-75 • OT
2001-02 • 03/08/2002	vs. [11] Florida [SEC-T]	25-22 • -3	62-52
2001-02 • 01/05/2002	[6] Kentucky	40-24 • -16	74-69 • OT
1999-2000 • 02/02/2000	[22] LSU	35-30 • -5	68-66
1998-99 • 01/30/1999	[25] Florida	42-32 • -10	66-63
1994-95 • 02/01/1995	[25] Florida	28-19 • -9	70-47
1992-93 • 01/27/1993	[16] Arkansas	33-28 • -5	80-76 • OT
1988-89 • 02/04/1989	[19] LSU	38-34 • -4	96-79
1982-83 • 01/15/1983	at [18] Tennessee	37-36 • -1	75-74 • OT

STATE'S BEST • SEC HALFTIME COMEBACKS • ROAD GAMES

• The Bulldogs have rallied from a 10-plus point deficit 6 times in SEC road games since the 1980-81 season.

SEASON • DATE	OPPONENT	HALFTIME SCORE • DEFICIT	FINAL
2019-20 • 01/28/2020	at Florida [SEC]	45-35 • -10	78-71
2011-12 • 01/21/2012	at Vanderbilt [SEC]	39-28 • -11	78-77 • OT
2003-04 • 03/06/2004	at Alabama [SEC]	47-31 • -16	82-81 • OT
2003-04 • 01/07/2004	at Ole Miss [SEC]	29-19 • -10	61-54
1994-95 • 01/07/1995	at Georgia [SEC]	36-26 • -10	60-59
1990-91 • 02/13/1991	at Ole Miss [SEC]	42-27 • -15	84-77

STATE'S BEST - SEC ROAD GAMES - MARGIN OF VICTORY

• State posted a 75-51 rout at Missouri last season which matched the program's 4th largest margin of victory and the program's largest during a SEC road game dating back to a 79-54 triumph at Florida on 07/21/1990

STATE MARGIN OF VICTORY • SEC ROAD GAMES • SEC HISTORY

SEASON • DATE	OPPONENT	MOV • SCORE	COACH
1958-59 • 02/14/1959	9 at Florida +37 • 105-68		McCarthy
1962-63 • 02/23/1963	at LSU	+ 35 • 99-64	McCarthy
1989-90 • 02/21/1990	at Florida	+25 • 79-54	Williams
2023-24 • 02/10/2024	at Missouri	+24 • 75-51	Jans
1961-62 • 02/10/1962	at Tennessee	+24 • 91-67	McCarthy

#STATETOTHELEAGUE • #PRODAWGS

- Quinndary Weatherspoon (Golden State Warriors 2021-22) joined Bailey Howell (Boston Celtics 1967-68 & 1968-69) and Jarvis Varnado (Miami Heat 2012-13) as the three State players to win an NBA Championship.
- This season, Mississippi State has 3 players on NBA G League rosters listed below. On 01/05, Smith III agreed to a two-way contract with the Detroit Pistons.

NBA G-LEAGUE DAWGS

PLAYER • YEARS AT STATE	G LEAGUE TEAM • NBA FRANCHISE
Reggie Perry • 2019-20	Greensboro Swarm • Charlotte Hornets
Tolu Smith III • 2021-22-23-24	Motor City Cruise • Detroit Pistons
Robert Woodard II • 2019-20	Delaware Blue Coats • Philadelphia 76ers

• In total, State has 22 players in professional basketball which include five players from the Coach Jans era playing overseas in Dashawn Davis, Eric Reed Jr., Will McNair Jr., Tolu Smith III and Tyler Stevenson.

INTERNATIONAL DAWGS • LISTED ALPHABETICALLY

PLAYER • YEARS AT STATE	COUNTRY
Dee Bost • 2009-10-11-12	Spain • Qatar
Garrison Brooks • 2022	Lithuania
Tyson Carter • 2017-18-19-20	Spain
Travis Daniels • 2015-16	Argentina
Dashawn Davis • 2023-24	Norway
Aric Holman • 2016-17-18-19	Taiwan
Jalen Johnson • 2021	Portugal
Roquez Johnson • 2012-13-14-15	Chile
Will McNair Jr. • 2023	Turkey
lverson Molinar • 2020-21-22	Israel
Arnett Moultrie • 2012	Taiwan
Eric Reed Jr. • 2023	Belgium
Piotr Stelmach • 2004-05-06-07	Malta
Tyler Stevenson • 2023	Romania
D.J. Stewart Jr. • 2020-21	Slovenia
Craig Sword • 2013-14-15-16	Taiwan
Fred Thomas • 2013-14-15-16	Brazil
Gavin Ware • 2013-14-15-16	France
Quinndary Weatherspoon • 2016-17-18-19	China

SERIES HISTORY • STATE VS. BAYLOR

BAYLOR SEASON • DATE	STATE • OPP	0 • 3-1 RESULT	H•1-0 STREAK	A • 1-0 RECORD	N•1-1 Location
1959-60 • 12/18/1959		W • 70-61 • 0T	W • 1	1-0	Murray, KY • N
1989-90 • 03/15/1990		W • 84-75	W • 2	2-0	Starkville • H
2011-12 • 12/28/2011	15 • 6	L • 54-52	L•1	2-1	Dallas, TX • N
2017-18 • 03/18/2018		W • 78-77	W•1	3-1	Waco • A
BIG 12					23-25
SCH00L					W-L
Arizona					2-2
Arizona State					1-2
Baylor					3-1
BYU • Brigham Young					2-1
Cincinnati					3-3
Colorado					0-0
Houston					2-5
Iowa State					3-0
Kansas					0-0
Kansas State					1-3
Oklahoma State					0-0
TCU • Texas Christian					2-3
Texas Tech					0-3
UCF • Central Florida					0-1
Utah					3-0
West Virginia					1-1

NCAA TOURNAMENT • TEAM HISTORY

NCAA TOURNAMENT HISTORY • 11-13

03/21/2025 • [8] Mississippi State vs. [9] Baylor	1st Round • 64
2024 WEST REGION CHARLOTTE NORTH CAROLINA	
2024 • WEST REGION • CHARLOTTE, NORTH CAROLINA 03/21/2024 • [9] Michigan State 69, [8] Mississippi State 51	1st Round • 64
03/21/2024 • [3] Michigan State 03, [6] Mississippi State 31	15t Noullu • 04
2023 • MIDWEST REGION • DAYTON, OHIO	
03/14/2023 • [11] PITT • Pittsburgh 60, [11] Mississippi State 59	1st Round • 68
2019 • EAST REGION • SAN JOSE, CALIFORNIA	
03/22/2019 • [12] Liberty 80, [5] Mississippi State 76	1st Round • 64
2009 • WEST REGION • PORTLAND, OREGON	
03/19/2009 • [4] Washington 71, [13] Mississippi State 58	1st Round • 64
2008 • SOUTH REGION • NORTH LITTLE ROCK, ARKANSAS	
03/21/2008 • [8] Mississippi State 76, [9] Oregon 69	1st Round • 64
03/23/2008 • [1] Memphis 77, [8] Mississippi State 74	2nd Round • 32
2005 • SOUTH REGION • CHARLOTTE, NORTH CAROLINA 03/18/2005 • [9] Mississippi State 93, [8] Stanford 70	1st Round • 64
03/20/2005 • [3] Mississippi State 93, [6] Statitora 70	2nd Round • 32
03/20/2003 • [1] Dune 03, [3] Mississippi State 33	Zila Noulla • 32
2004 • SOUTH REGION • ORLANDO, FLORIDA	
03/19/2004 • [2] Mississippi State 85, [15] Monmouth 52	1st Round • 64
03/21/2004 • [7] Xavier • Ohio 89, [2] Mississippi State 74	2nd Round • 32
2003 • EAST REGION • BIRMINGHAM, ALABAMA	
03/21/2003 • [12] Butler 47, [5] Mississippi State 46	1st Round • 64
2002 • MIDWEST REGION • DALLAS, TEXAS	
03/15/2002 • [3] Mississippi State 70, [14] McNeese State 58	1st Round • 64
03/17/2002 • [6] Texas 68, [3] Mississippi State 64	2nd Round • 32
1996 • SOUTHEAST REGION • INDIANAPOLIS, INDIANA	
03/14/1996 • [5] Mississippi State 58, [12] VCU • Virginia Commonwealth	51 1st Round • 64
03/16/1996 • [5] Mississippi State 63, [13] Princeton 41	2nd Round • 32
1996 • SOUTHEAST REGION • LEXINGTON, KENTUCKY	
03/22/1996 • [5] Mississippi State 60, [1] UConn • Connecticut 55	Regional Semifinals • 16
03/24/1996 • [5] Mississippi State 73, [2] Cincinnati 63	Regional Final • 8
1996 • FINAL FOUR • LEXINGTON, KENTUCKY	
03/30/1996 • [4] Syracuse 77, [5] Mississippi State 69	National Semifinals • 4
1995 • WEST REGION • BOISE, IDAHO	1-4 D 1 C 4
03/17/1995 • [5] Mississippi State 75, [12] Santa Clara 67 03/19/1995 • [5] Mississippi State 78, [4] Utah 64	1st Round • 64 2nd Round • 32
03/ 19/ 1993 • [3] Mississippi State 76, [4] Otan 04	Ziiu Nouliu • 32
1995 • WEST REGION • OAKLAND, CALIFORNIA	
03/23/1995 • [1] UCLA 86, [5] Mississippi State 67	Regional Semifinals • 16
1991 • EAST REGION • SYRACUSE, NEW YORK	
03/15/1991 • [12] Eastern Michigan 76, [5] Mississippi State 56	1st Round • 64
03/13/1391 • [12] Eastern Wilchigan 70, [3] Wississippi State 30	
1963 • MIDEAST REGION • EAST LANSING MICHIGAN 03/15/1963 • Loyola Chicago 61, Mississippi State 51	Regional Semifinals • 16

[] - Seed for NCAA Tournament in region

2025 NCAA TOURNAMENT • HEAD COACH: CHRIS JANS

Scoring: Josh Hubbard • 18.7 PPG Rebounds Leader: KeShawn Murphy • 7.5 RPG Assists Leader: Cameron Matthews • 3.6 APG Blocks Leader: KeShawn Murphy • 1.2 BPG

Steals Leader: Cameron Matthews • 2.5 SPG

2024 NCAA TOURNAMENT • HEAD COACH: CHRIS JANS

Scoring: Josh Hubbard • 17.1 PPG Rebounds Leader: Tolu Smith III • 8.1 RPG Assists Leader: Cameron Matthews • 2.9 APG Blocks Leader: Cameron Matthews • 0.7 BPG

Steals Leader: Cameron Matthews • 2.1 SPG

2023 NCAA TOURNAMENT • HEAD COACH: CHRIS JANS

Scoring Leader: Tolu Smith III • 15.7 PPG Rebounds Leader: Tolu Smith III • 8.5 RPG Assists Leader: Dashawn Davis • 3.5 APG Blocks Leader: Tolu Smith III • 0.7 BPG

Steals Leader: Shakeel Moore and Dashawn Davis • 1.7 SPG

2019 NCAA TOURNAMENT • HEAD COACH: BEN HOWLAND

Scoring Leader: Quinndary Weatherspoon • 18.5 PPG Rebounds Leader: Reggie Perry • 7.2 RPG Assists Leader: Lamar Peters • 5.2 APG Blocks Leader: Abdul Ado • 1.8 BPG

Steals Leader: Lamar Peters and Quinndary Weatherspoon • 1.7 SPG

2009 NCAA TOURNAMENT • HEAD COACH: RICK STANSBURY

Rebounds Leader: Jarvis Varnado • 8.8 RPG Scoring Leader: Jarvis Varnado • 12.9 PPG Assists Leader: Dee Bost • 2.8 APG Blocks Leader: Jarvis Varnado • 4.7 BPG Steals Leader: Dee Bost • 1.4 SPG

2008 NCAA TOURNAMENT • HEAD COACH: RICK STANSBURY

Scoring Leader: Charles Rhodes • 17.4 PPG Rebounds Leader: Rhodes • Varnado • 7.8 RPG Assists Leader: Jamont Gordon • 4.9 APG Blocks Leader: Jarvis Varnado • 4.6 BPG Steals Leader: Barry Stewart • 1.3 SPG

2005 NCAA TOURNAMENT • HEAD COACH: RICK STANSBURY

Scoring Leader: Lawrence Roberts • 16.1 PPG Rebounds Leader: Lawrence Roberts • 10.0 RPG Assists Leader: Gary Ervin • 4.5 APG Blocks Leader: Marcus Campbell • 1.0 BPG

Steals Leader: Lawrence Roberts • 1.4 SPG

2004 NCAA TOURNAMENT • HEAD COACH: RICK STANSBURY

Scoring Leader: Lawrence Roberts • 16.9 PPG Rebounds Leader: Lawrence Roberts • 10.1 RPG Assists Leader: Timmy Bowers • 4.8 APG Blocks Leader: Branden Vincent • 1.3 BPG Steals Leader: Timmy Bowers • 1.9 SPG

2003 NCAA TOURNAMENT • HEAD COACH: RICK STANSBURY

Scoring Leader: Mario Austin • 15.5 PPG Rehounds Leader: Mario Austin • 7.7 RPG Assists Leader: Derrick Zimmerman • 5.5 APG Blocks Leader: Derrick Zimmerman • 0.8 BPG

Steals Leader: Derrick Zimmerman • 1.9 SPG

2002 NCAA TOURNAMENT • HEAD COACH: RICK STANSBURY

Scoring Leader: Mario Austin • 16.1 PPG Rehounds Leader: Mario Austin • 7.6 RPG Assists Leader: Derrick Zimmerman • 6.0 APG Blocks Leader: Derrick Zimmerman • 0.8 BPG

Steals Leader: Derrick Zimmerman • 2.1 SPG

1996 NCAA TOURNAMENT • HEAD COACH: RICHARD WILLIAMS

Scoring Leader: Darryl Wilson • 18.0 PPG Rebounds Leader: Erick Dampier • 9.6 RPG Assists Leader: Marcus Bullard • 5.1 APG Blocks Leader: Erick Dampier • 3.1 BPG

Steals Leader: Marcus Bullard • 1.5 SPG

1995 NCAA TOURNAMENT • HEAD COACH: RICHARD WILLIAMS

Scoring Leader: Darryl Wilson • 17.8 PPG Rebounds Leader: Erick Dampier • 9.7 RPG Blocks Leader: Erick Dampier • 2.6 BPG Assists Leader: T.J. Honore • 3.8 APG Steals Leader: Darryl Wilson • 1.5 SPG

1991 NCAA TOURNAMENT • HEAD COACH: RICHARD WILLIAMS

Scoring Leader: Cameron Burns • 16.9 PPG Rebounds Leader: Greg Carter • 7.8 RPG Blocks Leader: Brad Smith • 0.6 BPG Assists Leader: Doug Hartsfield • 4.3 APG

Steals Leader: Tony Watts • 1.7 SPG

1963 NCAA TOURNAMENT • HEAD COACH: BABE MCCARTHY

Scoring Leader: Leland Mitchell • 17.1 PPG Rebounds Leader: Leland Mitchell • 9.8 RPG

NCAA TOURNAMENT • INDIVIDUAL GAME RECORDS **POINTS SCORED 3-POINT FIELD GOALS MADE** RANK PTS **PLAYER OPPONENT** SEASON · DATE RANK 3PM **PLAYER OPPONENT SEASON • DATE** 2007-08 • 03/21/2008 Darryl Wilson vs. [3] UConn • Connecticut Charles Rhodes vs. Oregon 1995-96 • 03/22/1996 34 7 2 32 Darryl Wilson vs. [19] Utah 1994-95 • 03/19/1995 2 6 Winsome Frazier vs. Stanford 2004-05 • 03/18/2005 3 27 Quinndary Weatherspoon vs. Liberty 2018-19 • 03/22/2019 6 Darryl Wilson vs. [15] Syracuse 1995-96 • 03/30/1996 27 Darryl Wilson vs. [3] UConn • Connecticut 1995-96 • 03/22/1996 4 5 Darryl Wilson vs. [1] UCLA 1994-95 • 03/23/1995 5 25 Mario Austin vs. McNeese State 2001-02 • 03/15/2002 5 4 Lamar Peters vs. Liberty 2018-19 • 03/22/2019 6 23 Lawrence Roberts vs. Stanford 2004-05 • 03/18/2005 4 Jamont Gordon vs. [2] Memphis 2007-08 • 03/23/2008 23 vs. [7] Cincinnati vs. Oregon Dontae' Jones 1995-96 • 03/24/1996 4 Barry Stewart 2007-08 • 03/21/2008 23 Leland Mitchell vs. Bowling Green 4 Marcus Grant vs. [19] Utah 1994-95 • 03/19/1995 1962-63 • 03/16/1963 9 22 Darryl Wilson vs. [1] UCLA 1994-95 • 03/23/1995 22 Cameron Burns vs. Eastern Michigan 1990-91 • 03/15/1991 3-POINT FIELD GOALS ATTEMPTED 11 21 Lamar Peters vs. Liberty 2018-19 • 03/22/2019 RANK 3PA **PLAYER OPPONENT** SEASON · DATE 21 Darryl Wilson Jamont Gordon vs. [2] Memphis vs. [1] UCLA 1994-95 • 03/23/1995 2007-08 • 03/23/2008 14 21 Erick Dampier vs. [19] Utah 1994-95 • 03/19/1995 2 13 Darryl Wilson vs. [15] Syracuse 1995-96 • 03/30/1996 14 20 Winsome Frazier vs. Stanford 2004-05 • 03/18/2005 3 11 Josh Hubbard vs. Michigan State 2023-24 • 03/21/2024 20 2001-02 • 03/15/2002 Darryl Wilson vs. [3] UConn • Connecticut Marckell Patterson vs. McNeese State 11 1995-96 • 03/22/1996 5 Winsome Frazier 20 Darryl Wilson vs. [15] Syracuse 1995-96 • 03/30/1996 9 vs. Xavier • Ohio 2003-04 • 03/21/2004 20 **Erick Dampier** vs. Princeton 1995-96 • 03/16/1996 9 Darryl Wilson vs. Santa Clara 1994-95 • 03/17/1995 7 8 Lamar Peters vs. Liberty 2018-19 • 03/22/2019 **POINTS SCORED • BENCH** 8 **Barry Stewart** vs. Oregon 2007-08 • 03/21/2008 PLAYER **OPPONENT** SEASON · DATE Winsome Frazier RANK PTS 8 vs. [3] Duke 2004-05 • 03/20/2005 13 Robert Woodard II vs. Liberty 2018-19 • 03/22/2019 8 Winsome Frazier vs. Stanford 2004-05 • 03/18/2005 vs. Monmouth 2 11 Gary Ervin 2003-04 • 03/19/2004 8 Timmy Bowers vs. Butler 2002-03 • 03/21/2003 2001-02 • 03/15/2002 8 **Timmy Bowers** 11 vs. McNeese State Timmy Bowers vs. Texas 2001-02 • 03/17/2002 4 10 Marcus Bullard vs. [1] UCLA 1994-95 • 03/23/1995 8 Darryl Wilson vs. [19] Utah 1994-95 • 03/19/1995 10 Russell Walters vs. [1] UCLA 1994-95 • 03/23/1995 3-POINT FIELD GOAL PERCENTAGE • MIN: 3 3-PT FGM 10 **Tony Watts** vs. Eastern Michigan 1990-91 • 03/15/1991 PCT **PLAYER OPPONENT** SEASON - DATE 20+ POINT GAMES 100.0 • 3-3 Shane Power vs. Monmouth 2003-04 • 03/19/2004 RANK 20+ PTS **PLAYER SEASONS** BY SEASON 80.0 • 4-5 Marcus Grant vs. [19] Utah 2 1994-95 • 03/19/1995 Darryl Wison 1995-96 80.0 • 4-5 T.J. Honore vs. Santa Clara 2 • 2 1994-95 • 03/17/1995 1995-96 4 1.1 75.0 • 6-8 Winsome Frazier 2 Erick Dampier vs. Stanford 2004-05 • 03/18/2005 3 Quinndary Weatherspoon 2019 75.0 • 3-4 Winsome Frazier vs. Butler 2002-03 • 03/21/2003 1 1 1 **Lamar Peters** 2019 1 FREE THROWS MADE Charles Rhodes 2008 1 1 Jamont Gordon 2008 1 RANK FTM **PLAYER OPPONENT** SEASON • DATE Lawrence Roberts 2005 1 14 Charles Rhodes vs. Oregon 2007-08 • 03/21/2008 Ouinndary Weatherspoon Winsome Frazier 2005 2 13 vs. Liberty 2018-19 • 03/22/2019 1 Marckell Patterson Leland Mitchell vs. Bowling Green 2002 13 1962-63 • 03/16/1963 1 Mario Austin 2002 1 10 Darryl Wilson vs. [19] Utah 1994-95 • 03/19/1995 1996 9 Dontae' Jones 5 Mario Austin vs. McNeese State 2001-02 • 03/15/2002 1 1 Cameron Burns 1991 9 Darryl Wilson vs. [7] Cincinnati 1995-96 • 03/24/1996 Leland Mitchell 9 Darryl Wilson 1963 1 vs. Santa Clara 1994-95 • 03/17/1995 **FIELD GOALS MADE FREE THROWS ATTEMPTS** PLAYER **OPPONENT** SEASON · DATE RANK FTA **OPPONENT** SEASON • DATE RANK FGM PLAYER 10 Charles Rhodes vs. Oregon 2007-08 • 03/21/2008 18 **Charles Rhodes** vs. Oregon 2007-08 • 03/21/2008 10 Erick Dampier vs. Princeton 1995-96 • 03/16/1996 2 16 Quinndary Weatherspoon vs. Liberty 2018-19 • 03/22/2019 10 Darryl Wilson vs. [19] Utah 1994-95 • 03/19/1995 16 Leland Mitchell vs. Bowling Green 1962-63 • 03/16/1963 4 9 Marckell Patterson vs. McNeese State 2001-02 • 03/15/2002 14 Mario Austin vs. McNeese State 2001-02 • 03/15/2002 9 Dontae' Jones vs. [7] Cincinnati 1995-96 • 03/24/1996 5 12 Darryl Wilson vs. [7] Cincinnati 1995-96 • 03/24/1996 9 Darryl Wilson 10 vs. [3] UConn • Connecticut 1995-96 • 03/22/1996 6 Lawrence Roberts vs. [3] Duke 2004-05 • 03/20/2005 9 Erick Dampier vs. [19] Utah 1994-95 • 03/19/1995 10 Branden Vincent vs. Monmouth 2003-04 • 03/19/2004 Darryl Wilson vs. [19] Utah 10 1994-95 • 03/19/1995 **FIELD GOALS ATTEMPTED** 10 Darryl Wilson vs. Santa Clara 1994-95 • 03/17/1995 **RANK PLAYER OPPONENT** SEASON · DATE **FGA** Darryl Wilson FREE THROW PERCENTAGE • MIN: 5 FTM vs. [1] UCLA 1994-95 • 03/23/1995 21 **OPPONENT** 2 20 Darryl Wilson vs. [19] Utah 1994-95 • 03/19/1995 RANK **PCT PLAYER SEASON • DATE** 3 19 **Greg Carter** vs. Eastern Michigan 1990-91 • 03/15/1991 100.0 • 10-10 Darryl Wilson vs. [19] Utah 1994-95 • 03/19/1995 Lawrence Roberts 4 18 Josh Hubbard vs. Michigan State 2023-24 • 03/21/2024 100.0 • 5-5 vs. Monmouth 2003-04 • 03/19/2004 18 Lawrence Roberts vs. [3] Duke 2004-05 • 03/20/2005 100.0 • 5-5 Michal Ignerski vs. Texas 2001-02 • 03/17/2002 4 18 Cameron Burns vs. Eastern Michigan 1990-91 • 03/15/1991 90.0 • 9-10 Darryl Wilson vs. Santa Clara 1994-95 • 03/17/1995

5

SEASON · DATE

2007-08 • 03/21/2008

1995-96 • 03/16/1996

2001-02 • 03/15/2002

2004-05 • 03/18/2005

1994-95 • 03/17/1995

FIELD GOAL PERCENTAGE • MIN: 5 FGM

PCT 83.3 • 10-12

83.3 • 10-12

81.8 • 9-11

77.8 • 7-9

75.0 • 6-8

PLAYER

Charles Rhodes

Erick Dampier

Marckell Patterson

Winsome Frazier

T.J. Honore

RANK

3

5

OPPONENT

vs. Oregon

vs. Princeton

vs. McNeese State

vs. Stanford

vs. Santa Clara

87.5 • 7-8

Jarvis Varnado

vs. [2] Memphis

2007-08 • 03/23/2008

NCAA TOURNAMENT • INDIVIDUAL GAME RECORDS

REBOUN		DIAVED	ODDONENT	CEACON DATE	DOUBLE-DO	OUBLES	DIAVED	OPPONENT	CEACON DATE
RANK	REB 14	PLAYER Lawrence Roberts	OPPONENT vs. Stanford	SEASON • DATE 2004-05 • 03/18/2005	PTS • REB 21 • 11		PLAYER Jamont Gordon	vs. [2] Memphis	SEASON • DATE 2007-08 • 03/23/2008
	14	Erick Dampier	vs. [15] Syracuse	1995-96 • 03/30/1996	14 • 10		Charles Rhodes		2007-08 • 03/23/2008
3	13	D.J. Jeffries	vs. Pitt • Pittsburgh	2022-23 • 03/14/2023	17 • 11		Lawrence Roberts	vs. [2] Memphis vs. [3] Duke	2004-05 • 03/20/2005
,	13	Dontae' Jones	vs. [7] Cincinnati	1995-96 • 03/24/1996	23 • 14		Lawrence Roberts	vs. Stanford	2004-05 • 03/18/2005
5	12	Branden Vincent	vs. Xavier • Ohio	2003-04 • 03/21/2004	11 • 12		Branden Vincent	vs. Xavier • Ohio	2003-04 • 03/21/2004
6	11	Jamont Gordon	vs. [2] Memphis	2007-08 • 03/23/2008	14 • 11		Branden Vincent	vs. Monmouth	2003-04 • 03/19/2004
	11	Jamont Gordon	vs. Oregon	2007-08 • 03/21/2008	18 • 10		Mario Austin	vs. Butler	2002-03 • 03/21/2003
	11	Lawrence Roberts	vs. [3] Duke	2004-05 • 03/20/2005	12 • 14		Erick Dampier	vs. [15] Syracuse	1995-96 • 03/30/1996
	11	Branden Vincent	vs. Monmouth	2003-04 • 03/19/2004	23 • 13		Dontae' Jones	vs. [7] Cincinnati	1995-96 • 03/24/1996
	11	Leland Mitchell	vs. Loyola • Chicago	1962-63 • 03/15/1963	13 • 10		Dontae' Jones	vs. [3] UConn • Connecticut	1995-96 • 03/22/1996
11	10	Reggie Perry	vs. Liberty	2018-19 • 03/22/2019	13 • 10		Dontae' Jones	vs. VCU • Virginia Commonwealth	1995-96 • 03/14/1996
	10	Charles Rhodes	vs. [2] Memphis	2007-08 • 03/23/2008	21 • 10		Erick Dampier	vs. [19] Utah	1994-95 • 03/19/1995
	10	Mario Austin	vs. Butler	2002-03 • 03/21/2003	14 • 11		Leland Mitchell	vs. [3] Loyola • Chicago	1962-63 • 03/15/1963
	10	Russell Walters	vs. [7] Cincinnati	1995-96 • 03/24/1996					
	10 10	Dontae' Jones Dontae' Jones	vs. [3] UConn • Connecticut vs. VCU • Virginia Commonwealth	1995-96 • 03/22/1996 1995-96 • 03/14/1996	DOUBLE-DO				
	10	Marcus Grant	vs. [1] UCLA	1994-95 • 03/23/1995	RANK	DD	PLAYER	SEASONS	BY SEASON
	10	Erick Dampier	vs. [19] Utah	1994-95 • 03/19/1995	1	3	Dontae' Jones	1996	3
	10	Litek bampier	v3. [17] Otali	1777 73 * 03/17/1773	2	2	Lawrence Roberts	2005	2
OFFENSI	VE REBOUN	NDS				2	Branden Vincent	2004	2
RANK	O-REB	PLAYER	OPPONENT	SEASON • DATE		2	Erick Dampier	1995-96	1.1
1	6	Branden Vincent	vs. Xavier • Ohio	2003-04 • 03/21/2004	5	1	Charles Rhodes	2008	1
2	5	Lawrence Roberts	vs. [3] Duke	2004-05 • 03/20/2005		1	Jamont Gordon	2008	1
	5	Erick Dampier	vs. [15] Syracuse	1995-96 • 03/30/1996		1	Mario Austin	2003	1
	5	Erick Dampier	vs. [7] Cincinnati	1995-96 • 03/24/1996		1	Leland Mitchell	1963	1
					OPPONENT	. POINTS	SCORED		
	VE REBOUN					PTS	PLAYER	SCHOOL	SEASON • DATE
RANK	D-REB	PLAYER	OPPONENT	SEASON • DATE	1	31	Lionel Chalmers	Xavier • Ohio	2003-04 • 03/21/2004
1	12	D.J. Jeffries	vs. Pitt • Pittsburgh	2022-23 • 03/14/2023	2	30	Caleb Hornesley	Liberty	2003-04 • 03/22/2019
2	11	Jamont Gordon	vs. [2] Memphis	2007-08 • 03/23/2008	3	24	Danny Fortson	[7] Cincinnati	1995-96 • 03/24/1996
4	11 10	Lawrence Roberts Jamont Gordon	vs. Stanford vs. Oregon	2004-05 • 03/18/2005	4	23	Quincy Pondexter	[15] Washington	2008-09 • 03/19/2009
4	10	Dontae' Jones	vs. (7) Cincinnati	2007-08 • 03/21/2008 1995-96 • 03/24/1996	5	22	Malik Hairston	Oregon	2007-08 • 03/21/2008
6	9	Branden Vincent	vs. [/] Circiniau	2003-04 • 03/19/2004		22	Daniel Ewing	[3] Duke	2004-05 • 03/20/2005
U	9	Erick Dampier	vs. [15] Syracuse	1995-96 • 03/30/1996		22	Dedrick Finn	Xavier • Ohio	2003-04 • 03/21/2004
		Litek bampier	vs. [15] Syracusc	1773 70 - 03/30/1770		22	Ray Allen	[3] UConn • Connecticut	1995-96 • 03/22/1996
ASSISTS						22	Bernard Hopkins	VCU • Virginia Commonwealth	1995-96 • 03/14/1996
RANK	ASST	PLAYER	OPPONENT	SEASON • DATE		22	Steve Nash	Santa Clara	1962-63 • 03/17/1995
1	9	Jamont Gordon	vs. Oregon	2007-08 • 03/21/2008		22	Marcus Kennedy	Eastern Michigan	1990-91 • 03/15/1991
	9	Timmy Bowers	vs. Monmouth	2003-04 • 03/19/2004	11	21	John Wallace	[15] Syracuse	1995-96 • 03/30/1996
	9	Marcus Bullard	vs. Princeton	1995-96 • 03/16/1996		21	Ed O'Bannon	[1] UCLA	1994-95 • 03/23/1995
4	8	Marcus Bullard	vs. [15] Syracuse	1995-96 • 03/30/1996		21	Keith Van Horn	[19] Utah	1994-95 • 03/19/1995
5	6	Erick Dampier	vs. [15] Syracuse	1995-96 • 03/30/1996	14	20	Howard Komives	Bowling Green	1962-63 • 03/16/1963
	6	Marcus Bullard	vs. [3] UConn • Connecticut	1995-96 • 03/22/1996		20	Jerry Harkness	[3] Loyola • Chicago	1962-63 • 03/15/1963
DI OCUC					ADDANTHE	DOINT	CCORED DENGU		
BLOCKS RANK	BLK	PLAYER	OPPONENT	SEASON • DATE	1	PTS	SCORED • BENCH PLAYER	SCHOOL	SEASON • DATE
1	8 8	Erick Dampier	vs. [19] Utah	1994-95 • 03/19/1995	1	22	Dedrick Finn	Xavier • Ohio	2003-04 • 03/21/2004
2	5	Erick Dampier	vs. VCU • Virginia Commonwealth	1995-96 • 03/14/1996	2	17	Darnell Burton	[7] Cincinnati	1995-96 • 03/24/1996
_	5	Jarvis Varnado	vs. [2] Memphis	2007-08 • 03/23/2008	3	13	Myo Baxter-Bell	Liberty	2018-19 • 03/22/2019
	5	Jarvis Varnado	vs. [15] Washington	2008-09 • 03/19/2009	,	13	Duane Lightfoot	Butler	2002-03 • 03/21/2003
5	4	Jarvis Varnado	vs. Oregon	2007-08 • 03/21/2008	5	12	Willie Kemp	[2] Memphis	2007-08 • 03/23/2008
-	4	Marcus Campbell	vs. Stanford	2004-05 • 03/18/2005	6	11	Nike Sibande	Pittsburgh	2022-23 • 03/14/2023
	4	Lawrence Roberts	vs. [3] Duke	2004-05 • 03/20/2005		11	Brian Boddicker	Texas	2001-02 • 03/17/2002
	4	Erick Dampier	vs. [3] UConn • Connecticut	1995-96 • 03/22/1996			Dian Doddicker	TCAUS	2001 02 03/11/2002
	4	Erick Dampier	vs. [1] UCLA	1994-95 • 03/23/1995	OPPONENT	• DOUBL	E-DOUBLES		
	4	Erick Dampier	vs. Santa Clara	1994-95 • 03/17/1995	PTS • REB		PLAYER	SCH00L	SEASON • DATE
					10 • 14		Jon Brockman	[15] Washington	2008-09 • 03/19/2009
STEALS					13 • 12		Joey Dorsey	[2] Memphis	2007-08 • 03/23/2008
RANK	STL	PLAYER	OPPONENT	SEASON • DATE	13 • 15		Sheldon Williams	[3] Duke	2004-05 • 03/20/2005
		_		2001-02 • 03/15/2002	24 • 13		Danny Fortson	[7] Cincinnati	1995-96 • 03/24/1996
1	5	Timmy Bowers	vs. McNeese State						
1	5 4	Cameron Matthe	ws vs. Michigan State	2023-24 • 03/21/2024	10 • 13		Travis Knight	[3] UConn • Connecticut	1995-96 • 03/22/1996
1	5 4 4	Cameron Matthe Ben Hansbrough	ws vs. Michigan State vs. Oregon	2023-24 • 03/21/2024 2007-08 • 03/21/2008			Travis Knight Bernard Hopkins	[3] UConn • Connecticut VCU • Virginia Commonwealth	1995-96 • 03/22/1996 1995-96 • 03/14/1996
1	5 4 4 4	Cameron Matthe Ben Hansbrough Winsome Frazier	ws vs. Michigan State vs. Oregon vs. Xavier • Ohio	2023-24 • 03/21/2024 2007-08 • 03/21/2008 2003-04 • 03/21/2004	10 • 13				
2	5 4 4 4 4	Cameron Matthe Ben Hansbrough Winsome Frazier Ontario Harper	vs. Michigan State vs. Oregon vs. Xavier • Ohio vs. McNeese State	2023-24 • 03/21/2024 2007-08 • 03/21/2008 2003-04 • 03/21/2004 2001-02 • 03/15/2002	10 • 13 22 • 11		Bernard Hopkins	VCU • Virginia Commonwealth	1995-96 • 03/14/1996
2	5 4 4 4 4 3	Cameron Matthe Ben Hansbrough Winsome Frazier Ontario Harper Winsome Frazier	ws vs. Michigan State vs. Oregon vs. Xavier • Ohio vs. McNeese State vs. [3] Duke	2023-24 • 03/21/2024 2007-08 • 03/21/2008 2003-04 • 03/21/2004 2001-02 • 03/15/2002 2004-05 • 03/20/2005	10 • 13 22 • 11 22 • 16		Bernard Hopkins Marcus Kennedy	VCU • Virginia Commonwealth Eastern Michigan	1995-96 • 03/14/1996 1990-91 • 03/15/1991
1 2	5 4 4 4 4 3 3	Cameron Matthe Ben Hansbrough Winsome Frazier Ontario Harper Winsome Frazier Timmy Bowers	vs. Michigan State vs. Oregon vs. Xavier - Ohio vs. McNeese State vs. [3] Duke vs. Monmouth	2023-24 • 03/21/2024 2007-08 • 03/21/2008 2003-04 • 03/21/2004 2001-02 • 03/15/2002 2004-05 • 03/20/2005 2003-04 • 03/19/2004	10 • 13 22 • 11 22 • 16 19 • 31		Bernard Hopkins Marcus Kennedy Nate Thurmond	VCU • Virginia Commonwealth Eastern Michigan Bowling Green	1995-96 • 03/14/1996 1990-91 • 03/15/1991 1962-63 • 03/16/1963
1 2	5 4 4 4 4 3 3 3	Cameron Matthe Ben Hansbrough Winsome Frazier Ontario Harper Winsome Frazier Timmy Bowers Derrick Zimmermal	vs. Michigan State vs. Oregon vs. Xavier - Ohio vs. McNeese State vs. [3] Duke vs. Monmouth vs. Butler	2023-24 • 03/21/2024 2007-08 • 03/21/2008 2003-04 • 03/21/2004 2001-02 • 03/15/2002 2004-05 • 03/20/2005 2003-04 • 03/19/2004 2002-03 • 03/21/2003	10 • 13 22 • 11 22 • 16 19 • 31 12 • 10		Bernard Hopkins Marcus Kennedy Nate Thurmond Les Hunter	VCU • Virginia Commonwealth Eastern Michigan Bowling Green [3] Loyola • Chicago	1995-96 • 03/14/1996 1990-91 • 03/15/1991 1962-63 • 03/16/1963 1962-63 • 03/15/1963
2	5 4 4 4 4 3 3 3 3 3	Cameron Matthe Ben Hansbrough Winsome Frazier Ontario Harper Winsome Frazier Timmy Bowers Derrick Zimmerman Timmy Bowers	vs. Michigan State vs. Oregon vs. Xavier • Ohio vs. McNeese State vs. [3] Duke vs. Monmouth n vs. Butler vs. Texas	2023-24 • 03/21/2024 2007-08 • 03/21/2008 2003-04 • 03/21/2004 2001-02 • 03/15/2002 2004-05 • 03/20/2005 2003-04 • 03/19/2004 2002-03 • 03/21/2003 2001-02 • 03/17/2002	10 • 13 22 • 11 22 • 16 19 • 31 12 • 10		Bernard Hopkins Marcus Kennedy Nate Thurmond Les Hunter	VCU • Virginia Commonwealth Eastern Michigan Bowling Green [3] Loyola • Chicago	1995-96 • 03/14/1996 1990-91 • 03/15/1991 1962-63 • 03/16/1963 1962-63 • 03/15/1963
2	5 4 4 4 4 3 3 3 3 3	Cameron Matthe Ben Hansbrough Winsome Frazier Ontario Harper Winsome Frazier Timmy Bowers Derrick Zimmermat Timmy Bowers Darryl Wilson	vs. Michigan State vs. Oregon vs. Xavier • Ohio vs. McNeese State vs. [3] Duke vs. Monmouth n vs. Butler vs. Texas vs. [19] Utah	2023-24 • 03/21/2024 2007-08 • 03/21/2008 2003-04 • 03/21/2004 2001-02 • 03/15/2002 2004-05 • 03/20/2005 2003-04 • 03/19/2004 2002-03 • 03/21/2003 2001-02 • 03/17/2002 1994-95 • 03/19/1995	10 • 13 22 • 11 22 • 16 19 • 31 12 • 10		Bernard Hopkins Marcus Kennedy Nate Thurmond Les Hunter	VCU • Virginia Commonwealth Eastern Michigan Bowling Green [3] Loyola • Chicago	1995-96 • 03/14/1996 1990-91 • 03/15/1991 1962-63 • 03/16/1963 1962-63 • 03/15/1963
2	5 4 4 4 3 3 3 3 3 3	Cameron Matthe Ben Hansbrough Winsome Frazier Ontario Harper Winsome Frazier Timmy Bowers Derrick Zimmermat Timmy Bowers Darryl Wilson Darryl Wilson	vs. Michigan State vs. Oregon vs. Xavier • Ohio vs. McNeese State vs. [3] Duke vs. Monmouth vs. Butler vs. Texas vs. [19] Utah vs. Santa Clara	2023-24 • 03/21/2024 2007-08 • 03/21/2008 2003-04 • 03/21/2004 2001-02 • 03/15/2002 2004-05 • 03/20/2005 2003-04 • 03/19/2004 2002-03 • 03/21/2003 2001-02 • 03/17/2002 1994-95 • 03/17/1995	10 • 13 22 • 11 22 • 16 19 • 31 12 • 10		Bernard Hopkins Marcus Kennedy Nate Thurmond Les Hunter	VCU • Virginia Commonwealth Eastern Michigan Bowling Green [3] Loyola • Chicago	1995-96 • 03/14/1996 1990-91 • 03/15/1991 1962-63 • 03/16/1963 1962-63 • 03/15/1963
1 2	5 4 4 4 4 3 3 3 3 3	Cameron Matthe Ben Hansbrough Winsome Frazier Ontario Harper Winsome Frazier Timmy Bowers Derrick Zimmermat Timmy Bowers Darryl Wilson	vs. Michigan State vs. Oregon vs. Xavier • Ohio vs. McNeese State vs. [3] Duke vs. Monmouth n vs. Butler vs. Texas vs. [19] Utah	2023-24 • 03/21/2024 2007-08 • 03/21/2008 2003-04 • 03/21/2004 2001-02 • 03/15/2002 2004-05 • 03/20/2005 2003-04 • 03/19/2004 2002-03 • 03/21/2003 2001-02 • 03/17/2002 1994-95 • 03/19/1995	10 • 13 22 • 11 22 • 16 19 • 31 12 • 10		Bernard Hopkins Marcus Kennedy Nate Thurmond Les Hunter	VCU • Virginia Commonwealth Eastern Michigan Bowling Green [3] Loyola • Chicago	1995-96 • 03/14/1996 1990-91 • 03/15/1991 1962-63 • 03/16/1963 1962-63 • 03/15/1963

NO	CAA TOUR	NAMENT • TEAM GAMI	E RECORDS						
POINTS	CODED				DOINTS	SCORED • 1S	T UALE		
RANK	PTS	OPPONENT	FINAL	SEASON • DATE	RANK	PTS	OPPONENT	SCORE	SEASON • DATE
nann 1	93	vs. Stanford	W • 93-70	2004-05 • 03/18/2005	1	46	vs. Monmouth	W • 46-34	2003-04 • 03/19/2004
2	85	vs. Monmouth	W • 85-52	2003-04 • 03/19/2004	2	44	vs. Stanford	W • 44-43	2004-05 • 03/18/2005
3	78	vs. [19] Utah	W • 78-64	1994-95 • 03/19/1995	3	37	vs. Liberty	W • 37-35	2018-19 • 03/22/2019
4	76	vs. Liberty	L • 80-76	2018-19 • 03/22/2019	,	37	vs. [7] Cincinnati	W • 37-33 W • 37-29	1995-96 • 03/24/1996
7	76 76	vs. Oregon	W • 76-69	2007-08 • 03/21/2008		37	vs. [3] UConn • Connecticut	W • 37-25	1995-96 • 03/22/1996
6	75	vs. Santa Clara	W • 70-09 W • 75-67	1994-95 • 03/17/1995		3/	vs. [5] ocoiiii • coiiiiecticut	W • 37-23	1993-90 • 03/22/1990
0	73	vs. Sailla Claia	W • 73-07	1774-73 • 03/1//1773	DOINTS	ALLOWED - I	FEWEST • 1ST HALF		
DOINTS	ALLOWED • F	EWECT			RANK	PTS	OPPONENT	SCORE	SEASON • DATE
RANK	PTS	OPPONENT	FINAL	SEASON • DATE	1	20	vs. Princeton	W • 31-20	1995-96 • 03/16/1996
1	41	vs. Princeton	W • 63-41	1995-96 • 03/16/1996	'	20	vs. VCU • Virginia Commonwea		1995-96 • 03/14/1996
2	47	vs. Butler	L • 47-46	2002-03 • 03/21/2003	3	22	vs. [19] Utah	W • 35-22	1994-95 • 03/19/1995
3	51	vs. VCU • Virginia Commonwealth			4	25	vs. McNeese State	W • 33-22 W • 31-25	
4	52	vs. Vco • virginia commonwealui	W • 85-52	1995-96 • 03/14/1996 2003-04 • 03/19/2004	4	25	vs. [3] UConn • Connecticut	W • 31-25 W • 37-25	2001-02 • 03/15/2002 1995-96 • 03/22/1996
5	55	vs. [3] UConn • Connecticut	W • 60-55	1995-96 • 03/22/1996		23	vs. [5] Ocoiiii • Coiiiiecticut	W • 37-23	1993-90 • 03/22/1990
6	58	vs. McNeese State	W • 70-58		UALETI	ME LEAD			
0	30	vs. Micheese State	VV • 7U-36	2001-02 • 03/15/2002	RANK	ME LEAD HL	OPPONENT	SCORE	SEASON • DATE
MADCIN	OF VICTORY				1	+13	vs. [19] Utah	W • 35-22	
	MOV	OPPONENT	FINAL	CEACON DATE	$\frac{1}{2}$	+13	vs. [19] Utan	W • 46-34	1994-95 • 03/19/1995 2003-04 • 03/19/2004
RANK			W • 85-52	SEASON • DATE	4				
1	+33	vs. Monmouth		2003-04 • 03/19/2004	1	+12	vs. [3] UConn • Connecticut	W • 37-25	1995-96 • 03/22/1996
2	+23	vs. Stanford	W • 93-70	2004-05 • 03/18/2005	5	+11	vs. Princeton	W • 31-20	1995-96 • 03/16/1996
3	+22	vs. Princeton	W • 63-41	1995-96 • 03/16/1996	5	+8	vs. [7] Cincinnati	W • 37-29	1995-96 • 03/24/1996
4	+14	vs. [19] Utah	W • 78-64	1994-95 • 03/19/1995		+8	vs. Bowling Green	W • 34-26	1962-63 • 03/16/1963
5	+12	vs. McNeese State	W • 70-58	2001-02 • 03/15/2002	DOLLITO				
6	+10	vs. [7] Cincinnati	W • 73-63	1995-96 • 03/24/1996			W • 1ST HALF	CCORT	CTACON DATE
COMPIN	ED DOINTS				RANK	PTS	OPPONENT	SCORE	SEASON • DATE
	ED POINTS	ODDONENT	F13141	CEACON DATE	1	19	vs. [1] UCLA	L • 40-19	1994-95 • 03/23/1995
RANK	PTS	OPPONENT	FINAL	SEASON • DATE		19	vs. [3] Loyola • Chicago	L • 26-19	1962-63 • 03/15/1963
1	163	vs. Stanford	W • 93-70	2004-05 • 03/18/2005	3	22	vs. [3] Duke	L • 30-22	2004-05 • 03/20/2005
	163	vs. Xavier • Ohio	L • 89-74	2003-04 • 03/21/2004	4	24	vs. Michigan State	L • 31-24	2023-24 • 03/21/2024
3	156	vs. Liberty	L • 80-76	2018-19 • 03/22/2019		24	vs. VCU • Virginia Commonwea	lth W • 24-20	1995-96 • 03/14/1996
4	153	vs. [1] UCLA	L • 86-67	1994-95 • 03/23/1995					
5	151	vs. [2] Memphis	L•77-74	2007-08 • 03/23/2008		ALLOWED • 1		CCORT	CTACON DATE
DOINTS					RANK	PTS	OPPONENT	SCORE	SEASON • DATE
	SCORED • LO		F13141	CEACON DATE	1	43	vs. Stanford	W • 44-43	2004-05 • 03/18/2005
RANK	PTS	OPPONENT	FINAL	SEASON • DATE	2	41	vs. Texas	L • 41-29	2001-02 • 03/17/2002
1	46	vs. Butler	L • 47-46	2002-03 • 03/21/2003	3	40	vs. [1] UCLA	L • 40-19	1994-95 • 03/23/1995
2	51	vs. Michigan State	L • 69-51	2023-24 • 03/21/2024	4	38	vs. [15] Washington	L • 38-27	2008-09 • 03/19/2009
	51	vs. [3] Loyola • Chicago	L • 61-51	1962-63 • 03/15/1963		38	vs. Oregon	L • 38-28	2007-08 • 03/21/2008
4	55	vs. [3] Duke	L • 63-55	2004-05 • 03/20/2005		ME DEFICIE			
5	56	vs. Eastern Michigan	L • 76-56	1990-91 • 03/15/1991		ME DEFICIT	ODDONENT	CCORE	CEACON DATE
0	58	vs. [15] Washington	L • 71-58	2008-09 • 03/19/2009	RANK	HD	OPPONENT	SCORE	SEASON • DATE
0	58	vs. VCU • Virginia Commonwealth		1995-96 • 03/14/1996	1	-21	vs. [1] UCLA	L • 40-19	1994-95 • 03/23/1995
8	59	vs. Pitt • Pittsburgh	L • 60-59	2022-23 • 03/14/2023	2	-12	vs. Texas	L • 41-29	2001-02 • 03/17/2002
					3	-11	vs. [15] Washington	L • 38-27	2008-09 • 03/19/2009
	ALLOWED	ODDONENT	F13141	CEACON DATE	4	-10	vs. Oregon	L • 38-28	2007-08 • 03/21/2008
RANK	PTS	OPPONENT	FINAL	SEASON • DATE	5	-9	vs. [2] Memphis	L • 36-27	2007-08 • 03/23/2008
1	89	vs. Xavier • Ohio	L • 89-74	2003-04 • 03/21/2004					
2	86	vs. [1] UCLA	L • 86-67	1994-95 • 03/23/1995	1	ME COMEBAC			
3	80	vs. Liberty	L • 80-76	2018-19 • 03/22/2019	RANK	HD	OPPONENT	FINAL	SEASON • DATE
4	77	vs. [2] Memphis	L • 77-74	2007-08 • 03/23/2008	1	-10 • 38-28	vs. Oregon	W • 76-69	2007-08 • 03/21/2008
	77	vs. [15] Syracuse	L • 77-69	1995-96 • 03/30/1996					
6	76	vs. Eastern Michigan	L • 76-56	1990-91 • 03/15/1991		ME LEAD NOT			
					RANK	HL	OPPONENT	FINAL	SEASON • DATE
	OF DEFEAT				1	+2 • 37-35	vs. Liberty	L • 80-76	2018-19 • 03/22/2019
RANK	MOD	OPPONENT	FINAL	SEASON • DATE					
1	-20	vs. Eastern Michigan	L • 76-56	1990-91 • 03/15/1991		THE HALF • (
2	-19	vs. [1] UCLA	L • 86-67	1994-95 • 03/23/1995	RANK	SCORE	OPPONENT	FINAL	SEASON • DATE
3	-18	vs. Michigan State	L • 69-51	2023-24 • 03/21/2024	1	36-36	vs. [15] Syracuse	L•77-69	1995-96 • 03/30/1996
4	-15	vs. Xavier • Ohio	L • 89-74	2003-04 • 03/21/2004					
5	-13	vs. [15] Washington	L • 71-58	2008-09 • 03/19/2009					
6	-10	vs. [3] Loyola • Chicago	L•61-51	1962-63 • 03/15/1963					

POINTS	CORED • 2	ND HALF		1	FIELD G	OAL PERCEI	NTAGE		
ANK	PTS	OPPONENT	SCORE	SEASON • DATE	RANK	FG PCT	OPPONENT	FGM-FGA	SEASON • DAT
	49	vs. Stanford	W • 49-27	2004-05 • 03/18/2005	1	60.0	vs. Princeton	24-40	1995-96 • 03/16/199
	48	vs. Oregon	W • 48-31	2007-08 • 03/21/2008	2	56.1	vs. Stanford	32-57	2004-05 • 03/18/200
	48	vs. [1] UCLA	W • 48-46	1994-95 • 03/23/1995	3	53.6	vs. Monmouth	30-56	2003-04 • 03/19/200
	47	vs. [2] Memphis	W • 47-41	2004-05 • 03/23/2008	4	52.0	vs. Santa Clara	26-50	1994-95 • 03/17/199
	43	vs. [19] Utah	W • 43-42	1994-95 • 03/19/1995	5	48.1	vs. Liberty	25-52	2018-19 • 03/22/20
	41	vs. Xavier • Ohio	L • 55-41	2003-04 • 03/21/2004					
							NTAGE • LOW		
		FEWEST • 2ND HALF	*****		RANK	FG PCT	OPPONENT	FGM-FGA	SEASON • DAT
NK	PTS	OPPONENT	SCORE	SEASON · DATE	1	32.3	vs. [3] Duke	20-62	2004-05 • 03/20/200
	18	vs. Monmouth	W • 39-18	2003-04 • 03/19/2004	2	33.9	vs. [15] Washington	20-59	2008-09 • 03/19/200
	19	vs. Butler	W • 21-19	2002-03 • 03/21/2003	3	35.5	vs. Eastern Michigan	22-62	1990-91 • 03/15/199
	21 25	vs. Princeton	W • 32-21 T • 25-25	1995-96 • 03/16/1996	5	35.7 36.1	vs. Bowling Green vs. Xavier • Ohio	20-56 26-72	1962-63 • 03/16/19
	27	vs. Pitt • Pittsburgh vs. Stanford	W • 49-27	2022-23 • 03/14/2023 2004-05 • 03/18/2005	3	30.1	vs. navier • Ullio	20-72	2003-04 • 03/21/20
	27	vs. Texas	W • 49-27 W • 35-27	2001-02 • 03/17/2002	EIELDG	UVI C WVDE	• 1ST HALF		
	21	VS. TEXAS	W • 33-27	2001-02 • 03/17/2002	RANK	FGM	OPPONENT	FGM-FGA	SEASON • DA
ΔRGIN	OF VICTOR	Y•2ND HALF			1	16	vs. Stanford	16-29	2004-05 • 03/18/20
ANK	MOV	OPPONENT	SCORE	SEASON • DATE	'	16	vs. Monmouth	16-28	2003-04 • 03/19/200
····	+22	vs. Stanford	W • 49-27	2004-05 • 03/18/2005	3	15	vs. [3] UConn • Connecticut		1995-96 • 03/22/199
	+21	vs. Monmouth	W • 39-18	2003-04 • 03/19/2004	,	15	vs. [19] Utah	15-31	1994-95 • 03/19/199
	+17	vs. Oregon	W • 48-31	2007-08 • 03/21/2008	5	14	vs. Liberty	14-27	2018-19 • 03/22/20
	+11	vs. Princeton	W • 32-21	1995-96 • 03/16/1996	,	14	vs. [15] Syracuse	14-22	1995-96 • 03/30/199
	+8	vs. Texas	W • 35-27	2001-02 • 03/17/2002		14	vs. [7] Cincinnati	14-25	1995-96 • 03/24/199
						14	vs. Princeton	14-21	1995-96 • 03/16/19
OINTS S	CORED • LO	OW • 2ND HALF							
ANK	PTS	OPPONENT	SCORE	SEASON • DATE	FIELD G	OAL PERCEI	NTAGE • 1ST HALF		
	21	vs. Butler	W • 21-19	2002-03 • 03/21/2003	RANK	FG PCT	OPPONENT	FGM-FGA	SEASON • DAT
	23	vs. [3] UConn • Connecticut	L • 30-23	1995-96 • 03/22/1996	1	66.7	vs. Princeton	14-21	1995-96 • 03/16/199
	25	vs. Pitt • Pittsburgh	T • 25-25	2022-23 • 03/14/2023	2	63.6	vs. [15] Syracuse	14-22	1995-96 • 03/30/199
	27	vs. Michigan State	L • 38-27	2023-23 • 03/21/2024	3	57.1	vs. Monmouth	16-28	2003-04 • 03/19/200
	28	vs. Eastern Michigan	L • 41-28	1990-91 • 03/15/1991	4	56.5	vs. Santa Clara	13-23	1994-95 • 03/17/199
					5	56.0	vs. [7] Cincinnati	14-25	1995-96 • 03/24/199
OINTS A	ALLOWED •	2ND HALF			6	55.2	vs. Stanford	16-29	2004-05 • 03/18/200
ANK	PTS	OPPONENT	SCORE	SEASON • DATE	7	51.9	vs. Liberty	14-27	2018-19 • 03/22/201
	55	vs. Xavier • Ohio	L • 55-41	2003-04 • 03/21/2004					
	46	vs. [1] UCLA	W • 48-46	1994-95 • 03/23/1995	FIELD G	OALS MADE	• 2ND HALF		
	45	vs. Liberty	L • 45-39	2018-19 • 03/22/2019	RANK	FGM	OPPONENT	FGM-FGA	SEASON • DAT
	42	vs. [19] Utah	W • 43-42	1994-95 • 03/19/1995	1	17	vs. [2] Memphis	17-33	2007-08 • 03/23/200
	41	vs. [2] Memphis	W • 47-41	2007-08 • 03/23/2008	2	16	vs. Stanford	16-28	2004-05 • 03/18/200
	41	vs. [15] Syracuse	L • 41-33	1995-96 • 03/30/1996		16	vs. McNeese State	16-30	2001-02 • 03/15/200
	41	vs. Eastern Michigan	L • 41-28	1990-91 • 03/15/1991	4	14	vs. Oregon	14-22	2007-08 • 03/21/200
						14	vs. Xavier • Ohio	14-36	2003-04 • 03/21/200
		• 2ND HALF				14	vs. Monmouth	14-28	2003-04 • 03/19/200
ANK	MOD	OPPONENT	SCORE	SEASON • DATE		14	vs. Texas	14-28	2001-02 • 03/17/200
	-14	vs. Xavier • Ohio	L • 55-41	2003-04 • 03/21/2004		14	vs. [1] UCLA	14-34	1994-95 • 03/23/199
	-13	vs. Eastern Michigan	L • 41-28	1990-91 • 03/15/1991			NTAGE AND HAVE		
	-11	vs. Michigan State	L • 38-27	2023-24 • 03/21/2024			NTAGE • 2ND HALF	FCW FCA	CEACON DAT
	-8	vs. [15] Syracuse	L • 41-33	1995-96 • 03/30/1996	RANK	FG PCT	OPPONENT	FGM-FGA	SEASON • DAT
	-7	vs. [3] UConn • Connecticut	L • 30-23	1995-96 • 03/22/1996	1	63.6	vs. Oregon	14-22	2007-08 • 03/21/200
EI D C	ALC MARE				2	57.1	vs. Stanford	16-28	2004-05 • 03/18/200
	ALS MADE		ECM-ECA	CEACON DATE	3	53.3	vs. McNeese State	16-30	2001-02 • 03/15/200
ANK	FGM 32	OPPONENT vs. Stanford	FGM-FGA 32-57	SEASON • DATE 2004-05 • 03/18/2005	4	52.6 52.0	vs. Princeton	10-19 alth 13-25	1995-96 • 03/16/199 1995-96 • 03/14/199
		vs. Stanford vs. Monmouth		2004-05 • 03/18/2005	5	51.5	vs. VCU • Virginia Commonwe vs. [2] Memphis	17-33	
	30	vs. Monmouth vs. [19] Utah	30-56 28-61		6	50.0	vs. [2] mempnis vs. Monmouth	17-33	2007-08 • 03/23/200
	28 26	vs. [19] Utan vs. [2] Memphis	26-60	1994-95 • 03/19/1995 2007-08 • 03/23/2008	7	50.0 50.0	vs. Monmouth vs. Texas	14-28 14-28	2003-04 • 03/19/200
	26 26	vs. (2) Memphis vs. Xavier • Ohio	26-60 26-72	2007-08 • 03/23/2008		20.0	VD. ICAD	14-20	2001-02 • 03/17/200
	26 26	vs. xavier • Onio vs. [15] Syracuse	26-72 26-56	1995-96 • 03/30/1996					
	26	vs. Canta Clara	26-50 26-50	1993-96 • 03/30/1996					
FI D GC	OALS ATTEN		20 30	1224 22 - 03/11/1223					
ANK	FGA	OPPONENT	FGM-FGA	SEASON • DATE					
-un	72	vs. Xavier • Ohio	26-72	2003-04 • 03/21/2004					
			24-63						
	63 62	vs. Pitt • Pittsburgh		2022-23 • 03/14/2023					
	02	vs. [3] Duke	20-62	2004-05 • 03/20/2005 1994-95 • 03/23/1995					
	62	vs. [1] UCLA	23-62						
	62 62	vs. Eastern Michigan	22-62	1990-91 • 03/15/1991					
	62								

N	CAA TOUR	NAMENT • TEAM GA	ME RECORDS						
	T FIELD GOAL					IOWS ATTE			
RANK	3PM	OPPONENT	3FGM-FGA	SEASON • DATE	RANK	FTA	OPPONENT	FTM-FTA	SEASON • DATI
1	11	vs. [15] Syracuse	11-28	1995-96 • 03/30/1996	1	36	vs. Oregon	24-36	2007-08 • 03/21/200
2	9	vs. Stanford	9-17	2004-05 • 03/18/2005	2	35	vs. Bowling Green	25-23	1962-63 • 03/16/1963
	9	vs. Xavier • Ohio	9-26	2003-04 • 03/21/2004	3	33	vs. [7] Cincinnati	20-33	1994-95 • 03/24/199
	9	vs. [1] UCLA	9-32	1994-95 • 03/23/1995	4	26	vs. Stanford	20-26	2004-05 • 03/18/200
	9	vs. Santa Clara	9-22	1994-95 • 03/17/1995	5	23	vs. Liberty	18-23	2018-19 • 03/22/201
	8	vs. Liberty	8-22	2018-19 • 03/22/2019		23	vs. Monmouth	17-23	2003-04 • 03/19/200
	8	vs. [2] Memphis	8-19	2007-08 • 03/23/2008					
	8	vs. Monmouth	8-22	2003-04 • 03/19/2004	FREE TH	IROW PERC	ENTAGE • MIN: 5 FTM		
					RANK	FT PCT	OPPONENT	FTM-FTA	SEASON • DAT
-POIN	T FIELD GOAL	S ATTEMPTED			1	1.000	vs. [15] Syracuse	6-6	1995-96 • 03/30/199
RANK	3PA	OPPONENT	3FGM-FGA	DATE	2	80.0	vs. [19] Utah	16-20	1994-95 • 03/19/199
	32	vs. [1] UCLA	9-32	1994-95 • 03/23/1995		80.0	vs. Eastern Michigan	8-10	1990-91 • 03/15/199
<u>)</u>	28	vs. [15] Syracuse	11-28	1995-96 • 03/30/1996	4	78.3	vs. Liberty	18-23	2018-19 • 03/22/2019
3	27	vs. Michigan State	6-27	2023-24 • 03/21/2024	5	76.9	vs. Stanford	20-26	2004-05 • 03/18/200
1	26	vs. Xavier • Ohio	9-26	2003-04 • 03/21/2004					
;	23	vs. Pitt • Pittsburgh	6-23	2022-23 • 03/14/2023	FREE TH	IOWS MADI	• 1ST HALF		
	23	vs. Texas	6-23	2001-03 • 03/17/2002	RANK	FTM	OPPONENT	FTM-FTA	SEASON • DAT
		131 Texas	V 23	2001 03 03/11/2002	1	12	vs. McNeese State	12-16	2001-02 • 03/15/200
S-DUIN.	T FIFI D GOAL	PERCENTAGE • MIN: 7 3-PT	FGM		2	9	vs. Washington	9-12	2008-09 • 03/19/2009
RANK	3PT PCT	OPPONENT	3FGM-FGA	SEASON • DATE	3	8	vs. Oregon	8-11	2007-08 • 03/21/200
MININ	52.9	vs. Stanford	9-17	2004-05 • 03/18/2005	,	8	vs. Monmouth	8-11	2003-04 • 03/19/200
)	46.7	vs. [3] UConn • Connecticut	7-15			0	vs. Moninouth	0-11	2003-04 • 03/13/200
	42.1		8-19	1995-96 • 03/22/1996	EDEE TH	IOWE MADI	· 2ND HALF		
		vs. [2] Memphis vs. Santa Clara	9-22	2007-08 • 03/23/2008			OPPONENT	FTM-FTA	CEACON DAT
;	40.9			1994-95 • 03/17/1995	RANK	FTM			SEASON • DAT
1	39.3	vs. [15] Syracuse	11-28	1995-96 • 03/30/1996	1	16	vs. Oregon	16-25	2007-08 • 03/21/200
					2	14	vs. Stanford	14-18	2004-05 • 03/18/2005
		S MADE • 1ST HALF				14	vs. [7] Cincinnati	14-23	1995-96 • 03/24/199
RANK	3PM	OPPONENT	3FGM-FGA	SEASON • DATE	4	13	vs. Liberty	13-16	2018-19 • 03/22/2019
	6	vs. Stanford	6-10	2004-05 • 03/18/2005		13	vs. [19] Utah	13-16	1994-95 • 03/19/199
	6	vs. Monmouth	6-13	2003-04 • 03/19/2004	6	11	vs. [1] UCLA	11-14	1994-95 • 03/23/199
	6	vs. Xavier • Ohio	6-11	2003-04 • 03/21/2004	7	10	vs. [2] Memphis	10-14	2007-08 • 03/23/200
	6	vs. [15] Syracuse	6-11	1995-96 • 03/30/1996		10	vs. Xavier • Ohio	10-17	2003-04 • 03/21/200
i	5	vs. Pitt • Pittsburgh	5-15	2022-23 • 03/14/2023					
	5	vs. [2] Memphis	5-11	2007-08 • 03/23/2008	REBOU	NDS			
	5	vs. [3] UConn • Connecticut	5-10	1995-96 • 03/22/1996	RANK	REB	OPPONENT	REB	SEASON • DAT
					1	49	vs. Pitt • Pittsburgh	49-28	2022-23 • 03/14/202
-POIN	T FIELD GOAL	S MADE • 2ND HALF			2	47	vs. Monmouth	47-20	2003-04 • 03/19/200
RANK	3PM	OPPONENT	3FGM-FGA	SEASON · DATE	3	46	vs. VCU • Virginia Commonwealtl	n 46-36	1995-96 • 03/14/199
l	9	vs. [1] UCLA	9-21	1994-95 • 03/23/1995	4	44	vs. [7] Cincinnati	44-38	1995-96 • 03/24/199
2	5	vs. [15] Syracuse	5-17	1995-96 • 03/30/1996	5	42	vs. Bowling Green	52-42	1962-63 • 03/16/196
	4	vs. Liberty	4-12	2018-19 • 03/22/2019	6	41	vs. [15] Syracuse	41-21	1995-96 • 03/30/199
	4	vs. Oregon	4-7	2007-08 • 03/21/2008		41	vs. [1] UCLA	41-39	1994-95 • 03/23/199
	4	vs. [19] Utah	4-9	1994-95 • 03/19/1995	8	40	vs. Oregon	40-36	2007-08 • 03/21/200
		151[17] 0 tun		137173 03/13/1373	"	40	vs. Xavier • Ohio	40-38	2003-04 • 03/21/200
REE TI	HOWS MADE					40	vs. McNeese State	40-38	2001-02 • 03/15/200
RANK	FTM	OPPONENT	FTM-FTA	SEASON • DATE		40	vs. [19] Utah	40-38	1994-95 • 03/19/199
	25	vs. Bowling Green	25-23	1962-63 • 03/16/1963		40	VS. [19] Otali	40-40	1774-70 • 03/17/177
1					DEDAM	IDING MAD	CIN		
	24	vs. Oregon	24-36	2007-08 • 03/21/2008	1	NDING MAR		DED	CEACON DAT
	20	vs. Stanford	20-26	2004-05 • 03/18/2005	RANK	RM	OPPONENT	REB	SEASON • DAT
	20	vs. [7] Cincinnati	20-33	1995-96 • 03/24/1996	1	+27	vs. Monmouth	47-20	2003-04 • 03/19/200
	18	vs. Liberty	18-23	2018-19 • 03/22/2019	2	+21	vs. Pitt • Pittsburgh	49-28	2022-23 • 03/14/202
	17	vs. Monmouth	17-23	2003-04 • 03/19/2004	3	+20	vs. [15] Syracuse	41-21	1995-96 • 03/30/199
	16	vs. McNeese State	16-22	2001-02 • 03/15/2002	4	+19	vs. Princeton	34-15	1995-96 • 03/16/199
	16	vs. [19] Utah	16-20	1994-95 • 03/19/1995	5	+10	vs. VCU • Virginia Commonwealtl	n 46-36	1995-96 • 03/14/199
					1	NDING DEFI		DED	CEACON DAT
					RANK	RD 10	OPPONENT	REB	SEASON • DAT
					1	-19	vs. [3] Loyola • Chicago	44-25	1962-63 • 03/15/196
					2	-12	vs. Eastern Michigan	43-31	1990-91 • 03/15/199
					3	-11	vs. Texas	33-22	2001-02 • 03/17/200
					4	-10	vs. [3] UConn • Connecticut	45-35	1995-96 • 03/22/199
						-10	vs. Bowling Green	52-42	1962-63 • 03/16/196

N	CAA TOU	RNAMENT • TEAM G	AME RECORDS	
OFFENS	IVE REBOUI	NDS		
RANK	O-REB	OPPONENT	O-D-T	SESAON • DATE
1	18	vs. Pitt • Pittsburgh	18 • 31 • 49	2022-23 • 03/14/2023
	18	vs. [3] Duke	18 • 21 • 39	2004-05 • 03/20/2005
	18	vs. Xavier • Ohio	18 • 22 • 40	2003-04 • 03/21/2004
4	16	vs. [7] Cincinnati	16 • 28 • 44	1995-96 • 03/24/1996
5	15	vs. [15] Washington	15 • 21 • 36	2008-09 • 03/19/2009
	15	vs. [1] UCLA	15 • 26 • 41	1994-95 • 03/23/1995
DEFENS	IVE REBOUI	NDS		
RANK	D-REB	OPPONENT	O-D-T	SEASON • DATE
1	34	vs. Monmouth	13 • 34 • 47	2003-04 • 03/19/2004
	34	vs. VCU • Virginia Commonv	vealth 12 • 34 • 46	1995-96 • 03/14/1996
3	32	vs. Oregon	8 • 32 • 40	2007-08 • 03/21/2008
4	31	vs. Pitt • Pittsburgh	18 • 31 • 49	2022-23 • 03/14/2023
5	30	vs. McNeese State	10 • 30 • 40	2001-02 • 03/15/2002
ASSISTS				
RANK	ASST	OPPONENT		SEASON • DATE
1	21	vs. [15] Syracuse		1995-96 • 03/30/1996
2	19	vs. Monmouth		2003-04 • 03/19/2004
3	18	vs. [1] UCLA		1994-95 • 03/23/1995
4	16	vs. Oregon		2007-08 • 03/21/2008
	16	vs. Eastern Michigan		1990-91 • 03/15/1991
6	15	vs. McNeese State		2001-02 • 03/15/2002
	15	vs. Princeton		1995-96 • 03/16/1996
	15	vs. Santa Clara		1994-95 • 03/17/1995
STEALS				
RANK	STL	OPPONENT		SEASON • DATE
1	12	vs. Monmouth		2003-04 • 03/19/2004
2	11	vs. Xavier • Ohio		2003-04 • 03/21/2004
	11	vs. McNeese State		2001-02 • 03/15/2002
4	10	vs. Eastern Michigan		1990-91 • 03/15/1991
5	9	vs. Michigan State		2023-24 • 03/21/2024
6	7	vs. Liberty		2018-19 • 03/22/2019
	7	vs. [3] Duke		2004-05 • 03/20/2005
	7	vs. Texas		2001-02 • 03/17/2002
	7	vs. [19] Utah		1994-95 • 03/19/1995
BLOCKS				
RANK	BLK	OPPONENT		SEASON • DATE
1	8	vs. Liberty		2018-19 • 03/22/2019
	8	vs. [19] Utah		1994-95 • 03/19/1995
3	7	vs. [2] Memphis		2007-08 • 03/23/2008
	7	vs. [3] Connecticut		1995-96 • 03/22/1996
5	6	vs. [15] Washington		2008-09 • 03/19/2009
	6	vs. Oregon		2007-08 • 03/21/2008
	6	vs. Stanford		2004-05 • 03/18/2005
	6	vs. VCU • Virginia Commo	nwealth	1995-96 • 03/14/1996

RANK	TO	OPPONENT	SEASON • DATE
1	8	vs. [2] Memphis	2007-08 • 03/23/2008
	8	vs. Xavier • Ohio	2003-04 • 03/21/2004
3	9	vs. Stanford	2004-05 • 03/18/2005
4	10	vs. [3] Duke	2004-05 • 03/20/2005
	10	vs. Butler	2002-03 • 03/21/2003
	10	vs. [3] UConn • Connecticut	1995-96 • 03/22/1996
TURNOV	ERS COMN	MITTED	
RANK	TO	OPPONENT	SEASON • DATE
1	21	vs. [15] Syracuse	1995-96 • 03/30/1996
2	20	vs. VCU • Virginia Commonwealth	1995-96 • 03/14/1996
	20	vs. [1] UCLA	1994-95 • 03/23/1995
	20	vs. Santa Clara	1994-95 • 03/17/1995
	ERS FORC	ED	
TURNOV			CEACON DATE
TURNOV RANK	TO	OPPONENT	SEASON • DATE
		OPPONENT vs. McNeese State	
RANK	TO	**********	2001-02 • 03/15/2002
RANK 1	TO 22	vs. McNeese State	2001-02 • 03/15/2002 2001-02 • 03/17/2002 2001-02 • 03/17/2002 1994-95 • 03/17/1995
RANK 1 2	TO 22 20	vs. McNeese State vs. Texas	2001-02 • 03/15/2002 2001-02 • 03/17/2002 1994-95 • 03/17/1995
RANK 1 2 3	TO 22 20 18	vs. McNeese State vs. Texas vs. Santa Clara	2001-02 • 03/15/2002 2001-02 • 03/17/2002 1994-95 • 03/17/1995 2003-04 • 03/19/2004
RANK 1 2 3 4	T0 22 20 18 17	vs. McNeese State vs. Texas vs. Santa Clara vs. Monmouth	2001-02 • 03/15/2002 2001-02 • 03/17/2002

1990-91 • 03/15/1991

16

vs. Eastern Michigan

MISSISSIPPI STATE • SEC STANDINGS/LEADERS • NET RANKINGS/BREAKDOWN

TEAM	SEC	PCT.	OVERALL	PCT.
Auburn	15-3	.833	28-5	.848
Florida	14-4	.778	30-4	.882
Alabama	13-5	.722	25-8	.758
Tennessee	12-6	.667	27-7	.794
Texas A&M	11-7	.611	22-10	.688
Kentucky	10-8	.556	22-11	.667
Missouri	10-8	.556	22-11	.667
Ole Miss	10-8	.556	22-11	.667
Arkansas	8-10	.444	20-13	.606
Mississippi State	8-10	.444	21-12	.636
Georgia	8-10	.444	20-12	.625
Vanderbilt	8-10	.444	20-12	.625
Texas	6-12	.333	19-15	.559
Oklahoma	6-12	.333	20-13	.606
LSU	3-15	.167	14-18	.438
South Carolina	2-16	.111	12-20	.375

W	EDNESD/	AY • M	ARCH	19•	NCA	A TC	URNAM	ENT • FIRST FOUR
M	IDWEST	REGIO	N • DA	YTO	N, 0	HI0		

No. 11 Texas vs. No. 11 Xavier • Ohio [tru-TV] 8:10 p.m.

THURSDAY • MARCH 20 • NCAA TOURNAMENT • ROUND OF 64 SOUTH REGION • LEXINGTON, KENTUCKY

No. 1 Auburn vs. No. 16 Alabama State/St. Francis [CBS] 1:50 p.m.

MIDWEST REGION • DENVER, COLORADO

No. 8 Gonzaga vs. No. 9 Georgia [TBS] 3:35 p.m.

MIDWEST REGION • LEXINGTON, KENTUCKY

No. 2 Tennessee vs. No. 15 Wofford [TNT] 5:50 p.m.

WEST REGION • PROVIDENCE, RHODE ISLAND

No. 7 Kansas vs. No. 10 Arkansas [CBS] 6:10 p.m.

SOUTH REGION • DENVER, COLORADO

No. 4 Texas A&M vs. No. 13 Yale [TBS] 6:25 p.m.

WEST REGION • WICHITA, KANSAS

No. 6 Missouri vs. No. 11 Drake [tru-TV] 6:35 p.m.

FRIDAY • MARCH 21 • NCAA TOURNAMENT • ROUND OF 64
EAST REGION • RALEIGH, NORTH CAROLINA

No. 8 Mississippi State vs. No. 9 Baylor [CBS] 11:15 a.m.

EAST REGION • CLEVELAND, OHIO

No. 2 Alabama vs. No. 15 Robert Morris [tru-TV] 11:40 a.m.
No. 7 Saint Mary's vs. No. 10 Vanderbilt [tru-TV] 2:15 p.m.

SOUTH REGION • MILWAUKEE, WISCONSIN

No. 6 Ole Miss vs. No. 11 North Carolina/San Diego St [TNT] 3:35 p.m.

WEST REGION • RALEIGH, NORTH CAROLINA

No. 1 Florida vs. No. 16 Norfolk State [TNT] 5:50 p.m.
No. 8 UConn • Connecticut vs. No. 9 Oklahoma [TNT] 8:25 p.m.

MIDWEST REGION • MILWAUKEE, WISCONSIN

 No. 3 Kentucky vs. No. 14 Troy [CBS]
 6:10 p.m.

 No. 6 Illinois vs. No. 11 Texas/San Diego St [CBS]
 8:45 p.m.

[TBS/TNT/tru-TV] - Turner Family • MAX App [CBS] - CBS • Paramount Plus App

2024-25 NET RANKINGS NET WIN AVG • 122 NET STRENGTH OF SCHEDULE • 15	34 • 03/17/2025 NET LOSS AVG • 23 AVG OPP NET RANK • 22
Record vs. NET 1-25	1-8
Home	1-4
Away	0-3
Neutral	0-1
Record vs. NET 26-50	6-3
Home	1-1
Away	5-2
Neutral	0-0
Record vs. NET 51-100	9-1
Home	3-0
Away	1-0
Neutral	5-1
Record vs. NET 101-200	0-0
Home	0-0
Away	0-0
Neutral	0-0
Record vs. NET 201 +	6-0
Home	5-0
Away	0-0
Neutral	1-0

2024-25 ADDITIONAL METRICS • 03/17/2025

ESPN BPI - Strength of Record - Strength of Schedule 35 · 34 · 16
KenPom.com - Evan Miya - Bart Torvik 32 · 35 · 32

2024-25 NON-CONFERENCE OPPONENT NET RANKINGS

DATE • OPPONENT • SITE	RANK • QUAD	SCORE
11/04 • West Georgia • H	345 • Q4	W • 95-60
11/08 • Georgia State • H	265 • Q4	W • 101-66
11/12 • Southeastern Louisiana • H	208 • Q4	W • 80-59
11/17 • Utah • N	73 • Q2	W • 78-73
11/22 • SMU • Southern Methodist • A	46 • Q1	W • 84-79
11/28 • UNLV • Nevada-Las Vegas • N	98 • Q2	W • 80-58
11/29 • Butler • N	83 • Q2	L•87-77
12/04 • Pitt • H	61 • Q2	W • 80-57
12/08 • Prairie View A&M • H	356 • Q4	W • 91-84
12/14 • McNeese • N	58 • Q2	W • 66-63
12/17 • Central Michigan • N	219 • Q4	W • 83-59
12/21 • Memphis • A	49 • Q1	W • 79-66
12/30 • Bethune-Cookman • H	277 • Q4	W • 87-73

QUADRANT 1 • H (1-30) • N (1-50) • A (1-75)

Overall: 7-10 • Home: 2-4 • Away: 5-5 • Neutral: 0-1

Remaining Quad 1 Games: 1

QUADRANT 2 • H (31-75) • N (51-100) • A (76-135)

Overall: 6-2 • Home: 1-1 • Away: 1-0 • Neutral: 4-1

Remaining Quad 2 Games: 0

QUADRANT 3 • H (76-160) • N (101-200) • A (136-240)

Overall: 2-0 • Home: 2-0 • Away: 0-0 • Neutral: 0-0

Remaining Quad 3 Games: 0

QUADRANT 4 • H (161+) • N (201+) • A (241+)

Overall: 6-0 • Home: 5-0 • Away: 0-0 • Neutral: 1-0

Remaining Quad 4 Games: 0

2024-25 SEC OPPONENT NET RANKINGS

2024-23 SEC OFFUNENT NE	CDMINNIAN	
DATE • OPPONENT • SITE	RANK • QUAD	SCORE
01/04 • South Carolina • H	87 • Q3	W • 85-50
01/07 • Vanderbilt • A	48 • Q1	W • 76-64
01/11 • Kentucky • H	14 • Q1	L • 95-90
01/14 • Auburn • A	2 • Q1	L • 88-66
01/18 • Ole Miss • H	28 • Q1	W • 84-81 • 0T
01/21 • Tennessee • A	5 • Q1	L•68-56
01/25 • South Carolina • A	87 • Q2	W • 65-60 • 0T
01/29 • Alabama • H	6 • Q1	L • 88-84
02/01 • Missouri • H	16 • Q1	L • 88-61
02/08 • Georgia • A	33 • Q1	W • 76-75
02/11 • Florida • H	4 • Q1	L•81-68
02/15 • Ole Miss • A	28 • Q1	W • 81-71
02/18 • Texas A&M • H	18 • Q1	W • 70-54
02/22 • Oklahoma • A	43 • Q1	L • 93-87
02/25 • Alabama • A	6 • Q1	L•111-73
03/01 • LSU • H	89 • Q3	W • 81-69
03/04 • Texas • H	39 • Q2	L • 87-82 • 0T
03/08 • Arkansas • A	40 • Q1	L•93-92
SEC TOURNAMENT		
03/12 • LSU • N	89 • Q2	W • 91-62
03/13 • Missouri • N	16 • Q1	L • 85-73
NCAA TOURNAMENT		
03/21 • Baylor • N	30 • Q1	

MISSISSIPPI STATE • 2024-25 SEC RANKINGS & LEADERS • AS OF 03/19

CATEGORY	2024-25 • 2023-24	RANK
Points	79.76 • 74.09	6th • 11th
OPP Points	74.15 • 69.06	12th • 4th
Scoring Margin	+5.61 • +5.03	10th • 6th
FG Percentage	45.1 • 45.2	12th • 7th
OPP FG Percentage	43.9 • 41.9	12th • 3rd
3-PT Percentage	31.4 • 32.1	14th • 10th
OPP 3-PT Percentage	36.1 • 29.8	15th • 1st
3-PT FG Made	8.42 • 7.17	7th • 11th
FT Percentage	70.0 • 67.0	15th • 14th
Rebounds	38.15 • 38.09	5th • 5th
OPP Rebounds	35.64 • 32.57	13th • 1st
Rebounding Margin	+2.52 • +5.51	8th • 3rd
Offensive Rebounds	12.97 • 12.46	3rd • 4th
Offensive Rebounds Percentage	34.1 • 35.4	7th • 3rd
Defensive Rebounds	25.18 • 25.63	8th • 8th
Defensive Rebounds Percentage	70.5 • 72.2	7th • 1st
Assists	15.27 • 14.03	6th • 8th
Assist/Turnover Ratio	1.44 • 1.08	6th • 9th
Turnover Margin	+2.76 • -0.34	5th • 10th
Steals	9.21 • 8.11	2nd • 1st
Blocks	4.61 • 3.06	7th • 12th

JOSH HUBBARD		
CATEGORY	ALL • SEC	ALL • SEC
Assist-Turnover Ratio	2.76 • 2.22	1st • 3rd
Three-Point Field Goals Made	3.15 • 3.00	2nd • T-1st
Points	18.67 • 18.83	T-3rd • 4th
Minutes	32.88 • 34.29	5th • 4th
Free Throw Percentage	87.8 • 89.7	6th • 4th
Three-Point Percentage	34.3 • 32.0	7th • 8th
Assists	3.18 • 3.33	13th • 11th
Field Goal Percentage	39.7 • 36.9	15th • 13th

CAMERON MATTHEWS

CATEGORY	ALL • SEC	ALL • SEC
Steals	2.48 • 2.39	1st • 1st
Assists	3.58 • 3.39	T-7th • 10th
Offensive Rebounds	2.36	T-11th • NR
Rebounds	6.58 • 6.28	13th • 15th
Defensive Rebounds	4.21	14th • NR
Assist-Turnover Ratio	1.48 • 1.08	14th • 15th
Minutes	32.51	NR • 11th

KESHAWN MURPHY

KESHAWIN MORI III		
CATEGORY	ALL • SEC	ALL • SEC
Field Goal Percentage	60.4	NR • 1st
Defensive Rebounds	5.13 • 4.78	6th • T-7th
Rebounds	7.45 • 7.28	8th • T-7th
Blocks	1.15 • 1.28	14th • 12th
Offensive Rebounds	2.33 • 2.50	T-14th • T-11th

ASSOCIATED PRESS TOP 25 · WEEK 20 · 03/17/2025

TEAM	RECORD	PTS	PR
Duke (49)	31-3	1463	1
Houston (6)	30-4	1394	2
Florida (2)	30-4	1370	4
Auburn (2)	28-5	1291	3
St. John's	30-4	1225	6
Tennessee	27-7	1174	8
Alabama	25-8	1120	5
Michigan State	27-6	1080	7
Texas Tech	25-8	926	9
Louisville	27-7	809	13
Maryland	25-8	764	11
Clemson	27-6	746	10
Wisconsin	26-9	732	18
Michigan	25-9	681	22
Iowa State	24-9	641	12
Memphis	29-5	636	16
BYU • Brigham Young	24-9	563	17
Kentucky	22-11	511	15
Texas A&M	22-10	457	14
Saint Mary's	28-5	306	19
Arizona	22-12	253	RV
Purdue	22-11	227	20
Missouri	22-11	159	21
Gonzaga	25-8	151	RV
	24-9	115	23
	Duke (49) Houston (6) Florida (2) Auburn (2) St. John's Tennessee Alabama Michigan State Texas Tech Louisville Maryland Clemson Wisconsin Michigan lowa State Memphis BYU + Brigham Young Kentucky Texas A&M Saint Mary's Arizona Purdue Missouri	Duke (49) 31-3 Houston (6) 30-4 Florida (2) 30-4 Auburn (2) 28-5 St. John's 30-4 Tennessee 27-7 Alabama 25-8 Michigan State 27-6 Texas Tech 25-8 Louisville 27-7 Maryland 25-8 Clemson 27-6 Wisconsin 26-9 Michigan 25-9 Iowa State 24-9 Memphis 29-5 BYU • Brigham Young 24-9 Kentucky 22-11 Texas A&M 22-10 Saint Mary's 28-5 Arizona 22-12 Purdue 22-11 Missouri 22-11	Duke (49) 31-3 1463 Houston (6) 30-4 1394 Florida (2) 30-4 1370 Auburn (2) 28-5 1291 St. John's 30-4 1225 Tennessee 27-7 1174 Alabama 25-8 1120 Michigan State 27-6 1080 Texas Tech 25-8 926 Louisville 27-7 809 Maryland 25-8 764 Clemson 27-6 746 Wisconsin 26-9 732 Michigan 25-9 681 lowa State 24-9 641 Memphis 29-5 636 BYU - Brigham Young 24-9 563 Kentucky 22-11 511 Texas A&M 22-10 457 Saint Mary's 28-5 306 Arizona 22-12 253 Purdue 22-11 257 Missouri 22-11

RECEIVING VOTES

Drake 107, Marquette 69, UC San Diego 57, Illinois 55, VCU • Virginia Commonwealth 28, Creighton 28, Ole Miss 13, McNeese 4, UConn • Connecticut 4, Colorado State 4, Kansas 3, High Point 3, UCLA 3, Akron 3.

DROPPED FROM RANKINGS

No. 24 Illinois • No. 25 Marquette

THE VOTERS • 03/17/2025

MR • Bob Ballou • KEYE-TV • Austin

NR • Mark Berman • The Roanoke Times

NR • Bret Bloomquest • El Paso Times

NR • Dave Borges • New Haven Register

NR • Jeff Borzello • ESPN

NR • Rick Bozich • WDRB-TV • Louisville

NR • Toyloy Brown • Baton Rouge Advocate

NR • Brice Cherry • Waco Tribune-Herald

NR • Johnny Congdon • WBMA-TV • Birmingham

NR • Seth Davis • CBS • Sports Illustrated

NR • Darnell Dickson • Provo Daily Herald

NR • Donna Ditota • Syracuse Post-Standard

NR • Luca Evans • Irvine Orange County Register

NR • Louis Fernandez • WRAL-TV • Raleigh

NR • Kyle Franko • The Trentonian

NR • Victor Flores • Billings Gazette

NR • Marcus Fuller • St. Paul Pioneer Press

NR • Geoff Grammer • Albuquerque Jounal

NR • Steve Greenberg • Chicago Sun Times

NR • Brenna Greene • KDIN-TV • Portland

NR • Scott Hamilton • Charleston Post and Courier NR • Trevor Hass • Boston.com • Massachusetts

NR • Randy Heitz • KRXO-FM • Norman

NR • Mike Hlas • Cedar Rapids Gazette

NR • Brian Holland • WVLA-TV • Baton Rouge

NR • David Jablonski • Dayton Daily News

NR • Justin Jackson • Morgantown Dominion Post

NR • Zach Klein • WSB-TV • Atlanta

NR • Ian Kress • WLNS-TV • Lansing

NR • Anthony Kristensen • Whole Hog Sports

NR • Adam Lichtenstein • South Florida Sun-Sentinel

NR • Michael McCleary • Wisconsin State Journal NR • Kevin McNamara • WPRO-TV • Providence

NR • Stephen Means • Cleveland.com • Ohio

NR • Shane Mettlen • Harrisonburg Daily News-Record

NR • C.J. Moore • The Athletic

NR • Chris Murray • Reno Gazette Journal

THE VOTERS • 03/17/2025

NR • Mitchell Northam • WUNC • North Carolina

NR • Jeff Neiburg • Philadelphia Inquirer

NR • Eric Newman • Arizona Daily Sun

NR • Mia O'Brien • Jacksonville First Coast News

NR • Bruce Pascoe • Arizona Daily Star

NR • Tony Paul • Detroit News

NR • Dave Preston • WTOP-FM • Washington DC

NR • Andrew Quinn • KREM-TV • Spokane

NR • Jeff Rabjohns • 247Sports.com • Indianapolis

NR • Peter Rauterkus • AL.com • Alabama

NR • Scott Richey • Champaign News-Gazette

NR • Kate Rogerson • WTVD-TV • Raleigh NR • Pat Rooney • Boulder Daily Camera

NR • Jon Rothstein • CBS • FanDuel

NR • Benjamin Rosenberg • Columbus Commercial Dispitch

NR • Mick Shaffer • KSHB-TV • Kansas City

NR • Dylan Sinn • Fort Wayne Journal Gazette NR • Kevin Sjuts • KOLN-TV • Lincoln

NR • Stephen Thompson • Pittsburgh-Post Gazette

NR • Jay Tust • KTVB-TV • Boise

NR • Parth Upadhyaya • The Daily Memphian

NR • Reece Van Haaften • WATE-TV • Knoxville

NR • Jon Wilner • San Jose Mercury News

NR • Dick Vitale • ESPN • ABC

WEEK

NR • Mark Zeigler • San Diego Union-Tribune

DATE

TRACKING THE BULLDOGS • ASSOCIATED PRESS TOP 25 POLL RANK

WEEK	DATE	NAINN	PUINTS
PRE	10/14	RV	6
2	11/11	RV	15
3 4	11/18	RV	15
4	11/25	No. 25	86
5	12/02	RV	20
6	12/09	No. 25	179
7	12/16	RV	158
8	12/23	No. 19	423
9	12/30	No. 17	483
10	01/06	No. 14	690
11	01/13	No. 15	624
12	01/20	No. 14	731
13	01/27	No. 14	715
14	02/03	No. 22	217
15	02/10	No. 22	292
16	02/17	No. 21	325
17	02/24	No. 24	264
18	03/03	No. 25	87
19	03/10	NR	0
20	03/17	NR	0
FINAL	04/08		

TRACKING THE BULLDOGS • USA TODAY COACHES TOP 25 POLL

WEEK	DATE	RANK	POINTS
PRE	10/23	RV	2
2	11/11	RV	4
3	11/18	RV	5
4	11/25	RV	43
5	12/02	RV	39
6	12/09	RV	93
7	12/16	No. 25	92
8	12/23	No. 19	196
9	12/30	No. 16	267
10	01/06	No. 13	372
11	01/13	No. 18	267
12	01/20	No. 14	341
13	01/27	No. 13	324
14	02/03	RV	88
15	02/10	RV	72
16	02/17	No. 23	106
17	02/24	No. 24	89
18	03/03	RV	38
19	03/10	RV	4
20	03/17	NR	0
FINAL	04/09		

USA TODAY/COACHES TOP 25 • WEEK 20 • 03/17/2025

RANK	TEAM	RECORD	PTS	PR
1	Duke (25)	31-3	770	1
2	Houston (2)	30-4	729	2
3	Florida (3)	30-4	688	4
4	Auburn (1)	28-5	704	3
5	St. John's	30-4	618	5
6	Tennessee	27-7	603	6
7	Michigan State	27-6	603	6
8	Alabama	25-8	588	8
9	Texas Tech	25-8	539	9
10	Wisconsin	26-9	309	14
11	Louisville	27-7	426	13
12	Maryland	25-8	401	11
13	Clemson	27-6	378	10
14	Iowa State	24-9	361	12
15	Michigan	25-9	329	21
16	Memphis	29-5	272	17
17	BYU • Brigham Young	24-9	235	18
18	Texas A&M	22-10	233	16
19	Saint Mary's	28-5	209	15
20	Arizona	22-12	177	24
21	Kentucky	22-11	164	19
22	Purdue	22-11	154	20
23	Gonzaga	25-8	93	RV
24	Missouri	22-11	90	22
25	Marquette	23-10	68	23

RECEIVING VOTES

POINTS

Drake 46, UC San Diego 37, Oregon 35, VCU • Virginia Commonwealth 33, Creighton 33, Illinois 27, Kansas 16, UConn • Connecticut 12, Baylor 7, Colorado State 6, UCLA 3, Ole Miss 2, Vanderbilt 1, North Carolina 1

DROPPED FROM RANKINGS

No. 25 Illinois

THE VOTERS • LISTED ALPHABETICALLY • 31

Tobin Anderson • Iona

Adrian Autry • Syracuse

John Becker • Vermont Randy Bennett • Saint Mary's

Jeff Boals • Ohio

Alvin Brooks • Lamar

Scott Drew • Baylor

Matt Driscoll • UNF • North Florida

Dan Earl • Chattanooga

Jonas Hayes • Georgia State

Alan Huss • High Point

Donte' Jackson • Grambling

Ben Jacobson • UNI • Northern Iowa

James Jones • Yale

Greg Kampe • Oakland

Brad Korn • Southeast Missouri State

Greg McDermott • Creighton

Nick McDevitt • Middle Tennessee

Mike McGarvey • Lafayette

Niko Medved • Colorado State

Dan Monson • Eastern Washington

Chris Mooney • Richmond

Nate Oats • Alabama Eric Olen • UC San Diego

Matt Painter • Purdue

Michael Schwartz • East Carolina

Patrick Sellers • Central Connecticut State

7ach Sniker • Drexel

Brett Tanner • ACU • Abilene Christian

Stan Waternam • Delaware State

Jeff Wulbrun • Denver

DATE		DTC	CCODE		EC	207	דחכ			DED	DED						DECOR
DATE FIME	MATCHUP	PTS 1ST • 2ND • OT	SCORE Margin	FGM-FGA	FG PCT	3PT FGM-FGA	3PT PCT	FT FTM-FTA	РСТ	REB OFF • DEF • TOT	REB Mar	PF	ASST	TO	STL	BLK	RECOR AT
1/04	at Mississippi State	40 • 55	95-60	36-65	55.4	14-30	46.7	9-16	56.3	8 • 26 • 34	-1	17	19	8	17	4	1-
:30 PM	West Georgia	29 • 31	+35	21-54	38.9	4-19	21.1	14-20	70.0	10 • 25 • 35		13	11	20	3	4	912
1/08	at Mississippi State	47 • 54	101 -66	42 -72	58.3	10-28	35.7	7-10	70.0	12 • 26 • 38	+1	22	26	10	15	8	2-
:30 PM	Georgia State	25 • 41	+35	22-64	34.4	5-18	27.8	17-25	68.0	18 • 19 • 37		14	9	17	5	0	872
11/12	at Mississippi State	40 • 40	80-59	27-62	43.5	7-28	25.0	19-26	73.1	13 • 28 • 41	+4	13	15	11	9	4	3-
5:30 PM 1/17	Southeastern Louisiana Mississippi State	37 • 22 28 • 50	+21 78-73	19-54 24-67	35.2 35.8	9-25 6-25	36.0 24.0	12-17 24-33	70.6 72.7	9 • 28 • 37 17 • 28 • 45	+4	22 15	12 15	19 7	5 8	7	874 4-
3:00 PM	vs. Utah	39 • 34	+5	28-62	45.2	9-28	32.1	8 -14	57.1	10 • 31 • 41	+4	26	15	13	3	2	259
11/22	Mississippi State	33 • 51	84-79	28-68	41.2	9-26	34.6	19-25	76.0	16 • 21 • 37	+4	23	20	7	9	3	5-
7:30 PM	at SMU • Southern Methodist		+5	24- 47	51.1	8-23	34.8	23-34	67.6	6 • 27 • 33		22	16	13	5	5	546
11/28	No. 25 Mississippi State	45 • 35	80-58	29-67	43.3	12-32	37.5	10-18	55.6	19 • 27 • 46	+17	19	18	10	9	2	6-
3:30 PM	vs. UNLV • Nevada-Las Vegas		+22	21-48	43.8	8-20	40.0	8 -15	53.3	4 • 25 • 29		17	11	15	5	4	173
11/29	No. 25 Mississippi State	34 • 43	87-77	26-69	37.7	7-27	25.9	18-21	85.7	11 • 22 • 33	-11	20	9	6	10	1	6-
3:30 PM 12/04	vs. Butler at Mississippi State	40 • 47 47 • 43	-10 90-57	28-53 37-64	52.8 57.8	12-22 7-21	54.5 33.3	19-27 9-13	70.4 69.2	9 • 35 • 44 16 • 33 • 49	+22	17 11	16 18	14 14	8	1 6	197 7-
12/0 4 B:15 PM	No. 18 Pitt	47 • 43 25 • 32	+33	37-64 20-64	31.3	8-26	30.8	9-13 9-13	69.2	14 • 13 • 27	+22	11	8	11	9	2	949
12/08	at Mississippi State	44 • 47	91-84	30-54	55.6	11-26	42.3	20-31	64.5	12 • 23 • 35	+13	17	18	12	5	2	8-
3:00 PM	Prairie View A&M	44 • 40	+7	31-55	56.4	10-19	52.6	12-20	60.0	7 • 15 • 22		23	15	10	6	3	711
12/14	No. 25 Mississippi State	29 • 37	66-63	19-52	36.5	5-18	27.8	23- 33	69.7	11 • 24 • 35	-4	13	11	8	11	1	9-
5:00 PM	vs. McNeese	29 • 34	+3	22-53	41.5	9-22	40.9	10-17	58.8	11 • 28 • 39		25	12	15	5	5	384
12/17	Mississippi State	32 • 51	83-59	35-71	49.3	11-29	37.9	2-7	28.6	15 • 27 • 42	+8	14	24	5	8	6	10-
6:30 PM	vs. Central Michigan	25 • 34	+24	20-58	34.5	8-26	30.8	11- 12	91.7 70.0	11 • 23 • 34	+14	9 18	16 18	11 16	5 15	3	253
12/21 11:30 AM	Mississippi State at No. 21 Memphis	48 • 31 32 • 34	79-66 +13	31-70 19-53	44.3 35.8	10-27 8-27	37.0 29.6	7-10 20-26	70.0 76.9	19 • 27 • 46 11 • 21 • 32	+14	18 13	18 11	16 18	15 9	3 2	11- 1456
12/30 AM	at No. 17 Mississippi State	52 · 35	87-73	31-61	50.8	8-25	32.0	17-24	70.8	12 • 20 • 32	-1	17	18	9	11	5	1430
8:00 PM	Bethune-Cookman	45 • 28	+14	26-52	50.0	5- 15	33.3	16-24	66.7	10 • 23 • 33	•	18	5	17	4	2	656
01/04	at No. 17 Mississippi State	43 • 42	85- 50	35-62	56.5	8-25	32.0	7-9	77.8	8 • 32 • 40	+8	18	18	10	10	10	13-1 • 1-
1:00 PM	South Carolina	18 • 32	+35	16 -55	29.1	2 -19	10.5	16-23	69.6	11 • 21 • 32		11	10	14	5	1	807
01/07	No. 14 Mississippi State	39 • 37	76-64	27-67	47.4	6-16	37.5	16-19	84.2	10 • 26 • 36	-2	16	12	11	7	6	14-1 • 2-
8:00 PM	at Vanderbilt	28 • 36	+12	22-62	35.5	5-26	19.2	15-20	75.0	16 • 22 • 38		17	11	13	7	7	868
01/11 7-20 DM	at No. 14 Mississippi State	44 • 46 49 • 46	95-90 -5	32-71 34-61	45.1 55.7	12- 40	30.0	14-18 11-19	77.8 57.9	11 • 22 • 33 9 • 32 • 41	-8	16 18	13 21	6 13	9 3	6 2	14-2 • 2-
7:30 PM 01/14	No. 6 Kentucky No. 15 Mississippi State	27 • 39	-5 88-66	22-63	34.9	16-32 3-24	50.0 12.5	19-27	70.4	20 • 22 • 42	+12	15	5	16	7	2	955 14-3 • 2-
6:00 PM	at No. 1 Auburn	46 • 42	-22	33-60	55.0	10-24	41.7	12-15	80.0	7 • 23 • 30	1 12	19	9	10	11	10	912
01/18	at No. 15 Mississippi State	37 • 37 • 10	84-81	29-65	44.6	9-27	33.3	17-28	60.7	19 • 32 • 51	+21	13	15	15	9	2	15-3 • 3-
5:00 PM	No. 21 Ole Miss	29 • 45 • 7	+3	30-66	45.5	13-35	37.1	8 -14	57.1	8 • 21 • 29		21	14	10	9	1	944
01/21	No. 14 Mississippi State	16 • 40	68-56	19-56	33.9	10-33	30.3	8-12	66.7	10 • 21 • 31	-5	14	8	11	5	3	15-4 • 3-
6:00 PM	at No. 6 Tennessee	34 • 34	-12	23-55	41.8	10-28	35.7	12-13	92.3	11 • 25 • 36		12	15	10	7	4	2167
01/25	No. 14 Mississippi State	28 • 27 • 10	65-60	23-55	41.8	6-26	23.1	13-18	72.2	9 • 21 • 30	-15	23	15	17	10	7	16-4 • 4-
12:00 PM 01/29	at South Carolina at No. 14 Mississippi State	20 • 35 • 5 39 • 45	+5 88-84	17-58 33-66	29.3 50.0	4-20 8-25	20.0 32.0	22-29 10-16	75.9 62.5	21 • 24 • 45	-6	18 18	8 18	19 9	13 11	7	1320 16-5 • 4-
8:00 PM	No. 4 Alabama	44 • 44	-4	31-63	49.2	15-31	48.4	11-20	55.0	17 • 24 • 41	0	15	18	14	4	5	928
02/01	at No. 14 Mississippi State	31 • 30	88-61	20-55	36.4	8-26	30.8	13-20	65.0	11 • 20 • 31	-8	11	11	11	6	5	16-6 • 4-
12:00 PM	No. 20 Missouri	45 • 43	-27	33-60	55.0	15-32	46.9	7-10	70.0	10 • 29 • 39		18	18	11	8	3	958
02/08	No. 22 Mississippi State	40 • 36	76-75	32-58	55.2	6-20	30.0	6-18	33.3	10 • 21 • 31	-1	20	16	9	9	4	17-6 • 5-
5:00 PM	at Georgia	32 • 43	+1	25-54	46.3	8-21	38.1	17-22	77.3	9 • 23 • 32		14	11	11	8	4	1016
02/11	at No. 22 Mississippi State	34 • 34	81-68	24-58	41.4	7-27	25.9	13-19	68.4	12 • 31 • 43	+11	15	15	15	4	5	17-7 • 5-
6:00 PM 02/15	No. 3 Florida No. 22 Mississippi State	33 • 48 40 • 41	-13 81-71	28-61 29-66	45.9 43.9	14-36 7-27	38.9 25.9	11-17 18-27	64.7	6 • 26 • 32 14 • 34 • 48	+12	19 24	19 14	13	7	7	940 18-7 • 6-
5:00 PM	at No. 19 Ole Miss	33 • 38	+10	23-60	38.3	7-27 6-24	25.9	19-26	73.1	7 • 29 • 36	ΤIZ	21	14	11	8	4	975
02/18	at No. 21 Mississippi State	30 • 40	70-54	22-51	43.1	9-25	36.0	17-20	85.0	5 • 26 • 31	-7	15	14	11	17		19-7 • 7-
6:00 PM	No. 7 Texas A&M	31 • 23	+16	19-53	35.8	8-23	34.8	8-13	61.5	11 • 27 • 38		17	10	19	5	1	931
02/22	No. 21 Mississippi State	37 • 50	93-87	29- 73	39.7	10-31	32.3	19-22	86.4	20 • 22 • 42	+11	22	15	13	7	2	19-8 • 7-
12:00 PM	at Oklahoma	34 • 59	-6	29-55	52.7	11-26	42.3	24-34	70.6	8 • 23 • 31		18	18	11	7	4	714
02/25	No. 24 Mississippi State	27 • 46	111-73	28- 73	38.4	6-30	20.0	11-15	73.3	18 • 23 • 41	-1	17	14	14	8	6	19-9 • 7-
3:00 PM	at No. 6 Alabama	53 • 58 35 • 46	-38	37-71	52.1	22-45	48.9	15-18	83.3	13 • 29 • 42		16	28 10	11	8 6	7	1347
)3/01 2:30 PM	at No. 24 Mississippi State LSU	35 • 46 37 • 32	81-69 +12	29-51 25-64	56.9 39.1	7-21 9-36	33.3 25.0	16-22 10-14	72.7 71.4	8 • 28 • 36 13 • 18 • 31	+5	13 16	10 10	11 9	6 5	0	20-9 • 8- 935
3/04	at No. 25 Mississippi State	32 • 39 • 11	87-82	27-68	39.7	6-25	24.0	22-28	78.6	12 • 27 • 39	-3	20	18	12	9		ودو -8 • 20-10
7:00 PM	Texas	37 • 34 • 16	-5	31-64	48.4	11-23	47.8	14-23	60.9	11 • 31 • 42	,	22	12	16	5	4	929
3/08	No. 25 Mississippi State	44 • 48	93-92	32- 73	43.8	12-32	37.5	16-21	76.2	12 • 17 • 29	-12	21	15	2	5		20-11 • 8-1
1:00 AM	at Arkansas	45 • 48	-1	31-56	55.4	9-21	42.9	22-27	81.5	11 • 30 • 41		15	21	10	2	7	1920
)3/12	Mississippi State	44 • 47	91-62	35-67	52.2	15 -34	44.1	6-10	60.0	11 • 31 • 42	+8	22	17	14	10	5	21-1
5:00 PM	vs. LSU	24 • 38	+29	22-56	39.3	5-26	19.2	13-26	50.0	10 • 24 • 34		15	7	15	8	1	1391
03/13	Mississippi State	34 • 39	85-73	24-66	36.4	6-30	20.0	19-27	70.4	14 • 21 • 35	-8	21	12	8	11	3	21-1
6:45 PM 03/20/21	vs. No. 21 Missouri Mississippi State	39 • 46	-12	27-55	49.1	8-24	33.3	23-28	82.1	9 • 34 • 43		19	14	14	4	3	1634
	MISSISSIDOL MATE																

SPECIALITY STATISTICS						
PPONENT	PAINT PTS	PTS OFF TURNOVERS	2ND CHANCE PTS	FAST BREAK PTS	BENCH PTS	
1/04 • West Georgia	44-28	31 -10	16-11	26-4	46-30	
1/08 • Georgia State	54 -24	31 -14	17-16	30-8	50-12	
1/12 • Southeastern Louisiana	38-16	16-7	8-7	14-5	25-31	
1/17 • vs. Utah	30-32	19-10	18-11	4-12	36-30	
1/22 • at SMU • Southern Methodist	34-30	13-11	16-5	8-6	54 -27	
1/28 • vs. UNLV • Nevada-Las Vegas	30-26	13-14	30-3	7-6	48-13	
1/29 • vs. Butler	38-24	10-3	10-7	10-0	8-31	
2/04 • No. 18 Pitt	52- 14	15-4	24-12	11-2	36-27	
2/08 • Prairie View A&M	32-34	15-19	20-14	8-6	31-20	
2/14 • vs. McNeese	28-24	20-5	7-6	9-5	15-17	
2/17 • vs. Central Michigan	44-16	16-7	20-12	16-8	29-9	
2/21 • at No. 21 Memphis	38-18	25-23	16-9	18-13	41-15	
2/30 • Bethune-Cookman	46-36	24-8	13-9	21-9	34-15	
1/04 • South Carolina [SEC]	52-24	15-10	11-6	17-3	32-28	
1/07 • at Vanderbilt [SEC]	42-30	12-11	12-13	9-4	11-18	
1/11 • No. 6 Kentucky [SEC]	34-28	20-7	16-15	16-13	19-20	
1/14 • at No. 1 Auburn [SEC]	38-36	10-22	24-8	7-11	17-16	
1/18 • No. 21 Ole Miss [SEC]	40-24	3-14	19-6	10-10	44-33	
1/21 • at No. 6 Tennessee [SEC]	18-18	15-19	14-13	4-14	21-14	
1/25 • at South Carolina [SEC]	28-22	18-18	5-18	13-16	28-33	
1/29 • No. 4 Alabama [SEC]	40-24	10-10	8-14	13-6	24-27	
2/01 • No. 20 Missouri [SEC]	22-30	13-17	9-12	14-6	20-46	
2/08 • at Georgia [SEC]	46-28	9-6	13-12	10-9	32- 5	
2/11 • No. 3 Florida [SEC]	30-26	10-20	11-9	12-11	30-22	
2/15 • at No. 19 Ole Miss [SEC]	38-34	15-14	16-12	12-13	24-23	
2/18 • No. 7 Texas A&M [SEC]	22-18	22-9	4-6	14-12	26-23	
2/22 • at Oklahoma [SEC]	34-32	18-15	21-7	8-9	36-19	
2/25 • at No. 6 Alabama [SEC]	40-28	3-20	15-21	14-15	25-39	
3/01 • LSU [SEC]	40-22	13-6	9-15	18-3	21-26	
3/04 • Texas [SEC]	40-30	13-14	4-14	27-16	25-35	
3/08 • at Arkansas [SEC]	38-42	19-4	12-14	18-6	31-31	
3/12 • vs. LSU [SEC-T]	36-30	13-13	9-10	5-12	38-2	
3/13 • vs. No. 21 Missouri [SEC-T]	30-36	15-11	17-12	6-19	28-20	
3/21 • vs. Baylor [NCAA-T]						
OTALS	1216-884	514-395	464-359	429-292	985-757	
SCORING BREAKDOWN	• PERCENTAGE	IN PARENTHESES				
PPONENT	GUARDS	FORWARDS • CENTERS	STARTERS	BENCH	RETURN	NEW
1/04 • West Georgia	65 • 68.4	30 • 31.6	49 • 51.6	46 • 48.6	58 • 61.1	37 • 38.9
1/08 • Georgia State	60 • 59.4	41 • 40.6	51 • 50.5	50 • 49.5	44 • 43.6	57 • 56.4
1/12 • Southeastern Louisiana	55 • 68.7	25 • 31.3	55 • 68.8	25 • 31.3	49 • 61.3	31 • 38.8
1/17 • vs. Utah	40 • 51.3	38 • 48.7	42 • 53.8	36 • 46.2	53 • 67.9	25 • 32.1
1/22 • at SMU • Southern Methodist	45 • 53.6	39 • 46.4	30 • 35.7	54 • 64.3	36 • 42.9	48 • 57.1
1/28 • vs. UNLV • Nevada-Las Vegas	42 • 52.5	38 • 47.5	32 • 40.0	48 • 60.0	44 • 55.0	36 • 45.0
1/29 • vs. Butler	46 • 59.7	31 • 40.3	69 · 89.6	8 • 10.4	44 • 57.1	33 • 42.9
2/04 • No. 18 Pitt	31 • 34.4	59 • 65.6	54 • 60.0	36 • 40.0	45 • 500	45 • 50.0
2/08 • Prairie View A&M	61 • 67.0	30 • 33.0	60 • 65.9	31 • 34.1	46 • 50.5	45 • 49.5
2/14 • vs. McNeese	31 • 47.0	35 • 53.0	51 • 77.3	15 • 22.7	31 • 47.5	35 • 53.0
2/17 • vs. Central Michigan	53 • 63.9	30 • 36.1	54 • 65.1	29 • 34.9	28 • 33.7	55 · 66.3
2/21 • at No. 21 Memphis	47 • 59.5	32 • 40.5	38 • 48.1	41 • 51.9	47 • 59.5	32 • 40.5
2/30 • Bethune-Cookman	54 • 62.1	33 • 37.9	53 • 60.9	34 • 39.1	32 • 36.8	55 • 63.2
1/04 • South Carolina [SEC]	56 • 65.9	29 • 34.1	53 • 62.4	32 • 37.6	48 • 56.5	37 • 43.5
1/07 • at Vanderbilt [SEC]	29 • 38.2	47 • 61.8	65 • 85.5	11 • 14.5	36 • 47.4	40 • 52.6
1/11 • No. 6 Kentucky [SEC]	39 • 43.3	51 • 58.7	71 • 78.9	19 • 21.1	45 • 50.0	45 • 50.0
1/14 • at No. 1 Auburn [SEC]	34 • 51.5	32 • 48.5	49 • 74.2	17 • 25.8	38 • 57.6	28 • 42.4
1/18 • No. 21 Ole Miss [SEC]	41 • 48.8	43 • 51.2	40 • 47.6	44 • 52.4	43 • 51.2	41 • 48.8
1/21 • at No. 6 Tennessee [SEC]	34 • 60.7	22 • 39.3	38 • 62.5	16 • 37.5	25 • 44.6	31 • 55.4
1/25 • at South Carolina [SEC]	38 • 58.5	27 • 41.5	37 • 56.9	28 • 43.1	25 • 38.5	40 • 61.5
1/29 • No. 4 Alabama [SEC]	52 • 61.9	32 • 38.1	60 • 71.4	24 • 28.6	64 • 76.2	20 • 23.8
	34 • 55.7		41 • 67.2	20 • 32.8	50 • 82.0	11 • 18.0
//U • NO. /U MISSOURI INFO		27 • 44 R	11.07.2			11 - 10.0
		27 • 44.3 37 • 48.7	44 • 57 9	37 • 47 1	44 • 5 / 9	37 • 42 1
2/08 • at Georgia [SEC]	39 • 51.3	37 • 48.7	44 • 57.9 38 • 55 9	32 • 42.1 30 • 44 1	44 • 57.9 47 • 69 1	32 • 42.1 21 • 30 9
2/08 • at Georgia [SEC] 2/11 • No. 3 Florida [SEC]	39 • 51.3 37 • 54.4	37 • 48.7 31 • 45.6	38 • 55.9	30 • 44.1	47 • 69.1	21 • 30.9
2/08 • at Georgia [SEC] 2/11 • No. 3 Florida [SEC] 2/15 • at No. 19 Ole Miss [SEC]	39 • 51.3 37 • 54.4 41 • 50.6	37 • 48.7 31 • 45.6 40 • 49.4	38 • 55.9 57 • 70.4	30 • 44.1 24 • 29.6	47 • 69.1 34 • 42.0	21 • 30.9 47 • 58.0
2/08 • at Georgia [SEC] 2/11 • No. 3 Florida [SEC] 2/15 • at No. 19 Ole Miss [SEC] 2/18 • No. 7 Texas A&M [SEC]	39 • 51.3 37 • 54.4 41 • 50.6 45 • 64.3	37 • 48.7 31 • 45.6 40 • 49.4 25 • 35.7	38 • 55.9 57 • 70.4 44 • 62.9	30 • 44.1 24 • 29.6 26 • 37.1	47 • 69.1 34 • 42.0 41 • 58.6	21 • 30.9 47 • 58.0 29 • 41.4
2/08 • at Georgia [SEC] 2/11 • No. 3 Florida [SEC] 2/15 • at No. 19 Ole Miss [SEC] 2/18 • No. 7 Texas A&M [SEC] 2/22 • at Oklahoma [SEC]	39 • 51.3 37 • 54.4 41 • 50.6 45 • 64.3 50 • 57.5	37 • 48.7 31 • 45.6 40 • 49.4 25 • 35.7 37 • 42.5	38 • 55.9 57 • 70.4 44 • 62.9 51 • 58.6	30 • 44.1 24 • 29.6 26 • 37.1 36 • 41.4	47 • 69.1 34 • 42.0 41 • 58.6 48 • 55.2	21 • 30.9 47 • 58.0 29 • 41.4 39 • 44.8
2/08 • at Georgia [SEC] 2/11 • No. 3 Florida [SEC] 2/15 • at No. 19 Ole Miss [SEC] 2/18 • No. 7 Texas A&M [SEC] 2/22 • at Oklahoma [SEC] 2/25 • at No. 6 Alabama [SEC]	39 • 51.3 37 • 54.4 41 • 50.6 45 • 64.3 50 • 57.5 32 • 43.8	37 • 48.7 31 • 45.6 40 • 49.4 25 • 35.7 37 • 42.5 41 • 56.2	38 • 55.9 57 • 70.4 44 • 62.9 51 • 58.6 48 • 65.8	30 • 44.1 24 • 29.6 26 • 37.1 36 • 41.4 25 • 34.2	47 • 69.1 34 • 42.0 41 • 58.6 48 • 55.2 50 • 68.5	21 • 30.9 47 • 58.0 29 • 41.4 39 • 44.8 23 • 31.5
2/08 • at Georgia [SEC] 2/11 • No. 3 Florida [SEC] 2/15 • at No. 19 Ole Miss [SEC] 2/18 • No. 7 Texas A&M [SEC] 2/22 • at Oklahoma [SEC] 2/25 • at No. 6 Alabama [SEC] 3/01 • LSU [SEC]	39 • 51.3 37 • 54.4 41 • 50.6 45 • 64.3 50 • 57.5 32 • 43.8 54 • 66.7	37 • 48.7 31 • 45.6 40 • 49.4 25 • 35.7 37 • 42.5 41 • 56.2 27 • 33.3	38 • 55.9 57 • 70.4 44 • 62.9 51 • 58.6 48 • 65.8 60 • 74.1	30 • 44.1 24 • 29.6 26 • 37.1 36 • 41.4 25 • 34.2 21 • 25.9	47 • 69.1 34 • 42.0 41 • 58.6 48 • 55.2 50 • 68.5 53 • 65.4	21 • 30.9 47 • 58.0 29 • 41.4 39 • 44.8 23 • 31.5 28 • 34.6
2/01 • No. 20 Missouri [SEC] 2/08 • at Georgia [SEC] 2/11 • No. 3 Florida [SEC] 2/15 • at No. 19 Ole Miss [SEC] 2/18 • No. 7 Texas A&M [SEC] 2/22 • at Oklahoma [SEC] 2/22 • at No. 6 Alabama [SEC] 3/01 • LSU [SEC] 3/04 • Texas [SEC]	39 • 51.3 37 • 54.4 41 • 50.6 45 • 64.3 50 • 57.5 32 • 43.8 54 • 66.7 40 • 48.8	37 · 48.7 31 · 45.6 40 · 49.4 25 · 35.7 37 · 42.5 41 · 56.2 27 · 33.3 42 · 51.2	38 • 55.9 57 • 70.4 44 • 62.9 51 • 58.6 48 • 65.8 60 • 74.1 57 • 69.5	30 • 44.1 24 • 29.6 26 • 37.1 36 • 41.4 25 • 34.2 21 • 25.9 25 • 30.5	47 • 69.1 34 • 42.0 41 • 58.6 48 • 55.2 50 • 68.5 53 • 65.4 51 • 62.2	21 • 30.9 47 • 58.0 29 • 41.4 39 • 44.8 23 • 31.5 28 • 34.6 31 • 37.8
2/08 • at Georgia [SEC] 2/11 • No. 3 Florida [SEC] 2/15 • at No. 19 Ole Miss [SEC] 2/18 • No. 7 Texas A&M [SEC] 2/22 • at Oklahoma [SEC] 2/25 • at No. 6 Alabama [SEC] 3/01 • LSU [SEC] 3/08 • at Arkansas [SEC]	39 • 51.3 37 • 54.4 41 • 50.6 45 • 64.3 50 • 57.5 32 • 43.8 54 • 66.7 40 • 48.8 47 • 51.1	37 • 48.7 31 • 45.6 40 • 49.4 25 • 35.7 37 • 42.5 41 • 56.2 27 • 33.3 42 • 51.2 45 • 48.9	38 • 55.9 57 • 70.4 44 • 62.9 51 • 58.6 48 • 65.8 60 • 74.1 57 • 69.5 61 • 66.3	30 • 44.1 24 • 29.6 26 • 37.1 36 • 41.4 25 • 34.2 21 • 25.9 25 • 30.5 31 • 33.7	47 • 69.1 34 • 42.0 41 • 58.6 48 • 55.2 50 • 68.5 53 • 65.4 51 • 62.2 43 • 46.7	21 • 30.9 47 • 58.0 29 • 41.4 39 • 44.8 23 • 31.5 28 • 34.6 31 • 37.8 49 • 53.3
2/08 • at Georgia [SEC] 2/11 • No. 3 Florida [SEC] 2/15 • at No. 19 Ole Miss [SEC] 2/18 • No. 7 Texas A&M [SEC] 2/22 • at Oklahoma [SEC] 2/25 • at No. 6 Alabama [SEC] 3/01 • LSU [SEC] 3/04 • Texas [SEC] 3/08 • at Arkansas [SEC] 3/12 • vs. LSU [SEC-T]	39 • 51.3 37 • 54.4 41 • 50.6 45 • 64.3 50 • 57.5 32 • 43.8 54 • 66.7 40 • 48.8 47 • 51.1 63 • 69.2	37 • 48.7 31 • 45.6 40 • 49.4 25 • 35.7 37 • 42.5 41 • 56.2 27 • 33.3 42 • 51.2 45 • 48.9 28 • 30.8	38 • 55.9 57 • 70.4 44 • 62.9 51 • 58.6 48 • 65.8 60 • 74.1 57 • 69.5 61 • 66.3 53 • 58.2	30 • 44.1 24 • 29.6 26 • 37.1 36 • 41.4 25 • 34.2 21 • 25.9 25 • 30.5 31 • 33.7 38 • 41.8	47 • 69.1 34 • 42.0 41 • 58.6 48 • 55.2 50 • 68.5 53 • 65.4 51 • 62.2 43 • 46.7 56 • 60.4	21 • 30.9 47 • 58.0 29 • 41.4 39 • 44.8 23 • 31.5 28 • 34.6 31 • 37.8 49 • 53.3 17 • 39.6
2/08 • at Georgia [SEC] 2/11 • No. 3 Florida [SEC] 2/15 • at No. 19 Ole Miss [SEC] 2/18 • No. 7 Texas A&M [SEC] 2/22 • at Oklahoma [SEC] 2/25 • at No. 6 Alabama [SEC] 3/01 • LSU [SEC] 3/04 • Texas [SEC] 3/12 • vs. LSU [SEC-T] 3/13 • vs. No. 21 Missouri [SEC-T]	39 • 51.3 37 • 54.4 41 • 50.6 45 • 64.3 50 • 57.5 32 • 43.8 54 • 66.7 40 • 48.8 47 • 51.1	37 • 48.7 31 • 45.6 40 • 49.4 25 • 35.7 37 • 42.5 41 • 56.2 27 • 33.3 42 • 51.2 45 • 48.9	38 • 55.9 57 • 70.4 44 • 62.9 51 • 58.6 48 • 65.8 60 • 74.1 57 • 69.5 61 • 66.3	30 • 44.1 24 • 29.6 26 • 37.1 36 • 41.4 25 • 34.2 21 • 25.9 25 • 30.5 31 • 33.7	47 • 69.1 34 • 42.0 41 • 58.6 48 • 55.2 50 • 68.5 53 • 65.4 51 • 62.2 43 • 46.7	21 • 30.9 47 • 58.0 29 • 41.4 39 • 44.8 23 • 31.5 28 • 34.6 31 • 37.8 49 • 53.3
2/08 • at Georgia [SEC] 2/11 • No. 3 Florida [SEC] 2/15 • at No. 19 Ole Miss [SEC] 2/18 • No. 7 Texas A&M [SEC] 2/22 • at Oklahoma [SEC] 2/25 • at No. 6 Alabama [SEC] 3/01 • LSU [SEC]	39 • 51.3 37 • 54.4 41 • 50.6 45 • 64.3 50 • 57.5 32 • 43.8 54 • 66.7 40 • 48.8 47 • 51.1 63 • 69.2	37 • 48.7 31 • 45.6 40 • 49.4 25 • 35.7 37 • 42.5 41 • 56.2 27 • 33.3 42 • 51.2 45 • 48.9 28 • 30.8	38 • 55.9 57 • 70.4 44 • 62.9 51 • 58.6 48 • 65.8 60 • 74.1 57 • 69.5 61 • 66.3 53 • 58.2	30 • 44.1 24 • 29.6 26 • 37.1 36 • 41.4 25 • 34.2 21 • 25.9 25 • 30.5 31 • 33.7 38 • 41.8	47 • 69.1 34 • 42.0 41 • 58.6 48 • 55.2 50 • 68.5 53 • 65.4 51 • 62.2 43 • 46.7 56 • 60.4	21 • 30.9 47 • 58.0 29 • 41.4 39 • 44.8 23 • 31.5 28 • 34.6 31 • 37.8 49 • 53.3 17 • 39.6

INDIVIDUAL H	IGHS & LOWS • STATE-OPPONENT	
CATEGORY	STATE	OPPONENT
PTS • TOTAL	38 • Josh Hubbard • No. 4 Alabama • 01/29/2025	27 • 3x • Last: Chris Youngblood • at No. 6 Alabama • 02/25/2025
PTS • 1ST HALF	16 • Josh Hubbard • vs. LSU • 03/12/2025	18 • 3x • Last: Cam Carter • LSU • 03/01/2025
PTS • 2ND HALF	25 • Josh Hubbard • No. 4 Alabama • 01/29/2025	16 • 2x • Last: Silas Demary Jr. • at Georgia • 02/08/2025
PTS • BENCH	22 • Riley Kugel • Bethune-Cookman • 12/30/2024	24 • Tramon Mark • Texas • 03/04/2025
FGM	14 • Josh Hubbard • No. 4 Alabama • 01/29/2025	9 • 3x • Last: Tramon Mark • Texas • 03/04/2025
FGA	28 • Josh Hubbard • No. 4 Alabama • 01/29/2025	21 • Jaland Lowe • No. 18 Pitt • 12/04/2024
FG PCT • MIN: 5 FGM	100.0 • 5-5 • Michael Nwoko • at Georgia • 02/08/2025	87.5 • 7-8 • Sam Godwin • at Oklahoma • 02/22/2025
3-PT FGM	6 • Josh Hubbard • vs. LSU • 03/12/2025	7 • 3x • Last: Chris Youngblood • at No. 6 Alabama • 02/25/2025
	6 • Josh Hubbard • No. 20 Missouri • 02/01/2025	
	6 • Josh Hubbard • No. 4 Alabama • 01/29/2025	
	6 • Claudell Harris Jr • Josh Hubbard • West Georgia • 11/04/2024	
3-PT FGA	15 • Josh Hubbard • No. 4 Alabama • 01/29/2025	12 • 4x • Last: Mark Sears • at No. 6 Alabama • 02/25/2025;
3-PT FG PCT • MIN: 3 FGM	85.7 • 6-7 • Josh Hubbard • West Georgia • 11/04/2024	100.0 • 3-3 • Jarin Stevenson • at No. 6 Alabama • 02/25/2025
FTM	11 • Josh Hubbard • at No. 1 Auburn • 01/14/2025	11 • Jeremiah Fears • at Oklahoma • 02/22/2025
FTA	12 • Josh Hubbard • at No. 1 Auburn • 01/14/2025	14 • Jeremiah Fears • at Oklahoma • 02/22/2025
FT PCT • MIN: 7 FTM	100.0 • 7-7 • Josh Hubbard • at Oklahoma • 02/22/2025	100.0 • 7-7 • D.J. Wagner • at Arkansas • 03/08/2025
	100.0 • 7-7 • Josh Hubbard • Bethune-Cookman • 12/30/2024	100.0 • 7-7 • Trey Thomas • Bethune-Cookman • 12/30/2024
REB	14 • KeShawn Murphy • vs. Utah • 11/17/2024	14 • Reggie Ward Jr. • Bethune-Cookman • 12/30/2024
OFF REB	7 • KeShawn Murphy • vs. Utah • 11/17/2024	7 • 2x • Last: Mouhamed Dioubate • No. 6 Alabama • 01/29/2025
DEF REB	10 • KeShawn Murphy • No. 3 Florida • 02/11/2024	12 • Reggie Ward Jr. • Bethune-Cookman • 12/30/2024
	10 • Cameron Matthews • Southeastern Louisiana • 11/12/2024	
ASST	8 • Cameron Matthews • at SMU • 11/22/2024	10 • 2x • Last: Mark Sears • at No. 6 Alabama • 02/25/2025
STL	6 • Cameron Matthews • No. 7 Texas A&M • 02/18/2025	5 • 2x • Last: Jordan Sears • vs. LSU • 03/12/2025
	6 • Cameron Matthews • No. 6 Kentucky • 01/11/2025	
BLK	4 • RJ Melendez • No. 3 Florida • 02/11/2025	4 • Chaney Johnson • at No. 1 Auburn • 01/14/2025
	4 • KeShawn Murphy • South Carolina • 01/04/2025	
MIN	41:01 • Cameron Matthews • No. 21 Ole Miss • 01/18/2025	42:32 • Trey Johnson • Texas • 03/04/2025

LINEUP COMBINATIONS BREAKDOWN	 MARGIN OF VICTORY 	 FIELD GOAL PERCENTAGE 	 LEADING/TRAILING/TIED AT HALFTIME

GAME#	RECORD	STARTING FIVE • G-G-G-F-F OR G-G-G-F-C	GAME#	RECORD	STARTING FIVE • G-G-F-F-C OR G-G-G-F-C
1	1-0	Clary • Hubbard • Jones Jr. • Matthews • Murphy	6 • 11-24	9-6	Hubbard • Harris Jr. • Melendez • Matthews • Nwoko
2	1-0	Hubbard • Harris Jr. • Melendez • Murphy • Nwoko	7	0-1	Clary • Hubbard • Kugel • Matthews • Nwoko
3	1-0	Clary • Hubbard • Kugel • Matthews • Murphy	8 • 10 • 25-33	6-5	Hubbard • Kugel • Melendez • Matthews • Nwoko
4	1-0	Hubbard • Harris Jr. • Jones Jr. • Matthews • Nwoko	9	1-0	Hubbard • Jones Jr. • Kugel • Melendez • Nwoko
5	1-0	Clary • Hubbard • Jones Jr. • Matthews • Nwoko			

WINS • 21

+1 (76-75 • at UGA) • +3 (84-81 • OT • #21 OM) • +3 (66-63 • vs. MCN) • +5 (78-73 • vs. UTAH) • +5 (84-79 • at SMU) • +5 (65-60 • at SC) • +7 (91-84 • PVAM) • +10 (81-71 • at #19 OM) • +12 (81-69 • LSU) • +12 (76-64 • at VANDY) • +13 (79-66 • at #21 MEM) • +14 (87-73 • BCU) • +16 (70-54 • #7 A&M) • +21 (80-59 • SLU) • +24 (83-59 • CMU) • +28 (80-58 • vs. UNLV) • +29 (91-62 • vs. LSU) • +33 (90-57 • #18 PITT) • +35 (95-60 • UWG) • +35 (101-66 • GAST) • +35 (85-50 • SC) •

LOSSES • 12

-1 (93-92 • at ARK) • -4 (88-84 • #4 BAMA) • -5 (95-90 • #6 UK) • -5 (81-82 • 0T • TEXAS) • -6 (93-87 • at OU) • -10 (87-77 • vs. BUTLER) • -12 (87-75 • vs. #21 MIZZOU) • -12 (68-56 • at #6 TENN) • -13 (81-68 • #3 UF) • -22 (88-66 • at #1 AU) • -27 (88-61 • #20 MIZZOU) • -38 (111-73 • at #6 BAMA)

MARGIN OF VICTORY • DEFEAT	1	2	3	4	5	6	7	8	9	10	11-15	16-19	20-24	25-29	30-34	35+	TOTALS
WINS	1		2		3		1			1	4	1	2	2	1	3	21
LOSSES	1			1	2	1				1	3		1	1		1	12

MISSISSIPPI STATE FROM THE FIELD

30% - FG:

30-39% FG: vs. UTAH (35.8 • 24-67) • vs. BUT (37.7 • 26-69) • vs. MCN (36.5 • 19-52) • at #1 AU (34.9 • 22-63) • at #6 TENN (33.9 • 19-56) • #20 MIZZOU (36.4 • 20-55) • at OU (39.7 • 29-73) • at #6 BAMA (38.4 • 28-73) • TEXAS (39.7 • 27-68) • vs. #21 MIZZOU (36.4 • 24-66) •

40-49% FG: SELA (43.5 • 27-62) • at SMU (41.2 • 28-68) • vs. UNLV (43.3 • 29-67) • vs. CMU (49.3 • 35-71) • at #21 MEM (44.3 • 31-70) • at VANDY (47.4 • 27-57) • #6 UK (45.1 • 32-71) • #21 OM (44.6 • 29-65) • at SC (41.8 • 23-55) • #3 UF (41.4 • 24-58) • at #19 OM (43.9 • 29-66) • #7 A&M (43.1 • 22-51) • at ARK (43.8 • 32-73) •

50+% FG: UWG (55.4 • 36-65) • GAST (58.3 • 42-72) • #18 PITT (57.8 • 37-64) • PVAM (55.6 • 30-54) • BCU (50.8 • 31-61) • SC (56.5 • 35-62) • #4 BAMA (50.0 • 33-66) • at UGA (55.2 • 32-58) • LSU (56.9 • 29-51) • vs. LSU (52.2 • 35-67) •

OPPONENTS FROM THE FIELD

30% - FG: SC (29.1 • 16-55) • at SC (29.3 • 17-58) •

30-39% FG: UWG (38.9 • 21-54) • GAST (34.4 • 22-64) • SELA (35.2 • 19-54) • #18 PITT (31.3 • 20-64) • vs. CMU (34.5 • 20-58) • at #21 MEM (35.8 • 19-53) • at VANDY (35.5 • 22-62) • at #19 OM (38.3 • 23-60) • #7 A&M (19-53 • 35.8) • LSU (39.1 • 25-64) • vs. LSU (39.3 • 22-56) •

40-49% FG: vs. UTAH (45.2 • 28-62) • vs. UNLV (43.8 • 21-48) • vs. MCN (41.5 • 22-53) • #21 OM (45.5 • 30-66) • at #6 TENN (41.8 • 23-55) • #4 BAMA (49.2 • 31-63) • at UGA (46.3 • 25-54) • #3 UF (45.9 • 28-61) • TEXAS (48.4 • 31-64) • vs. #21 MIZZOU (49.1 • 27-55) •

50+% FG: at SMU (51.1 • 24-47) • vs. BUT (52.8 • 28-53) • PVAM (56.4 • 31-55) • BCU (50.0 • 26-52) • #6 UK (55.7 • 34-61) • at #1 AU (55.0 • 33-60) • #20 MIZZOU (55.0 • 33-60) • at OU (52.7 • 29-55) • at #6 BAMA (52.1 • 37-71) • at ARK (55.4 • 31-56) •

LEADING AT THE BREAK • 17 • 15-2

+11 (40-29 • UWG • W) • +22 (47-25 • GAST • W) • +3 (40-37 • SELA • W) • +13 (45-32 • vs. UNLV • W) • +22 (47-25 • #18 PITT • W) • +7 (32-25 • vs. CMU • W) • +16 (48-32 • at #21 MEM • W) • +7 (52-45 • BCU • W) • +25 (43-18 • SC • W) • +11 (39-28 • at VANDY • W) • +8 (37-29 • #21 OM • W) • +8 (28-20 • at SC • W) • +8 (40-32 • at UGA • W) • +1 (34-33 • #3 UF • L) • +7 (40-33 • at #19 OM • W) • +3 (37-34 • at OU • L) • +20 (44-24 • vs. LSU • W) •

TRAILING AT THE BREAK • 14 • 4-10

-11 (39-28 • vs. UTAH • W) • -5 (38-33 • at SMU • W) • -6 (40-34 • vs. BUT • L) • -5 (49-44 • #6 UK • L) • -19 (46-27 • at #1 AU • L) • -18 (34-16 • at #6 TENN • L) • -5 (44-39 • #4 BAMA) • -14 (45-31 • #20 MIZZOU) • -1 (31-30 • #7 A&M • W) • -26 (53-27 • at #6 BAMA • L) • -2 (37-35 • LSU • W) • -5 (37-32 • TEXAS • L) • -1 (45-44 • at ARK • L) • -5 (vs. #21 MIZZOU • L)

TIED AT THE BREAK • 2 • 2-0

0 (44-44 • PVAM • W) • 0 (29-29 • VS. MCN • W) •

STATE • RECORD BREAK	(DOWN • PER	FORMANCE L	IST							
RECORD BREAKDOWN	2024-25 • OVR	2024-25 • SEC	CJ • STATE	CJ • OVR	PERFORMANCE LIST					
At Home	10-5	4-5	33-13	100-24	10+ POINTS			2024-25	STATE	CAREER
On Road	6-5	4-5	12-19	63-39	Claudell Harris Jr.			16 • 12-4	16 • 12-4	87 • 43-44
At Neutral Sites	5-2	1-1	18-7	43-20	Josh Hubbard			32 • 20-12	62 • 38-24	62 • 38-24
Day Games	6-3	3-3	27-11	64-24	Riley Kugel			16 • 11-5	16 • 11-5	45 • 23-22
Night Games (At/After 5 p.m. local time)		6-8	36-28	142-59	RJ Melendez			17 • 10-7	17 • 10-7	45 • 27-18
Overtime Games	2-1	2-1	5-3	9-4	Cameron Matthews			8 • 4-4	34 • 23-11	34 • 23-11
Decided by 10 PTS or Less	8-6	4-5	26-25	81-54	KeShawn Murphy			20 • 11-9	26 • 16-10	26 • 16-10
Decided by 5 PTS or Less	6-4	3-4	13-14	46-32	Kanye Clary			2 • 2-0	2 • 2-0	24 • 14-10
Following a Win	13-8	2-7	43-21	150-58	Michael Nwoko			7 • 5-2	7 • 5-2	7 • 5-2
Following a Loss	8-4	6-4	20-18	54-25	Jeremy Foumena					5 • 3-2
In November	6-1	0-0	19-2	43-10	Shawn Jones Jr.			3 • 1-2	5 • 2-3	5 • 2-3
In December	6-0	0-0	15-3	43-13	Gai Chol					1 • 1-0
In January	4-4	4-4	10-15	43-22						
In February	3-4	3-4	14-8	51-18	10+ REBOUNDS			2024-25	STATE	CAREER
In March	2-3	2-3	5-11	26-20	Cameron Matthews			5 • 4-1	20 • 11-9	20 • 11-9
					KeShawn Murphy			6 • 3-3	7 • 4-3	7 • 4-3
SCORING	2024-25 • OVR	2024-25 • SEC	CJ • STATE	CJ • OVR	RJ Melendez			2 • 0-2	2 • 0-2	5 • 2-3
Leads at Halftime	15-2	7-2	49-7	170-16	Michael Nwoko			3 • 3-0	3 • 3-0	3 • 3-0
Trails at Halftime	4-10	2-9	10-29	30-59	Jeremy Foumena					1 • 0-1
Tied at Halftime	2-0	0-0	4-3	6-8						
Scores Less Than 60	0-1	0-1	2-11	10-26	DOUBLE-DOUBLES			2024-25	STATE	CAREER
Scores 60-69	2-3	1-3	16-13	54-29	Cameron Matthews			2 • 1-1	8 • 5-3	8 • 5-3
Scores 70-79	5-3	3-2	22-7	78-17	KeShawn Murphy			5 • 3-2	5 • 3-2	5 • 3-2
Scores 80-89	9-3	4-3	17-6	43-7	RJ Melendez			1 • 0-1	1 • 0-1	4 • 2-2
Scores 90-99	4-2	1-2	4-2	19-4	Michael Nwoko			2 • 2-0	2 • 2-0	2 • 2-0
Scores 100+	1-0	0-0	2-0	2-0	Jeremy Foumena					1 • 0-1
Opponent Scores Less Than 60	6-0	2-0	28-2	89-7						
Opponent Scores 60-69	8-1	4-1	23-10	76-27	20+ SCORING			2024-25	STATE	CAREER
Opponent Scores 70-79	5-0	2-0	9-9	35-21	Josh Hubbard			13 • 8-5	26 • 14-12	26 • 14-12
Opponent Scores 80-89	2-7	1-6	3-10	5-18	Claudell Harris Jr.			2 • 2-0	2 • 2-0	19 • 14-5
Opponent Scores 90-99	0-3	0-3	0-7	1-9	Riley Kugel			3 • 2-1	3 • 2-1	11 • 6-5
Opponent Scores 100+	0-1	0-1	0-1	0-1	Kanye Clary					10 • 5-5
Has 2 Players with 20+ PTS	2-1	0-0	3-2	11-3	RJ Melendez					1 • 0-1
Has 4 Players with 10+ PTS	12-7	5-6	25-11	62-21	KeShawn Murphy			1 • 1-0	1 • 1-0	1 • 1-0
Has 5 Players with 10+ PTS	7-3	3-3	8-3	21-3						
					30+ SCORING			2024-25	STATE	CAREER
REBOUNDING	2024-25 • OVR	2024-25 • SEC	CJ • STATE	CJ • OVR	Josh Hubbard			2 • 1-1	4 • 2-2	4 • 2-2
Out-Rebounds Opponent	14-3	5-3	48-15	169-36	Claudell Harris Jr.					2 • 1-1
Opponent Out-Rebounds	7-9	4-8	11-21	31-43	RJ Melendez					1 • 0-1
Equal Rebounds	0-0	0-0	4-3	6-4						
Has 40+ Rebounds	10-4	4-4	32-10	88-17	10+ ASSISTS			2024-25	STATE	CAREER
Has Fewer Than 40 Rebounds	11-8	5-7	31-29	118-66						
Both Teams Have 40+ Rebounds	1-1	0-1	3-4	5-6						
					5+ ASSISTS			2024-25	STATE	CAREER
FIELD GOALS	2024-25 • OVR	2024-25 • SEC	CJ • STATE	CJ • OVR	Cameron Matthews			9 • 8-1	21 • 16-5	21 • 16-5
Has Higher FG%	15-1	8-1	53-8	163-15	Josh Hubbard			9 • 7-2	10 • 7-3	10 • 7-3
Has Lower FG%	6-11	1-10	10-31	39-67	Claudell Harris Jr.					8 • 1-7
Egual Field Goal Percentage	0-0	0-0	0-0	4-1	Kanye Clary			1 • 1-0	1 • 1-0	6 • 2-4
Shoots 40% or Higher	19-4	9-4	56-17	179-35	Riley Kugel					2 • 1-1
Shoots 40% or Lower	2-8	0-7	7-22	27-48	Shawn Jones Jr.			1 • 0-1	1 • 0-1	1 • 0-1
Opponent Shoots 40% or Higher	8-12	2-11	25-34	92-71				. • •	. • 1	
Opponent Shoots 40% or Lower	13-0	7-0	38-5	114-12	5+ BLOCKS			2024-25	STATE	CAREER
Shoots 50% or Higher	9-1	4-1	20-5	66-9	Cameron Matthews				1 • 1-0	1 • 1-0
Opponent Shoots Shoots 50% or Higher	3-7	0-6	4-14	12-28	curreron materies				1 10	
Both Teams Shoot 40% or Higher	6-4	2-4	19-15	79-32	5+ STEALS			2024-25	STATE	CAREER
Both Teams Shoot 50% or Higher	2-0	0-0	3-2	10-4	Cameron Matthews			3 • 2-1	9 • 8-1	9 • 8-1
both realis shoot 50 % of riigher	2 0	0.0	J 2	10 1	Claudell Harris Jr.			1 • 1 - 0	1 • 1-0	1 • 1-0
FREE THROWS	2024-25 • OVR	2024-25 • SEC	CJ • STATE	CJ • OVR	Riley Kugel			1-10	1-10	1 • 1 - 0
Attempts More FTs	9-4	4-4	42-20	125-37	RJ Melendez					1 • 0-1
Attempts Fewer FTs	10-8	4-4 5-7	42-20 17-18	70-45	15 MCICITUCZ					1 • 0-1
Equal Free Throw Attempts	2-0	0-0		70-43 11-1	ALL GAMES					
Makes More FTs	2-0 10-5	0-0 4-5	4-1 40-13	120-26	SCORE BY PERIOD	1	2	ОТ	0T2	TOTAL
								31		
Makes Fewer FTs	10-7 1.0	5-6	18-23	76-49	Mississippi State	1220	1381		-	2632
Equal Free Throw Makes	1-0	0-0	5-3	10-8	Opponents	1151	1268	28	-	2447
Makes 15 or more FTs	11-6	5-5	34-12	95-21	CTC CAMES					
Makes 20 or more FTs	3-1	0-1	10-2	34-7	SEC GAMES		_		0.75	
Makes 25 or more FTs	0-0	0-0	1-0	6-3	SCORE BY PERIOD	1 (22	2	OT 24	0T2	TOTAL
OVD ALL CASSES	crc crcc		IC IANG 10	AD CO	Mississippi State	623	723	31	-	1377
OVR • ALL GAMES	SEC • SEC GAMES	U•CHR	IS JANS AS HE	AD COACH	Opponents	648	740	28	-	1416

2024-25 • 2024-25 SEASON STATE • AT MISSISSIPPI STATE

CAREER • ANY SCHOOL

STATE • MISCELLANEOUS STATS

LEADING SCORER	2024-25	STATE
Josh Hubbard	20 • 10-10	44 • 22-22
Cameron Matthews	1 • 0-1	6 • 4-2
Riley Kugel	5 • 4-1	5 • 4-1
KeShawn Murphy	3 • 3-0	5 • 4-1
RJ Melendez	3 • 3-0	3 • 3-0
Claudell Harris Jr.	2 • 1-1	2 • 1-1

• Hubbard and Kugel each had 22 PTS vs. Butler (11/29) •

LEADING REBOUNDER	2024-25	STATE
Cameron Matthews	13 • 9-4	39 • 19-20
KeShawn Murphy	18 • 11-7	20 • 13-7
RJ Melendez	6 • 3-3	6 • 3-3
Shawn Jones Jr.	1 • 1-0	3 • 1-2
Claudell Harris Jr.	2 • 2-0	2 • 2-0
Michael Nwoko	2 • 1-1	2 • 1-1
Josh Hubbard	1 • 1-0	1 • 1-0

• Hubbard and Matthews each had 6 REB vs. Georgia State (11/08) • Matthews and Murphy each had 9 REB at No. 21 Memphis (12/21) • Harris Jr. and Melendez each had 7 REB at Vanderbilt (01/07) • Matthews and Murphy each had 11 REB vs. No. 21 Ole Miss (01/18) • Melendez and Jones Jr. each had 7 REB at South Carolina (01/25) • Matthews, Murphy and Nwoko each had 6 REB vs. No. 4 Alabama (01/25) • Matthews and Murphy each had 8 REB at No. 19 Ole Miss (02/15) • Matthews and Murphy each had 6 REB at Arkansas (03/08) • Melendez and Murphy each had 6 REB vs. LSU (03/12).

RECORD • STARTING LINEUP • LAST GAME STARTING 5 BOLDED AND IN MAROON

1. Hubbard • Harris Jr. • Melendez • Matthews • Nwoko	15 • 9-6
2. Hubbard • Kugel • Melendez • Matthews • Nwoko	11 • 6-5
3. Clary • Hubbard • Jones Jr. • Matthews • Murphy	1 • 1-0
4. Clary • Hubbard • Jones Jr. • Matthews • Nwoko	1 • 1-0
5. Clary • Hubbard • Kugel • Matthews • Murphy	1 • 1-0
6. Clary • Hubbard • Kugel • Matthews • Nwoko	1 • 0-1
7. Hubbard • Harris Jr. • Jones Jr. • Matthews • Nwoko	1 • 1-0
8. Hubbard • Harris Jr. • Melendez • Murphy • Nwoko	1 • 1-0
9. Hubbard • Jones Jr. • Kugel • Melendez • Nwoko	1 • 1-0

GAMES STARTED	STREAK	2024-25	SEC	STATE	CAREER
Cameron Matthews	24	31	65	119	119
Claudell Harris Jr.	-	17	11	17	81
RJ Melendez	26	28	22	28	54
Josh Hubbard	47	33	34	49	49
Riley Kugel	9	14	22	14	42
Michael Nwoko	30	31	19	31	32
Kanye Clary	-	4	-	4	24
Shawn Jones Jr.	-	4	8	13	13
KeShawn Murphy	-	-	-	3	3

• Notes: SEC games also include SEC Tournament games • Riley Kugel started 13 SEC games at Florida in 2022-23 and 2023-24, while RJ Melendez started 2 SEC games at Georgia in 2023-24.

JUMP BALLS CONTROLLED

Mississippi State	17 • 11-6
Opponents	16 • 10-6

SCORED STATE'S FIRST POINTS

Shawn Jones Jr.

Riley Kugel

SCORED STATE S F	131 FOINTS	
Michael Nwoko	9 • 6	6-3
	vs. L	LSU
Georgia State • at SM	U • vs. Butler • vs. Central Michigan • No. 4 Alabama • at Georgia • No. 3 Florida • L	LSU
Cameron Matthews	7•3	3-4
vs. Utah • No. 18 Pitt	at Vanderbilt • No. 20 Missouri • at No. 6 Alabama • at Arkansas • vs. No. 21 Misso	ouri
Josh Hubbard	6 • 1	5-1
	at Oklaho	ma
at No. 21 Me	nphis • Bethune-Cookman • at South Carolina • at No. 19 Ole Miss • No. 7 Texas A&	&M
RJ Melendez	6 * 4	4-2
	vs. UNLV • vs. McNeese • South Carolina • No. 6 Kentucky • No. 21 Ole Miss • Te	xas
KeShawn Murphy	2•2	2-0
. ,	West Georgia • Southeastern Louisia	ana
Claudell Harris Jr.	1.(0-1
	at No. 1 Aubi	urn

FIRST SUB OFF STATE'S BENCH • INCLUDES MULTIPLE SUBS

1	kesnawn murphy 29•	19-10
	vs. No. 21 M	issouri
1	No. 3 Florida e at No. 19 Ole Miss e No. 7 Teyas A&M e at Oklahoma e at No. 6 Alahama e I SII e Teyas e	vs ISII

No. 3 Florida • at No. 19 Ole Miss • No. 7 Texas A&M • at Oklahoma • at No. 6 Alabama • LSU • Texas • vs. LSU
No. 21 Ole Miss • at No. 6 Tennessee • at South Carolina • No. 4 Alabama • No. 20 Missouri • at Georgia
at No. 21 Memphis • Prairie View A&M • South Carolina • at Vanderbilt • No. 6 Kentucky • at No. 1 Auburn
vs. Utah • at SMU • vs. UNLV • vs. Butler • No. 18 Pitt • Prairie View A&M • vs. McNeese • vs. Central Michigan
Claudell Harris Jr.

9 • 7-2

vs. LSU • vs. No. 21 Missouri

West Georgia • Southeastern Louisiana • at SMU • Prairie View A&M • at No. 19 Ole Miss • at Oklahoma • LSU Riley Kugel 8 • 5-3

at Georgia • No. 3 Florida

West Georgia

Georgia State • vs. UNLV • No. 21 Ole Miss • at No. 6 Tennessee • at South Carolina • No. 4 Alabama
Shawn Jones Jr.

8 • 4-4
No. 18 Pitt • at Vanderbilt • at No. 1 Auburn • at South Carolina • No. 20 Missouri • LSU • Texas • at Arkansas
RJ Melendez

3 • 3-0
West Georgia • Southeastern Louisiana • at SMU
Kanye Clary

1 • 1-0

 Vs. UNLV

 Cameron Matthews
 1 • 1 - 0

 Georgia State

 Michael Nwoko
 1 • 1 - 0

LARGEST LEADS • DEFICITS • RUNS

	STATE	OPP	
	LEAD	LEAD	STATE RUN
11/04 • West Georgia	40 • 93-53		10-0
11/08 • Georgia State	43 • 101-58		12-0
11/12 • Southeastern Louisiana	21 • 80-59	2 • 9-7	12-0
MID-SOUTH SHOWDOWN • SOUTH	AVEN, MISSISSIPF	1	
11/17 • vs. Utah	7 • 78-71	11 • 39-28	12-0
11/22 • at SMU • Southern Methodist	8 • 58-50	13 • 2x • 23-10	8-0
ARIZONA TIPOFF • TEMPE, ARIZON	IA		
11/28 • vs. UNLV • Nevada-Las Vegas	28 • 76-48	6 • 8-2	11-0
11/29 • vs. Butler	2 • 4x • 11-9	11 • 3x • 85-74	
SEC/ACC CHALLENGE • STARKVILLI	E, MISSISSIPPI		
12/04 • No. 18 Pitt	35 • 79-44		14-0
12/08 • Prairie View A&M	13 • 2x • 91-78	15 • 27-12	8-0
T TOWN TIPOFF • TUPELO, MISSISS	SIPPI		
12/14 • vs. McNeese	6 • 64-58	8 • 24-16	9-0
MAGNOLIA MADNESS • JACKSON,	MISSISSIPPI		
12/17 • vs. Central Michigan	29 • 78-49	6 • 7-1	16-0
12/21 • at No. 21 Memphis	24 • 2x • 79-55	3 • 3-0	13-0
12/30 • Bethune-Cookman	18 • 2x • 81-63	1 • 3x • 7-6	9-0 • 2x
01/04 • South Carolina • SEC	37 • 81-44		15-0
01/07 • at Vanderbilt • SEC	22 • 2x • 56-34	5 • 7-2	10-0
01/11 • No. 6 Kentucky • SEC	6 • 11-5	14 • 2x • 68-54	12-0
01/14 • at No. 1 Auburn • SEC		26 • 4x • 88-64	8-0
01/18 • No. 21 Ole Miss • SEC	14 • 3x • 37-23	2 • 76-74	11-0
01/21 • at No. 6 Tennessee • SEC		20 • 59-39	8-0
01/25 • at South Carolina • SEC	14 • 2x • 50-36		9-0
01/29 • No. 4 Alabama • SEC	6 • 11-5	9 • 2x • 59-50	7-0 • 2x
02/01 • No. 20 Missouri • SEC	1 • 13-12	29 • 78-49	8-0
02/08 • at Georgia • SEC	9 • 34-25	4 • 13-9	8-0
02/11 • No. 3 Florida • SEC	3 • 30-27	24 • 2x • 74-50	10-0
02/15 • at No. 19 Ole Miss • SEC	19 • 2x • 69-50	8 • 15-7	8-0
02/18 • No. 7 Texas A&M • SEC	18 • 2x • 70-52	5 • 2x • 29-24	9-0
02/22 • at Oklahoma • SEC	6 • 35-29	14 • 2x • 87-73	7-0
02/25 • at No. 6 Alabama • SEC	3 • 3-0	38 • 111-73	5-0 • 2x
03/01 • LSU • SEC	13 • 71-58	8 • 13-5	6-0 • 2x
03/04 • Texas • SEC	8 • 12-4	12 • 54-42	9-0
03/08 • at Arkansas • SEC	6 • 2x • 18-12	16 • 70-54	12-0
SEC TOURNAMENT • NASHVILLE, T	ENNESSEE		
03/12 • vs. LSU	33 • 80-47	2 • 2-0	17-0
03/13 • vs. No. 21 Missouri			
NCAA TOURNAMENT • RALEIGH, N	ORTH CAROLINA		

a 03/21 • vs. Baylor

1 • 1-0 Prairie View A&M

1 • 0-1 at No. 6 Tennessee

Game 1 • Mississippi State 95, West Georgia 60 11/04/2024 • Starkville, Mississippi • Humphrey Coliseum




Game 3 • Mississippi State 80, Southeastern Louisiana 59 11/12/2024 • Starkville, Mississippi • Humphrey Coliseum



by **G**Genius

Game 2 • Mississippi State 101, Georgia State 66 11/08/2024 • Starkville, Mississippi • Humphrey Coliseum



Game 4 • Mississippi State 78, Utah 73
11/17/2024 • Southaven, Mississippi • Landers Center • Mid-South Showdown



Game 5 • Mississippi State 84, SMU • Southern Methodist 79 11/22/2024 • Dallas, Texas • Moody Coliseum

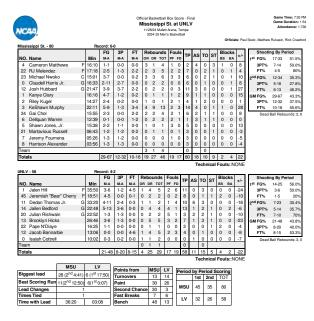


Game 7 • Butler 87, No. 25/RV Mississippi State 77 11/29/2024 • Tempe, Arizona • Mullett Arena • Arizona Tipoff

AC.	a.a.						Butl	Basko er at 29/24 I 024-25	Mis	Sis	sipp a, Ter	mpe						official	ls: Pau	ul Szelc, R	Atte	Time: 7:30 Duration: 3 indance: 1, ord, DG Ne
lutler	- 87		Re	cord: 6	-1																	
NO	Name		Min	FG M-A	3P M-A	FT M-A		bou			uls	TP	AS	то	ST	Blo	cks BA	+/-		Shooti	ng By P	eriod 45.8%
	Augusto Cass	ia F		0-0	0-0	2-2	0	2	2	2	1	2	1	1	1	n	0	6	1-	3PT%	7-12	58.3%
	Jahmyl Telfort		38:08	8-15	4-7	4-4	0	1	1	0	4	24	2	2	0	0	0	11		FT%	11-12	91.7%
	Pierre Brooks	· .		8-15	3-5	3-6	2	7	9	1	4	22	3	2	1	0	0	11	αD	d FG%	17-29	58.6%
	Patrick McCaf		34:54	2-6	1-3	1-2	0	5	5	2	2	6	2	1	0	0	0	8	-	3PT%	5-10	50.0%
	Finley Biziack		10:57	1-2	0-0	0-0	1	3	4	4	0	2	1	4	0	0	0	-1		FT%	8-15	53.3%
12	Kolby King		22:05	3-5	2-3	1-2	1	6	7	3	3	9	1	1	0	0	0	5	GI	M FG%	28-53	52.8%
	Andre Screen		19:15	2-4	0-0	2-4	2	7	9	2	2	6	4	1	1	1	1	0	Ш	3PT%	12-22	54.5%
14	Landon Moore	•	20:09	3-5	1-3	6-7	0	1	1	2	4	13	2	1	1	0	0	8		FT%	19-27	70.4%
33	Boden Kapke		07:52	1-1	1-1	0-0	1	1	2	1	0	3	0	0	0	0	0	2	-	Dead	Rall Reb	ounds: 2.
Tean			•				2	2	4			0		1								
Total	le .			28-53	12-22	19-27	9	35	44	17	20	87	16	14	4	1	1	10				
lissis	ssinni St 77		Re	cord: 6	.1								Te	chni	ical I	Foul	s::N	ONE				
	ssippi St 77			cord: 6	3P	FT		ooun		Fou		TP				Blo	cks				ng By P	
NO.	Name		Min	FG M-A	3P M-A	M-A	OR	DR 1	тот	PF	FD		AS	то	ST	Blo	cks BA	+/-	158	FG%	11-33	33.3%
NO.	Name Cameron Matt		Min 27:33	FG M-A 6-10	3P M-A 0-0	M-A 2-3	OR 3	DR 1	тот 6	PF 5	FD 5	14	AS	TO 1	ST 4	Blo BS 0	cks BA	+/-	158	FG% 3PT%	11-33 1-14	33.3% 7.1%
NO. 4 23	Name Cameron Matt Michael Nwok	ю С	Min 27:33 22:58	FG M-A 6-10 2-5	3P M-A 0-0 0-1	M-A 2-3 7-8	OR 3	DR 1	от 6 5	PF 5 2	FD 5	14 11	AS 1	TO 1 1	ST 4 0	Blo BS 0	BA 0 0	+/- -3 -1	ľ	FG% 3PT% FT%	11-33 1-14 11-12	33.3% 7.1% 91.7%
NO. 4 23 1	Name Cameron Matt Michael Nwok Kanye Clary	(0 C	Min 27:33 22:58 15:25	FG M-A 6-10 2-5 0-5	3P M-A 0-0 0-1 0-2	M-A 2-3 7-8 0-0	OR 3 3	DR 1	6 5	5 2 0	5 5 0	14 11 0	1 1 2	1 1 0	ST 4 0 0 0	Blo BS 0 1	cks BA 0 0	+/- -3 -1 -8	ľ	FG% 3PT% FT% d FG%	11-33 1-14 11-12 15-36	33.3% 7.1% 91.7% 41.7%
NO. 4 23 1 2	Name Cameron Matt Michael Nwok Kanye Clary Riley Kugel	G G	Min 27:33 22:58 15:25 31:06	FG M-A 6-10 2-5 0-5 8-19	3P M-A 0-0 0-1 0-2 4-8	M-A 2-3 7-8 0-0 2-2	OR 3 3 0	DR 1 2 1 3	6 5 1	PF 5 2 0 5	5 5 0	14 11 0 22	1 1 2 1	1 1 0 1	ST 4 0 0 2	Blo BS 0 1 0	cks BA 0 0 0	+/- -3 -1 -8	ľ	FG% 3PT% FT% d FG% 3PT%	11-33 1-14 11-12 15-36 6-13	33.3% 7.1% 91.7% 41.7% 46.2%
NO. 4 23 1 2 12	Name Cameron Matt Michael Nwok Kanye Clary Riley Kugel Josh Hubbard	G G	Min 27:33 22:58 15:25 31:06 35:39	FG M-A 6-10 2-5 0-5 8-19 7-16	3P M-A 0-0 0-1 0-2 4-8 3-11	M-A 2-3 7-8 0-0 2-2 5-6	OR 3 3 0 0	3 2 1 3 2	6 5 1 3	PF 5 2 0 5 3	5 5 0 1	14 11 0 22 22	1 1 2 1 3	1 1 0 1	ST 4 0 0 2 2 2	Blo BS 0 1 0 0	0 0 0 0 0	+/- -3 -1 -8 -8	2 ⁿ	FG% 3PT% FT% d FG% 3PT% FT%	11-33 1-14 11-12 15-36 6-13 7-9	33.3% 7.1% 91.7% 41.7% 46.2% 77.8%
NO. 4 23 1 2 12 3	Name Cameron Mati Michael Nwok Kanye Clary Riley Kugel Josh Hubbard KeShawn Mur	G G G G Fphy	Min 27:33 22:58 15:25 31:06 35:39 17:02	FG M-A 6-10 2-5 0-5 8-19 7-16 2-7	3P M-A 0-0 0-1 0-2 4-8 3-11 0-1	M-A 2-3 7-8 0-0 2-2 5-6 2-2	OR 3 3 0 0 1 1 3	DR 1 3 2 1 3 2 9	6 5 1 3 3 12	5 2 0 5 3 4	5 5 0 1 4	14 11 0 22 22 6	1 1 2 1 3 1	1 1 0 1 1 2	ST 4 0 0 2 2 0	Blo BS 0 1 0 0 0	0 0 0 0 0 1	+/- -3 -1 -8 -8 -8 -12	2 ⁿ	FG% 3PT% FT% d FG% 3PT% FT%	11-33 1-14 11-12 15-36 6-13 7-9 26-69	33.3% 7.1% 91.7% 41.7% 46.2% 77.8% 37.7%
NO. 4 23 1 2 12 3 0	Name Cameron Mati Michael Nwok Kanye Clary Riley Kugel Josh Hubbard KeShawn Mur Claudell Harris	G G G G Fphy	Min 27:33 22:58 15:25 31:06 35:39 17:02 15:25	FG M-A 6-10 2-5 0-5 8-19 7-16 2-7 0-3	3P M-A 0-0 0-1 0-2 4-8 3-11 0-1 0-2	M-A 2-3 7-8 0-0 2-2 5-6 2-2 0-0	OR 3 3 0 0 1 3 1	DR 1 3 2 1 3 2 9 0	6 5 1 3 3 12 1	PF 5 2 0 5 3 4 0	5 5 0 1 4 1	14 11 0 22 22 6 0	1 1 2 1 3 1 0	1 1 0 1 1 2	ST 4 0 0 2 2 0 0 0	BIO BS 0 1 0 0 0 0	0 0 0 0 0 1	+/- -3 -1 -8 -8 -8 -12 -7	2 ⁿ	FG% 3PT% FT% d FG% 3PT% FT% M FG% 3PT%	11-33 1-14 11-12 15-36 6-13 7-9 26-69 7-27	33.3% 7.1% 91.7% 41.7% 46.2% 77.8% 37.7% 25.9%
NO. 4 23 1 2 12 3 0 34	Name Cameron Matt Michael Nwok Kanye Clary Riley Kugel Josh Hubbard KeShawn Mur Claudell Harris Gai Chol	G G G G Fphy s Jr.	Min 27:33 22:58 15:25 31:06 35:39 17:02 15:25 02:48	FG M-A 6-10 2-5 0-5 8-19 7-16 2-7 0-3 0-0	3P M-A 0-0 0-1 0-2 4-8 3-11 0-1 0-2 0-0	M-A 2-3 7-8 0-0 2-2 5-6 2-2 0-0 0-0	OR 3 3 0 0 1 3 1 0	DR 1 3 2 1 3 2 9 0	6 5 1 3 3 12 1 1 1	PF 5 2 0 5 3 4 0 0 0	5 5 0 1 4 1 0	14 11 0 22 22 6 0	1 1 2 1 3 1 0 0	1 1 0 1 1 2 0	ST 4 0 0 2 2 0 0 0 0	Blo BS 0 1 0 0 0 0 0	0 0 0 0 0 1 0	+/- -3 -1 -8 -8 -8 -12 -7 2	2 ⁿ	FG% 3PT% FT% d FG% 3PT% FT% M FG% 3PT% FT%	11-33 1-14 11-12 15-36 6-13 7-9 26-69 7-27 18-21	33.3% 7.1% 91.7% 41.7% 46.2% 77.8% 37.7% 25.9% 85.7%
NO. 4 23 1 2 12 3 0 34 5	Name Cameron Matt Michael Nwok Kanye Clary Riley Kugel Josh Hubbard KeShawn Mur Claudell Harris Gai Chol Shawn Jones,	G G G G Fphy s Jr.	Min 27:33 22:58 15:25 31:06 35:39 17:02 15:25 02:48 22:30	FG M-A 6-10 2-5 0-5 8-19 7-16 2-7 0-3 0-0 1-2	3P M-A 0-0 0-1 0-2 4-8 3-11 0-1 0-2 0-0 0-1	M-A 2-3 7-8 0-0 2-2 5-6 2-2 0-0 0-0 0-0	OR 3 3 0 0 1 3 1 0 0 0	DR 1 3 2 1 3 2 9 0 1 0	6 5 1 3 3 12 1 1 0	PF 5 2 0 5 3 4 0 0 1	5 5 0 1 4 1 0	14 11 0 22 22 6 0 0 2	1 1 2 1 3 1 0 0 0 0	1 1 0 1 1 2 0 0	ST 4 0 0 2 2 0 0 0 0 2	Blo BS 0 1 0 0 0 0 0 0	0 0 0 0 0 1 0 0 0 0 0 0 0 0 0 0 0 0 0 0	+/- -3 -1 -8 -8 -8 -12 -7 2 -5	2 ⁿ	FG% 3PT% FT% d FG% 3PT% FT% M FG% 3PT% FT%	11-33 1-14 11-12 15-36 6-13 7-9 26-69 7-27 18-21	33.3% 7.1% 91.7% 41.7% 46.2% 77.8% 37.7% 25.9% 85.7%
NO. 4 23 1 2 12 3 0 34 5 22	Name Cameron Matt Michael Nwok Kanye Clary Riley Kugel Josh Hubbard KeShawn Mur Claudell Harris Gail Chol Shawn Jones, RJ Melendez	G G G G Fphy s Jr.	Min 27:33 22:58 15:25 31:06 35:39 17:02 15:25 02:48	FG M-A 6-10 2-5 0-5 8-19 7-16 2-7 0-3 0-0	3P M-A 0-0 0-1 0-2 4-8 3-11 0-1 0-2 0-0	M-A 2-3 7-8 0-0 2-2 5-6 2-2 0-0 0-0	OR 3 3 0 0 1 3 1 0 0	DR 1 3 2 1 3 2 9 0	6 5 1 3 3 12 1 1 0 0	PF 5 2 0 5 3 4 0 0 0	5 5 0 1 4 1 0	14 11 0 22 22 6 0 0 2	1 1 2 1 3 1 0 0	1 1 0 1 1 2 0 0 0 0	ST 4 0 0 2 2 0 0 0 0	Blo BS 0 1 0 0 0 0 0	0 0 0 0 0 1 0	+/- -3 -1 -8 -8 -8 -12 -7 2	2 ⁿ	FG% 3PT% FT% d FG% 3PT% FT% M FG% 3PT% FT%	11-33 1-14 11-12 15-36 6-13 7-9 26-69 7-27 18-21	33.3% 7.1% 91.7% 41.7% 46.2% 77.8% 37.7% 25.9% 85.7%
NO. 4 23 1 2 12 3 0 34 5 22 Tean	Name Cameron Matt Michael Nwok Kanye Clary Riley Kugel Josh Hubbard KeShawn Mur Claudell Harris Gail Chol Shawn Jones, RJ Melendez	G G G G Fphy s Jr.	Min 27:33 22:58 15:25 31:06 35:39 17:02 15:25 02:48 22:30	FG M-A 6-10 2-5 0-5 8-19 7-16 2-7 0-3 0-0 1-2 0-2	3P M-A 0-0 0-1 0-2 4-8 3-11 0-1 0-2 0-0 0-1 0-1	M-A 2-3 7-8 0-0 2-2 5-6 2-2 0-0 0-0 0-0	OR 3 3 0 0 1 3 1 0 0	DR 1 3 2 1 3 2 9 0 1 0 0	FOT 6 5 1 3 3 12 1 1 0 0 0 1	5 2 0 5 3 4 0 0 1 0	5 5 0 1 4 1 0 0 1 0 0 1	14 11 0 22 22 6 0 0 2 0	1 1 2 1 3 1 0 0 0 0 0 0	1 1 0 1 1 2 0 0 0 0 0 0	ST 4 0 0 2 2 0 0 0 2 0 0	Blo BS 0 1 0 0 0 0 0 0	0 0 0 0 0 1 0 0 0	*/3 -1 -8 -8 -8 -12 -7 2 -5 0	2 ⁿ	FG% 3PT% FT% d FG% 3PT% FT% M FG% 3PT% FT%	11-33 1-14 11-12 15-36 6-13 7-9 26-69 7-27 18-21	33.3% 7.1% 91.7% 41.7% 46.2% 77.8% 37.7% 25.9% 85.7%
NO. 4 23 1 2 12 3 0 34 5 22	Name Cameron Matt Michael Nwok Kanye Clary Riley Kugel Josh Hubbard KeShawn Mur Claudell Harris Gail Chol Shawn Jones, RJ Melendez	G G G G Fphy s Jr.	Min 27:33 22:58 15:25 31:06 35:39 17:02 15:25 02:48 22:30	FG M-A 6-10 2-5 0-5 8-19 7-16 2-7 0-3 0-0 1-2	3P M-A 0-0 0-1 0-2 4-8 3-11 0-1 0-2 0-0 0-1 0-1	M-A 2-3 7-8 0-0 2-2 5-6 2-2 0-0 0-0 0-0	OR 3 3 0 0 1 3 1 0 0	DR 1 3 2 1 3 2 9 0 1 0 0	FOT 6 5 1 3 3 12 1 1 0 0 0 1	PF 5 2 0 5 3 4 0 0 1 0	5 5 0 1 4 1 0 0 1 0 0 1	14 11 0 22 22 6 0 0 2	1 1 2 1 3 1 0 0 0 0 0 9	1 1 0 1 1 2 0 0 0 0 0	ST 4 0 0 2 2 0 0 0 2 0 0 10	Blo BS 0 1 0 0 0 0 0 0 0	0 0 0 0 0 0 0 0 0 0 0 0 0 0 0 0 0 0 0	+/3 -1 -8 -8 -8 -12 -7 2 -5 0	2 ⁿ	FG% 3PT% FT% d FG% 3PT% FT% M FG% 3PT% FT%	11-33 1-14 11-12 15-36 6-13 7-9 26-69 7-27 18-21	33.3% 7.1% 91.7% 41.7% 46.2% 77.8% 37.7% 25.9% 85.7%
NO. 4 23 1 2 12 3 0 34 5 22 Tean	Name Cameron Matt Michael Nwok Kanye Clary Riley Kugel Josh Hubbard KeShawn Mur Claudell Harris Gail Chol Shawn Jones, RJ Melendez	G G G G Fphy s Jr.	Min 27:33 22:58 15:25 31:06 35:39 17:02 15:25 02:48 22:30	FG M-A 6-10 2-5 0-5 8-19 7-16 2-7 0-3 0-0 1-2 0-2	3P M-A 0-0 0-1 0-2 4-8 3-11 0-1 0-2 0-0 0-1 0-1	M-A 2-3 7-8 0-0 2-2 5-6 2-2 0-0 0-0 0-0 18-21	OR 3 3 0 0 1 3 1 0 0 0 0 0 11	DR 1 3 2 1 3 2 9 0 1 0 0 1	FOT 6 5 1 3 3 3 112 1 1 0 0 1 1 1 333 ;	5 2 0 5 3 4 0 0 1 0	5 5 0 1 4 1 0 0 1 0 1 7	14 11 0 22 22 6 0 0 2 0 77	AS 1 1 1 2 1 3 1 0 0 0 0 0 9 Tee	1 1 0 1 1 2 0 0 0 0 0 6 chni	ST 4 0 0 2 2 0 0 0 2 2 0 lical	Blo BS 0 1 0 0 0 0 0 0 0 1 1 Foul	0 0 0 0 0 0 0 0 0 0 0 0 0 0 0 0 0 0 0	+/3 -1 -8 -8 -8 -12 -7 2 -5 0	2 ⁿ	FG% 3PT% FT% d FG% 3PT% FT% M FG% 3PT% FT%	11-33 1-14 11-12 15-36 6-13 7-9 26-69 7-27 18-21	33.3% 7.1% 91.7% 41.7% 46.2% 77.8% 37.7% 25.9% 85.7%
NO. 4 23 1 2 12 3 0 34 5 22 Tean	Name Cameron Matt Michael Nwok Kanye Clary Rilley Kugel Josh Hubbard KeShawn Mur Claudell Harris Gall Chol Shawn Jones, RJ Melendez n Is	G G G G G G G G G G G G G G G G G G G	Min 27:33 22:58 15:25 31:06 35:39 17:02 15:25 02:48 22:30 09:35	FG M-A 6-10 2-5 0-5 8-19 7-16 2-7 0-3 0-0 1-2 0-2	3P M-A 0-0 0-1 0-2 4-8 3-11 0-1 0-2 0-0 0-1 0-1 7-27	M-A 2-3 7-8 0-0 2-2 5-6 2-2 0-0 0-0 0-0 0-0 18-21	OR 3 3 0 0 1 3 1 0 0 0 0 0 11	DR 1 3 2 1 3 2 9 0 1 0 0 1 222	FOT 6 5 1 3 3 3 112 1 1 0 0 1 1 333 1	5 2 0 5 3 4 0 0 1 0 20 U	5 5 0 1 4 1 0 0 1 0 1 7	14 11 0 22 22 6 0 0 2 0 77	1 1 2 1 3 1 0 0 0 0 0 Tec	1 1 0 1 1 2 0 0 0 0 0 6 chni	ST 4 0 0 2 2 0 0 0 2 0 10 lical	Blo BS 0 1 0 0 0 0 0 0 0 1 Foul	0 0 0 0 0 0 0 0 0 0 0 0 0 0 0 0 0 0 0	+/3 -1 -8 -8 -8 -12 -7 2 -5 0	2 ⁿ	FG% 3PT% FT% d FG% 3PT% FT% M FG% 3PT% FT%	11-33 1-14 11-12 15-36 6-13 7-9 26-69 7-27 18-21	33.3% 7.1% 91.7% 41.7% 46.2% 77.8% 37.7% 25.9% 85.7%
NO. 4 23 1 2 12 3 0 34 5 22 Team	Name Cameron Matt Michael Nwok Kanye Clary Rilley Kugel Josh Hubbard KeShawn Mur Claudell Harris Gall Chol Shawn Jones, RJ Melendez n Is	CO C G G G G G G G G G G G G G G G G G G	Min 27:33 22:58 15:25 31:06 35:39 17:02 15:25 02:48 22:30 09:35	FG M-A 6-10 2-5 0-5 8-19 7-16 2-7 0-3 0-0 1-2 0-2	3P M-A 0-0 0-1 0-2 4-8 3-11 0-1 0-2 0-0 0-1 0-1	M-A 2-3 7-8 0-0 2-2 5-6 2-2 0-0 0-0 0-0 0-0 18-21	OR 3 3 0 0 1 3 1 0 0 0 0 0 11	DR 1 3 2 1 3 2 9 0 1 0 0 1	FOT 6 5 1 3 3 3 112 1 1 0 0 1 1 1 333 ;	9F 5 2 0 5 3 4 0 0 1 0	5 5 0 1 4 1 0 0 1 1 0 Per	14 11 0 22 22 6 0 0 2 0 77	1 1 2 1 3 1 0 0 0 0 Tee	1 1 0 1 1 2 0 0 0 0 0 0 0 6 chni	ST 4 0 0 2 2 0 0 0 2 0 10 ical id Scid	Blo BS 0 1 0 0 0 0 0 0 0 0 TOTIOTOTO	0 0 0 0 0 0 0 0 0 0 0 0 0 0 0 0 0 0 0	+/3 -1 -8 -8 -8 -12 -7 2 -5 0	2 ⁿ	FG% 3PT% FT% d FG% 3PT% FT% M FG% 3PT% FT%	11-33 1-14 11-12 15-36 6-13 7-9 26-69 7-27 18-21	33.3% 7.1% 91.7% 41.7% 46.2% 77.8% 37.7% 25.9% 85.7%
NO. 4 23 1 2 12 3 0 34 5 22 Team Total	Name Cameron Matt Michael Nwok Karye Clary Rilley Kugel Josh Hubbard KeShawn Mur Claudel Harris Gai Chol Shawn Jones, R.J Melendez Is sest lead Scoring Run	CO C G G G I G G G I G G G G G G G G G G G	Min 27:33 22:58 15:25 31:06 35:39 17:02 15:25 02:48 22:30 09:35 MSI 2 (1 st 18 8(2 nd 6	FG M-A 6-10 2-5 0-5 8-19 7-16 2-7 0-3 0-0 1-2 0-2 26-69	3P M-A 0-0 0-1 0-2 4-8 3-11 0-1 0-2 0-0 0-1 7-27 Points Turnor Paint	M-A 2-3 7-8 0-0 2-2 5-6 2-2 0-0 0-0 0-0 18-21 s from	OR 3 3 0 0 1 3 1 0 0 0 0 1 1 1	3 2 1 3 2 9 0 1 0 0 1 222 BUT 3	6 5 1 3 3 112 1 1 0 0 1 1 333 1 1 1 1 1 1 1 1 1 1 1 1	5 2 0 5 3 4 0 0 1 0 20	5 5 0 1 4 1 0 0 1 1 0 Per	14 11 0 22 22 6 0 0 2 0 77	1 1 2 1 3 1 0 0 0 0 0 Tec	1 1 0 1 1 2 0 0 0 0 0 6 chni	ST 4 0 0 2 2 0 0 0 2 0 10 ical id Scid	Blo BS 0 1 0 0 0 0 0 0 0 1 Foul	0 0 0 0 0 0 0 0 0 0 0 0 0 0 0 0 0 0 0	+/3 -1 -8 -8 -8 -12 -7 2 -5 0	2 ⁿ	FG% 3PT% FT% d FG% 3PT% FT% M FG% 3PT% FT%	11-33 1-14 11-12 15-36 6-13 7-9 26-69 7-27 18-21	33.3% 7.1% 91.7% 41.7% 46.2% 77.8% 37.7% 25.9% 85.7%
NO. 4 23 1 2 12 3 0 34 5 22 Team Total	Name Cameron Matt Michael Nwok Kanye Clary Siley Kugel Josh Hubbard KeShawn Mur Claudell Harris Gal Chol Shawn Jones, RJ Melendez n ls	CO C G G G G G G G G G G G G G G G G G G	Min 27:33 22:58 15:25 31:06 35:39 17:02 15:25 02:48 22:30 09:35 MSI 2 (1st 18 8(2nd 6	FG M-A 6-10 2-5 0-5 8-19 7-16 2-7 0-3 0-0 1-2 0-2 26-69	3P M-A 0-0 0-1 0-2 4-8 3-11 0-1 0-2 0-0 0-1 7-27 Points Turnor Paint	M-A 2-3 7-8 0-0 2-2 5-6 2-2 0-0 0-0 0-0 18-21 ifrom	OR 3 3 0 0 1 3 1 0 0 0 0 1 1 1	DR 1 3 2 1 3 2 9 0 1 0 0 1 22 BUT 3 24	6 5 1 3 3 112 1 1 0 0 1 1 1 1 1 1 1 1 1 1 1 1 1 1	5 2 0 5 3 4 0 0 1 0 20 U	5 5 0 1 4 1 0 0 1 1 0 Per	14 11 0 22 22 6 0 0 2 0 0 77	1 1 2 1 3 1 0 0 0 0 Tee	1 1 0 1 1 2 0 0 0 0 0 0 0 6 chni	ST 4 0 0 2 2 0 0 0 2 0 10 lical lical 7	Blo BS 0 1 0 0 0 0 0 0 0 0 TOTIOTOTO	0 0 0 0 0 0 0 0 0 0 0 0 0 0 0 0 0 0 0	+/3 -1 -8 -8 -8 -12 -7 2 -5 0	2 ⁿ	FG% 3PT% FT% d FG% 3PT% FT% M FG% 3PT% FT%	11-33 1-14 11-12 15-36 6-13 7-9 26-69 7-27 18-21	33.3% 7.1% 91.7% 41.7% 46.2% 77.8% 37.7% 25.9%

EV DENTAS SPORTS


Game 6 • No. 25/RV Mississippi State 80, UNLV • Nevada-Las Vegas 58 11/28/2024 • Tempe, Arizona • Mullett Arena • Arizona Tipoff



EV CONTUS SPORTS

Game 8 • Mississippi State 80, No. 18/19 Pitt 57

12/04/2024 • Starkville, Mississippi • Humphrey Coliseum • SEC/ACC Challenge



Game 9 • Mississippi State 91, Prairie View A&M 84 12/08/2024 • Starkville, Mississippi • Humphrey Coliseum



Game 11 • RV/No. 25 Mississippi State 83, Central Michigan 59 12/17/2024 • Jackson, Mississippi • Mississippi Coliseum



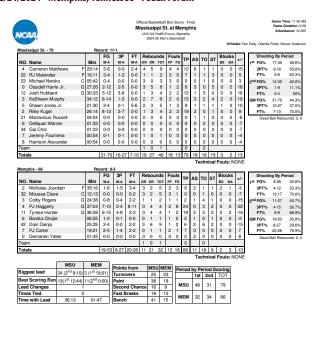


Game 10 • No. 25/RV Mississippi State 66, McNeese 63 12/14/2024 • Tupelo, Mississippi • Cadence Bank Arena

by **G**Genius



Game 12 • RV/No. 25 Mississippi State 79, No. 21/22 Memphis 66 12/21/2024 • Memphis, Tennessee • FedEx Forum

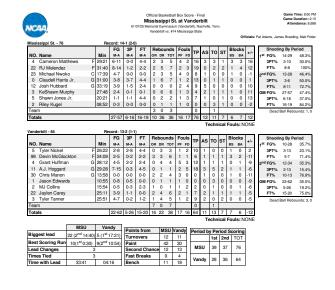




Game 13 • No. 17/16 Mississippi State 87, Bethune-Cookman 73 12/30/2024 • Starkville, Mississippi • Humphrey Coliseum




Game 15 • No. 14/13 Mississippi State 76, Vanderbilt 64 01/07/2025 • Nashville, Tennessee • Memorial Gymasium





Game 14 • No. 17/16 Mississippi State 85, South Carolina 50 01/04/2025 • Starkville, Mississippi • Humphrey Coliseum

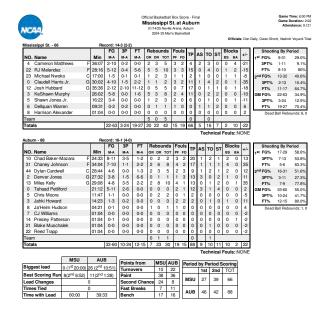
⊳ 💪 Geniu



Game 16 • No. 6/7 Kentucky 95, No. 14/13 Mississippi State 90 01/11/2025 • Starkville, Mississippi • Humphrey Coliseum



Game 17 • No. 1/1 Auburn 88, No. 15/18 Mississippi State 66 01/14/2025 • Auburn, Alabama • Neville Arena



Game 19 • No. 6/7 Tennessee 68, No. 14/14 Mississippi State 56 01/21/2025 • Knoxville, Tennessee • Thompson-Boling Arena

WC.	an,					Of Miss 01/21/2	issi 5 Foo		Stat	e at	Te	nne le, Ter	sse			Off	licials	Pot Art	lams S	Stoven An	Game I Atten	Time: 7:00 Duration: dance: 21
dieci	ssippi State - 56		Re	cord: 1	5-4 (3-3)											011	i Ciura	1 86 76	Jenno, L	Jiere: A	oeraun, u	anes bree
	,		-	FG	3P	FT	Re	houn	ds	For	ls.					Blo	cks			Shooti	na By P	eriod
NO.	Name		Min	M-A	M-A	M-A	OR	DR 1	тот	PF	FD	TP	AS	то	ST	BS	BA	+/-	1st	FG%	6-27	22.25
4	Cameron Mat	thews F	36:34	1-4	0-2	0-0	2	6	8	4	0	2	2	5	2	0	0	-8	Г	3PT%	3-15	20.01
22	RJ Melendez	F	22:07	4-6	2-4	0-0	0	2	2	4	1	10	0	0	2	0	0	7		FT%	1-2	501
23	Michael Nwok	:o C	21:03	0-2	0-0	1-3	1	3	4	1	3	1	1	0	0	2	1	-9	2nd	FG%	13-29	44.8
0	Claudell Harris	Jr. G	22:12	2-6	2-6	2-2	0	3	3	0	3	8	1	0	0	0	0	-3	Г	3PT%	7-18	38.9
12	Josh Hubbard	I G	34:12	5-16	4-12	0-0	1	1	2	1	2	14	2	2	0	0	1	-11		FT%	7-10	701
2	Riley Kugel		25:08	3-12	2-7	4-5	1	1	2	2	2	12	1	1	1	0	1	-13	GM	IFG%	19-56	33.9
3	KeShawn Mur	phy	20:36	4-8	0-0	1-2	3	1	4	2	1	9	1	1	0	1	1	-7		3PT%	10-33	30.3
5	Shawn Jones	Jr.	18:08	0-2	0-2	0-0	0	1	1	0	0	0	0	1	0	0	0	-16		FT%	8-12	66.7
Tear	n						2	3	5			0		1						Dead	Ball Reb	ounds: 6
Tota	de			19-56	10-33	8-12	10	21	31	14	12	56	8	11	5	3	4	-12				
[enn	essee - 68		Re	cord: 1	7-2 (4-2)								Te	echn	ical	Foul	ls::N	ONE				
[enn			Re	cord: 1	7-2 (4-2) 3P	FT	R	ebou	nds	Fo	uls	170			_		ls::N			Shootii	ng By P	eriod
	essee - 68 Name		Min	FG M-A		FT M-A	1	DR	тот	PF	FD	TP	AS	то	ST			oNE +/-	1 st	FG%	ng By P	
NO.	Name Igor Milicic Jr.	F	Min 25:29	FG M-A 1-5	3P M-A 1-4	M-A 0-0	OF	DR 6	тот 7	PF 2	FD 0	TP	AS 1	TO	ST 0	BIG BS	BA	+/-	1 st	FG% 3PT%	12-29 6-15	41.4°
NO. 7 34	Name Igor Milicic Jr. Felix Okpara	C	Min 25:29 31:38	FG M-A 1-5 2-6	3P M-A 1-4 1-1	M-A 0-0 4-5	OF 1 3	6 9	TOT 7 12	PF 2 3	0 4	3 9	AS 1 0	TO 3 2	ST 0 0	BIG BS 0	BA 1 0	+/- 13 3	ľ	FG% 3PT% FT%	12-29 6-15 4-4	41.4° 40.0°
NO. 7 34 2	Name Igor Milicic Jr. Felix Okpara Chaz Lanier	G	Min 25:29 31:38 31:19	FG M-A 1-5 2-6 8-17	3P M-A 1-4 1-1 5-12	M-A 0-0 4-5 2-2	0F 1 3 0	6 9 2	7 12 2	2 3 1	0 4 1	3 9 23	1 0 1	3 2 0	0 0 2	BIG BS 0 1	BA 1 0	+/- 13 3 10	ľ	FG% 3PT%	12-29 6-15	41.4° 40.0°
NO. 7 34 2 5	Name Igor Milicic Jr. Felix Okpara Chaz Lanier Zakai Zeigler	G G	Min 25:29 31:38 31:19 37:34	FG M-A 1-5 2-6 8-17 3-8	3P M-A 1-4 1-1 5-12 1-3	M-A 0-0 4-5 2-2 2-2	0F 1 3 0	6 9 2	7 12 2 2	2 3 1 2	0 4 1 2	3 9 23 9	1 0 1 7	3 2 0 4	0 0 2 5	BIG BS 0 1 0	1 0 1 0	+/- 13 3 10	ľ	FG% 3PT% FT% FG% 3PT%	12-29 6-15 4-4 11-26 4-13	41.4° 40.0° 100° 42.3° 30.8°
NO. 7 34 2 5 15	Name Igor Milicic Jr. Felix Okpara Chaz Lanier Zakai Zeigler Jahmai Masha	C G G ack G	Min 25:29 31:38 31:19 37:34 27:23	FG M-A 1-5 2-6 8-17 3-8 4-6	3P M-A 1-4 1-1 5-12 1-3 2-2	M-A 0-0 4-5 2-2 2-2 0-0	0F 1 3 0 0 1	6 9 2 2	7 12 2 2 3	2 3 1 2	0 4 1 2	3 9 23 9 10	1 0 1 7 3	3 2 0 4	0 0 2 5 0	BIG BS 0 1 0 0	1 0 1 0 0	+/- 13 3 10 11 -2	2 nd	FG% 3PT% FT% FG% 3PT% FT%	12-29 6-15 4-4 11-26 4-13 8-9	41.4° 40.0° 100° 42.3° 30.8° 88.9°
NO. 7 34 2 5 15	Name Igor Milicic Jr. Felix Okpara Chaz Lanier Zakai Zeigler Jahmai Masha Jordan Gainey	C G G ack G	Min 25:29 31:38 31:19 37:34 27:23 24:43	FG M-A 1-5 2-6 8-17 3-8 4-6 3-7	3P M-A 1-4 1-1 5-12 1-3 2-2 0-3	M-A 0-0 4-5 2-2 2-2 0-0 4-4	0 1 3 0 0 1 1 1	6 9 2 2 2 1	7 12 2 2 3 2	2 3 1 2 1 2	0 4 1 2 2	3 9 23 9 10	1 0 1 7 3 2	3 2 0 4 1	0 0 2 5 0	BIG BS 0 1 0 0 0 2	0 1 0 1 0 0	+/- 13 3 10 11 -2 15	2 nd	FG% 3PT% FT% FG% 3PT% FT%	12-29 6-15 4-4 11-26 4-13 8-9 23-55	41.4° 40.0° 100° 42.3° 30.8° 88.9° 41.8°
NO. 7 34 2 5 15 11	Name Igor Milicic Jr. Felix Okpara Chaz Lanier Zakai Zeigler Jahmai Masha Jordan Gainey Cade Phillips	G G ack G	Min 25:29 31:38 31:19 37:34 27:23 24:43 13:24	FG M-A 1-5 2-6 8-17 3-8 4-6 3-7 1-1	3P M-A 1-4 1-1 5-12 1-3 2-2 0-3 0-0	M-A 0-0 4-5 2-2 2-2 0-0 4-4 0-0	0F 1 3 0 0 1 1 1 3	6 9 2 2 2 1 2	7 12 2 2 3 2 5	2 3 1 2 1 2 0	0 4 1 2 2 2	3 9 23 9 10 10 2	1 0 1 7 3 2 1	3 2 0 4 1 0	0 0 2 5 0 0	BIG BS 0 1 0 0 0 2	1 0 1 0 0 0 0	+/- 13 3 10 11 -2 15 12	2 nd	FG% 3PT% FT% FG% 3PT% FT% FG% 3PT%	12-29 6-15 4-4 11-26 4-13 8-9 23-55 10-28	41.4° 40.0° 100° 42.3° 30.8° 88.9° 41.8° 35.7°
NO. 7 34 2 5 15 11 12 8	Name Igor Milicic Jr. Felix Okpara Chaz Lanier Zakai Zeigler Jahmai Masha Jordan Gainey Cade Philips Darlinstone Du	G G Gack G	Min 25:29 31:38 31:19 37:34 27:23 24:43 13:24 07:09	FG M-A 1-5 2-6 8-17 3-8 4-6 3-7 1-1 1-5	3P M-A 1-4 1-1 5-12 1-3 2-2 0-3 0-0 0-3	M-A 0-0 4-5 2-2 2-2 0-0 4-4 0-0 0-0	0F 1 3 0 0 1 1 3 1	6 9 2 2 2 1 2 1	7 12 2 2 3 2 5 2	2 3 1 2 1 2 0 1	0 4 1 2 2 2 1	3 9 23 9 10 10 2 2	1 0 1 7 3 2 1 0	3 2 0 4 1 0 0	0 0 2 5 0 0	BIG BS 0 1 0 0 0 2 1	1 0 1 0 0 0 0 0	+/- 13 3 10 11 -2 15 12 -1	2 nd	FG% 3PT% FT% FG% 3PT% FT% IFG% 3PT% FT%	12-29 6-15 4-4 11-26 4-13 8-9 23-55 10-28 12-13	41.4' 40.0' 100' 42.3' 30.8' 88.9' 41.8' 35.7' 92.3'
NO. 7 34 2 5 15 11 12 8 3	Name Igor Milicic Jr. Felix Okpara Chaz Lanier Zakai Zeigler Jahmai Masha Jordan Gainey Cade Philips Darlinstone Du Bishop Boswe	G G Gack G	Min 25:29 31:38 31:19 37:34 27:23 24:43 13:24	FG M-A 1-5 2-6 8-17 3-8 4-6 3-7 1-1	3P M-A 1-4 1-1 5-12 1-3 2-2 0-3 0-0	M-A 0-0 4-5 2-2 2-2 0-0 4-4 0-0	0F 1 3 0 0 1 1 1 3	6 9 2 2 2 1 2 1 0	7 12 2 2 3 2 5 2	2 3 1 2 1 2 0	0 4 1 2 2 2	3 9 23 9 10 10 2 2	1 0 1 7 3 2 1	3 2 0 4 1 0 0 0	0 0 2 5 0 0	BIG BS 0 1 0 0 0 2	1 0 1 0 0 0 0	+/- 13 3 10 11 -2 15 12	2 nd	FG% 3PT% FT% FG% 3PT% FT% IFG% 3PT% FT%	12-29 6-15 4-4 11-26 4-13 8-9 23-55 10-28	41.4' 40.0' 100' 42.3' 30.8' 88.9' 41.8' 35.7' 92.3'
NO. 7 34 2 5 15 11 12 8 3 Tear	Name Igor Milicic Jr. Felix Okpara Chaz Lanier Zakai Zeigler Jahmai Masha Jordan Gainey Cade Phillips Darlinstone Du Bishop Boswen	G G Gack G	Min 25:29 31:38 31:19 37:34 27:23 24:43 13:24 07:09	FG M-A 1-5 2-6 8-17 3-8 4-6 3-7 1-1 1-5 0-0	3P M-A 1-4 1-1 5-12 1-3 2-2 0-3 0-0 0-3 0-0	M-A 0-0 4-5 2-2 2-2 0-0 4-4 0-0 0-0	0F 1 3 0 0 1 1 3 1 0	6 9 2 2 2 1 2 1 0 0	7 12 2 2 3 2 5 2 0	2 3 1 2 1 2 0 1 0	0 4 1 2 2 2 2 1 0	3 9 23 9 10 10 2 2 0	1 0 1 7 3 2 1 0 0	3 2 0 4 1 0 0 0 0 0 0 0	0 0 2 5 0 0	Blo BS 0 1 0 0 0 2 1 0 0	0 1 0 0 0 0 1 0 0 0 0 0 0 0 0 0 0 0 0 0	+/- 13 3 10 11 -2 15 12 -1 -1	2 nd	FG% 3PT% FT% FG% 3PT% FT% IFG% 3PT% FT%	12-29 6-15 4-4 11-26 4-13 8-9 23-55 10-28 12-13	41.49 40.09 1009 42.39 30.89 88.99 41.89 35.79 92.39
NO. 7 34 2 5 15 11 12 8 3	Name Igor Milicic Jr. Felix Okpara Chaz Lanier Zakai Zeigler Jahmai Masha Jordan Gainey Cade Phillips Darlinstone Du Bishop Boswen	G G Gack G	Min 25:29 31:38 31:19 37:34 27:23 24:43 13:24 07:09	FG M-A 1-5 2-6 8-17 3-8 4-6 3-7 1-1 1-5 0-0	3P M-A 1-4 1-1 5-12 1-3 2-2 0-3 0-0 0-3 0-0	M-A 0-0 4-5 2-2 2-2 0-0 4-4 0-0 0-0	0F 1 3 0 0 1 1 3 1 0	6 9 2 2 2 1 2 1 0 0	7 12 2 2 3 2 5 2	2 3 1 2 1 2 0 1	0 4 1 2 2 2 2 1 0	3 9 23 9 10 10 2 2	1 0 1 7 3 2 1 0 0	TO 3 2 0 4 1 0 0 0 0 10	ST 0 0 2 5 0 0 0 0 0 7	Bid BS 0 1 0 0 0 2 1 0 0	1 0 1 0 0 0 0 0	+/- 13 3 10 11 -2 15 12 -1 -1	2 nd	FG% 3PT% FT% FG% 3PT% FT% IFG% 3PT% FT%	12-29 6-15 4-4 11-26 4-13 8-9 23-55 10-28 12-13	41.49 40.09 1009 42.39 30.89 88.99 41.89 35.79 92.39
NO. 7 34 2 5 15 11 12 8 3 Tear	Name Igor Milicic Jr. Felix Okpara Chaz Lanier Zakai Zeigler Jahmai Masha Jordan Gainey Cade Phillips Darlinstone Du Bishop Boswen	G G Gack G	Min 25:29 31:38 31:19 37:34 27:23 24:43 13:24 07:09	FG M-A 1-5 2-6 8-17 3-8 4-6 3-7 1-1 1-5 0-0	3P MA 1-4 1-1 5-12 1-3 2-2 0-3 0-0 0-3 0-0	M-A 0-0 4-5 2-2 2-2 0-0 4-4 0-0 0-0 12-13	0F 1 3 0 0 1 1 3 3 1 0 1 1 1 1 1 1 1 1 1 1	DR 6 9 2 2 2 1 2 1 0 0 25	7 12 2 2 3 2 5 2 0 1	PF 2 3 1 2 1 2 0 1 0 12	0 4 1 2 2 2 2 1 0	3 9 23 9 10 10 2 2 0 0	1 0 1 7 3 2 1 0 0 0 Te	3 2 0 4 1 0 0 0 0 0	5T 0 0 2 5 0 0 0 0 0	Bid BS 0 1 0 0 0 2 1 0 0	0 0 0 0 0 1 0 0 0 0 0 0 0 0 0 0 0 0 0 0	+/- 13 3 10 11 -2 15 12 -1 -1	2 nd	FG% 3PT% FT% FG% 3PT% FT% IFG% 3PT% FT%	12-29 6-15 4-4 11-26 4-13 8-9 23-55 10-28 12-13	41.4' 40.0' 100' 42.3' 30.8' 88.9' 41.8' 35.7' 92.3'
7 34 2 5 15 11 12 8 3 Tear	Name Igor Milicic Jr. Felix Okpara Chaz Lanier Zakai Zeigler Jahmai Masha Jordan Gainey Cade Philips Darlinstone Dt Bishop Boswe n	C G G G Aack G / ubar	Min 25:29 31:38 31:19 37:34 27:23 24:43 13:24 07:09 01:21	FG M-A 1-5 2-6 8-17 3-8 4-6 3-7 1-1 1-5 0-0	3P M-A 1-4 1-1 5-12 1-3 2-2 0-3 0-0 0-3 0-0	M-A 0-0 4-5 2-2 2-2 0-0 4-4 0-0 0-0 12-13	0F 1 3 0 0 1 1 3 3 1 0 1 1 1 1 1 1 1 1 1 1	6 9 2 2 2 1 2 1 0 0 25	7 12 2 2 3 2 5 2 0 1 36	PF 2 3 1 2 1 2 0 1 0 12	0 4 1 2 2 2 2 1 0	3 9 23 9 10 10 2 2 0	1 0 1 7 3 2 1 0 0 0 Te	TO 3 2 0 4 1 0 0 0 0 0 10 echn	5T 0 0 2 5 0 0 0 0 7	Blo BS 0 1 0 0 0 2 1 0 0 0 0 0 0 0 0 0 0 0 0 0	0 0 0 0 0 0 1 0 0 0 0 0 0 0 0 0 0 0 0 0	+/- 13 3 10 11 -2 15 12 -1 -1	2 nd	FG% 3PT% FT% FG% 3PT% FT% IFG% 3PT% FT%	12-29 6-15 4-4 11-26 4-13 8-9 23-55 10-28 12-13	41.49 40.09 1009 42.39 30.89 88.99 41.89 35.79 92.39
NO. 7 34 2 5 15 11 12 8 3 Tear	Name Igor Milicic Jr. Felix Okpara Chaz Larier Zakai Zeigler Zakai Zeigler Jarhmal Mashe, Cade Philips Darlinstone Di Bishop Boswe m	C G G G G G G G G G	Min 25:29 31:38 31:19 37:34 27:23 24:43 13:24 07:09 01:21 TEN 20 (2 nd	FG M-A 1-5 2-6 8-17 3-8 4-6 3-7 1-1 1-5 0-0 23-55 N	3P M-A 1-4 1-1 5-12 1-3 2-2 0-3 0-0 0-3 0-0 10-28	M-A 0-0 4-5 2-2 2-2 0-0 4-4 0-0 0-0 12-13	0F 1 3 0 0 1 1 3 3 1 0 1 1 1 1 1 1 1 1 1 1	6 9 2 2 2 1 2 1 0 0 25	7 12 2 2 3 2 5 5 2 0 1 36	PF 2 3 1 2 1 2 0 1 1 0 12 ENN 19	0 4 1 2 2 2 2 1 0	3 9 23 9 10 10 2 2 0 0	1 0 1 7 3 2 1 0 0 0 Te	3 2 0 4 1 0 0 0 0 0	5T 0 0 2 5 0 0 0 0 0	Blo BS 0 1 0 0 0 2 1 0 0 0 0 0 0 0 0 0 0 0 0 0	0 0 0 0 0 1 0 0 0 0 0 0 0 0 0 0 0 0 0 0	+/- 13 3 10 11 -2 15 12 -1 -1	2 nd	FG% 3PT% FT% FG% 3PT% FT% IFG% 3PT% FT%	12-29 6-15 4-4 11-26 4-13 8-9 23-55 10-28 12-13	41.49 40.09 1009 42.39 30.89 88.99 41.89 35.79 92.39
NO. 7 34 2 5 15 11 12 8 3 Tear Tota	Name Igor Milicio Jr. Felik Okpara Chaz Larier Zakai Zeigler Jahmai Mashi Jordan Gaine, Cade Phillips Darinstone Dr. Bishop Boswen Is gest lead	C G G G Aack G / ubar	Min 25:29 31:38 31:19 37:34 27:23 24:43 13:24 07:09 01:21 TEN 20 (2 nd 9(1 st 0	FG M-A 1-5 2-6 8-17 3-8 4-6 3-7 1-1 1-5 0-0 23-55 N	3P M-A 1-4 1-1 5-12 1-3 2-2 0-3 0-0 0-3 0-0	M-A 0-0 4-5 2-2 2-2 0-0 4-4 0-0 0-0 0-0 12-13 from	0F 1 3 0 0 1 1 1 3 3 1 0 1 1 1 1 1 1 1 1 1	6 9 2 2 2 1 2 1 0 0 25	7 12 2 2 3 2 5 2 0 1 36	PF 2 3 1 2 1 2 0 1 0 12	0 4 1 2 2 2 2 1 0	3 9 23 9 10 10 2 2 0 0	1 0 1 7 3 2 1 0 0 Te	TO 3 2 0 4 1 0 0 0 0 0 10 echn	5T 0 0 2 5 0 0 0 0 7	Blc 88 0 1 0 0 0 2 1 0 0 0 Foul Times	0 0 0 0 0 0 1 0 0 0 0 0 0 0 0 0 0 0 0 0	+/- 13 3 10 11 -2 15 12 -1 -1	2 nd	FG% 3PT% FT% FG% 3PT% FT% IFG% 3PT% FT%	12-29 6-15 4-4 11-26 4-13 8-9 23-55 10-28 12-13	41.49 40.09 1009 42.39 30.89 88.99 41.89 35.79 92.39
NO. 7 34 2 5 15 11 12 8 3 Tear Tota	Name Igor Milicic Jr. Felix Okpara Chaz Larier Zakai Zeigler Zakai Zeigler Jarhmal Mashe, Cade Philips Darlinstone Di Bishop Boswe m	C G G G G G G G G G	Min 25:29 31:38 31:19 37:34 27:23 24:43 13:24 07:09 01:21 TEN 20 (2 nd 9(1 st 0	FG M-A 1-5 2-6 8-17 3-8 4-6 3-7 1-1 1-5 0-0 23-55 N	3P M-A 1-4 1-1 5-12 1-3 2-2 0-3 0-0 0-3 0-0 10-28 Points Turnov Paint	M-A 0-0 4-5 2-2 2-2 0-0 4-4 0-0 0-0 12-13 from yers	0F 1 3 0 0 1 1 1 3 3 1 0 1 1 1 1 1 1 1 1 1	0 0 25 15 18	7 12 2 2 3 2 5 2 0 1 36	PF 2 3 1 2 1 2 0 1 1 0 12 ENN 19 18	0 4 1 2 2 2 2 1 0	3 9 23 9 10 10 2 2 0 0 68	1 0 1 7 3 2 1 0 0 0 Te	TO 3 2 0 4 1 0 0 0 0 10 echn	ST 0 0 2 5 0 0 0 0 0 ical iod 2nc	Blo BS 0 1 0 0 0 2 1 0 0 0 0 0 0 0 0 0 0 0 0 0	0 0 0 0 1 0 0 0 0 1 0 0 0 0 0 0 0 0 0 0	+/- 13 3 10 11 -2 15 12 -1 -1	2 nd	FG% 3PT% FT% FG% 3PT% FT% IFG% 3PT% FT%	12-29 6-15 4-4 11-26 4-13 8-9 23-55 10-28 12-13	41.49 40.09 1009 42.39 30.89 88.99 41.89 35.79 92.39



by **G**Genius

Game 18 • No. 15/18 Mississippi State 84, No. 21/21 Ole Miss 81 • OT 01/18/2025 • Starkville, Mississippi • Humphrey Coliseum



EVENTATS

Game 20 • No. 14/14 Mississippi State 65, South Carolina 60 • OT 01/25/2025 • Columbia, South Carolina • Colonial Life Arena

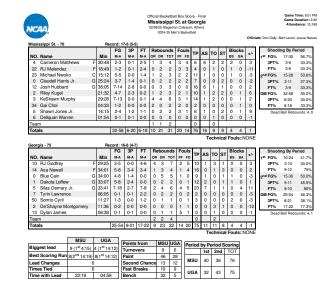
NC.	aag				#1	14/14 N	liss 1/25/2	issi 25 Ca	ketbal ippi S alonial L th Caro	St. a	t So	outh	Car	rolina						Game I Atten	Time: 1:00 Duration: 2 dance: 13,2
¥14/14	4 Mississippi S	t 65	Re	cord: 16	-4 (4-3	1)										Officia	ds: Te	rry Og	lesby, Vladimir	loyard-Tac	sal, Wil How
				FG	3P	FT	Re	ebou	unds	Fo	uls	ТР	AS	то	ST	Blocks		+/-	Shoot	hooting By Period	
	Name		Min	M-A	M-A	M-A	OR		TOT	PF	FD	115		-	ï	BS	BA		1st FG%	11-25	44.0%
	Cameron Mat		31:37	0-4	0-2	0-0	1	- 1	2	3	1	0	5	8	2	3	1	3	3PT%	3-12	25.0%
	RJ Melendez	F	26:33	0-1	0-1	3-4	3	4	7	1	3	3	1	3	0	1	0	9	FT%	3-4	75%
	Michael Nwok		19:01	5-7	0-0	1-2	0	4	4	4	2	11	0	2	1	0	0	6	2 nd FG%	11-26	42.3%
0	Claudell Harris	s Jr. G	31:34	4-11	1-7	2-2	0	2	2	4	1	11	2	0	2	0	1	-1	3PT%	3-11	27.3%
12	Josh Hubbard	i G	31:09	4-15	2-9	2-2	0	0	0	4	5	12	5	0	0	0	0	3	FT%	2-5	40%
2	Riley Kugel		32:01	4-6	3-5	4-4	0	2	2	1	2	15	1	2	2	0	0	2	:OTFG%	1-4	25.0%
3	KeShawn Mui	rphy	25:16	6-9	0-1	1-3	0	2	2	3	2	13	0	1	2	2	1	-2	3PT%	0-3	0.0%
5	Shawn Jones	Jr.	26:27	0-2	0-1	0-1	3	4	7	3	2	0	1	0	1	1	0	7	FT%	8-9	88.9%
34	Gai Chol		01:23	0-0	0-0	0-0	0	0	0	0	0	0	0	0	0	0	0	-2	GM FG%	23-55	41.8%
Tean	n						2	2	4	Ė	_	0		1		_			3PT%	6-26	23.1%
Tota				23-55	6-26	13-18	9	21	30	20	18	65	15	17	10	7	3	5	FT%	13-18	72.2%
	n Carolina - 60		Re	cord: 10					ınds	Fo			Т	echni	ical		s::N	ONE	Dead		
South	n Carolina - 60			cord: 10)-10 (0- 3P	7) FT	Re	bou	ınds	Fo	uls	TP		echni	_	Foul	s::N	ONE	Dead	Ball Reb	
NO.	Carolina - 60	F	Min	FG M-A	3P M-A	FT M-A	Re		ınds тот	Fo	uls FD	ΤP	Т	TO	ST	Foul	s::N cks BA	⊕/-	Shoot 1 st FG%	ing By P	eriod 20.0%
NO.	Name Nick Pringle	F Poulse E	Min 33:20	FG M-A 2-4	3P M-A	7) FT M-A	Re or	DR 7	inds TOT 12	Fo PF	uls FD	TP	AS 1	TO 3	ST 0	Blo BS	cks BA	+/- 4	Shoot 1st FG% 3PT%	ing By P 5-25 1-9	eriod 20.0% 11.1%
NO. 5	Name Nick Pringle Collin Murray-	-Boyles F	Min 33:20 36:32	FG M-A 2-4 4-11	3P M-A 0-0 0-1	FT M-A 1-2 2-4	Re or 5	DR 7	Inds TOT 12	Fo PF 2 4	uls FD 4	TP 5	AS	TO 3 2	ST 0 4	Blo BS 1 2	s::N cks BA 0 2	+/- 4 2	Shoot 1 st FG% 3PT% FT%	ing By P 5-25 1-9 9-11	eriod 20.0% 11.1% 81.8%
NO. 5 30	Name Nick Pringle Collin Murray- Jacobi Wright	-Boyles F	Min 33:20 36:32 23:34	FG M-A 2-4 4-11 2-6	0-10 (0- 3P M-A 0-0 0-1 1-2	FT M-A 1-2 2-4 0-1	Re or 5 7	DR 7 5 1	12 12 12 2	Fo PF 2 4	uls FD 4 2	TP 5 10 5	AS 1 1 0	TO 3 2 1	ST 0 4 0	Blo BS 1 2 0	s::N cks BA 0 2	*/- 4 2 -10	Shoot 1st FG% 3PT% FT% 2nd FG%	ing By P 5-25 1-9 9-11 11-27	20.0% 11.1% 81.8% 40.7%
NO. 5 30 1 2	Name Nick Pringle Collin Murray- Jacobi Wright Zachary Davis	Boyles F G s G	Min 33:20 36:32 23:34 38:08	CORD: 10 FG M-A 2-4 4-11 2-6 3-12	3P M-A 0-0 0-1 1-2 1-4	FT M-A 1-2 2-4 0-1 0-0	Re or 5 7 1	DR 7 5 1 1	12 12 12 2 2	Fo PF 2 4 4 2	uls FD 4 2 2	TP 5 10 5 7	1 1 0 2	TO 3 2 1 3	ST 0 4 0 4	Blo BS 1 2 0	s::N cks BA 0 2 0	+/- 4 2 -10	Shoot 1st FG% 3PT% FT% 2nd FG% 3PT%	5-25 1-9 9-11 11-27 3-10	20.0% 11.1% 81.8% 40.7% 30.0%
NO. 5 30 1 2	Name Nick Pringle Collin Murray- Jacobi Wright Zachary Davis Morris Ugusu	Boyles F G G G K G	Min 33:20 36:32 23:34 38:08 20:51	cord: 10 FG M-A 2-4 4-11 2-6 3-12 0-6	0-10 (0- 3P M-A 0-0 0-1 1-2 1-4 0-3	FT M-A 1-2 2-4 0-1 0-0 0-0	Re or 5 7 1	DR 7 5 1 1 0	12 12 12 2 2	Fo PF 2 4 4 2 3	uls 4 2 2 0	TP 5 10 5 7 0	AS 1 1 0 2 0	TO 3 2 1 3 0	ST 0 4 0 4 0	Blo BS 1 2 0 0	s::N cks BA 0 2 0 1	+/- 4 2 -10 -8 -11	Shoot 1st FG% 3PT% FT% 2nd FG% 3PT% FT%	ing By P 5-25 1-9 9-11 11-27 3-10 10-12	eriod 20.0% 11.1% 81.8% 40.7% 30.0% 83.3%
NO. 5 30 1 2 15 6	Name Nick Pringle Collin Murray- Jacobi Wright Zachary Davis Morris Ugusu Jamarii Thom	Boyles F G S G k G as	Min 33:20 36:32 23:34 38:08	CORD: 10 FG M-A 2-4 4-11 2-6 3-12	3P M-A 0-0 0-1 1-2 1-4	FT M-A 1-2 2-4 0-1 0-0	Re 0R 5 7 1 1 0 0	DR 7 5 1 1	12 12 12 2 2	Fo PF 2 4 4 2	uls FD 4 2 2 0 0	TP 5 10 5 7 0 19	1 1 0 2	TO 3 2 1 3 0 5	ST 0 4 0 4	Blo BS 1 2 0	s::N cks BA 0 2 0	+/- 4 2 -10 -8 -11	Shoot 1st FG% 3PT% FT% 2nd FG% 3PT% FT% :OT FG%	Ball Reb ing By P 5-25 1-9 9-11 11-27 3-10 10-12 1-6	eriod 20.0% 11.1% 81.8% 40.7% 30.0% 83.3% 16.7%
NO. 5 30 1 2 15 6 21	Name Nick Pringle Collin Murray Jacobi Wright Zachary Davi Morris Ugusu Jamarii Thom Arden Conyer	Boyles F G G G G G G G G G G G G G G G G G G G	Min 33:20 36:32 23:34 38:08 20:51 33:32 31:43	cord: 10 FG M-A 2-4 4-11 2-6 3-12 0-6 4-9 1-9	0-10 (0- 3P M-A 0-0 0-1 1-2 1-4 0-3 1-5 1-5	7) FT MA 1-2 2-4 0-1 0-0 0-0 10-12 9-10	Re or 5 7 1 1 0 0 3	5 1 0 5 3	12 12 12 2 2 0 5	Fo pr 2 4 4 2 3 1 2	uls FD 4 2 2 0 0 9 6	TP 5 10 5 7 0 19 12	1 1 0 2 0 2 1	TO 3 2 1 3 0 5 2	ST 0 4 0 4 0 4	Blo BS 1 2 0 0 0 0	s::N cks BA 0 2 0 1 2 0 2	+/- 4 2 -10 -8 -11 1	Shoot 1st FG% 3PT% FT% 2nd FG% FT% FT% :OT FG% 3PT%	ing By P 5-25 1-9 9-11 11-27 3-10 10-12 1-6 0-1	20.0% 11.1% 81.8% 40.7% 30.0% 83.3% 16.7% 0.0%
NO. 5 30 1 2 15 6 21	Name Nick Pringle Collin Murray- Jacobi Wright Zachary Davis Morris Ugusu Jamarii Thom	Boyles F G G G G G G G G G G G G G G G G G G G	Min 33:20 36:32 23:34 38:08 20:51 33:32	FG M-A 2-4 4-11 2-6 3-12 0-6 4-9	0-10 (0- 3P M-A 0-0 0-1 1-2 1-4 0-3 1-5	7) FT M-A 1-2 2-4 0-1 0-0 0-0 10-12	Re 0R 5 7 1 1 0 0	DR 7 5 1 1 0 5	12 12 12 2 2 0 5	Fo PF 2 4 4 2 3	uls FD 4 2 2 0 0	TP 5 10 5 7 0 19	1 1 0 2 0 2	TO 3 2 1 3 0 5	ST 0 4 0 4 0 4	Blo BS 1 2 0 0 0	s::N cks BA 0 2 0 1 2	+/- 4 2 -10 -8 -11	Shoot 1st FG% 3PT% FT% 2nd FG% 3PT% FT% :OT FG% 3PT% FT%	Ball Reb ing By P 5-25 1-9 9-11 11-27 3-10 10-12 1-6	20.0% 11.1% 81.8% 40.7% 30.0% 83.3% 16.7% 0.0% 50%
NO. 5 30 1 2 15 6 21	Name Nick Pringle Collin Murray Jacobi Wright Zachary Davis Morris Ugusu Jamarii Thom Arden Conyer Benjamin Bos Verdonk	Boyles F G G G G G G G G G G G G G G G G G G G	Min 33:20 36:32 23:34 38:08 20:51 33:32 31:43	cord: 10 FG M-A 2-4 4-11 2-6 3-12 0-6 4-9 1-9	0-10 (0- 3P M-A 0-0 0-1 1-2 1-4 0-3 1-5 1-5	7) FT MA 1-2 2-4 0-1 0-0 0-0 10-12 9-10	Re or 5 7 1 1 0 0 3	5 1 0 5 3	12 12 12 2 2 0 5	Fo pr 2 4 4 2 3 1 2	uls FD 4 2 2 0 0 9 6	TP 5 10 5 7 0 19 12	1 1 0 2 0 2 1	TO 3 2 1 3 0 5 2	ST 0 4 0 4 0 4	Blo BS 1 2 0 0 0 0	s::N cks BA 0 2 0 1 2 0 2	+/- 4 2 -10 -8 -11 1	Shoot 1st FG% 3PT% FT% 2nd FG% FT% FT% :OT FG% 3PT%	ing By P 5-25 1-9 9-11 11-27 3-10 10-12 1-6 0-1 3-6	20.0% 11.1% 81.8% 40.7% 30.0% 83.3% 16.7% 0.0%
NO. 5 30 1 2 15 6 21 31	Name Nick Pringle Collin Murray- Jacobi Wright Zachary Davis Morris Ugusu Jamarii Thom Arden Conyer Benjamin Bos Verdonk	Boyles F G G G G G G G G G G G G G G G G G G G	Min 33:20 36:32 23:34 38:08 20:51 33:32 31:43	cord: 10 FG M-A 2-4 4-11 2-6 3-12 0-6 4-9 1-9	0-10 (0- 3P M-A 0-0 0-1 1-2 1-4 0-3 1-5 1-5	7) FT MA 1-2 2-4 0-1 0-0 0-0 10-12 9-10	Re or 5 7 1 1 0 0 3	DR 7 5 1 1 0 5 3 0 2	12 12 12 2 2 0 5 6	F0 PF 2 4 4 2 3 1 2	uls FD 4 2 2 0 0 9 6	TP 5 10 5 7 0 19 12 2	1 1 0 2 0 2 1	TO 3 2 1 3 0 5 2 1	ST 0 4 0 4 0 4	Blo BS 1 2 0 0 0 0	s::N cks BA 0 2 0 1 2 0 2	+/- 4 2 -10 -8 -11 1	Deac Shoot 1st FG% 3PT% FT% 2nd FG% 3PT% FT% :OT FG% 3PT% FT% GM FG%	ing By P 5-25 1-9 9-11 11-27 3-10 10-12 1-6 0-1 3-6 17-58	20.0% 11.1% 81.8% 40.7% 30.0% 83.3% 16.7% 0.0% 50%
NO. 5 30 1 2 15 6 21 31	Name Nick Pringle Collin Murray- Jacobi Wright Zachary Davis Morris Ugusu Jamarii Thom Arden Conyer Benjamin Bos Verdonk	Boyles F G G G G G G G G G G G G G G G G G G G	Min 33:20 36:32 23:34 38:08 20:51 33:32 31:43	COTG: 10 FG M-A 2-4 4-11 2-6 3-12 0-6 4-9 1-9	0-10 (0- 3P M-A 0-0 0-1 1-2 1-4 0-3 1-5 1-5	7) FT MA 1-2 2-4 0-1 0-0 0-0 10-12 9-10 0-0	Re OR 5 7 1 1 0 0 3 1 3	DR 7 5 1 1 0 5 3 0 2	12 12 12 2 2 0 5 6 1	F0 PF 2 4 4 2 3 1 2	uls FD 4 2 2 0 0 9 6	TP 5 10 5 7 0 19 12 2 0	AS 1 1 0 2 0 2 1 1 1 8	TO 3 2 1 3 0 5 2 1	ST 0 4 0 4 1 1 0	Blo BS 1 2 0 0 0 0 0 0 0 0 3	s::N cks BA 0 2 0 1 2 0 2 0 7	*/- 4 2 -10 -8 -11 1 0 -3	Deac Shoot 1st FG% 3PT% FT% 2nd FG% 3PT% FT% 3PT% FT% GM FG% FT% FT%	18all Reb 18all Reb 5-25 1-9 9-11 11-27 3-10 10-12 1-6 0-1 3-6 17-58 4-20 22-29	20.0% 11.1% 81.8% 40.7% 30.0% 83.3% 0.0% 50% 29.3% 20.0% 75.9%
NO. 5 30 1 2 15 6 21 31	Name Nick Pringle Collin Murray- Jacobi Wright Zachary Davis Morris Ugusu Jamarii Thom Arden Conyer Benjamin Bos Verdonk	Boyles F G G G G G G G G G G G G G G G G G G G	Min 33:20 36:32 23:34 38:08 20:51 33:32 31:43	cord: 10 FG M-A 2-4 4-11 2-6 3-12 0-6 4-9 1-9 1-1	0-10 (0- 3P M-A 0-0 0-1 1-2 1-4 0-3 1-5 1-5 0-0	7) FT M-A 1-2 2-4 0-1 0-0 0-0 10-12 9-10 0-0	Re on 5 7 1 1 0 0 3 1 3 21	7 5 1 1 0 5 3 0 2	12 12 12 2 2 0 5 6 1 5	Fo PF 2 4 4 2 3 1 2 0	uls FD 4 2 2 0 0 9 6 0	TP 5 10 5 7 0 19 12 2 0 60	AS 1 1 0 2 0 2 1 1 1 8 Te	TO 3 2 1 3 0 5 2 1 2 19	ST 0 4 0 4 1 0 13 ical	Blo BS 1 2 0 0 0 0 0 0 0 Foul	s::N cks BA 0 2 0 1 2 0 2 0 2 0 7	*/- 4 2 -10 -8 -11 1 0 -3	Deac Shoot 1st FG% 3PT% FT% 2nd FG% 3PT% FT% 3PT% FT% GM FG% FT% FT%	18all Reb 18all Reb 5-25 1-9 9-11 11-27 3-10 10-12 1-6 0-1 3-6 17-58 4-20 22-29	20.0% 11.1% 81.8% 40.7% 30.0% 83.3% 16.7% 0.0% 50% 29.3%
NO. 5 30 1 2 15 6 21 31 Tean	Name Nick Pringle Collin Murray- Jacobi Wright Zachary Davis Morris Ugusu Jamarii Thom Arden Conyer Benjamin Bos Verdonk	Boyles F G s G k G as rs mans-	Min 33:20 36:32 23:34 38:08 20:51 33:32 31:43 07:21	Cord: 10 FG M-A 2-4 4-11 2-6 3-12 0-6 4-9 1-9 1-1	0-10 (0-3P M-A 0-0 0-1 1-2 1-4 0-3 1-5 1-5 0-0	7) FT MA 1-2 2-4 0-1 0-0 0-0 10-12 9-10 0-0 22-29	Re on 5 7 1 1 0 0 3 1 3 21	7 5 1 1 0 5 3 0 2 24	12 12 12 2 2 0 5 6 1 5	F0 PF 2 4 4 2 3 1 2 0	uls FD 4 2 2 0 0 9 6 0	TP 5 10 5 7 0 19 12 2 0 60	AS 1 1 0 2 0 2 1 1 1 8 Te	TO 3 2 1 3 0 5 2 1 2 1 9 Period	ST 0 4 0 4 1 0 13 ical	Blo BS 1 2 0 0 0 0 0 0 0	s::N cks BA 0 2 0 1 2 0 2 0 7 s::N	*/- 4 2 -10 -8 -11 1 0 -3	Deac Shoot 1st FG% 3PT% FT% 2nd FG% 3PT% FT% 3PT% FT% GM FG% FT% FT%	18all Reb 18all Reb 5-25 1-9 9-11 11-27 3-10 10-12 1-6 0-1 3-6 17-58 4-20 22-29	20.0% 11.1% 81.8% 40.7% 30.0% 83.3% 0.0% 50% 29.3% 20.0% 75.9%
NO. 5 30 1 2 15 6 21 31 Tean	Name Nick Pringle Collin Murray Jacobi Wright Zachary Davi Morris Ugusu Jamarii Thom Arden Conyer Benjiamin Bos Verdonk	Boyles F G s G k G as s mans-	Min 33:20 36:32 23:34 38:08 20:51 33:32 31:43 07:21	Cord: 10 FG M-A 2-4 4-11 2-6 3-12 0-6 4-9 1-9 1-1 17-58	0-10 (0-3P M-A 0-0 0-1 1-2 1-4 0-3 1-5 1-5 0-0	7) FT M-A 1-2 2-4 0-1 0-0 0-0 10-12 9-10 0-0	Re on 5 7 1 1 0 0 3 1 3 21	7 5 1 1 0 5 3 0 2 24	12 12 12 2 2 0 5 6 1 5 45	Fo pr 2 4 4 2 3 1 2 0	uls FD 4 2 2 0 0 9 6 0	TP 5 10 5 7 0 19 12 2 0 60	AS 1 1 0 2 0 2 1 1 1 8 Te	TO 3 2 1 3 0 5 2 1 2 1 9 Period	ST 0 4 0 4 1 0 13 ical	Blo BS 1 2 0 0 0 0 0 0 0	s::N cks BA 0 2 0 1 2 0 2 0 7 s::N	*/- 4 2 -10 -8 -11 1 0 -3	Deac Shoot 1st FG% 3PT% FT% 2nd FG% 3PT% FT% 3PT% FT% GM FG% FT% FT%	18ali Reb 18ali Reb 5-25 1-9 9-11 11-27 3-10 10-12 1-6 0-1 3-6 17-58 4-20 22-29	20.0% 11.1% 81.8% 40.7% 30.0% 83.3% 0.0% 50% 29.3% 20.0% 75.9%
NO. 5 30 1 2 15 6 21 31 Team Tota	Name Nick Pringle Collin Murray Jacobi Wright Zachary David Morris Ugust Jamarii Thom Arden Conyer Benjamin Bos Verdonk Isla	Boyles F G s G k G as rs mans-	Min 33:20 36:32 23:34 38:08 20:51 33:32 31:43 07:21 US 0 (1st; 8(2nd	Cord: 10 FG M-A 2-4 4-11 2-6 3-12 0-6 4-9 1-9 1-1 17-58	0-10 (0- 3P M-A 0-0 0-1 1-2 1-4 0-3 1-5 0-0 4-20 Poin Turn Pain	7) FT M-A 1-2 2-4 0-1 0-0 0-0 10-12 9-10 0-0	Re or 5 7 1 1 0 0 3 1 3 21	7 5 1 1 0 5 3 0 2 24 MS	12 12 2 0 5 6 1 5 45 SSU L	F0 PF 2 4 4 2 3 1 2 0	uls FD 4 2 2 0 0 9 6 0	TP 5 10 5 7 0 19 12 2 0 60	AS 1 1 0 2 0 2 1 1 1 8 Te	TO 3 2 1 3 0 5 2 1 2 1 9 Period	ST 0 4 0 4 1 0 13 ical	Blo BS 1 2 0 0 0 0 0 0 0	s::N cks BA 0 2 0 1 2 0 2 0 7 s::N	*/- 4 2 -10 -8 -11 1 0 -3	Deac Shoot 1st FG% 3PT% FT% 2nd FG% 3PT% FT% 3PT% FT% GM FG% FT% FT%	18ali Reb 18ali Reb 5-25 1-9 9-11 11-27 3-10 10-12 1-6 0-1 3-6 17-58 4-20 22-29	20.0% 11.1% 81.8% 40.7% 30.0% 83.3% 0.0% 50% 29.3% 20.0% 75.9%
NO. 5 30 1 2 15 6 21 31 Team Tota Bigg	Name Nick Pringle Collin Murray Jacobi Winghi Zachary Davis Morris Ugusu Jamarii Thom Arden Conyer Benjamin Bos Verdonk n	Boyles F S G S G K G as S S mans- MSU 14 (2 nd 10:25) 8(2 nd 19:01)	Min 33:20 36:32 23:34 38:08 20:51 33:32 31:43 07:21 US 0 (1st) 8(2nd	Cord: 10 FG M-A 2-4 4-11 2-6 3-12 0-6 4-9 1-9 1-1 17-58	0-10 (0- 3P M-A 0-0 0-1 1-2 1-4 0-3 1-5 1-5 0-0 4-20 Poin Turn Pain Seco	7) FT M-A 1-2 2-4 0-1 0-0 10-12 9-10 0-0 22-29	Re on 5 7 1 1 0 0 3 1 3 21	DR 7 5 1 1 0 5 3 0 2 24 M3	12 12 2 2 0 5 6 1 5 45 SU L	Fo PF 2 4 4 2 3 1 2 0 18 18 22	uls FD 4 2 2 0 0 9 6 0	TP 5 10 5 7 0 19 12 2 0 60	AS 1 1 0 2 0 2 1 1 1 8 Te	TO 3 2 1 3 0 5 2 1 2 19 echni	ST 0 4 0 4 1 1 0 13 ical	Blo BS 1 2 0 0 0 0 0 0 0 0 Foul icori	s::N cks BA 0 2 0 1 2 0 2 0 7 s::N ng	*/- 4 2 -10 -8 -11 1 0 -3	Deac Shoot 1st FG% 3PT% FT% 2nd FG% 3PT% FT% 3PT% FT% GM FG% FT% FT%	18ali Reb 18ali Reb 5-25 1-9 9-11 11-27 3-10 10-12 1-6 0-1 3-6 17-58 4-20 22-29	20.0% 11.1% 81.8% 40.7% 30.0% 83.3% 0.0% 50% 29.3% 20.0% 75.9%



Game 21 • No. 4/4 Alabama 88, No. 14/13 Mississippi State 84 01//29/2025 • Starkville, Mississippi • Humphrey Coliseum



Game 23 • No. 22/RV Mississippi State 76, Georgia 75 02/08/2025 • Athens, Georgia • Stegeman Coliseum





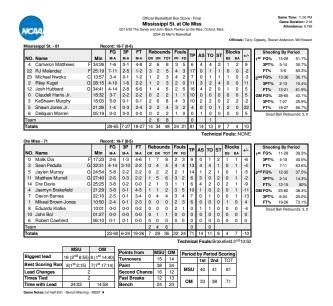
Game 22 • No. 20/21 Missouri 88, No. 14/13 Mississippi State 61 02/01/2025 • Starkville, Mississippi • Humphrey Coliseum



Game 24 • No. 3/3 Florida 81, No. 22/RV Mississippi State 68 02/11/2025 • Starkville, Mississippi • Humphrey Coliseum



Game 25 • No. 22/RV Mississippi State 81, No. 19/23 Ole Miss 71 02/15/2025 • Oxford, Mississippi • The Sandy and John Black Pavilion at Ole Miss



Game 27 • Oklahoma 93, No. 21/23 Mississippi State 87 02/22/2025 • Norman, Oklahoma • Lloyd Noble Center

NC.	an,					Mis	ssis:	sipp Lloy	oi St. d Nobi 5 Men	at C	Okla nter, h	ho	ma		0	fficial	ks: Joh	Hartne	ea V	Nadimir Vov	Game I	ime: 12:00 Duration: ndance: 7
dissis	ssippi St 87		Re	cord: 1	9-8 (7-7)										0	HICIA	9 : 340	riserens	99, V	sadmir voy	aro-rapa	LUCIUS ON
	zaippi ot or		T	FG	3P	FT	Rel	hou	nds	Fou	ıls					Blo	cks		П	Shooti	ng By P	eriod
NO.	Name		Min	M-A	M-A	M-A	OR	DR	тот	PF	FD	TP	AS	то	ST	BS	BA	+/-	15	t FG%	13-35	37.1%
4	Cameron Matt	thews F	25:11	1-5	1-2	3-4	2	6	8	4	2	6	2	3	0	0	2	-5	П	3PT%	3-10	30.09
22	RJ Melendez	F	28:07	3-8	0-3	3-5	3	7	10	1	6	9	1	1	0	0	0	-13		FT%	8-10	80%
23	Michael Nwok	to C	12:13	3-6	0-0	0-0	3	2	5	2	2	6	1	1	0	0	0	-4	20	nd FG%	16-38	42.19
2	Riley Kugel	G	25:23	5-17	1-6	0-0	5	0	5	3	0	11	1	0	1	1	2	3	Г	3PT%	7-21	33.31
12	Josh Hubbard	1 0	35:50	4-12	4-10	7-7	0	3	3	4		19	5	4	2	0	0	-7		FT%	11-12	91.79
0	Claudell Harris	s Jr.	21:21	4-8	3-7	0-0	0	1	1	0	0	11	1	0	0	0	0	4	GI	M FG%	29-73	39.75
3	KeShawn Mur	rphy	26:18	5-11	0-0	6-6	5	2	7	2	3	16	3	2	1	1	0	-3		3PT%	10-31	32.31
5	Shawn Jones	Jr.	21:27	3-5	1-3	0-0	1	1	2	3	0	7	0	0	3	0	0	-6		FT%	19-22	86.49
6	Deliquan Warr	ren	04:10	1-1	0-0	0-0	0	0	0	3	1	2	1	1	0	0	0	1	_	Dead	Ball Reb	ounds: 4.
Team	n						1	0	1			0		1								
Total	ls			29-73	10-31	19-22	20	22	42	22	17	87	15	13	7	2	4	-6				
			_							Т	ech	nic	ai Fu	uis:	matt	hew	s 1 st	3:20				
Oklah	oma - 93		Re	cord: 1	7-10 (4-1 3P	10) FT	Re	bou	ınds	Fo							s 1 st		_	Shootii	ng By P	eriod
NO.	Name		Min	FG M-A	3P M-A	FT M-A	OR	DR	тот	Fo	uls FD	TP	AS		ST	Ble	ocks BA	+/-	15	Shootii	ng By P 12-30	
NO .	Name Sam Godwin	F	Min 26:26	FG M-A 7-8	3P M-A 0-0	FT M-A 3-7	or 3	DR 7	TOT 10	For PF	uls FD		AS 0		ST 2	Ble BS	BA 0	+/-	15			40.0
NO. 10	Name Sam Godwin Jalon Moore	F	Min 26:26 35:26	FG M-A 7-8 6-16	3P M-A 0-0 3-9	FT M-A 3-7 3-4	OR 3 0	DR 7 7	10 7	For PF	uls FD 5	TP 17 18	0 2	TO 1 1	ST 2 1	BIs 2 0	BA 0	+/- -8 -5	ľ	FT%	12-30	40.0°
NO. 10 14	Name Sam Godwin Jalon Moore Jeremiah Fear	rs G	Min 26:26 35:26 37:16	FG M-A 7-8 6-16 7-12	3P M-A 0-0 3-9 2-5	FT M-A 3-7	or 3	DR 7	TOT 10	For PF 2 4 1	uls FD 5 2	TP 17 18 27	0 2 10	1 1 1 3	ST 2 1 1	BI BS 2 0	BA 0 1	+/- -8 -5 10	ľ	FG% 3PT%	12-30 4-13	40.01 30.81 54.51
NO. 10 14 0	Name Sam Godwin Jalon Moore Jeremiah Fear Brycen Goodii	rs G	Min 26:26 35:26 37:16 27:55	FG M-A 7-8 6-16 7-12 3-7	3P M-A 0-0 3-9 2-5 2-5	FT M-A 3-7 3-4 11-14 1-1	OR 3 0 1	7 7 4 1	10 7 5	For 2 4 1 2	uls 5 2 8	17 18 27 9	0 2 10 0	1 1 3 1	ST 2 1 1 1 1	Bis 2 0 1	0 1 0	+/- -8 -5 10 15	ľ	3PT% FT% FG% 3PT%	12-30 4-13 6-11 17-25 7-13	40.01 30.81 54.51 68.01 53.81
NO. 10 14 0 2 15	Name Sam Godwin Jalon Moore Jeremiah Fear Brycen Goodin Duke Miles	rs G	Min 26:26 35:26 37:16 27:55 15:37	FG M-A 7-8 6-16 7-12 3-7 0-0	3P M-A 0-0 3-9 2-5 2-5 0-0	FT M-A 3-7 3-4 11-14 1-1 3-4	OR 3 0 1 0 0 0	7 7 4 1	10 7 5 1	For PF 2 4 1 2 2	uls FD 5 2 8 1	17 18 27 9 3	0 2 10 0	TO 1 1 3 1	ST 2 1 1 1 0	Bis 2 0 1 0	0 1 0 0 0	+/- -8 -5 10 15 -1	ľ	3PT% FT% od FG%	12-30 4-13 6-11 17-25	40.0° 30.8° 54.5° 68.0° 53.8°
NO. 10 14 0 2 15 1	Name Sam Godwin Jalon Moore Jeremiah Fear Brycen Goddin Duke Miles Kobe Elvis	rs G	Min 26:26 35:26 37:16 27:55 15:37 28:09	FG M-A 7-8 6-16 7-12 3-7 0-0 3-6	3P M-A 0-0 3-9 2-5 2-5 0-0 3-5	FT M-A 3-7 3-4 11-14 1-1 3-4 0-0	OR 3 0 1 0 0 1 1	7 7 4 1 1	10 7 5 1 1 2	For PF 2 4 1 2 2 2 2	uls 5 2 8 1 2	17 18 27 9 3	0 2 10 0 1 3	1 1 3 1 1 2	2 1 1 1 0 0	Ble BS 2 0 1 0 0 0 0	0 1 0 0 0 0 0	+/- -8 -5 10 15 -1	2"	3PT% FT% FG% 3PT%	12-30 4-13 6-11 17-25 7-13	40.05 30.85 54.55 68.05 53.85 78.35
NO. 10 14 0 2 15 1 5	Name Sam Godwin Jalon Moore Jeremiah Fear Brycen Goodir Duke Miles Kobe Elvis Mohamed Wa	rs G ne G	Min 26:26 35:26 37:16 27:55 15:37 28:09 12:33	FG M-A 7-8 6-16 7-12 3-7 0-0 3-6 2-2	3P M-A 0-0 3-9 2-5 2-5 0-0 3-5 0-0	FT M-A 3-7 3-4 11-14 1-1 3-4 0-0 1-2	OR 3 0 1 0 0 1 1 2	7 7 4 1 1 1	10 7 5 1 1 2 2	For PF 2 4 1 2 2 2 2 2	uls 5 2 8 1 2	17 18 27 9 3 9 5	0 2 10 0 1 3 1	TO 1 1 3 1 1 2 0	ST 2 1 1 1 0 0 1 1	Ble BS 2 0 1 0 0 0 1	0 1 0 0 0 0 0	+/- -8 -5 10 15 -1 13	2"	FG% 3PT% FT% ad FG% 3PT% FT% M FG% 3PT%	12-30 4-13 6-11 17-25 7-13 18-23 29-55 11-26	40.01 30.81 54.51 68.01 53.81 78.31 52.71 42.31
NO. 10 14 0 2 15 1 5 7	Name Sam Godwin Jalon Moore Jeremiah Feal Brycen Goodli Duke Miles Kobe Elvis Mohamed Wa Dayton Forsyt	rs G ine G igue the	Min 26:26 35:26 37:16 27:55 15:37 28:09 12:33 11:18	FG M-A 7-8 6-16 7-12 3-7 0-0 3-6 2-2 1-4	3P M-A 0-0 3-9 2-5 2-5 0-0 3-5 0-0 1-2	FT M-A 3-7 3-4 11-14 1-1 3-4 0-0 1-2 2-2	OR 3 0 1 0 0 1 2 0	7 7 4 1 1 1 0 2	10 7 5 1 1 2 2	For PF 2 4 1 2 2 2 2 2 2	uls 5 2 8 1 2 1	TP 17 18 27 9 3 9 5	0 2 10 0 1 3 1 1	1 1 3 1 1 2 0	ST 2 1 1 1 0 0 1 1 1	Ble BS 2 0 1 0 0 0 1 0 0	0 1 0 0 0 0 0 1 1	+/8 -5 10 15 -1 13 13	2"	3PT% FT% od FG% 3PT% FT%	12-30 4-13 6-11 17-25 7-13 18-23 29-55	40.01 30.81 54.51 68.01 53.81 78.31 52.71 42.31
NO. 10 14 0 2 15 1 5 7 35	Name Sam Godwin Jalon Moore Jeremiah Fear Brycen Goodin Duke Miles Kobe Elvis Mohamed Wa Dayton Forsyt Glenn Taylor	rs G ine G igue the	Min 26:26 35:26 37:16 27:55 15:37 28:09 12:33	FG M-A 7-8 6-16 7-12 3-7 0-0 3-6 2-2	3P M-A 0-0 3-9 2-5 2-5 0-0 3-5 0-0	FT M-A 3-7 3-4 11-14 1-1 3-4 0-0 1-2	OR 3 0 1 0 0 1 2 0	7 7 4 1 1 1 0 2	10 7 5 1 1 2 2 2	For PF 2 4 1 2 2 2 2 2	uls 5 2 8 1 2	17 18 27 9 3 9 5 5	0 2 10 0 1 3 1	1 1 3 1 1 2 0 0	ST 2 1 1 1 0 0 1 1	Ble BS 2 0 1 0 0 0 1	0 1 0 0 0 0 0	+/- -8 -5 10 15 -1 13	2"	3PT% FT% 3PT% FG% 3PT% FT% M FG% 3PT% FT%	12-30 4-13 6-11 17-25 7-13 18-23 29-55 11-26	40.01 30.81 54.51 68.01 53.81 78.31 52.71 42.31 70.61
NO. 10 14 0 2 15 1 5 7 35	Name Sam Godwin Jalon Moore Jeremiah Fear Brycen Goodir Duke Miles Kobe Elvis Mohamed Wa Dayton Forsyt Glenn Taylor on	rs G ine G igue the	Min 26:26 35:26 37:16 27:55 15:37 28:09 12:33 11:18	FG M-A 7-8 6-16 7-12 3-7 0-0 3-6 2-2 1-4 0-0	3P M-A 0-0 3-9 2-5 2-5 0-0 3-5 0-0 1-2 0-0	FT M-A 3-7 3-4 11-14 1-1 3-4 0-0 1-2 2-2 0-0	OR 3 0 1 0 0 1 2 0 0	7 7 4 1 1 1 0 2 0	TOT 10 7 5 1 1 2 2 2 0	For PF 2 4 1 2 2 2 2 2 1	uls 5 2 8 1 2 1 1 1	TP 17 18 27 9 3 9 5 0 0	0 2 10 0 1 3 1 1 0	TO 1 1 3 1 1 2 0 0 0 2	ST 2 1 1 1 0 0 1 1 1	BI 88 2 0 1 0 0 0 1 0 0 0 0 0 0 0 0 0 0 0 0 0	0 1 0 0 0 0 0 0	+/8 -5 10 15 -1 13 13 -6 -1	2"	3PT% FT% 3PT% FG% 3PT% FT% M FG% 3PT% FT%	12-30 4-13 6-11 17-25 7-13 18-23 29-55 11-26 24-34	40.01 30.81 54.51 68.01 53.81 78.31 52.71 42.31 70.61
NO. 10 14 0 2 15 1 5 7 35	Name Sam Godwin Jalon Moore Jeremiah Fear Brycen Goodir Duke Miles Kobe Elvis Mohamed Wa Dayton Forsyt Glenn Taylor on	rs G ine G igue the	Min 26:26 35:26 37:16 27:55 15:37 28:09 12:33 11:18	FG M-A 7-8 6-16 7-12 3-7 0-0 3-6 2-2 1-4 0-0	3P M-A 0-0 3-9 2-5 2-5 0-0 3-5 0-0 1-2	FT M-A 3-7 3-4 11-14 1-1 3-4 0-0 1-2 2-2 0-0	OR 3 0 1 0 0 1 2 0	7 7 4 1 1 1 0 2	10 7 5 1 1 2 2 2	For PF 2 4 1 2 2 2 2 2 2	uls FD 5 2 8 1 2 1 1 1 0	17 18 27 9 3 9 5 5 0 0	AS 0 2 10 0 1 3 1 1 0	TO 1 1 3 1 1 2 0 0 2 11	ST 2 1 1 0 0 1 1 0 0 7	Bli BS 2 0 1 0 0 0 1 0 0 0	0 1 0 0 0 0 0 0 1 0	+/8 -5 10 15 -1 13 13 -6 -1	2"	3PT% FT% 3PT% FG% 3PT% FT% M FG% 3PT% FT%	12-30 4-13 6-11 17-25 7-13 18-23 29-55 11-26 24-34	40.01 30.81 54.51 68.01 53.81 78.31 52.71 42.31 70.61
NO. 10 14 0 2 15 1 5 7 35	Name Sam Godwin Jalon Moore Jeremiah Fear Brycen Goodir Duke Miles Kobe Elvis Mohamed Wa Dayton Forsyt Glenn Taylor on	rs G ne G gue the	Min 26:26 35:26 37:16 27:55 31:37 28:09 12:33 11:18 05:20	FG M-A 7-8 6-16 7-12 3-7 0-0 3-6 2-2 1-4 0-0	3P M-A 0-0 3-9 2-5 2-5 0-0 3-5 0-0 1-2 0-0	FT M-A 3-7 3-4 11-14 1-1 3-4 0-0 1-2 2-2 0-0	OR 3 0 1 0 0 1 2 0 0	7 7 4 1 1 1 0 2 0	TOT 10 7 5 1 1 2 2 2 0	For PF 2 4 1 2 2 2 2 2 1	uls FD 5 2 8 1 2 1 1 1 0	17 18 27 9 3 9 5 5 0 0	AS 0 2 10 0 1 3 1 1 0	TO 1 1 3 1 1 2 0 0 2 11	ST 2 1 1 0 0 1 1 0 0 7	Bli BS 2 0 1 0 0 0 1 0 0 0	0 1 0 0 0 0 0 0	+/8 -5 10 15 -1 13 13 -6 -1	2"	3PT% FT% 3PT% FG% 3PT% FT% M FG% 3PT% FT%	12-30 4-13 6-11 17-25 7-13 18-23 29-55 11-26 24-34	40.01 30.81 54.51 68.01 53.81 78.31 52.71 42.31 70.61
NO. 10 14 0 2 15 1 5 7 35	Name Sam Godwin Jalon Moore Jeremiah Fear Brycen Goodir Duke Miles Kobe Elvis Mohamed Wa Dayton Forsyt Glenn Taylor on	rs G ine G igue the	Min 26:26 35:26 37:16 27:55 15:37 28:09 12:33 11:18	FG M-A 7-8 6-16 7-12 3-7 0-0 3-6 2-2 1-4 0-0	3P M-A 0-0 3-9 2-5 2-5 0-0 3-5 0-0 1-2 0-0	FT M-A 3-7 3-4 11-14 1-1 3-4 0-0 1-2 2-2 0-0	0R 3 0 1 0 0 1 2 0 0 1 1 2 8	7 7 4 1 1 1 0 2 0 0	TOT 10 7 5 1 1 2 2 2 2 0 1 31	For PF 2 4 1 2 2 2 2 1 1 18	uls FD 5 2 8 1 2 1 1 0	TP 17 18 27 9 3 9 5 5 0 0 93	0 2 10 0 1 3 1 1 0 18 mical	TO 1 1 3 1 1 2 0 0 0 0 2 11 Four	ST 2 1 1 0 0 1 1 0 0 7 Ils:W	Bli BS 2 0 1 0 0 0 1 0 0 4 Vagu	0 1 0 0 0 0 0 1 0 0 0 0 0 0 0 0 0 0 0 0	+/8 -5 10 15 -1 13 13 -6 -1	2"	3PT% FT% 3PT% FG% 3PT% FT% M FG% 3PT% FT%	12-30 4-13 6-11 17-25 7-13 18-23 29-55 11-26 24-34	40.01 30.81 54.51 68.01 53.81 78.31 52.71 42.31 70.61
NO. 10 14 0 2 15 1 5 7 35 Team	Name Sam Godwin Jalon Moore Jeremiah Fear Brycen Goodin Duke Miles Kobe Elvis Mohamed Wa Dayton Forsyt Glenn Taylor In	rs G ne G gue the Jr.	Min 26:26 35:26 37:16 27:55 31:37 28:09 12:33 11:18 05:20	FG M-A 7-8 6-16 7-12 3-7 0-0 3-6 2-2 1-4 0-0	3P M-A 0-0 3-9 2-5 2-5 0-0 3-5 0-0 1-2 0-0	FT M-A 3-7 3-4 11-14 1-1 3-4 0-0 1-2 2-2 0-0	OR 3 0 1 0 0 1 2 0 0 0 1 8	7 7 4 1 1 1 0 2 0	TOT 10 7 5 1 1 2 2 2 0	For PF 2 4 1 2 2 2 2 1 1 18	uls FD 5 2 8 1 2 1 1 0	TP 17 18 27 9 3 9 5 5 0 0 93 echi	0 2 10 0 1 3 1 1 0 18 mical	TO 1 1 3 1 1 2 0 0 0 2 11 Four	ST 2 1 1 1 0 0 1 1 0 7 7 Is:W	Bli BS 2 0 1 0 0 0 1 0 0 0 4 Wagu	0 1 0 0 0 0 0 1 0 0 0 0 0 0 0 0 0 0 0 0	+/8 -5 10 15 -1 13 13 -6 -1	2"	3PT% FT% 3PT% FG% 3PT% FT% M FG% 3PT% FT%	12-30 4-13 6-11 17-25 7-13 18-23 29-55 11-26 24-34	40.09 30.89 54.59 68.09 53.89 78.39 52.79 42.39 70.69
NO. 10 14 0 2 15 1 5 7 35 Team	Name Sam Godwin Jalon Moore Jeremiah Fear Brycen Goodii Duke Miles Kobe Elvis Mohamed Wa Dayton Forsyt Glenn Taylor Is	rs G ne G gue the Jr. MSU 6 (1 ²¹ 1:12) 1	Min 26:26 35:26 37:16 327:55 3 15:37 28:09 12:33 11:18 05:20	FG M-A 7-8 6-16 7-12 3-7 0-0 3-6 2-2 1-4 0-0	3P M-A 0-0 3-9 2-5 2-5 0-0 3-5 0-0 1-2 0-0	FT M-A 3-7 3-4 11-14 1-1 3-4 0-0 1-2 2-2 0-0	OR 3 0 1 0 0 1 2 0 0 0 1 8	7 7 4 1 1 1 0 2 0 0 23	TOT 10 7 5 1 1 2 2 2 0 1 31	For pr 2 4 1 2 2 2 2 1 1 18	uls FD 5 2 8 1 2 1 1 1 0 Terior	TP 17 18 27 9 3 9 5 0 0 93	AS 0 2 10 0 1 3 1 1 0 18 mical	TO 1 1 3 1 1 2 0 0 0 2 111 Four	ST 2 1 1 0 0 1 1 0 0 7 7 Ils:W	Bli BS 2 0 1 0 0 0 1 0 0 0 4 Vagu	0 1 0 0 0 0 0 1 0 0 0 0 0 0 0 0 0 0 0 0	+/8 -5 10 15 -1 13 13 -6 -1	2"	3PT% FT% 3PT% FG% 3PT% FT% M FG% 3PT% FT%	12-30 4-13 6-11 17-25 7-13 18-23 29-55 11-26 24-34	40.01 30.81 54.51 68.01 53.81 78.31 52.71 42.31 70.61
NO. 10 14 0 2 15 1 5 7 35 Team Total	Name Sam Godwin Jalon Moore Jeremiah Fear Brycen Goodii Duke Miles Kobe Elvis Mohamed Wa Dayton Forsyt Glenn Taylor Is	rs G ne G gue the Jr. MSU 6 (1 ²¹ 1:12) 1	Min 26:26 35:26 37:16 327:55 315:37 28:09 12:33 11:18 05:20 OU 4 (2 nd 3 9(2 nd 8:	FG M-A 7-8 6-16 7-12 3-7 0-0 3-6 2-2 1-4 0-0 29-55	3P M-A 0-0 3-9 2-5 2-5 0-0 3-5 0-0 1-2 0-0	FT M-A 3-7 3-4 11-14 1-1 3-4 0-0 1-2 2-2 0-0	OR 3 0 1 0 0 1 2 0 0 0 1 8	7 7 7 4 1 1 1 0 2 0 0 2 3 3	TOT 10 7 5 1 1 2 2 2 2 0 1 31	For pr 2 4 1 2 2 2 2 1 1 18	uls FD 5 2 8 1 2 1 1 0	TP 17 18 27 9 3 9 5 0 0 93	0 2 10 0 1 3 1 1 0 18 mical	TO 1 1 3 1 1 2 0 0 0 2 11 Four	ST 2 1 1 0 0 1 1 0 0 7 7 Ils:W	Bli BS 2 0 1 0 0 0 1 0 0 0 4 Wagu	0 1 0 0 0 0 0 1 0 0 0 0 0 0 0 0 0 0 0 0	+/8 -5 10 15 -1 13 13 -6 -1	2"	3PT% FT% 3PT% FG% 3PT% FT% M FG% 3PT% FT%	12-30 4-13 6-11 17-25 7-13 18-23 29-55 11-26 24-34	40.01 30.81 54.51 68.01 53.81 78.31 52.71 42.31 70.61
NO. 10 14 0 2 15 1 5 7 35 Team Total	Name Sam Godwin Jalon Moore Jeremiah Fean Brycen Goodin Duke Miles Kobe Elvis Mohamed Wa Dayton Forsyt Glenn Taylor Is est lead Scoring Run	rs G ne G d igue the Jr. MSU 6 (1 st 1:12) 1 7(2 nd 1:29) 1	Min 26:26 35:26 35:26 37:16 37:16 32:33 11:18 05:20 OU 4 (2 nd 3) 9(2 nd 8:	7-8 6-16 7-12 3-7 0-0 3-6 2-2 1-4 0-0 29-55	3P M-A 0-0 3-9 2-5 2-5 0-0 3-5 0-0 1-2 0-0	FT M-A 3-7 3-4 11-14 1-1 3-4 0-0 1-2 2-2 0-0 24-34 Crom	0R 3 0 1 0 0 1 2 0 0 1 1 8	7 7 7 4 1 1 1 0 2 0 0 0 23	TOT 10 7 5 1 1 2 2 2 2 0 1 31	For pr 2 4 1 2 2 2 2 1 1 18	uls FD 5 2 8 1 2 1 1 1 0 Terior	17 18 27 9 3 9 5 5 0 0 93 echi	AS 0 2 10 0 1 3 1 1 0 18 mical	TO 1 1 3 1 1 2 0 0 0 2 111 Four	ST 2 1 1 0 0 1 1 0 0 7 7 Ills:W	Bli BS 2 0 1 0 0 0 1 0 0 0 4 Vagu	0 1 0 0 0 0 0 1 0 0 0 0 0 0 0 0 0 0 0 0	+/8 -5 10 15 -1 13 13 -6 -1	2"	3PT% FT% 3PT% FG% 3PT% FT% M FG% 3PT% FT%	12-30 4-13 6-11 17-25 7-13 18-23 29-55 11-26 24-34	40.01 30.81 54.51 68.01 53.81 78.31 52.71 42.31 70.61



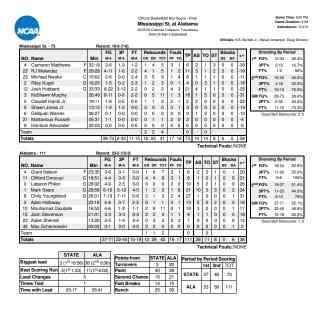
by 💪 Genius

Game 26 • No. 21/23 Mississippi State 70, No. 7/7 Texas A&M 54 02/18/2025 • Starkville, Mississippi • Humphrey Coliseum



EVENTUS SPORTS

Game 28 • No. 24/24 Mississippi State at No. 6/6 Alabama 02/25/2024 • Tuscaloosa, Alabama • Coleman Coliseum

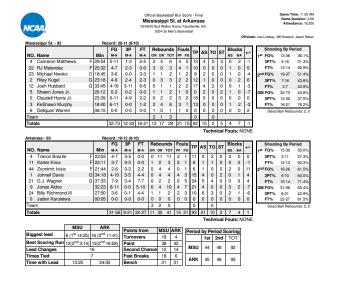




Game 29 • No. 24/24 Mississippi State 81, LSU 69 03/01/2025 • Starkville, Mississippi • Humphrey Coliseum



Game 31 • Arkansas 93, No. 25/RV Mississippi State 92 03/08/2025 • Fayetteville, Arkansas • Bud Walton Arena



LIVESTATS

Game 30 • Texas 87, No. 25/RV Mississippi State 82 • OT 03/04/2025 • Starkville, Mississippi • Humphrey Coliseum

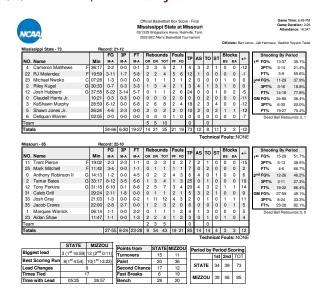


Game 32 • Mississippi State 91, LSU 62 • SEC Tournament • 1st Round 03/12/2025 • Nashville, Tennessee • Bridgestone Arena



2024-25 BOX SCORES

Game 33 • No. 21/22 Missouri 85, Mississippi State 73 • SEC Tournament • 2nd Round 03/13/2025 • Nashville, Tennessee • Bridgestone Arena





Game 34 • Mississippi State vs. Baylor • NCAA Tournament • Round of 64 03/21/2025 • Raleigh, North Carolina • Lenovo Center

	HRIS J	ANS RECORDS • TEA	M • ALL GAMES								
POINTS	S SCORED	• ALL GAMES		POINT	S SCORED	• 1ST HALF • ALL GAMES		POI	NTS SCOREI	• 2ND HALF • ALL GAMES	
RANK		OPPONENT	DATE • SCHOOL	RANK		OPPONENT	DATE • SCHOOL	ı	IK PTS	OPPONENT	DATE • SCHOOL
1	106	vs. Tulane	12/09/2023 • MSU	1	62	vs. Tulane	12/09/2023 • MSU	1	57	New Mexico Highlands	11/24/2021 • NMST
2	104	Northern New Mexico	12/29/2019 • NMST	2	60	Northern New Mexico	12/29/2019 • NMST	2	55	West Georgia	11/04/2024 • MSU
3	101	Georgia State	11/08/2024 • MSU	3	53	Murray State	12/13/2023 • MSU		55	at Chicago State	01/06/2018 • NMST
4	100	New Mexico	12/04/2018 • NMST	4	52	Bethune-Cookman	12/30/2024 • MSU	4	54	Georgia State	11/08/2024 • MSU
5	98	at New Mexico	11/17/2018 • NMST		52	Western New Mexico	11/05/2019 • NMST		54	at New Mexico	11/17/2018 • NMST
ó	97	vs. Cal Baptist	02/06/2021 • NMST	6	51	Benedictine Mesa • Arizona	12/01/2020 • NMST	6	53	Texas-El Paso • UTEP	11/09/2018 • NMST
	97	vs. Chicago State	03/08/2018 • NMST		51	Eastern New Mexico	11/21/2018 • NMST	7	52	New Mexico	11/30/2021 • NMST
	97	at Chicago State	01/06/2018 • NMST	8	50	vs. Cal Baptist	02/06/2021 • NMST		52	vs. Chicago State	03/08/2018 • NMST
)	96	Texas-El Paso • UTEP	11/09/2018 • NMST		50	at Seattle U	01/17/2019 • NMST	9	51	vs. Central Michigan	12/17/2024 • MSU
10	95	West Georgia	11/04/2024 • MSU		50	New Mexico	12/04/2018 • NMST		51	at SMU	11/22/2024 • MSU
					50	Ball State	03/09/2015 • BG		51	vs. Chicago State	03/14/2019 • NMST
		D LOW • ALL GAMES	DATE COURSE					-	51	Cal State Bakersfield	01/12/2019 • NMST
RANK		OPPONENT	DATE · SCHOOL	l		D LOW • 1ST HALF • ALL G		13	50	at Oklahoma	02/22/2025 • MSU
	30	Northern New Mexico	12/29/2019 • NMST	RANK		OPPONENT	DATE • SCHOOL		50	vs. Utah	11/17/2024 • MSU
2	35	Chicago State	01/03/2015 • BG	1	12	Northern New Mexico	12/29/2019 • NMST		50	at Cal Baptist	01/04/2020 • NMST
3 1	39	Chicago State	02/02/2019 • NMST	2 3	14 15	Chicago State	01/03/2015 • BG		50	at Utah Valley	01/19/2019 • NMST
	40 41	Arkansas-Pine Bluff	12/18/2019 • NMST 01/25/2021 • NMST	3	15 15	South Dakota Arkansas - Pine Bluff	11/17/2022 • MSU		50 50	New Mexico	12/04/2018 • NMST
5	42	vs. Western New Mexico South Dakota			15		12/18/2019 • NMST		30	East Central	11/10/2017 • NMST
)			11/17/2022 • MSU	6	16	at Chicago State	03/02/2019 • NMST	DOI	NTC ALLOW	EDIOW SNDUALE ALL	CAMEC
3	42	Texas A&M International Cal State Bakersfield	02/19/2019 • NMST 02/08/2018 • NMST	7	17	Western New Mexico vs. Marquette	11/05/2019 • NMST 11/21/2022 • MSU		NIS ALLOW IK PTS	ED LOW • 2ND HALF • ALL (OPPONENT	DATE • SCHOOL
))	44	Texas A&M-Corpus Christi	11/07/2022 • MSU	′	17	at Chicago State	02/06/2020 • NMST	1	14	Texas A&M - Corpus Christi	
10	45	vs South Florida • USF	11/26/2019 • NMST	9	18	South Carolina	01/04/2025 • MSU	2	18	vs. Western New Mexico [EP]	
10	45	Northern New Mexico	01/30/2018 • NMST	^	18	vs. Arizona State	11/08/2023 • MSU	-	18	Northern New Mexico	12/29/2019 • NMST
	TJ.	NOTHICHI NEW MEXICO	01/30/2010 - 1414131		18	Cal State Bakersfield	02/08/2018 • NMST		18	Chicago State	02/02/2019 • NMST
MARGI	IN OF VICT	ORY • ALL GAMES			18	Alabama A&M	12/06/2014 • BG	5	19	Ball State	01/17/2015 • BG
RANK		OPPONENT	DATE • SCHOOL			That will a real real real real real real real	12,00,2011 50	_	.,,	Duii Diuic	01/11/2015 50
		Northern New Mexico	12/29/2019 • NMST	HALFT	IME LEAD	• ALL GAMES		2NI	HALF MAR	GIN OF VICTORY • ALL GAM	IES
		Western New Mexico	11/05/2019 • NMST	RANK		OPPONENT	DATE • SCHOOL	ı	IK MOV	OPPONENT	DATE • SCHOOL
		Chicago State	02/02/2019 • NMST			Northern New Mexico	12/29/2019 • NMST	1		at Chicago State	01/06/2018 • NMST
		Chicago State	01/09/2020 • NMST		32 • 52-16	Western New Mexico	11/05/2019 • NMST	2		Northern New Mexico	12/29/2019 • NMST
		Benedictine Mesa • Arizona		3 +	28 • 62-34	vs. Tulane	12/09/2023 • MSU	3	+25 • 51-26	vs. Chicago State	03/14/2019 • NMST
+3	38 • 80-42	Texas A&M International	02/19/2019 • NMST	+:	28 • 43-15	Chicago State	03/02/2019 • NMST			West Georgia	11/04/2024 • MSU
7 +3	37 • 79-42	South Dakota	11/17/2022 • MSU	+3	28 • 50-22	New Mexico	12/04/2018 • NMST		+24 • 57-33	New Mexico Highlands	11/24/2021 • NMST
+3	37 • 86-49	vs. Chicago State	03/14/2019 • NMST	6 +	26 • 46-20	Cal Baptist	03/05/2020 • NMST	6	+23 • 53-30	Texas-El Paso • UTEP	11/09/2018 • NMST
+3	37 • 97-60	at Chicago State	01/06/2018 • NMST	+:	26 • 48-22	Cal Baptist	03/09/2019 • NMST	7		Cal Baptist	02/03/2022 • NMST
10 +3	5 • 85-50	South Carolina	01/04/2024 • MSU	+3	26 • 50-24	at Seattle U	01/17/2019 • NMST		+21 • 39-18	vs. Western New Mexico	01/25/2021 • NMST
+3	5 • 101-66	Georgia State	11/08/2024 • MSU	9 +2	25 • 43-18	South Carolina	01/04/2025 • MSU		+21 • 48-27	vs. Grand Canyon	03/16/2019 • NMST
+3	5 • 95-60	West Georgia	11/04/2024 • MSU	+:	25 • 46-21	Chicago State	02/02/2019 • NMST	10		at Missouri	02/10/2024 • MSU
+3	35 • 92-57	Cal State Northridge	12/19/2018 • NMST	+	25 • 39-14	Chicago State	01/03/2015 • BG		+20 • 50-30	East Central	11/10/2017 • NMST
+3	5 • 100-65	New Mexico	12/04/2018 • NMST								
				l		LOW • 1ST HALF • ALL GAI		ı		LOW • 2ND HALF • ALL GA	
		LOW • ALL GAMES		RANK		OPPONENT	DATE • SCHOOL		IK PTS	OPPONENT	DATE • SCHOOL
RANK		OPPONENT	DATE • SCHOOL	1	16	at [6] Tennessee	01/25/2025 • MSU	1_	19	Chicago State	01/03/2015 • BG
1	46	at Sam Houston State	01/20/2022 • NMST		16	vs. Utah State	11/19/2021 • NMST	2	20	at Dayton	12/09/2014 • BG
2	48	vs. [17] Arkansas	03/19/2022 • NMST	3	17	vs. [17] Arkansas	03/19/2022 • NMST	3	21	vs. Florida	03/09/2023 • MSU
3	50	at Georgia	01/11/2023 • MSU	4	18	at Sam Houston State	01/20/2022 • NMST	_	21	vs. Drake	12/20/2022 • MSU
	50	at Texas-El Paso • UTEP	11/12/2019 • NMST	5	19	at Georgia	01/11/2023 • MSU	5	23	Miami • Ohio	02/18/2015 • BG
	50	at Akron	01/14/2015 • BG	DOLLIT	C ALLOWE	DUIGU ACTUALE ALL			NTC ALLOW	ED HIGH • 2ND HALF • ALL	CAMEC
DAINT	CALLOWE	DUICH ALL CAMES		l		D HIGH • 1ST HALF • ALL (NIS ALLOW IK PTS	OPPONENT	
POINT: Rank		D HIGH • ALL GAMES OPPONENT	DATE • SCHOOL	RANK 1	53	OPPONENT at [6] Alabama	DATE • SCHOOL 02/25/2025 • MSU	1	59	at Oklahoma	DATE • SCHOOL 02/22/2025 • MSU
nann 1	111	at [6] Alabama	02/25/2025 • MSU	2	49	[6] Kentucky	01/11/2025 • MSU	2	58	at [6] Alabama	02/25/2025 • MSU
2	101	New Mexico	11/30/2021 • NMST	4	49	New Mexico	11/30/2021 • NMST	3	56	[16] Kentucky	02/27/2024 • MSU
3	99	at [24] Alabama	02/03/2024 • MSU	4	48	at Seattle U	02/12/2021 • NMST)	56	at New Mexico	11/17/2018 • NMST
) 	95	[6] Kentucky	01/11/2025 • MSU	5	47	at [24] Alabama	02/03/2024 • MSU	5	52	at [24] Alabama	02/03/2024 • MSU
5	94	at New Mexico	11/17/2018 • NMST	,	47	at [8] Kentucky	01/17/2024 • MSU	'	52	New Mexico	11/30/2021 • NMST
5 5	93	at Arkansas	03/08/2025 • MSU		47	at [21] Saint Mary's	11/13/2017 • NMST	7	50	[5] Tennessee	01/10/2024 • MSU
,	93	at Oklahoma	02/22/2025 • MSU		7/	at [21] Janit Mary 3	11/13/201/ • 11/131	′	50	at Cal Baptist	01/03/2019 • NMST
	93	[17] South Carolina	03/09/2024 • MSU	HALET	IME DEEL	IT • ALL GAMES			30	at Cai Daptist	01/03/2019 • NIVIST
)	92	at [21] Saint Mary's	11/13/2017 • NMST	RANK		OPPONENT	DATE • SCHOOL	2111	HAIFMAR	GIN OF DEFEAT • ALL GAMI	rc .
10	91	[16] Kentucky	02/27/2024 • MSU			at [6] Alabama	02/25/2025 • MSU	ı	IK MOD	OPPONENT	DATE • SCHOOL
. •	71	[. o] nemucky	OLI LI / LULT - IVIJU		5 • 41-16	vs. Utah State	11/19/2021 • NMST	1	-16 • 45-29		11/27/2019 • NMST
MARGI	IN OF DEF	EAT • ALL GAMES			4 • 46-22	at [8] Tennessee	01/03/2023 • MSU		-14 • 38-24		02/11/22025 • MSU
RANK		OPPONENT	DATE • SCHOOL		3 • 47-24	at [24] Alabama	02/03/2024 • MSU	-	-14 • 35-21		12/20/2022 • MSU
		at [6] Alabama	02/25/2025 • MSU		2 • 43-21	at [19] Arizona	11/17/2019 • NMST	4	-13 • 43-30		02/01/2025 • MSU
		at [8] Tennessee	01/03/2023 • MSU		0 • 41-21	vs. [4] Alabama	03/10/2023 • MSU	Ι΄.	-13 • 45-32		11/13/2017 • NMST
	2 • 99-67	at [24] Alabama	02/03/2024 • MSU	ı	0 • 38-18	at Sam Houston State	01/20/2022 • NMST		-13 • 36-23		02/18/2015 • BG
		at [19] Arizona	11/17/2019 • NMST							Ferris State	12/21/2014 • BG
		[20] Missouri	02/03/2025 • MSU								
		vs. Utah State	11/19/2021 • NMST								

11/19/2021 • NMST

-27 • 85-58 vs. Utah State

7 -25 • 71-46 at Sam Houston State 01/20/2022 • NMST

CHRIS JANS RECORDS • TEAM • ALL GAMES

RANK	FGM	OPPONENT	DATE • SCHOOL
1	42	Georgia State	11/08/2024 • MSU
2	41	vs. Tulane	12/09/2023 • MSU
	41	Northern New Mexico	12/29/2019 • NMST
4	40	at Chicago State	01/06/2018 • NMST
5	37	[18] Pitt	12/04/2024 • MSU
	37	at New Mexico	12/06/2021 • NMST
	37	vs. Cal Baptist	02/06/2021 • NMST
8	36	West Georgia	11/04/2024 • MSU
	36	Benedictine Mesa • Arizona	12/01/2020 • NMST
	36	Texas-El Paso • UTEP	11/09/2018 • NMST
	36	vs. Chicago State	03/08/2018 • NMST
	36	Kansas City • UMKC	02/24/2018 • NMST

FIELD GOALS ATTEMPTS • ALL GAMES

RANK	FGA	OPPONENT	DATE • SCHOOL
1	77	Eastern New Mexico	11/21/2018 • NMST
2	75	at Florida	01/24/2024 • MSU
3	76	Northern New Mexico	12/18/2021 • NMST
	76	East Central	11/10/2017 • NMST
5	74	at New Mexico	12/06/2021 • NMST
	74	at Cal Baptist	01/03/2019 • NMST
7	73	at Arkansas	03/08/2025 • MSU
	73	at [6] Alabama	02/25/2025 • MSU
	73	at Oklahoma	02/22/2025 • MSU
	73	Texas-El Paso • UTEP	11/09/2018 • NMST
	73	at Chicago State	01/06/2018 • NMST

FIELD GOAL PERCENTAGE • ALL GAMES

RA	NK FG%	OPPONENT	DATE • SCHOOL
1	61.7 • 29-47	Kansas City • UMKC	01/11/2020 • NMST
2	59.7 • 37-62	vs. Cal Baptist	02/06/2021 • NMST
3	59.3 • 32-54	Eastern New Mexico	12/12/2017 • NMST
4	58.7 • 27-46	Murray State	12/13/2023 • MSU
5	58.6 • 41-70	vs. Tulane	12/09/2023 • MSU
	58.6 • 41-70	Northern New Mexico	12/29/2019 • NMST
	58.6 • 34-58	Colorado State	11/22/2017 • NMST
8	58.3 • 42-72	Georgia State	11/08/2024 • MSU
9	58.0 • 29-50	at Tarleton State	02/26/2021 • NMST
10	57.8 • 37-64	[18] Pitt	12/04/2024 • MSU

FIELD GOALS MADE • 1ST HALF • ALL GAMES

RANK	FGM	OPPONENT	DATE • SCHOOL
1	23	vs. Tulane	12/09/2023 • MSU
	23	Northern New Mexico	12/29/2019 • NMST
3	21	[18] Pitt	12/04/2024 • MSU
	21	Georgia State	11/08/2024 • MSU
	21	Benedictine Mesa • Arizona	12/01/2020 • NMST

FIELD GOAL PERCENTAGE • 1ST HALF • ALL GAMES

RA	NK FG%	OPPONENT	DATE • SCHOOL
1	78.3 • 18-23	Murray State	12/13/2023 • MSU
2	77.3 • 17-22	Kansas City • UMKC	01/11/2020 • NMST
3	69.6 • 16-23	at Tarleton State	02/26/2021 • NMST
4	67.9 • 19-28	vs. Cal Baptist	02/06/2021 • NMST
5	67.6 • 23-34	vs. Tulane	12/09/2023 • MSU
6	64.0 • 16-25	at New Mexico	11/17/2018 • NMST
7	63.3 • 14-22	at Texas-Rio Grande Valley	01/25/2020 • NMST
	63.3 • 19-30	at Drake	11/15/2014 • BG
9	62.2 • 23-37	Northern New Mexico	12/29/2019 • NMST
10	62.1 • 18-29	at Seattle U	01/17/2019 • NMST
	62.1 • 18-29	Northern Colorado	12/17/2018 • NMST

FIELD GOALS MADE • 2ND HALF • ALL GAMES

RANK	FGM	OPPONENT	DATE • SCHOOL
1	22	vs. Central Michigan	12/17/2024 • MSU
3	21	Georgia State	11/08/2024 • MSU
	21	at Chicago State	01/06/2018 • NMST
5	20	West Georgia	11/04/2024 • MSU
	20	at [8] Kentucky	01/17/2024 • MSU
	20	at Utah Valley	02/12/2022 • NMST
	20	at New Mexico	12/06/2021 • NMST
	20	New Mexico Highlands	11/24/2021 • NMST
	20	New Mexico	12/04/2018 • NMST
	20	East Central	11/10/2017 • NMST

FIELD GOAL PERCENTAGE • 2ND HALF • ALL GAMES

RA	NK FG%	OPPONENT	DATE • SCHOOL
1	68.0 • 17-25	at Texas-El Paso	12/03/2021 • NMST
2	65.4 • 17-26	Eastern New Mexico	12/12/2017 • NMST
3	65.2 • 15-23	LSU	02/08/2023 • MSU
4	65.2 • 15-23	at Ball State	02/14/2015 • BG
5	64.0 • 16-25	LSU	03/01/2025 • MSU
	64.0 • 16-25	[18] Pitt	12/04/2024 • MSU
7	63.6 • 14-22	Abilene Christian	01/15/2022 • NMST
	63.6 • 21-33	at Chicago State	01/06/2018 • NMST
9	62.1 • 18-29	South Carolna	01/04/2025 • MSU
10	61.9 • 13-21	at South Carolina	01/31/2023 • MSU

3-POINT FIELD GOALS MADE • ALL GAMES

RANK	3FGM	OPPONENT	DATE • SCHOOL
1	20	Northern New Mexico	12/29/2019 • NMST
2	17	vs. Grand Canyon	03/16/2019 • NMST
3	16	Chicago State	01/09/2020 • NMST
4	15	vs. LSU	03/12/2025 • MSU
	15	New Mexico Highlands	11/24/2021 • NMST
	15	Chicago State	02/02/2019 • NMST
	15	Cal State Northridge	12/19/2018 • NMST
	15	Utah Valley	01/20/2018 • NMST
9	14	West Georgia	11/04/2024 • MSU
	14	at Stephen F. Austin • SFA	01/22/2022 • NMST
	14	vs. Chicago State	03/08/2018 • NMST

3-POINT FIELD GOAL ATTEMPTS • ALL GAMES

RANI	(3FGA	OPPONENT	DATE • SCHOOL
1	40	[6] Kentucky	01/11/2025 • MSU
	40	New Mexico Highlands	11/24/2021 • NMST
3	39	UT Martin	11/11/2023 • MSU
	39	Northern New Mexico	12/29/2019 • NMST
	39	vs. Grand Canyon	03/16/2019 • NMST
	39	Cal State Bakersfield	02/08/2018 • NMST
7	38	vs. Utah	11/23/2022 • MSU
8	37	vs. Chicago State	03/14/2019 • NMST
	37	Chicago State	02/02/2019 • NMST
	37	Cal State Northridge	12/19/2018 • NMST

3-POINT FIELD GOAL PERCENTAGE • ALL GAMES MIN • 10 3-PT FIELD GOAL ATTEMPTS

2022 • NMST 2021 • NMST
2021 • NMST
2018 • NMST
2018 • NMST
2019 • NMST
2018 • NMST
2018 • NMST
2022 • NMST
2019 • NMST
2022 • NMST
2021 • NMST
2020 • NMST

RAN	K 3FGM	OPPONENT	DATE • SCHOOL
1	12	Northern New Mexico	12/29/2019 • NMST
2	10	vs. Tulane	12/09/2023 • MSU
	10	Chicago State	02/02/2019 • NMST
4	9	at [21] Memphis	12/21/2024 • MSU
	9	Benedictine Mesa • Arizona	12/01/2020 • NMST
	9	Cal Baptist	03/05/2020 • NMST

3-POINT FIELD GOAL PERCENTAGE • 1ST HALF • ALL GAMES MIN • 5 3-PT FIELD GOAL MADE

RANK 3FG%		OPPONENT	DATE • SCHOOL	
1	88.9 • 8-9	at Tarleton State	02/26/2021 • NMST	
2	63.6 • 7-11	vs. Seattle U	03/09/2018 • NMST	
3	62.5 • 5-8	vs. [21] Connecticut • UConn	03/17/2022 • NMST	
	62.5 • 5-8	at Utah Tech	02/10/2022 • NMST	
5	60.0 • 6-10	Murray State	12/13/2023 • MSU	
	60.0 • 6-10	Ball State	03/09/2015 • BG	

3-POINT FIELD GOALS MADE • 2ND HALF • ALL GAMES

RAN	K 3FGM	OPPONENT	DATE • SCHOOL
1	12	New Mexico Highlands	11/24/2021 • NMST
2	11	vs. Grand Canyon	03/16/2019 • NMST
	11	Utah Valley	01/20/2018 • NMST
4	10	at Chicago State	01/06/2018 • NMST
5	9	[6] Kentucky	01/11/2025 • MSU
	9	UT Martin	11/11/2023 • MSU
	9	Chicago State	01/09/2020 • NMST

3-POINT FIELD GOAL PERCENTAGE • 2ND HALF • ALL GAMES MIN • 5 3-PT FIELD GOAL MADE

RA	NK 3FG%	OPPONENT	DATE • SCHOOL	
1	75.0 • 6-8	at Kent State	01/07/2015 • BG	
2	71.4 • 5-7	Utah Valley	02/15/2020 • NMST	
3	66.7 • 10-15	at Chicago State	01/06/2018 • NMST	
	66.7 • 6-9	vs. [21] Connecticut • UConn	03/17/2022 • NMST	
	66.7 • 6-9	Abilene Christian • ACU	01/15/2022 • NMST	

FREE THROWS MADE • ALL GAMES

RANK	FTM	OPPONENT	DATE • SCHOOL
1	29	at Utah Valley	01/19/2019 • NMST
2	28	Nicholls	12/17/2022 • MSU
3	27	New Mexico	11/30/2021 • NMST
	27	Southern	11/14/2019 • NMST
5	26	at Seattle U	01/18/2020 • NMST
	26	at New Mexico	11/17/2018 • NMST
7	25	at Grand Canyon	01/29/2021 • NMST
8	24	vs. Utah	11/17/2024 • MSU
	24	Murray State	12/13/2023 • MSU
	24	Seattle U	02/05/2022 • NMST
	24	vs. Seattle U	03/09/2018 • NMST
	24	Cleveland State	12/13/2014 • BG

FREE THROW ATTEMPTS • ALL GAMES

RANK	FTA	OPPONENT	DATE • SCHOOL
1	41	Grand Canyon	01/29/2022 • NMST
2	39	Ole Miss	02/21/2024 • MSU
	39	Southern	11/14/2019 • NMST
	39	at New Mexico	11/17/2018 • NMST
5	37	vs. Seattle U	03/09/2018 • NMST
6	36	[8] Alabama	12/28/2022 • MSU
	36	Seattle U	02/05/2022 • NMST
8	35	Nicholls	12/17/2022 • MSU
	35	New Mexico	11/30/2021 • NMST
	35	at Utah Valley	01/19/2019 • NMST

CHRIS JANS RECORDS • TEAM • ALL GAMES

FREE THROW PERCENTAGE • ALL GAMES MIN • 10 FT MADE

R/	NK FT%	OPPONENT	DATE • SCHOOL
1	100.0 • 13-13	vs. [21] Connecticut • UConn	03/17/2022 • NMST
	100.0 • 10-10	at Grand Canyon	02/27/2020 • NMST
3	93.8 • 15-16	UC Irvine	11/09/2021 • NMST
4	90.9 • 10-11	at Kent State	01/07/2015 • BG
5	88.2 • 15-17	at Utah Valley	01/16/2020 • NMST
6	87.5 • 14-16	vs. Colorado State	11/25/2019 • NMST
7	86.7 • 13-15	Cal State Bakersfield	02/08/2018 • NMST
8	86.4 • 19-22	at Oklahoma	02/22/2025 • MSU
9	85.7 • 18-21	vs. Butler	11/29/2024 • MSU
	85.7 • 18-21	at Ole Miss	02/18/2023 • MSU
	85.7 • 18-21	Northern New Mexico	12/18/2021 • NMST
	85.7 • 12-14	at Tarleton State	02/27/2021 • NMST

FREE THROWS MADE • 1ST HALF • ALL GAMES

RANK	FTM	OPPONENT	DATE • SCHOOL
1	16	Western New Mexico	11/05/2019 • NMST
2	15	New Mexico	12/04/2018 • NMST
3	13	at Arkansas	03/08/2025 • MSU
	13	Nicholls	12/17/2022 • MSU
	13	Texas-Rio Grande Valley	02/22/2020 • NMST
	13	Southern	11/14/2019 • NMST

FREE THROW PERCENTAGE • 1ST HALF • ALL GAMES MIN • 10 FREE THROWS MADE

R/	NK	FT%	OPPONENT	DATE • SCHOOL
1	100	0.0 • 11-11	Cal State Bakersfield	02/08/2018 • NMST
2	92	.9 • 13-14	at Arkansas	03/08/2025 • MSU
3	91	7 • 11-12	Bethune-Cookman	12/30/2024 • MSU
	91	7 • 11-12	vs. Butler	11/29/2024 • MSU
4	90	.9 • 10-11	Chicago State	01/01/2022 • NMST
	90	.9 • 10-11	at Utah Valley	01/19/2019 • NMST
	90	9 • 10-11	Ball State	03/09/2015 • BG

FREE THROWS MADE • 2ND HALF • ALL GAMES

RANK	FTM	OPPONENT	DATE • SCHOOL
1	21	at [21] Auburn	01/14/2023 • MSU
	21	at Grand Canyon	01/29/2021 • NMST
3	20	at Loyola Marymount	12/11/2021 • NMST
4	19	at Utah Valley	01/19/2019 • NMST
	19	at New Mexico	11/17/2018 • NMST

FREE THROW PERCENTAGE • 2ND HALF • ALL GAMES MIN • 10 FREE THROWS MADE

RA	NK	FT%	OPPONENT	DATE • SCHOOL
1	100	0.0 • 10-10	vs. [21] Connecticut • UConn	03/17/2022 • NMST
2	93.	.3 • 14-15	at Seattle U	01/18/2020 • NMST
3	92.	.9 • 13-14	vs. Washington State	11/18/2023 • MSU
4	91.	7 • 11-12	at Oklahoma	02/22/2025 • MSU
	91.	.7 • 11-12	Saint Mary's	11/14/2018 • NMST
	91.	.7 • 11-12	at Northern Illinois	02/07/2015 • BG

REBOUNDS • ALL GAMES

RANK	REB	OPPONENT	DATE • SCHOOL
1	59	East Central	11/10/2017 • NMST
2	57	Grand Canyon	02/10/2018 • NMST
3	53	Cal State Bakersfield	02/08/2018 • NMST
4	52	New Mexico	12/04/2018 • NMST
5	51	[21] Ole Miss	01/18/2025 • MSU
	51	Northern New Mexico	12/18/2021 • NMST
	51	vs. Chicago State	03/08/2018 • NMST
8	50	at Seattle U	02/21/2022 • NMST
	50	at Grand Canyon	01/11/2018 • NMST
	50	New Mexico	11/17/2017 • NMST

OFFENSIVE REBOUNDS • ALL GAMES

RANK O-REB		OPPONENT	DATE • SCHOOL	
1	26	at Cal Baptist	01/03/2019 • NMST	
2	25	at Grand Canyon	02/27/2020 • NMST	
	25	New Mexico	11/17/2017 • NMST	
4	24	at Utah Tech	03/05/2021 • NMST	
5	23	at Vanderbilt	03/04/2023 • MSU	
	23	vs. Drake	12/22/2018 • NMST	
7	22	at Florida	01/24/2024 • MSU	
	22	Grand Canyon	02/10/2018 • NMST	
9	21	South Dakota	11/17/2022 • MSU	
	21	Northern New Mexico	12/18/2021 • NMST	
	21	Eastern New Mexico	11/21/2018 • NMST	
	21	at Kansas City • UMKC	01/27/2018 • NMST	
	21	East Central	11/20/2017 • NMST	

REBOUNDING MARGIN • ALL GAMES

KA	NK KM	OPPONENT	DATE • SCHOOL
1	+29 • 59-30	East Central	11/10/2017 • NMST
2	+26 • 43-17	Kansas City • UMKC	01/31/2019 • NMST
3	+25 • 50-25	at Grand Canyon	01/11/2018 • NMST
	+25 • 50-25	New Mexico	11/17/2017 • NMST
5	+24 • 51-27	vs. Chicago State	03/08/2018 • NMST
6	+23 • 49-26	at Texas-Rio Grande Valley	01/08/2022 • NMST
7	+22 • 49-27	[18] Pitt	12/04/2024 • MSU
	+22 • 48-26	at Grand Canyon	02/27/2020 • NMST
	+22 • 40-18	Western New Mexico	11/05/2019 • NMST
	+22 • 45-23	vs. Chicago State	03/14/2019 • NMST

REBOUNDING DEFICIT • ALL GAMES

RA	NK RD	OPPONENT	DATE • SCHOOL
1	-16 • 38-22	Kentucky	02/15/2023 • MSU
2	-15 • 45-30	at South Carolina	01/25/2025 • MSU
	-15 • 34-19	at [8] Tennessee	01/03/2023 • MSU
4	-14 • 39-25	vs. Grand Canyon	03/13/2021 • NMST
5	-12 • 41-29	at Arkansas	03/08/2025 • MSU
	-12 • 43-31	Buffalo	02/21/2015 • BG
7	-11 • 44-33	vs. Butler	11/29/2024 • MSU
	-11 • 48-37	at [24] Alabama	02/03/2024 • MSU
9	-10 • 44-34	at UC Irvine	12/28/2017 • NMST

ASSISTS • ALL GAMES

RANK	ASST	OPPONENT	DATE • SCHOOL
1	31	vs. Tulane	12/09/2023 • MSU
2	30	Northern New Mexico	12/29/2019 • NMST
3	27	at Texas-Rio Grande Valley	03/03/2018 • NMST
4	26	Georgia State	11/08/2024 • MSU
	26	at Chicago State	01/06/2018 • NMST
6	24	vs. Central Michigan	12/17/2024 • MSU
6	24 24	vs. Central Michigan Chicago State	12/17/2024 • MSU 01/09/2020 • NMST
8		•	
	24	Chicago State	01/09/2020 • NMST
	24	Chicago State [11] TCU • Texas Christian	01/09/2020 • NMST 01/28/2023 • MSU

STEALS • ALL GAMES

RANK	STL	OPPONENT	DATE • SCHOOL
1	17	[7] Texas A&M	02/18/2025 • MSU
	17	West Georgia	11/04/2024 • MSU
3	15	at [21] Memphis	12/21/2024 • MSU
	15	Georgia State	11/08/2024 • MSU
	15	at Missouri	02/10/2024 • MSU
	15	Bethune-Cookman	12/31/2023 • MSU
	15	Northern New Mexico	12/29/2019 • NMST
8	14	South Dakota	11/17/2022 • MSU
	14	Arkansas-Pine Bluff	11/13/2022 • MSU
10	13	Texas A&M-Corpus Christi	11/07/2022 • MSU

BLOCKS • ALL GAMES

DLUCK	3 · ALL	GAMES	
RANK	BLK	OPPONENT	DATE • SCHOOL
1	11	at Drake	11/15/2014 • BG
2	10	South Carolina	01/04/2025 • MSU
3	9	UT Martin	11/11/2023 • MSU
4	8	Georgia State	11/08/2024 • MSU
	8	Omaha	11/28/2022 • MSU
	8	Northern New Mexico	01/30/2018 • NMST
	8	vs. Illinois	12/16/2017 • NMST
8	7	LSU	03/01/2025 • MSU
	7	at [19] Ole Miss	02/15/2025 • MSU
	7	[4] Alabama	01/29/2025 • MSU
	7	at South Carolina	01/25/2025 • MSU
	7	vs. Utah	11/17/2024 • MSU
	7	Alabama	01/13/2024 • MSU
	7	[11] TCU • Texas Christian	01/28/2023 • MSU
	7	Texas A&M-Corpus Christi	11/07/2022 • MSU
	7	Stephen F. Austin • SFA	03/02/2022 • NMST
	7	Tarleton State	01/13/2022 • NMST
	7	at Loyola Marymount	12/11/2021 • NMST
	7	vs. Washington State	12/07/2019 • NMST
	7	Wright State	11/19/2014 • BG

TURNOVERS COMMITTED • FEWEST • ALL GAMES

RANK	TO	OPPONENT	DATE • SCHOOL
1	2	at Arkansas	03/08/2025 • MSU
2	3	vs. North Texas	12/17/2023 • MSU
3	5	vs. Central Michigan	12/17/2024 • MSU
	5	vs. Utah Valley State	02/19/2021 • NMST
	5	at Ball State	02/14/2015 • BG
6	6	[6] Kentucky	01/11/2025 • MSU
	6	vs. Butler	11/29/2024 • MSU
	6	vs. Utah	11/23/2022 • MSU
	6	South Dakota	11/17/2022 • MSU
	6	Cal Baptist	03/09/2019 • NMST
	6	Saint Mary's	11/14/2018 • NMST
	6	Seattle U	01/18/2018 • NMST
	6	at UC Irvine	12/28/2017 • NMST
	6 6 6 6	vs. Utah South Dakota Cal Baptist Saint Mary's Seattle U	11/23/2022 • MSU 11/17/2022 • MSU 03/09/2019 • NMST 11/14/2018 • NMST 01/18/2018 • NMST

TURNOVERS COMMITTED • MOST • ALL GAMES

RANK	TO	OPPONENT	DATE • SCHOOL
1	26	at Loyola Marymount	12/11/2021 • NMST
2	24	Northern New Mexico	01/30/2018 • NMST
	24	at Central Michigan	02/04/2015 • BG
4	22	at New Mexico	12/14/2019 • NMST
5	21	at Texas-El Paso • UTEP	11/30/2017 • NMST
6	20	vs. Florida	03/09/2023 • MSU
	20	at [19] Arizona	11/17/2019 • NMST
	20	vs. Chicago State	03/08/2018 • NMST
	20	Cleveland State	12/13/2014 • BG

TURNOVERS FORCED • ALL GAMES

RANK	T0	OPPONENT	DATE • SCHOOL
1	24	Prairie View A&M	12/03/2017 • NMST
2	22	Northern New Mexico	12/29/2019 • NMST
	22	at Texas-El Paso • UTEP	11/28/2018 • NMST
4	21	Texas A&M-Corpus Christi	11/07/2022 • MSU
	21	Northern New Mexico	12/18/2021 • NMST
	21	Chicago State	02/02/2019 • NMST
7	20	West Georgia	11/04/2024 • MSU
	20	at Missouri	02/10/2024 • MSU
	20	North Alabama	11/14/2023 • MSU
	20	at [21] Auburn	01/14/2023 • MSU
	20	vs. Jackson State	12/14/2022 • MSU
	20	vs. Colorado State	11/25/2019 • NMST
	20	Eastern New Mexico	11/21/2018 • NMST
	20	Northern New Mexico	01/30/2018 • NMST

OINTS	SCORED •	ALL GAMES			RANK	20+ PTS	PLAYER	SEASON	SCH
ANK	PTS	PLAYER	OPPONENT	DATE • SCHOOL		1	Trevelin Oueen	2018-19	New Mexico
	41	Teddy Allen	Abilene Christian • ACU	01/15/2022 • NMST		1	Eli Chuha	2017-18	New Mexico
	38	Josh Hubbard	[4] Alabama	01/25/2025 • MSU		1	Jemerrio Jones	2017-18	New Mexico
	37	Teddy Allen	vs. [21] Connecticut • NCAA	03/17/2022 • NMST		1	Jehvon Clarke	2014-15	Bowling (
	34	Josh Hubbard	[16] Kentucky	02/27/2024 • MSU		•	Jenvon clarice	2011 13	Doming
	34	Zach Lofton	Texas-Rio Grande Valley • UTRGV	02/03/2018 • NMST	POINT	SCORED.	BENCH • ALL GAMES		
	33	Teddy Allen	Seattle U	02/05/2022 • NMST	RANK	PTS	PLAYER	OPPONENT	DATE • SC
	32	Josh Hubbard	at LSU			29	Josh Hubbard	vs. Northwestern	
				02/24/2024 • MSU	1				11/19/2023
	31	Teddy Allen	New Mexico	11/30/2021 • NMST	2	27	Trevelin Queen	vs. Grand Canyon • WAC-T	03/16/2019 •
	31	A.J. Harris	at New Mexico	11/17/2018 • NMST	3	26	Josh Hubbard	at Florida	01/24/2024
	31	Zach Lofton	vs. Seattle U • WAC-T	03/09/2018 • NMST		26	Teddy Allen	at Stephen F. Austin • SFA	01/22/2022 •
	30	Josh Hubbard	LSU	03/01/2025 • MSU	5	25	Josh Hubbard	[5] Tennessee	01/10/2024
	30	Teddy Allen	at Grand Canyon	02/19/2022 • NMST	6	24	Tolu Smith III	Ole Miss	02/21/2024
	30	Zach Lofton	Colorado State	11/22/2017 • NMST		24	Eli Chuha	Colorado State	11/22/2017 •
					8	22	Riley Kugel	Bethune-Cookman	12/30/2024
	SCORED •	MISSISSIPPI STATE GA	AMES			22	Josh Hubbard	vs. Tulane	12/09/2023
NK	PTS	PLAYER	OPPONENT	DATE • SCHOOL		22	Josh Hubbard	UT Martin	11/11/2023
	38	Josh Hubbard	[4] Alabama	01/25/2025 • MSU		22	Terrell Brown	at Cal Baptist	01/03/2019 •
	34	Josh Hubbard	[16] Kentucky	02/27/2024 • MSU	12	21	Riley Kugel	[21] Ole Miss	01/18/2025
	32	Josh Hubbard	at LSU	02/24/2024 • MSU		21	Claudell Harris Jr.	Prairie View A&M	12/08/2024
	30	Josh Hubbard	LSU	03/01/2025 • MSU		21	Sir'Jabari Rice	vs. Colorado State	11/25/2019 •
	29	Josh Hubbard	vs. Northwestern	11/19/2023 • MSU		21	Keyon Jones	Cal State Northridge	12/19/2018 •
	28	Josh Hubbard	[17] South Carolina	03/09/2024 • MSU		21	Sir'Jabari Rice	Western New Mexico	11/05/2019 •
	28 28	Tolu Smith III	vs. Florida • SEC-T		18	20	KeShawn Murphy		12/04/2024
				03/09/2023 • MSU	10			[18] Pitt	
	27	Tolu Smith III	at Vanderbilt	03/04/2023 • MSU		20	Claudell Harris Jr.	West Georgia	11/04/2024
	27	Tolu Smith III	[11] TCU • Texas Christian	01/28/2023 • MSU		20	Shakeel Moore	[9] Tennessee	01/17/2023
	26	Josh Hubbard	vs. LSU • SEC-T	03/12/2025 • MSU		20	Ivan Aurrecoechea	Texas-Rio Grande Valley • UTRGV	02/23/2019 •
	26	Josh Hubbard	West Georgia	11/04/2024 • MSU		20	Ivan Aurrecoechea	Northern Colorado	12/17/2018 •
	26	Josh Hubbard	at Florida	01/24/2024 • MSU		20	Terrell Brown	at New Mexico	11/17/2018 •
	26	Tolu Smith III	at [8] Kentucky	01/17/2024 • MSU					
	26	Tolu Smith III	vs. Akron	11/11/2022 • MSU	20+ PC	INTS SCOR	RED • BENCH • SEASON		
						20+ PTS	PLAYER	SEASON	sc
+ P0	INTS SCOR	ED • SEASON			1	5	Josh Hubbard	2023-24	Mississippi
	0+ PTS	PLAYER	SEASON	SCH00L	2	2	Claudell Harris Jr.	2024-25	Mississippi
IVIN J	5		2021-22	New Mexico State	_	2		2024-25	Mississippi
		Teddy Allen					Riley Kugel		
	3	Zach Lofton	2017-18	New Mexico State		2	Sir'Jabari Rice	2019-20	New Mexico
	2	Josh Hubbard	2024-25	Mississippi State		2	Terrell Brown	2018-19	New Mexico
	2	Josh Hubbard	2023-24	Mississippi State		2	Ivan Aurrecoechea	2018-19	New Mexico
	1	A.J. Harris	2018-19	New Mexico State	7	1	KeShawn Murphy	2024-25	Mississippi
						1	Tolu Smith III	2023-24	Mississipp
+ P0	INTS SCOR	RED • SEASON				1	Shakeel Moore	2022-23	Mississipp
NK 2	0+ PTS	PLAYER	SEASON	SCHOOL		1	Teddy Allen	2021-22	New Mexico
	17	Teddy Allen	2021-22	New Mexico State		1	Trevelin Queen	2018-19	New Mexico
	16	Zach Lofton	2017-18	New Mexico State		1	Keyon Jones	2018-18	New Mexico
	13	Josh Hubbard	2024-25	Mississippi State		1	Eli Chuha	2017-18	New Mexico
	13	Josh Hubbard	2023-24	Mississippi State		•	LII CII CII	2017 10	THE THE MEAN
	9	Tolu Smith III	2022-23	Mississippi State	EIEI D	OALS MAD	DE • ALL GAMES		
								ODDONENT	DATE CO
	6	Tolu Smith III	2023-24	Mississippi State	RANK	FGM	PLAYER	OPPONENT	DATE • SC
	6	Richaun Holmes	2014-15	Bowling Green	1	14	Josh Hubbard	[4] Alabama	01/25/2025
	5	Sir'Jabari Rice	2019-20	New Mexico State	2	13	Teddy Allen	Abilene Christian • ACU	01/15/2022 •
	4	Sir'Jabari Rice	2021-22	New Mexico State	3	12	Jemerrio Jones	Grand Canyon	02/10/2018 •
	4	Ivan Aurrecoechea	2018-19	New Mexico State		12	Zach Lofton	Colorado State	11/22/2017 •
	3	Riley Kugel	2024-25	Mississippi State	5	11	Josh Hubbard	[16] Kentucky	02/27/2024
	3	Shakeel Moore	2022-23	Mississippi State		11	Tolu Smith III	at [8] Kentucky	01/17/2024
	3	Sir'Jabari Rice	2020-21	New Mexico State		11	Tolu Smith III	[11] TCU • Texas Christian	01/28/2023
	3	Ivan Aurrecoechea	2019-20	New Mexico State		11	Tolu Smith III	vs. Akron	11/11/2022
	3	Trevelin Oueen	2019-20	New Mexico State		11	Zach Lofton	Eastern New Mexico	12/12/2017 •
	3					11	Richaun Holmes	Kent State	
		Anthony Henderson	2014-15	Bowling Green	11				03/03/201
	2	Claudell Harris Jr.	2024-25	Mississippi State	11	10	Riley Kugel	Bethune-Cookman	12/30/2024
	2	Donnie Tillman	2020-21	New Mexico State		10	Josh Hubbard	West Georgia	11/04/2024
	2	Terrell Brown	2018-19	New Mexico State		10	Teddy Allen	vs. [21] Connecticut • NCAA	03/17/2022 •
	2	Eli Chuha	2018-19	New Mexico State		10	Teddy Allen	at Grand Canyon	02/19/2022 •
	2	JoJo Zamora	2018-19	New Mexico State		10	Teddy Allen	at Utah Valley	02/12/2022 •
	2	A.J. Harris	2018-19	New Mexico State		10	Teddy Allen	at New Mexico	12/06/2021 •
	1	KeShawn Murphy	2024-25	Mississippi State		10	Donnie Tillman	vs. Indiana State	11/21/2021 •
	1	Trey Fort	2023-24	• • • • • • • • • • • • • • • • • • • •			Ivan Aurrecoechea	Northern Colorado	
		,		Mississippi State		10 10			12/17/2018 •
	1	Marchelus Avery	2021-22	New Mexico State		10	Zach Lofton	at Seattle U	02/17/2018 •
	1	Johnny McCants	2021-22	New Mexico State		10	Zach Lofton	Texas-Rio Grande Valley • UTRGV	02/03/2018 •
	1	Donnie Tillman	2021-22	New Mexico State		10	Zach Lofton	vs. Southern Cal • USC	12/25/2017 •
	1	Clayton Henry	2020-21	New Mexico State		10	Zach Lofton	vs. Illinois	12/16/2017 •
	1	Wilfried Likayi	2020-21	New Mexico State		10	Richaun Holmes	at Detroit • Mercy	11/30/201
	1	C.J. Bobbitt	2018-19	New Mexico State				· · · · · ·	
		Kovon Jones	2019 10	Now Movico State					

CHRIS JANS RECORDS • PLAYER • ALL GAMES

1

Keyon Jones

2018-19

New Mexico State

CHRIS JANS RECORDS • PLAYER • ALL GAMES

FIELD	GOAL ATTEN	IPTS • ALL GAMES			3-P0I	NT FIELD GO	AL PERCENTAGE • ALL	GAMES • MIN • 4 FGM	
RANI		PLAYER	OPPONENT	DATE • SCHOOL		3FG%	PLAYER	OPPONENT	DATE
1	28	Josh Hubbard	[4] Alabama	01/25/2025 • MSU	1	100.0 • 6-6	JoJo Zamora	New Mexico	12/04/2018 • NMST
2	25	Josh Hubbard	at Florida	01/24/2024 • MSU		100.0 • 6-6	A.J. Harris	at New Mexico	11/17/2018 • NMST
3	24	Josh Hubbard	[16] Kentucky	02/27/2024 • MSU	3	100.0 • 5-5	Anthony Henderson	at Buffalo	03/06/2015 • BG
4	24	Teddy Allen	vs. [21] Connecticut • NCAA	03/17/2022 • NMST	•	100.0 • 5-5	Spencer Parker	Western Michigan	02/10/2015 • BG
5	23	Josh Hubbard	at Texas A&M	03/06/2024 • MSU	5	100.0 • 4-4	Shakeel Moore	at Missouri	02/10/2024 • MSU
6	22	Josh Hubbard	vs. [21] Missouri • SEC-T	03/13/2025 • MSU	,	100.0 • 4-4	Virshon Cotton	Stephen F. Austin • SFA	03/02/2022 • NMST
٠	22	Josh Hubbard	at [6] Alabama	02/25/2025 • MSU		100.0 • 4-4	Johnny McCants	at Cal State Bakersfield	02/29/2020 • NMST
	22	Zach Lofton	at Seattle U	02/17/2018 • NMST		100.0 • 4-4	Gabe Hadley	at Chicago State	01/06/2018 • NMST
9	21	Teddy Allen	at Grand Canyon	02/19/2022 • NMST		100.0 • 4-4	Zach Denny	Wright State	11/19/2014 • BG
9	21	Teddy Allen	at New Mexico	12/06/2021 • NMST		100.0 • 4-4	Zacii Deliliy	wilgin state	11/13/2014 • DG
	21	Jemerrio Jones	Grand Canyon		EDEE .	TUDOWS MA	DE • ALL GAMES		
	21	Jennenno Jones	diana Canyon	02/10/2018 • NMST			PLAYER	ODDONENT	DATE
	COAL DEDCE	NTACE ALL CAMES	MIN FECH		RANK			OPPONENT	DATE
		NTAGE • ALL GAMES •		DATE COURSE	1 2	13	Teddy Allen	vs. [21] Connecticut • NCAA	03/17/2022 • NMST
RANI		PLAYER	OPPONENT	DATE · SCHOOL	2	12	Teddy Allen	vs. Grand Canyon • WAC-T	03/11/2022 • NMST
1	100.0 • 7-7	Cameron Matthews	vs. [5] Tennessee • SEC-T	03/15/2024 • MSU		12	Teddy Allen	Seattle U	02/05/2022 • NMST
	100.0 • 7-7	Johnny McCants	Grand Canyon	02/01/2020 • NMST		12	Teddy Allen	Grand Canyon	01/29/2022 • NMST
3	100.0 • 6-6	Cameron Matthews	Nicholls	11/24/2023 • MSU		12	Teddy Allen	New Mexico	11/30/2022 • NMST
	100.0 • 6-6	Cameron Matthews	South Dakota	11/17/2022 • MSU	6	11	Josh Hubbard	at [1] Auburn	01/14/2025 • MSU
5	100.0 • 5-5	Michael Nwoko	at Georgia	02/08/2025 • MSU		11	Dashawn Davis	at [21] Auburn	01/14/2023 • MSU
	100.0 • 5-5	Tolu Smith III	Bethune-Cookman	12/31/2023 • MSU		11	Terrell Brown	at Cal Baptist	01/03/2019 • NMST
	100.0 • 5-5	Shakeel Moore	Murray State	12/13/2023 • MSU		11	Zach Lofton	vs. Seattle U • WAC-T	03/09/2018 • NMST
	100.0 • 5-5	Johnny McCants	at Kansas City • UMKC	02/28/2019 • NMST		11	Ivan Aurrecoechea	New Mexico	12/04/2018 • NMST
	100.0 • 5-5	Ivan Aurrecoechea	at New Mexico	12/14/2019 • NMST	11	10	Josh Hubbard	LSU	03/01/2025 • MSU
	100.0 • 5-5	Eli Chuha	vs. Chicago State • WAC-T	03/14/2019 • NMST		10	Josh Hubbard	[7] Texas A&M	02/18/2025 • MSU
	100.0 • 5-5	Eli Chuha	vs. Washington State	12/23/2018 • NMST		10	Josh Hubbard	[17] South Carolina	03/09/2024 • MSU
12	90.0 • 9-10	JoJo Zamora	New Mexico	12/04/2018 • NMST		10	Tolu Smith III	vs. Florida • SEC-T	03/09/2023 • MSU
						10	Teddy Allen	Cal Baptist	02/03/2022 • NMST
3-P0	INT FIELD GO	ALS MADE • ALL GAME	S				,		
RANI	(3FGM	PLAYER	OPPONENT	DATE • SCHOOL	FREE	THROW ATTE	MPTS • ALL GAMES		
1	7	Josh Hubbard	[16] Kentucky	02/27/2024 • MSU	RANK		PLAYER	OPPONENT	DATE
•	7	Teddy Allen	at Stephen F. Austin • SFA	01/22/2022 • NMST	1	17	Tolu Smith III	vs. Florida • SEC-T	03/09/2023 • MSU
	7	Keyon Jones	Cal State Northridge	12/19/2018 • NMST	2	15	Tolu Smith III	Ole Miss	02/21/2024 • MSU
	7	Zach Lofton	Texas-Rio Grande Valley	02/03/2018 • NMST	2	15	Tolu Smith III	at Vanderbilt	03/04/2023 • MSU
	7	Zach Lofton	Utah Valley	01/20/2018 • NMST		15	Tolu Smith III	No. 8 Alabama	12/28/2022 • MSU
6	6	Josh Hubbard	vs. LSU • SEC-T	03/12/2025 • MSU		15	Zach Lofton	vs. Seattle U • WAC-T	03/09/2018 • NMST
0	6	Josh Hubbard	[20] Missouri	02/01/2025 • MSU		15	Ivan Aurrecoechea	New Mexico	
					7				12/04/2018 • NMST
	6	Josh Hubbard	[4] Alabama	01/25/2025 • MSU	7	14	Tolu Smith III Terrell Brown	Mississippi Valley State	12/03/2022 • MSU
	6	Claudell Harris Jr.	West Georgia	11/04/2024 • MSU	9	14		at Cal State Bakersfield	02/07/2019 • NMST
	6	Josh Hubbard	West Georgia	11/04/2024 • MSU	9	13	Tolu Smith III	at [24] Alabama	02/03/2024 • MSU
	6	Josh Hubbard	at [11] Auburn	03/02/2024 • MSU		13	Tolu Smith III	Vanderbilt	01/20/2024 • MSU
	6	Josh Hubbard	at LSU	02/24/2024 • MSU		13	Dashawn Davis	at [21] Auburn	01/14/2023 • MSU
	6	Dashawn Davis	vs. Utah	11/23/2022 • MSU		13	Teddy Allen	vs. [21] Connecticut • NCAA	03/17/2022 • NMST
	6	Teddy Allen	Abilene Christian • ACU	01/15/2022 • NMST		13	Teddy Allen	Seattle U	02/05/2022 • NMST
	6	Trevelin Queen	vs. Grand Canyon • WAC-T	03/16/2019 • NMST		13	Ivan Aurrecoechea	Arkansas-Pine Bluff	12/18/2019 • NMST
	6	A.J. Harris	at New Mexico	11/17/2018 • NMST					
	6	JoJo Zamora	vs. Washington State	12/23/2018 • NMST			CENTAGE • ALL GAMES		
	6	JoJo Zamora	New Mexico	12/04/2018 • NMST	RANK	FT%	PLAYER	OPPONENT	DATE
	6	Zach Lofton	vs. Seattle U • WAC-T	03/09/2018 • NMST		100.0 • 13-13	Teddy Allen	vs. [21] Connecticut • NCAA	03/17/2022 • NMST
	6	Keyon Jones	vs. Chicago State • WAC-T	03/08/2018 • NMST	2 1	100.0 • 12-12	Teddy Allen	vs. Grand Canyon • WAC-T	03/11/2022 • NMST
	6	Zach Lofton	at Seattle U	02/17/2018 • NMST	1	100.0 • 12-12	Teddy Allen	Grand Canyon	01/29/2022 • NMST
	6	Zach Lofton	vs. Southern Cal • USC	12/25/2017 • NMST	_ 1	100.0 • 12-12	Teddy Allen	New Mexico	11/30/2021 • NMST
					5 1	100.0 • 11-11	Terrell Brown	at Cal Baptist	01/03/2019 • NMST
3-P0	INT FIELD GO	AL ATTEMPTS • ALL GA	MES		6 1	100.0 • 10-10	Zach Lofton	at Grand Canyon	01/11/2019 • NMST
RANI	(3FGM	PLAYER	OPPONENT	DATE • SCHOOL		92.3 • 12-13	Teddy Allen	Seattle U	02/05/2022 • NMST
1	18	Josh Hubbard	at Texas A&M	03/06/2024 • MSU					
2	17	Josh Hubbard	at Florida	01/24/2024 • MSU	REBO	UNDS • ALL G	AMES		
3	15	Josh Hubbard	[4] Alabama	01/25/2025 • MSU	RANK		PLAYER	OPPONENT	DATE
4	14	Josh Hubbard	vs. [21] Missouri • SEC-T	03/13/2025 • MSU	1	23	Jemerrio Jones	Kansas City • UMKC	02/24/2018 • NMST
7	14	Josh Hubbard	[16] Kentucky	02/27/2024 • MSU	2	22	Jemerrio Jones	vs. Seattle U • WAC-T	03/09/2018 • NMST
			Utah Valley		3		Jemerrio Jones		
7	14	Teddy Allen		03/05/2022 • NMST	J	20		Grand Canyon	02/10/2018 • NMST
7	13	Zach Lofton	Utah Valley	01/20/2018 • NMST		20	Jemerrio Jones	Cal State Bakersfield	02/08/2018 • NMST
8	12	Josh Hubbard	vs. LSU • SEC-T	03/12/2025 • MSU		20	Jemerrio Jones	Texas-Rio Grande Valley	02/03/2018 • NMST
	12	Josh Hubbard	at [6] Alabama	02/25/2025 • MSU	6	19	Jemerrio Jones	vs. Grand Canyon • WAC-T	03/10/2018 • NMST
	12	Josh Hubbard	at [6] Tennessee	01/21/2025 • MSU		19	Jemerrio Jones	East Central	11/10/2017 • NMST
	12	Josh Hubbard	vs. Central Michigan	12/17/2024 • MSU	8	18	Jimmy Bell Jr.	vs. Rutgers	12/23/2023 • MSU
	12	Josh Hubbard	[18] Pitt	12/04/2024 • MSU		18	Johnny McCants	Seattle U	02/13/2020 • NMST
	12	Josh Hubbard	at LSU	02/24/2024 • MSU		18	Richaun Holmes	at Detroit • Mercy	11/30/2014 • BG
	12	Zach Lofton	Texas-Rio Grande Valley	02/03/2018 • NMST	11	17	Donnie Tillman	at Cal State Northridge	12/28/2020 • NMST
	12	Zach Lofton	at Seattle U	02/17/2018 • NMST	12	16	Tolu Smith III	vs. Utah	11/23/2022 • MSU
						16	Tolu Smith III	vs. Marquette	11/21/2022 • MSU
						16	Johnny McCants	at Cal Baptist	01/03/2019 • NMST
						16	Jemerrio Jones	Northern New Mexico	01/30/2018 • NMST

CHRIS JANS RECORDS • PLAYER • ALL GAMES

	DS • ALL G	AMES			15+PTC	15+REB	GMS		
	REB	PLAYER	OPPONENT	DATE	PTS • REI		PLAYER	OPPONENT	DATE • SCHOOL
	16	Jemerrio Jones	at Chicago State	01/06/2018 • NMST	18 • 17		Jimmy Bell Jr.	vs. Rutgers	12/23/2023 • MSU
	16	Jemerrio Jones	New Mexico	11/17/2017 • NMST	15 • 19		Jemerrio Jones	vs. Grand Canyon • WAC-T	03/10/2018 • NMST
18	15	D.J. Jeffries	No. 8 Alabama	12/28/2022 • MSU	15 • 23		Jemerrio Jones	Kansas City • UMKC	02/24/2018 • NMST
	15	Will McNair Jr.	vs. Indiana State	11/21/2021 • NMST	18 • 16		Jemerrio Jones	at Chicago State	01/06/2018 • NMST
	15	Jemerrio Jones	vs. Chicago State • WAC-T	03/08/2018 • NMST	19 • 19		Jemerrio Jones	East Central	11/10/2017 • NMST
	15	Jemerrio Jones	at Kansas City • UMKC	01/27/2018 • NMST					
	15	Jemerrio Jones	at Grand Canyon	01/11/2018 • NMST	20+PTS	10+REB	GMS		
			,		PTS • RE	В	PLAYER	OPPONENT	DATE • SCHOOL
ASSISTS	• ALL GAN	IES			21 • 10		Tolu Smith III	[16] Kentucky	02/27/2024 • MSU
RANK	ASST	PLAYER	OPPONENT	DATE	25 • 11		Tolu Smith III	Vanderbilt	01/20/2024 • MSU
1	11	Jemerrio Jones	Eastern New Mexico	12/12/2017 • NMST	28 • 12		Tolu Smith III	vs. Florida • SEC-T	03/09/2023 • MSU
2	9	Shunn Buchanan	Chicago State	01/09/2020 • NMST	27 • 11		Tolu Smith III	at Vanderbilt	03/04/2023 • MSU
	9	A.J. Harris	vs. Grand Canyon • WAC-T	03/16/2019 • NMST	25 • 12		Tolu Smith III	Missouri	02/04/2023 • MSU
4	8	Cameron Matthews	at SMU • Southern Methodist	11/22/2024 • MSU	27 • 13		Tolu Smith III	[11] TCU • Texas Christian	01/28/2023 • MSU
	8	Dashawn Davis	Georgia	02/07/2024 • MSU	20 • 10		Tolu Smith III	at [21] Auburn	01/14/2023 • MSU
	8	Dashawn Davis	vs. Florida • SEC-T	03/09/2023 • MSU	20 • 10		Johnny McCants	Stephen F. Austin • SFA	03/02/2022 • NMST
	8	Teddy Allen	Northern New Mexico	12/18/2021 • NMST	30 • 10		Teddy Allen	at Grand Canyon	02/19/2022 • NMST
	8	Sir'Jabari Rice	New Mexico	11/30/2021 • NMST	20 • 10		Teddy Allen	at Utah Tech	02/16/2022 • NMST
	8	Sir'Jabari Rice	vs. Davidson	11/18/2021 • NMST	24 • 11		Teddy Allen	at Utah Valley	02/12/2022 • NMST
	8	Trevelin Queen	Northern New Mexico	12/29/2019 • NMST	33 • 11		Teddy Allen	Seattle U	02/05/2022 • NMST
	8	Trevelin Queen	at New Mexico	12/14/2019 • NMST	28 • 12		Teddy Allen	Grand Canyon	01/29/2022 • NMST
	8	Shunn Buchanan	Cal State Bakersfield	01/12/2019 • NMST	20 • 11		Teddy Allen	at New Mexico	12/06/2021 • NMST
	8	Shunn Buchanan	vs. Chicago State • WAC-T	03/08/2018 • NMST	21 • 10		Eli Chuha	Utah Valley	02/14/2019 • NMST
	8	A.J. Harris	at Chicago State	01/06/2018 • NMST	20 • 14		Eli Chuha	at Utah Valley	01/19/2019 • NMST
	8	Jemerrio Jones	vs. Southern California • USC	12/25/2017 • NMST	20 • 11		Ivan Aurrecoechea	Grand Canyon	01/10/2019 • NMST
	8	David Joseph	Alabama A&M	12/06/2014 • BG	20 • 10		Ivan Aurrecoechea	Northern Colorado	12/17/2018 • NMST
		burna sosepii	The second record	12/00/2011 00	23 • 11		Ivan Aurrecoechea	New Mexico	12/04/2018 • NMST
STEALS.	ALL GAM	ES			26 • 12		Zach Lofton	at Seattle U	02/17/2018 • NMST
RANK	STL	PLAYER	OPPONENT	DATE • SCHOOL	27 • 20		Jemerrio Jones	Grand Canyon	02/10/2018 • NMST
1	7	Cameron Matthews	at Missouri	02/10/2024 • MSU	21 • 12		Richaun Holmes	Miami • Ohio	02/18/2015 • BG
	7	Trevelin Queen	Northern New Mexico	12/29/2019 • NMST	26 • 18		Richaun Holmes	at Detroit • Mercy	11/30/2014 • BG
3	6	Cameron Matthews	[7] Texas A&M	02/18/2025 • MSU	20 · DTC	10 · DED	CAMPS STACON		
•	6	Cameron Matthews	[6] Kentucky	01/11/2025 • MSU			GAMES • SEASON	CEACON	ccuon
	6	Cameron Matthews	Bethune-Cookman	12/31/2023 • MSU	RANK 2		PLAYER	SEASON	SCHOOL
	6	Terrell Brown	vs. Drake	12/22/2018 • NMST	1 2	6	Teddy Allen	2021-22	New Mexico State
7	5	Cameron Matthews	Bethune-Cookman	12/30/2024 • MSU	3	3	Tolu Smith III	2022-23	Mississippi State
•	5	Claudell Harris Jr.	at [21] Memphis	12/21/2024 • MSU	4		Ivan Aurrecoechea	2018-19	New Mexico State
	5	Dashawn Davis	vs. LSU • SEC-T	03/14/2024 • MSU	4	2	Tolu Smith III Eli Chuha	2023-24	Mississippi State New Mexico State
	5	D.J. Jeffries	[5] Tennessee	01/10/2024 • MSU		2	Richaun Holmes	2018-19 2014-15	Bowling Green
	5	Cameron Matthews	vs. North Texas	12/17/2023 • MSU	7	1	Johnny McCants	2021-22	New Mexico State
	5	Dashawn Davis	vs. Tulane	12/09/2023 • MSU	/	1	Zach Lofton	2017-18	New Mexico State
	5	Cameron Matthews	North Alabama	11/14/2023 • MSU		1	Jemerrio Jones	2017-18	New Mexico State
	5	Cameron Matthews	LSU	02/08/2023 • MSU			Jennenno Jones	2017-10	INCM INICALCO STATE
	5	Cameron Matthews	vs. Jackson State	12/14/2022 • MSU	DOURI F	DOUBLES	. SEASON		
	5	Shakeel Moore	South Dakota	11/17/2022 • MSU	RANK	DD	PLAYER	SEASON	SCHOOL
	5	Clayton Henry	at Chicago State	02/26/2022 • NMST	1	21	Jemerrio Jones	2017-18	New Mexico State
	5	Johnny McCants	Utah Tech	02/16/2022 • NMST	2	12	Tolu Smith III	2022-23	Mississippi State
	5	Johnny McCants	at Utah Tech	03/06/2021 • NMST	3	9	Tolu Smith III	2023-24	Mississippi State
		Johnny McCants	at otali recii	03/00/2021 - 111131	4	7	Teddy Allen	2021-22	New Mexico State
RIOCKS	• ALL GAN	FC			5	6	Eli Chuha	2018-19	New Mexico State
RANK	BLK	PLAYER	OPPONENT	DATE • SCHOOL	6	5	KeShawn Murphy	2024-25	Mississippi State
1	6	Johnny McCants	Stephen F. Austin • SFA	03/02/2022 • NMST	_	5	Cameron Matthews	2023-24	Mississippi State
•	6	Trevelin Queen	Seattle U	02/16/2019 • NMST		5	Richaun Holmes	2014-15	Bowling Green
3	5	Cameron Matthews	Texas A&M - Corpus Christi	11/07/2022 • MSU	9	4	Johnny McCants	2021-22	New Mexico State
,	5	Richaun Holmes	Buffalo	02/21/2015 • BG		4	Ivan Aurrecoechea	2018-19	New Mexico State
	5	Richaun Holmes	Miami • Ohio	02/21/2015 • BG	11	3	Jimmy Bell Jr.	2023-24	Mississippi State
	5	Richaun Holmes	Ohio	01/10/2015 • BG	12	2	Cameron Matthews	2024-25	Mississippi State
	5	Richaun Holmes	at Detroit • Mercy	11/30/2014 • BG		2	Michael Nwoko	2024-25	Mississippi State
	5	Richaun Holmes	Wright State	11/19/2014 • BG		2	D.J. Jeffries	2022-23	Mississippi State
	5	Richaun Holmes	at Drake	11/15/2014 • BG		2	Will McNair Jr.	2021-22	New Mexico State
	J	raciaan nomites	ut Diant	11/13/2014 • 00		2	Sir'Jabari Rice	2021-22	New Mexico State
TRIPLE D	OUIRI E					2	Johnny McCants	2019-20	New Mexico State
PTS · RE		PLAYER	OPPONENT	DATE • SCHOOL		2	Sir'Jabari Rice	2019-20	New Mexico State
10 • 11 • 1		Jemerrio Jones	Eastern New Mexico	12/12/2017 • NMST		2	Zach Lofton	2017-18	New Mexico State
10 • 11 •	IV	יבווובווות יחווקי	LUSICIII INCW INICAILU	12/11/201/ • NIVIST		2	Zach Denny	2014-15	Bowling Green
	. 20.1 DED	CMS			21	1	RJ Melendez	2024-25	Mississippi State
20.⊥DT¢		PLAYER	OPPONENT	DATE • SCHOOL		1	D.J. Jeffries	2023-24	Mississippi State
20+PTS		ILMILK				1	Cameron Matthews	2022-23	Mississippi State
PTS • RE	В	lemerrio lones	Grand Canyon						
PTS • RE	В	Jemerrio Jones	Grand Canyon	02/10/2018 • NMST		1	Clayton Henry	2020-21	New Mexico State
	В	Jemerrio Jones	Grand Canyon	02/10/2018 • NIMIST		1 1	Clayton Henry Johnny McCants	2020-21 2020-21	New Mexico State New Mexico State
PTS • RE	Б	Jemerrio Jones	Grand Canyon	02/10/2018 • NMS1					

NO. 12 CLAUDELL HARRIS						
OPPONENT	GS	PTS	REB	ASST	BLK	STI
Johnson & Wales • NC		13	7	2	0	(
at Ole Miss		4	1	2	0	(
at Wake Forest		7	3	1	0	1
Bob Jones		10	9	1	0	(
at Georgia Tech		3	2	2	0	(
at Clemson		4	2	1	0	(
at Kennesaw State		12	6	3	0	•
Jacksonville		18	3	0	0	•
at Tarleton State		6	4	2	0	(
Tennessee State		7	3	4	0	
vs. Manhattan		13	5	3	0	3
vs. South Carolina State		18	5	2	0	(
Gardner-Webb		10	2	2	0	
at UNC Asheville		5	5	1	0	(
at Campbell		6	6	1	0	
Winthrop	•	18	7	2	1	
High Point	•	13	3	1	0	
at USC Upstate	•	11	8	1	0	
Presbyterian	•	0	9	0	0	
Hampton	•	2	2	2	0	(
at Radford	•	1	0	2	0	
Longwood		9	3	3	0	
Toccoa Falls	•	15	3	6	0	(
at North Carolina A&T		13	4	1	0	
at Gardner-Webb		20	2	1	0	
UNC Asheville		13	5	0	0	
USC Upstate		11	2	2	1	
at Presbyterian		18	7	2	0	(
at Winthrop		14	7	5	0	
vs. UNC Asheville		10	5	3	0	
vs. USC Upstate	•	15	2	3	0	
TOTALS	14	319	132	61	2	28

OPPONENT	GS	PTS	REB	ASST	BLK	STL
Toccoa Falls		26	5	2	1	0
at Ohio State		12	1	3	1	0
at Tulane	•	19	7	6	0	1
Bethune-Cookman		22	1	2	0	0
at Virginia Tech		17	7	4	0	0
The Citadel		19	6	1	1	2
at USF • South Florida	•	8	2	1	0	2
Kennesaw State	•	12	6	1	0	1
at Tennessee State	•	23	3	4	0	1
at Jacksonville	•	20	2	2	0	2
Kentucky Christian	•	10	9	3	0	0
at Gardner-Webb	•	13	3	1	0	2
USC Upstate	•	21	2	1	0	4
Longwood	•	20	1	2	0	0
at Presbyterian	•	16	3	0	0	2
High Point	•	34	7	4	1	1
at Radford	•	31	4	1	0	1
UNC Asheville	•	9	3	3	1	0
Campbell	•	22	2	1	0	0
at Winthrop		15	3	1	0	1
at Longwood	•	23	8	2	0	0
Gardner-Webb	•	13	4	2	0	1
at High Point	•	18	3	5	0	1
at USC Upstate	•	14	3	0	0	1
Radford	•	11	3	5	1	1
Winthrop		10	3	3	0	2
at UNC Ashville		16	3	2	0	0
Presbyterian	•	17	2	2	0	0
vs. High Point	•	20	4	1	0	1
vs. UNC Asheville	•	10	7	5	1	1
TOTALS	22	521	117	70	7	28

NO. 1 CLAUDELL HARRI					N COLL	
OPPONENT	GS	PTS	REB	ASST	BLK	STL
Fairfield	•	9	1	1	0	2
at The Citadel	•	12	2	1	0	2
Richmond	•	10	4	1	0	1
Harvard	•	19	2	3	0	0
vs. Colorado State	•	13	3	0	0	0
vs. Loyola • Chicago	•	9	4	0	0	3
at Vanderbilt	•	22	5	1	0	0
North Carolina State	•	14	5	1	0	0
Central Connecticut State	DNP					
Holy Cross		10	3	2	0	0
vs. St. John's		14	2	4	0	2
Lehigh	•	29	4	3	0	2
Wake Forest	•	15	5	5	0	1
at Georgia Tech	•	26	1	3	0	0
at Syracuse	•	16	2	0	0	1
at No. 21 Clemson	•	17	1	2	0	2
Notre Dame	•	5	4	2	0	2
No. 4 North Carolina	•	5	3	2	0	0
at Virginia Tech		14	4	2	0	1
at Notre Dame		9	2	2	0	2
Syracuse		19	4	2	0	0
FSU • Florida State		8	5	2	0	1
at No. 9 Duke	•	13	3	3	1	0
Louisville	•	20	1	2	0	0
Miami • Florida	•	15	9	3	0	2
at FSU • Florida State	•	7	4	5	0	0
at North Caorlina State	•	6	2	2	0	1
Virginia	•	8	1	2	0	0
PITT • Pittsburgh		4	4	3	0	0
at Miami • Florida	•	13	9	3	0	1
at Louisville	•	18	8	2	0	0
vs. Miami • Florida	•	12	6	3	1	0
vs. Clemson	•	27	5	0	0	1
vs. Virginia	•	14	4	3	0	0
at Providence	•	17	4	0	0	2
at UNLV	•	9	2	2	0	0
TOTALS	28	478	128	72	2	29

NO. O CLAUDELL HARRI OPPONENT	S JR. « GS	2024-2 PTS	25 • SR • REB	MISSIS ASST	SSIPPI S BLK	TA
West Georgia	45	20	1	3	0	_
Georgia State		10	0	3	0	
Southeastern Louisiana		8	2	2	0	
vs. Utah		5	2	3	0	
at SMU • Southern Method	list	10	0	0	0	
vs. UNLV	•	6	2	0	0	
vs. Butler		0	1	0	0	
No. 18 Pitt		10	2	1	0	
Prairie View A&M		21	4	0	1	
vs. McNeese		9	6	3	0	
vs. Central Michigan		19	4	1	0	
at No. 21 Memphis		6	8	3	0	
Bethune-Cookman		12	1	2	1	
South Carolina		17	9	2	0	
at Vanderbilt		13	7	0	0	
No. 6 Kentucky		13	2	0	0	
at No. 1 Auburn		11	2	1	0	
No. 21 Ole Miss	•	5	3	1	0	
at No. 6 Tennessee	•	8	3	1	0	
at South Carolina	•	11	2	2	0	
No. 4 Alabama	•	8	4	0	1	
No. 20 Missouri	•	6	4	1	0	
at Georgia		7	2	0	0	
No. 3 Florida	•	6	3	1	0	
at No. 19 Ole Miss		10	2	0	0	
No. 7 Texas A&M		15	4	1	0	
at Oklahoma		11	1	1	0	
at No. 6 Alabama		2	2	2	0	
LSU		5	2	1	1	
Texas		2	2	2	0	
at Arkansas		18	2	0	0	
vs. LSU		8	4	2	0	
vs. No. 21 Missouri		0	0	0	0	
vs. Baylor						
TOTALS	17	312	93	39	4	

OPPONENT	GS	PTS	REB	ASST	BLK	STL
Stony Brook		5	3	0	0	1
Kennesaw State		5	2	2	1	0
FAU • Florida Atlantic		1	3	2	0	1
at FSU • Florida State		0	2	0	0	0
vs. Xavier • Ohio		12	3	1	0	1
vs. Oregon State		10	0	2	1	0
vs. West Virginia		6	0	0	1	1
Florida A&M	•	6	2	1	0	1
Stetson	•	5	0	1	0	1
No. 5 Connecticut	•	13	2	0	1	1
vs. Ohio		5	2	1	0	1
vs. Oklahoma		2	1	0	0	1
at No. 20 Auburn	DNP					
Texas A&M		0	1	0	0	0
Georgia		8	1	0	1	1
at LSU		7	6	1	0	1
No. 20 Missouri		13	5	0	0	1
at Texas A&M		8	2	1	0	1
at Mississippi State		8	5	0	0	0
South Carolina	•	14	1	0	0	3
at No. 5 Kansas State	•	7	5	6	0	1
No. 2 Tennessee	•	4	6	0	0	0
at Kentucky	•	6	2	2	0	2
at No. 3 Alabama	•	15	6	0	0	1
Vanderbilt	•	18	4	1	0	0
Ole Miss	•	12	2	1	0	0
at Arkansas	•	17	2	1	0	0
Kentucky	•	24	2	2	0	1
at Vanderbilt	•	20	4	1	1	1
at Georgia	•	19	6	3	0	2
LSU	•	21	3	1	0	0
vs. Mississippi State	•	14	6	2	0	3
UCF • Central Florida	•	13	2	1	0	0
TOTALS	17	318	91	33	6	27

	• • •	3.0		33	•	
NO. 2 RILEY KUGEL • 20	23-24	• SO • F	LORID/	١		
OPPONENT	GS	PTS	REB	ASST	BLK	STL
Loyola • Maryland	•	23	3	4	1	6
vs. Virginia	•	14	4	1	0	1
Florida A&M	•	5	2	0	0	1
FSU • Florida State	•	10	5	2	0	0
vs. Pitt	•	5	2	6	0	2
vs. No. 13 Baylor	•	25	9	3	1	1
at Wake Forest	•	24	5	0	0	1
Merrimack	•	5	4	0	0	1
vs. Richmond	•	11	3	2	0	1
vs. East Carolina	•	2	6	2	0	0
vs. Michigan	•	4	3	3	2	2
Grambling	DNP					
Quinnipiac		10	4	1	0	0
No. 6 Kentucky		15	4	0	0	2
at Ole Miss		0	0	0	0	0
Arkansas		20	5	1	1	2
at No. 6 Tennessee		12	3	1	0	3
at Missouri		8	7	3	0	2
Mississippi State		4	0	0	0	0
Georgia		3	0	2	0	1
at No. 10 Kentucky		8	3	4	0	0
at Texas A&M		12	5	4	0	1
No. 12 Auburn		22	4	0	1	1
LSU		6	4	2	0	1
at Georgia		5	6	0	0	0
at No. 13 Alabama		0	1	0	0	0
Vanderbilt		2	1	0	0	0
Missouri		3	0	0	0	0
at No. 18 South Carolina		10	5	1	0	1
No. 16 Alabama		3	3	2	0	0
at Vanderbilt		8	2	3	0	1
vs. Georgia		8	7	1	1	1
vs. No. 19 Alabama		4	1	0	0	0
vs. Texas A&M	DNP					
vs. No. 12 Auburn	DNP					
vs. Colorado		11	4	0	1	3
TOTALS	11	302	115	48	8	35

NO. 2 RILEY KUGEL • 20						CT1	NO. 12 KESHAWN MUR					B1.1/		NO. 4 CAMERON MAT						
OPPONENT	GS	PTS	REB	ASST	BLK	STL	OPPONENT	GS	PTS	KFR	ASSI	BLK	SIL	OPPONENT	GS	PTS	REB	ASST	BLK	STL
West Georgia		2	<u>4</u> 1	1	0	0 1	vs. Arizona State	DNP						vs. Clemson	•	8	5	0	0	3
Georgia State		14		0	1		UT Martin	DNP						vs. Liberty	•	2	2	2	0	1
Southeastern Louisiana	•	3	2	1	0	1	North Alabama	DNP						Texas State	•	0	3	5	0	2
vs. Utah	l: . 4	12	6	1	0	1	vs. Washington State	DNP						North Texas	•	0	2	3	0	0
at SMU • Southern Method	list	13	6	1	0	1	vs. Northwestern	DNP						Jackson State	•	2	4	2	1	1
vs. UNLV		4	1	1	0	0	Nicholls		6	2	2	0	0	vs. Dayton	•	5	2	1	1	2
vs. Butler	•	22	3	1	0	2	at Georgia Tech	DND	0	0	0	0	0	Central Arkansas		5	2	2	1	0
No. 18 Pitt	•	5	4	4	0	2	Southern	DNP						Mississippi Valley State	2	2	3	3	0	1
Prairie View A&M	•	4	3	4	0	0	vs. Tulane		7	10	1	0	0	at Georgia		2	2	1	0	2
vs. McNeese	•	4	2	1	0	1	Murray State		4	0	1	0	0	Kentucky		2	4	1	0	2
vs. Central Michigan		9	3	2	0	0	vs. North Texas		18	3	2	1	0	No. 13 Missouri		4	3	0	1	0
at No. 21 Memphis		19	4	2	0	1	vs. Rutgers		2	1	0	0	0	at Vanderbilt		1	0	0	0	1
Bethune-Cookman		22	4	3	0	1	Bethune-Cookman		2	1	0	2	0	Texas A&M		5	3	1	1	0
South Carolina		12	2	1	0	0	at South Carolina		4	0	0	0	0	Florida		2	4	1	0	0
at Vanderbilt		0	1	0	0	1	No. 5 Tennessee	DNP						Ole Miss		0	0	2	0	1
No. 6 Kentucky		8	0	0	1	0	Alabama	DNP						at No. 18 Alabama		6	7	0	0	2
at No. 1 Auburn	DNP						at No. 8 Kentucky	DNP						at No. 18 Tennessee		4	2	0	1	1
No. 21 Ole Miss		21	3	2	1	2	Vanderbilt	DNP						lowa State		2	2	1	1	1
at No. 6 Tennessee		12	2	1	0	1	at Florida	DNP						at Arkansas		0	2	0	0	0
at South Carolina		15	2	1	0	2	No. 8 Auburn	DNP						at South Carolina		0	2	0	0	0
No. 4 Alabama		2	3	3	2	3	at Ole Miss	DNP						LSU	DNP	- 0		- 0	- 0	- 0
No. 20 Missouri		0	1	0	0	0	at No. 24 Alabama	DNP						Vanderbilt	DIVI	0	0	2	1	0
at Georgia		10	3	1	0	2	Georgia		10	4	1	0	0	at Ole Miss		0	3	0	0	0
No. 3 Florida		7	4	2	0	0	at Missouri		7	4	1	1	0							0
at No. 19 Ole Miss	•	11	3	3	0	4	Arkansas		4	7	1	0	0	South Carolina		0	3	0	0	
No. 7 Texas A&M	•	2	2	1	0	1	Ole Miss		12	5	1	0	1	No. 6 Alabama	DND	0	0	0	0	0
at Oklahoma	•	11	5	1	1	1	at LSU		11	9	1	1	1	at Texas A&M	DNP					
at No. 6 Alabama	•	4	3	0	0	1	No. 16 Kentucky		6	6	3	0	0	at Auburn		4	2	2	0	1
LSU	•	12	3	1	0	0	at No. 11 Auburn		2	3	0	1	1	vs. Kentucky		2	2	0	0	0
Texas	•	12	7	4	0	2	at Texas A&M		0	5	4	1	0	vs. No. 5 Alabama		0	1	1	0	0
at Arkansas	•	12	3	1	0	0	No. 17 South Carolina		0	0	0	0	0	vs. Saint Louis		2	6	2	0	2
vs. LSU	•	8	3	2	0	1	vs. LSU		2	0	0	1	0	vs. Richmond		2	2	0	0	0
vs. No. 21 Missouri	•	3	4	4	1	3	vs. No. 5 Tennessee		2	2	0	0	0	vs. Louisiana Tech	•	2	7	3	0	1
vs. Baylor							vs. No. 12 Auburn		0	1	0	0	0	vs. Memphis	•	19	6	3	0	1
TOTALS	14	295	97	50	7	35	vs. Michigan State		0	2	2	0	1	TOTALS	10	83	86	38	8	25
NO. 12 KESHAWN MUR	DUV						TOTALS	0	99	65	20	8	4	NO 4 CAMEDON MAT		2024	22 60			
					RIK	STI	NO. 3 KESHAWN MURP	HY • 20	024-25	• RS JR				NO. 4 CAMERON MAT	THEWS • GS			ASST	BLK	STL
OPPONENT	GS	PTS	REB	ASST	BLK 0	STL 1	NO. 3 KESHAWN MURP OPPONENT	HY • 20 GS	024-25 PTS	• RS JR REB	ASST	BLK	STL			PTS 7	22 • SU REB 14	ASST 4	BLK 2	STL 2
OPPONENT Texas A&M-Corpus Christ	GS	PTS 3	REB 0	ASST 0	0	1					ASST 4	BLK 2	STL	OPPONENT North Alabama	GS	PTS 7	REB 14	4	2	2
OPPONENT Texas A&M-Corpus Christ vs. Akron	GS	PTS 3 0	REB 0 1	0 0	0	1 0	OPPONENT	GS	PTS	REB				OPPONENT North Alabama Montana	GS •	PTS	REB 14 2	4 1	2	2
OPPONENT Texas A&M-Corpus Christ vs. Akron Arkansas-Pine Bluff	GS	9TS 3 0 0	0 1 1	0 0 1	0 0 1	1 0 0	OPPONENT West Georgia	GS •	PTS 6	REB 7	4	2	1	OPPONENT North Alabama Montana Detroit • Mercy	GS ·	PTS 7 11	REB 14 2 5	4 1 4	2	2 1 4
OPPONENT Texas A&M-Corpus Christ vs. Akron Arkansas-Pine Bluff South Dakota	GS ti	PTS 3 0	REB 0 1	0 0	0	1 0	OPPONENT West Georgia Georgia State	GS ·	PTS 6 8	REB 7 4	4	0	1 4	OPPONENT North Alabama Montana Detroit • Mercy Morehead State	• • • • • • • • • • • • • • • • • • •	7 11 7 0	REB 14 2 5 5	4 1 4 2	2 0 0	2 1 4
OPPONENT Texas A&M-Corpus Christ vs. Akron Arkansas-Pine Bluff South Dakota vs. Marquette	ds ti DNP	9TS 3 0 0	0 1 1	0 0 1	0 0 1	1 0 0	OPPONENT West Georgia Georgia State Southeastern Louisiana	• • • •	6 8 10	7 4 6	4 4 0	2 0 0	1 4 0	OPPONENT North Alabama Montana Detroit • Mercy Morehead State vs. Louisville	• • • • • • • • • • • • • • • • • • •	7 11 7 0 4	REB 14 2 5 7	4 1 4 2 1	2 0 0 0	2 1 4 1 0
OPPONENT Texas A&M-Corpus Christ vs. Akron Arkansas-Pine Bluff South Dakota vs. Marquette vs. Utah	GS ti	3 0 0 0	0 1 1 2	0 0 1 2	0 0 1 1	1 0 0 0	OPPONENT West Georgia Georgia State Southeastern Louisiana vs. Utah	• • • •	PTS 6 8 10 18	7 4 6 14	4 4 0 1	2 0 0 2	1 4 0 0	OPPONENT North Alabama Montana Detroit • Mercy Morehead State vs. Louisville vs. Richmond	• • • • • • • • • • • • • • • • • • •	7 11 7 0	REB 14 2 5 5 7 5	4 1 4 2 1	2 0 0 0 1	2 1 4 1 0 3
OPPONENT Texas A&M-Corpus Christ vs. Akron Arkansas-Pine Bluff South Dakota vs. Marquette vs. Utah Omaha	ds ti DNP	9TS 3 0 0 0 8	0 1 1 2	0 0 1 2	0 0 1 1 1	1 0 0 0	OPPONENT West Georgia Georgia State Southeastern Louisiana vs. Utah at SMU • Southern Method vs. UNLV	• • • •	PTS 6 8 10 18 16 14	7 4 6 14 7 13	4 4 0 1	2 0 0 2 3 1	1 4 0 0 2	OPPONENT North Alabama Montana Detroit • Mercy Morehead State vs. Louisville vs. Richmond Lamar	• • • • • • • • • • • • • • • • • • •	PTS 7 11 7 0 4 7	REB 14 2 5 5 7 5 3	4 1 4 2 1 1	2 0 0 0 1 1	2 1 4 1 0 3
OPPONENT Texas A&M-Corpus Christ vs. Akron Arkansas-Pine Bluff South Dakota vs. Marquette vs. Utah Omaha Mississippi Valley State	ti DNP DNP	PTS 3 0 0 0 0 8 2	0 1 1 2	0 0 1 2	0 0 1 1	1 0 0 0	OPPONENT West Georgia Georgia State Southeastern Louisiana vs. Utah at SMU • Southern Method	• • • •	PTS 6 8 10 18 16 14 6	7 4 6 14 7 13 12	4 0 1 1 4	2 0 0 2 3 1	1 4 0 0 2 1 0	OPPONENT North Alabama Montana Detroit • Mercy Morehead State vs. Louisville vs. Richmond Lamar Minnesota	GS	PTS 7 11 7 0 4 7 1 1 2	REB 14 2 5 5 7 5 3 1	4 1 4 2 1 1 1	2 0 0 0 1 1 0 0	1 4 1 0 3 1
OPPONENT Texas A&M-Corpus Christ vs. Akron Arkansas-Pine Bluff South Dakota vs. Marquette vs. Utah Omaha Mississippi Valley State at Minnesota	ds ti DNP	PTS 3 0 0 0 8 2	REB 0 1 1 2 4 5	0 0 1 2	0 0 1 1 1	1 0 0 0	OPPONENT West Georgia Georgia State Southeastern Louisiana vs. Utah at SMU - Southern Method vs. UNLV vs. Butler No. 18 Pitt	• • • •	PTS 6 8 10 18 16 14 6 20	7 4 6 14 7 13 12 7	4 4 0 1 1 4 1 0	2 0 0 2 3 1 0	1 4 0 0 2 1 0	OPPONENT North Alabama Montana Detroit • Mercy Morehead State vs. Louisville vs. Richmond Lamar Minnesota vs. Colorado State	GS	PTS 7 11 7 0 4 7	REB 14 2 5 5 7 5 3	4 1 4 2 1 1	2 0 0 0 1 1	2 1 4 1 0 3 1
OPPONENT Texas A&M-Corpus Christ vs. Akron Arkansas-Pine Bluff South Dakota vs. Marquette vs. Utah Omaha Mississippi Valley State at Minnesota vs. Jackson State	ti DNP DNP	PTS 3 0 0 0 2	REB 0 1 1 2 4 5	0 0 1 2 1 1	0 0 1 1 3 0	1 0 0 0 0	OPPONENT West Georgia Georgia State Southeastern Louisiana vs. Utah at SMU - Southern Method vs. UNLV vs. Butler No. 18 Pitt Prairie View A&M	• • • •	PTS 6 8 10 18 16 14 6 20	7 4 6 14 7 13 12 7	4 0 1 1 4	2 0 0 2 3 1	1 4 0 0 2 1 0	OPPONENT North Alabama Montana Detroit • Mercy Morehead State vs. Louisville vs. Richmond Lamar Minnesota vs. Colorado State Georgia State	GS	PTS 7 11 7 0 4 7 1 2 2	REB 14 2 5 5 7 5 3 1 3	4 1 4 2 1 1 1 1 0	2 0 0 0 1 1 0 0	2 1 4 1 0 3 1 1
OPPONENT Texas A&M-Corpus Christ vs. Akron Arkansas-Pine Bluff South Dakota vs. Marquette vs. Utah Omaha Mississippi Valley State at Minnesota vs. Jackson State Nicholls	ti DNP DNP	PTS 3 0 0 0 0 1 10 0	REB 0 1 1 2 4 5	1 1 2 2 0	0 0 1 1 1 3 0	1 0 0 0 0	OPPONENT West Georgia Georgia State Southeastern Louisiana vs. Utah at SMU • Southern Method vs. UNLV vs. Butler No. 18 Pitt Prairie View A&M vs. McNeese	• • • •	PTS 6 8 10 18 16 14 6 20 4	7 4 6 14 7 13 12 7 1 6	4 0 1 1 4 1 0 2	2 0 0 2 3 1 0 1 0	1 4 0 0 2 1 0 0 0	OPPONENT North Alabama Montana Detroit • Mercy Morehead State vs. Louisville vs. Richmond Lamar Minnesota vs. Colorado State Georgia State Furman	GS	PTS 7 11 7 0 4 7 1 2 2	REB 14 2 5 5 7 5 3 1 3	4 1 4 2 1 1 1 1 0	2 0 0 0 1 1 0 0	2 1 4 1 0 3 1 1 0
OPPONENT Texas A&M-Corpus Christ vs. Akron Arkansas-Pine Bluff South Dakota vs. Marquette vs. Utah Omaha Mississippi Valley State at Minnesota vs. Jackson State Nicholls vs. Drake	ti DNP DNP	PTS 3 0 0 0 0 1 8 2 10 0 9	8EB 0 1 1 2 2 4 5 5 3 3 2 2	1 1 2 2 0 1 1	0 0 1 1 3 0	1 0 0 0 0	OPPONENT West Georgia Georgia State Southeastern Louisiana vs. Utah at SMU • Southern Method vs. UNLV vs. Butler No. 18 Pitt Prairie View A&M vs. McNeese vs. Central Michigan	• • • •	PTS 6 8 10 18 16 14 6 20 4 4	7 4 6 14 7 13 12 7 1 6 6 6	4 0 1 1 4 1 0 2 1 3	2 0 0 2 3 1 0 1 0	1 4 0 0 2 1 0 0 0 0	OPPONENT North Alabama Montana Detroit • Mercy Morehead State vs. Louisville vs. Richmond Lamar Minnesota vs. Colorado State Georgia State Furman vs. Winthrop	GS	PTS 7 11 7 0 4 7 1 2 2 0	REB 14 2 5 7 5 3 1 3 2 6	4 1 4 2 1 1 1 1 0	2 0 0 0 1 1 0 0 0	2 1 4 1 0 3 1 1 0 3 2
OPPONENT Texas A&M-Corpus Christ vs. Akron Arkansas-Pine Bluff South Dakota vs. Marquette vs. Utah Omaha Mississippi Valley State at Minnesota vs. Jackson State Nicholls vs. Drake No. 8 Alabama	ti DNP DNP	PTS 3 0 0 0 0 1 8 2 10 0 9 11	8 REB 0 1 1 2 2 4 5 3 3 2 2 0	1 1 2 0 1 2 2 2 1 2 2 2 1 2 2 2 1 2	0 0 1 1 3 0	1 0 0 0 1 3 2 0 1 0	OPPONENT West Georgia Georgia State Southeastern Louisiana vs. Utah at SMU • Southern Method vs. UNLV vs. Butler No. 18 Pitt Prairie View A&M vs. McNeese vs. Central Michigan at No. 21 Memphis	• • • •	PTS 6 8 10 18 16 14 6 20 4 4 6 13	7 4 6 14 7 13 12 7 1 6	4 0 1 1 4 1 0 2 1 3 3	2 0 0 2 3 1 0 1 0	1 4 0 0 2 1 0 0 0	OPPONENT North Alabama Montana Detroit • Mercy Morehead State vs. Louisville vs. Richmond Lamar Minnesota vs. Colorado State Georgia State Furman vs. Winthrop Arkansas	GS DNP	PTS 7 11 7 0 4 7 1 2 2 0 0	REB 14 2 5 7 5 3 1 3 2 6 1	4 1 4 2 1 1 1 1 0	2 0 0 0 1 1 0 0 0	2 1 4 1 0 3 1 1 0 3 2 0
OPPONENT Texas A&M-Corpus Christ vs. Akron Arkansas-Pine Bluff South Dakota vs. Marquette vs. Utah Omaha Mississippi Valley State at Minnesota vs. Jackson State Nicholls vs. Drake No. 8 Alabama at No. 8 Tennessee	ti DNP DNP	PTS 3 0 0 0 0 0 8 2 10 0 9 11 4	8EB 0 1 1 2 4 5 3 3 2 0 1	1 1 2 0 1 2 2 2 2	0 0 1 1 1 3 0 1 1 0 1	1 0 0 0 1 3 2 0 1 0	OPPONENT West Georgia Georgia State Southeastern Louisiana vs. Utah at SMU • Southern Method vs. UNLV vs. Butler No. 18 Pitt Prairie View A&M vs. McNesse vs. Central Michigan at No. 21 Memphis Bethune-Cookman	• • • •	PTS 6 8 10 18 16 14 6 20 4 4 6 13	7 4 6 14 7 13 12 7 1 6 6 9 9	4 0 1 1 4 1 0 2 1 3 3 2	2 0 0 2 3 1 0 1 0 1 2 2 0	1 4 0 0 2 1 0 0 0 0 0 4	OPPONENT North Alabama Montana Detroit • Mercy Morehead State vs. Louisville vs. Richmond Lamar Minnesota vs. Colorado State Georgia State Furman vs. Winthrop Arkansas at Ole Miss	GS DNP	PTS 7 11 7 0 4 7 1 2 2 0 0 9	REB 14 2 5 7 5 3 1 3 2 6 1 10	4 1 4 2 1 1 1 1 0	2 0 0 0 1 1 0 0 0	2 1 4 1 0 3 1 1 0 3 2 0 3 3
OPPONENT Texas A&M-Corpus Christ vs. Akron Arkansas-Pine Bluff South Dakota vs. Marquette vs. Utah Omaha Mississippi Valley State at Minnesota vs. Jackson State Nicholls vs. Drake No. 8 Alabama at No. 8 Tennessee Ole Miss	ti DNP DNP	8 2 10 0 9 11 4	8EB 0 1 1 2 4 5 3 3 2 0 1 3	1 1 2 0 1 2 2 1 1	0 0 1 1 1 3 0 1 1 0 1 0	1 0 0 0 1 3 2 0 1 0 1 0	OPPONENT West Georgia Georgia State Southeastern Louisiana vs. Utah at SMU • Southern Method vs. UNLV vs. Butler No. 18 Pitt Prairie View A&M vs. McNeese vs. Central Michigan at No. 21 Memphis Bethune-Cookman South Carolina	• • • •	PTS 6 8 10 18 16 14 6 20 4 4 6 13 8 12	7 4 6 14 7 13 12 7 1 6 6 9 9 8	4 0 1 1 4 1 0 2 1 3 3 2 3	2 0 0 2 3 1 0 1 0 1 2 2 2 0 4	1 4 0 0 2 1 0 0 0 0 1 0 4	OPPONENT North Alabama Montana Detroit • Mercy Morehead State vs. Louisville vs. Richmond Lamar Minnesota vs. Colorado State Georgia State Furman vs. Winthrop Arkansas at Ole Miss Georgia	GS DNP	PTS 7 11 7 0 4 7 1 2 2 0 0 9 10	REB 14 2 5 5 7 5 3 1 3 2 6 1 10 4	4 1 4 2 1 1 1 1 0	2 0 0 0 1 1 0 0 0	2 2 1 1 4 4 1 1 1 1 1 1 1 1 1 1 1 1 1 1
OPPONENT Texas A&M-Corpus Christ vs. Akron Arkansas-Pine Bluff South Dakota vs. Marquette vs. Utah Omaha Mississippi Valley State at Minnesota vs. Jackson State Nicholls vs. Drake No. 8 Alabama at No. 8 Tennessee Ole Miss at Georgia	ti DNP DNP	8 2 10 0 9 11 4 7	8EB 0 1 1 2 2 4 5 5 3 3 2 0 1 3 1 1	1 1 2 0 1 2 2 1 0 0 0	0 0 1 1 1 3 0 1 1 0 1 0 0 0	1 0 0 0 1 3 2 0 1 0 1 0	OPPONENT West Georgia Georgia State Southeastern Louisiana vs. Utah at SMU • Southern Method vs. UNLV vs. Butler No. 18 Pitt Prairie View A&M vs. McNeese vs. Central Michigan at No. 21 Memphis Bethune-Cookman South Carolina at Vanderbilt	• • • •	PTS 6 8 10 18 16 14 6 20 4 4 6 13 8 12 4	7 4 6 14 7 13 12 7 1 6 6 9 9 8 6	4 0 1 1 4 1 0 2 1 3 3 2 3 2	2 0 0 2 3 1 0 1 0 1 2 2 0 4	1 4 0 0 2 1 0 0 0 0 4 1 1	OPPONENT North Alabama Montana Detroit • Mercy Morehead State vs. Louisville vs. Richmond Lamar Minnesota vs. Colorado State Georgia State Furman vs. Winthrop Arkansas at Ole Miss Georgia No. 24 Alabama	GS DNP	PTS 7 11 7 0 4 7 1 2 2 0 0 9 10 4	REB 14 2 5 5 7 7 5 3 1 3 2 6 1 10 4 5	4 1 4 2 1 1 1 1 0 1 1 1 4 4 4	2 0 0 0 1 1 0 0 0 0	2 1 4 1 0 3 3 1 1 1 1 0 0 0 0 0 0 0 0 0 0 0 0
OPPONENT Texas A&M-Corpus Christ vs. Akron Arkansas-Pine Bluff South Dakota vs. Marquette vs. Utah Omaha Mississippi Valley State at Minnesota vs. Jackson State Nicholls vs. Drake No. 8 Alabama at No. 8 Tennessee Ole Miss at Georgia at No. 21 Auburn	GS ti	8 2 10 0 9 11 4	8EB 0 1 1 2 4 5 3 3 2 0 1 3	1 1 2 0 1 2 2 1 1	0 0 1 1 1 3 0 1 1 0 1 0	1 0 0 0 1 3 2 0 1 0 1 0	West Georgia Georgia State Southeastern Louisiana vs. Utah at SMU • Southern Method vs. UNLV vs. Butler No. 18 Pitt Prairie View A&M vs. McNeese vs. Central Michigan at No. 21 Memphis Bethune-Cookman South Carolina at Vanderbilt No. 6 Kentucky	• • • •	PTS 6 8 10 18 16 14 6 20 4 4 6 13 8 12 4 8	7 4 6 14 7 13 12 7 1 6 6 9 9 8 6 4	4 4 0 1 1 4 1 0 2 1 3 3 2 3 2	2 0 0 2 3 1 0 1 0 1 2 2 0 4	1 4 0 0 2 1 0 0 0 0 4 1 1 1 1	OPPONENT North Alabama Montana Detroit • Mercy Morehead State vs. Louisville vs. Richmond Lamar Minnesota vs. Colorado State Georgia State Furman vs. Winthrop Arkansas at Ole Miss Georgia No. 24 Alabama at Florida	GS DNP	7 11 7 0 4 7 1 2 2 2 0 0 0 9 10 4 5	REB 14 2 5 7 5 3 1 3 2 6 1 10 4 5 5	4 1 4 2 1 1 1 1 0 1 1 1 4 4 4 1	2 0 0 0 1 1 0 0 0 0	2 2 1 1 1 1 0 0 3 3 3 3 3 3 3 3 3 3 3 3 3 3
OPPONENT Texas A&M-Corpus Christ vs. Akron Arkansas-Pine Bluff South Dakota vs. Marquette vs. Utah Omaha Mississippi Valley State at Minnesota vs. Jackson State Nicholls vs. Drake No. 8 Alabama at No. 8 Tennessee Ole Miss at Georgia at No. 21 Auburn No. 9 Tennessee	ti DNP DNP	8 2 10 0 9 11 4 7 0 2	8EB 0 1 1 2 2 5 5 3 3 2 0 1 1 3 1 0 0	2 0 1 2 1 1 2 0 1 2 2 1 0 1	0 0 1 1 1 0 1 0 1 0 0 0	1 0 0 0 0 1 3 2 0 1 0 1 0	OPPONENT West Georgia Georgia State Southeastern Louisiana vs. Utah at SMU • Southern Method vs. UNLV vs. Butler No. 18 Pitt Prairie View A&M vs. McNeese vs. Central Michigan at No. 21 Memphis Bethune-Cookman South Carolina at Vanderbilt No. 6 Kentucky at No. 1 Auburn	• • • •	PTS 6 8 10 18 16 14 6 20 4 4 6 13 8 12 4 8 11	7 4 6 14 7 13 12 7 1 6 6 9 9 8 6 4 8	4 4 0 1 1 4 1 0 2 1 3 3 2 3 2 0	2 0 0 2 3 1 0 1 0 1 2 2 0 4 1 0	1 4 0 0 0 2 1 0 0 0 0 1 0 4 1 1 1 0 2	OPPONENT North Alabama Montana Detroit • Mercy Morehead State vs. Louisville vs. Richmond Lamar Minnesota vs. Colorado State Georgia State Furman vs. Winthrop Arkansas at Ole Miss Georgia No. 24 Alabama at Florida Ole Miss	GS DNP	PTS 7 11 7 0 4 7 1 2 2 0 0 9 10 4	REB 14 2 5 5 7 7 5 3 1 3 1 10 4 5 6 6	4 1 4 2 1 1 1 1 0 1 1 1 4 4 4	2 0 0 0 1 1 1 0 0 0 0	2 1 4 1 0 0 3 3 1 1 1 1 0 0 0 0 0 0 0 0 0 0 0
OPPONENT Texas A&M-Corpus Christ vs. Akron Arkansas-Pine Bluff South Dakota vs. Marquette vs. Utah Omaha Mississippi Valley State at Minnesota vs. Jackson State Nicholls vs. Drake No. 8 Alabama at No. 8 Tennessee Ole Miss at Georgia at No. 21 Auburn No. 9 Tennessee Florida	DNP DNP	88 2 0 0 0 10 10 0 9 9 11 4 7 0 0 2	8EB 0 1 1 2 2 4 5 5 3 3 2 0 1 3 1 1	1 1 2 0 1 2 2 1 0 0 0	0 0 1 1 1 3 0 1 1 0 1 0 0 0	1 0 0 0 1 3 2 0 1 0 1 0	West Georgia Georgia State Southeastern Louisiana vs. Utah at SMU • Southern Method vs. UNLV vs. Butler No. 18 Pitt Prairie View A&M vs. McNeese vs. Central Michigan at No. 21 Memphis Bethune-Cookman South Carolina at Vanderbilt No. 6 Kentucky at No. 1 Auburn No. 21 Ole Miss	• • • •	6 8 10 18 16 14 6 20 4 4 4 6 13 8 12 4 8 11	7 4 6 14 7 13 12 7 1 6 6 9 9 8 6 4 8 11	4 4 0 1 1 4 1 0 2 1 3 3 2 2 0 3	2 0 0 2 3 1 0 1 0 1 2 2 0 4 1 0 0	1 4 0 0 0 2 1 0 0 0 0 0 1 0 0 4 1 1 1 1 0 0 2 0 0 0 0 0 0 0 0 0 0 0 0 0	OPPONENT North Alabama Montana Detroit • Mercy Morehead State vs. Louisville vs. Richmond Lamar Minnesota vs. Colorado State Georgia State Furman vs. Winthrop Arkansas at Ole Miss Georgia No. 24 Alabama at Florida	GS DNP	7 11 7 0 4 7 1 2 2 2 0 0 0 9 10 4 5	REB 14 2 5 7 5 3 1 3 2 6 1 10 4 5 5	4 1 4 2 1 1 1 1 0 1 1 1 4 4 4 1	2 0 0 0 1 1 0 0 0 0	2 2 1 1 1 1 0 0 3 3 3 3 3 3 3 3 3 3 3 3 3 3
OPPONENT Texas A&M-Corpus Christ vs. Akron Arkansas-Pine Bluff South Dakota vs. Marquette vs. Utah Omaha Mississippi Valley State at Minnesota vs. Jackson State Nicholls vs. Drake No. 8 Alabama at No. 8 Tennessee Ole Miss at Georgia at No. 21 Auburn No. 9 Tennessee Florida at No. 2 Alabama	DNP DNP DNP	88 2 0 0 0 10 10 0 9 9 11 4 7 0 0 2	8EB 0 1 1 2 2 5 5 3 3 2 0 1 1 3 1 0 0	2 0 1 2 1 1 2 0 1 2 2 1 0 1	0 0 1 1 1 0 1 0 1 0 0 0	1 0 0 0 0 1 3 2 0 1 0 1 0	West Georgia Georgia State Southeastern Louisiana vs. Utah at SMU • Southern Method vs. UNLV vs. Butler No. 18 Pitt Prairie View A&M vs. McNeese vs. Central Michigan at No. 21 Memphis Bethune-Cookman South Carolina at Vanderbilt No. 6 Kentucky at No. 1 Auburn No. 21 Ole Miss at No. 6 Tennessee	• • • •	6 8 10 18 16 14 6 20 4 4 4 6 13 8 12 4 8 11 18	7 4 6 14 7 13 12 7 1 6 6 9 9 8 6 4 8 11	4 4 0 1 1 1 0 2 1 3 3 2 2 2 0 3 3 1	2 0 0 2 3 1 1 0 1 1 2 2 0 4 1 0 0 0 0 0 0 0 0 0 0 0 0 0 0 0 0 0	1 4 0 0 0 2 1 0 0 0 0 0 1 0 0 4 1 1 1 0 0 2 0 0 0 0 0 0 0 0 0 0 0 0 0 0	OPPONENT North Alabama Montana Detroit • Mercy Morehead State vs. Louisville vs. Richmond Lamar Minnesota vs. Colorado State Georgia State Furman vs. Winthrop Arkansas at Ole Miss Georgia No. 24 Alabama at Florida Ole Miss	GS DNP	7 11 7 0 4 7 1 2 2 2 0 0 0 9 10 4 5 3	REB 14 2 5 5 7 7 5 3 1 3 1 10 4 5 6 6	4 1 4 2 1 1 1 1 0 1 1 1 4 4 1 1	2 0 0 0 1 1 1 0 0 0 0	2 1 4 1 0 0 3 3 1 1 1 1 0 0 0 0 0 0 0 0 0 0 0
OPPONENT Texas A&M-Corpus Christ vs. Akron Arkansas-Pine Bluff South Dakota vs. Marquette vs. Utah Omaha Mississippi Valley State at Minnesota vs. Jackson State Nicholls vs. Drake No. 8 Alabama at No. 8 Tennessee Ole Miss at Georgia at No. 21 Auburn No. 9 Tennessee Florida at No. 2 Alabama No. 11 TCU • Texas Christial	DNP DNP DNP	88 2 0 0 0 10 10 0 9 9 11 4 7 0 0 2	8EB 0 1 1 2 2 5 5 3 3 2 0 1 1 3 1 0 0	2 0 1 2 1 1 2 0 1 2 2 1 0 1	0 0 1 1 1 0 1 0 1 0 0 0	1 0 0 0 0 1 3 2 0 1 0 1 0	West Georgia Georgia State Southeastern Louisiana vs. Utah at SMU • Southern Method vs. UNLV vs. Butler No. 18 Pitt Prairie View A&M vs. McNeese vs. Central Michigan at No. 21 Memphis Bethune-Cookman South Carolina at Vanderbilt No. 6 Kentucky at No. 1 Auburn No. 21 Ole Miss at No. 6 Tennessee at South Carolina	• • • •	6 8 10 18 16 14 6 20 4 4 4 8 8 11 18 9 13	7 4 6 14 7 13 12 7 1 6 6 9 9 8 6 4 8 11 4 2	4 4 0 1 1 1 0 2 1 3 3 2 2 2 0 3 1 1 0 0 0 0 0 0 0 0 0 0 0 0 0	2 0 0 2 3 1 1 0 1 1 2 2 0 4 1 0 0 0 1 1 0 0 0 0 0 0 0 0 0 0 0 0	1 4 0 0 2 1 0 0 0 0 0 1 0 4 1 1 1 0 0 2 0 0 0 0 0 0 0 0 0 0 0 0 0 0	OPPONENT North Alabama Montana Detroit • Mercy Morehead State vs. Louisville vs. Richmond Lamar Minnesota vs. Colorado State Georgia State Furman vs. Winthrop Arkansas at Ole Miss Georgia No. 24 Alabama at Florida Ole Miss at No. 12 Kentucky	GS DNP	7 11 7 0 4 7 1 2 2 2 0 0 9 10 4 5 3 4	REB 14 2 5 5 7 7 5 3 1 3 2 6 1 10 4 5 6 8	1 1 1 1 1 1 1 1 1 1 1 1 4 4 4 1 1 1 1 1	2 0 0 0 1 1 1 0 0 0 0 0 0 0 0 0 0 0 0 0	2 1 1 1 0 0 3 3 3 1 1 1 1 1 3 3 3 0 0 4 4 3 3
OPPONENT Texas A&M-Corpus Christ vs. Akron Arkansas-Pine Bluff South Dakota vs. Marquette vs. Utah Omaha Mississippi Valley State at Minnesota vs. Jackson State Nicholls vs. Drake No. 8 Alabama at No. 8 Tennessee Ole Miss at Georgia at No. 21 Auburn No. 9 Tennessee Florida at No. 2 Alabama No. 11 TCU • Texas Christial at South Carolina	DNP	88 2 0 0 0 10 10 0 9 9 11 4 7 0 0 2	8EB 0 1 1 2 2 5 5 3 3 2 0 1 1 3 1 0 0	2 0 1 2 1 1 2 0 1 2 2 1 0 1	0 0 1 1 1 0 1 0 1 0 0 0	1 0 0 0 0 1 3 2 0 1 0 1 0	West Georgia Georgia State Southeastern Louisiana vs. Utah at SMU • Southern Method vs. UNLV vs. Butler No. 18 Pitt Prairie View A&M vs. McNeese vs. Central Michigan at No. 21 Memphis Bethune-Cookman South Carolina at Vanderbilt No. 6 Kentucky at No. 1 Auburn No. 21 Ole Miss at No. 6 Tennessee at South Carolina No. 4 Alabama	• • • •	PTS 6 8 10 18 16 14 6 20 4 4 4 8 11 18 9 13 18	7 4 6 14 7 13 12 7 1 6 6 9 9 8 6 4 8 8 11 4 2 6	4 4 0 1 1 1 0 2 1 3 3 2 2 0 3 1 1 0 0 0 0 0 0 0 0 0 0 0 0 0	2 0 0 2 3 1 0 0 1 1 2 2 0 4 1 0 0 0 0 1 0 0 0 0 0 0 0 0 0 0 0 0	1 4 0 0 2 1 0 0 0 0 0 0 1 0 4 1 1 1 0 0 2 0 0 0 0 0 0 0 0 0 0 0 0 0 0	OPPONENT North Alabama Montana Detroit • Mercy Morehead State vs. Louisville vs. Richmond Lamar Minnesota vs. Colorado State Georgia State Furman vs. Winthrop Arkansas at Ole Miss Georgia No. 24 Alabama at Florida Ole Miss at No. 12 Kentucky at No. 13 Texas Tech	GS DNP	7 11 7 0 4 7 1 2 2 2 0 0 0 9 10 4 5 3 4 7	14 2 5 5 7 5 3 1 3 2 6 6 1 10 4 5 5 6 8 2	1 1 1 1 1 1 1 1 1 1 1 1 4 4 4 1 1 1 1 1	2 0 0 0 1 1 1 0 0 0 0 0 1 1 1 0 0 0 0 0	2 1 4 4 1 0 3 3 1 1 1 0 0 3 3 3 2 0 0 3 3 3 3 1 0 0 0 0 0 0 0 0 0 0 0 0 0
OPPONENT Texas A&M-Corpus Christ vs. Akron Arkansas-Pine Bluff South Dakota vs. Marquette vs. Utah Omaha Mississippi Valley State at Minnesota vs. Jackson State Nicholls vs. Drake No. 8 Alabama at No. 8 Tennessee Ole Miss at Georgia at No. 21 Auburn No. 9 Tennessee Florida at No. 2 Alabama No. 11 TCU • Texas Christial at South Carolina Missouri	DNP	8 2 10 0 9 11 4 7 0 2	8EB 0 1 1 2 2 5 5 3 3 2 0 1 1 3 1 0 0	2 0 1 2 1 1 2 0 1 2 2 1 0 1	0 0 1 1 1 0 1 0 1 0 0 0	1 0 0 0 0 1 3 2 0 1 0 1 0	West Georgia Georgia State Southeastern Louisiana vs. Utah at SMU • Southern Method vs. UNLV vs. Butler No. 18 Pitt Prairie View A&M vs. McNeese vs. Central Michigan at No. 21 Memphis Bethune-Cookman South Carolina at Vanderbilt No. 6 Kentucky at No. 1 Auburn No. 21 Ole Miss at No. 6 Tennessee at South Carolina No. 4 Alabama No. 20 Missouri	• • • •	6 8 10 18 16 20 4 4 4 6 13 8 12 4 8 8 11 11 18 9 13	7 4 6 14 7 13 12 7 1 6 6 9 9 8 6 4 8 11 4 2 6 9 9	4 4 0 1 1 1 0 2 1 3 3 2 2 2 0 0 3 1 0 0 0 0 0 0 0 0 0 0 0 0 0	2 0 0 2 3 1 1 0 0 1 1 2 2 0 4 1 0 0 0 0 1 0 0 0 0 0 0 0 0 0 0 0 0	1 4 0 0 2 1 0 0 0 0 0 1 0 4 1 1 1 1 0 0 2 0 0 0 0 0 0 0 0 0 0 0 0 0	OPPONENT North Alabama Montana Detroit • Mercy Morehead State vs. Louisville vs. Richmond Lamar Minnesota vs. Colorado State Georgia State Furman vs. Winthrop Arkansas at Ole Miss Georgia No. 24 Alabama at Florida Ole Miss at No. 12 Kentucky at No. 13 Texas Tech South Carolina	GS DNP	7 11 7 0 4 7 1 2 2 2 0 0 0 9 9 10 4 5 3 4 7 0 0 0 0 0 0 0 0 0 0 0 0 0 0 0 0 0 0	REB	1 1 1 1 1 1 1 1 1 1 1 1 1 1 1 1 1 1 1	2 0 0 0 1 1 1 0 0 0 0 0 1 1 1 0 0 0 0 0	2 1 4 4 1 0 3 3 1 1 1 0 0 3 3 3 2 0 0 3 3 3 3 1 0 0 0 0 0 0 0 0 0 0 0 0 0
OPPONENT Texas A&M-Corpus Christ vs. Akron Arkansas-Pine Bluff South Dakota vs. Marquette vs. Utah Omaha Mississippi Valley State at Minnesota vs. Jackson State Nicholls vs. Drake No. 8 Alabama at No. 8 Tennessee Ole Miss at Georgia at No. 21 Auburn No. 9 Tennessee Florida at No. 2 Alabama No. 11 TCU • Texas Christial at South Carolina Missouri LSU	DNP DNP DNP DNP DNP DNP DNP DNP	8 2 10 0 9 11 4 7 0 2	8EB 0 1 1 2 2 5 5 3 3 2 0 1 1 3 1 0 0	2 0 1 2 1 1 2 0 1 2 2 1 0 1	0 0 1 1 1 0 1 0 1 0 0 0	1 0 0 0 0 1 3 2 0 1 0 1 0	West Georgia Georgia State Southeastern Louisiana vs. Utah at SMU • Southern Method vs. UNLV vs. Butler No. 18 Pitt Prairie View A&M vs. McNeese vs. Central Michigan at No. 21 Memphis Bethune-Cookman South Carolina at Vanderbilt No. 6 Kentucky at No. 1 Auburn No. 21 Ole Miss at No. 6 Tennessee at South Carolina No. 4 Alabama No. 20 Missouri at Georgia	• • • •	6 8 10 18 16 20 4 4 4 6 13 8 12 4 8 11 18 9 13 13	7 4 6 14 7 13 12 7 1 6 6 9 9 8 6 4 4 8 11 4 2 6 9 8	4 4 0 1 1 1 0 2 1 3 3 2 2 2 0 3 1 1 0 0 0 1 0 0 0 0 0 0 0 0 0 0 0 0 0	2 0 0 2 3 1 1 0 0 1 1 2 2 0 4 1 0 0 0 0 0 1 0 0 0 0 0 0 0 0 0 0 0	1 4 0 0 0 2 1 0 0 0 0 0 1 1 0 4 1 1 1 0 2 0 0 0 0 0 0 0 0 0 0 0 0 0 0 0	OPPONENT North Alabama Montana Detroit • Mercy Morehead State vs. Louisville vs. Richmond Lamar Minnesota vs. Colorado State Georgia State Furman vs. Winthrop Arkansas at Ole Miss Georgia No. 24 Alabama at Florida Ole Miss at No. 12 Kentucky at No. 13 Texas Tech South Carolina at Arkansas	GS DNP	7 11 7 0 4 7 1 2 2 2 0 0 0 9 9 10 4 5 3 4 0 0 2 0 0 0 0 0 0 0 0 0 0 0 0 0 0 0 0	REB	1 1 1 1 1 1 1 1 1 1 1 1 1 1 1 1 1 1 1	2 0 0 0 1 1 1 0 0 0 0 0 0 0 0 0 0 0 0 0	2 1 1 1 1 1 1 1 1 1 1 1 1 1 1 1 1 1 1 1
OPPONENT Texas A&M-Corpus Christ vs. Akron Arkansas-Pine Bluff South Dakota vs. Marquette vs. Utah Omaha Mississippi Valley State at Minnesota vs. Jackson State Nicholls vs. Drake No. 8 Alabama at No. 8 Tennessee Ole Miss at Georgia at No. 21 Auburn No. 9 Tennessee Florida at No. 2 Alabama No. 11 TCU - Texas Christial at South Carolina Missouri LSU at Arkansas	DNP	8 2 10 0 9 11 4 7 0 2	8EB 0 1 1 2 2 5 5 3 3 2 0 1 1 3 1 0 0	2 0 1 2 1 1 2 0 1 2 2 1 0 1	0 0 1 1 1 0 1 0 1 0 0 0	1 0 0 0 0 1 3 2 0 1 0 1 0	West Georgia Georgia State Southeastern Louisiana vs. Utah at SMU • Southern Method vs. UNLV vs. Butler No. 18 Pitt Prairie View A&M vs. McNeese vs. Central Michigan at No. 21 Memphis Bethune-Cookman South Carolina at Vanderbilt No. 6 Kentucky at No. 1 Auburn No. 21 Ole Miss at No. 6 Tennessee at South Carolina No. 4 Alabama No. 20 Missouri at Georgia No. 3 Florida	• • • •	6 8 10 18 16 14 6 20 4 4 4 6 6 13 8 12 4 8 8 11 11 18 18 11 18 11 18 19 19 19 19 19 19 19 19 19 19 19 19 19	7 4 6 14 7 13 12 7 1 6 6 9 9 8 6 4 8 11 4 2 6 9 8 13	4 4 0 1 1 1 0 2 1 3 3 2 2 2 0 0 1 1 0 0 0 1 0 0 0 0 0 0 0 0 0 0 0 0 0	2 0 0 2 3 1 0 1 1 2 2 0 4 1 1 0 0 0 0 1 1 0 0 0 0 0 0 0 0 0 0	1 4 0 0 0 2 1 0 0 0 0 0 1 1 0 0 2 4 1 1 1 0 0 2 0 0 0 0 0 0 0 0 0 0 0 0 0 0	OPPONENT North Alabama Montana Detroit • Mercy Morehead State vs. Louisville vs. Richmond Lamar Minnesota vs. Colorado State Georgia State Furman vs. Winthrop Arkansas at Ole Miss Georgia No. 24 Alabama at Florida Ole Miss at No. 12 Kentucky at No. 13 Texas Tech South Carolina at Arkansas No. 19 Tennessee at LSU	GS DNP	7 11 7 0 4 7 1 2 2 2 0 0 0 9 9 10 4 5 3 4 0 2 2 0 0 0 0 0 0 0 0 0 0 0 0 0 0 0 0	REB 14 2 5 5 7 5 3 1 3 1 1 0 4 5 6 8 2 7 2 2 2	1 1 1 1 1 1 1 1 1 1 1 1 1 1 1 1 1 1 1	2 0 0 0 1 1 1 0 0 0 0 0 0 0 0 0 0 0 0 0	2 1 1 1 1 0 0 0 0 0 0 0 0 0 0 0 0 0 0 0
OPPONENT Texas A&M-Corpus Christ vs. Akron Arkansas-Pine Bluff South Dakota vs. Marquette vs. Utah Omaha Mississippi Valley State at Minnesota vs. Jackson State Nicholls vs. Drake No. 8 Alabama at No. 8 Tennessee Ole Miss at Georgia at No. 21 Auburn No. 9 Tennessee Florida at No. 2 Alabama No. 11 TCU - Texas Christial at South Carolina Missouri LSU at Arkansas Kentucky	DNP DNP DNP DNP DNP DNP DNP DNP	99 111 4 7 0 0	## REB 0 1 1 2 2 4 5 5 5 5 5 5 5 5 5	2 0 0 1 2 2 2 2 0 1 1 2 2 1 0 1 0	0 0 1 1 1 1 0 1 1 0 0 0 0 0	1 0 0 0 1 3 2 0 1 0 1 0 1 0 0	West Georgia Georgia State Southeastern Louisiana vs. Utah at SMU • Southern Method vs. UNLV vs. Butler No. 18 Pitt Prairie View A&M vs. McNesse vs. Central Michigan at No. 21 Memphis Bethune-Cookman South Carolina at Vanderbilt No. 6 Kentucky at No. 1 Auburn No. 21 Ole Miss at No. 6 Tennessee at South Carolina No. 4 Alabama No. 20 Missouri at Georgia No. 3 Florida at No. 19 Ole Miss	• • • •	6 8 10 18 16 14 6 20 4 4 4 6 6 13 8 12 4 8 11 11 18 19 13 13 13 13 14 14 15 16 17 18 18 18 18 18 18 18 18 18 18 18 18 18	7 4 6 14 7 13 12 7 1 1 6 6 9 9 8 6 4 8 11 4 2 6 9 8 13	4 4 0 1 1 1 0 2 1 3 3 2 2 2 0 0 3 1 1 0 0 0 0 0 0 0 0 0 0 0 0 0	2 0 0 2 3 1 0 1 1 2 2 0 4 1 0 0 0 0 0 1 1 2 2 0 0 0 0 0 0 0 0 0 0	1 4 0 0 0 2 1 0 0 0 0 0 1 1 0 0 2 4 1 1 1 0 0 2 0 0 0 0 0 0 0 0 0 0 0 0 0 0	OPPONENT North Alabama Montana Detroit • Mercy Morehead State vs. Louisville vs. Richmond Lamar Minnesota vs. Colorado State Georgia State Furman vs. Winthrop Arkansas at Ole Miss Georgia No. 24 Alabama at Florida Ole Miss at No. 12 Kentucky at No. 13 Texas Tech South Carolina at Arkansas No. 19 Tennessee at LSU at No. 25 Alabama	GS DNP	7 11 7 0 4 7 1 2 2 2 0 0 0 9 9 10 4 5 3 3 4 0 2 0 0 0 0 0 0 0 0 0 0 0 0 0 0 0 0 0	REB 14 2 5 5 7 5 3 1 3 1 1 3 2 6 1 10 4 5 5 6 8 2 7 2 2 2 7	1 1 1 1 1 1 1 1 1 1 1 1 1 1 1 1 1 1 1	2 0 0 0 1 1 1 0 0 0 0 0 0 0 0 0 0 0 0 0	2 1 1 1 1 0 0 0 1 1 1 1 1 1 1 1 1 1 1 1
OPPONENT Texas A&M-Corpus Christ vs. Akron Arkansas-Pine Bluff South Dakota vs. Marquette vs. Utah Omaha Mississippi Valley State at Minnesota vs. Jackson State Nicholls vs. Drake No. 8 Alabama at No. 8 Tennessee Ole Miss at Georgia at No. 21 Auburn No. 9 Tennessee Florida at No. 2 Alabama No. 11 TCU • Texas Christial at South Carolina Missouri LSU at Arkansas Kentucky at Ole Miss	DNP	8 0 0 0 0 10 0 9 11 4 7 0 0	8EB 0 1 1 2 2 5 5 3 3 2 0 1 1 3 1 0 0	2 0 1 2 1 1 2 0 1 2 2 1 0 1	0 0 1 1 1 0 1 0 1 0 0 0	1 0 0 0 0 1 3 2 0 1 0 1 0	West Georgia Georgia State Southeastern Louisiana vs. Utah at SMU • Southern Method vs. UNLV vs. Butler No. 18 Pitt Prairie View A&M vs. McNesse vs. Central Michigan at No. 21 Memphis Bethune-Cookman South Carolina at Vanderbilt No. 6 Kentucky at No. 1 Auburn No. 21 Ole Miss at No. 6 Tennessee at South Carolina No. 4 Alabama No. 20 Missouri at Georgia No. 3 Florida at No. 19 Ole Miss No. 19 Ole Miss No. 19 Ole Miss	• • • •	6 8 10 18 16 14 6 20 4 4 4 4 6 6 13 8 12 4 8 11 18 9 9 13 18 18 19 19 19 19 19 19 19 19 19 19 19 19 19	7 4 6 14 7 13 12 7 1 6 6 9 9 8 6 4 8 11 4 2 6 9 8 13 8	4 4 0 1 1 1 0 2 1 3 3 2 2 0 3 3 1 0 0 0 0 1 0 0 0 0 0 0 0 0 0 0 0 0 0	2 0 0 2 3 1 0 1 1 2 2 0 4 1 0 0 0 0 0 1 1 2 2 0 0 0 1 1 1 1 2 0 0 1 1 1 1	1 4 0 0 0 2 1 0 0 0 0 1 1 0 0 2 1 1 0 0 0 2 0 0 0 0	OPPONENT North Alabama Montana Detroit • Mercy Morehead State vs. Louisville vs. Richmond Lamar Minnesota vs. Colorado State Georgia State Furman vs. Winthrop Arkansas at Ole Miss Georgia No. 24 Alabama at Florida Ole Miss at No. 12 Kentucky at No. 13 Texas Tech South Carolina at Arkansas No. 19 Tennessee at LSU at No. 25 Alabama Missouri	GS DNP	7 11 7 0 4 7 1 2 2 0 0 0 9 10 4 5 3 4 0 0 2 0 0 2 0 0 0 4 0 0 0 0 0 0 0 0 0	REB 14 2 5 5 7 5 3 1 3 1 1 3 2 6 1 10 4 5 5 6 8 2 7 2 2 2 7 1	1 1 1 1 1 1 1 1 1 1 1 1 1 1 1 1 1 1 1	2 0 0 0 1 1 1 0 0 0 0 0 0 0 0 0 0 0 0 0	2 1 1 1 1 0 0 0 3 3 3 3 3 1 1 3 3 0 0 0 0
OPPONENT Texas A&M-Corpus Christ vs. Akron Arkansas-Pine Bluff South Dakota vs. Marquette vs. Utah Omaha Mississippi Valley State at Minnesota vs. Jackson State Nicholls vs. Drake No. 8 Alabama at No. 8 Tennessee Ole Miss at Georgia at No. 21 Auburn No. 9 Tennessee Florida at No. 2 Alabama No. 11 TCU - Texas Christial at South Carolina Missouri LSU at Arkansas Kentucky	DNP	8 0 0 0 0 10 0 9 11 4 7 0 0	## REB 0 1 1 2 2 4 5 5 5 5 5 5 5 5 5	2 0 0 1 2 2 2 2 0 1 1 2 2 1 0 1 0	0 0 1 1 1 1 0 1 1 0 0 0 0 0	1 0 0 0 1 3 2 0 1 0 1 0 1 0 0	West Georgia Georgia State Southeastern Louisiana vs. Utah at SMU • Southern Method vs. UNLV vs. Butler No. 18 Pitt Prairie View A&M vs. McNeese vs. Central Michigan at No. 21 Memphis Bethune-Cookman South Carolina at Vanderbilt No. 6 Kentucky at No. 1 Auburn No. 21 Ole Miss at No. 6 Tennessee at South Carolina No. 4 Alabama No. 20 Missouri at Georgia No. 3 Florida at No. 19 Ole Miss No. 7 Texas A&M at Oklahoma	• • • •	6 8 10 18 16 14 6 20 4 4 4 4 4 4 4 8 11 18 9 9 13 18 16 14 18 11 18 18 19 19 19 19 19 19 19 19 19 19 19 19 19	7 4 6 14 7 13 12 7 1 6 6 9 9 8 6 4 8 11 4 2 6 9 8 13 8 7	4 4 0 1 1 1 0 2 1 3 3 2 2 0 3 1 0 0 1 0 0 0 0 0 0 0 0 0 0 0 0 0	2 0 0 2 3 1 0 0 1 1 2 2 0 4 1 0 0 0 0 1 1 2 1 2 0 0 0 1 1 1 1 2 1 1 1 1	1 4 0 0 0 2 1 0 0 0 0 1 1 0 0 2 4 1 1 0 0 2 0 0 0 0 0 0 0 0 0 0 0 0 0 0 0	OPPONENT North Alabama Montana Detroit • Mercy Morehead State vs. Louisville vs. Richmond Lamar Minnesota vs. Colorado State Georgia State Furman vs. Winthrop Arkansas at Ole Miss Georgia No. 24 Alabama at Florida Ole Miss at No. 12 Kentucky at No. 13 Texas Tech South Carolina at Arkansas No. 19 Tennessee at LSU at No. 25 Alabama Missouri at Missouri	GS DNP	7 11 7 0 4 7 1 2 2 2 0 0 9 10 4 5 3 4 0 0 2 0 0 2 0 0 0 0 0 0 0 0 0 0 0 0 0	REB 14 2 5 5 7 5 3 1 3 2 6 1 10 4 5 5 6 8 2 7 2 2 2 7 1 2	1 1 1 1 1 1 1 1 1 1 1 1 1 1 1 1 1 1 1	2 0 0 0 1 1 1 0 0 0 0 0 0 0 0 0 0 0 0 0	2 1 1 1 0 0 3 3 3 3 3 3 3 3 3 1 1 1 1 0 0 0 0
OPPONENT Texas A&M-Corpus Christ vs. Akron Arkansas-Pine Bluff South Dakota vs. Marquette vs. Utah Omaha Mississippi Valley State at Minnesota vs. Jackson State Nicholls vs. Drake No. 8 Alabama at No. 8 Tennessee Ole Miss at Georgia at No. 21 Auburn No. 9 Tennessee Florida at No. 2 Alabama No. 11 TCU • Texas Christial at South Carolina Missouri LSU at Arkansas Kentucky at Ole Miss	DNP	8 0 0 0 0 10 0 9 11 4 7 0 0	## REB 0 1 1 2 2 4 5 5 5 5 5 5 5 5 5	2 0 0 1 2 2 2 2 0 1 1 2 2 1 0 1 0	0 0 1 1 1 1 0 1 1 0 0 0 0 0	1 0 0 0 1 3 2 0 1 0 1 0 1 0 0	West Georgia Georgia State Southeastern Louisiana vs. Utah at SMU • Southern Method vs. UNLV vs. Butler No. 18 Pitt Prairie View A&M vs. McNeese vs. Central Michigan at No. 21 Memphis Bethune-Cookman South Carolina at Vanderbilt No. 6 Kentucky at No. 1 Auburn No. 21 Ole Miss at No. 6 Tennessee at South Carolina No. 4 Alabama No. 20 Missouri at Georgia No. 3 Florida at No. 19 Ole Miss No. 7 Texas A&M at Oklahoma at No. 6 Alabama	• • • •	6 8 10 18 16 14 6 20 4 4 4 4 6 6 13 8 11 18 9 13 18 16 14 18 16 11 18 18 11 18 18 18 18 18 18 18 18 18	7 4 6 14 7 13 12 7 1 6 6 9 9 8 6 4 8 11 4 2 6 9 8 8 13 8 8 7 11	4 4 0 1 1 1 0 2 1 1 3 3 2 2 2 0 3 1 0 0 1 0 0 0 0 0 0 0 0 0 0 0 0 0	2 0 0 2 3 1 0 1 0 1 2 2 0 4 1 0 0 0 1 2 2 0 0 1 1 2 0 0 1 1 1 2 0 0 1 1 1 1	1 4 0 0 0 2 1 0 0 0 0 1 1 0 2 4 1 1 1 0 0 2 0 0 0 0 0 0 0 0 0 0 0 0 0 0	OPPONENT North Alabama Montana Detroit • Mercy Morehead State vs. Louisville vs. Richmond Lamar Minnesota vs. Colorado State Georgia State Furman vs. Winthrop Arkansas at Ole Miss Georgia No. 24 Alabama at Florida Ole Miss at No. 12 Kentucky at No. 13 Texas Tech South Carolina at Arkansas No. 19 Tennessee at LSU at No. 25 Alabama Missouri at Missouri at Missouri at South Carolina	GS DNP	7 11 7 0 4 7 1 2 2 2 0 0 0 9 10 4 5 3 4 0 2 2 0 0 0 4 0 0 0 0 0 0 0 0 0 0 0 0	REB 14 2 5 5 7 5 3 1 3 2 6 1 10 4 5 5 6 8 2 7 2 2 2 7 1 2 0	4 1 4 2 1 1 1 1 1 1 1 1 1 1 1 1 1 1 1 1	2 0 0 0 1 1 1 0 0 0 0 0 0 0 0 0 0 0 0 0	2 2 1 1 1 1 1 1 1 1 1 1 1 1 1 1 1 1 1 1
OPPONENT Texas A&M-Corpus Christ vs. Akron Arkansas-Pine Bluff South Dakota vs. Marquette vs. Utah Omaha Mississippi Valley State at Minnesota vs. Jackson State Nicholls vs. Drake No. 8 Alabama at No. 8 Tennessee Ole Miss at Georgia at No. 21 Auburn No. 9 Tennessee Florida at No. 2 Alabama No. 11 TCU • Texas Christial at South Carolina Missouri LSU at Arkansas Kentucky at Ole Miss at Missouri	DNP	8 0 0 0 0 10 0 9 11 4 7 0 0	## REB 0 1 1 2 2 4 5 5 5 5 5 5 5 5 5	2 0 0 1 2 2 2 2 0 1 1 2 2 1 0 1 0	0 0 1 1 1 1 0 1 1 0 0 0 0 0	1 0 0 0 1 3 2 0 1 0 1 0 1 0 0	West Georgia Georgia State Southeastern Louisiana vs. Utah at SMU • Southern Method vs. UNLV vs. Butler No. 18 Pitt Prairie View A&M vs. McNeese vs. Central Michigan at No. 21 Memphis Bethune-Cookman South Carolina at Vanderbilt No. 6 Kentucky at No. 1 Auburn No. 21 Ole Miss at No. 6 Tennessee at South Carolina No. 4 Alabama No. 20 Missouri at Georgia No. 3 Florida at No. 19 Ole Miss No. 7 Texas A&M at Oklahoma at No. 6 Alabama LSU	• • • •	6 8 10 18 16 14 4 4 4 6 13 8 8 11 18 9 13 18 16 14 18 19 10 8 8 16 18 9	7 4 6 14 7 13 12 7 1 6 6 9 9 8 6 4 4 8 11 4 2 6 9 8 13 8 8 7 111 5	4 4 0 1 1 1 0 2 1 1 3 3 2 2 2 0 3 1 0 0 1 0 0 0 0 0 0 0 0 0 0 0 0 0	2 0 0 2 3 1 0 1 1 2 2 0 4 1 1 0 0 0 1 1 2 2 0 0 1 1 2 1 1 2 1 1 2 1 1 1 1	1 4 0 0 0 2 1 0 0 0 0 1 1 0 2 4 1 1 1 0 2 0 0 2 0 0 0 0 0 0 0 0 0 0 0 0	OPPONENT North Alabama Montana Detroit • Mercy Morehead State vs. Louisville vs. Richmond Lamar Minnesota vs. Colorado State Georgia State Furman vs. Winthrop Arkansas at Ole Miss Georgia No. 24 Alabama at Florida Ole Miss at No. 12 Kentucky at No. 13 Texas Tech South Carolina at Arkansas No. 19 Tennessee at LSU at No. 25 Alabama Missouri at Missouri at South Carolina Vanderbilt	GS DNP	7 11 7 0 4 7 1 2 2 2 0 0 0 9 10 4 5 3 4 0 2 2 0 0 0 2 1 0 0 1 0 0 0 0 0 0 0 0 0	REB 14 2 5 5 7 5 3 1 3 2 6 1 10 4 5 5 6 8 2 7 2 2 2 7 1 2 0 1	4 1 4 2 1 1 1 1 1 0 1 1 1 1 1 0 1 1 1 0 0 1 1 0	2 0 0 0 1 1 1 0 0 0 0 0 0 0 0 0 0 0 0 0	2 1 1 1 0 0 3 3 3 1 1 1 1 1 1 1 1 1 1 1 1
OPPONENT Texas A&M-Corpus Christ vs. Akron Arkansas-Pine Bluff South Dakota vs. Marquette vs. Utah Omaha Mississippi Valley State at Minnesota vs. Jackson State Nicholls vs. Drake No. 8 Alabama at No. 8 Tennessee Ole Miss at Georgia at No. 21 Auburn No. 9 Tennessee Florida at No. 2 Alabama No. 11 TCU • Texas Christia at South Carolina Missouri LSU at Arkansas Kentucky at Ole Miss at Missouri No. 25 Texas A&M	DNP	8 2 10 0 9 11 4 7 0 2	8EB 0 1 1 2 2 3 3 3 2 0 0 1 3 3 1 0 0 0 0	0 0 1 2 1 1 1 2 2 0 1 1 2 2 2 1 0 0 1 1	0 0 1 1 1 3 0 1 1 0 0 0 0 0 0	1 0 0 0 1 3 2 0 1 0 1 0 1 0 0	West Georgia Georgia State Southeastern Louisiana vs. Utah at SMU • Southern Method vs. UNLV vs. Butler No. 18 Pitt Prairie View A&M vs. McNeese vs. Central Michigan at No. 21 Memphis Bethune-Cookman South Carolina at Vanderbilt No. 6 Kentucky at No. 1 Auburn No. 21 Ole Miss at No. 6 Tennessee at South Carolina No. 4 Alabama No. 20 Missouri at Georgia No. 3 Florida at No. 19 Ole Miss No. 7 Texas A&M at Oklahoma at No. 6 Alabama LSU Texas	• • • •	6 8 10 18 16 20 4 4 4 6 6 13 8 8 12 4 8 8 11 11 18 18 16 14 18 18 10 10 8 8 16 18 9 13	REB 7 4 6 14 7 13 12 7 1 6 9 8 6 4 8 11 4 2 6 9 8 13 8 7 11 5 7	4 4 0 1 1 1 1 0 2 1 3 3 2 2 2 0 0 3 1 0 0 1 0 0 0 0 0 0 0 0 0 0 0 0 0	2 0 0 2 3 1 1 0 0 1 1 2 2 0 4 4 1 1 2 0 0 0 1 1 2 0 0 1 1 2 0 1 1 1 1 2 0 1 1 1 1	1 4 0 0 0 2 1 0 0 0 0 0 1 1 0 0 2 4 1 1 0 0 0 0 0 0 0 0 0 0 0 0 0 0 0 0 0	OPPONENT North Alabama Montana Detroit • Mercy Morehead State vs. Louisville vs. Richmond Lamar Minnesota vs. Colorado State Georgia State Furman vs. Winthrop Arkansas at Ole Miss Georgia No. 24 Alabama at Florida Ole Miss at No. 12 Kentucky at No. 13 Texas Tech South Carolina at Arkansas No. 19 Tennessee at LSU at No. 25 Alabama Missouri at Missouri at Missouri at South Carolina Vanderbilt No. 5 Auburn	GS DNP	7 11 7 0 4 7 1 2 2 2 0 0 0 9 10 4 5 3 4 0 2 2 0 0 2 1 0 1 0 1 0 1 0 1 0 1 0 0 1 0 1	REB 14 2 5 5 7 5 3 1 3 2 6 1 10 4 5 5 6 8 2 7 2 2 2 2 7 1 2 0 1 3	1 1 1 1 1 1 1 1 1 1 1 1 1 1 1 1 1 1 1	2 0 0 0 1 1 1 0 0 0 0 0 0 0 0 0 0 0 0 0	2 1 1 1 0 0 0 0 0 0 0 1 1 1 1 0 0 0 0 0
OPPONENT Texas A&M-Corpus Christ vs. Akron Arkansas-Pine Bluff South Dakota vs. Marquette vs. Utah Omaha Mississippi Valley State at Minnesota vs. Jackson State Nicholls vs. Drake No. 8 Alabama at No. 8 Tennessee Ole Miss at Georgia at No. 21 Auburn No. 9 Tennessee Florida at No. 2 Alabama No. 11 TCU • Texas Christial at South Carolina Missouri LSU at Arkansas Kentucky at Ole Miss at Missouri No. 25 Texas A&M South Carolina	DNP	8 2 10 0 9 11 4 7 0 2	8EB 0 1 1 2 2 3 3 3 2 0 0 1 3 3 1 0 0 0 0	0 0 1 2 1 1 1 2 2 0 1 1 2 2 2 1 0 0 1 1	0 0 1 1 1 3 0 1 1 0 0 0 0 0 0	1 0 0 0 1 3 2 0 1 0 1 0 1 0 0	West Georgia Georgia State Southeastern Louisiana vs. Utah at SMU • Southern Method vs. UNLV vs. Butler No. 18 Pitt Prairie View A&M vs. McNeese vs. Central Michigan at No. 21 Memphis Bethune-Cookman South Carolina at Vanderbilt No. 6 Kentucky at No. 1 Auburn No. 21 Ole Miss at No. 6 Tennessee at South Carolina No. 4 Alabama No. 20 Missouri at Georgia No. 3 Florida at No. 19 Ole Miss No. 7 Texas A&M at Oklahoma at No. 6 Alabama LSU Texas at Arkansas	• • • •	6 8 10 18 16 20 4 4 4 6 6 13 13 18 16 14 18 10 8 8 16 16 18 18 9 13 13 13 13 13	REB 7 4 6 14 7 13 12 7 1 6 9 8 6 4 8 11 4 2 6 9 8 13 8 7 11 5 7 6	4 4 0 1 1 1 0 2 1 3 3 2 2 2 0 0 1 0 0 2 1 0 0 0 0 0 0 0 0 0 0 0 0 0	2 0 0 2 3 1 1 0 0 1 1 2 2 0 4 1 0 0 0 0 1 1 0 0 0 0 1 1 0 0 1 1 1 0 0 1 1 1 1 0 0 1	1 4 0 0 0 2 1 0 0 0 0 0 1 1 1 0 2 2 1 1 0 0 0 0	OPPONENT North Alabama Montana Detroit • Mercy Morehead State vs. Louisville vs. Richmond Lamar Minnesota vs. Colorado State Georgia State Furman vs. Winthrop Arkansas at Ole Miss Georgia No. 24 Alabama at Florida Ole Miss at No. 12 Kentucky at No. 13 Texas Tech South Carolina at Arkansas No. 19 Tennessee at LSU at No. 25 Alabama Missouri at Missouri at South Carolina Vanderbilt No. 5 Auburn at Texas A&M	GS DNP	7 11 7 0 4 7 1 2 2 2 0 0 0 9 10 4 5 3 4 0 2 0 2 0 0 2 1 0 0 1 0 0 1 0 0 0 0 0 0	REB 14 2 5 5 7 5 3 1 3 1 3 2 6 1 10 4 5 5 6 8 2 7 2 2 2 7 1 2 0 1 3 4	4 1 4 2 1 1 1 1 1 0 1 1 1 1 1 0 0 1 1 1 0	2 0 0 0 1 1 1 0 0 0 0 0 0 0 0 0 0 0 0 0	2 2 1 1 1 1 1 1 1 1 1 1 1 1 1 1 1 1 1 1
OPPONENT Texas A&M-Corpus Christ vs. Akron Arkansas-Pine Bluff South Dakota vs. Marquette vs. Utah Omaha Mississippi Valley State at Minnesota vs. Jackson State Nicholls vs. Drake No. 8 Alabama at No. 8 Tennessee Ole Miss at Georgia at No. 21 Auburn No. 9 Tennessee Florida at No. 2 Alabama No. 11 TCU • Texas Christial at South Carolina Missouri LSU at Arkansas Kentucky at Ole Miss at Missouri No. 25 Texas A&M South Carolina at Vanderbilt	DNP	8 2 10 0 9 11 4 7 0 2	8EB 0 1 1 2 2 3 3 3 2 0 0 1 3 3 1 0 0 0 0	0 0 1 2 1 1 1 2 2 0 1 1 2 2 2 1 0 0 1 1	0 0 1 1 1 3 0 1 1 0 0 0 0 0 0	1 0 0 0 1 3 2 0 1 0 1 0 1 0 0	West Georgia Georgia State Southeastern Louisiana vs. Utah at SMU • Southern Method vs. UNLV vs. Butler No. 18 Pitt Prairie View A&M vs. McNeese vs. Central Michigan at No. 21 Memphis Bethune-Cookman South Carolina at Vanderbilt No. 6 Kentucky at No. 1 Auburn No. 21 Ole Miss at No. 6 Tennessee at South Carolina No. 4 Alabama No. 20 Missouri at Georgia No. 3 Florida at No. 19 Ole Miss No. 7 Texas A&M at Oklahoma at No. 6 Alabama LSU Texas at Arkansas vs. LSU	• • • •	6 8 10 18 16 20 4 4 4 6 6 13 13 18 16 16 18 9 13 13 13 9	REB 7 4 6 14 7 13 12 7 1 6 9 8 11 4 2 6 9 8 13 8 7 11 5 7 6 6	4 4 0 1 1 1 0 2 1 3 3 2 2 2 0 0 1 0 0 2 1 0 0 0 0 0 0 0 0 0 0 0 0 0	2 0 0 2 3 1 1 0 0 1 1 2 2 0 4 1 0 0 0 0 1 1 2 2 0 0 1 1 2 0 0 1 1 1 2 0 0 1 1 1 1	1 4 0 0 0 0 2 1 0 0 0 0 0 4 1 1 1 1 0 2 2 0 0 0 0 0 0 0 0 0 0 0 0 0	OPPONENT North Alabama Montana Detroit • Mercy Morehead State vs. Louisville vs. Richmond Lamar Minnesota vs. Colorado State Georgia State Furman vs. Winthrop Arkansas at Ole Miss Georgia No. 24 Alabama at Florida Ole Miss at No. 12 Kentucky at No. 13 Texas Tech South Carolina at Arkansas No. 19 Tennessee at LSU at No. 25 Alabama Missouri at Missouri at Missouri at South Carolina Vanderbilt No. 5 Auburn at Texas A&M vs. South Carolina	GS DNP	7 11 7 0 4 7 1 2 2 2 0 0 0 9 10 4 5 3 3 4 0 0 2 0 0 2 0 0 0 0 1 0 0 0 0 0 0 0 0 0	REB 14 2 5 5 7 5 3 1 3 1 3 2 6 1 10 4 5 5 6 8 2 7 2 2 2 7 1 2 0 1 3 4 1	4 1 4 2 1 1 1 1 1 0 1 1 1 1 1 0 1 1 1 0 0 0 0	2 0 0 0 1 1 1 0 0 0 0 0 0 0 0 0 0 0 0 0	2 2 1 1 1 1 1 1 1 1 1 1 1 1 1 1 1 1 1 1
OPPONENT Texas A&M-Corpus Christ vs. Akron Arkansas-Pine Bluff South Dakota vs. Marquette vs. Utah Omaha Mississippi Valley State at Minnesota vs. Jackson State Nicholls vs. Drake No. 8 Alabama at No. 8 Tennessee Ole Miss at Georgia at No. 21 Auburn No. 9 Tennessee Florida at No. 2 Alabama No. 11 TCU • Texas Christia at South Carolina Missouri LSU at Arkansas Kentucky at Ole Miss at Missouri No. 25 Texas A&M South Carolina at Vanderbilt vs. Florida	DNP	9 110 0 0 0 111 4 7 0 0 0	8EB 0 1 1 1 2 2 3 3 3 2 0 0 1 1 3 1 0 0 0 0 0 0 0 0 0 0 0 0 0 0	85ST 0 0 0 1 1 2 2 2 1 1 0 0 0 0 0 0 0 0	0 0 1 1 1 1 3 0 1 1 0 0 0 0 0	1 0 0 0 1 1 0 0 0 0 0 0 0 0 0 0 0 0 0 0	West Georgia Georgia State Southeastern Louisiana vs. Utah at SMU • Southern Method vs. UNLV vs. Butler No. 18 Pitt Prairie View A&M vs. McNeese vs. Central Michigan at No. 21 Memphis Bethune-Cookman South Carolina at Vanderbilt No. 6 Kentucky at No. 1 Auburn No. 21 Ole Miss at No. 6 Tennessee at South Carolina No. 4 Alabama No. 20 Missouri at Georgia No. 3 Florida at No. 19 Ole Miss No. 7 Texas A&M at Oklahoma at No. 6 Alabama LSU Texas at Arkansas vs. LSU vs. No. 21 Missouri	• • • •	6 8 10 18 16 20 4 4 4 6 6 13 13 18 16 14 18 10 8 8 16 16 18 18 9 13 13 13 13 13	REB 7 4 6 14 7 13 12 7 1 6 9 8 6 4 8 11 4 2 6 9 8 13 8 7 11 5 7 6	4 4 0 1 1 1 0 2 1 3 3 2 2 2 0 0 1 0 0 2 1 0 0 0 0 0 0 0 0 0 0 0 0 0	2 0 0 2 3 1 1 0 0 1 1 2 2 0 4 1 0 0 0 0 1 1 0 0 0 0 1 1 0 0 1 1 1 0 0 1 1 1 1 0 0 1	1 4 0 0 0 2 1 0 0 0 0 0 1 1 1 0 2 2 1 1 0 0 0 0	OPPONENT North Alabama Montana Detroit • Mercy Morehead State vs. Louisville vs. Richmond Lamar Minnesota vs. Colorado State Georgia State Furman vs. Winthrop Arkansas at Ole Miss Georgia No. 24 Alabama at Florida Ole Miss at No. 12 Kentucky at No. 13 Texas Tech South Carolina at Arkansas No. 19 Tennessee at LSU at No. 25 Alabama Missouri at South Carolina vanderbilt No. 5 Auburn at Texas A&M vs. South Carolina va. No. 9 Tennessee	GS DNP	7 11 7 0 4 7 1 2 2 2 0 0 0 9 10 4 5 3 3 4 0 2 0 0 2 0 0 2 0 0 1 0 0 0 0 0 0 0 0 0	REB 14 2 5 7 5 3 1 3 2 6 1 10 4 5 6 8 2 7 2 2 7 2 2 7 1 2 2 7 2 2 7 2 2 7 2 2 7 2 2 7 1 3 4 1 1 1 1 2 2 2 3 4 1 <td>4 1 4 2 1 1 1 1 1 1 0 1 1 1 1 1 0 2 1 1 1 0 0 0 0</td> <td>2 0 0 0 1 1 1 0 0 0 0 0 0 0 0 0 0 0 0 0</td> <td>2 2 1 1 1 1 1 1 1 1 1 1 1 1 1 1 1 1 1 1</td>	4 1 4 2 1 1 1 1 1 1 0 1 1 1 1 1 0 2 1 1 1 0 0 0 0	2 0 0 0 1 1 1 0 0 0 0 0 0 0 0 0 0 0 0 0	2 2 1 1 1 1 1 1 1 1 1 1 1 1 1 1 1 1 1 1
OPPONENT Texas A&M-Corpus Christ vs. Akron Arkansas-Pine Bluff South Dakota vs. Marquette vs. Utah Omaha Mississippi Valley State at Minnesota vs. Jackson State Nicholls vs. Drake No. 8 Alabama at No. 8 Tennessee Ole Miss at Georgia at No. 21 Auburn No. 9 Tennessee Florida at No. 2 Alabama No. 11 TCU • Texas Christia at South Carolina Missouri LSU at Arkansas Kentucky at Ole Miss at Missouri No. 25 Texas A&M South Carolina at Vanderbilt vs. Florida vs. No. 4 Alabama	DNP	9 110 0 0 0 111 4 7 0 0 0	8EB 0 1 1 1 2 2 3 3 3 2 0 1 1 3 3 1 0 0 0 0 5 5	85ST 0 0 0 1 1 2 2 2 2 1 0 0 1 1 0 0 0 0 0 0	0 0 1 1 1 1 1 0 0 0 0 0 0	1 0 0 0 1 1 0 0 0 0 0 0 0 0 0 0 0 0 0 0	West Georgia Georgia State Southeastern Louisiana vs. Utah at SMU • Southern Method vs. UNLV vs. Butler No. 18 Pitt Prairie View A&M vs. McNeese vs. Central Michigan at No. 21 Memphis Bethune-Cookman South Carolina at Vanderbilt No. 6 Kentucky at No. 1 Auburn No. 21 Ole Miss at No. 6 Tennessee at South Carolina No. 4 Alabama No. 20 Missouri at Georgia No. 3 Florida at No. 19 Ole Miss No. 7 Texas A&M at Oklahoma at No. 6 Alabama LSU Texas at Arkansas vs. LSU	• • • •	6 8 10 18 16 20 4 4 4 6 6 13 13 18 16 16 18 9 13 13 13 9	REB 7 4 6 14 7 13 12 7 1 6 9 8 11 4 2 6 9 8 13 8 7 11 5 7 6 6	4 4 0 1 1 1 0 2 1 3 3 2 2 2 0 0 1 0 0 2 1 0 0 0 0 0 0 0 0 0 0 0 0 0	2 0 0 2 3 1 1 0 0 1 1 2 2 0 4 1 0 0 0 0 1 1 2 2 0 0 1 1 2 0 0 1 1 1 2 0 0 1 1 1 1	1 4 0 0 0 0 2 1 0 0 0 0 0 4 1 1 1 1 0 2 2 0 0 0 0 0 0 0 0 0 0 0 0 0	OPPONENT North Alabama Montana Detroit • Mercy Morehead State vs. Louisville vs. Richmond Lamar Minnesota vs. Colorado State Georgia State Furman vs. Winthrop Arkansas at Ole Miss Georgia No. 24 Alabama at Florida Ole Miss at No. 12 Kentucky at No. 13 Texas Tech South Carolina at Arkansas No. 19 Tennessee at LSU at No. 25 Alabama Missouri at Missouri at Missouri at South Carolina Vanderbilt No. 5 Auburn at Texas A&M vs. South Carolina	GS DNP	7 11 7 0 4 7 1 2 2 2 0 0 0 9 10 4 5 3 3 4 0 0 2 0 0 2 0 0 0 0 1 0 0 0 0 0 0 0 0 0	REB 14 2 5 5 7 5 3 1 3 1 3 2 6 1 10 4 5 5 6 8 2 7 2 2 2 7 1 2 0 1 3 4 1	4 1 4 2 1 1 1 1 1 0 1 1 1 1 1 0 1 1 1 0 0 0 0	2 0 0 0 1 1 1 0 0 0 0 0 0 0 0 0 0 0 0 0	2 1 1 1 0 0 3 3 3 1 1 1 1 1 1 1 1 1 1 1 1

NO. 4 CAMERON MATTH	IEWS •	2022-2	23 • JR				NO. 4 CAMERON MATTH	HEWS •	2024-2	25 • 5TH	l SR			NO. 5 SHAWN JONES JF	R. • 2023	3-24 • 9	0			
OPPONENT	GS	PTS	REB	ASST	BLK	STL	OPPONENT	GS	PTS	REB	ASST	BLK	STL	OPPONENT	GS	PTS	REB	ASST	BLK	STL
Texas A&M-Corpus Christ	i •	4	6	3	5	3	West Georgia	•	5	4	2	1	2	vs. Arizona State		8	2	0	1	0
vs. Akron	•	7	4	1	0	0	Georgia State		9	6	1	2	2	UT Martin		8	2	1	2	3
Arkansas-Pine Bluff	•	8	4	3	1	2	Southeastern Louisiana		7	13	4	1	3	North Alabama		4	2	0	0	0
South Dakota	•	14	6	3	1	1	vs. Utah		12	4	4	0	2	vs. Washington State		8	2	0	0	1
vs. Marquette	•	7	7	2	0	2	at SMU • Southern Method	list •	6	5	8	0	3	vs. Northwestern		5	2	0	0	0
vs. Utah		5	4	3	1	1	vs. UNLV		2	4	4	1	3	Nicholls		3	4	2	0	1
Omaha		9	4	1	0	2	vs. Butler		14	6	1	0	4	at Georgia Tech		3	3	0	1	0
Mississippi Valley State		7	4	3	0	0	No. 18 Pitt		9	13	4	1	4	Southern	•	7	0	3	0	0
at Minnesota		11	6	2	3	0	Prairie View A&M		6	7	6	0		vs. Tulane		5	1	3	0	0
vs. Jackson State	•	2	3	5	0	5	vs. McNeese		9	7	1	0	2	Murray State		7	0	1	0	1
Nicholls	•	3	5	3	2	2	vs. Central Michigan	•	0	10	7	0	2	vs. North Texas		4	0	0	0	0
vs. Drake	•	6	6	0	0	0	at No. 21 Memphis	·	12	9	6	0	1	vs. Rutaers		2	1	0	0	0
		7	4	1					4	6	5		5					0		
No. 8 Alabama	•				11	2	Bethune-Cookman	•				2		Bethune-Cookman		6	4		0	2
at No. 8 Tennessee		2	1	0	1	2	South Carolina	•	9	5	5	2	3	at South Carolina		0	1	11	1	1
Ole Miss	•	5	5	5	0	1	at Vanderbilt	•	16	5	3	3	1	No. 5 Tennessee		6	3	1	0	0
at Georgia	•	8	10	0	0	1	No. 6 Kentucky	•	19	10	3	0	6	Alabama		3	2	1	1	0
at No. 21 Auburn	•	7	5	0	0	0	at No. 1 Auburn	•	4	5	2	0	0	at No. 8 Kentucky		6	2	3	0	1
No. 9 Tennessee	•	3	7	2	0	2	No. 21 Ole Miss	•	10	11	3	0	4	Vanderbilt		2	2	1	0	2
Florida	•	8	11	2	0	1	at No. 6 Tennessee	•	2	8	2	0	2	at Florida		9	0	0	0	1
at No. 2 Alabama	•	6	1	2	1	2	at South Carolina	٠	0	2	5	3	2	No. 8 Auburn		5	3	1	0	0
No. 11 TCU • Texas Christia	ın •	10	10	2	2	3	No. 4 Alabama	•	4	6	4	2	3	at Ole Miss		2	2	2	0	0
at South Carolina	•	8	3	3	0	0	No. 20 Missouri	•	6	5	5	0	2	at No. 24 Alabama		10	6	1	0	2
Missouri		10	7	2	0	3	at Georgia		6	4	6	2	2	Georgia	•	7	5	2	2	0
LSU		6	4	2	0	5	No. 3 Florida	•	5	7	4	0		at Missouri	•	7	1	3	1	1
at Arkansas		10	6	0	0	2	at No. 19 Ole Miss		6	8	4	1	2	Arkansas	•	7	3	2	0	0
Kentucky	•	11	7	6	1	2	No. 7 Texas A&M	•	5	6	2	0	6	Ole Miss	•	0	0	0	0	0
at Ole Miss	·	17	7	3	0	0	at Oklahoma	·	6	8	2	0	0	at LSU	·	1	1	1	1	 1
at Missouri	•	9	5	3	0	1	at No. 6 Alabama	•	6	5	2	0	3	No. 16 Kentucky	•	3	2	2	0	0
No. 25 Texas A&M	•	11	5	4	0		LSU	·	7	7	3	0	2	at No. 11 Auburn	·	4	1	0	0	0
		8	6	5	0	2				5	2		1	at Texas A&M		2	2		1	0
South Carolina	•						Texas	•	12			2			•			0		
at Vanderbilt	•	0	11	2	1	0	at Arkansas	•	13	6	4	0	3	No. 17 South Carolina		0	0	1	0	1
vs. Florida	•	2	8	2	0	0	vs. LSU	•	4	5	1	0	4	vs. LSU		4	3	0	0	1
vs. No. 4 Alabama	•	2	2	1	1	1	vs. No. 21 Missouri	•	4	5	3	0	1	vs. No. 5 Tennessee		2	1	0	1	0
vs. Pitt	•	2	7	2	0	0	vs. Baylor							vs. No. 12 Auburn		7	2	0	0	2
TOTALS	33	235	191	78	21	50	TOTALS	31	239	217	118	23	82	vs. Michigan State		0	5	2	0	2
														TOTALS	9	157	70	34	12	23
NO. 4 CAMERON MATTH							NO. 30 SHAWN JONES J													
OPPONENT	GS -	PTS	REB	ASST		STL	OPPONENT	GS	PTS	REB	ASST	BLK	STL	NO. 5 SHAWN JONES JF						
opponent vs. Arizona State		PTS 8	REB 9	ASST	1	3	OPPONENT Texas A&M-Corpus Christ	GS	PTS 3	REB 2	1	0	2	OPPONENT		PTS	R Reb	ASST	BLK	STL
OPPONENT	GS	PTS	REB	1 3		3	OPPONENT	GS	PTS	2 5				OPPONENT West Georgia				ASST 2	BLK 0	STL 2
opponent vs. Arizona State	GS •	PTS 8	REB 9	ASST	1	3	OPPONENT Texas A&M-Corpus Christ	GS	PTS 3	REB 2	1	0	2	OPPONENT	GS	PTS	REB			
opponent vs. Arizona State UT Martin	GS ·	PTS 8 12	9 4	1 3	1	3	OPPONENT Texas A&M-Corpus Christ vs. Akron	GS	PTS 3 3	2 5	1	0	1	OPPONENT West Georgia	GS	PTS 8	REB	2	0	2
opponent vs. Arizona State UT Martin North Alabama	• • • • • • • • • • • • • • • • • • •	8 12 6	9 4 6	1 3 4	1 0 0	3 0 5	OPPONENT Texas A&M-Corpus Christ vs. Akron Arkansas-Pine Bluff	GS	PTS 3 3 6	2 5 2	1 0 0	0 0 0	1 1	OPPONENT West Georgia Georgia State	GS	PTS 8 7	1 0	2	0	2
opponent vs. Arizona State UT Martin North Alabama vs. Washington State	• • • • • • • • • • • • • • • • • • •	8 12 6 13	9 4 6 7	1 3 4 1	1 0 0 1	3 0 5 3	OPPONENT Texas A&M-Corpus Christ vs. Akron Arkansas-Pine Bluff South Dakota	GS ti	PTS 3 3 6	2 5 2	1 0 0	0 0 0	1 1	OPPONENT West Georgia Georgia State Southeastern Louisiana	GS ·	PTS 8 7 9	1 0 2	2 0 1	0 1 1	0 0
vs. Arizona State UT Martin North Alabama vs. Washington State vs. Northwestern Nicholls	• • • • • • • • • • • • • • • • • • •	8 12 6 13 4 12	9 4 6 7 9 7	1 3 4 1 6	1 0 0 1	3 0 5 3 0	OPPONENT Texas A&M-Corpus Christ vs. Akron Arkansas-Pine Bluff South Dakota vs. Marquette vs. Utah	GS ti	PTS 3 3 6 5	2 5 2 4	1 0 0 1	0 0 0 2	1 1 1	OPPONENT West Georgia Georgia State Southeastern Louisiana vs. Utah at SMU • Southern Method	GS ·	PTS 8 7 9 0 0	1 0 2 3	2 0 1 0	0 1 1 1	0 0 0
vs. Arizona State UT Martin North Alabama vs. Washington State vs. Northwestern Nicholls at Georgia Tech	• • • • • • • • • • • • • • • • • • •	PTS 8 12 6 13 4 12 2	9 4 6 7 9 7 6	1 3 4 1 6 3 1	1 0 0 1 1 1 1	3 0 5 3 0 3	OPPONENT Texas A&M-Corpus Christ vs. Akron Arkansas-Pine Bluff South Dakota vs. Marquette vs. Utah Omaha	GS ti	PTS 3 3 6 5	2 5 2 4 2 2 2	1 0 0 1	0 0 0 2	1 1 1 1	OPPONENT West Georgia Georgia State Southeastern Louisiana vs. Utah at SMU • Southern Method vs. UNLV	GS ·	PTS 8 7 9 0 5	1 0 2 3 1	2 0 1 0 0	0 1 1 1 0	2 0 0 0 0
vs. Arizona State UT Martin North Alabama vs. Washington State vs. Northwestern Nicholls at Georgia Tech Southern	GS	PTS 8 12 6 13 4 12 2 12	9 4 6 7 9 7 6 4	1 3 4 1 6 3 1 2	1 0 0 1 1 1 1 1	3 0 5 3 0 3 1	OPPONENT Texas A&M-Corpus Christ vs. Akron Arkansas-Pine Bluff South Dakota vs. Marquette vs. Utah Omaha Mississispipi Valley State	ds ti	PTS 3 3 6 5	2 5 2 4	1 0 0 1	0 0 0 2	1 1 1	OPPONENT West Georgia Georgia State Southeastern Louisiana vs. Utah at SMU • Southern Method vs. UNLV vs. Butler	GS ·	PTS 8 7 9 0 0 0 5 2	REB 1 0 2 3 1 1 0	2 0 1 0 0 0	0 1 1 1 0 0	2 0 0 0 0 0 0
vs. Arizona State UT Martin North Alabama vs. Washington State vs. Northwestern Nicholls at Georgia Tech Southern vs. Tulane	GS	PTS 8 12 6 13 4 12 2 12 14	9 4 6 7 9 7 6 4 5	1 3 4 1 6 3 1 2 6	1 0 0 1 1 1 1 1	3 0 5 3 0 3 1 4 2	OPPONENT Texas A&M-Corpus Christ vs. Akron Arkansas-Pine Bluff South Dakota vs. Marquette vs. Utah Omaha Mississippi Valley State at Minnesota	GS ti DNP DNP	PTS 3 3 6 5	2 5 2 4 2 2 2	1 0 0 1	0 0 0 2	1 1 1 1	OPPONENT West Georgia Georgia State Southeastern Louisiana vs. Utah at SMU • Southern Method vs. UNLV vs. Butler No. 18 Pitt	• dist •	PTS 8 7 9 0 0 5 2 4	REB 1 0 2 3 1 1 0 5	2 0 1 0 0 0 0	0 1 1 1 0 0 0	2 0 0 0 0 0 0 2
vs. Arizona State UT Martin North Alabama vs. Washington State vs. Northwestern Nicholls at Georgia Tech Southern vs. Tulane Murray State	GS	PTS 8 12 6 13 4 12 2 12 14 13	9 4 6 7 9 7 6 4 5	1 3 4 1 6 3 1 2 6 1 1	1 0 0 1 1 1 1 1 1 1	3 0 5 3 0 3 1 4 2	OPPONENT Texas A&M-Corpus Christ vs. Akron Arkansas-Pine Bluff South Dakota vs. Marquette vs. Utah Omaha Mississippi Valley State at Minnesota vs. Jackson State	DNP DNP DNP	PTS 3 3 6 5	2 5 2 4 2 2 2	1 0 0 1	0 0 0 2	1 1 1 1	OPPONENT West Georgia Georgia State Southeastern Louisiana vs. Utah at SMU - Southern Method vs. UNLV vs. Butler No. 18 Pitt Prairie View A&M	GS ·	PTS 8 7 9 0 0 5 2 4 11	REB 1 0 2 3 1 1 0 5 3	2 0 1 0 0 0 0	0 1 1 1 0 0 0	2 0 0 0 0 0 0 2 0
vs. Arizona State UT Martin North Alabama vs. Washington State vs. Northwestern Nicholls at Georgia Tech Southern vs. Tulane Murray State vs. North Texas	GS	PTS 8 12 6 13 4 12 2 12 14 13 9	9 4 6 7 9 7 6 4 5 5	ASST 1 3 4 1 6 3 1 2 6 1 7	1 0 0 1 1 1 1 1 1 1 0 3	3 0 5 3 0 3 1 4 2 0 5	OPPONENT Texas A&M-Corpus Christ vs. Akron Arkansas-Pine Bluff South Dakota vs. Marquette vs. Utah Omaha Mississippi Valley State at Minnesota vs. Jackson State Nicholls	DNP DNP DNP DNP	PTS 3 3 6 5	2 5 2 4 2 2 2	1 0 0 1	0 0 0 2	1 1 1 2	OPPONENT West Georgia Georgia State Southeastern Louisiana vs. Utah at SMU - Southern Method vs. UNLV vs. Butler No. 18 Pitt Prairie View A&M vs. McNeese	• dist •	PTS 8 7 9 0 0 5 2 4 11 2	REB 1 0 2 3 1 1 0 5 3 6	2 0 1 0 0 0 0 0 1	0 1 1 1 0 0 0 0	2 0 0 0 0 0 2 0 1
vs. Arizona State UT Martin North Alabama vs. Washington State vs. Northwestern Nicholls at Georgia Tech Southern vs. Tulane Murray State vs. North Texas vs. Rutgers	GS	PTS 8 12 6 13 4 12 2 12 14 13 9 18	9 4 6 7 9 7 6 4 5 11	ASST 1 3 4 1 6 3 1 2 6 1 7	1 0 0 1 1 1 1 1 1 0 3	3 0 5 3 0 3 1 4 2 0 5	OPPONENT Texas A&M-Corpus Christ vs. Akron Arkansas-Pine Bluff South Dakota vs. Marquette vs. Utah Omaha Mississippi Valley State at Minnesota vs. Jackson State Nicholls vs. Drake	DNP DNP DNP DNP DNP	PTS 3 3 6 5	2 5 2 4 2 2 2	1 0 0 1	0 0 0 2	1 1 1 2	OPPONENT West Georgia Georgia State Southeastern Louisiana vs. Utah at SMU • Southern Method vs. UNLV vs. Butler No. 18 Pitt Prairie View A&M vs. McNeese vs. Central Michigan	• dist •	PTS 8 7 9 0 0 5 2 4 11 2 6	REB 1 0 2 3 1 1 0 5 3 6 1	2 0 1 0 0 0 0 0 1 0 0	0 1 1 1 0 0 0 0 0	2 0 0 0 0 0 2 0 1
vs. Arizona State UT Martin North Alabama vs. Washington State vs. Northwestern Nicholls at Georgia Tech Southern vs. Tulane Murray State vs. North Texas vs. Rutgers Bethune-Cookman	GS	PTS 8 12 6 13 4 12 2 12 14 13 9 18	9 4 6 7 9 7 6 4 5 5 12	ASST 1 3 4 1 6 3 1 2 6 1 7 1 6	1 0 0 1 1 1 1 1 1 0 3 0	3 0 5 3 0 3 1 4 2 0 5 1 6	OPPONENT Texas A&M-Corpus Christ vs. Akron Arkansas-Pine Bluff South Dakota vs. Marquette vs. Utah Omaha Mississippi Valley State at Minnesota vs. Jackson State Nicholls vs. Drake No. 8 Alabama	DNP DNP DNP DNP DNP DNP	PTS 3 3 6 5	2 5 2 4 2 2 2	1 0 0 1	0 0 0 2	1 1 1 2	OPPONENT West Georgia Georgia State Southeastern Louisiana vs. Utah at SMU • Southern Method vs. UNLV vs. Butler No. 18 Pitt Prairie View A&M vs. McNeese vs. Central Michigan at No. 21 Memphis	• dist •	PTS 8 7 9 0 0 5 2 4 11 2 6 9	REB 1 0 2 3 1 1 0 5 3 6 1 5	2 0 1 0 0 0 0 0 1 0 0 0	0 1 1 1 0 0 0 0 0 0	2 0 0 0 0 0 2 0 1 0 1
vs. Arizona State UT Martin North Alabama vs. Washington State vs. Northwestern Nicholls at Georgia Tech Southern vs. Tulane Murray State vs. North Texas vs. Rutgers Bethune-Cookman at South Carolina	GS	PTS 8 12 6 13 4 12 2 12 14 13 9 18 2 6	9 4 6 7 9 7 6 4 5 5 12 11 2 5	ASST 1 3 4 1 6 3 1 2 6 1 7 1 6 2	1 0 0 1 1 1 1 1 1 0 3 0	3 0 5 3 0 3 1 4 2 0 5 1 6 4	OPPONENT Texas A&M-Corpus Christ vs. Akron Arkansas-Pine Bluff South Dakota vs. Marquette vs. Utah Omaha Missispipi Valley State at Minnesota vs. Jackson State Nicholls vs. Drake No. 8 Alabama at No. 8 Tennessee	DNP DNP DNP DNP DNP DNP DNP	PTS 3 3 6 5	2 5 2 4 2 2 2	1 0 0 1	0 0 0 2	1 1 1 2	OPPONENT West Georgia Georgia State Southeastern Louisiana vs. Utah at SMU - Southern Method vs. UNLV vs. Butler No. 18 Pitt Prairie View A&M vs. McNeese vs. Central Michigan at No. 21 Memphis Bethune-Cookman	• dist •	PTS 8 7 9 0 0 5 2 4 11 2 6 9 4	REB 1 0 2 3 1 1 0 5 3 6 1 5 4	2 0 1 0 0 0 0 0 1 0 0 0 3 1	0 1 1 1 0 0 0 0 0 0 0	2 0 0 0 0 0 2 0 1 0 1 1
vs. Arizona State UT Martin North Alabama vs. Washington State vs. Northwestern Nicholls at Georgia Tech Southern vs. Tulane Murray State vs. North Texas vs. Rutgers Bethune-Cookman at South Carolina No. 5 Tennessee	GS	PTS 8 12 6 13 4 12 2 14 13 9 18 2 6 8	9 4 6 7 9 7 6 4 5 12 11 2 5 3	ASST 1 3 4 1 6 3 1 2 6 1 7 1 6 2 2	1 0 0 1 1 1 1 1 1 0 3 0 1 1	3 0 5 3 0 3 1 4 2 0 5 1 6 4 2	OPPONENT Texas A&M-Corpus Christ vs. Akron Arkansas-Pine Bluff South Dakota vs. Marquette vs. Utah Omaha Mississippi Valley State at Minnesota vs. Jackson State Nicholls vs. Drake No. 8 Alabama at No. 8 Tennessee Ole Miss	DNP DNP DNP DNP DNP DNP	PTS 3 3 6 5	2 5 2 4 1 1	1 0 0 1	0 0 0 2	2 1 1 1 1	West Georgia Georgia State Southeastern Louisiana vs. Utah at SMU - Southern Method vs. UNLV vs. Butler No. 18 Pitt Prairie View A&M vs. McNeese vs. Central Michigan at No. 21 Memphis Bethune-Cookman South Carolina	• dist •	PTS 8 7 9 0 0 5 2 4 11 2 6 9 4 2	REB 1 0 2 3 1 1 0 5 3 6 1 5 4 2	2 0 1 0 0 0 0 0 1 0 0 0 3 1 1	0 1 1 1 0 0 0 0 0 0 0 0 0	2 0 0 0 0 0 2 0 1 0 1 1 1
vs. Arizona State UT Martin North Alabama vs. Washington State vs. Northwestern Nicholls at Georgia Tech Southern vs. Tulane Murray State vs. North Texas vs. Rutgers Bethune-Cookman at South Carolina No. 5 Tennessee Alabama	GS	PTS 8 12 6 13 4 12 2 14 13 9 18 2 6 8 12	9 4 6 7 9 7 6 4 5 12 11 2 5 3 4	ASST 1 3 4 1 6 3 1 2 6 1 7 1 6 2 2 0	1 0 0 1 1 1 1 1 1 0 3 0 1 1 1 0	3 0 5 3 0 3 1 4 2 0 5 1 6 4 2	OPPONENT Texas A&M-Corpus Christ vs. Akron Arkansas-Pine Bluff South Dakota vs. Marquette vs. Utah Omaha Mississippi Valley State at Minnesota vs. Jackson State Nicholls vs. Drake No. 8 Alabama at No. 8 Tennessee Ole Miss at Georgia	DNP DNP DNP DNP DNP DNP DNP	9 PTS 3 3 6 5 5 5 6 6 6 6 6 6 6 6 6 6 6 6 6 6	2 5 2 4 2 1	1 0 0 1	0 0 0 2 1 0	2 1 1 1 2 1	West Georgia Georgia State Southeastern Louisiana vs. Utah at SMU - Southern Method vs. UNLV vs. Butler No. 18 Pitt Prairie View A&M vs. McNeese vs. Central Michigan at No. 21 Memphis Bethune-Cookman South Carolina at Vanderbilt	• dist •	PTS 8 7 9 0 0 5 2 4 11 2 6 6 9 4 2 7	REB 1 0 2 3 1 1 0 5 3 6 1 5 4 2 2	2 0 1 0 0 0 0 0 1 0 0 0 3 1 1 1	0 1 1 1 0 0 0 0 0 0 0 0 0 0	2 0 0 0 0 0 0 0 0 0 0 0 0 0 0 0 0 0 0 1
vs. Arizona State UT Martin North Alabama vs. Washington State vs. Northwestern Nicholls at Georgia Tech Southern vs. Tulane Murray State vs. North Texas vs. Rutgers Bethune-Cookman at South Carolina No. 5 Tennessee Alabama at No. 8 Kentucky	GS	PTS 8 12 6 13 4 12 2 12 14 13 9 18 2 6 8 12 8	9 4 6 7 9 7 6 4 5 5 12 11 2 5 3 4	ASST 1 3 4 1 6 3 1 2 6 1 7 1 6 2 2 0 6	1 0 0 1 1 1 1 1 1 0 3 0 1 1 1 0 0	3 0 5 3 0 3 1 4 2 0 5 1 6 4 2	OPPONENT Texas A&M-Corpus Christ vs. Akron Arkansas-Pine Bluff South Dakota vs. Marquette vs. Utah Omaha Mississippi Valley State at Minnesota vs. Jackson State Nicholls vs. Drake No. 8 Alabama at No. 8 Tennessee Ole Miss at Georgia at No. 21 Auburn	DNP DNP DNP DNP DNP DNP DNP	3 3 6 5 1 6 0 0	2 5 2 4 4 2 1 1	1 0 0 1	0 0 0 2 1 0	2 1 1 1 1 2 1	West Georgia Georgia State Southeastern Louisiana vs. Utah at SMU - Southern Method vs. UNLV vs. Butler No. 18 Pitt Prairie View A&M vs. McNeese vs. Central Michigan at No. 21 Memphis Bethune-Cookman South Carolina at Vanderbilt No. 6 Kentucky	• dist •	PTS 8 7 9 0 0 0 5 2 4 111 2 6 6 9 4 2 2 7 3	REB 1 0 2 3 1 1 0 5 3 6 1 5 4 2 2 3	2 0 1 0 0 0 0 0 1 0 0 0 3 1 1 1 1	0 1 1 1 0 0 0 0 0 0 0 0 0 0 0 0 0 0 0 0	2 0 0 0 0 0 0 2 0 0 1 1 1 1 1 1 1 1 1 1
vs. Arizona State UT Martin North Alabama vs. Washington State vs. Northwestern Nicholls at Georgia Tech Southern vs. Tulane Murray State vs. North Texas vs. Rutgers Bethune-Cookman at South Carolina No. 5 Tennessee Alabama at No. 8 Kentucky Vanderbilt	GS	8 8 12 6 6 13 13 14 12 2 12 12 14 13 13 9 18 12 2 6 6 8 12 8 4 4	9 4 6 7 9 7 6 4 5 11 2 5 3 4 8 6	ASST 1 3 4 1 6 3 1 2 6 1 7 1 6 2 2 0 6 2	1 0 0 1 1 1 1 1 1 0 3 0 1 1 0 0	3 0 5 3 0 3 1 4 2 0 5 1 6 4 2 0	OPPONENT Texas A&M-Corpus Christ vs. Akron Arkansas-Pine Bluff South Dakota vs. Marquette vs. Utah Omaha Mississippi Valley State at Minnesota vs. Jackson State Nicholls vs. Drake No. 8 Alabama at No. 8 Tennessee Ole Miss at Georgia at No. 21 Auburn No. 9 Tennessee	DNP DNP DNP DNP DNP DNP DNP	9 PTS 3 3 3 6 5 5 5 6 6 6 6 6 6 6 6 6 6 6 6 6	2 5 2 4 2 1	1 0 0 1	0 0 0 2 1 0 0 0 0 0	2 1 1 1 1 2 1	OPPONENT West Georgia Georgia State Southeastern Louisiana vs. Utah at SMU - Southern Method vs. UNLV vs. Butler No. 18 Pitt Prairie View A&M vs. McNeese vs. Central Michigan at No. 21 Memphis Bethune-Cookman South Carolina at Vanderbilt No. 6 Kentucky at No. 1 Auburn	• dist •	8 7 9 0 0 0 5 2 4 11 2 6 9 4 2 7 3 6 6	1 0 2 3 3 1 1 1 0 0 5 5 3 6 6 1 5 5 4 2 2 2 3 3 3 3	2 0 1 0 0 0 0 0 1 0 0 0 3 1 1 1 1 1 5	0 1 1 1 0 0 0 0 0 0 0 0 0 0 0 0 0 0 0 0	2 0 0 0 0 0 0 0 0 1 1 1 1 1 1 1 1 2 0 0
vs. Arizona State UT Martin North Alabama vs. Washington State vs. Northwestern Nicholls at Georgia Tech Southern vs. Tulane Murray State vs. North Texas vs. Rutgers Bethune-Cookman at South Carolina No. 5 Tennessee Alabama at No. 8 Kentucky Vanderbilt at Florida	GS	8 12 6 13 4 12 2 12 12 14 13 13 9 18 12 2 6 8 8 12 8 4 9 9	9 4 6 7 9 7 6 4 5 5 12 11 2 5 3 4 8 6 11	1 3 4 1 6 3 1 2 6 6 1 7 7 7 1 6 2 2 0 6 6 2 0 0 0 0 0 0 0 0 0 0 0 0 0	1 0 0 1 1 1 1 1 1 0 3 3 0 0 1 1 1 0 0 0 0	3 0 5 3 0 3 1 4 2 0 5 1 6 4 2 0	OPPONENT Texas A&M-Corpus Christ vs. Akron Arkansas-Pine Bluff South Dakota vs. Marquette vs. Utah Omaha Mississippi Valley State at Minnesota vs. Jackson State Nicholls vs. Drake No. 8 Alabama at No. 8 Tennessee Ole Miss at Georgia at No. 21 Auburn No. 9 Tennessee Florida	DNP	3 3 6 5 1 6 0 0	2 5 2 4 4 2 1 1	1 0 0 1	0 0 0 2 1 0	2 1 1 1 1 2 1	West Georgia Georgia State Southeastern Louisiana vs. Utah at SMU • Southern Method vs. UNLV vs. Butler No. 18 Pitt Prairie View A&M vs. McNeese vs. Central Michigan at No. 21 Memphis Bethune-Cookman South Carolina at Vanderbilt No. 6 Kentucky at No. 1 Auburn No. 21 Ole Miss	• dist •	8 7 9 0 0 0 5 2 4 11 2 6 6 9 4 2 7 3 6 5 5	1 0 2 3 3 1 1 1 0 0 5 5 3 6 6 1 1 5 5 4 4 2 2 2 3 3 3 1 1	2 0 1 0 0 0 0 0 1 0 0 3 1 1 1 1 5 0	0 1 1 1 0 0 0 0 0 0 0 0 0 0 0 0 0 0 0 0	2 0 0 0 0 0 0 0 1 1 1 1 1 1 1 1 2 0 0 0 1 1 1 1
vs. Arizona State UT Martin North Alabama vs. Washington State vs. Northwestern Nicholls at Georgia Tech Southern vs. Tulane Murray State vs. North Texas vs. Rutgers Bethune-Cookman at South Carolina No. 5 Tennessee Alabama at No. 8 Kentucky Vanderbilt at Florida No. 8 Auburn	GS	8 12 6 13 4 12 2 12 2 14 13 9 18 2 6 6 8 8 12 8	9 4 6 7 9 7 6 4 5 5 12 2 5 3 4 8 6 11 11	1 3 4 1 6 3 1 1 2 2 6 6 1 7 7 1 6 6 2 2 0 6 6 2 0 2 2	1 0 0 1 1 1 1 1 1 0 0 3 3 0 0 1 1 1 0 0 0 1 0 0 0 0	3 0 5 3 0 3 1 4 2 0 5 1 6 4 2 0 0 1 1 1 0 1 1 0 1 1 1 0 1 1 1 1 1 1	OPPONENT Texas A&M-Corpus Christ vs. Akron Arkansas-Pine Bluff South Dakota vs. Marquette vs. Utah Omaha Mississippi Valley State at Minnesota vs. Jackson State Nicholls vs. Drake No. 8 Alabama at No. 8 Tennessee Ole Miss at Georgia at No. 21 Auburn No. 9 Tennessee Florida at No. 2 Alabama	DNP	9 PTS 3 3 3 6 5 5 5 6 6 6 6 6 6 6 6 6 6 6 6 6	2 5 2 4 2 1	1 0 0 1	0 0 0 2 1 0 0 0 0 0	2 1 1 1 1 2 1	West Georgia Georgia State Southeastern Louisiana vs. Utah at SMU • Southern Method vs. UNLV vs. Butler No. 18 Pitt Prairie View A&M vs. McNeese vs. Central Michigan at No. 21 Memphis Bethune-Cookman South Carolina at Vanderbilt No. 6 Kentucky at No. 1 Auburn No. 21 Ole Miss at No. 6 Tennessee	• dist •	8 7 9 0 0 0 5 2 4 11 2 6 9 4 2 7 3 6 6	REB	2 0 1 0 0 0 0 0 1 0 0 3 1 1 1 1 5 0 0	0 1 1 1 0 0 0 0 0 0 0 0 0 0 0 0 0 0 0 0	2 0 0 0 0 0 0 0 0 1 1 1 1 1 1 1 2 0 0 0 1 0 0 1 0 1
vs. Arizona State UT Martin North Alabama vs. Washington State vs. Northwestern Nicholls at Georgia Tech Southern vs. Tulane Murray State vs. North Texas vs. Rutgers Bethune-Cookman at South Carolina No. 5 Tennessee Alabama at No. 8 Kentucky Vanderbilt at Florida	GS	8 12 6 13 4 12 2 12 12 14 13 13 9 18 12 2 6 8 8 12 8 4 9 9	9 4 6 7 9 7 6 4 5 5 12 11 2 5 3 4 8 6 11	1 3 4 1 6 3 1 2 6 6 1 7 7 7 1 6 2 2 0 6 6 2 0 0 0 0 0 0 0 0 0 0 0 0 0	1 0 0 1 1 1 1 1 1 0 3 3 0 0 1 1 1 0 0 0 0	3 0 5 3 0 3 1 4 2 0 5 1 6 4 2 0	OPPONENT Texas A&M-Corpus Christ vs. Akron Arkansas-Pine Bluff South Dakota vs. Marquette vs. Utah Omaha Mississippi Valley State at Minnesota vs. Jackson State Nicholls vs. Drake No. 8 Alabama at No. 8 Tennessee Ole Miss at Georgia at No. 21 Auburn No. 9 Tennessee Florida	DNP	9 PTS 3 3 3 6 5 5 5 6 6 6 6 6 6 6 6 6 6 6 6 6	2 5 2 4 2 1	1 0 0 1	0 0 0 2 1 0 0 0 0 0	2 1 1 1 1 2 1	West Georgia Georgia State Southeastern Louisiana vs. Utah at SMU • Southern Method vs. UNLV vs. Butler No. 18 Pitt Prairie View A&M vs. McNeese vs. Central Michigan at No. 21 Memphis Bethune-Cookman South Carolina at Vanderbilt No. 6 Kentucky at No. 1 Auburn No. 21 Ole Miss	• dist •	8 7 9 0 0 0 5 2 4 11 2 6 6 9 4 2 7 3 6 5 5	1 0 2 3 3 1 1 1 0 0 5 5 3 6 6 1 1 5 5 4 4 2 2 2 3 3 3 1 1	2 0 1 0 0 0 0 0 1 0 0 3 1 1 1 1 5 0	0 1 1 1 0 0 0 0 0 0 0 0 0 0 0 0 0 0 0 0	2 0 0 0 0 0 0 0 0 1 1 1 1 1 1 1 1 2 0 0 0 1 1 1 1
vs. Arizona State UT Martin North Alabama vs. Washington State vs. Northwestern Nicholls at Georgia Tech Southern vs. Tulane Murray State vs. North Texas vs. Rutgers Bethune-Cookman at South Carolina No. 5 Tennessee Alabama at No. 8 Kentucky Vanderbilt at Florida No. 8 Auburn	GS	8 12 6 13 4 12 2 12 2 14 13 9 18 2 6 6 8 8 12 8	9 4 6 7 9 7 6 4 5 5 12 2 5 3 4 8 6 11 11	1 3 4 1 6 3 1 1 2 2 6 6 1 7 7 1 6 6 2 2 0 6 6 2 0 2 2	1 0 0 1 1 1 1 1 1 0 0 3 3 0 0 1 1 1 0 0 0 1 0 0 0 0	3 0 5 3 0 3 1 4 2 0 5 1 6 4 2 0 0 1 1 1 0 1 1 0 1 1 1 0 1 1 1 1 1 1	OPPONENT Texas A&M-Corpus Christ vs. Akron Arkansas-Pine Bluff South Dakota vs. Marquette vs. Utah Omaha Mississippi Valley State at Minnesota vs. Jackson State Nicholls vs. Drake No. 8 Alabama at No. 8 Tennessee Ole Miss at Georgia at No. 21 Auburn No. 9 Tennessee Florida at No. 2 Alabama	DNP	9 PTS 3 3 3 6 5 5 5 5 6 6 6 6 6 6 6 6 6 6 6 6	2 5 2 4 2 1 1	1 0 0 1 1	0 0 0 2 1 0	2 1 1 1 2 1 1	West Georgia Georgia State Southeastern Louisiana vs. Utah at SMU • Southern Method vs. UNLV vs. Butler No. 18 Pitt Prairie View A&M vs. McNeese vs. Central Michigan at No. 21 Memphis Bethune-Cookman South Carolina at Vanderbilt No. 6 Kentucky at No. 1 Auburn No. 21 Ole Miss at No. 6 Tennessee	• dist •	8 7 9 0 0 5 2 4 11 2 6 9 4 2 7 3 6 6 5 0 0	REB	2 0 1 0 0 0 0 0 1 0 0 3 1 1 1 1 5 0 0	0 1 1 1 0 0 0 0 0 0 0 0 0 0 0 0 0 0 0 0	2 0 0 0 0 0 0 0 0 1 1 1 1 1 1 1 2 0 0 0 1 0 0 1 0 1
vs. Arizona State UT Martin North Alabama vs. Washington State vs. Northwestern Nicholls at Georgia Tech Southern vs. Tulane Murray State vs. North Texas vs. Rutgers Bethune-Cookman at South Carolina No. 5 Tennessee Alabama at No. 8 Kentucky Vanderbilt at Florida No. 8 Auburn at Ole Miss at No. 24 Alabama	GS	8 12 6 13 4 12 2 12 14 13 9 18 2 6 6 8 8 12 8 4 9 14 16	9 4 6 7 9 7 6 4 5 11 2 5 3 4 8 6 11 11 12	1 3 4 1 6 3 1 1 2 6 6 1 1 7 7 1 6 6 2 2 0 6 6 2 2 5 5	1 0 0 1 1 1 1 1 1 0 0 3 3 0 0 1 1 0 0 0 1 0 0 0 0	3 0 5 3 0 3 1 4 2 0 5 1 6 4 2 0 1 1 1 0 1 0 1 0 1 0 1 0 1 0 1 0 1 0	OPPONENT Texas A&M-Corpus Christ vs. Akron Arkansas-Pine Bluff South Dakota vs. Marquette vs. Utah Omaha Mississippi Valley State at Minnesota vs. Jackson State Nicholls vs. Drake No. 8 Alabama at No. 8 Tennessee Ole Miss at Georgia at No. 21 Auburn No. 9 Tennessee Florida at No. 2 Alabama No. 11 TCU - Texas Christia	DNP	3 3 6 5 1 6 0 0 0 0	2 5 2 4 2 1 1	1 0 0 1 1	0 0 0 2 1 0 0 0 0 1 0	2 1 1 1 1 2 1 1	West Georgia Georgia State Southeastern Louisiana vs. Utah at SMU • Southern Method vs. UNLV vs. Butler No. 18 Pitt Prairie View A&M vs. McNeese vs. Central Michigan at No. 21 Memphis Bethune-Cookman South Carolina at Vanderbilt No. 6 Kentucky at No. 1 Auburn No. 21 Ole Miss at No. 6 Tennessee at South Carolina	• dist •	8 7 9 0 0 0 5 2 4 11 2 6 9 4 2 7 3 6 6 5 0 0 0	REB	2 0 1 0 0 0 0 0 0 1 1 0 0 0 0 0 0 0 0 0	0 1 1 1 0 0 0 0 0 0 0 0 0 0 0 0 0 0 0 0	2 0 0 0 0 0 0 0 0 1 1 1 1 1 1 1 2 0 0 0 0
vs. Arizona State UT Martin North Alabama vs. Washington State vs. Northwestern Nicholls at Georgia Tech Southern vs. Tulane Murray State vs. North Texas vs. Rutgers Bethune-Cookman at South Carolina No. 5 Tennessee Alabama at No. 8 Kentucky Vanderbilt at Florida No. 8 Auburn at Ole Miss at No. 24 Alabama Georgia	GS	8 12 6 13 4 12 12 14 13 9 18 12 6 8 8 12 8 4 9 14 16 2	9 4 6 7 9 7 6 4 5 5 12 11 2 5 3 4 8 6 11 11 12 6	1 3 4 1 6 6 3 1 1 2 6 6 1 1 7 7 1 6 6 2 2 0 6 6 6 2 2 0 5 5 0	1 0 0 1 1 1 1 1 1 0 3 0 0 1 1 1 0 0 0 0	3 0 5 3 0 3 1 4 2 0 5 5 1 6 4 2 0 1 1 1 0 1 1 0 1 1 0 1 1 1 0 0 1 1 1 1 0 1 1 1 1 0 1	OPPONENT Texas A&M-Corpus Christ vs. Akron Arkansas-Pine Bluff South Dakota vs. Marquette vs. Utah Omaha Mississippi Valley State at Minnesota vs. Jackson State Nicholls vs. Drake No. 8 Alabama at No. 8 Tennessee Ole Miss at Georgia at No. 21 Auburn No. 9 Tennessee Florida at No. 2 Alabama No. 11 TCU - Texas Christic at South Carolina	DNP	3 3 6 5 1 6 0 0 0 0 0	2 5 2 4 2 1 1 0 0 0	1 0 0 1 1 1 0 0 0 1 1	0 0 2 2 1 0 0 0 0 1 0	2 1 1 1 1 2 1 1 0 0 0 0	West Georgia Georgia State Southeastern Louisiana vs. Utah at SMU - Southern Method vs. UNLV vs. Butler No. 18 Pitt Prairie View A&M vs. McNeese vs. Central Michigan at No. 21 Memphis Bethune-Cookman South Carolina at Vanderbilt No. 6 Kentucky at No. 1 Auburn No. 21 Ole Miss at No. 6 Tennessee at South Carolina No. 4 Alabama No. 20 Missouri	• dist •	8 7 9 0 0 5 2 4 11 2 6 9 9 4 2 7 3 6 5 0 0 0 5 0 0 0 0 0 0 0 0 0 0 0 0 0 0	REB	2 0 1 0 0 0 0 0 0 1 0 0 0 0 0 0 0 0 0 0	0 1 1 1 0 0 0 0 0 0 0 0 0 0 0 0 0 0 0 0	2 0 0 0 0 0 0 0 0 0 0 0 0 0 0 0 0 0 0 0
vs. Arizona State UT Martin North Alabama vs. Washington State vs. Northwestern Nicholls at Georgia Tech Southern vs. Tulane Murray State vs. North Texas vs. Rutgers Bethune-Cookman at South Carolina No. 5 Tennessee Alabama at No. 8 Kentucky Vanderbilt at Florida No. 8 Auburn at Ole Miss at No. 24 Alabama Georgia at Missouri	GS	8 12 6 13 4 12 2 12 12 14 13 9 18 2 2 6 6 8 12 8 4 9 14 16 2 9 9 9	PEB 9 4 6 7 9 7 6 4 5 11 2 3 4 8 6 11 12 6 11 7	1 3 4 1 6 6 3 1 2 6 6 1 7 7 1 6 6 2 2 0 0 6 6 2 2 0 0 4 4 4	1 0 0 1 1 1 1 1 0 3 0 0 1 1 1 0 0 0 0 0	3 0 5 3 0 3 1 4 4 2 0 5 5 1 1 6 4 2 0 1 1 1 0 1 1 0 1 1 0 1 1 0 1 1 1 0 1 1 1 0 1 1 1 0 1 1 1 1 1 0 1	OPPONENT Texas A&M-Corpus Christ vs. Akron Arkansas-Pine Bluff South Dakota vs. Marquette vs. Utah Omaha Mississippi Valley State at Minnesota vs. Jackson State Nicholls vs. Drake No. 8 Alabama at No. 8 Tennessee Ole Miss at Georgia at No. 21 Auburn No. 9 Tennessee Florida at No. 2 Alabama No. 11 TCU • Texas Christia at South Carolina Missouri LSU	DNP	3 3 6 5 1 6 6 0 0 0 0 0 0 0 0 0	2 5 2 4 1 1 0 0 0 1 1 0 0 2	1 0 0 1 1 1 0 0 1 1 2 0 0 1	0 0 0 2 1 0 0 0 0 0 0 0	2 1 1 1 1 2 1 1 0 0 0 0	West Georgia Georgia State Southeastern Louisiana vs. Utah at SMU - Southern Method vs. UNLV vs. Butler No. 18 Pitt Prairie View A&M vs. McNeese vs. Central Michigan at No. 21 Memphis Bethune-Cookman South Carolina at Vanderbilt No. 6 Kentucky at No. 1 Auburn No. 21 Ole Miss at No. 6 Tennessee at South Carolina No. 4 Alabama No. 20 Missouri at Georgia	• dist •	8 7 9 0 0 5 2 4 111 2 6 9 4 2 7 3 6 5 5 0 0 0 0 4 4 2 7 0 0 0 0 0 0 0 0 0 0 0 0 0 0 0 0 0 0	REB	2 0 1 0 0 0 0 0 0 0 0 0 0 0 0 0 0 0 0 0	0 1 1 1 0 0 0 0 0 0 0 0 0 0 0 0 0 0 0 0	2 2 0 0 0 0 0 0 0 0 1 1 1 1 1 1 1 1 1 1
vs. Arizona State UT Martin North Alabama vs. Washington State vs. Northwestern Nicholls at Georgia Tech Southern vs. Tulane Murray State vs. North Texas vs. Rutgers Bethune-Cookman at South Carolina No. 5 Tennessee Alabama at No. 8 Kentucky Vanderbilt at Florida No. 8 Auburn at Ole Miss at No. 24 Alabama Georgia at Missouri Arkansas	GS	8 12 6 13 4 12 2 12 14 13 9 18 2 6 6 8 12 8 4 4 9 9 14 16 2 9 9 9 17	PEB 9 4 6 7 9 7 6 4 5 11 2 5 3 4 8 6 11 11 12 6 11 7 10	1 3 4 1 6 6 3 1 1 2 6 6 1 7 7 1 6 6 2 2 0 0 6 6 2 2 0 0 4 4 4 3 3	1 0 0 1 1 1 1 1 1 0 3 3 0 1 1 1 0 0 0 0	3 0 5 3 0 3 1 4 2 0 5 1 1 6 4 2 0 1 1 0 1 0 1 0 1 0 1 0 1 0 1 0 1 0 1	OPPONENT Texas A&M-Corpus Christ vs. Akron Arkansas-Pine Bluff South Dakota vs. Marquette vs. Utah Omaha Mississippi Valley State at Minnesota vs. Jackson State Nicholls vs. Drake No. 8 Alabama at No. 8 Tennessee Ole Miss at Georgia at No. 21 Auburn No. 9 Tennessee Florida at No. 2 Alabama No. 11 TCU • Texas Christia at South Carolina Missouri LSU at Arkansas	DNP	3 3 6 5 1 6 6 0 0 0 0 0 0 0 0 6	2 5 2 4 1 1 0 0 0 1 0 0 0 2 3	1 0 0 1 1 1 1 0 0 1 1	0 0 0 2 1 0 0 0 0 0 0 0 0	2 1 1 1 1 2 1 2 1 0 0 0 0 0 0	West Georgia Georgia State Southeastern Louisiana vs. Utah at SMU - Southern Method vs. UNLV vs. Butler No. 18 Pitt Prairie View A&M vs. McNeese vs. Central Michigan at No. 21 Memphis Bethune-Cookman South Carolina at Vanderbilt No. 6 Kentucky at No. 1 Auburn No. 21 Ole Miss at No. 6 Tennessee at South Carolina No. 4 Alabama No. 20 Missouri at Georgia No. 3 Florida	• dist •	8 7 9 0 0 5 2 4 111 2 6 9 4 2 7 3 6 5 5 0 0 0 4 4 2 7 0 0 0 0 0 0 0 0 0 0 0 0 0 0 0 0 0 0	REB	2 0 1 0 0 0 0 0 0 0 1 1 1 1 1 5 0 0 0 0 1 1 1 1	0 1 1 1 0 0 0 0 0 0 0 0 0 0 0 0 0 0 0 0	2 0 0 0 0 0 2 0 1 1 1 1 1 1 1 2 0 0 0 0
vs. Arizona State UT Martin North Alabama vs. Washington State vs. Northwestern Nicholls at Georgia Tech Southern vs. Tulane Murray State vs. North Texas vs. Rutgers Bethune-Cookman at South Carolina No. 5 Tennessee Alabama at No. 8 Kentucky Vanderbilt at Florida No. 8 Auburn at Ole Miss at No. 24 Alabama Georgia at Missouri Arkansas Ole Miss	GS	8 12 6 13 4 12 2 12 14 14 15 8 8 12 8 4 4 9 9 17 17 11	PEB 9 4 6 7 9 7 6 4 5 11 2 5 3 4 8 6 11 11 12 6 11 7 10 6	1 3 4 1 6 6 3 1 1 2 6 6 1 7 7 1 6 6 2 2 0 6 6 2 2 0 0 6 4 4 4 3 3 3 3	1 0 0 1 1 1 1 1 1 0 0 3 0 0 1 1 1 0 0 0 0	3 0 5 3 0 3 1 4 2 0 5 1 1 6 4 2 0 1 1 0 1 0 1 0 1 0 1 0 1 0 1 1 0 1 0	OPPONENT Texas A&M-Corpus Christ vs. Akron Arkansas-Pine Bluff South Dakota vs. Marquette vs. Utah Omaha Mississippi Valley State at Minnesota vs. Jackson State Nicholls vs. Drake No. 8 Alabama at No. 8 Tennessee Ole Miss at Georgia at No. 21 Auburn No. 9 Tennessee Florida at No. 2 Alabama No. 11 TCU - Texas Christia at South Carolina Missouri LSU at Arkansas Kentucky	DNP	3 3 6 5 1 6 0 0 0 0 0 0 0 6 5	2 5 2 4 1 1 0 0 0 0 2 3 1	1 0 0 1 1 1 0 0 0 1 1 2 0 0 1 1	0 0 0 2 1 0 0 0 0 0 0 0 0 0 0	2 1 1 1 1 2 1 0 0 0 0 0 0 0 0 0	West Georgia Georgia State Southeastern Louisiana vs. Utah at SMU - Southern Method vs. UNLV vs. Butler No. 18 Pitt Prairie View A&M vs. McNeese vs. Central Michigan at No. 21 Memphis Bethune-Cookman South Carolina at Vanderbilt No. 6 Kentucky at No. 1 Auburn No. 21 Ole Miss at No. 6 Tennessee at South Carolina No. 4 Alabama No. 20 Missouri at Georgia No. 3 Florida at No. 19 Ole Miss	• dist •	8 7 9 0 0 5 2 4 111 2 6 9 4 2 7 3 6 5 5 0 0 4 4 2 7 4 4 2 6 0 0 0 0 0 0 0 0 0 0 0 0 0 0 0 0 0 0	REB	2 0 1 0 0 0 0 0 0 0 1 1 0 0 0 0 0 1	0 1 1 1 0 0 0 0 0 0 0 0 0 0 0 0 0 0 0 0	2 0 0 0 0 0 0 0 0 0 0 0 0 0 0 0 0 0 0 0
vs. Arizona State UT Martin North Alabama vs. Washington State vs. Northwestern Nicholls at Georgia Tech Southern vs. Tulane Murray State vs. North Texas vs. Rutgers Bethune-Cookman at South Carolina No. 5 Tennessee Alabama at No. 8 Kentucky Vanderbilt at Florida No. 8 Auburn at Ole Miss at No. 24 Alabama Georgia at Missouri Arkansas Ole Miss at LSU	GS	8 12 6 13 4 12 2 12 14 13 9 18 2 6 8 12 8 4 4 9 9 14 16 6 2 9 9 9 17 11 8	REB 9 4 6 7 9 7 6 4 5 11 2 5 3 4 8 6 11 12 6 11 7 10 6 1	1 3 4 1 6 6 3 1 2 6 6 1 7 7 1 6 6 2 2 0 0 6 6 2 2 0 0 4 4 3 3 3 2 2	1 0 0 1 1 1 1 1 1 1 0 0 0 1 1 0 0 0 0 0	3 0 5 3 0 3 1 4 2 0 5 1 1 6 4 2 0 1 1 0 1 0 1 0 1 0 1 0 1 0 0 0 0 0 0	OPPONENT Texas A&M-Corpus Christ vs. Akron Arkansas-Pine Bluff South Dakota vs. Marquette vs. Utah Omaha Mississippi Valley State at Minnesota vs. Jackson State Nicholls vs. Drake No. 8 Alabama at No. 8 Tennessee Ole Miss at Georgia at No. 21 Auburn No. 9 Tennessee Florida at No. 2 Alabama No. 11 TCU - Texas Christia at South Carolina Missouri LSU at Arkansas Kentucky at Ole Miss	DNP	9 PTS 3 3 6 5 1 6 0 0 0 0 3 0 0 0 5 0 5 5	2 5 2 4 1 0 0 1 0 0 0 2 3 1 3	1 0 0 1 1 1 0 0 1 1 0 0 1 1 0 0 1 1	0 0 0 2 1 0 0 0 0 0 0 0 0 0 0 0 0 0 0 0	2 1 1 1 1 2 1 1 0 0 0 0 0 0 0 0 0	West Georgia Georgia State Southeastern Louisiana vs. Utah at SMU - Southern Method vs. UNLV vs. Butler No. 18 Pitt Prairie View A&M vs. McNeese vs. Central Michigan at No. 21 Memphis Bethune-Cookman South Carolina at Vanderbilt No. 6 Kentucky at No. 1 Auburn No. 21 Ole Miss at No. 6 Tennessee at South Carolina No. 4 Alabama No. 20 Missouri at Georgia No. 3 Florida at No. 19 Ole Miss No. 7 Texas A&M	• dist •	8 7 9 0 0 5 2 4 111 2 6 9 4 2 7 3 6 5 0 0 4 2 4 2 7 4 2 6 0 0 0 0 0 0 0 0 0 0 0 0 0 0 0 0 0 0	REB	2 0 1 0 0 0 0 0 0 1 1 1 1 1 5 0 0 1 1 1 0 0 1 1 1 1	0 1 1 1 0 0 0 0 0 0 0 0 0 0 0 0 0 0 0 0	2 0 0 0 0 0 0 0 0 0 0 0 0 0 0 0 0 0 0 0
vs. Arizona State UT Martin North Alabama vs. Washington State vs. Northwestern Nicholls at Georgia Tech Southern vs. Tulane Murray State vs. North Texas vs. Rutgers Bethune-Cookman at South Carolina No. 5 Tennessee Alabama at No. 8 Kentucky Vanderbilt at Florida No. 8 Auburn at Ole Miss at No. 24 Alabama Georgia at Missouri Arkansas Ole Miss at LSU No. 16 Kentucky	GS	8 12 6 13 4 12 2 12 14 13 9 18 2 6 8 12 8 4 4 9 9 14 16 2 9 9 9 17 11 8 7 7	REB 9 4 6 7 9 7 6 4 5 11 2 5 3 4 8 6 11 12 6 11 7 10 6 1 7	1 3 4 1 6 6 3 1 2 2 6 6 1 7 7 1 6 6 2 2 2 0 6 6 2 2 0 0 4 4 3 3 3 2 2 6 6	1 0 0 1 1 1 1 1 1 0 0 0 1 1 0 0 0 0 0 0	3 0 5 3 0 3 1 4 2 0 5 5 1 6 4 2 0 0 1 1 0 1 0 1 0 1 0 0 0 0 0 0 0 0 0	OPPONENT Texas A&M-Corpus Christ vs. Akron Arkansas-Pine Bluff South Dakota vs. Marquette vs. Utah Omaha Mississippi Valley State at Minnesota vs. Jackson State Nicholls vs. Drake No. 8 Alabama at No. 8 Tennessee Ole Miss at Georgia at No. 21 Auburn No. 9 Tennessee Florida at No. 2 Alabama No. 11 TCU • Texas Christia at South Carolina Missouri LSU at Arkansas Kentucky at Ole Miss at Missouri	DNP	9 PTS 3 3 6 5 1 6 0 0 0 0 3 0 0 0 5 0 5 5 5	2 5 2 4 1 0 0 1 0 0 0 2 3 1 3	1 0 0 1 1 1 0 0 1 1 0 0 1 1 0 0 0 1 0	0 0 0 2 1 0 0 0 0 0 0 0 0 0 0 0 0 0 0 0	2 1 1 1 1 2 1 0 0 0 0 0 0 0 0 0 0	West Georgia Georgia State Southeastern Louisiana vs. Utah at SMU - Southern Method vs. UNLV vs. Butler No. 18 Pitt Prairie View A&M vs. McNeese vs. Central Michigan at No. 21 Memphis Bethune-Cookman South Carolina at Vanderbilt No. 6 Kentucky at No. 1 Auburn No. 21 Ole Miss at No. 6 Tennessee at South Carolina No. 4 Alabama No. 20 Missouri at Georgia No. 3 Florida at No. 19 Ole Miss No. 7 Texas A&M at Oklahoma	• dist •	8 7 9 0 0 5 2 4 11 2 6 9 4 2 7 3 6 5 0 0 4 4 2 7 3 6 0 0 0 4 1 0 0 0 0 0 0 0 0 0 0 0 0 0 0 0	REB	2 0 1 0 0 0 0 0 0 1 1 1 1 1 5 0 0 1 1 1 0 0 0 1 1 1 1	0 1 1 1 0 0 0 0 0 0 0 0 0 0 0 0 0 0 0 0	2 0 0 0 0 0 0 0 0 0 0 0 0 0 0 0 0 0 0 0
vs. Arizona State UT Martin North Alabama vs. Washington State vs. Northwestern Nicholls at Georgia Tech Southern vs. Tulane Murray State vs. North Texas vs. Rutgers Bethune-Cookman at South Carolina No. 5 Tennessee Alabama at No. 8 Kentucky Vanderbilt at Florida No. 8 Auburn at Ole Miss at Mo. 24 Alabama Georgia at Missouri Arkansas Ole Miss at LSU No. 16 Kentucky at No. 11 Auburn	GS	8 12 6 13 4 12 2 12 14 13 9 18 2 6 8 8 12 8 4 9 9 14 16 2 9 9 9 17 11 8 8 7 3 3	REB 9 4 6 7 9 7 6 4 5 12 12 3 4 8 6 11 12 6 11 7 10	1 3 4 1 6 6 3 1 2 2 6 6 1 7 7 1 6 6 2 2 2 0 0 6 6 2 2 0 0 4 4 4 3 3 3 2 2 6 6 3 3	1 0 0 1 1 1 1 1 1 0 0 0 0 1 1 0 0 0 0 0	3 0 5 3 0 3 1 4 2 0 5 5 1 6 4 2 0 0 1 1 0 1 0 1 0 1 0 0 1 0 0 0 0 0 0	OPPONENT Texas A&M-Corpus Christ vs. Akron Arkansas-Pine Bluff South Dakota vs. Marquette vs. Utah Omaha Mississippi Valley State at Minnesota vs. Jackson State Nicholls vs. Drake No. 8 Alabama at No. 8 Tennessee Ole Miss at Georgia at No. 21 Auburn No. 9 Tennessee Florida at No. 2 Alabama No. 11 TCU - Texas Christic at South Carolina Missouri LSU at Arkansas Kentucky at Ole Miss at Missouri No. 25 Texas A&M	DNP	9 PTS 3 3 6 5 5 6 6 PTS 1 0 0 0 0 0 0 0 0 0 0 0 0 0 0 0 0 0 0 0	2 5 2 4 1 0 0 1 0 0 0 2 3 1 1 0	1 0 0 1 1 1 0 0 1 1 0 0 0 1 1 0 0 0 0 0	0 0 0 2 1 0 0 0 0 0 0 0 0 0 0 0 0 0 0 0	2 1 1 1 1 2 1 0 0 0 0 0 0 0 0 0 1 1 2	West Georgia Georgia State Southeastern Louisiana vs. Utah at SMU - Southern Method vs. UNLV vs. Butler No. 18 Pitt Prairie View A&M vs. McNeese vs. Central Michigan at No. 21 Memphis Bethune-Cookman South Carolina at Vanderbilt No. 6 Kentucky at No. 1 Auburn No. 21 Ole Miss at No. 6 Tennessee at South Carolina No. 4 Alabama No. 20 Missouri at Georgia No. 3 Florida at No. 19 Ole Miss No. 7 Texas A&M at Oklahoma at No. 6 Alabama	• dist •	8 7 9 0 0 5 2 4 11 2 6 6 9 4 2 7 3 6 5 0 0 4 4 2 7 3 6 6 9 0 0 4 4 1 0 0 0 0 0 0 0 0 0 0 0 0 0 0 0	REB	2 0 1 0 0 0 0 0 0 0 0 0 0 0 0 0 0 1 1 1 1 1 1 1 0 0 0 1 1 1 0	0 1 1 1 0 0 0 0 0 0 0 0 0 0 0 0 0 0 0 0	2 2 0 0 0 0 0 0 0 0 0 0 1 1 1 1 1 1 1 1
vs. Arizona State UT Martin North Alabama vs. Washington State vs. Northwestern Nicholls at Georgia Tech Southern vs. Tulane Murray State vs. North Texas vs. Rutgers Bethune-Cookman at South Carolina No. 5 Tennessee Alabama at No. 8 Kentucky Vanderbilt at Florida No. 8 Auburn at Ole Miss at No. 24 Alabama Georgia at Missouri Arkansas Ole Miss at LSU No. 16 Kentucky at No. 11 Auburn at Texas A&M	GS	8 12 6 13 4 12 2 12 14 13 9 18 2 6 8 8 12 8 4 9 9 14 16 2 9 9 9 17 11 8 7 7 3 12	REB 9 4 6 7 9 7 6 4 5 11 2 3 4 8 6 11 12 6 11 7 10 4	1 3 4 1 6 3 1 1 2 6 6 1 7 7 1 6 6 2 2 0 0 6 6 2 0 0 2 2 5 5 0 0 4 4 4 3 3 3 2 2 6 6 3 3 1 1	1 0 0 1 1 1 1 1 1 1 0 0 0 0 1 1 0 0 0 0	3 0 5 3 0 3 1 4 2 0 5 5 1 6 4 2 0 0 1 1 0 1 0 1 0 1 0 1 0 0 3 1 1 0 0 0 3 1 0 0 0 3 1 0 0 0 0	OPPONENT Texas A&M-Corpus Christ vs. Akron Arkansas-Pine Bluff South Dakota vs. Marquette vs. Utah Omaha Mississippi Valley State at Minnesota vs. Jackson State Nicholls vs. Drake No. 8 Alabama at No. 8 Tennessee Ole Miss at Georgia at No. 21 Auburn No. 9 Tennessee Florida at No. 2 Alabama No. 11 TCU • Texas Christic at South Carolina Missouri LSU at Arkansas Kentucky at Ole Miss at Missouri No. 25 Texas A&M South Carolina	DNP	9 PTS 3 3 6 5 1 6 0 0 0 0 0 3 0 0 6 5 5 6 11	2 5 2 4 1 0 0 1 0 0 0 0 2 3 1 1 0 4	1 0 0 1 1 1 0 0 1 1 0 0 0 1 1 0 0 0 0 0	0 0 0 2 1 0 0 0 0 0 0 0 0 0 0 0 0 0 0 0	2 1 1 1 1 2 1 0 0 0 0 0 0 0 0 0 1 1 0 0 0 0	West Georgia Georgia State Southeastern Louisiana vs. Utah at SMU - Southern Method vs. UNLV vs. Butler No. 18 Pitt Prairie View A&M vs. McNeese vs. Central Michigan at No. 21 Memphis Bethune-Cookman South Carolina at Vanderbilt No. 6 Kentucky at No. 1 Auburn No. 21 Ole Miss at No. 6 Tennessee at South Carolina No. 4 Alabama No. 20 Missouri at Georgia No. 3 Florida at No. 19 Ole Miss No. 7 Texas A&M at Oklahoma at No. 6 Alabama LSU	• dist •	8 7 9 0 0 5 2 4 11 2 6 6 9 4 2 7 3 6 5 0 0 4 4 2 7 3 6 6 5 0 0 0 0 0 0 0 0 0 0 0 0 0 0 0 0 0	REB	2 0 1 0 0 0 0 0 0 0 0 0 0 0 0 0 0 0 0 0	0 1 1 1 0 0 0 0 0 0 0 0 0 0 0 0 0 0 0 0	2 0 0 0 0 0 0 0 0 0 0 0 0 0 0 0 0 0 0 0
vs. Arizona State UT Martin North Alabama vs. Washington State vs. Northwestern Nicholls at Georgia Tech Southern vs. Tulane Murray State vs. North Texas vs. Rutgers Bethune-Cookman at South Carolina No. 5 Tennessee Alabama at No. 8 Kentucky Vanderbilt at Florida No. 8 Auburn at Ole Miss at No. 24 Alabama Georgia at Missouri Arkansas Ole Miss at LSU No. 16 Kentucky at No. 11 Auburn at Texas A&M No. 17 South Carolina	GS	8 12 6 13 4 12 2 14 13 9 18 2 6 6 8 12 8 4 9 9 14 16 2 9 9 9 17 7 11 8 8 7 3 3 12 18	REB 9 4 6 7 9 7 6 4 5 11 2 5 4 8 6 11 11 12 6 11 7 10 4 11	1 3 4 1 6 6 3 1 1 2 6 6 1 7 7 1 6 6 2 2 2 5 5 0 0 4 4 4 3 3 3 2 2 6 6 3 1 1 4	1 0 0 1 1 1 1 1 1 1 0 0 0 0 1 1 0 0 0 0	3 0 5 3 0 3 1 4 2 0 5 5 1 6 4 2 0 0 1 0 1 0 0 1 0 0 1 0 0 0 0 0 0 0 0	OPPONENT Texas A&M-Corpus Christ vs. Akron Arkansas-Pine Bluff South Dakota vs. Marquette vs. Utah Omaha Mississippi Valley State at Minnesota vs. Jackson State Nicholls vs. Drake No. 8 Alabama at No. 8 Tennessee Ole Miss at Georgia at No. 21 Auburn No. 9 Tennessee Florida at No. 2 Alabama No. 11 TCU - Texas Christia at South Carolina Missouri LSU at Arkansas Kentucky at Ole Miss at Missouri No. 25 Texas A&M South Carolina at Vanderbilt	DNP	9 PTS 3 3 6 5 1 6 0 0 0 0 0 3 0 0 6 5 5 6 11 7	2 5 2 4 1 0 0 0 0 2 3 1 1 0 0 4 2 4	1 0 0 1 1 1 0 0 0 1 1 0 0 0 1 0 0 0 0 0	0 0 0 2 1 0 0 0 0 0 0 0 0 0 0 0 0 0 0 0	2 1 1 1 1 2 1 1 0 0 0 0 0 0 0 0 1 1 0 0 0 0	West Georgia Georgia State Southeastern Louisiana vs. Utah at SMU - Southern Method vs. UNLV vs. Butler No. 18 Pitt Prairie View A&M vs. McNeese vs. Central Michigan at No. 21 Memphis Bethune-Cookman South Carolina at Vanderbilt No. 6 Kentucky at No. 1 Auburn No. 21 Ole Miss at No. 6 Tennessee at South Carolina No. 4 Alabama No. 20 Missouri at Georgia No. 3 Florida at No. 19 Ole Miss No. 7 Texas A&M at Oklahoma at No. 6 Alabama LSU Texas	• dist •	8 7 9 0 0 5 2 4 11 2 6 9 4 2 7 3 3 6 5 5 0 0 4 4 2 7 7 3 3 6 6 9 0 0 4 4 6 6 6 7 7 7 7 8 7 8 7 8 7 8 7 8 7 8 7 8	REB	2 0 1 0 0 0 0 0 0 0 0 0 0 0 0 0 0 0 0 0	0 1 1 1 0 0 0 0 0 0 0 0 0 0 0 0 0 0 0 0	2 0 0 0 0 0 0 0 0 0 0 0 0 0 0 0 0 0 0 0
vs. Arizona State UT Martin North Alabama vs. Washington State vs. Northwestern Nicholls at Georgia Tech Southern vs. Tulane Murray State vs. North Texas vs. Rutgers Bethune-Cookman at South Carolina No. 5 Tennessee Alabama at No. 8 Kentucky Vanderbilt at Florida No. 8 Auburn at Ole Miss at No. 24 Alabama Georgia at Missouri Arkansas Ole Miss at LSU No. 16 Kentucky at No. 11 Auburn at Texas A&M No. 17 South Carolina vs. LSU	GS	8 12 6 13 4 12 2 14 13 9 18 2 6 6 8 12 8 4 9 9 17 11 8 7 7 3 12 18 3 3	REB 9 4 6 7 9 7 6 4 5 11 2 5 12 11 12 6 11 7 10 6 1 7 10 4 11 1	1 3 4 1 6 6 3 1 1 2 6 6 1 7 7 1 6 6 2 2 2 0 6 6 2 2 0 0 4 4 4 3 3 3 2 2 6 6 3 3 1 4 4 3 3	1 0 0 1 1 1 1 1 0 3 0 0 1 1 1 0 0 0 0 0	3 0 5 3 0 3 1 4 4 2 0 5 5 1 6 4 2 0 1 1 0 1 0 0 1 1 0 0 0 1 0 1 0 0 0 0	OPPONENT Texas A&M-Corpus Christ vs. Akron Arkansas-Pine Bluff South Dakota vs. Marquette vs. Utah Omaha Mississippi Valley State at Minnesota vs. Jackson State Nicholls vs. Drake No. 8 Alabama at No. 8 Tennessee Ole Miss at Georgia at No. 21 Auburn No. 9 Tennessee Florida at No. 2 Alabama No. 11 TCU • Texas Christic at South Carolina Missouri LSU at Arkansas Kentucky at Ole Miss at Missouri No. 25 Texas A&M South Carolina at Vanderbilt vs. Florida	DNP	9 PTS 3 3 6 5 1 6 0 0 0 0 0 0 5 5 6 11 7 3	2 5 2 4 1 1 0 0 0 0 2 3 3 1 1 0 0 4 2 3 3 1	1 0 0 1 1 1 0 0 0 1 1 0 0 0 1 0 0 0 0 0	0 0 0 2 1 0 0 0 0 0 0 0 0 0 0 0 0 0 0 0	2 1 1 1 1 2 1 0 0 0 0 0 0 0 0 1 1 2 0 0 0 0	West Georgia Georgia State Southeastern Louisiana vs. Utah at SMU - Southern Method vs. UNLV vs. Butler No. 18 Pitt Prairie View A&M vs. McNeese vs. Central Michigan at No. 21 Memphis Bethune-Cookman South Carolina at Vanderbilt No. 6 Kentucky at No. 1 Auburn No. 21 Ole Miss at No. 6 Tennessee at South Carolina No. 4 Alabama No. 20 Missouri at Georgia No. 3 Florida at No. 19 Ole Miss No. 7 Texas A&M at Oklahoma at No. 6 Alabama LSU Texas at Arkansas	• dist •	8 7 9 0 0 5 2 4 11 2 6 9 4 2 7 3 6 5 5 0 0 0 4 4 2 7 3 6 0 0 0 0 0 0 0 0 0 0 0 0 0 0 0 0 0 0	REB	2 0 1 0 0 0 0 0 0 0 1 1 1 1 5 0 0 0 1 1 1 0 0 0 1 1 1 0 0 0 0	0 1 1 1 0 0 0 0 0 0 0 0 0 0 0 0 0 0 0 0	2 0 0 0 0 0 1 1 1 1 1 1 2 0 0 1 1 0 0 0 1 1 1 0 0 1 1 1 1
vs. Arizona State UT Martin North Alabama vs. Washington State vs. Northwestern Nicholls at Georgia Tech Southern vs. Tulane Murray State vs. North Texas vs. Rutgers Bethune-Cookman at South Carolina No. 5 Tennessee Alabama at No. 8 Kentucky Vanderbilt at Florida No. 8 Auburn at Ole Miss at No. 24 Alabama Georgia at Missouri Arkansas Ole Miss at LSU No. 16 Kentucky at No. 11 Auburn at Texas A&M No. 17 South Carolina vs. LSU vs. No. 5 Tennessee	GS	8 12 6 13 4 12 2 12 14 13 9 18 2 6 6 8 8 12 12 8 4 9 9 17 11 8 7 7 3 3 12 18 3 18	REB 9 4 6 7 9 7 6 4 5 12 11 2 5 3 4 8 6 11 7 10 6 1 7 10 4 11 1 8	855T 1 3 4 1 6 6 3 1 2 6 1 7 1 6 2 2 0 6 6 2 0 2 5 0 4 4 3 3 3 2 6 6 3 1 4 3 3 3	1 0 0 1 1 1 1 1 1 0 0 0 0 0 0 0 0 0 0 0	3 0 5 3 0 3 1 4 2 0 5 5 1 6 4 2 0 0 1 1 0 0 1 0 0 1 0 0 3 1 1 0 0 0 1 1 1 1	OPPONENT Texas A&M-Corpus Christ vs. Akron Arkansas-Pine Bluff South Dakota vs. Marquette vs. Utah Omaha Mississippi Valley State at Minnesota vs. Jackson State Nicholls vs. Drake No. 8 Alabama at No. 8 Tennessee Ole Miss at Georgia at No. 21 Auburn No. 9 Tennessee Florida at No. 22 Alabama No. 11 TCU • Texas Christic at South Carolina Missouri LSU at Arkansas Kentucky at Ole Miss at Missouri No. 25 Texas A&M South Carolina at Vanderbilt vs. Florida vs. No. 4 Alabama	DNP	9 PTS 3 3 6 5 1 6 0 0 0 0 0 3 0 0 6 5 5 6 11 7 3 2	2 5 2 4 1 2 1 1 0 0 0 2 3 1 1 0 0 4 2 3 1 1 0 0 4 1 0 0 0 0 0 0 0 0 0 0 0 0 0 0	1 0 0 1 1 1 0 0 1 1 0 0 0 1 1 0 0 0 0 0	0 0 0 2 1 0 0 0 0 0 0 0 0 0 0 0 0 0 0 0	2 1 1 1 1 2 1 2 1 0 0 0 0 0 0 0 0 0 0 0	West Georgia Georgia State Southeastern Louisiana vs. Utah at SMU - Southern Methor vs. UNLV vs. Butler No. 18 Pitt Prairie View A&M vs. McNeese vs. Central Michigan at No. 21 Memphis Bethune-Cookman South Carolina at Vanderbilt No. 6 Kentucky at No. 1 Auburn No. 21 Ole Miss at No. 6 Tennessee at South Carolina No. 4 Alabama No. 20 Missouri at Georgia No. 3 Florida at No. 19 Ole Miss No. 7 Texas A&M at Oklahoma at No. 6 Alabama LSU Texas at Arkansas vs. LSU	• dist •	8 7 9 0 0 5 2 4 111 2 6 9 4 2 7 3 6 5 5 0 0 0 4 4 2 7 7 3 6 6 0 0 0 0 0 0 0 0 0 0 0 0 0 0 0 0 0	REB	2 0 1 0 0 0 0 0 0 0 1 1 1 1 1 5 0 0 0 1 1 1 0 0 0 0	0 1 1 1 0 0 0 0 0 0 0 0 0 0 0 0 0 0 0 0	2 0 0 0 0 0 1 1 1 1 1 1 2 0 0 1 0 0 0 0
vs. Arizona State UT Martin North Alabama vs. Washington State vs. Northwestern Nicholls at Georgia Tech Southern vs. Tulane Murray State vs. North Texas vs. Rutgers Bethune-Cookman at South Carolina No. 5 Tennessee Alabama at No. 8 Kentucky Vanderbilt at Florida No. 8 Auburn at Ole Miss at No. 24 Alabama Georgia at Missouri Arkansas Ole Miss at LSU No. 16 Kentucky at No. 11 Auburn at Texas A&M No. 17 South Carolina vs. LSU vs. No. 5 Tennessee vs. No. 12 Auburn	GS	8 12 6 13 4 12 2 12 12 14 13 9 18 2 2 6 6 8 12 8 4 9 9 17 11 8 7 7 3 12 12 18 3 18 3 3 18 3	REB 9 4 6 7 9 7 6 4 5 11 2 3 4 8 6 11 11 7 10 6 1 7 10 4 11 1 8 5	1 3 4 1 6 6 3 1 1 2 6 6 1 7 7 1 6 6 2 2 2 0 0 6 6 2 2 5 5 0 0 4 4 4 3 3 3 2 2 6 6 3 3 1 1 4 4 3 3 3 3 3 3 3 3 3 3 3	1 0 0 1 1 1 1 1 1 0 0 3 0 0 1 1 1 0 0 0 0	3 0 5 3 0 3 1 4 4 2 0 5 5 1 1 0 0 1 1 0 1 0 0 1 1 0 0 3 1 1 0 0 3 1 1 1 1	OPPONENT Texas A&M-Corpus Christ vs. Akron Arkansas-Pine Bluff South Dakota vs. Marquette vs. Utah Omaha Mississippi Valley State at Minnesota vs. Jackson State Nicholls vs. Drake No. 8 Alabama at No. 8 Tennessee Ole Miss at Georgia at No. 21 Auburn No. 9 Tennessee Florida at No. 2 Alabama No. 11 TCU • Texas Christia at South Carolina Missouri LSU at Arkansas Kentucky at Ole Miss at Missouri No. 25 Texas A&M South Carolina at Vanderbilt vs. Florida vs. No. 4 Alabama vs. Pitt	DNP	9 PTS 3 3 6 5 1 6 0 0 0 0 0 5 5 6 11 7 3 2 0	2 5 2 4 1 2 1 1 0 0 0 0 2 3 1 1 0 0 4 2 3 1 1 0 0 0 0 0 0 0 0 0 0 0 0 0 0 0 0 0	1 0 0 1 1 1 0 0 1 1 0 0 0 0 0 0 0 0 0 0	0 0 0 2 1 0 0 0 0 0 0 0 0 0 0 0 0 0 0 0	2 1 1 1 1 2 1 0 0 0 0 0 0 0 0 0 0 0 1 1 0 0 0 0	West Georgia Georgia State Southeastern Louisiana vs. Utah at SMU - Southern Method vs. UNLV vs. Butler No. 18 Pitt Prairie View A&M vs. McNeese vs. Central Michigan at No. 21 Memphis Bethune-Cookman South Carolina at Vanderbilt No. 6 Kentucky at No. 1 Auburn No. 21 Ole Miss at No. 6 Tennessee at South Carolina No. 4 Alabama No. 20 Missouri at Georgia No. 3 Florida at No. 19 Ole Miss No. 7 Texas A&M at Oklahoma at No. 6 Alabama LSU Texas at Arkansas vs. LSU vs. No. 21 Missouri	• dist •	8 7 9 0 0 5 2 4 11 2 6 9 4 2 7 3 6 5 5 0 0 0 4 4 2 7 3 6 0 0 0 0 0 0 0 0 0 0 0 0 0 0 0 0 0 0	REB	2 0 1 0 0 0 0 0 0 0 1 1 1 1 5 0 0 0 1 1 1 0 0 0 1 1 1 0 0 0 0	0 1 1 1 0 0 0 0 0 0 0 0 0 0 0 0 0 0 0 0	2 0 0 0 0 0 1 1 1 1 1 1 2 0 0 1 1 0 0 0 1 1 1 0 0 1 1 1 1
vs. Arizona State UT Martin North Alabama vs. Washington State vs. Northwestern Nicholls at Georgia Tech Southern vs. Tulane Murray State vs. North Texas vs. Rutgers Bethune-Cookman at South Carolina No. 5 Tennessee Alabama at No. 8 Kentucky Vanderbilt at Florida No. 8 Auburn at Ole Miss at No. 24 Alabama Georgia at Missouri Arkansas Ole Miss at LSU No. 16 Kentucky at No. 11 Auburn at Texas A&M No. 17 South Carolina vs. LSU vs. No. 5 Tennessee vs. No. 12 Auburn vs. Michigan State	GS	8 12 6 13 4 12 2 12 12 14 13 9 18 2 2 6 6 8 12 8 4 16 2 9 9 17 11 8 8 7 7 3 12 18 3 8 8	REB 9 4 6 7 9 7 6 4 5 11 2 3 4 8 6 11 12 6 11 7 10 6 1 7 10 4 11 1 8 5 5	1 3 4 1 6 6 3 1 1 2 6 6 1 7 7 1 6 6 2 2 2 0 0 6 6 2 2 5 5 0 0 4 4 4 3 3 3 3 2 2 6 6 3 3 3 3 3 2 2	1 0 0 1 1 1 1 1 0 3 3 0 1 1 1 0 0 0 0 0	3 0 5 3 0 3 1 4 4 2 0 5 5 1 1 0 1 1 0 1 0 1 1 0 0 1 1 1 1 1	OPPONENT Texas A&M-Corpus Christ vs. Akron Arkansas-Pine Bluff South Dakota vs. Marquette vs. Utah Omaha Mississippi Valley State at Minnesota vs. Jackson State Nicholls vs. Drake No. 8 Alabama at No. 8 Tennessee Ole Miss at Georgia at No. 21 Auburn No. 9 Tennessee Florida at No. 22 Alabama No. 11 TCU • Texas Christic at South Carolina Missouri LSU at Arkansas Kentucky at Ole Miss at Missouri No. 25 Texas A&M South Carolina at Vanderbilt vs. Florida vs. No. 4 Alabama	DNP	9 PTS 3 3 6 5 1 6 0 0 0 0 0 3 0 0 6 5 5 6 11 7 3 2	2 5 2 4 1 2 1 1 0 0 0 2 3 1 1 0 0 4 2 3 1 1 0 0 4 1 0 0 0 0 0 0 0 0 0 0 0 0 0 0	1 0 0 1 1 1 0 0 1 1 0 0 0 1 1 0 0 0 0 0	0 0 0 2 1 0 0 0 0 0 0 0 0 0 0 0 0 0 0 0	2 1 1 1 1 2 1 2 1 0 0 0 0 0 0 0 0 0 0 0	West Georgia Georgia State Southeastern Louisiana vs. Utah at SMU - Southern Methor vs. UNLV vs. Butler No. 18 Pitt Prairie View A&M vs. McNeese vs. Central Michigan at No. 21 Memphis Bethune-Cookman South Carolina at Vanderbilt No. 6 Kentucky at No. 1 Auburn No. 21 Ole Miss at No. 6 Tennessee at South Carolina No. 4 Alabama No. 20 Missouri at Georgia No. 3 Florida at No. 19 Ole Miss No. 7 Texas A&M at Oklahoma at No. 6 Alabama LSU Texas vs. LSU vs. No. 21 Missouri vs. Baylor	GS · dist ·	8 7 9 0 0 5 2 4 11 2 6 9 4 2 7 3 6 5 5 0 0 4 4 2 7 3 6 6 9 4 4 1 1 1 1 1 1 1 1 1 1 1 1 1	REB	2 0 1 0 0 0 0 0 0 1 1 0 0 0 3 1 1 1 1 1 0 0 0 0	0 1 1 1 0 0 0 0 0 0 0 0 0 0 0 0 0 0 0 0	2 0 0 0 0 0 2 0 1 1 1 1 1 1 2 0 0 1 0 0 1 1 1 0 0 1 1 0 0 1 1 1 1
vs. Arizona State UT Martin North Alabama vs. Washington State vs. Northwestern Nicholls at Georgia Tech Southern vs. Tulane Murray State vs. North Texas vs. Rutgers Bethune-Cookman at South Carolina No. 5 Tennessee Alabama at No. 8 Kentucky Vanderbilt at Florida No. 8 Auburn at Ole Miss at No. 24 Alabama Georgia at Missouri Arkansas Ole Miss at LSU No. 16 Kentucky at No. 17 South Carolina vs. LSU vs. No. 5 Tennessee vs. No. 5 Tennessee vs. No. 15 Tennessee vs. No. 15 Tennessee	GS	8 12 6 13 4 12 2 12 12 14 13 9 18 2 2 6 6 8 12 8 4 9 9 17 11 8 7 7 3 12 12 18 3 18 3 3 18 3	REB 9 4 6 7 9 7 6 4 5 11 2 3 4 8 6 11 11 7 10 6 1 7 10 4 11 1 8 5	1 3 4 1 6 6 3 1 1 2 6 6 1 7 7 1 6 6 2 2 2 0 0 6 6 2 2 5 5 0 0 4 4 4 3 3 3 3 2 2 6 6 3 3 3 3 3 2 2	1 0 0 1 1 1 1 1 1 0 0 3 0 0 1 1 1 0 0 0 0	3 0 5 3 0 3 1 4 4 2 0 5 5 1 1 0 0 1 1 0 1 0 0 1 1 0 0 3 1 1 0 0 3 1 1 1 1	OPPONENT Texas A&M-Corpus Christ vs. Akron Arkansas-Pine Bluff South Dakota vs. Marquette vs. Utah Omaha Mississippi Valley State at Minnesota vs. Jackson State Nicholls vs. Drake No. 8 Alabama at No. 8 Tennessee Ole Miss at Georgia at No. 21 Auburn No. 9 Tennessee Florida at No. 2 Alabama No. 11 TCU • Texas Christia at South Carolina Missouri LSU at Arkansas Kentucky at Ole Miss at Missouri No. 25 Texas A&M South Carolina at Vanderbilt vs. Florida vs. No. 4 Alabama vs. Pitt	DNP	9 PTS 3 3 6 5 1 6 0 0 0 0 0 5 5 6 11 7 3 2 0	2 5 2 4 1 2 1 1 0 0 0 0 2 3 1 1 0 0 4 2 3 1 1 0 0 0 0 0 0 0 0 0 0 0 0 0 0 0 0 0	1 0 0 1 1 1 0 0 1 1 0 0 0 0 0 0 0 0 0 0	0 0 0 2 1 0 0 0 0 0 0 0 0 0 0 0 0 0 0 0	2 1 1 1 1 2 1 0 0 0 0 0 0 0 0 0 0 0 1 1 0 0 0 0	West Georgia Georgia State Southeastern Louisiana vs. Utah at SMU - Southern Method vs. UNLV vs. Butler No. 18 Pitt Prairie View A&M vs. McNeese vs. Central Michigan at No. 21 Memphis Bethune-Cookman South Carolina at Vanderbilt No. 6 Kentucky at No. 1 Auburn No. 21 Ole Miss at No. 6 Tennessee at South Carolina No. 4 Alabama No. 20 Missouri at Georgia No. 3 Florida at No. 19 Ole Miss No. 7 Texas A&M at Oklahoma at No. 6 Alabama LSU Texas at Arkansas vs. LSU vs. No. 21 Missouri	GS · dist ·	8 7 9 0 0 5 2 4 111 2 6 9 4 2 7 3 6 5 5 0 0 0 4 4 2 7 7 3 6 6 0 0 0 0 0 0 0 0 0 0 0 0 0 0 0 0 0	REB	2 0 1 0 0 0 0 0 0 0 1 1 1 1 1 5 0 0 0 1 1 1 0 0 0 0	0 1 1 1 0 0 0 0 0 0 0 0 0 0 0 0 0 0 0 0	2 0 0 0 0 0 1 1 1 1 1 1 1 2 0 0 1 0 0 0 0

33 616 73 105

3 30

TOTALS

NO. 13 JOSH HUBBARD •						1 NO 45511151-1115-1							No 45 5 1 1 1 1 1 1 1 1 1 1 1 1 1 1 1 1 1					
OPPONENT	2023-24 • GS PTS		ASST	BLK	STL	NO. 15 RJ MELENDEZ • 2 OPPONENT		2 • FR • PTS	· ILLINO Reb	NS ASST	BLK	STL	NO. 15 RJ MELENDEZ • 2 OPPONENT		· JR • (·TS		A ASST	В
vs. Arizona State	6	2	0	0	0	Jackson State	U.S	5	3	0	0	0	vs. Oregon		12	3	0	_
JT Martin	22	3	3	1	1	Arkansas State		6	1	1	0	0	Wake Forest		10	6	2	
Vorth Alabama	12	2	4	0	2	at Marguette	DNP	-		'			North Carolina Central	•	2	2	0	
s. Washington State	13	1	0	0	0	vs. Cincinnati	DINI	2	3	0	0	0	vs. No. 12 Miami		4	2	0	
s. Northwestern	29	3	3	0	1	vs. Kansas State	DNP			U	- 0		vs. Providence	• 1	15	5	3	
licholls	15	4	1	0	<u>-</u>		DINP	٦.	0	0	0	0	Winthrop		2	4	1	
t Georgia Tech	17	4	1	0	0	Texas-Rio Grande Valley		2			0		at FSU • Florida State	1	12	11	1	
outhern	14	1	2	0	 1	Notre Dame	•	6	1	1	1	0	Mercer	1	18	4	2	
s. Tulane	22	1	2	0	<u>'</u>	Rutgers		4	1	0	0	1	Georgia Tech	-	6	7	1	
	15	3	0	2	0	at lowa	DNP						High Point	1	11	7	1	
Aurray State						No. 11 Arizona		0	1	0	0	0	Mount St. Mary's	1	18	6	4	
s. North Texas	11	2	1	0	0	Saint Francis • PA		5	5	4	0	0	North Florida		7	3	1	
s. Rutgers	2	1	3	0	0	vs. Missouri		2	2	1	0	0	Alabama A&M		11	6	2	
ethune-Cookman	11	0	2	0	3	at Minnesota		2	1	0	0	0	at Missouri		3	0	1	
t South Carolina	13	4	0	0	0	Maryland	DNP						Arkansas		10	5	1	
o. 5 Tennessee	25	2	0	0	0	at Nebraska	DNP						No. 5 Tennessee		13	6	0	
labama	14	2	1	0	1		DINE	^	_	0	^		at South Carolina		12	2	0	
t No. 8 Kentucky	3	1	3	0	0	Michigan	DUD	0	0	0	0	0			12	3	0	
anderbilt	11	2	3	0	0	No. 4 Purdue	DNP						at No. 8 Kentucky					
Florida	26	4	1	0	0	at Maryland		0	0	0	0	0	LSU		9	2	0	
o. 8 Auburn	• 17	2	0	0	0	No. 10 Michigan State	DNP						at Florida		35	3	1	
t Ole Miss	• 21	4	7	0	1	at Northwestern		6	3	1	0	0	No. 24 Alabama		15	10	11	
No. 24 Alabama	• 7	2	1	0	0	No. 11 Wisconsin		0	1	0	0	0	South Carolina		6	5	1	
						at Indiana		0	1	2	0	0	at Mississippi State		3	1	1	
eorgia	• 14	4	0	0	1	at No. 3 Purdue		8	2	1	0		at Arkansas		2	4	0	
Missouri	• 16	3	3	0	2				6		1	2	Florida		8	3	0	
rkansas	• 19	3	3	0	0	Northwestern		14		0			at Vanderbilt		8	5	0	
le Miss	• 5	0	2	0	1	at Rutgers		10	2	1	1	1	No. 14 Auburn		4	2	0	
LSU	• 32	1	1	0	0	at No. 19 Michigan State		0	2	0	0	0	at LSU	DNP				
o. 16 Kentucky	• 34	3	1	0	1	No. 22 Ohio State	DNP						Texas A&M		8	4	2	
No. 11 Auburn	• 23	3	3	0	0	at Michigan	DNP						Ole Miss	1	10	7	1	
Texas A&M	• 24	0	3	0	0	Penn State	DNP						at No. 13 Auburn		6	3	0	
o. 17 South Carolina	• 28	2	2	0	1	No. 24 Iowa		3	0	0	0	0	vs. Missouri	1	10	3	1	
. LSU	• 24	2	2	0		vs. Indiana		0	0	0	0	1	vs. Florida	1	13	4	0	
. No. 5 Tennessee	• 18	2	0	0	1	vs. Chattanooga	DNP	-	-	-	U		Xavier • Ohio		14	3	1	
. No. 12 Auburn	• 20	0	1	1			DINP	_					at Wake Forest		0	4	0	
						vs. No. 15 Houston		9	2	3	0	0	at Ohio State		7	0	0	
. Michigan State	• 15	3	2	0	1	TOTALS	1	84	37	15	3	6	vs. Seton Hall		9			
OTALS																4	()	
O TITLES	16 598	76	61	4	24											4 149	0 29	
		-	61	4	24	NO. 15 RJ MELENDEZ • 2							TOTALS		4 5	149	2 9	
O. 12 JOSH HUBBARD •	2024-25 •	SO SO				OPPONENT		PTS	REB	ASST	BLK	STL	TOTALS	7 3	45	149	29	STA
O. 12 JOSH HUBBARD • PPONENT	2024-25 • GS PTS	SO REB	ASST	BLK	STL				REB 2	ASST 0	BLK 3	2	NO. 22 RJ MELENDEZ • 2	7 3 2024-25 •	45 • SR •	149 MISSIS	29 SIPPI S	STA
O. 12 JOSH HUBBARD • PPONENT 'est Georgia	2024-25 • GS PTS • 26	SO REB 2	ASST 0	BLK 0	STL 2	OPPONENT	GS	PTS	REB	ASST			TOTALS NO. 22 RJ MELENDEZ • 2 OPPONENT	7 34 2024-25 • GS P	45 • SR • • TS	149 MISSIS REB	29 SIPPI S ASST	STA B
O. 12 JOSH HUBBARD • PPONENT 'est Georgia eorgia State	2024-25 • GS PTS • 26 • 15	SO REB 2 6	ASST 0 6	BLK 0 0	STL 2 2	OPPONENT Eastern Illinois	GS •	PTS	REB 2	ASST 0	3	2	NO. 22 RJ MELENDEZ • 2 OPPONENT West Georgia	7 34 2024-25 • GS P	45 • SR • • TS	149 MISSIS REB 2	29 SIPPI S ASST 2	STA B
O. 12 JOSH HUBBARD • PPONENT Vest Georgia eorgia State butheastern Louisiana	2024-25 • GS PTS • 26 • 15 • 23	\$0 REB 2 6 2	ASST 0 6 5	BLK 0 0 0	STL 2 2 0	OPPONENT Eastern Illinois Kansas City	GS ·	PTS 1 8	2 3	0 2	3	2	NO. 22 RJ MELENDEZ • 2 OPPONENT West Georgia Georgia State	7 3 ⁴ 2024-25 • GS P	45 • SR • • TS 3	149 MISSIS REB 2 5	29 SIPPI S ASST 2 1	STA B
O. 12 JOSH HUBBARD • PPONENT lest Georgia eorgia State outheastern Louisiana . Utah	2024-25 • GS PTS • 26 • 15 • 23 • 23	\$0 REB 2 6 2 1	ASST 0 6 5	BLK 0 0 0 0	STL 2 2 0 1	OPPONENT Eastern Illinois Kansas City Monmouth vs. No. 8 UCLA	• • • • • • • • • • • • • • • • • • •	PTS 1 8 9 3	2 3 5 1	0 2 2 0	3 0 0	2 2 2 0	NO. 22 RJ MELENDEZ • 2 OPPONENT West Georgia Georgia State Southeastern Louisiana	7 3 ⁴ 2024-25 • GS P	45 • SR • TS 3 10 2	149 MISSIS REB 2 5 5	29 SIPPI S ASST 2 1 0	STA B
O. 12 JOSH HUBBARD • PPONENT est Georgia eorgia State outheastern Louisiana . Utah	2024-25 • GS PTS • 26 • 15 • 23 • 23	\$0 REB 2 6 2	ASST 0 6 5 2 5	0 0 0 0	STL 2 2 0 1	OPPONENT Eastern Illinois Kansas City Monmouth vs. No. 8 UCLA vs. No. 16 Virginia	• • • • • • • • • • • • • • • • • • •	PTS 1 8 9 3 8	2 3 5 1 0	0 2 2	3 0 0 1	2 2 2 0 1	NO. 22 RJ MELENDEZ • 2 OPPONENT West Georgia Georgia State Southeastern Louisiana vs. Utah	7 34 2024-25 • GS P	SR • SR • 3 10 2 6	149 MISSIS REB 2 5 5	29 SIPPI S ASST 2 1 0	
O. 12 JOSH HUBBARD • PPONENT Lest Georgia eorgia State butheastern Louisiana . Utah SMU • Southern Methodis	2024-25 • GS PTS • 26 • 15 • 23 • 23	\$0 REB 2 6 2 1	ASST 0 6 5	BLK 0 0 0 0	STL 2 2 0 1	OPPONENT Eastern Illinois Kansas City Monmouth vs. No. 8 UCLA vs. No. 16 Virginia Lindenwood	• • • • • • • • • • • • • • • • • • •	PTS 1 8 9 3 8 17	2 3 5 1 0 4	0 2 2 0 0	3 0 0	2 2 2 0 1	NO. 22 RJ MELENDEZ • 2 OPPONENT West Georgia Georgia State Southeastern Louisiana vs. Utah at SMU • Southern Methodi	7 34 2024-25 • GS P	45 • SR • TS 3 10 2	MISSIS REB 2 5 5 2 5	29 SIPPI S ASST 2 1 0 1	STA B
O. 12 JOSH HUBBARD • PPONENT est Georgia eorgia State outheastern Louisiana . Utah SMU • Southern Methodis	2024-25 • GS PTS • 26 • 15 • 23 • 23 • 14	\$0 REB 2 6 2 1	ASST 0 6 5 2 5	0 0 0 0	STL 2 2 0 1	OPPONENT Eastern Illinois Kansas City Monmouth vs. No. 8 UCLA vs. No. 16 Virginia Lindenwood Syracuse	GS	PTS 1 8 9 3 8 17 15	2 3 5 1 0 4 6	0 2 2 0 0 0 1	3 0 0 1 0 0	2 2 2 0 1 1 2	NO. 22 RJ MELENDEZ - 2 OPPONENT West Georgia Georgia State Southeastern Louisiana vs. Utah at SMU - Southern Methodi vs. UNLV	7 3-2024-25 • GS P • 1	45 SR • TS 3 10 2 6 15 7	MISSIS REB 2 5 5 2 5 5 5	29 ASST 2 1 0 1 1 1 0 0 0 0 0 0 0 0 0 0 0 0 0 0	STA B
O. 12 JOSH HUBBARD • PPONENT est Georgia eorgia State outheastern Louisiana . Utah SMU • Southern Methodis . UNLV . Butler	2024-25 • GS PTS • 26 • 15 • 23 • 23 t • 14 • 11 • 22	SO REB 2 6 2 1 0 2	ASST 0 6 5 2 5 3 3 3	8LK 0 0 0 0 0	STL 2 2 0 1 1 0 0	OPPONENT Eastern Illinois Kansas City Monmouth vs. No. 8 UCLA vs. No. 16 Virginia Lindenwood Syracuse at No. 22 Maryland	• • • • • • • • • • • • • • • • • • •	PTS 1 8 9 3 8 17 15 13	REB 2 3 5 1 0 4 6 7	0 2 2 0 0 0 1 1	3 0 0 1 0 0 1 2	2 2 2 0 1 1 2 3	NO. 22 RJ MELENDEZ - 2 OPPONENT West Georgia Georgia State Southeastern Louisiana vs. Utah at SMU - Southern Methodi vs. UNLV vs. Butler	7 3 ^a 2024-25 • GS P • 1 • 1 • 1 • 1	45 SR• TS 3 10 2 6 115 7	MISSIS REB 2 5 5 5 2 5 5 0	29 ASST 2 1 0 1 1 1 0 0 0 0	STA B
0. 12 JOSH HUBBARD - PPONENT est Georgia corgia State outheastern Louisiana . Utah SMU - Southern Methodis . UNLY . Butler o. 18 Pitt	2024-25 • GS PTS • 26 • 15 • 23 • 23 t • 14 • 11 • 22 • 12	SO REB 2 6 2 1 0 2 3 1	ASST 0 6 5 2 5 3 3 4	BLK 0 0 0 0 0 0 0	5TL 2 2 0 1 1 0 2 1	OPPONENT Eastern Illinois Kansas City Monmouth vs. No. 8 UCLA vs. No. 16 Virginia Lindenwood Syracuse at No. 22 Maryland vs. No. 2 Texas	GS	PTS 1 8 9 3 8 17 15 13 9	REB 2 3 5 1 0 4 6 7 4	ASST 0 2 2 0 0 1 1 1 0 0	3 0 0 1 0 0 1 2	2 2 2 0 1 1 2 3	NO. 22 RJ MELENDEZ - 2 OPPONENT West Georgia Georgia State Southeastern Louisiana vs. Utah at SMU - Southern Methodi vs. UNLV vs. Butler No. 18 Pitt	7 3- 2024-25 • GS P 1 1 1 1 1 1 1 1 1 1 1 1 1 1 1 1 1 1	45 SR • SR • 10 2 6 15 7 0	149 MISSIS REB 2 5 5 2 5 5 0 3	29 SIPPI S ASST 2 1 0 1 1 0 0 2	STA
0. 12 JOSH HUBBARD - PPONENT est Georgia eorgia State outheastern Louisiana . Utah SMU - Southern Methodis . UNLV . Butler b. 18 Pitt airie View A&M	2024-25 • PTS • 26 • 15 • 23 • 23 t • 14 • 11 • 22 • 12 • 25	\$0 REB 2 6 2 1 0 2 3 1 2	ASST 0 6 5 2 5 3 3 4 4 3	BLK 0 0 0 0 0 0 0 0	5TL 2 2 0 1 1 0 2 1 2	OPPONENT Eastern Illinois Kansas City Monmouth vs. No. 8 UCLA vs. No. 16 Virginia Lindenwood Syracuse at No. 22 Maryland	GS	PTS 1 8 9 3 8 17 15 13	REB 2 3 5 1 0 4 6 7	0 2 2 0 0 0 1 1	3 0 0 1 0 0 1 2	2 2 2 0 1 1 2 3	NO. 22 RJ MELENDEZ - 2 OPPONENT West Georgia Georgia State Southeastern Louisiana vs. Utah at SMU - Southern Methodi vs. UNLV vs. Butler No. 18 Pitt Prairie View A&M	7 3- 2024-25 • GS P 1 1 1 1 1 1 1 1 1 1 1 1 1 1 1 1 1 1	45 • SR • • TTS 3 100 2 6 115 7 0 110 110	149 MISSIS REB 2 5 5 2 5 0 3 5	29 ASST 2 1 0 1 1 0 0 2 1	
D. 12 JOSH HUBBARD • PPONENT est Georgia orgia State utheastern Louisiana Utah SUNU • Southern Methodis UNLV Butler . 18 Pitt airie View A&M McNeese	2024-25 • Constitution of the constitution of	SO REB 2 6 2 1 0 2 3 1 2 1	ASST 0 6 5 2 5 3 3 4 4 3 5	BLK 0 0 0 0 0 0 0 0 0 0 0 0 0 0 0	STL 2 0 1 1 0 2 1 2 2 2 2 2 2 2 2 2 2 2	OPPONENT Eastern Illinois Kansas City Monmouth vs. No. 8 UCLA vs. No. 16 Virginia Lindenwood Syracuse at No. 22 Maryland vs. No. 2 Texas	GS	PTS 1 8 9 3 8 17 15 13 9	REB 2 3 5 1 0 4 6 7 4	ASST 0 2 2 0 0 1 1 1 0 0	3 0 0 1 0 0 1 2	2 2 2 0 1 1 2 3	NO. 22 RJ MELENDEZ • 2 OPPONENT West Georgia Georgia State Southeastern Louisiana vs. Utah at SMU • Southern Methodi vs. UNLV vs. Butler No. 18 Pitt Prairie View A&M vs. McNeese	7 3- 2024-25 • GS P	45 • SR • TS 3 10 2 6 15 7 0 10 10 18	149 MISSIS REB 2 5 5 2 5 5 0 3 5 3	29 SIPPI S ASST 2 1 0 1 0 2 1 0 0 0 2 1 0	
D. 12 JOSH HUBBARD • PONENT est Georgia orgia State utheastern Louisiana Utah SMU • Southern Methodis UNLV Butler . 18 Pitt airie View A&M McNeese Central Michigan	2024-25 • Constitution of the constitution of	SO REB 2 6 2 1 0 2 3 1 2 1 3	ASST 0 6 5 2 5 3 4 3 5 3	BLK 0 0 0 0 0 0 0 0 0 0 0 1	STL 2 2 0 1 1 0 2 1 2 2 2 0 0 0 0 0 0 0 0 0	OPPONENT Eastern Illinois Kansas City Monmouth vs. No. 8 UCLA vs. No. 16 Virginia Lindenwood Syracuse at No. 22 Maryland vs. No. 2 Texas Penn State	GS	PTS 1 8 9 3 8 17 15 13 9 5	REB 2 3 5 1 0 4 6 7 4 1	ASST 0 2 2 0 0 1 1 0 0 1 1 1 0 1	3 0 0 1 0 0 1 2 1	2 2 0 1 1 2 3 2	NO. 22 RJ MELENDEZ • 2 OPPONENT West Georgia Georgia State Southeastern Louisiana vs. Utah at SMU • Southern Methodi vs. UNLV vs. Butler No. 18 Pitt Prairie View A&M vs. McNeese vs. Central Michigan	7 3· 2024-25 • 6S P	45 SR • SR • TS 3 110 22 66 115 7 00 110 110 118 66	149 MISSIS REB 2 5 5 2 5 5 0 3 5 3 4	29 ASST 2 1 0 1 1 0 0 2 1 0 2	
D. 12 JOSH HUBBARD - PONENT est Georgia orgia State utheastern Louisiana Utah SMU - Southern Methodis UNLV Butler . 18 Pitt airie View A&M McNeese Central Michigan No. 21 Memphis	2024-25 • GS PTS • 26 • 15 • 23 • 23 • 14 • 11 • 22 • 12 • 25 • 16 • 11 • 13	SO REB 2 6 2 1 0 2 3 1 2 1 3 4	ASST 0 6 5 2 5 3 4 3 5 3 1	BLK 0 0 0 0 0 0 0 0 0 0 0 1	5TL 2 0 1 0 2 1 2 2 0 0 0 0 0 0 0	OPPONENT Eastern Illinois Kansas City Monmouth vs. No. 8 UCLA vs. No. 16 Virginia Lindenwood Syracuse at No. 22 Maryland vs. No. 2 Texas Penn State Alabama A&M vs. Missouri	GS	PTS 1 8 9 3 8 17 15 13 9 5 0	REB 2 3 5 1 0 4 6 7 4 1 3 3	ASST 0 2 2 0 0 1 1 0 0 1 0 0 0	3 0 0 1 0 0 1 2 1 0 0	2 2 0 1 1 2 3 2 0 0	NO. 22 RJ MELENDEZ • 2 OPPONENT West Georgia Georgia State Southeastern Louisiana vs. Utah at SMU • Southern Methodi vs. UNLV vs. Butler No. 18 Pitt Prairie View A&M vs. McNeese vs. Central Michigan at No. 21 Memphis	7 3· 2024-25 • GS P	45 · SR · TS 3 3 100 2 2 6 6 115 7 0 110 110 118 6 6 7 7	MISSIS REB 2 5 5 5 0 3 5 3 4 2	29 SIPPI S ASST 2 1 0 1 1 0 2 1 0 2 1 1 0 2 1	
D. 12 JOSH HUBBARD - PONENT est Georgia orgia State utheastern Louisiana . Utah SMU - Southern Methodis . UNLV Butler butler . 18 Pitt airie View A&M . McNeese . Central Michigan No. 21 Memphis thune-Cookman	2024-25 • GS PTS • 26 • 15 • 23 • 23 • 14 • 11 • 22 • 125 • 16 • 11 • 13 • 16	SO REB 2 6 2 1 0 2 3 1 2 1 3 4 2	ASST 0 6 5 2 5 3 4 3 5 1 2	BLK 0 0 0 0 0 0 0 0 0 0 1	5TL 2 0 1 0 2 1 2 0 2 0 1 1 0 2 1 2 0 1 1 1 1 1 1 1 1 1 1 1 1	OPPONENT Eastern Illinois Kansas City Monmouth vs. No. 8 UCLA vs. No. 16 Virginia Lindenwood Syracuse at No. 22 Maryland vs. No. 2 Texas Penn State Alabama A&M vs. Missouri Bethune-Cookman	GS	PTS 1 8 9 3 8 17 15 13 9 5 0 0 5	REB 2 3 5 1 0 4 6 7 4 1 3 3 3	ASST 0 2 0 0 1 1 0 0 1 0 0 0 0 0 0 0	3 0 0 1 0 0 1 2 1 0 0 0	2 2 0 1 1 2 3 2 0 0 0	NO. 22 RJ MELENDEZ • 2 OPPONENT West Georgia Georgia State Southeastern Louisiana vs. Utah at SMU • Southern Methodi vs. UNLV vs. Butler No. 18 Pitt Prairie View A&M vs. McNeese vs. Central Michigan	7 3· 2024-25 • GS P	45 SR • SR • TS 3 110 22 66 115 7 00 110 110 118 66	149 MISSIS REB 2 5 5 2 5 5 0 3 5 3 4	29 ASST 2 1 0 1 1 0 0 2 1 0 2	
D. 12 JOSH HUBBARD • PONENT est Georgia orgia State utheastern Louisiana . Utah SMU • Southern Methodis . UNLV . Butler . 18 Pitt airie View A&M . McNeese . Central Michigan No. 21 Memphis thune-Cookman uth Carolina	2024-25 • GS PTS • 26 • 15 • 23 • 23 t • 14 • 11 • 22 • 12 • 25 • 16 • 11 • 13 • 16	80 REB 2 6 2 1 0 2 3 1 2 1 3 4 2 3	ASST 0 6 5 2 5 3 4 3 5 1 2 2 2	BLK 0 0 0 0 0 0 0 0 0 0 1 0 1	5TL 2 2 0 0 1 1 2 2 2 0 0 0 1 1 0 0 0 0 0 0	OPPONENT Eastern Illinois Kansas City Monmouth vs. No. 8 UCLA vs. No. 16 Virginia Lindenwood Syracuse at No. 22 Maryland vs. No. 2 Texas Penn State Alabama A&M vs. Missouri Bethune-Cookman at Northwestern	GS	PTS 1 8 9 3 8 17 15 13 9 5 0 0 5 2	REB 2 3 5 1 0 4 6 7 4 1 3 3 3 2	ASST 0 2 2 0 0 1 1 1 0 0 0 1 1 0 1 1 0 1 1 0 1 1 0 1 1 0 1 1 0 1 1 0 1 1 0 1 1 1 0 1 1 1 1 0 1 1 1 1 0 1	3 0 0 1 0 0 1 2 1 0 0 0 0 0 0 0 0 0 0 0 0	2 2 0 1 1 2 3 2 0 0 0 0	NO. 22 RJ MELENDEZ • 2 OPPONENT West Georgia Georgia State Southeastern Louisiana vs. Utah at SMU • Southern Methodi vs. UNLV vs. Butler No. 18 Pitt Prairie View A&M vs. McNeese vs. Central Michigan at No. 21 Memphis	7 3· 2024-25 • GS P • 1 · 1 • 1 • 1 • 1 • 1 • 1 • 1	45 · SR · TS 3 3 100 2 2 6 6 115 7 0 110 110 118 6 6 7 7	MISSIS REB 2 5 5 5 0 3 5 3 4 2	29 SIPPI S ASST 2 1 0 1 1 0 2 1 0 2 1 1 0 2 1	STA
D. 12 JOSH HUBBARD • PONENT est Georgia orgia State utheastern Louisiana Utah SMU • Southern Methodis UNLV Butler . 18 Pitt airie View A&M McNeese Central Michigan No. 21 Memphis thune-Cookman uth Carolina	2024-25 • GS PTS • 26 • 15 • 23 • 23 t • 14 • 11 • 22 • 12 • 25 • 16 • 11 • 13 • 16 • 21 • 9	SO REB 2 6 2 1 0 2 3 1 2 1 3 4 2	ASST 0 6 5 2 5 3 4 3 5 1 2	BLK 0 0 0 0 0 0 0 0 0 0 1	5TL 2 2 0 0 1 1 2 2 0 0 0 1 1 0 0 0 0 0 0 0	OPPONENT Eastern Illinois Kansas City Monmouth vs. No. 8 UCLA vs. No. 16 Virginia Lindenwood Syracuse at No. 22 Maryland vs. No. 2 Texas Penn State Alabama A&M vs. Missouri Bethune-Cookman at Northwestern No. 14 Wisconsin	GS	PTS 1 8 9 3 8 17 15 13 9 5 0 0 5 2 4	REB 2 3 5 1 0 4 6 7 4 1 3 3 3 2 6	ASST 0 2 2 0 0 1 1 1 0 0 0 1 1 2	3 0 0 1 0 0 1 2 1 0 0 0 0 0 0 0 0 0 0 0 0	2 2 0 1 1 2 3 2 0 0 0 0 0	NO. 22 RJ MELENDEZ • 2 OPPONENT West Georgia Georgia State Southeastern Louisiana vs. Utah at SMU • Southern Methodi vs. UNLV vs. Butler No. 18 Pitt Prairie View A&M vs. McNeese vs. Central Michigan at No. 21 Memphis Bethune-Cookman	7 34 2024-25 • 65 P • 1 • 1 • 1 • 1 • 1 • 1	45 · SR · TS 3 100 22 66 115 7 0 110 110 118 66 7 7 112	MISSIS REB 2 5 5 5 0 3 5 3 4 2 4	29 SSIPPI S ASST 2 1 0 1 1 0 0 0 2 1 1 0 2 1 3 3	STA
D. 12 JOSH HUBBARD • PONENT est Georgia orgia State utheastern Louisiana Utah SMU • Southern Methodis UNLV Butler . 18 Pitt airie View A&M . McNeese . Central Michigan No. 21 Memphis thune-Cookman uth Carolina Vanderbilt	2024-25 • GS PTS • 26 • 15 • 23 • 23 t • 14 • 11 • 22 • 12 • 25 • 16 • 11 • 13 • 16	80 REB 2 6 2 1 0 2 3 1 2 1 3 4 2 3	ASST 0 6 5 2 5 3 4 3 5 1 2 2 2	BLK 0 0 0 0 0 0 0 0 0 0 1 0 1	5TL 2 2 0 0 1 1 2 2 2 0 0 0 1 1 0 0 0 0 0 0	OPPONENT Eastern Illinois Kansas City Monmouth vs. No. 8 UCLA vs. No. 16 Virginia Lindenwood Syracuse at No. 22 Maryland vs. No. 2 Texas Penn State Alabama A&M vs. Missouri Bethune-Cookman at Northwestern No. 14 Wisconsin at Nebraska	GS	PTS 1 8 9 3 8 17 15 13 9 5 0 0 5 2 4 10	REB 2 3 5 1 0 4 6 7 4 1 3 3 3 2 6 3	ASST 0 2 2 0 0 1 1 1 0 0 0 1 2 0 0 1 0 0 0 0	3 0 0 1 0 0 1 2 1 0 0 0 0 0 0 0 0 0 0 0 0	2 2 0 1 1 2 3 2 0 0 0 0 0 0	NO. 22 RJ MELENDEZ - 2 OPPONENT West Georgia Georgia State Southeastern Louisiana vs. Utah at SMU - Southern Methodi vs. UNLV vs. Butler No. 18 Pitt Prairie View A&M vs. McNeese vs. Central Michigan at No. 21 Memphis Bethune-Cookman South Carolina at Vanderbilt	7 34 2024-25 • 65 P • 1 • 1 • 1 • 1 • 1 • 1 • 1 • 1 • 1	45 · SR · TS 3 100 2 2 6 6 115 7 0 0 110 110 118 6 6 7 7 112 6 6	MISSIS: REB 2 5 5 2 5 0 3 5 3 4 2 4 4	29 ASST 2 1 0 1 1 0 0 2 1 0 2 1 0 2 1 0 0 0 0 0	
D. 12 JOSH HUBBARD • PONENT est Georgia orgia State utheastern Louisiana . Utah SMU • Southern Methodis . UNLV . Butler D. 18 Pitt airie View A&M . McNeese . Central Michigan No. 21 Memphis thune-Cookman uth Carolina Vanderbilt D. 6 Kentucky	2024-25 • GS PTS • 26 • 15 • 23 • 23 t • 14 • 11 • 22 • 12 • 25 • 16 • 11 • 13 • 16 • 21 • 9	SO REB 2 6 2 1 0 2 3 1 2 1 3 4 2 3 0	ASST 0 6 5 2 5 3 3 4 3 5 3 1 2 2 5	BLK 0 0 0 0 0 0 0 0 0 0 0 0 0 0 1 1 0	5TL 2 2 0 0 1 1 2 2 0 0 0 1 1 0 0 0 0 0 0 0	OPPONENT Eastern Illinois Kansas City Monmouth vs. No. 8 UCLA vs. No. 16 Virginia Lindenwood Syracuse at No. 22 Maryland vs. No. 2 Texas Penn State Alabama A&M vs. Missouri Bethune-Cookman at Northwestern No. 14 Wisconsin	GS	PTS 1 8 9 3 8 17 15 13 9 5 0 0 5 2 4	REB 2 3 5 1 0 4 6 7 4 1 3 3 3 2 6	ASST 0 2 2 0 0 1 1 1 0 0 0 1 1 2	3 0 0 1 0 0 1 2 1 0 0 0 0 0 0 0 0 0 0 0 0	2 2 0 1 1 2 3 2 0 0 0 0 0	NO. 22 RJ MELENDEZ - 2 OPPONENT West Georgia Georgia State Southeastern Louisiana vs. Utah at SMU - Southern Methodi vs. UNLV vs. Butler No. 18 Pitt Prairie View A&M vs. McNeese vs. Central Michigan at No. 21 Memphis Bethune-Cookman South Carolina at Vanderbilt No. 6 Kentucky	7 34 2024-25 • GS P • 1 • 1 • 1 • 1 • 1 • 1 • 1 • 1 • 1 •	45 • SR • TS 3 100 2 6 115 7 0 110 110 118 6 7 7 112 6 119 114	MISSIS REB 2 5 5 5 2 5 5 0 3 3 5 5 3 4 4 2 4 4 4 7 7 4	29 ASST 2 1 0 1 1 0 2 1 0 2 1 0 2 1 0 0 0 0 0 0	
D. 12 JOSH HUBBARD • PPONENT est Georgia orgia State utheastern Louisiana . Utah SMU • Southern Methodis . UNLV . Butler b. 18 Pitt airie View A&M . McNeese . Central Michigan No. 21 Memphis thune-Cookman uth Carolina Vanderbilt b. 6 Kentucky No. 1 Auburn	2024-25 • GS PTS • 26 • 15 • 23 • 23 • 11 • 21 • 22 • 12 • 25 • 16 • 11 • 13 • 16 • 21 • 29 • 15	\$6	ASST 0 6 5 2 5 3 3 4 3 5 3 1 2 2 5 2 0	BLK 0 0 0 0 0 0 0 0 0 0 0 0 0 0 0 0 0 0 0	\$TL 2 0 1 1 0 2 2 0 1 0 0 0 0 0	OPPONENT Eastern Illinois Kansas City Monmouth vs. No. 8 UCLA vs. No. 16 Virginia Lindenwood Syracuse at No. 22 Maryland vs. No. 2 Texas Penn State Alabama A&M vs. Missouri Bethune-Cookman at Northwestern No. 14 Wisconsin at Nebraska	GS	PTS 1 8 9 3 8 17 15 13 9 5 0 0 5 2 4 10	REB 2 3 5 1 0 4 6 7 4 1 3 3 3 2 6 3	ASST 0 2 2 0 0 1 1 1 0 0 0 1 2 0 0 1 0 0 0 0	3 0 0 1 0 0 1 2 1 0 0 0 0 0 0 0 0 0 0 0 0	2 2 0 1 1 2 3 2 0 0 0 0 0 0	NO. 22 RJ MELENDEZ - 2 OPPONENT West Georgia Georgia State Southeastern Louisiana vs. Utah at SMU - Southern Methodi vs. UNLV vs. Butler No. 18 Pitt Prairie View A&M vs. McNeese vs. Central Michigan at No. 21 Memphis Bethune-Cookman South Carolina at Vanderbilt No. 6 Kentucky at No. 1 Auburn	7 34 2024-25 • GS P • 1 • 1 • 1 • 1 • 1 • 1 • 1 • 1 • 1 •	45 • SR • • TS 110 2 6 6 115 7 0 110 110 118 6 7 112 6 119 114	MISSIS REB 2 5 5 5 2 5 5 0 3 3 5 5 3 4 4 2 4 4 4 7 7 4 110	29 ASST 2 1 0 1 1 0 0 2 1 0 0 2 1 0 0 0 0 0 0 0	
D. 12 JOSH HUBBARD • PPONENT est Georgia orgia State utheastern Louisiana Utah SMU • Southern Methodis UNLV Butler . 18 Pitt airie View A&M McNeese Central Michigan No. 21 Memphis thune-Cookman uth Carolina Vanderbilt . 6 Kentucky No. 1 Auburn . 21 Ole Miss	2024-25 • GS PTS	\$6 2 6 2 1 0 2 3 1 2 1 3 4 4 2 2 3 0 0 3 3 5 4	ASST 0 6 5 2 5 3 3 4 3 5 3 1 2 2 2 0 2	BLK 0 0 0 0 0 0 0 0 0 0 0 0 0 0 0 0 0 0 0	5TL 2 2 0 1 1 1 0 2 2 2 0 0 1 1 0 0 0 1 1 0 0 0 1 1 1 1	OPPONENT Eastern Illinois Kansas City Monmouth vs. No. 8 UCLA vs. No. 16 Virginia Lindenwood Syracuse at No. 22 Maryland vs. No. 2 Texas Penn State Alabama A&M vs. Missouri Bethune-Cookman at Northwestern No. 14 Wisconsin at Nebraska Michigan State	GS	PTS 1 8 9 3 8 17 15 13 9 5 0 0 5 2 4 10 3	REB 2 3 5 1 0 4 6 7 4 1 3 3 2 6 3 2	ASST 0 2 2 0 0 0 1 1 0 0 0 0 1 2 0 0 1 1	3 0 0 1 0 0 1 2 1 0 0 0 0 0 0 0 0 0 0 0 0	2 2 2 0 1 1 2 3 2 0 0 0 0 0 0 0	NO. 22 RJ MELENDEZ - 2 OPPONENT West Georgia Georgia State Southeastern Louisiana vs. Utah at SMU - Southern Methodi vs. UNLV vs. Butler No. 18 Pitt Prairie View A&M vs. McNeese vs. Central Michigan at No. 21 Memphis Bethune-Cookman South Carolina at Vanderbilt No. 6 Kentucky at No. 1 Auburn No. 21 Ole Miss	7 34 2024-25 • GS P • 1 • 1 • 1 • 1 • 1 • 1 • 1 • 1 • 1 •	45 • SR • • TS 110 2 6 6 115 7 0 110 110 118 6 7 112 6 119 114 115 112	149 MISSIS REB 2 5 5 5 5 5 0 3 5 3 4 4 2 4 4 7 4 4 10 8	29 ASST 2 1 0 1 1 0 2 1 0 2 1 0 0 2 1 0 0 0 0	
D. 12 JOSH HUBBARD • PONENT est Georgia orgia State utheastern Louisiana Utah SMU • Southern Methodis UNLV Butler . 18 Pitt sirie View A&M McNeese Central Michigan No. 21 Memphis thune-Cookman uth Carolina Vanderbilt . 6 Kentucky No. 1 Auburn . 21 Ole Miss No. 6 Tennessee	2024-25 • GS PTS • 26 • 15 • 23 • 23 • 14 • 11 • 22 • 12 • 25 • 16 • 11 • 13 • 16 • 21 • 9 • 15 • 17 • 10 • 14	\$6 PEBB 2	ASST 0 6 5 2 5 3 3 4 3 5 3 1 2 2 2 5 2 0 2 2	BLK 0 0 0 0 0 0 0 0 0 0 0 0 0 0 0 0 0 0 0	5TL 2 2 0 1 1 1 0 2 2 2 0 0 1 1 0 0 0 1 0 0 1 1 0 0 0 0	OPPONENT Eastern Illinois Kansas City Monmouth vs. No. 8 UCLA vs. No. 16 Virginia Lindenwood Syracuse at No. 22 Maryland vs. No. 2 Texas Penn State Alabama A&M vs. Missouri Bethune-Cookman at Northwestern No. 14 Wisconsin at Nebraska Michigan State at Minnesota Indiana	GS	PTS 1 8 9 3 8 17 15 13 9 5 0 0 5 2 4 10 3 3 10	2 3 5 1 0 4 6 6 7 4 1 1 3 3 3 3 2 6 6 3 3	855T 0 2 2 0 0 1 1 0 0 0 1 1 0 0 1 1 0 0 1 1 4 0	3 0 0 1 0 0 1 1 2 1 0 0 0 0 0 0 0 0 0 0 0	2 2 2 0 1 1 1 2 3 2 0 0 0 0 0 0 0 0 0 0 0 0 0 0 0 0 0	NO. 22 RJ MELENDEZ • 2 OPPONENT West Georgia Georgia State Southeastern Louisiana vs. Utah at SMU • Southern Methodi vs. UNLV vs. Butler No. 18 Pitt Prairie View A&M vs. McNeese vs. Central Michigan at No. 21 Memphis Bethune-Cookman South Carolina at Vanderbilt No. 6 Kentucky at No. 1 Auburn No. 21 Ole Miss at No. 6 Tennessee	7 3° 2024-25 • 65 P • 1 • 1 • 1 • 1 • 1 • 1 • 1 • 1 • 1 • 1	45 -SR- TS 3 100 2 6 6 115 7 0 100 110 118 6 7 112 115 115 115 110 110 110 110 110 110 110	149 MISSIS REB 2 5 5 5 5 2 2 5 5 5 0 3 3 5 3 4 4 2 4 4 7 7 4 10 10 10 10 10 10 10 10 10 10 10 10 10	29 ASST 2 1 0 1 1 0 0 2 1 0 2 1 0 0 2 1 0 2 1 0 0 2 1 0 0 0 0	STA
D. 12 JOSH HUBBARD • PONENT est Georgia orgia State utheastern Louisiana Utah SMU • Southern Methodis UNLV Butler . 18 Pitt sirie View A&M McNeese Central Michigan No. 21 Memphis thune-Cookman uth Carolina Vanderbilt . 6 Kentucky No. 1 Auburn . 21 Ole Miss No. 6 Tennessee South Carolina	2024-25 • GS PTS • 26 • 15 • 23 • 23 • 14 • 11 • 12 • 25 • 16 • 11 • 13 • 16 • 21 • 9 • 17 • 10 • 14 • 12	\$0 REB 2 6 2 1 1 0 2 3 1 1 2 1 3 4 4 2 2 3 5 5 4 4 2 0 0	ASST 0 6 5 2 5 3 3 4 3 5 2 2 2 5 2 0 2 2 5	BLK 0 0 0 0 0 0 0 0 0 0 1 1 0 0 0 0 0 0 0	5TL 2 2 0 1 1 0 2 2 1 2 0 0 1 1 0 0 0 1 1 0 0 0 0	OPPONENT Eastern Illinois Kansas City Monmouth vs. No. 8 UCLA vs. No. 16 Virginia Lindenwood Syracuse at No. 22 Maryland vs. No. 2 Texas Penn State Alabama A&M vs. Missouri Bethune-Cookman at Northwestern No. 14 Wisconsin at Nebraska Michigan State at Minnesota Indiana Ohio State	GS	PTS 1 8 9 3 8 17 15 13 9 5 0 0 5 2 4 10 3 3 10 3	2 3 5 1 0 4 6 6 7 4 1 1 3 3 3 3 2 6 6 3 3 2 4 4 3 3 3 3 3 3 3 4 4 4 3 3 3 3 3	855T 0 2 2 0 0 1 1 0 0 1 0 0 1 1 2 0 0 1 1 4 0 0 0	3 0 0 1 0 0 1 1 2 1 0 0 0 0 0 0 0 0 0 0 0	2 2 2 0 1 1 1 2 3 2 0 0 0 0 0 0 0 0 0 0 0 0 0 0 0 0 0	NO. 22 RJ MELENDEZ • 2 OPPONENT West Georgia Georgia State Southeastern Louisiana vs. Utah at SMU • Southern Methodi vs. UNLV vs. Butler No. 18 Pitt Prairie View A&M vs. McNeese vs. Central Michigan at No. 21 Memphis Bethune-Cookman South Carolina at Vanderbilt No. 6 Kentucky at No. 1 Auburn No. 21 Ole Miss at No. 6 Tennessee at South Carolina	7 3° 2024-25 • GS P	45 -SR- TS 3 100 2 6 6 115 7 0 100 10 118 6 7 112 6 119 114 115 112 110 3	149 MISSIS REB 2 5 5 5 5 2 5 5 0 3 3 4 4 2 4 4 7 4 10 10 10 10 10 10 10 10 10 10 10 10 10	29 ASST 2 1 0 1 1 0 0 2 1 0 2 1 0 0 2 1 0 2 1 0 0 0 0	STA
PONENT st Georgia orgia State theastern Louisiana Utah SMU - Southern Methodis UNLV Butler 18 Pitt irrie View A&M McNeese Central Michigan No. 21 Memphis thune-Cookman uth Carolina Vanderbilt 6 Kentucky No. 1 Auburn 21 Ole Miss No. 6 Tennessee South Carolina 4 Alabama	2024-25 • GS PTS	\$60 REB 2 6 6 2 1 1 0 2 2 3 1 1 2 2 1 3 3 4 4 2 2 3 3 0 3 3 5 5 4 4 2 2 0 0 0	ASST 0 6 5 2 5 3 3 4 3 5 2 2 0 2 2 5 3 3	BLK 0 0 0 0 0 0 0 0 0 0 1 1 0 0 0 0 0 0 0	5TL 2 2 0 1 1 0 2 1 2 2 0 0 1 1 0 0 0 1 1 0 0 0 0	OPPONENT Eastern Illinois Kansas City Monmouth vs. No. 8 UCLA vs. No. 16 Virginia Lindenwood Syracuse at No. 22 Maryland vs. No. 2 Texas Penn State Alabama A&M vs. Missouri Bethune-Cookman at Northwestern No. 14 Wisconsin at Nebraska Michigan State at Minnesota Indiana Ohio State at Wisconsin	GS	PTS 1 8 9 3 8 17 15 13 9 5 0 0 5 2 4 10 3 3 10 3 2	REB 2 3 5 1 0 4 6 7 4 1 3 3 3 2 2 6 3 3 4 3 4	855T 0 2 2 0 0 1 1 0 0 1 1 0 0 1 1 0 0 1 1 0 0 0 1 1 2 0 0 1 4 0 0 1	3 0 0 1 1 0 0 1 2 1 1 0 0 0 0 0 0 0 0 0 0	2 2 0 1 1 1 2 3 2 0 0 0 0 0 0 0 0 0 0 0 0 0 0 0 0 0	NO. 22 RJ MELENDEZ - 2 OPPONENT West Georgia Georgia State Southeastern Louisiana vs. Utah at SMU - Southern Methodi vs. UNLV vs. Butler No. 18 Pitt Prairie View A&M vs. McNeese vs. Central Michigan at No. 21 Memphis Bethune-Cookman South Carolina at Vanderbilt No. 6 Kentucky at No. 1 Auburn No. 21 Ole Miss at No. 6 Tennessee at South Carolina No. 4 Alabama	7 34 2024-25 • GS P • 1 • 1 • 1 • 1 • 1 • 1 • 1 • 1 • 1 • 1	45 • SR • • TS 3 10 2 6 115 7 0 110 110 110 110 111 115 112 110 110	149 MISSIS REB 2 5 5 5 2 5 5 0 3 3 4 4 2 4 4 7 4 10 8 8 2 7	29 ASST 2 1 0 1 1 0 0 2 1 0 2 1 0 0 2 1 0 0 2 1 1 0 0 0 1 1 1 1	STA
PONENT st Georgia orgia State utheastern Louisiana Utah SUNLV Butler . 18 Pitt sirie View A&M McNeese Central Michigan No. 21 Memphis thune-Cookman uth Carolina Vanderbilt . 6 Kentucky No. 1 Auburn . 21 Ole Miss No. 6 Tennessee South Carolina . 4 Alabama . 20 Missouri	2024-25 • GS PTS • 26 • 15 • 23 • 23 • 14 • 11 • 22 • 25 • 16 • 11 • 13 • 16 • 21 • 9 • 15 • 17 • 10 • 14 • 12 • 38	SO REB 2 6 2 1 0 2 2 3 1 2 1 3 4 2 3 0 3 5 4 2 0 0 0	ASST 0 6 5 2 5 3 3 4 3 5 2 2 5 0 2 5 2 0 2 2 5 3 2	BLK 0 0 0 0 0 0 0 0 0 0 1 1 0 0 0 0 0 0 0	5TL 2 2 0 1 1 0 2 1 2 2 0 0 1 1 1 0 0 0 1 1 0 0 0 0	OPPONENT Eastern Illinois Kansas City Monmouth vs. No. 8 UCLA vs. No. 16 Virginia Lindenwood Syracuse at No. 22 Maryland vs. No. 2 Texas Penn State Alabama A&M vs. Missouri Bethune-Cookman at Northwestern No. 14 Wisconsin at Nebraska Michigan State at Minnesota Indiana Ohio State at Wisconsin Nebraska	GS	PTS 1 8 9 3 8 17 15 13 9 5 0 0 5 2 4 10 3 3 10 3 2 2	REB 2 3 5 1 0 4 6 7 4 1 3 3 3 2 6 3 2 3 4 1	855T 0 2 2 0 0 1 1 0 0 1 1 0 0 1 1 0 0 1 1 0 0 1 1 0 0 1 1 0 0 1 1 0 0 0 1 1 0 0 0 0 1 1 0	3 0 0 1 1 0 0 1 1 2 1 0 0 0 0 0 0 0 0 0 0	2 2 0 1 1 1 2 3 2 0 0 0 0 0 0 0 0 0 0 0 1 0 0 0 0 0 0 0	NO. 22 RJ MELENDEZ - 2 OPPONENT West Georgia Georgia State Southeastern Louisiana vs. Utah at SMU - Southern Methodi vs. UNLV vs. Butler No. 18 Pitt Prairie View A&M vs. McNeese vs. Central Michigan at No. 21 Memphis Bethune-Cookman South Carolina at Vanderbilt No. 6 Kentucky at No. 1 Auburn No. 21 Ole Miss at No. 6 Tennessee at South Carolina No. 4 Alabama No. 20 Missouri	7 34 2024-25 • GS P • 1 • 1 • 1 • 1 • 1 • 1 • 1 • 1 • 1 • 1	45 • SR • • TS 3 10 2 6 115 7 0 110 110 110 111 115 112 110 111 111	149 MISSIS REB 2 5 5 2 5 5 0 3 4 4 7 4 10 8 2 7 4 1	29 ASST 2 1 0 1 1 0 0 2 1 0 2 1 0 0 2 1 0 0 2 1 1 1 1	STA
PONENT est Georgia orgia State utheastern Louisiana Utah SMU • Southern Methodis UNLV Butler . 18 Pitt airie View A&M McNeese Central Michigan No. 21 Memphis thune-Cookman uth Carolina Vanderbilt . 6 Kentucky No. 1 Auburn . 21 Ole Miss No. 6 Tennessee South Carolina . 4 Alabama . 20 Missouri Georgia	2024-25 • GS PTS • 26 • 15 • 23 • 23 t • 14 • 11 • 22 • 25 • 16 • 11 • 13 • 16 • 21 • 9 • 15 • 17 • 10 • 12 • 38 • 24 • 16	SO REB 2 6 2 1 0 2 2 3 1 2 1 3 4 2 2 3 5 4 4 2 0 0 0 0 3	ASST 0 6 5 2 5 3 3 4 3 5 2 2 5 2 0 2 2 5 3 2 6	BLK 0 0 0 0 0 0 0 0 0 0 0 1 1 0 0 0 0 0 0	STL 2 2 0 1 1 0 0 0 1 1 1 1	OPPONENT Eastern Illinois Kansas City Monmouth vs. No. 8 UCLA vs. No. 16 Virginia Lindenwood Syracuse at No. 22 Maryland vs. No. 2 Texas Penn State Alabama A&M vs. Missouri Bethune-Cookman at Northwestern No. 14 Wisconsin at Nebraska Michigan State at Minnesota Indiana Ohio State at Wisconsin Nebraska at Iowa	65	PTS 1 8 9 3 8 17 15 13 9 5 0 0 5 2 4 10 3 3 10 3 2	REB 2 3 5 1 0 4 6 7 4 1 3 3 3 2 2 6 3 3 4 3 4	855T 0 2 2 0 0 1 1 0 0 1 1 0 0 1 1 0 0 1 1 0 0 0 1 1 2 0 0 1 4 0 0 1	3 0 0 1 1 0 0 1 2 1 1 0 0 0 0 0 0 0 0 0 0	2 2 0 1 1 1 2 3 2 0 0 0 0 0 0 0 0 0 0 0 0 0 0 0 0 0	NO. 22 RJ MELENDEZ - 2 OPPONENT West Georgia Georgia State Southeastern Louisiana vs. Utah at SMU - Southern Methodi vs. UNLV vs. Butler No. 18 Pitt Prairie View A&M vs. McNeese vs. Central Michigan at No. 21 Memphis Bethune-Cookman South Carolina at Vanderbilt No. 6 Kentucky at No. 1 Auburn No. 21 Ole Miss at No. 6 Tennessee at South Carolina No. 4 Alabama No. 20 Missouri at Georgia	7 34 2024-25 • GS P • 1 • 1 • 1 • 1 • 1 • 1 • 1 • 1 • 1 • 1	45 • SR • • TS 3 10 2 6 115 7 0 10 10 110 110 110 110 110 111 115 112 110 110 113 113 114 115 115 110 110 110 110 110 110 110 110	149 MISSIS REB 2 5 5 2 5 5 0 3 5 4 4 7 4 100 8 2 7 4 1 2	29 ASST 2 1 0 1 1 0 0 2 1 0 2 1 0 0 2 1 1 0 0 2 1 1 1 0 0 0 1 1 1 0 0 1 1 1 0 0 1 1 1 0 0 0 1 1 1 0	STA
PONENT est Georgia orgia State utheastern Louisiana Utah SMU • Southern Methodis UNLV Butler . 18 Pitt airie View A&M McNeese Central Michigan No. 21 Memphis thune-Cookman uth Carolina Vanderbilt . 6 Kentucky No. 1 Auburn . 21 Ole Miss No. 6 Tennessee South Carolina . 4 Alabama . 20 Missouri Georgia	2024-25 • GS PTS • 26 • 15 • 23 • 23 • 14 • 11 • 22 • 25 • 16 • 11 • 13 • 16 • 21 • 9 • 15 • 17 • 10 • 14 • 12 • 38	SO REB 2 6 2 1 0 2 3 1 2 1 3 4 2 3 0 3 5 4 2 0 0 0 3 2	ASST 0 6 5 2 5 3 3 4 3 5 2 2 5 0 2 5 2 0 2 2 5 3 2	BLK 0 0 0 0 0 0 0 0 0 0 1 1 0 0 0 0 0 0 0	STL 2 2 0 1 1 0 0 0 1 1 1 2 2 1 1 2 2 1 1	OPPONENT Eastern Illinois Kansas City Monmouth vs. No. 8 UCLA vs. No. 16 Virginia Lindenwood Syracuse at No. 22 Maryland vs. No. 2 Texas Penn State Alabama A&M vs. Missouri Bethune-Cookman at Northwestern No. 14 Wisconsin at Nebraska Michigan State at Minnesota Indiana Ohio State at Wisconsin Nebraska	GS	PTS 1 8 9 3 8 17 15 13 9 5 0 0 5 2 4 10 3 3 10 3 2 2	REB 2 3 5 1 0 4 6 7 4 1 3 3 3 2 6 3 2 3 4 1	855T 0 2 2 0 0 1 1 0 0 1 1 0 0 1 1 0 0 1 1 0 0 1 1 0 0 1 1 0 0 1 1 0 0 0 1 1 0 0 0 0 1 1 0	3 0 0 1 1 0 0 1 1 2 1 0 0 0 0 0 0 0 0 0 0	2 2 0 1 1 1 2 3 2 0 0 0 0 0 0 0 0 0 0 0 1 0 0 0 0 0 0 0	NO. 22 RJ MELENDEZ - 2 OPPONENT West Georgia Georgia State Southeastern Louisiana vs. Utah at SMU - Southern Methodi vs. UNLV vs. Butler No. 18 Pitt Prairie View A&M vs. McNeese vs. Central Michigan at No. 21 Memphis Bethune-Cookman South Carolina at Vanderbilt No. 6 Kentucky at No. 1 Auburn No. 21 Ole Miss at No. 6 Tennessee at South Carolina No. 4 Alabama No. 20 Missouri at Georgia No. 3 Florida	7 34 2024-25 • GS P • 1 • 1 • 1 • 1 • 1 • 1 • 1 • 1 • 1 • 1	45 SR • SR • TS 3 10 2 6 115 7 0 10 10 118 6 7 112 6 119 114 115 110 13 3 3 4 3	149 MISSIS REB 2 5 5 2 5 5 0 3 5 4 2 4 4 7 4 110 8 2 7 4 11 2 4	29 ASST 2 1 0 1 1 0 2 1 0 2 1 0 0 2 1 1 0 0 2 1 1 1 0 0 1 1 1 0 1 1 1 0 1 1 1 1	
D. 12 JOSH HUBBARD • PONENT est Georgia orgia State utheastern Louisiana Utah SMU • Southern Methodis UNLV Butler . 18 Pitt irrie View A&M McNeese Central Michigan No. 21 Memphis thune-Cookman uth Carolina Vanderbilt . 6 Kentucky No. 1 Auburn . 21 Ole Miss No. 6 Tennessee South Carolina . 4 Alabama . 20 Missouri Georgia . 3 Florida	2024-25 • GS PTS • 26 • 15 • 23 • 23 t • 14 • 11 • 22 • 25 • 16 • 11 • 13 • 16 • 21 • 9 • 15 • 17 • 10 • 12 • 38 • 24 • 16	SO REB 2 6 2 1 0 2 2 3 1 2 1 3 4 2 2 3 5 4 4 2 0 0 0 0 3	ASST 0 6 5 2 5 3 3 4 3 5 2 2 5 2 0 2 2 5 3 2 6	BLK 0 0 0 0 0 0 0 0 0 0 0 1 1 0 0 0 0 0 0	STL 2 2 0 1 1 0 0 0 1 1 1 1	OPPONENT Eastern Illinois Kansas City Monmouth vs. No. 8 UCLA vs. No. 16 Virginia Lindenwood Syracuse at No. 22 Maryland vs. No. 2 Texas Penn State Alabama A&M vs. Missouri Bethune-Cookman at Northwestern No. 14 Wisconsin at Nebraska Michigan State at Minnesota Indiana Ohio State at Wisconsin Nebraska at Iowa	65	PTS 1 8 9 3 8 17 15 13 9 5 0 0 5 2 4 10 3 3 10 3 2 2	REB 2 3 5 1 0 4 6 7 4 1 3 3 3 2 6 3 2 3 4 1	855T 0 2 2 0 0 1 1 0 0 1 1 0 0 1 1 0 0 1 1 0 0 1 1 0 0 1 1 0 0 1 1 0 0 0 1 1 0 0 0 0 1 1 0	3 0 0 1 1 0 0 1 1 2 1 0 0 0 0 0 0 0 0 0 0	2 2 0 1 1 1 2 3 2 0 0 0 0 0 0 0 0 0 0 0 1 0 0 0 0 0 0 0	NO. 22 RJ MELENDEZ - 2 OPPONENT West Georgia Georgia State Southeastern Louisiana vs. Utah at SMU - Southern Methodi vs. UNLV vs. Butler No. 18 Pitt Prairie View A&M vs. McNeese vs. Central Michigan at No. 21 Memphis Bethune-Cookman South Carolina at Vanderbilt No. 6 Kentucky at No. 1 Auburn No. 21 Ole Miss at No. 6 Tennessee at South Carolina No. 4 Alabama No. 20 Missouri at Georgia No. 3 Florida at No. 19 Ole Miss	7 34 2024-25 • GS P • 1 • 1 • 1 • 1 • 1 • 1 • 1 • 1 • 1 •	45	149 MISSIS REB 2 5 5 2 5 5 0 3 5 3 4 2 4 4 7 4 10 8 2 7 4 11 2 4 5	29 ASST 2 1 0 1 1 0 2 1 0 2 1 3 0 0 0 0 1 1 1 1 0 0 0 1 1 1 0 0 0 1 1 1 0 0 0 0 0 0 0 0 0 0 1 1 1 0	B
D. 12 JOSH HUBBARD - PONENT est Georgia orgia State utheastern Louisiana Utah SMU - Southern Methodis UNLV Butler . 18 Pitt airie View A&M McNeese Central Michigan No. 21 Memphis thune-Cookman uth Carolina Vanderbilt . 6 Kentucky No. 1 Auburn . 21 Ole Miss No. 6 Tennessee South Carolina . 4 Alabama . 20 Missouri Georgia . 3 Florida No. 19 Ole Miss	2024-25 - GS PTS - 26 - 15 - 23 - 23 - 14 - 11 - 22 - 25 - 16 - 11 - 13 - 16 - 21 - 9 - 15 - 17 - 10 - 14 - 12 - 38 - 24 - 16 - 19	SO REB 2 6 2 1 0 2 3 1 2 1 3 4 2 3 0 3 5 4 2 0 0 0 3 2	ASST 0 6 5 2 5 3 3 4 3 5 3 1 2 2 5 2 0 2 6 6 6	BLK 0 0 0 0 0 0 0 0 0 0 1 1 0 0 0 0 0 0 0	STL 2 2 0 1 1 0 0 0 1 1 1 2 2 1 1 2 2 1 1	OPPONENT Eastern Illinois Kansas City Monmouth vs. No. 8 UCLA vs. No. 16 Virginia Lindenwood Syracuse at No. 22 Maryland vs. No. 2 Texas Penn State Alabama A&M vs. Missouri Bethune-Cookman at Northwestern No. 14 Wisconsin at Nebraska Michigan State at Minnesota Indiana Ohio State at Wisconsin Nebraska at lowa No. 24 Rutgers at Penn State	65	PTS 1 8 9 3 8 17 15 13 9 5 0 0 5 2 4 10 3 10 3 2 2 2	REB 2 3 5 1 0 4 4 6 7 4 1 3 3 2 2 3 4 3 4 1 3	855T 0 2 2 0 0 1 1 0 0 1 1 0 0 1 1 0 0 1 1 0 0 0 1 1 0 0 0 0 1 0	3 0 0 1 1 0 0 1 1 2 1 0 0 0 0 0 0 0 0 0 0	2 2 0 1 1 1 2 3 2 0 0 0 0 0 0 0 0 0 0 0 0 0 0 0 0 0	NO. 22 RJ MELENDEZ - 2 OPPONENT West Georgia Georgia State Southeastern Louisiana vs. Utah at SMU - Southern Methodi vs. UNLV vs. Butler No. 18 Pitt Prairie View A&M vs. McNeese vs. Central Michigan at No. 21 Memphis Bethune-Cookman South Carolina at Vanderbilt No. 6 Kentucky at No. 1 Auburn No. 21 Ole Miss at No. 6 Tennessee at South Carolina No. 4 Alabama No. 20 Missouri at Georgia No. 3 Florida	7 34 2024-25 • GS P • 1 • 1 • 1 • 1 • 1 • 1 • 1 • 1 • 1 •	45 SR • SR • TS 3 10 2 6 115 7 0 10 10 118 6 7 112 6 119 114 115 110 13 3 3 4 3	149 MISSIS REB 2 5 5 2 5 5 0 3 5 4 2 4 4 7 4 110 8 2 7 4 11 2 4	29 ASST 2 1 0 1 1 0 2 1 0 2 1 0 0 2 1 1 0 0 2 1 1 1 0 0 1 1 1 0 1 1 1 0 1 1 1 1	
D. 12 JOSH HUBBARD • PPONENT est Georgia orgia State utheastern Louisiana Utah SMU • Southern Methodis UNLV Butler . 18 Pitt airie View A&M McNeese Central Michigan No. 21 Memphis thune-Cookman uth Carolina Vanderbilt . 6 Kentucky No. 1 Auburn . 21 Ole Miss No. 6 Tennessee South Carolina . 4 Alabama . 20 Missouri Georgia . 3 Florida No. 19 Ole Miss . 7 Texas A&M	2024-25 • GS PTS	SO REB 2 6 2 1 0 2 3 1 2 1 3 4 2 0 3 5 4 2 0 0 0 3 2 5 2	ASST 0 6 5 2 5 3 3 4 3 5 3 1 2 2 5 2 0 2 2 5 3 2 6 6 4 4	BLK 0 0 0 0 0 0 0 0 0 0 0 0 0 0 0 0 0 0 0	5TL 2 2 0 1 1 0 2 1 2 2 0 0 1 1 0 0 0 1 1 1 0 0 0 0	OPPONENT Eastern Illinois Kansas City Monmouth vs. No. 8 UCLA vs. No. 16 Virginia Lindenwood Syracuse at No. 22 Maryland vs. No. 2 Texas Penn State Alabama A&M vs. Missouri Bethune-Cookman at Northwestern No. 14 Wisconsin at Nebraska Michigan State at Minnesota Indiana Ohio State at Wisconsin Nebraska at lowa No. 24 Rutgers at Penn State at Penn State	GS	PTS 1 8 9 3 8 17 15 13 9 5 0 0 5 2 4 10 3 3 10 3 2 2 2 2	REB 2 3 5 1 0 4 4 6 7 7 4 1 1 3 3 2 2 6 3 2 1 1 1 3 3 3 3 4 4 1 1 3 3 3 3 4 4 1 1 3 3 3 4 4 1 1 3 3 3 4 4 1 1 3 3 3 4 4 1 1 3 3 3 4 4 1 1 3 3 3 4 4 1 1 3 3 3 4 4 1 1 3 3 3 4 4 1 1 3 3 3 4 4 1 1 3 3 3 4 4 1 1 3 3 3 4 4 1 1 3 3 3 4 4 1 1 3 3 3 4 4 1 1 3 3 3 4 4 1 1 3 3 3 4 4 1 1 3 3 3 4 4 1 1 3 3 3 4 4 4 1 1 3 3 4 4 1 1 3 3 4 4 1 1 3 3 4 4 1 1 3 3 4 4 1 1 3 3 4 4 1 1 3 3 4 4 1 1 3 3 4 4 4 1 1 3 3 4 4 4 1 1 3 4 4 4 4	855T 0 2 2 0 0 1 1 0 0 1 1 0 0 0 1 1 2 0 0 1 1 0 0 0 1 1 0 0 0 1 1 1 0 0 0 1 1 1 0 0 0 1 1 1 0 0 0 1 1 1 0 0 0 1 1 1 0 0 0 1 1 1 0 0 0 1 1 1 0 0 0 1 1 0 0 0 1 1 1 0 0 0 0 1 1 1 0 0 0 0 1 1 0 0 0 0 1 1 0 0 0 0 1	3 0 0 1 1 0 0 0 1 1 2 1 0 0 0 0 0 0 0 0 0	2 2 2 0 1 1 1 2 3 2 0 0 0 0 0 0 0 0 0 0 0 0 0 0 0 0 0	NO. 22 RJ MELENDEZ - 2 OPPONENT West Georgia Georgia State Southeastern Louisiana vs. Utah at SMU - Southern Methodi vs. UNLV vs. Butler No. 18 Pitt Prairie View A&M vs. McNeese vs. Central Michigan at No. 21 Memphis Bethune-Cookman South Carolina at Vanderbilt No. 6 Kentucky at No. 1 Auburn No. 21 Ole Miss at No. 6 Tennessee at South Carolina No. 4 Alabama No. 20 Missouri at Georgia No. 3 Florida at No. 19 Ole Miss	7 36 2024-25 • 65 P • 1 • 1 • 1 • 1 • 1 • 1 • 1 • 1 • 1 •	45	149 MISSIS REB 2 5 5 2 5 5 0 3 5 3 4 2 4 4 7 4 10 8 2 7 4 11 2 4 5	29 ASST 2 1 0 1 1 0 2 1 0 2 1 3 0 0 0 0 1 1 1 1 0 0 0 1 1 1 0 0 0 1 1 1 0 0 0 0 0 0 0 0 0 0 1 1 1 0	B
D. 12 JOSH HUBBARD • PPONENT est Georgia orgia State utheastern Louisiana Utah SMU • Southern Methodis UNLV Butler • 18 Pitt airie View A&M McNeese Central Michigan No. 21 Memphis thune-Cookman uth Carolina Vanderbilt • 6 Kentucky No. 1 Auburn • 21 Ole Miss No. 6 Tennessee South Carolina • 24 Alabama • 20 Missouri Georgia • 3 Florida No. 19 Ole Miss • 7 Texas A&M Oklahoma	2024-25 • GS PTS	SO REB 2 6 2 1 0 2 3 1 2 1 3 4 2 3 0 3 5 4 2 0 0 3 5 2 3 2 5 2 3	ASST 0 6 5 2 5 3 3 4 3 5 3 1 2 2 5 2 0 2 5 3 2 6 6 4 4 5	BLK 0 0 0 0 0 0 0 0 0 0 0 0 0 0 0 0 0 0 0	5TL 2 2 0 1 1 1 0 2 1 2 0 0 1 1 1 0 0 0 1 1 1 0 0 0 0	OPPONENT Eastern Illinois Kansas City Monmouth vs. No. 8 UCLA vs. No. 16 Virginia Lindenwood Syracuse at No. 22 Maryland vs. No. 2 Texas Penn State Alabama A&M vs. Missouri Bethune-Cookman at Northwestern No. 14 Wisconsin at Nebraska Michigan State at Minnesota Indiana Ohio State at Wisconsin Nebraska at Iowa No. 24 Rutgers at Penn State at No. 14 Indiana Minnesota	6S	PTS 1 8 9 3 8 17 15 13 9 5 0 0 5 2 4 10 3 3 10 3 2 2 2 2 10	2 3 5 1 0 4 4 6 7 7 4 1 1 3 3 3 2 2 3 4 4 4 1 1 1 3 3 4 4 4 1 1 1 1 1 1 1 1	0 2 2 0 0 1 1 0 0 0 0 1 2 0 0 1 1 2 0 0 0 1 1 0 0 0 0	3 0 0 1 0 0 1 2 1 1 0 0 0 0 0 0 0 0 0 0 0	2 2 2 0 1 1 1 2 3 3 2 0 0 0 0 0 0 0 0 0 0 0 0 0 0 0 0	NO. 22 RJ MELENDEZ • 2 OPPONENT West Georgia Georgia State Southeastern Louisiana vs. Utah at SMU • Southern Methodi vs. UNLV vs. Butler No. 18 Pitt Prairie View A&M vs. McNeese vs. Central Michigan at No. 21 Memphis Bethune-Cookman South Carolina at Vanderbilt No. 6 Kentucky at No. 1 Auburn No. 21 Ole Miss at No. 6 Tennessee at South Carolina No. 4 Alabama No. 20 Missouri at Georgia No. 3 Florida at No. 19 Ole Miss No. 7 Texas A&M	7 3° 2024-25 • 6S P • 1 • 1 • 1 • 1 • 1 • 1 • 1 • 1 • 1 •	45 - SR - TS 3 10 2 - 6 115 - 7 0 10 10 10 118 - 6 - 7 112 - 6 - 19 114 - 15 - 112 - 10 - 3 - 3 - 3 - 3 - 4 - 3 - 3 - 17 - 10 - 10 - 10 - 10 - 10 - 10 - 10 - 10	149 MISSIS REB 2 5 5 5 2 5 5 0 3 5 3 4 2 4 4 7 4 10 8 2 7 4 1 2 4 5 5 5	29 ASST 2 1 0 1 1 0 0 2 1 0 0 2 1 3 0 0 0 0 0 1 1 1 0 0 0 0 0 0 0 0 0 0	B
O. 12 JOSH HUBBARD • PPONENT est Georgia eorgia State outheastern Louisiana . Utah SMU • Southern Methodis . UNLV . Butler o. 18 Pitt airie View A&M . McNeese . Central Michigan No. 21 Memphis ethune-Cookman outh Carolina Vanderbilt o. 6 Kentucky No. 1 Auburn o. 21 Ole Miss No. 6 Tennessee South Carolina o. 24 Alabama o. 20 Missouri Georgia o. 3 Florida No. 19 Ole Miss o. 7 Texas A&M Oklahoma No. 6 Alabama	2024-25 • GS PTS	SSO REB 2 6 2 1 0 2 3 1 2 1 3 4 2 3 0 0 3 5 4 2 0 0 0 3 2 2 3 2 3 2	ASST 0 6 5 2 5 3 3 4 3 5 3 1 2 2 5 2 0 2 2 5 3 2 6 6 4 4 5 4	BLK 0 0 0 0 0 0 0 0 0 0 0 0 0 0 0 0 0 0 0	5TL 2 2 0 1 1 1 0 2 2 1 2 0 0 1 1 0 0 0 1 1 1 0 0 0 0	OPPONENT Eastern Illinois Kansas City Monmouth vs. No. 8 UCLA vs. No. 16 Virginia Lindenwood Syracuse at No. 22 Maryland vs. No. 2 Texas Penn State Alabama A&M vs. Missouri Bethune-Cookman at Northwestern No. 14 Wisconsin at Nebraska Michigan State at Minnesota Indiana Ohio State at Wisconsin Nebraska at Iowa No. 24 Rutgers at Penn State at No. 14 Indiana Minnesota No. 21 Northwestern	GS	PTS 1 8 9 3 8 17 15 13 9 5 0 0 5 2 4 10 3 3 10 3 2 2 2 10 5	REB 2 3 5 1 0 4 6 6 7 4 1 1 3 3 3 2 6 6 3 2 3 4 1 1 3 3 111 6	855T 0 2 2 0 0 1 1 0 0 0 1 1 0 0 0 1 2 0 0 1 1 0 0 0 1 1 0 0 0 1 1 1 0 0 0 1 1 1 1 0 0 1	3 0 0 1 0 0 1 2 1 0 0 0 0 0 0 0 0 0 0 0 0	2 2 2 0 1 1 1 2 3 2 0 0 0 0 0 0 0 0 0 0 0 0 0 0 0 0 0	NO. 22 RJ MELENDEZ • 2 OPPONENT West Georgia Georgia State Southeastern Louisiana vs. Utah at SMU • Southern Methodi vs. UNLV vs. Butler No. 18 Pitt Prairie View A&M vs. McNeese vs. Central Michigan at No. 21 Memphis Bethune-Cookman South Carolina at Vanderbilt No. 6 Kentucky at No. 1 Auburn No. 21 Ole Miss at No. 6 Tennessee at South Carolina No. 4 Alabama No. 20 Missouri at Georgia No. 3 Florida at No. 19 Ole Miss No. 7 Texas A&M at Oklahoma	7 3° 2024-25 • GS P	45 - SR - TS 3 10 2 6 6 15 7 0 10 10 10 10 10 10 10 10 10 10 10 10 1	149 MISSIS REB 2 5 5 5 2 5 5 0 3 5 3 4 2 4 4 7 4 110 8 2 7 4 1 2 4 5 5 5 10	29 ASST 2 1 0 1 1 0 0 2 1 1 0 0 2 1 3 0 0 0 0 0 1 1 1 0 0 0 1 1 1 0 0 1 1 1 0 1 1 1 0 1 1 1 0 1 1 1 1 0 1 1 1 1 0 1 1 1 1 0 1 1 1 1 0 1 1 1 1 0 1 1 1 1 0 1 1 1 1 0 1 1 1 1 0 1 1 1 1 0 1 1 1 1 0 1 1 1 1 0 1	B
D. 12 JOSH HUBBARD - PPONENT est Georgia orgia State utheastern Louisiana . Utah SMU - Southern Methodis . UNLV . Butler D. 18 Pitt airie View A&M . McNeese . Central Michigan No. 21 Memphis thune-Cookman uth Carolina Vanderbilt D. 16 Kentucky No. 1 Auburn D. 21 Ole Miss No. 6 Tennessee South Carolina D. 20 Missouri Georgia D. 3 Florida No. 19 Ole Miss No. 19 Ole Miss No. 1 Pole Miss No. 17 Texas A&M Oklahoma No. 6 Alabama U	2024-25 • GS PTS	SO REB 2 6 2 1 0 2 3 1 2 1 3 4 2 3 0 0 3 5 4 2 0 0 0 3 2 4 2 4	ASST 0 6 5 2 5 3 3 4 3 5 3 1 2 2 5 2 6 6 4 4 5 4 2	BLK 0 0 0 0 0 0 0 0 0 0 0 0 0 0 0 0 0 0 0	STL 2 2 0 1 1 0 0 0 1 1 1 0 0	OPPONENT Eastern Illinois Kansas City Monmouth vs. No. 8 UCLA vs. No. 16 Virginia Lindenwood Syracuse at No. 22 Maryland vs. No. 2 Texas Penn State Alabama A&M vs. Missouri Bethune-Cookman at Northwestern No. 14 Wisconsin at Nebraska Michigan State at Minnesota Indiana Ohio State at Wisconsin Nebraska at Iowa No. 24 Rutgers at Penn State at No. 14 Indiana Minnesota No. 21 Northwestern at Ohio State	6S	PTS 1 8 9 3 8 17 15 13 9 5 0 0 5 2 4 10 3 3 10 3 2 2 2 10 5 5 5	REB 2 3 5 1 0 4 6 6 7 4 1 1 3 3 2 6 6 3 2 3 4 1 1 3 1 1 6 2	855T 0 2 2 0 0 1 1 0 0 0 1 1 0 0 0 1 1 2 0 0 1 1 0 0 1 1 0 0 1 1 0 0 0 1 1 0 0 0 0 1 1 0	3 0 0 1 0 0 1 1 2 1 0 0 0 0 0 0 0 0 0 0 0	2 2 2 0 1 1 1 2 3 2 0 0 0 0 0 0 0 0 0 0 0 0 0 0 0 0 0	NO. 22 RJ MELENDEZ - 2 OPPONENT West Georgia Georgia State Southeastern Louisiana vs. Utah at SMU - Southern Methodi vs. UNLV vs. Butler No. 18 Pitt Prairie View A&M vs. McNeese vs. Central Michigan at No. 21 Memphis Bethune-Cookman South Carolina at Vanderbilt No. 6 Kentucky at No. 1 Auburn No. 21 Ole Miss at No. 6 Tennessee at South Carolina No. 4 Alabama No. 20 Missouri at Georgia No. 3 Florida at No. 19 Ole Miss No. 7 Texas A&M at Oklahoma at NO. 6 Alabama LSU	7 3 4 2024-25 • GS P • 1 1 1 1 1 1 1 1 1 1 1 1 1 1 1 1 1 1	45	149 MISSIS REB 2 5 5 2 5 5 0 3 5 3 4 2 4 4 7 4 10 8 8 2 7 4 1 2 4 5 5 1 10 5	29 ASST 2 1 0 1 1 0 0 2 1 0 0 2 1 0 0 0 1 1 1 0 0 0 1 1 1 0 0 1 1 1 0 1 0 1 0 1 0 1 0 1 0 1 0 0 1 1 0 0 1 0 0 1 1 0 0 0 1 1 0 0 0 1 1 0	B
O. 12 JOSH HUBBARD • PPONENT est Georgia eorgia State butheastern Louisiana . Utah SMU • Southern Methodis . UNLV . Butler D. 18 Pitt lairie View A&M . McNeese . Central Michigan No. 21 Memphis ethune-Cookman buth Carolina . Vanderbilt D. 6 Kentucky No. 1 Auburn D. 21 Ole Miss No. 6 Tennessee South Carolina D. 20 Missouri Georgia D. 3 Florida No. 19 Ole Miss No. 6 Alabama No. 6 Alabama	2024-25 • GS PTS	SSO REB 2 6 2 1 0 2 3 1 2 1 3 4 2 3 0 0 3 5 4 2 0 0 0 3 2 5 2 3 2 4 2	ASST 0 6 5 2 5 3 3 4 3 5 3 1 2 2 5 2 0 2 2 5 3 2 6 6 4 4 5 4 2 2	BLK 0 0 0 0 0 0 0 0 0 0 0 0 0 0 0 0 0 0 0	5TL 2 2 0 1 1 1 0 2 2 1 2 0 0 0 1 1 0 0 0 1 1 1 0 0 0 0	OPPONENT Eastern Illinois Kansas City Monmouth vs. No. 8 UCLA vs. No. 16 Virginia Lindenwood Syracuse at No. 22 Maryland vs. No. 2 Texas Penn State Alabama A&M vs. Missouri Bethune-Cookman at Northwestern No. 14 Wisconsin at Nebraska Michigan State at Minnesota Indiana Ohio State at Wisconsin Nebraska at Iowa No. 24 Rutgers at Penn State at Penn State at No. 14 Indiana Minnesota No. 21 Northwestern at Ohio State Michigan	6S	PTS 1 8 9 3 8 17 15 13 9 5 0 0 5 2 4 10 3 3 10 3 2 2 10 5 5 12	REB 2 3 5 1 0 4 4 6 7 4 1 1 3 3 3 2 6 3 2 3 4 1 1 3 3 1 1 6 2 4	855T 0 2 2 0 0 1 1 0 0 1 1 0 0 1 1 2 0 0 1 1 0 0 1 1 0 0 1 1 0 0 0 1 1 0 0 0 1 1 0 0 0 1 1 0 0 0 0 1 1 0 0 0 0 1 1 0 0 0 0 1 0 0 0 1 0 0 0 0 1 0	3 0 0 1 1 0 0 0 0 0 0 0 0 0 0 0 0 0 0 0	2 2 2 0 1 1 1 2 3 2 0 0 0 0 0 0 0 0 0 0 0 0 0 0 0 0 0	NO. 22 RJ MELENDEZ - 2 OPPONENT West Georgia Georgia State Southeastern Louisiana vs. Utah at SMU - Southern Methodi vs. UNLV vs. Butler No. 18 Pitt Prairie View A&M vs. McNeese vs. Central Michigan at No. 21 Memphis Bethune-Cookman South Carolina at Vanderbilt No. 6 Kentucky at No. 1 Auburn No. 21 Ole Miss at No. 6 Tennessee at South Carolina No. 4 Alabama No. 20 Missouri at Georgia No. 3 Florida at No. 19 Ole Miss No. 7 Texas A&M at Oklahoma at NO. 6 Alabama LSU Texas	7 34 2024-25 • GS P • 1 • 1 • 1 • 1 • 1 • 1 • 1 • 1 • 1 • 1	45	149 MISSIS REB 2 5 5 0 3 5 0 3 4 4 7 4 10 8 2 7 4 1 2 4 5 5 10 5 1 8	29 ASST 2 1 0 1 1 0 0 2 1 0 2 1 0 0 2 1 1 0 0 0 2 1 1 0 0 0 1 1 1 0 0 0 1 1 1 0 0 1 0 0 1 1 0 0 1 0 0 0 1 1 1 0	B
O. 12 JOSH HUBBARD • PPONENT [est Georgia eorgia State putheastern Louisiana is Utah	2024-25 - GS PTS - 26 - 15 - 23 - 23 - 14 - 11 - 12 - 25 - 16 - 11 - 13 - 16 - 21 - 9 - 15 - 10 - 14 - 12 - 38 - 24 - 16 - 19 - 16 - 25 - 16 - 17	SSO REB 2 6 2 1 0 2 2 3 1 2 2 1 3 4 4 2 2 3 5 0 0 0 0 3 2 2 5 2 4 4 2 1 1	ASST 0 6 5 2 5 3 3 4 3 5 3 1 2 2 0 2 2 5 3 2 6 6 4 4 5 4 2 2 4	BLK 0 0 0 0 0 0 0 0 0 0 0 0 0 0 0 0 0 0 0	5TL 2 2 0 1 1 0 2 1 1 0 0 0 1 1 0 0 0 1 1 1 0 0 0 4 2 1 1 0 0 0 0 0 1 1 0 0 0 0 0 0 0 1 1 1 0	OPPONENT Eastern Illinois Kansas City Monmouth vs. No. 8 UCLA vs. No. 16 Virginia Lindenwood Syracuse at No. 22 Maryland vs. No. 2 Texas Penn State Alabama A&M vs. Missouri Bethune-Cookman at Northwestern No. 14 Wisconsin at Nebraska Michigan State at Minnesota Indiana Ohio State at Wisconsin Nebraska at Iowa No. 24 Rutgers at Penn State at No. 14 Indiana Minnesota No. 21 Northwestern at Ohio State	GS	PTS 1 8 9 3 8 17 15 13 9 5 0 0 5 2 4 10 3 3 10 3 2 2 2 10 5 5 5	REB 2 3 5 1 0 4 6 6 7 4 1 1 3 3 2 6 6 3 2 3 4 1 1 3 1 1 6 2	855T 0 2 2 0 0 1 1 0 0 0 1 1 0 0 0 1 1 2 0 0 1 1 0 0 1 1 0 0 1 1 0 0 0 1 1 0 0 0 0 1 1 0	3 0 0 1 0 0 1 1 2 1 0 0 0 0 0 0 0 0 0 0 0	2 2 2 0 1 1 1 2 3 2 0 0 0 0 0 0 0 0 0 0 0 0 0 0 0 0 0	NO. 22 RJ MELENDEZ - 2 OPPONENT West Georgia Georgia State Southeastern Louisiana vs. Utah at SMU - Southern Methodi vs. UNLV vs. Butler No. 18 Pitt Prairie View A&M vs. McNeese vs. Central Michigan at No. 21 Memphis Bethune-Cookman South Carolina at Vanderbilt No. 6 Kentucky at No. 1 Auburn No. 21 Ole Miss at No. 6 Tennessee at South Carolina No. 20 Missouri at Georgia No. 3 Florida at No. 19 Ole Miss No. 7 Texas A&M at Oklahoma at NO. 6 Alabama LSU Texas at Arkansas	7 34 2024-25 • GS P • 1 • 1 • 1 • 1 • 1 • 1 • 1 • 1 • 1 • 1	45	149 MISSIS REB 2 5 5 0 3 5 0 3 4 4 7 4 10 8 2 7 4 1 2 4 5 5 10 5 1 8 3	29 ASST 2 1 0 1 1 0 0 2 1 0 2 1 0 0 2 1 1 0 0 0 1 1 1 0 0 0 1 3 0 0 0 1 1 1 0 1 0	B
O. 12 JOSH HUBBARD - PPONENT est Georgia eorgia State outheastern Louisiana . Utah SMU - Southern Methodis . UNLV . Butler o. 18 Pitt rairie View A&M . McNeese . Central Michigan .No. 21 Memphis ethune-Cookman outh Carolina .Vanderbilt o. 6 Kentucky .No. 1 Auburn o. 21 Ole Miss .No. 6 Tennessee .South Carolina o. 20 Missouri .Georgia o. 3 Florida .No. 19 Ole Miss .No. 19 Ole Miss .No. 6 Alabama o. 20 Missouri .Georgia .No. 19 Ole Miss .No. 1 Alabama o. 20 Alabama o. 3 Florida .No. 19 Ole Miss .No. 6 Alabama .SU .exas .Arkansas .LSU	2024-25 - GS PTS - 26 - 15 - 23 - 23 - 14 - 11 - 12 - 25 - 16 - 11 - 13 - 16 - 21 - 17 - 10 - 14 - 12 - 38 - 24 - 16 - 19 - 16 - 25 - 16 - 17 - 30 - 16 - 25 - 17 - 26	SO REB 2 6 2 1 0 2 2 3 1 2 2 1 3 4 2 2 3 5 5 2 0 0 0 3 2 2 5 2 3 2 4 2 1 2	ASST 0 6 5 2 5 3 3 4 3 5 3 1 2 2 5 2 6 6 4 4 5 4 2 2 4 3	BLK 0 0 0 0 0 0 0 0 0 0 0 0 0 0 0 0 0 0 0	STL 2 2 0 1 1 0 0 1 1 1 2 0 0 1 1 1 0 0 0 1 1	OPPONENT Eastern Illinois Kansas City Monmouth vs. No. 8 UCLA vs. No. 16 Virginia Lindenwood Syracuse at No. 22 Maryland vs. No. 2 Texas Penn State Alabama A&M vs. Missouri Bethune-Cookman at Northwestern No. 14 Wisconsin at Nebraska Michigan State at Minnesota Indiana Ohio State at Wisconsin Nebraska at Iowa No. 24 Rutgers at Penn State at Penn State at No. 14 Indiana Minnesota No. 21 Northwestern at Ohio State Michigan	GS	PTS 1 8 9 3 8 17 15 13 9 5 0 0 5 2 4 10 3 3 10 3 2 2 10 5 5 12	REB 2 3 5 1 0 4 4 6 7 4 1 1 3 3 3 2 6 3 2 3 4 1 1 3 3 1 1 6 2 4	855T 0 2 2 0 0 1 1 0 0 1 1 0 0 1 1 2 0 0 1 1 0 0 1 1 0 0 1 1 0 0 0 1 1 0 0 0 1 1 0 0 0 1 1 0 0 0 0 1 1 0 0 0 0 1 1 0 0 0 0 1 0 0 0 1 0 0 0 0 1 0	3 0 0 1 1 0 0 0 0 0 0 0 0 0 0 0 0 0 0 0	2 2 2 0 1 1 1 2 3 2 0 0 0 0 0 0 0 0 0 0 0 0 0 0 0 0 0	NO. 22 RJ MELENDEZ - 2 OPPONENT West Georgia Georgia State Southeastern Louisiana vs. Utah at SMU - Southern Methodi vs. UNLV vs. Butler No. 18 Pitt Prairie View A&M vs. McNeese vs. Central Michigan at No. 21 Memphis Bethune-Cookman South Carolina at Vanderbilt No. 6 Kentucky at No. 1 Auburn No. 21 Ole Miss at No. 6 Tennessee at South Carolina No. 4 Alabama No. 20 Missouri at Georgia No. 3 Florida at No. 19 Ole Miss No. 7 Texas A&M at Oklahoma at NO. 6 Alabama LSU Texas at Arkansas vs. LSU	7 34 2024-25 • GS P • 1 • 1 • 1 • 1 • 1 • 1 • 1 • 1 • 1 • 1	45	149 MISSIS REB 2 5 5 2 5 5 0 3 5 4 4 7 4 100 8 2 7 4 1 2 4 5 5 10 5 1 8 8 3 6	29 ASST 2 1 0 1 1 0 0 2 1 1 0 0 2 1 1 0 0 2 1 1 0 0 1 1 1 0 0 1 3 0 0 0 0 0 0 0 0 0	B
O. 12 JOSH HUBBARD • PPONENT (est Georgia eorgia State butheastern Louisiana s. Utah SMU • Southern Methodis . UNLV s. Butler o. 18 Pitt rairie View A&M s. McNeese s. Central Michigan No. 21 Memphis ethune-Cookman buth Carolina s. Vanderbilt o. 6 Kentucky No. 1 Auburn o. 21 Ole Miss South Carolina o. 4 Alabama o. 20 Missouri Georgia o. 3 Florida No. 6 Jenida No. 1 Ole Miss o. 7 Texas A&M olklahoma No. 6 Alabama SU exas	2024-25 - GS PTS - 26 - 15 - 23 - 23 - 14 - 11 - 12 - 25 - 16 - 11 - 13 - 16 - 21 - 9 - 15 - 10 - 14 - 12 - 38 - 24 - 16 - 19 - 16 - 25 - 16 - 17	SSO REB 2 6 2 1 0 2 2 3 1 2 2 1 3 4 4 2 2 3 5 0 0 0 0 3 2 2 5 2 4 4 2 1 1	ASST 0 6 5 2 5 3 3 4 3 5 3 1 2 2 0 2 2 5 3 2 6 6 4 4 5 4 2 2 4	BLK 0 0 0 0 0 0 0 0 0 0 0 0 0 0 0 0 0 0 0	5TL 2 2 0 1 1 0 2 1 1 0 0 0 1 1 0 0 0 1 1 1 0 0 0 4 2 1 1 0 0 0 0 0 1 1 0 0 0 0 0 0 0 1 1 1 0	OPPONENT Eastern Illinois Kansas City Monmouth vs. No. 8 UCLA vs. No. 16 Virginia Lindenwood Syracuse at No. 22 Maryland vs. No. 2 Texas Penn State Alabama A&M vs. Missouri Bethune-Cookman at Northwestern No. 14 Wisconsin at Nebraska Michigan State at Minnesota Indiana Ohio State at Wisconsin Nebraska at Iowa No. 24 Rutgers at Penn State at No. 14 Indiana Minnesota No. 21 Northwestern at Ohio State at No. 21 Northwestern at Ohio State	GS	PTS 1 8 9 3 8 17 15 13 9 5 0 0 5 2 4 10 3 3 10 3 2 2 2 10 5 5 12 7	REB 2 3 5 1 0 4 6 7 4 1 1 3 3 2 6 3 2 3 4 1 1 3 11 6 2 4 4	855T 0 2 2 0 0 1 1 0 0 1 1 0 0 1 1 2 0 0 1 1 0 0 1 1 0 0 1 1 0 0 1 1 0 0 0 1 1 0 0 0 1 1 0 0 0 0 1 1 0 0 0 0 1 1 0 0 0 0 1 1 0 0 0 0 1 1 0 0 0 0 1 0 0 0 0 0 1 0	3 0 0 1 1 0 0 0 1 2 1 1 0 0 0 0 0 0 0 0 0	2 2 2 0 1 1 1 2 3 2 0 0 0 0 0 0 0 0 0 0 0 0 0 0 0 0 0	NO. 22 RJ MELENDEZ - 2 OPPONENT West Georgia Georgia State Southeastern Louisiana vs. Utah at SMU - Southern Methodi vs. UNLV vs. Butler No. 18 Pitt Prairie View A&M vs. McNeese vs. Central Michigan at No. 21 Memphis Bethune-Cookman South Carolina at Vanderbilt No. 6 Kentucky at No. 1 Auburn No. 21 Ole Miss at No. 6 Tennessee at South Carolina No. 20 Missouri at Georgia No. 3 Florida at No. 19 Ole Miss No. 7 Texas A&M at Oklahoma at NO. 6 Alabama LSU Texas at Arkansas	7 34 2024-25 • GS P • 1 • 1 • 1 • 1 • 1 • 1 • 1 • 1 • 1 • 1	45	149 MISSIS REB 2 5 5 0 3 5 0 3 4 4 7 4 10 8 2 7 4 1 2 4 5 5 10 5 1 8 3	29 ASST 2 1 0 1 1 0 0 2 1 0 2 1 0 0 2 1 1 0 0 0 1 1 1 0 0 0 1 3 0 0 0 1 1 1 0 1 0	B

TOTALS

PLAYER CAREER STATS

NO. 1 MICHAEL NWOKO						
OPPONENT	GS	PTS	REB	ASST	BLK	ST
New Jersey Institute Tecl	1	9	3	0	0	
UCF • Central Florida		0	0	0	0	
FIU • Florida Internationa	ıl	2	1	0	1	
vs. Georgia		0	0	0	0	
vs. Kansas State		0	0	0	0	
at No. 12 Kentucky		8	6	0	0	
Notre Dame		0	0	0	0	
Long Island		6	4	1	0	
vs. Colorado		0	1	0	1	
La Salle	DNP					
Stonehill		0	5	0	1	
North Florida		0	1	1	0	
No. 16 Clemson		0	0	0	0	
at Wake Forest		0	0	0	0	
Louisville	DNP					
at Virginia Tech	DNP					
FSU • Florida State		3	4	0	0	
at Syracuse	•	7	5	0	1	
at Notre Dame		0	1	0	0	
PITT • Pittsburgh		3	2	0	0	
at North Carolina State		4	0	0	0	
Virginia Tech		0	0	0	0	
at Virginia		6	3	0	0	
No. 3 North Carolina		4	1	0	0	
at Clemson		0	2	0	0	
at Boston College		2	2	0	1	
No. 8 Duke		8	7	1	0	
Georgia Tech		2	1	0	0	
at No. 9 North Carolina		2	2	0	0	
Boston College		7	5	0	1	
at FSU • Florida State		0	1	0	0	
vs. Boston College		4	1	0	0	
TOTALS	1	77	58	3	6	

OPPONENT	GS	PTS	REB	ASST	BLK	STL
West Georgia		5	1	0	1	0
Georgia State	•	8	5	1	2	1
Southeastern Louisiana		6	3	0	1	0
vs. Utah	•	2	11	2	3	0
at SMU • Southern Method	list •	2	4	0	0	0
vs. UNLV		6	6	0	0	1
vs. Butler	•	11	5	1	1	0
No. 18 Pitt		18	11	0	3	(
Prairie View A&M	•	10	10	1	0	(
vs. McNeese	•	4	2	0	0	2
vs. Central Michigan		18	7	1	1	(
at No. 21 Memphis	•	0	3	0	0	(
Bethune-Cookman		9	1	0	1	(
South Carolina		0	0	0	1	1
at Vanderbilt		8	5	1	1	(
No. 6 Kentucky		10	5	1	2	(
at No. 1 Auburn	•	2	3	1	1	(
No. 21 Ole Miss	•	3	8	1	0	(
at No. 6 Tennessee	•	1	4	1	2	(
at South Carolina	•	11	4	0	0	1
No. 4 Alabama	•	7	6	2	0	1
No. 20 Missouri	•	2	4	0	2	1
at Georgia	•	11	3	1	1	(
No. 3 Florida	•	5	6	1	0	(
at No. 19 Ole Miss	•	7	3	0	1	1
No. 7 Texas A&M	•	2	3	1	1	2
at Oklahoma	•	6	5	1	0	(
at No. 6 Alabama	•	6	8	1	0	
LSU	•	6	6	0	0	(
Texas	•	2	2	2	0	1
at Arkansas		9	2	2	1	(
vs. LSU	•	8	5	1	0	(
vs. No. 21 Missouri	•	2	1	0	1	(
vs. Baylor						
TOTALS	31	207	152	23	27	13

OPPONENT	GS	PTS	REB	ASST	BLK	STL
West Georgia		0	2	3	0	3
Georgia State		2	2	4	1	2
Southeastern Louisiana		0	0	0	0	0
vs. Utah	DNP					
at SMU • Southern Methodis	st DNP					
vs. UNLV		1	2	3	0	1
vs. Butler	DNP					
No. 18 Pitt		0	1	2	1	0
Prairie View A&M		0	0	1	1	0
vs. McNeese		0	0	0	0	0
vs. Central Michigan		3	2	1	0	0
at No. 21 Memphis		0	0	0	0	0
Bethune-Cookman	DNP					
South Carolina		2	3	3	0	1
at Vanderbilt	DNP					
No. 6 Kentucky		0	0	0	0	0
at No. 1 Auburn		0	1	1	0	2
No. 21 Ole Miss	DNP					
at No. 6 Tennessee	DNP					
at South Carolina	DNP					
No. 4 Alabama		0	0	2	1	1
No. 20 Missouri		0	1	2	0	0
at Georgia		0	0	0	0	0
No. 3 Florida		0	1	0	0	0
at No. 19 Ole Miss		0	2	1	0	0
No. 7 Texas A&M		0	0	1	0	0
at Oklahoma		2	0	1	0	0
at No. 6 Alabama		0	0	1	0	0
LSU		0	2	1	0	0
Texas		0	1	0	0	0
at Arkansas		0	1	2	0	0
vs. LSU		5	1	4	0	1
vs. No. 21 Missouri		0	0	0	0	0
vs. Baylor						
TOTALS	0	15	22	33	4	11

OPPONENT	GS	PTS	REB	ASST	BLK	STL
vs. Arizona State		2	2	0	0	0
UT Martin		11	6	0	0	0
North Alabama		4	1	0	0	0
vs. Washington State		4	2	0	0	0
vs. Northwestern		0	0	0	0	0
Nicholls		5	3	0	1	0
at Georgia Tech		0	0	0	0	0
Southern		2	2	0	0	0
vs. Tulane		4	4	0	1	0
Murray State		0	2	0	0	0
vs. North Texas	DNP					
vs. Rutgers	DNP					
Bethune-Cookman		0	0	0	0	0
at South Carolina	DNP					
No. 5 Tennessee	DNP					
Alabama	DNP					
at No. 8 Kentucky	DNP					
Vanderbilt	DNP					
at Florida	DNP					
No. 8 Auburn	DNP					
at Ole Miss	DNP					
at No. 24 Alabama		0	0	0	0	0
Georgia	DNP					
at Missouri		2	0	0	0	0
Arkansas	DNP					
Ole Miss	DNP					
at LSU		0	0	0	0	0
No. 16 Kentucky	DNP					
at No. 11 Auburn	DNP					
at Texas A&M	DNP					
No. 17 South Carolina	DNP					
vs. LSU	DNP					
vs. No. 5 Tennessee		0	0	0	0	0
vs. No. 12 Auburn	DNP					
vs. Michigan State		0	0	0	0	0
TOTALS	0	34	22	0	2	0

OPPONENT	GS	PTS	REB	ASST	BLK	STL
West Georgia		8	1	0	0	1
Georgia State		4	3	0	0	1
Southeastern Louisiana		0	0	0	0	0
vs. Utah	DNP					
at SMU • Southern Metho	dist	0	0	0	0	0
vs. UNLV		6	4	2	0	1
vs. Butler		0	1	0	0	0
No. 18 Pitt		0	0	0	0	0
Prairie View A&M		0	0	0	0	0
vs. McNeese	DNP					
vs. Central Michigan		0	0	0	0	0
at No. 21 Memphis		0	0	0	0	0
Bethune-Cookman	DNP					
South Carolina		2	0	0	0	0
at Vanderbilt	DNP					
No. 6 Kentucky	DNP					
at No. 1 Auburn	DNP					
No. 21 Ole Miss	DNP					
at No. 6 Tennessee	DNP					
at South Carolina		0	0	0	0	0
No. 4 Alabama	DNP					
No. 20 Missouri		0	0	0	0	0
at Georgia		2	2	0	0	0
No. 3 Florida	DNP					
at No. 19 Ole Miss	DNP					
No. 7 Texas A&M	DNP					
at Oklahoma	DNP					
at No. 6 Alabama	DNP					
LSU	DNP					
Texas	DNP					
at Arkansas	DNP					
vs. LSU		0	1	0	0	0
vs. No. 21 Missouri	DNP					
vs. Baylor						
TOTALS	0	22	12	2	0	3



#0 Claudell Harris Jr.



32

Guard • 6-4 • 200 • SR • TR • Hahnville, Louisiana • Hahnville HS • Boston College

2024-2	5 OVERALL				2023-24 OVERALL • BOSTON COLLEGE							
PPG	RPG	APG	SPG	BPG	PPG	RPG	APG	SPG	BPG			
9.5	2.8	1.2	0.8	0.1	13.7	3.7	2.1	0.8	0.1			

	-11														
C HVDD	S JR'S SEASON/CAREER HIGHS		C. HARRIS JR'S GAME-BY-GAME STATISTICS	5 - 2024-2)5										
POINTS	3 JR 3 SEASON/CAREER HIGHS		1			FG	3FG	FT	REB • O • D • T	PF · D	AST	TO	BLK	STL	P
Season	21 • Prairie View A&M • 12/08/2024		11/04 • West Georgia			7 -11	6 -10	0-1	0.1.1	1	3	0	0	2	г
Career	34 • High Point • 01/11/2023	CS				4-8	2-6	0-0	0.0.0	2	3	1	0	0	
Career	34 • High Follit • 01/11/2023	G	11/12 • Southeastern Louisiana			3-11	1-7	1-2	2 • 0 • 2	1	2	1	0	1	
REBOUN	nc					2-10	1-7	0-0	0.2.2	1	3	1	0	1	_
Season	9 • South Carolina • 01/04/2025		11/22 • at SMU • Southern Methodist			4-8	2-6	0-0	0.2.2	1	0	0	0	2	
Career	9 • South Carolina • 01/04/2025	MS				2-11	2-7	0-0	0.0.0	0	0	1	0	0	
career	9 • at Miami • 03/06/2024	BC	11/20 • vs. ONLV • Nevaua-Las vegas			0-3	0-2	0-0	1.0.1	0	0	0	0	0	_
	9 • Miami • 02/17/2024	BC	12/04 • No. 18 Pitt			4-7	2-5	0-0	0 • 2 • 2	1	1	1	0	0	
	9 • Kentucky Christian • 12/22/2022	CS	12/08 • Prairie View A&M			6-9	3-6	6 -9	2 • 2 • 4	0	0	1	1	0	
	9 • Presbyterian • 01/26/2022	C	12/14 • vs. McNeese			3-9	2-8	1-1	0.6.6	1	3	0	0	1	
	9 • Bob Jones • 11/20/2021	S				7 -13	5-8	0-0	2 • 2 • 4	1	1	0	0	2	
	9 - DOD JOHES - 11/20/2021	C				2-12	2-5	0-0	3 • 5 • 8	1	3	0	0	5	_
IEI D CO	ALS MADE					3-5	3-5	3-4	0.1.1	0	2	1	1	1	
eason	7 • 3x • Last: South Carolina • 01/04/2025					7 -10	3-6	0-0	0.9.9	1	2	2	0	0	
	13 • High Point • 01/11/2023	CS				3-8	3-7	4-4	1.6.7	1	0	1	0	1	
Career	13 • High Follit • 01/11/2023	G				4-11	3-9	2-2	0.2.2	1	0	1	0	1	
DOINT	FIELD GOALS MADE					4-11	1-5	2-2	1.1.2	3	1	4	0	2	
	6 • West Georgia • 11/04/2024		01/11 dt No. 17 Nabalii [SEC]			2-7	1-5	0-0	0.3.3	1	1	0	0	0	
eason		BC				2-7	2-6	2-2	0.3.3	0	1	0	0	0	_
areer	7 • Lehigh • 12/21/2023	BC	01/21 de No. 0 Termiessee [See]			4-11	1-7	2-2	0.2.2	4	2	0	0	2	
DEE TU	ROWS MADE					3-5	2-3	0-0	0 • 2 • 2	2	0	1	1	1	
eason	6 • Prairie View A&M • 12/08/2024					2-9	1-7	1-2	0 • 4 • 4	1	1	1	0	0	_
areer	9 • Toccoa Falls • 11/07/2022	CS				3-7	1-7	0-1	0 • 4 • 4	2	0	0	0	2	
.areer	9 • 10CC0a Falls • 11/07/2022	G	, , , , , , , , , , , , , , , , , , ,												_
CCICTC			02/11 - No. 3 Horida [SEC]			1-5	1-5	3-4	0.3.3	3	1	2	0	0	
ASSISTS Season	3 • 5x • Last: at No. 21 Memphis • 12/21/2	1024	02/15 • at No. 19 Ole Miss [SEC]			3-7	2-2	2-2	0 • 2 • 2	1	0	0	0	0	
areer	6 • at Tulane • 11/16/2022	CS	02/18 • No. 7 Texas A&M [SEC]			5-10	4-8	1-2	0 • 4 • 4	1	11	1	0	2	
.areer	6 • Toccoa Falls • 02/07/2022	C	02/22 • at Oklahoma [SEC]			4-8	3-7	0-0	0 • 1 • 1	0	1	0	0	0	
	0 • 10CC0a Falls • 02/07/2022	G	02/25 • at No. 6 Alabama [SEC]			1-8	0-5	0-0	1.1.2	2	2	0	0	0	_
BLOCKS			03/01 • LSU [SEC]			2-8	1-6	0-0	0 • 2 • 2	11	1	0	1	1	
eason	1 • 4x • Last: LSU • 03/01/2025		03/04 • Texas [SEC]			1-5	0-3	0-0	0 • 2 • 2	1	2	0	0	1	_
areer	1 • 15x • This Season Listed Below		03/08 • at Arkansas [SEC]			6-11	4-9	2-2	0 • 2 • 2	3	0	0	0	0	
areer	1 • LSU • 03/01/2025	MS	03/12 • vs. LSU [SEC-T]			3-6	2-5	0-0	0 • 4 • 4	1	2	1	0	0	
	1 • No. 4 Alabama • 01/29/2025	MS	03/13 • vs. No. 21 Missouri [SEC-T]		10	0-3	0-3	0-0	0 • 0 • 0	2	0	2	0	0	_
	1 • Bethune-Cookman • 12/30/2024	MS	03/21 • vs. Baylor [NCAA-T]												
	1 • Prairie View A&M • 12/08/2023	MS	C HARRIS INIC CTAND OUT DEPENDANCES										_		
	1 • Flairie View AQIVI • 12/06/2023	CIVI	C. HARRIS JR'S STANDOUT PERFORMANCES	21-2	2 • FR • C	LS		• SO • CS	23-24 • JR	·RC		• SR • M	5		CARE
TEALS			10+ Points		19			28	24			16			
eason	5 • at No. 21 Memphis • 12/21/2024		20+ Points		1			11	5			2			
areer	5 • at No. 21 Memphis • 12/21/2024	MS	30+ Points		-			2	-						
areer	3 • at No. 21 Memphis • 12/21/2024	CIVI	15+PTS • 5+ ASST		1			2	1			2			
AINUTE:			Led State in Scoring		-			9	-			2			
eason	33 • 2x • Last: Bethune-Cookman • 12/302	2024	5+ Rebounds		14			9	9			4			
areer		BC	10+ Rebounds		-			-	-						
areer	42 • vs. Virginia • ACC-T • 03/14/2024	DC	Double-Doubles		-			-	-			1			
. ПУВВ	S JR'S TOP SCORING PERFORMANCES		Led State in Rebounding		-			-	-			2			
HARR		DATE • SCHOOL	5+ Field Goals Made		13			26	19			6			
(K PI		01/11/2023 • CS	10+ Field Goals Made		- 12			2	2			20			_
		01/11/2023 • CS 01/14/2023 • CS	2+ 3-Point Field Goals Made		12			21	26			20			
		12/21/2023 • CS	5+ 3-Point Field Goals Made		1			2	3			2			
			5+ Free Throws Made		1			5	2			1			
4 27	vs. ciemson • Acc-i	03/13/2024 • BC	10+ Free Throws Made		-			-	-						

				Led State in Rebounding	-	-	-
C. H	ARRIS JR	R'S TOP SCORING PERFORM	ANCES	5+ Field Goals Made	13	26	19
RK	PTS	OPPONENT	DATE • SCHOOL	10+ Field Goals Made	-	2	2
1	34	High Point	01/11/2023 • CS	2+ 3-Point Field Goals Made	12	21	26
2	31	at Radford	01/14/2023 • CS	5+ 3-Point Field Goals Made	1	2	3
3	29	Lehigh	12/21/2023 • BC	5+ Free Throws Made	1	5	2
4	27	vs. Clemson • ACC-T	03/13/2024 • BC	10+ Free Throws Made	-	-	-
5	26	at Georgia Tech	01/06/2024 • BC	2+ Assists	19	19	25
	26	Toccoa Falls	11/07/2022 • CS	5+ Assists	2	4	2
7	23	at Longwood	01/28/2023 • CS	2+ Blocks	-	-	-
	23	at Tennessee State	12/14/2022 • CS	5+ Blocks	-	-	-
9	22	at Vanderbilt	11/29/2023 • BC	2+ Steals	7	7	10
	22	Campbell	01/21/2023 • CS	5+ Steals	-	-	-
	22	Bethune-Cookman	11/21/2022 • CS				

C. HARR	IS JR'S C	AREER STATI	ISTICS														
					THREE-PO	DINT			REBOUND								
YEAR	GP-GS	MIN - AVG	FG-FGA	PCT	FG-FGA	PCT	FT-FTA	PCT	OFF • DEF • TOT	AVG	PF-FO	AST	TO	BLK	STL	PTS • AVG	SCH00L
2021-22	31-14	867 • 28.0	113-306	36.9	113-306	36.9	45-138	75.0	30 • 102 • 132	4.3	45-0	61	65	2	28	319 • 10.3	CHARLESTON SOUTHERN
2022-23	30-22	937 • 31.2	189-411	46.0	66-198	33.3	77-98	78.6	11 • 106 • 117	3.9	58-1	70	61	7	28	521 • 17.4	CHARLESTON SOUTHERN
2023-24	35-28	1101 • 31.5	169-419	40.3	88-238	37.0	52-73	71.2	11 • 117 • 128	3.7	45-1	72	40	2	29	478 • 13.7	BOSTON COLLEGE
2024-25	33-17	749 • 22.7	107-272	39.3	66-194	34.0	32-42	76.2	13 • 80 • 93	2.8	41-0	39	23	4	28	312 • 9.5	STATE
TOTALC	120 01	2654 . 20 2	E70 1/00	41 1	265 760	24 5	200 277	7E E	6E - 40E - 470	26	100.2	2/12	100	15	112	1620 - 12 6	



#2 Riley Kugel

M. K.

Guard • 6-5 • 210 • JR • TR • Orlando, Florida • Dr. Phillips HS • Florida

2024-25	OVEKALL				2023-24 OVEKALL • FLORIDA							
PPG	RPG	APG	SPG	BPG	PPG	RPG	APG	SPG	BPG			
9.2	3.0	1.6	1.1	0.2	9.2	3.5	1.5	1.1	0.2			

	TS	22 D-45 (1 42/20/2021	
Seaso		22 • Bethune-Cookman • 12/30/2024 22 • vs. Butler • 11/29/2024	
Caree		25 • vs. No. 13 Baylor • 11/24/2023	UF
RFRO	OUNDS	5	
Seaso		7 • Texas • 03/04/2025	
Caree		9 • vs. No. 13 Baylor • 11/24/2023	UF
EIEI I	. 604	LS MADE	
Seaso		10 • Bethune-Cookman • 12/30/2024	
Caree		10 • Bethune-Cookman • 12/30/2024	MS
		10 • vs. No. 13 Baylor • 11/24/2023	UF
		10 • Loyola • Maryland • 11/06/2023	UF
3-P0	INT FI	ELD GOALS MADE	
Seaso		4 • 2x • Last: No. 21 Ole Miss • 01/18/	2025
Caree	r	4 • No. 21 Ole MIss • 01/18/2025	MS
		4 • vs. Butler • 11/29/2024	MS
		4 • at Wake Forest • 11/29/2023	UF
		4 • vs. No. 13 Baylor • 11/24/2023	UF
		4 • LSU • 03/04/2023	UF
		4 • Kentucky • 02/22/2023	UF
FREE		OWS MADE	
Seaso		5 • 2x • Last: Texas • 03/04/2025	
Caree		6 • vs. Georgia • SEC-T • 03/14/2024	UF
		6 • Quinnipiac • 12/30/2023	UF
		6 • Kentucky • 02/22/2023	UF
		C at Arkancac 02/10/2022	HE
		6 • at Arkansas • 02/18/2023	UF
ASSIS	STS		
Seaso	STS	4 • 4x • Last: vs. No. 21 Missouri • SEC	-T • 03/13/2025
	STS on	4 • 4x • Last: vs. No. 21 Missouri • SEC 6 • vs. Pitt • 11/22/2023	-T • 03/13/2025 UF
Seaso	STS on	4 • 4x • Last: vs. No. 21 Missouri • SEC	-T • 03/13/2025 UF
Seaso Caree	STS on er	4 • 4x • Last: vs. No. 21 Missouri • SEC- 6 • vs. Pitt • 11/22/2023 6 • at No. 5 Kansas State • 01/28/2023	-T • 03/13/2025 UF
Seaso Caree BLOC Seaso	STS on er	4 • 4x • Last: vs. No. 21 Missouri • SEC 6 • vs. Pitt • 11/22/2023 6 • at No. 5 Kansas State • 01/28/202: 2 • No. 4 Alabama • 01/29/2025	-T • 03/13/2025 UF 3 UF
Seaso Caree	STS on er :KS on	4 • 4x • Last: vs. No. 21 Missouri • SEC 6 • vs. Pitt • 11/22/2023 6 • at No. 5 Kansas State • 01/28/2023 2 • No. 4 Alabama • 01/29/2025 2 • No. 4 Alabama • 01/29/2025	-T • 03/13/2025 UF 3 UF
Seaso Caree BLOC Seaso	STS on er :KS on	4 • 4x • Last: vs. No. 21 Missouri • SEC 6 • vs. Pitt • 11/22/2023 6 • at No. 5 Kansas State • 01/28/202: 2 • No. 4 Alabama • 01/29/2025	-T • 03/13/2025 UF
Seaso Caree BLOC Seaso Caree	STS on er CKS on	4 • 4x • Last: vs. No. 21 Missouri • SEC- 6 • vs. Pitt • 11/22/2023 6 • at No. 5 Kansas State • 01/28/202: 2 • No. 4 Alabama • 01/29/2025 2 • No. 4 Alabama • 01/29/2025 2 • vs. Michigan • 12/19/2023	-T • 03/13/2025 UF 3 UF
Seaso Caree BLOC Seaso Caree STEA Seaso	STS on er CKS on er	4 • 4x • Last: vs. No. 21 Missouri • SEC- 6 • vs. Pitt • 11/22/2023 6 • at No. 5 Kansas State • 01/28/2025 2 • No. 4 Alabama • 01/29/2025 2 • No. 4 Alabama • 01/29/2025 2 • vs. Michigan • 12/19/2023	-T • 03/13/2025 UF 3 UF
Seaso Caree BLOC Seaso Caree	STS on er CKS on er	4 • 4x • Last: vs. No. 21 Missouri • SEC- 6 • vs. Pitt • 11/22/2023 6 • at No. 5 Kansas State • 01/28/202: 2 • No. 4 Alabama • 01/29/2025 2 • No. 4 Alabama • 01/29/2025 2 • vs. Michigan • 12/19/2023	-T • 03/13/2025 UF 3 UF
Seaso Caree BLOC Seaso Caree STEA Seaso	KKS on	4 • 4x • Last: vs. No. 21 Missouri • SEC- 6 • vs. Pitt • 11/22/2023 6 • at No. 5 Kansas State • 01/28/2025 2 • No. 4 Alabama • 01/29/2025 2 • No. 4 Alabama • 01/29/2025 2 • vs. Michigan • 12/19/2023	-T • 03/13/2025 UF 3 UF
Seaso Caree BLOC Seaso Caree STEA Seaso Caree	CKS On LS On JTES	4 • 4x • Last: vs. No. 21 Missouri • SEC- 6 • vs. Pitt • 11/22/2023 6 • at No. 5 Kansas State • 01/28/2025 2 • No. 4 Alabama • 01/29/2025 2 • No. 4 Alabama • 01/29/2025 2 • vs. Michigan • 12/19/2023 4 • at No. 19 Ole Miss • 02/15/2025 6 • Loyola • Maryland • 11/06/2023	-T • 03/13/2025 UF MS UF
Seaso Caree BLOC Seaso Caree STEA Seaso Caree	CKS On LS On JTES	4 • 4x • Last: vs. No. 21 Missouri • SEC- 6 • vs. Pitt • 11/22/2023 6 • at No. 5 Kansas State • 01/28/2025 2 • No. 4 Alabama • 01/29/2025 2 • No. 4 Alabama • 01/29/2025 2 • vs. Michigan • 12/19/2023 4 • at No. 19 Ole Miss • 02/15/2025 6 • Loyola • Maryland • 11/06/2023	-T • 03/13/2025 UF MS UF
Seaso Caree STEA Seaso Caree MINU Seaso Caree	STS On CKS On LS On UTES On	4 • 4x • Last: vs. No. 21 Missouri • SEC- 6 • vs. Pitt • 11/22/2023 6 • at No. 5 Kansas State • 01/28/2025 2 • No. 4 Alabama • 01/29/2025 2 • No. 4 Alabama • 01/29/2025 2 • No. 4 Alabama • 01/29/2025 2 • vs. Michigan • 12/19/2023 4 • at No. 19 Ole Miss • 02/15/2025 6 • Loyola • Maryland • 11/06/2023 36 • Texas • 03/04/2025 40 • vs. Mississippi State • SEC-T • 03/	-T - 03/13/2025 UF MS UF UF
Seaso Caree STEA Seaso Caree MINU Seaso Caree R. KU	STS On On OTES ON OTES OTES OTES OTES OTES OTES OTES OTES	4 • 4x • Last: vs. No. 21 Missouri • SEC- 6 • vs. Pitt • 11/22/2023 6 • at No. 5 Kansas State • 01/28/2025 2 • No. 4 Alabama • 01/29/2025 2 • No. 4 Alabama • 01/29/2025 2 • vs. Michigan • 12/19/2023 4 • at No. 19 Ole Miss • 02/15/2025 6 • Loyola • Maryland • 11/06/2023 36 • Texas • 03/04/2025 40 • vs. Mississippi State • SEC-T • 03/	-T • 03/13/2025 UF MS UF UF 09/2023 UF
Seaso Caree BLOC Seaso Caree MINU Seaso Caree R. KU RK	STS On Per LS On Per JTES PTS 25	4 • 4x • Last: vs. No. 21 Missouri • SEC- 6 • vs. Pitt • 11/22/2023 6 • at No. 5 Kansas State • 01/28/2025 2 • No. 4 Alabama • 01/29/2025 2 • No. 4 Alabama • 01/29/2025 2 • vs. Michigan • 12/19/2023 4 • at No. 19 Ole Miss • 02/15/2025 6 • Loyola • Maryland • 11/06/2023 36 • Texas • 03/04/2025 40 • vs. Mississippi State • SEC-T • 03/ 5 TOP SCORING PERFORMANCES OPPONENT vs. No. 13 Baylor	-T • 03/13/2025 3 UF MS UF 09/2023 UF DATE • SCHOOL 11/24/2023 • UF
Seaso Caree STEA Seaso Caree MINU Seaso Caree R. KU	STS On	4 • 4x • Last: vs. No. 21 Missouri • SEC- 6 • vs. Pitt • 11/22/2023 6 • at No. 5 Kansas State • 01/28/2025 2 • No. 4 Alabama • 01/29/2025 2 • No. 4 Alabama • 01/29/2025 2 • vs. Michigan • 12/19/2023 4 • at No. 19 Ole Miss • 02/15/2025 6 • Loyola • Maryland • 11/06/2023 36 • Texas • 03/04/2025 40 • vs. Mississippi State • SEC-T • 03/ 5 TOP SCORING PERFORMANCES OPPONENT vs. No. 13 Baylor at Wake Forest	-T - 03/13/2025 -T - 03/13/2025 -T - 03/13/2025 UF 09/2023 UF DATE - SCHOOL 11/24/2023 - UF 11/29/2023 - UF
Seaso Caree Seaso Caree STEA Seaso Caree MINU Seaso Caree R. KU RK 1	STS on err	4 • 4x • Last: vs. No. 21 Missouri • SEC- 6 • vs. Pitt • 11/22/2023 6 • at No. 5 Kansas State • 01/28/2025 2 • No. 4 Alabama • 01/29/2025 2 • No. 4 Alabama • 01/29/2025 2 • No. 4 Alabama • 01/29/2025 2 • vs. Michigan • 12/19/2023 4 • at No. 19 Ole Miss • 02/15/2025 6 • Loyola • Maryland • 11/06/2023 36 • Texas • 03/04/2025 40 • vs. Mississippi State • SEC-T • 03/ 5 TOP SCORING PERFORMANCES OPPONENT vs. No. 13 Baylor at Wake Forest Kentucky	UF DATE - SCHOOL 11/29/2023 - UF 02/22/2023 - UF
Seaso Caree Seaso Caree STEA Seaso Caree MINU Seaso Caree R. KU RK 1 2	STS on err	4 • 4x • Last: vs. No. 21 Missouri • SEC- 6 • vs. Pitt • 11/22/2023 6 • at No. 5 Kansas State • 01/28/2025 2 • No. 4 Alabama • 01/29/2025 2 • No. 4 Alabama • 01/29/2025 2 • No. 4 Alabama • 01/29/2025 2 • vs. Michigan • 12/19/2023 4 • at No. 19 Ole Miss • 02/15/2025 6 • Loyola • Maryland • 11/06/2023 36 • Texas • 03/04/2025 40 • vs. Mississippi State • SEC-T • 03/ 5 TOP SCORING PERFORMANCES OPPONENT vs. No. 13 Baylor at Wake Forest Kentucky Loyola • Maryland	-T - 03/13/2025 UF UF UF DATE - SCHOOL 11/24/2023 - UF 02/22/2023 - UF
Seaso Caree Seaso Caree STEA Seaso Caree MINU Seaso Caree R. KU RK 1	STS on err	4 • 4x • Last: vs. No. 21 Missouri • SEC- 6 • vs. Pitt • 11/22/2023 6 • at No. 5 Kansas State • 01/28/2025 2 • No. 4 Alabama • 01/29/2025 2 • No. 4 Alabama • 01/29/2025 2 • vs. Michigan • 12/19/2023 4 • at No. 19 Ole Miss • 02/15/2025 6 • Loyola • Maryland • 11/06/2023 36 • Texas • 03/04/2025 40 • vs. Mississippi State • SEC-T • 03/ 5 TOP SCORING PERFORMANCES OPPONENT vs. No. 13 Baylor at Wake Forest Kentucky Loyola • Maryland Bethune-Cookman	-T • 03/13/2025 -T • 03/13/2025 UF UF 09/2023 UF DATE • SCHOOL 11/24/2023 • UF 11/29/2023 • UF 11/06/2023 • UF
Seaso Caree Seaso Caree STEA Seaso Caree MINU Seaso Caree R. KU RK 1 2	STS on ST	4 • 4x • Last: vs. No. 21 Missouri • SEC. 6 • vs. Pitt • 11/22/2023 6 • at No. 5 Kansas State • 01/28/2025 2 • No. 4 Alabama • 01/29/2025 2 • No. 4 Alabama • 01/29/2025 2 • vs. Michigan • 12/19/2023 4 • at No. 19 Ole Miss • 02/15/2025 6 • Loyola • Maryland • 11/06/2023 36 • Texas • 03/04/2025 40 • vs. Mississippi State • SEC-T • 03/ 8 **TOP SCORING PERFORMANCES OPPONENT vs. No. 13 Baylor at Wake Forest Kentucky Loyola • Maryland Bethune-Cookman vs. Butler	DATE - SCHOOL 11/24/2023 - UF 11/29/2023 - UF 11/29/2023 - UF 11/29/2024 - M5
Seaso Caree STEA Seaso Caree MINU Seaso Caree R. KU RK 1 2	STS Son	4 • 4x • Last: vs. No. 21 Missouri • SEC- 6 • vs. Pitt • 11/22/2023 6 • at No. 5 Kansas State • 01/28/2025 2 • No. 4 Alabama • 01/29/2025 2 • No. 4 Alabama • 01/29/2025 2 • No. 4 Alabama • 01/29/2025 2 • vs. Michigan • 12/19/2023 4 • at No. 19 Ole Miss • 02/15/2025 6 • Loyola • Maryland • 11/06/2023 36 • Texas • 03/04/2025 40 • vs. Mississippi State • SEC-T • 03/ 5 TOP SCORING PERFORMANCES OPPONENT vs. No. 13 Baylor at Wake Forest Kentucky Loyola • Maryland Bethune-Cookman vs. Butler No. 12 Auburn	DATE - SCHOOL 11/29/2023 - UF 11/29/2023 - UF 11/29/2023 - UF 11/06/2023 - UF 11/29/2024 - MS 11/29/2024 - MS
Seaso Caree Seaso Caree STEA Seaso Caree MINU Seaso Caree R. KU RK 1 2	STS on ST	4 • 4x • Last: vs. No. 21 Missouri • SEC. 6 • vs. Pitt • 11/22/2023 6 • at No. 5 Kansas State • 01/28/2025 2 • No. 4 Alabama • 01/29/2025 2 • No. 4 Alabama • 01/29/2025 2 • vs. Michigan • 12/19/2023 4 • at No. 19 Ole Miss • 02/15/2025 6 • Loyola • Maryland • 11/06/2023 36 • Texas • 03/04/2025 40 • vs. Mississippi State • SEC-T • 03/ 8 **TOP SCORING PERFORMANCES OPPONENT vs. No. 13 Baylor at Wake Forest Kentucky Loyola • Maryland Bethune-Cookman vs. Butler	DATE - SCHOOL 11/29/2023 - UF 11/29/2023 - UF 11/29/2023 - UF 11/29/2024 - UF 11/29/2024 - MS 02/10/2024 - UF
Seaso Caree STEA Seaso Caree MINU Seaso Caree R. KU RK 1 2	STS on	4 • 4x • Last: vs. No. 21 Missouri • SEC- 6 • vs. Pitt • 11/22/2023 6 • at No. 5 Kansas State • 01/28/2025 2 • No. 4 Alabama • 01/29/2025 2 • No. 4 Alabama • 01/29/2025 2 • No. 4 Alabama • 01/29/2025 2 • vs. Michigan • 12/19/2023 4 • at No. 19 Ole Miss • 02/15/2025 6 • Loyola • Maryland • 11/06/2023 36 • Texas • 03/04/2025 40 • vs. Mississippi State • SEC-T • 03/ 5 TOP SCORING PERFORMANCES OPPONENT vs. No. 13 Baylor at Wake Forest Kentucky Loyola • Maryland Bethune-Cookman vs. Butler No. 12 Auburn No. 21 Ole Miss	DATE - SCHOOL 11/29/2023 - UF 11/29/2023 - UF 11/29/2023 - UF 11/06/2023 - UF 11/29/2024 - MS 11/29/2024 - MS

7.2												
R. KUGEL'S GAME-BY-GAME STATISTIC												
DATE - OPPONENT	GS	MIN	FG	3FG	FT	REB • O • D • T	PF • D	AST	TO	BLK	STL	PTS
11/04 • West Georgia		15	0-4	0-1	2-2	1 • 3 • 4	4	1	1	0	0	2
11/08 • Georgia State		20	6-10	2-4	0-0	0 • 1 • 1	1	0	1	1	1	14
11/12 • Southeastern Louisiana	•	21	1-5	1-4	0-0	1 • 1 • 2	1	1	0	0	1	3
11/17 • vs. Utah		27	4-10	0-4	4-6	3 • 3 • 6	1	1	1	0	1	12
11/22 • at SMU • Southern Methodist		22	4-6	1-2	4-7	4 • 2 • 6	1	1	0	0	1	13
11/28 • vs. UNLV • Nevada-Las Vegas		14	2-4	0-2	0-0	1 • 0 • 1	2	1	1	0	0	4
11/29 • vs. Butler	•	31	8-19	4 -8	2-2	0 • 3 • 3	5 • D	1	1	0	2	22
12/04 • No. 18 Pitt	•	28	2-6	0-2	1-2	1 • 3 • 4	1	4	2	0	2	5
12/08 • Prairie View A&M	•	20	1-4	0-1	2-2	3 • 0 • 3	0	4	4	0	0	4
12/14 • vs. McNeese	•	23	2-7	0-1	0-0	0 • 2 • 2	0	1	2	0	1	4
12/17 • vs. Central Michigan		16	4-7	1-2	0-0	2 • 1 • 3	0	2	0	0	0	9
12/21 • at No. 21 Memphis		26	8-13	3-7	0-0	1 • 3 • 4	2	2	0	0	1	19
12/30 • Bethune-Cookman		22	10 -13	2-4	0-0	2 • 2 • 4	5 • D	3	4	0	1	22
01/04 • South Carolina [SEC]		20	5-12	0-4	2-2	1 • 1 • 2	1	1	0	0	0	12
01/07 • at Vanderbilt [SEC]		9	0-3	0-0	0-0	0 • 1 • 1	1	0	3	0	1	0
01/11 • No. 6 Kentucky [SEC]		8	3-5	2-4	0-0	0 • 0 • 0	2	0	0	1	0	8
01/14 • at No. 1 Auburn [SEC]	DNP											
01/18 • No. 21 Ole Miss [SEC]		30	6-11	4 -8	5 -5	1 • 2 • 3	2	2	0	1	2	21
01/21 • at No. 6 Tennessee [SEC]		25	3-12	2-7	4-5	1 • 1 • 2	2	1	1	0	1	12
01/25 • at South Carolina [SEC]		32	4-6	3-5	4-4	0 • 2 • 2	1	1	2	0	2	15
01/29 • No. 4 Alabama [SEC]		25	1-3	0-1	0-0	0 • 3 • 3	3	3	4	2	3	2
02/01 • No. 20 Missouri [SEC]		12	0-5	0-2	0-0	0 • 1 • 1	1	0	3	0	0	0
02/08 • at Georgia [SEC]		22	4-7	2-3	0-2	1 • 2 • 3	2	1	2	0	2	10
02/11 • No. 3 Florida [SEC]		23	3-6	1-4	0-0	3 • 1 • 4	2	2	1	0	0	7
02/15 • at No. 19 Ole Miss [SEC]		28	4-10	1-6	2-2	1 • 2 • 3	2	3	2	0	4	11
02/18 • No. 7 Texas A&M [SEC]	•	17	0-2	0-1	2-2	0 • 2 • 2	3	1	1	0	1	2
02/22 • at Oklahoma [SEC]		25	5-17	1-6	0-0	5 • 0 • 5	3	1	0	1	1	11
02/25 • at No. 6 Alabama [SEC]	•	16	1-5	0-2	2-3	1 • 2 • 3	0	0	3	0	1	4
03/01 • LSU [SEC]		30	5-6	2-3	0-0	0 • 3 • 3	2	1	0	0	0	12
03/04 • Texas [SEC]		36	3-8	1-5	5 -9	1 • 6 • 7	2	4	2	0	2	12
03/08 • at Arkansas [SEC]	•	23	4-9	2-4	2-3	0 • 3 • 3	2	1	0	0	0	12
03/12 • vs. LSU [SEC-T]		18	3-6	2-5	0-0	0 • 3 • 3	5 • D	2	1	0	1	8
03/13 • vs. No. 21 Missouri [SEC-T]	•	31	0-7	0-3	3-3	1 • 3 • 4	2	4	1	1	3	3
03/21 • vs. Baylor [NCAA-T]												
D. WILCOUS CTANDOUT DEDECOMANIC				22.24	CO 115	24.25	D 146					CARFER

R. KUGEL'S STANDOUT PERFORMANCES	22-23 • FR • UF	23-24 • SO • UF	24-25 • JR • MS	CAREER
10+ Points	15	14	16	45
20+ Points	3	5	3	11
15+PTS • 5+ ASST	-	-		0
Led State in Scoring	-	-	5	5
5+ Rebounds	8	10	4	22
10+ Rebounds	-	-		0
Double-Doubles	-	-		0
Led State in Rebounding	-	-		0
5+ Field Goals Made	10	7	8	25
10+ Field Goals Made	-	2	1	3
2+ 3-Point Field Goals Made	11	11	12	34
5+ 3-Point Field Goals Made	-	-		0
5+ Free Throws Made	3	3	2	8
10+ Free Throws Made	-	-		0
2+ Assists	8	14	12	34
5+ Assists	1	1		2
2+ Blocks	-	1	1	2
5+ Blocks	-	-		0
2+ Steals	4	8	9	21
5+ Steals	-	1		1

R.	KUGEL	'S CAR	EER ST	ATISTICS
----	-------	--------	--------	----------

					THKEE-PO	JINI			KEROOND								
YEAR	GP-GS	MIN • AVG	FG-FGA	PCT	FG-FGA	PCT	FT-FTA	PCT	OFF • DEF • TOT	AVG	PF-FO	AST	TO	BLK	STL	PTS • AVG	SCH00L
2022-23	32-17	736 • 23.0	114-250	45.6	35-93	37.6	55-83	66.3	23 • 68 • 91	2.8	43-0	33	48	6	27	318 • 9.9	FLORIDA
2023-24	33-11	768 • 23.3	110-279	39.4	34-109	31.2	48-69	69.6	29 • 86 • 115	3.5	62-1	48	63	8	35	302 • 9.2	FLORIDA
2024-25	32-14	716 • 22.4	106-248	42.7	37-115	32.2	46-61	75.4	35 • 62 • 97	3.0	61-3	50	44	7	35	295 • 9.2	STATE
TOTALS	97-42	2220 • 22.9	330-777	42.5	106-317	33.4	149-213	70.0	87 • 216 • 303	3.1	166-4	131	155	21	97	915 • 9.4	

MINUTES

RK PTS



#3 KeShawn Murphy

K. MURPHY'S GAME-BY-GAME STATISTICS • 2024-25

DATE • OPPONENT

11/04 • West Georgia

11/08 • Georgia State

11/17 • vs. Utah

11/29 • vs. Butler

12/04 • No. 18 Pitt

12/14 • vs. McNeese

12/08 • Prairie View A&M

12/17 • vs. Central Michigan

12/21 • at No. 21 Memphis

12/30 • Bethune-Cookman

01/04 • South Carolina [SEC]

01/07 • at Vanderbilt [SEC]

01/11 • No. 6 Kentucky [SEC]

01/14 • at No. 1 Auburn [SEC]

01/18 • No. 21 Ole Miss [SEC]

01/21 • at No. 6 Tennessee [SEC]

01/25 • at South Carolina [SEC]

01/29 • No. 4 Alabama [SEC]

02/01 • No. 20 Missouri [SEC]

02/15 • at No. 19 Ole Miss [SEC]

02/18 • No. 7 Texas A&M [SEC]

02/25 • at No. 6 Alabama [SEC]

02/08 • at Georgia [SEC]

02/11 • No. 3 Florida [SEC]

02/22 • at Oklahoma [SEC]

03/08 • at Arkansas [SEC]

03/12 • vs. LSU [SEC-T]

03/01 • LSU [SEC]

03/04 • Texas [SEC]

DATE 12/04/2024 11/12 • Southeastern Louisiana

11/22 • at SMU • Southern Methodist

11/28 • vs. UNLV • Nevada-Las Vegas

STL

0

0

0

0

0

0

0

0

0

PTS

6

10

18

16

14

20

4

13

12

4

8

18

9

13

18

14

18

10

8

16

18

13

13

9

Forward • 6-10 • 230 • R JR • 2L • Birmingham, Alabama • Ramsay HS

2024-2	5 OVERALL				2023-2	4 OVERALL			
PPG	RPG	APG	SPG	BPG	PPG	RPG	APG	SPG	BPG
11.8	7.5	1.6	0.9	1.2	4.7	3.1	1.0	0.2	0.4

FT

0-0

0-0

4-4

8-10

2-2

4-4

0-0

2-5

0-0

0-0

0-0

0-0

0-1

0-0

1-6

2-5

1-2

1-3

2-4

4-7

0-1

2-4

0-1

0-0

2-2

1-3

1-2

1-2

3-5

REB • O • D • T PF • D

5 • D

1 • 6 • 7

0 • 4 • 4

1.5.6

7 • 7 • **14**

1 • 6 • 7

4 • 9 • 13

3 • 9 • 12

4 • 3 • 7

0.1.1

2 • 4 • 6

1.5.6

2 • 7 • 9

1.7.8

0.6.6

0 • 4 • 4

4 • 7 • 11

3 - 1 - 4

0.2.2

1.5.6

5 • 4 • 9

4 • 4 • 8

3 • 10 • 13

2 • 6 • 8

1 • 7 • 8

5 • 2 • 7

6 • 5 • 11

1 • 4 • 5

2 • 5 • 7

2 • 4 • 6

2 • 4 • 6

AST

0 0

T0 BLK

0

0

0

3FG

0-2

0-1

0 - 1

0-1

2-3

0-1

0 - 0

0-0

0-0

0-0

1-3

0-0

0 - 1

0-1

0-2

0-0

0-0

0 - 1

0-1

0-0

0-1

0 - 1

0-0

0-0

0-0

0-1

0-1

0-0

0-1

FG

3-6

4-7

3-6

5-12

2-7

8-10

2-4

1-5

6-14

4-6

6-8

2-4

4-7

5-8

8-12

4-8

6-9

8-13

7-13

8-14

5-9

4-6

5-11

4-7

6-10

6-11

3-5

24

19

19

27

30

22

17

24

11

17

25

34

23

25

28

20

26

32

21

25

27

25

29

32

18

20

26

27

24

30

19

22

	.11
K. MURI	PHY'S SEASON • CAREER HIGHS
Season	20 • No18 Pitt • 12/04/2024
Career	20 • No. 18 Pitt • 12/04/2024
REBOUN	IDS
Season	14 • vs. Utah • 11/17/2024
Career	14 • vs. Utah • 11/17/2024
FIELD G	OALS MADE
Season	8 • 5x • Last: at No. 6 Alabama • 02/25/2025
Career	8 • at No. 6 Alabama • 02/25/2025
	8 • No. 3 Florida • 02/11/2025
	8 • No. 4 Alabama • 01/29/2025
	8 • No. 21 Ole Miss • 01/18/2025
	8 • No. 18 Pitt • 12/04/2024
	8 • vs. North Texas • 12/17/2023
3-POINT	FIELD GOALS MADE
Season	2 • at SMU • Southern Methodist • 11/22/2024
Career	3 • No. 8 Alabama • 12/28/2022
FREE TH	ROWS MADE
Season	8 • vs. Utah • 11/17/2024
Career	8 • vs. Utah • 11/17/2024
ASSISTS	
Season	4 • 3x • Last: vs. UNLV • Nevada-Las Vegas • 11/28/2024
Career	4 • vs. UNLV • Nevada-Las Vegas • 11/28/2024
	4 • Georgia State • 11/08/2024
	4 • West Georgia • 11/04/2024
	4 • at Texas A&M • 03/06/2024
BLOCKS	
Season	4 • South Carolina • 01/04/2025
Career	4 • South Carolina • 01/04/2025
STEALS	
Season	4 • 3x • Last: vs. No. 21 Missouri • SEC-T • 03/13/2025
Career	4 • vs. No. 21 Missouri • SEC-T • 03/13/2025
	4 • at No. 21 Memphis • 12/21/2024
	4 6 11/00/2024

03/13 • vs. No. 21 Missouri [SEC-T]	29	6-12	0-0	6-8	2 • 6 • 8	2	2	3	0	4	18
03/21 • vs. Baylor [NCAA-T]											
K. MURPHY'S STANDOUT PERFORMANCES	22-23 •	R FR	23-2	4 • R SO	24-25 •	R JR				(CAREER
10+ Points	2			4	20						25
20+ Points	-			-	1						1
15+PTS • 10+ REB	-			-	4						4
Led State in Scoring	1			1	3						5
5+ Rebounds	2			6	28						36
10+ Rebounds	-			1	6						7
Double-Doubles	-			-	5						5
Led State in Rebounding	-			2	18						20
5+ Field Goals Made	-			1	19						20
10+ Field Goals Made	-			-							0
2+ 3-Point Field Goals Made	3			1	1						5
5+ 3-Point Field Goals Made	-			-							0
5+ Free Throws Made	-			-	3						3
10+ Free Throws Made	-			-							0
2+ Assists	4			5	16						25
5+ Assists	-			-							0
2+ Blocks	2			1	11						14
5+ Blocks	-			-							0
2+ Steals	2			-	7						9
5+ Steals	-			-							0

2	18	vs. No. 21 Missouri • SEC-T	03/13/2025
	18	at No. 6 Alabama	02/25/2025
	18	No. 3 Florida	02/11/2025
	18	No. 4 Alabama	01/29/2025
	18	No. 21 Ole Miss	01/18/2025
	18	vs. Utah	11/17/2024
	18	vs. North Texas	12/17/2023
9	16	at Oklahoma	02/22/2025
	16	No. 20 Missouri	02/01/2025
	16	at SMU • Southern Methodist	11/22/2024

4 • Georgia State • 11/08/2024

OPPONENT

No. 18 Pitt

K. MURPHY'S CAREER STATISTICS

34 • at No. 21 Memphis • 12/21/2024 34 • at No. 21 Memphis • 12/21/2024 K. MURPHY'S TOP SCORING PERFORMANCE S

					THREE-PO	OINT			REBOUND							
YEAR	GP-GS	MIN - AVG	FG-FGA	PCT	FG-FGA	PCT	FT-FTA	PCT	OFF • DEF • TOT	AVG	PF-FO	AST	TO	BLK	STL	PTS • AVG
2022-23	19-0	195 • 10.3	23-55	41.8	9-32	28.1	7-11	63.6	11 • 21 • 32	1.7	15-0	15	12	10	10	62 • 3.3
2023-24	21-0	279 • 13.3	39-85	45.9	5-28	17.9	16-23	69.6	25 • 40 • 65	3.1	23-0	20	21	8	4	99 • 4.7
2024-25	33-3	796 • 24.1	163-288	56.6	4-26	15.4	58-95	61.1	77 • 169 • 246	7.5	63-1	54	50	38	30	388 • 11.8
TOTALS	73-3	1270 • 17.4	225-428	52.6	18-86	20.9	81-129	62.8	113 • 230 • 343	4.7	101-1	89	83	56	44	549 • 7.5



#4 Cameron Matthews



Forward • 6-7 • 235 • G SR • 4L • Olive Branch, Mississippi • Olive Branch HS

2024-25 OVERALL	2023-24 OVERALL
ZUZ4-ZO UVEKALL	ZUZS-Z4 UVEKALL

PPG	RPG	APG	SPG	BPG	PPG	RPG	APG	SPG	BPG
7.2	6.6	3.6	2.5	0.7	9.4	6.8	2.9	2.1	0.7

C. MATTHEWS' SEASON/CAREER HIGHS POINTS Season 19 • No. 6 Kentucky • 01/11/2025 Career 19 • No. 6 Kentucky • 01/11/2025 19 • vs. Memphis • NIT • 03/28/2021 REBOUNDS

	13 • Southeastern Louisiana • 11/12/2024		
Career	14 • North Alabama • 11/10/2021		
FIFI D GOALS MADE			

Season 13 • No. 18 Pitt • 12/04/2024

TIEED GOALS MADE			
Season	6 • 3x • Last: No. 6 Kentucky • 01/11/2025		
Career	9 • No. 17 South Carolina • 03/09/2024		

3-POINT FIELD GOALS MADE			
Season	2 • No. 6 Kentucky • 01/11/2025		
Career	3 • Montana • 11/13/2021		
	3 • vs. Memphis • NIT • 03/28/2021		

FREE THROWS MADE				
Season	8 • vs. Utah • 11/17/2024			
Career	8 • vs. Utah • 11/17/2024			
	8 • Ole Miss • 02/21/2024			

ASSISTS	0 at CMIL County was Mark a line 11/22/2024
Season	8 • at SMU • Southern Methodist • 11/22/2024
Career	8 • at SMU • Southern Methodist • 11/22/2024

BLOCKS	
Season	3 • at South Carolina • 01/25/2025
	3 • at Vanderbilt • 01/07/2025
Career	5 • Texas A&M-Corpus Christi • 11/07/2022

STEALS	
Season	6 • No. 7 Texas A&M • 02/18/2025
	6 • No. 6 Kentucky • 01/11/2025
Career	7 • at Missouri • 02/10/2024

MINITEC

MINOIL	,
Season	41 • No. 21 Ole Miss • 01/18/2025
Career	41 • No. 21 Ole Miss • 01/18/2025
	41 • No. 17 South Carolina • 03/09/2024

ATTHEWS	TOP SCORING PERFORMANCES	
PTS	OPPONENT	DATE
19	No. 6 Kentucky	01/11/2025
19	vs. Memphis • NIT	03/28/2021
18	vs. No. 5 Tennessee • SEC-T	03/15/2024
18	No. 17 South Carolina	03/09/2024
18	vs. Rutgers	12/23/2023
17	Arkansas	02/17/2024
17	at Ole Miss	02/18/2023
16	at Vanderbilt	01/07/2025
16	at Ole Miss	01/30/2024
14	vs. Butler	11/29/2024
14	No. 8 Auburn	01/27/2024
14	vs. Tulane	12/09/2023
14	South Dakota	11/17/2022
	PTS 19 19 18 18 18 17 17 16 16 14 14	19

DATE - OPPONENT	GS	MIN	FG	3FG	FT	REB • O • D • T	PF • D	AST	TO	BLK	STL	PTS
11/04 • West Georgia	•	16	2-3	0-0	1-3	2 • 2 • 4	3	2	2	1	2	5
11/08 • Georgia State		17	4-6	0-0	1-2	2 • 4 • 6	3	1	1	2	2	9
11/12 • Southeastern Louisiana	•	31	3-6	1-1	0-3	3 • 10 • 13	2	4	3	1	3	7
11/17 • vs. Utah	•	23	2-3	0-0	8 -10	1 • 3 • 4	4	4	1	0	2	12
11/22 • at SMU • Southern Methodist	•	31	3-6	0-1	0-0	2 • 3 • 5	3	8	4	0	3	6
11/28 • vs. UNLV • Nevada-Las Vegas	•	16	1-1	0-0	0-0	3 • 1 • 4	1	4	0	1	3	2
11/29 • vs. Butler	•	28	6 -10	0-0	2-3	3 • 3 • 6	5 • D	1	1	0	4	14
12/04 • No. 18 Pitt	•	27	4-7	0-0	1-3	5 • 8 • 13	2	4	3	1	4	9
12/08 • Prairie View A&M		22	3-3	0-0	0-1	2 • 5 • 7	3	6	1	0	1	6
12/14 • vs. McNeese	•	23	2-2	0-0	5-6	1 • 6 • 7	3	1	3	0	2	9
12/17 • vs. Central Michigan	•	30	0-3	0-0	0-4	3 • 7 • 10	1	7	3	0	2	0
12/21 • at No. 21 Memphis	•	29	5-6	0-0	2-4	4 • 5 • 9	4	6	1	0	1	12
12/30 • Bethune-Cookman	•	28	2-4	0-0	0-2	3 • 3 • 6	2	5	1	2	5	4
01/04 • South Carolina [SEC]	•	30	4-5	0-1	1-3	1 • 4 • 5	0	5	5	2	3	9
01/07 • at Vanderbilt [SEC]	•	29	6 -11	0-0	4-4	2 • 3 • 5	4	3	3	3	1	16
01/11 • No. 6 Kentucky [SEC]	•	36	6 -11	2 -3	5-8	6 • 4 • 10	1	3	2	0	6	19
01/14 • at No. 1 Auburn [SEC]	•	36	2-10	0-2	0-0	2 • 3 • 5	3	2	3	0	0	4
01/18 • No. 21 Ole Miss [SEC]	•	41	5-6	0-0	0-4	3 • 8 • 11	3	3	4	0	4	10
01/21 • at No. 6 Tennessee [SEC]	•	37	1-4	0-2	0-0	2 • 6 • 8	4	2	5	0	2	2
01/25 • at South Carolina [SEC]	•	32	0-4	0-2	0-0	1 • 1 • 2	3	5	8	3	2	0
01/29 • No. 4 Alabama [SEC]		30	1-2	0-0	2-4	4 • 2 • 6	5 • D	4	1	2	3	4
02/01 • No. 20 Missouri [SEC]	•	31	3-5	0-1	0-0	1 • 4 • 5	1	5	2	0	2	6
02/08 • at Georgia [SEC]	•	31	2-3	0-1	2-5	1 • 3 • 4	3	6	2	2	2	6
02/11 • No. 3 Florida [SEC]		26	2-4	0-0	1-2	2 • 5 • 7	4	4	5	0	1	5
02/15 • at No. 19 Ole Miss [SEC]	•	34	1-6	0-1	4-8	2 • 6 • 8	3	4	4	1	2	6
02/18 • No. 7 Texas A&M [SEC]		34	2-6	0-0	1-2	3 • 3 • 6	2	2	2	0	6	5
02/22 • at Oklahoma [SEC]		25	1-5	1-2	3-4	2 • 6 • 8	4	2	3	0	0	6
02/25 • at No. 6 Alabama [SEC]	•	32	2-6	1-3	1-2	1 • 4 • 5	3	2	1	0	3	6
03/01 • LSU [SEC]		34	3-4	0-0	1-2	3 • 4 • 7	1	3	1	0	2	7
03/04 • Texas [SEC]	•	38	5-11	0-2	2-2	3 • 2 • 5	3	2	2	2	1	12
03/08 • at Arkansas [SEC]		30	5-11	1-3	2-5	2 • 4 • 6	4	4	0	0	3	13
03/12 • vs. LSU [SEC-T]		24	2-3	0-0	0-2	1 • 4 • 5	1	1	1	0	4	4
03/13 • vs. No. 21 Missouri [SEC-T]		36	2-2	0-0	0-1	2 • 3 • 5	2	3	2	0	1	4
03/ 13 • VS. NO. Z I MISSOUII [SEC-1]	•	30	Z-Z	0-0	0-1	2 - 3 - 3)		U		- 7

C. MATTHEWS' STANDOUT PERFORMANCES	20-21 • FR	21-22 • SO	22-23 • JR	23-24 • SR	24-25 • G SR	CAREER
10+ Points	1	2	8	15	8	34
20+ Points	-	-	-	-		0
15+PTS • 10+ REB	-	-	-	4	1	5
Led State in Scoring	1	-	1	3	1	6
5+ Rebounds	5	13	22	27	28	95
10+ Rebounds	-	2	4	9	5	20
Double-Doubles	-	-	1	5	2	8
Led State in Rebounding	1	7	5	13	13	39
5+ Field Goals Made	1	1	2	12	7	23
10+ Field Goals Made	-	-	-	-		0
2+ 3-Point Field Goals Made	2	1	-	-	1	4
5+ 3-Point Field Goals Made	-	-	-	-		0
5+ Free Throws Made	-	1	4	3	3	11
10+ Free Throws Made	-	-	-	-		0
2+ Assists	11	7	25	26	29	98
5+ Assists	1	-	4	7	9	21
2+ Blocks	-	5	4	5	8	22
5+ Blocks	-	-	1	-		1
2+ Steals	7	12	17	18	25	79
5+ Steals	-	-	2	4	3	9

C. MATT	HEWS' CA	REER STATI	STICS													
					THREE-PO	DINT			REBOUND							
YEAR	GP-GS	MIN • AVG	FG-FGA	PCT	FG-FGA	PCT	FT-FTA	PCT	OFF • DEF • TOT	AVG	PF-F0	AST	TO	BLK	STL	PTS • AVG
2020-21	31-10	518 • 16.7	33-75	44.0	7-26	26.9	10-32	31.3	37 • 49 • 86	2.8	53-2	38	35	8	25	83 • 2.7
2021-22	33-10	602 • 18.2	36-68	52.9	4-13	30.8	21-36	58.3	40 • 88 • 128	3.9	82-3	40	30	17	44	97 • 2.9
2022-23	34-33	914 • 26.9	83-171	48.5	5-33	15.2	64-92	69.6	71 • 120 • 191	5.6	97-2	78	57	21	50	235 • 6.9
2023-24	35-35	1008 • 28.8	131-210	62.4	2-23	8.7	66-119	55.5	86 • 153 • 239	6.8	121-5	102	77	26	73	330 • 9.4
2024-25	33-31	966 • 29.3	92-179	51.4	6-25	24.0	49-99	49.5	78 • 139 • 217	6.6	90-2	118	80	23	82	239 • 7.2
TOTALS	166-119	4008 • 24.1	375-703	53.3	24-120	20.0	210-378	55.6	312 • 549 • 861	5.2	443-14	376	279	95	274	984 • 5.9



#5 Shawn Jones Jr.

thun four fr.

Guard • 6-5 • 205 • JR • 2L • Houston, Texas • Shadow Creek HS

2024	-25 OVERALI	<u>_</u>		2023-2	2023-24 OVERALL							
PPG	RPG	APG	SPG	BPG	PPG	RPG	APG	SPG	BPG			
4.9	2.6	0.9	0.9	0.6	4.5	2.0	1.0	0.7	0.3			

S. JONES POINTS	JR.'S SEASON • CAREER HIGHS
Season	11 • Prairie View A&M • 12/08/2024
Career	11 • Prairie View A&M • 12/08/2024
	11 • South Carolina • 02/28/2023
REBOUN	
Season	7 • at South Carolina • 01/25/2025
Career	7 • at South Carolina • 01/25/2025
FIELD GO	DALS MADE
Season	4 • 2x • Last: vs. No. 21 Missouri • SEC-T • 03/13/2025
Career	4 • vs. No. 21 Missouri • SEC-T • 03/13/2025
	4 • Prairie View A&M • 12/08/2024
	4 • at No. 24 Alabama • 02/03/2024
	4 • at Florida • 01/24/2024
3-POINT	FIELD GOALS MADE
Season	2 • 3x • Last: vs. No. 21 Missouri • SEC-T • 03/13/2025
Career	2 • 10x • This Season Listed Below
	2 • vs. No. 21 Missouri • SEC-T • 03/13/2025
	2 • vs. LSU • SEC-T • 03/12/2025
	2 • Prairie View A&M • 12/08/2024
FREE TH	ROWS MADE
Season	5 • at No. 21 Memphis • 12/21/2024
Career	5 • at No. 21 Memphis • 12/21/2024
ASSISTS	
Season	5 • No. 6 Kentucky • 01/11/2025
Career	5 • No. 6 Kentucky • 01/11/2025
BLOCKS	
Season	3 • No. 6 Kentucky • 01/11/2025
Career	3 • No. 6 Kentucky • 01/11/2025
STEALS	
Season	3 • at Oklahoma • 02/22/2025
Career	3 • at Oklahoma • 02/22/2025
	3 • UT Martin • 11/11/2023
MINUTE	S
Season	30 • vs. McNeese • 12/14/2024
Career	33 • Georgia • 02/07/2024
S. JONES	JR'S TOP SCORING PERFORMANCES
RK PT	
	D 11 18 4014 40 40 40 40 40 40 40 40 40 40 40 40 40

DATE • OPPONENT	GS	MIN	FG	3FG	FT	REB • O • D • T	PF • D	AST	TO	BLK	STL	PTS
11/04 • West Georgia		19	3-5	0-2	2-2	0 • 1 • 1	2	2	0	0	2	8
11/08 • Georgia State		11	3-3	1-1	0-0	0 • 0 • 0	2	0	0	1	0	7
11/12 • Southeastern Louisiana		18	3-6	0-2	3-4	1 • 1 • 2	1	1	0	1	0	9
11/17 • vs. Utah	•	15	0-4	0-2	0-0	0 • 3 • 3	0	0	1	1	0	0
11/22 • at SMU • Southern Methodist	•	8	0-0	0-0	0-0	1 • 0 • 1	0	0	1	0	0	0
11/28 • vs. UNLV • Nevada-Las Vegas		16	2-2	1-1	0-0	1 • 0 • 1	3	0	0	0	0	5
11/29 • vs. Butler		22	1-2	0-1	0-0	0 • 0 • 0	1	0	0	0	2	2
12/04 • No. 18 Pitt		16	2-3	0-0	0-0	2 • 3 • 5	0	1	0	0	0	4
12/08 • Prairie View A&M	•	27	4 -8	2 -3	1-2	1 • 2 • 3	3	0	0	0	1	11
12/14 • vs. McNeese		30	1-4	0-1	0-0	3 • 3 • 6	3	0	0	0	0	2
12/17 • vs. Central Michigan		14	3-5	0-1	0-0	0 • 1 • 1	4	3	0	0	1	6
12/21 • at No. 21 Memphis		22	2-4	0-1	5 -6	2 • 3 • 5	1	1	1	1	1	9
12/30 • Bethune-Cookman		15	2-7	0-2	0-1	3 • 1 • 4	2	1	0	0	1	4
01/04 • South Carolina [SEC]		16	1-2	0-0	0-0	1 • 1 • 2	3	1	0	2	1	2
01/07 • at Vanderbilt [SEC]		20	1-1	1-1	4-4	0 • 2 • 2	1	1	0	0	1	7
01/11 • No. 6 Kentucky [SEC]		26	1-5	1-5	0-0	2 • 1 • 3	0	5	0	3	2	3
01/14 • at No. 1 Auburn [SEC]		16	3-4	0-0	0-0	1 • 2 • 3	2	0	1	0	0	6
01/18 • No. 21 Ole Miss [SEC]		19	1-2	1-2	2-2	1 • 0 • 1	2	1	2	0	1	5
01/21 • at No. 6 Tennessee [SEC]		18	0-2	0-2	0-0	0 • 1 • 1	0	0	1	0	0	0
01/25 • at South Carolina [SEC]		26	0-2	0-1	0-1	3 • 4 • 7	3	1	0	1	1	0
01/29 • No. 4 Alabama [SEC]		20	2-4	0-2	0-0	1 • 1 • 2	2	1	0	0	0	4
02/01 • No. 20 Missouri [SEC]		24	1-5	0-1	2-2	3 • 1 • 4	1	0	1	1	1	4
02/08 • at Georgia [SEC]		14	2-4	1-2	1-1	0 • 2 • 2	3	1	0	0	2	6
02/11 • No. 3 Florida [SEC]		15	2-5	1-3	0-0	1 • 0 • 1	0	0	0	0	0	5
02/15 • at No. 19 Ole Miss [SEC]		21	1-4	0-3	2-4	2 • 2 • 4	3	0	0	2	1	4
02/18 • No. 7 Texas A&M [SEC]		24	1-4	1-3	0-0	0 • 1 • 1	0	3	1	1	1	3
02/22 • at Oklahoma [SEC]		21	3-5	1-3	0-0	1 • 1 • 2	3	0	0	0	3	7
02/25 • at No. 6 Alabama [SEC]		13	1-2	1-2	0-0	0 • 0 • 0	3	0	0	0	0	3
03/01 • LSU [SEC]		23	2-2	1-1	2-4	1 • 4 • 5	1	1	1	2	2	7
03/04 • Texas [SEC]		22	3-8	1-2	3-3	3 • 1 • 4	2	2	0	0	2	10
03/08 • at Arkansas [SEC]		20	0-2	0-2	0-0	1 • 1 • 2	1	2	0	1	2	0
03/12 • vs. LSU [SEC-T]		22	3-8	2 -5	1-1	0 • 5 • 5	3	0	1	2	0	9
03/13 • vs. No. 21 Missouri [SEC-T]		26	4 -6	2 -3	0-0	2 • 0 • 2	2	2	0	1	2	10
03/21 • vs. Baylor [NCAA-T]												

S. JONES JR'S STANDOUT PERFORMANCES	22-23 • FR	23-24 • SO	24-25 • JR	CAREER
10+ Points	1	1	3	5
20+ Points	-	-		0
Led State in Scoring	-	-		0
5+ Rebounds	1	3	6	10
10+ Rebounds	-	-		0
Double-Doubles	-	-		0
20+PTS • 10+ REB	-	-		0
Led State in Rebounding	-	2	1	3
5+ Field Goals Made	-	-		0
10+ Field Goals Made	-	-		0
2+ 3-Point Field Goals Made	3	4	3	10
5+ 3-Point Field Goals Made	-	-		0
5+ Free Throws Made	-	-	1	1
10+ Free Throws Made	-	-		0
2+ Assists	1	10	7	18
5+ Assists	-	-	1	1
2+ Blocks	2	2	5	9
5+ Blocks	-	-		0
2+ Steals	4	5	9	18
5+ Steals	-	-		0

S. JONES JR'S CAREER STATISTICS

Prairie View A&M

at No. 24 Alabama

at No. 21 Memphis

vs. Washington State

Southeastern Louisiana

vs. LSU • SEC-T

at Florida

UT Martin

West Georgia

South Carolina
vs. No. 21 Missouri • SEC-T

11

10 10

10

9

8

8

12/08/2024 02/28/2023

03/13/2025

03/04/2025

02/03/2024

03/12/2025

12/21/2024

11/12/2024

01/24/2024

11/04/2024

11/18/2023

11/11/2023

				THREE-POINT					REBOUND							
YEAR	GP-GS	MIN • AVG	FG-FGA	PCT	FG-FGA	PCT	FT-FTA	PCT	OFF • DEF • TOT	AVG	PF-FO	AST	TO	BLK	STL	PTS • AVG
2022-23	24-0	287 • 11.9	28-75	37.3	13-50	26.0	8-13	61.5	18 • 21 • 39	1.6	33-0	10	16	9	15	77 • 3.2
2023-24	35-9	594 • 17.0	58-138	42.0	18-65	27.7	23-30	76.7	34 • 36 • 70	2.0	75-1	34	29	12	23	157 • 4.5
2024-25	33-4	641 • 19.4	58-130	44.6	18-60	30.0	28-37	75.7	37 • 48 • 85	2.6	57-0	30	11	20	30	162 • 4.9
TOTALS	92-13	1522 • 16.5	144-343	42.0	49-175	28.0	59-80	73.8	89 • 105 • 194	2.1	165-1	74	56	41	68	396 • 4.3



#6 Dellquan Warren



Guard • 6-2 • 180 • FR • HS • Erie, Pennsylvania • Our Saviour Lutheran HS − New York

2024-25 OVERALL

PPG RPG APG SPG BPG 0.6 0.9 1.3 0.4 0.2

2023-24 OVERALL • HIGH SCHOOL

RPG

PPG

APG SPG BPG

D. WARREN'S SEASON • CAREER HIGHS

POINTS

Season 5 • vs. LSU • SEC-T • 03/12/2025 Career 5 • vs. LSU • SEC-T • 03/12/2025

REBOUNDS

Season 3 • South Carolina • 01/04/2025 Career 3 • South Carolina • 01/04/2025

FIELD GOALS MADE

Season 2 • vs. LSU • SEC-T • 03/12/2025 Career 2 • vs. LSU • SEC-T • 03/12/2025

3-POINT FIELD GOALS MADE

 Season
 1 • 2x • Last: vs. LSU • SEC-T• 03/12/2025

 Career
 1 • vs. LSU • SEC-T• 03/12/2025

 1 • vs. Central Michigan • 12/17/2024

FREE THROWS MADE

Season 1 • vs. UNLV • Nevada-Las Vegas • 11/28/2024
Career 1 • vs. UNLV • Nevada-Las Vegas • 11/28/2024

ASSISTS

Season 4 • 2x • Last: vs. LSU • SEC-T • 03/12/2025
Career 4 • vs. LSU • 03/12/2025
4 • Georgia State • 11/08/2024

BLOCKS

Season 1 • 4x • Last: No. 4 Alabama • 01/29/2025
Career 1 • No. 4 Alabama • 01/29/2025
1 • Prairie View A&M • 12/08/2024
1 • No. 18 Pitt • 12/04/2024
1 • Georgia State • 11/08/2024

STEALS

Season 3 • West Georgia • 11/04/2024 Career 3 • West Georgia • 11/04/2024

MINUTES

Season 16 • vs. LSU • SEC-T • 03/12/2025 Career 16 • vs. LSU • SEC-T • 03/12/2025

D. WARREN'S TOP SCORING PERFORMANCES

RK	PTS	OPPONENT	DATE
1	5	vs. LSU • SEC-T	03/12/2025
2	3	vs. Central Michigan	12/17/2024

DATE • OPPONENT	GS	MIN	FG	3FG	FT	REB • O • D • T	PF • D	AST	TO	BLK	STL	PTS
11/04 • West Georgia		10	0-0	0-0	0-0	0 • 2 • 2	2	3	2	0	3	0
11/08 • Georgia State		13	1-3	0-1	0-0	0 • 2 • 2	1	4	0	1	2	2
11/12 • Southeastern Louisiana		3	0-0	0-0	0-0	0 • 0 • 0	0	0	0	0	0	0
11/17 • vs. Utah	DNP											
11/22 • at SMU • Southern Methodist	DNP											
11/28 • vs. UNLV • Nevada-Las Vegas		13	0-1	0-0	1 -2	0 • 2 • 2	2	3	1	0	1	1
11/29 • vs. Butler	DNP											
12/04 • No. 18 Pitt		7	0-2	0-2	0-0	0 • 1 • 1	2	2	2	1	0	0
12/08 • Prairie View A&M		7	0-1	0-1	0-0	0 • 0 • 0	1	1	1	1	0	0
12/14 • vs. McNeese		6	0-0	0-0	0-0	0 • 0 • 0	0	0	0	0	0	0
12/17 • vs. Central Michigan		6	1-2	1 -2	0-0	0 • 2 • 2	1	1	0	0	0	3
12/21 • at No. 21 Memphis		2	0-0	0-0	0-0	0 • 0 • 0	0	0	2	0	0	0
12/30 • Bethune-Cookman	DNP											
01/04 • South Carolina [SEC]		9	1-1	0-0	0-0	0 • 3 • 3	0	3	0	0	0	2
01/07 • at Vanderbilt [SEC]	DNP											
01/11 • No. 6 Kentucky [SEC]		4	0-0	0-0	0-0	0 • 0 • 0	0	0	0	0	0	0
01/14 • at No. 1 Auburn [SEC]		10	0-2	0-2	0-0	0 • 1 • 1	1	1	1	0	2	0
01/18 • No. 21 Ole Miss [SEC]	DNP											
01/21 • at No. 6 Tennessee [SEC]	DNP											
01/25 • at South Carolina [SEC]	DNP											
01/29 • No. 4 Alabama [SEC]		6	0-0	0-0	0-0	0 • 0 • 0	0	2	0	1	1	0
02/01 • No. 20 Missouri [SEC]		9	0-1	0-0	0-3	0 • 1 • 1	0	2	0	0	0	0
02/08 • at Georgia [SEC]		2	0-1	0-1	0-0	0 • 0 • 0	0	0	1	0	0	0
02/11 • No. 3 Florida [SEC]		2	0-0	0-0	0-0	0 • 1 • 1	0	0	0	0	0	0
02/15 • at No. 19 Ole Miss [SEC]		5	0-0	0-0	0-0	0 • 2 • 2	1	1	0	0	0	0
02/18 • No. 7 Texas A&M [SEC]		5	0-0	0-0	0-0	0 • 0 • 0	0	1	1	0	0	0
02/22 • at Oklahoma [SEC]		4	1-1	0-0	0-0	0 • 0 • 0	3	1	1	0	0	2
02/25 • at No. 6 Alabama [SEC]		6	0-1	0-0	0-0	0 • 0 • 0	0	1	2	0	0	0
03/01 • LSU [SEC]		5	0-0	0-0	0-0	0 • 2 • 2	0	1	4	0	0	0
03/04 • Texas [SEC]		4	0-0	0-0	0-0	0 • 1 • 1	0	0	0	0	0	0
03/08 • at Arkansas [SEC]		6	0-0	0-0	0-0	1 • 0 • 1	1	2	0	0	0	0
03/12 • vs. LSU [SEC-T]		16	2 -2	1 -1	0-0	0 • 1 • 1	1	4	1	0	1	5
03/13 • vs. No. 21 Missouri [SEC-T]		2	0-0	0-0	0-0	0 • 0 • 0	1	0	0	0	0	0

D. WARREN'S STANDOUT PERFORMANCES	24-25 • FR	CAREER
10+ Points		0
20+ Points		0
20+PTS • 5+ ASST		0
Led State in Scoring		0
5+ Rebounds		0
10+ Rebounds		0
Double-Doubles		0
Led State in Rebounding		0
5+ Field Goals Made		0
10+ Field Goals Made		0
2+ 3-Point Field Goals Made		0
5+ 3-Point Field Goals Made		0
5+ Free Throws Made		0
10+ Free Throws Made		0
2+ Assists	9	9
5+ Assists		0
2+ Blocks		0
5+ Blocks		0
2+ Steals	3	3
5+ Steals		0

D. WARREN'S CAREER STATISTICS

					THREE-P	OINT			REBOUND							
YEAR	GP-GS	MIN • AVG	FG-FGA	PCT	FG-FGA	PCT	FT-FTA	PCT	OFF • DEF • TOT	AVG	PF-F0	AST	TO	BLK	STL	PTS • AVG
2024-25	25-0	160 • 6.4	6-18	33.3	2-10	20.0	1-5	20-0	1 • 21 • 22	0.9	17-0	33	19	4	11	15 • 0.6
TOTALS	25-0	160 • 6.4	6-18	33.3	2-10	20.0	1-5	20-0	1 • 21 • 22	0.9	17-0	33	19	4	11	15 • 0.6



#12 Josh Hubbard



Guard • 5-11 • 190 • SO • 1L • Madison, Mississippi • Madison-Ridgeland Academy

2024-25 OVERALL 2023-24 OVERALL **PPG RPG** SPG **BPG PPG RPG APG** SPG **BPG APG** 18.7 2.2 3.2 0.9 0.1 17.1 2.2 1.7 0.7 0.1

J. HUBB	ARD'S SEASON • CAREER HIGHS
Season	38 • No. 4 Alabama • 01/29/2025
Career	38 • No. 4 Alabama • 01/29/2025
REBOUN	DS
Season	6 • Georgia State • 11/08/2024
Career	6 • Georgia State • 11/08/2024
FIELD GO	DALS MADE
Season	14 • No. 4 Alabama • 01/29/2025
Career	14 • No. 4 Alabama • 01/29/2025
3-POINT	FIELD GOALS MADE
Season	6 • vs. LSU • SEC-T • 03/12/2025
	6 • No. 20 Missouri • 02/01/2025
	6 • No. 4 Alabama • 01/29/2025
	6 • West Georgia • 11/04/2024
Career	7 • No. 16 Kentucky • 02/27/2024
FREE TH	ROWS MADE
Season	11 • at No. 1 Auburn • 01/14/2025
Career	11 • at No. 1 Auburn • 01/14/2025
ASSISTS	
Season	6 • No. 3 Florida • 02/11/2025
	6 • at Georgia • 02/08/2025
	6 • Georgia State • 11/08/2024
Career	7 • at Ole Miss • 01/30/2024
BLOCKS	
Season	1 • at No. 19 Ole Miss • 02/15/2025
	1 • Bethune-Cookman • 12/30/2024
	1 • vs. Central Michigan • 12/17/2024

BLOCKS	
Season	1 • at No. 19 Ole Miss • 02/15/2025
	1 • Bethune-Cookman • 12/30/2024
	1 • vs. Central Michigan • 12/17/2024
Career	2 • Murray State • 12/13/2023
STEALS	
Season	4 • No. 7 Texas A&M • 02/18/2025
Career	4 • No. 7 Texas A&M • 02/18/2025
MINUTES	;

Career	42 • No. 17 South Carolina • 03/09/2024
J. HUBB	ARD'S TOP SCORING PERFORMANCES
BK P.	S OPPONENT

Season 39 • No. 21 Ole Miss • 01/18/2025

KK	PIS	OPPONENT	DATE
1	38	No. 4 Alabama	01/29/2025
2	34	No. 16 Kentucky	02/27/2024
3	32	at LSU	02/24/2024
4	30	LSU	03/01/2025
5	29	vs. Northwestern	11/19/2023
6	28	No. 17 South Carolina	03/09/2024
7	26	vs. LSU • SEC-T	03/12/2025
	26	West Georgia	11/04/2024
	26	at Florida	01/24/2024
10	25	No. 7 Texas A&M	02/18/2025
	25	Prairie View A&M	12/08/2024
	25	No. 5 Tennessee	01/10/2024

J. HUBBARD'S GAME-BY-GAME STATIS	TICS • 202	24-25										
DATE - OPPONENT	GS	MIN	FG	3FG	FT	REB • O • D • T	PF • D	AST	TO	BLK	STL	PTS
11/04 • West Georgia	•	26	10-13	6 -7	0-0	0 • 2 • 2	0	0	0	0	2	26
11/08 • Georgia State	•	25	6-11	3-6	0-0	0 • 6 • 6	1	6	0	0	2	15
11/12 • Southeastern Louisiana	•	33	8-14	4-8	3-4	1 • 1 • 2	2	5	0	0	0	23
11/17 • vs. Utah	•	33	8-16	5-9	2-2	0 • 1 • 1	2	2	0	0	1	23
11/22 • at SMU • Southern Methodist	•	33	4-18	2-10	4-4	0 • 0 • 0	2	5	0	0	1	14
11/28 • vs. UNLV • Nevada-Las Vegas	•	22	3-9	3-7	2-2	0 • 2 • 2	0	3	0	0	0	11
11/29 • vs. Butler	•	36	7-16	3-11	5-6	1 • 2 • 3	3	3	1	0	2	22
12/04 • No. 18 Pitt	•	30	5-12	2-6	0-0	0 • 1 • 1	1	4	1	0	1	12
12/08 • Prairie View A&M	•	35	8-16	4-10	5-8	1 • 1 • 2	4	3	1	0	2	25
12/14 • vs. McNeese	•	32	3-9	2-5	8-9	0 • 1 • 1	3	5	0	0	2	16
12/17 • vs. Central Michigan	•	34	4-15	3-12	0-0	0 • 3 • 3	2	3	0	1	0	11
12/21 • at No. 21 Memphis	•	31	5-12	3-8	0-0	1 • 3 • 4	2	1	5	0	0	13
12/30 • Bethune-Cookman	•	35	4-15	1-9	7-7	0 • 2 • 2	1	2	2	1	1	16
01/04 • South Carolina [SEC]	•	22	7-13	5-10	2-2	0 • 3 • 3	2	2	0	0	0	21
01/07 • at Vanderbilt [SEC]	•	33	3-9	1-5	2-4	0 • 0 • 0	2	5	0	0	0	9
01/11 • No. 6 Kentucky [SEC]	•	29	5-16	3-11	2-2	1 • 2 • 3	4	2	2	0	0	15
01/14 • at No. 1 Auburn [SEC]	•	36	2-12	2-10	11 -12	0 • 5 • 5	0	0	1	0	1	17
01/18 • No. 21 Ole Miss [SEC]	•	39	2-13	1-4	5-7	1 • 3 • 4	0	2	3	0	1	10
01/21 • at No. 6 Tennessee [SEC]	•	34	5-16	4-12	0-0	1 • 1 • 2	1	2	2	0	0	14
01/25 • at South Carolina [SEC]	•	31	4-15	2-9	2-2	0 • 0 • 0	4	5	0	0	0	12
01/29 • No. 4 Alabama [SEC]	•	36	14 -28	6 -15	4-4	0 • 0 • 0	2	3	1	0	0	38
02/01 • No. 20 Missouri [SEC]	•	36	7-13	6 -11	4-4	0 • 0 • 0	2	2	2	0	1	24
02/08 • at Georgia [SEC]	•	38	7-14	2-8	0-0	0 • 3 • 3	0	6	1	0	1	16
02/11 • No. 3 Florida [SEC]	•	38	5-15	4-12	5-7	0 • 2 • 2	2	6	1	0	2	19
02/15 • at No. 19 Ole Miss [SEC]	•	35	4-14	2-8	6-6	1 • 4 • 5	2	4	2	1	0	16
02/18 • No. 7 Texas A&M [SEC]	•	35	6-10	3-6	10-11	0 • 2 • 2	2	4	1	0	4	25
02/22 • at Oklahoma [SEC]	•	36	4-12	4-10	7-7	0 • 3 • 3	4	5	4	0	2	19
02/25 • at No. 6 Alabama [SEC]	•	34	8-22	3-12	2-2	0 • 2 • 2	4	4	1	0	1	21
03/01 • LSU [SEC]	•	35	9-18	2-9	10-11	0 • 4 • 4	1	2	2	0	1	30
03/04 • Texas [SEC]	•	38	3-12	1-6	9-10	0 • 2 • 2	2	2	2	0	0	16
03/08 • at Arkansas [SEC]	•	34	4-16	3-11	6-6	0 • 1 • 1	2	4	2	0	0	17
03/12 • vs. LSU [SEC-T]	•	26	9-19	6 -12	2-2	1 • 1 • 2	1	3	1	0	1	26
03/13 • vs. No. 21 Missouri [SEC-T]	•	38	8-22	3-14	5-7	0 • 1 • 1	2	0	0	0	1	24
03/21 • vs. Baylor [NCAA-T]												

J. HUBBARD'S STANDOUT PERFORMANCES	23-24 • FR	24-25 • SO	CAREER
10+ Points	30	32	62
20+ Points	13	13	26
30+ Points	2	2	4
15+PTS • 5+ ASST	1	6	7
Led State in Scoring	23	20	43
5+ Rebounds	-	3	3
10+ Rebounds	-		0
Led State in Rebounding	-	1	1
5+ Field Goals Made	21	20	41
10+ Field Goals Made	1	2	3
2+ 3-Point Field Goals Made	29	29	58
5+ 3-Point Field Goals Made	8	6	14
5+ Free Throws Made	13	14	27
10+ Free Throws Made	1	3	4
2+ Assists	18	29	47
5+ Assists	1	9	10
10+ Assists	-		0
2+ Blocks	1		1
5+ Blocks	-		0
2+ Steals	5	8	13
5+ Steals	-		0

J. HUBBARD'S CAREER STATISTICS

					THREE-PO	INT			REBOUND							
YEAR	GP-GS	MIN - AVG	FG-FGA	PCT	FG-FGA	PCT	FT-FTA	PCT	OFF • DEF • TOT	AVG	PF-FO	AST	TO	BLK	STL	PTS • AVG
2023-24	35-16	971 • 27.8	184-478	38.5	108-304	35.5	122-143	85.3	9 • 67 • 76	2.2	48-0	61	42	4	24	598 • 17.1
2024-25	33-33	1085 • 32.9	191-485	39.4	104-303	34.3	130-148	87.8	9 • 64 • 73	2.2	62-0	105	38	3	30	616 • 18.7
TOTALS	68-49	2056 • 30.2	375-963	38.9	212-607	34.9	252-291	86.6	18 • 131 • 149	2.2	110-0	166	80	7	54	1214 • 17.9

2

3

15

15

15

15

No. 24 Alabama

vs. Providence

Syracuse

at SMU • Southern Methodist 11/22/2024 • MS

01/31/2024 • UGA

11/19/2023 • UGA

11/29/2022 • ILL

5+ Blocks

2+ Steals

5+ Steals



#22 RJ Melendez



Forward • 6-7 • 210 • SR • TR • Arecibo, Puerto Rico • Central Pointe Christian Academy – Florida • Georgia

2024-2	5 OVERALL				2023-2	4 OVERALL	 GEORGIA 	ı	
PPG	RPG	APG	SPG	BPG	PPG	RPG	APG	SPG	BPG
8.9	4.4	0.8	1.0	0.7	9.6	4.1	0.8	1.1	0.2

.11		8.9	4.4	0.8		1.0	0.7	•		9.6 4.1		0.8		1.1).2	
RJ MELE	NDEZ'S SEASON • CAREER HIGHS		RJ MELENI	DEZ'S GAME-BY-	GAME STATIS	TICS • 2	024-25										
POINTS			DATE - OPI	PONENT		GS	MIN	FG	3FG	FT	REB • O • D • T	PF • D	AST	TO	BLK	STL	PTS
Season	19 • at Vanderbilt • 01/07/2025		11/04 • We	st Georgia			14	1-5	1-3	0-0	1 • 1 • 2	0	2	1	0	0	3
Career	35 • at Florida • 01/27/2024	UGA	11/08 • Geo			•	18	4-7	2-4	0-0	3 • 2 • 5	1	1	1	0	0	10
			11/12 • Sou	ıtheastern Louisia	ina		14	1-3	0-2	0-0	0 • 5 • 5	0	0	2	1	2	2
REBOUN	DS		11/17 • vs.				16	2-5	0-2	2-3	1 • 1 • 2	2	1	1	1	2	6
Season	10 • at Oklahoma • 02/22/2025			MU • Southern M			22	4-8	1-2	6 -6	2 • 3 • 5	3	1	0	0	0	15
	10 • at No. 1 Auburn • 01/14/2025			UNLV • Nevada-L	as Vegas	•	17	2-5	1-3	2-2	2 • 3 • 5	2	0	2	0	1	7
Career	11 • at Florida State • 11/29/2023	UGA	11/29 • vs.				10	0-2	0-1	0-0	0 • 0 • 0	0	0	0	0	0	0
	11 • Minnesota • 02/20/2023	ILL	12/04 • No.			•	24	4-6	2-4	0-0	0 • 3 • 3	2	2	1	0	1	10
				irie View A&M		•	27	4-7	2-5	0-1	0 • 5 • 5	1	1	2	0	1	10
	OALS MADE		12/14 • vs.			•	23	6-12	1-3	5-7	2 • 1 • 3	3	0	0	0	2	18
Season	8 • at Vanderbilt • 01/07/2025			Central Michigan		•	19	3-7	0-2	0-0	1 • 3 • 4	1	2	1	1	3	6
Career	13 • at Florida • 01/27/2024	UGA		No. 21 Memphis		•	16	3-4	1-2	0-0	1 • 1 • 2	3	1	1	0	3	7
				hune-Cookman		•	24	3-5	2-4	4-5	1 • 3 • 4	4	3	0	1	1	12
3-POINT	FIELD GOALS MADE		01/04 • Sou	ıth Carolina [SEC]		•	26	2-6	0-3	2-2	3 • 1 • 4	1	0	0	0	3	6
Season	3 • Texas • 03/04/2025			/anderbilt [SEC]		•	32	8 -14	1-2	2-2	2 • 5 • 7	2	0	2	1	2	19
Career	6 • at Florida • 01/27/2024	UGA		6 Kentucky [SEC]		•	25	4-10	1-5	5-6	0 • 4 • 4	1	0	0	0	0	14
				No. 1 Auburn [SEC	-	•	28	5-12	0-4	5-6	5 • 5 • 10	3	0	4	1	0	15
FREE TH	ROWS MADE			21 Ole Miss [SEC]		•	35	4-12	2-8	2-4	3 • 5 • 8	1	2	2	1	1	12
Season	6 • at SMU • Southern Methodist • 11/22/2024			No. 6 Tennessee [S	-	٠	22	4-6	2-4	0-0	0 • 2 • 2	4	0	0	0	2	10
Career	8 • Arkansas • 01/10/2024	UGA		South Carolina [SE	:(]	•	27	0-1	0-1	3-4	3 • 4 • 7	1	1	3	1	0	3
				4 Alabama [SEC]		•	18	1-6	0-3	1-2	2 • 2 • 4	2	1	1	0	1	3
ASSISTS				20 Missouri [SEC		•	19	1-4	1-3	0-0	0 • 1 • 1	3	1	0	0	1	3
Season	3 • Texas • 03/04/2025			Georgia [SEC]		•	19	1-2	0-1	2-4	0 • 2 • 2	3	0	1	1	0	4
	3 • at No. 6 Alabama • 02/25/2025		02/11 • No.	3 Florida [SEC]		٠	27	1-5	0-2	1-1	0 • 4 • 4	1	1	1	4	1	3
	3 • Bethune-Cookman • 12/30/2024			No. 19 Ole Miss [S		•	25	7-11	2-5	1-2	3 • 2 • 5	4	0	1	0	1	17
Career	4 • Mount St. Mary's • 12/20/2023	UGA		7 Texas A&M [SE	(]	•	26	3-11	1-7	3-3	1 • 4 • 5	4	0	1	0	0	10
	4 • at Minnesota • 01/16/2023	ILL		Oklahoma [SEC]		•	28	3-8	0-3	3-5	3 • 7 • 10	1	1	1	0	0	9
	4 • Saint Francis • PA • 12/18/2021	ILL		No. 6 Alabama [SE	:(]	•	29	4-11	1-6	2-2	4 • 1 • 5	1	3	1	3	2	11
			03/01 • LSU			٠	17	1-1	1-1	2-2	0 • 1 • 1	4	0	1	3	0	5
BLOCKS			03/04 • Tex			•	29	6-11	3 -6	0-0	1 • 7 • 8	3	3	2	1	2	15
Season	4 • No. 3 Florida • 02/11/2025			Arkansas [SEC]		•	26	4-7	2-3	0-0	3 • 0 • 3	4	0	0	1	0	10
Career	4 • No. 3 Florida • 02/11/2025	MS	03/12 • vs.			•	18	3-6	1-3	0-0	2 • 4 • 6	4	0	0	1	0	7
				No. 21 Missouri [S	SEC-T]	•	20	3-11	1-7	5-8	2 • 2 • 4	5 • D	1	0	0	0	12
STEALS			03/21 • vs.	Baylor [NCAA-T]													
Season	3 • South Carolina • 01/04/2025																
	3 • at Memphis • 12/21/2024			DEZ'S STANDOUT	PERFORMAN	ICES 2		·ILL	22-23	• SO • ILL		• UGA		• SR • M	S	(CAREER
	3 • vs. Central Michigan • 12/17/2024		10+ Points				2			8	18			17			45
Career	5 • at Florida • 01/27/2024	UGA	20+ Points				-			-	1						1
			30+ Points				-			-	1						1
MINUTE			15+PTS • 5				-			-	1						1
Season	35 • No. 21 Ole Miss • 01/18/2025		Led State in Scoring				-			-	-		3				3

5+ Rebounds 35 • No. 21 Ole Miss • 01/18/2025 MS 13 15 37 Career 10+ Rebounds 2 2 5 RJ MELENDEZ'S TOP SCORING PERFORMANCES Double-Doubles 2 4 RK PTS OPPONENT DATE - SCHOOL Led State in Rebounding 10 at Florida 01/27/2024 • UGA 5+ Field Goals Made 17 35 at Vanderbilt 01/07/2025 • MS 10+ Field Goals Made 19 1 vs. McNeese 12/14/2024 • MS 2+ 3-Point Field Goals Made 18 9 27 18 Mount St. Mary's 12/20/2023 • UGA 5+ 3-Point Field Goals Made 18 Mercer 12/01/2023 • UGA 5+ Free Throws Made 13 17 at No. 19 Ole Miss 02/15/2025 · MS 10+ Free Throws Made 0 11/25/2022 • ILL 2+ Assists 8 6 24 17 Lindenwood 03/04/2025 · MS 5+ Assists 0 15 Texas 15 at No. 1 Auburn 01/14/2025 • MS 2+ Blocks 4

10

10

28

1

RJ MELE	NDEZ'S C	AREER STAT	ISTICS														
					THREE-PO	DINT			REBOUND								
YEAR	GP-GS	MIN - AVG	FG-FGA	PCT	FG-FGA	PCT	FT-FTA	PCT	OFF • DEF • TOT	AVG	PF-FO	AST	TO	BLK	STL	PTS • AVG	SCH00L
2021-22	22-1	189 • 8.6	29-51	56.9	9-15	60.0	17-20	85.0	9 • 28 • 37	1.7	12-0	15	10	3	6	84 • 3.8	ILLINOIS
2022-23	32-18	687 • 21.5	64-170	37.6	24-91	26.4	40-48	83.3	31 • 81 • 112	3.5	55-0	28	30	14	22	192 • 6.0	ILLINOIS
2023-24	36-7	742 • 20.6	125-277	45.1	35-115	30.4	60-68	88.2	43 • 106 • 149	4.1	51-0	29	47	7	40	345 • 9.6	GEORGIA
2024-25	33-28	740 • 22.4	102-231	44.2	32-114	28.1	58-77	75.3	51 • 94 • 145	4.4	74-1	28	33	22	32	294 • 8.9	STATE
TOTALS	123-54	2358 • 19.2	320-729	43.9	100-335	29.9	175-213	82.2	134 • 309 • 443	3.6	192-1	100	120	46	100	915 • 7.4	

at No. 12 Kentucky

11/28/2023 • UM



#23 Michael Nwoko



Center • 6-10 • 245 • SO • TR • Toronto, Ontario • Canada • Prolific Prep − California • Miami

2024-25 OVERALL						2023-24 OVERALL • MIAMI						
PPG	RPG	APG	SPG	BPG	PPG	RPG	APG	SPG	BPG			
6.3	4.6	0.7	0.4	0.8	2.7	2.0	0.1	0.2	0.2			

M. NWO	KO'S SEASON • CAREER HIGHS		M. NWOKO'S GAME-BY-GAME STATISTIC	CS • 2024	4-25										
POINTS			DATE • OPPONENT	GS	MIN	FG	3FG	FT	REB • O • D • T	PF • D	AST	TO	BLK	STL	PTS
Season	18 • 2x • Last: vs. Central Michigan • 12/17/2	2024	11/04 • West Georgia		16	2-2	0-0	1-2	0 • 1 • 1	1	0	0	1	0	5
Career	18 • vs. Central Michigan • 12/17/2024	MS	11/08 • Georgia State	•	15	4-5	0-0	0-0	3 • 2 • 5	3	1	1	2	1	8
	18 • No. 18 Pitt • 12/04/2024	MS	11/12 • Southeastern Louisiana		10	3-4	0-1	0-0	0 • 3 • 3	1	0	0	1	0	6
			11/17 • vs. Utah	•	16	1-4	0-0	0-2	5 • 6 • 11	1	2	1	3	0	2
REBOUN	DS		11/22 • at SMU • Southern Methodist	•	11	1-3	0-0	0-0	2 • 2 • 4	5 • D	0	0	0	0	2
Season	11 • 2x • Last: No. 18 Pitt • 12/04/2024		11/28 • vs. UNLV • Nevada-Las Vegas	•	15	3-7	0-0	0-2	3 • 3 • 6	3	0	2	0	1	6
Career	11 • No. 18 Pitt • 12/04/2024	MS	11/29 • vs. Butler	•	23	2-5	0-1	7 -8	3 • 2 • 5	2	1	1	1	0	11
	11 • vs. Utah • 11/17/2024	MS	12/04 • No. 18 Pitt	•	18	7-9	1-1	3-4	4 • 7 • 11	2	0	1	3	0	18
			12/08 • Prairie View A&M	•	16	2-2	0-0	6-8	3 • 7 • 10	2	1	1	0	0	10
	OALS MADE		12/14 • vs. McNeese	•	14	1-4	0-0	2-5	1 • 1 • 2	0	0	1	0	2	4
Season	8 • vs. Central Michigan • 12/17/2024		12/17 • vs. Central Michigan	•	17	8 -12	0-0	2-3	5 • 2 • 7	2	1	1	1	0	18
Career	8 • vs. Central Michigan • 12/17/2024	MS	12/21 • at No. 21 Memphis	•	6	0-4	0-0	0-0	3 • 0 • 3	3	0	1	0	0	0
2 DOINT	FIFT D COALC HARF		12/30 • Bethune-Cookman	•	17	3-5	0-0	3-5	0 • 1 • 1	1	0	0	1	0	9
	FIELD GOALS MADE		01/04 • South Carolina [SEC]	•	12	0-1	0-0	0-0	0 • 0 • 0	5 • D	0	0	1	1	0
Season	1 • No. 18 Pitt • 12/04/2024	MC	01/07 • at Vanderbilt [SEC]	•	18	4-7	0-0	0-0	2 • 3 • 5	4	1	0	1	0	8
Career	1 • No. 18 Pitt • 12/04/2024	MS	01/11 • No. 6 Kentucky [SEC]	•	23	5-6	0-1	0-0	2 • 3 • 5	4	1	1	2	0	10
CDCC TU	DOME MADE		01/14 • at No. 1 Auburn [SEC]	•	17	1-5	0-1	0-1	1 • 2 • 3	1	1	0	1	0	2
	ROWS MADE		01/18 • No. 21 Ole Miss [SEC]	•	11 21	1-2 0-2	0-0	1-1	1 • 3 • 4	1	1	0	2	0	<u>3</u>
Season	7 • vs. Butler • 11/29/2024	MS	01/21 • at No. 6 Tennessee [SEC] 01/25 • at South Carolina [SEC]	•	19	5-7	0-0		0 • 4 • 4	4	0	2	0	1	11
Career	7 • vs. Butler • 11/29/2024	IVIS	01/29 • No. 4 Alabama [SEC]	•	18	3-7	0-0	1-2 1-2	3 • 3 • 6	1	2	0	0	1	7
ASSISTS			02/01 • No. 20 Missouri [SEC]	<u> </u>	17	0-5	0-0	2-2	1.3.4	1	0	0	2	1	
Season	2 • 4x • Last: at Arkansas • 03/08/2025		02/01 • NO. 20 MISSOUIT [SEC]	÷	15	5-5	0-0	1-4	1 • 2 • 3	2	1	0	1	0	11
Career	2 • at Arkansas • 03/08/2025		02/10 • No. 3 Florida [SEC]	·	19	2-4	0-0	1-1	1.5.6	3	1	1	0	0	5
curcer	2 • Texas • 03/03/2025	MS	02/11 • No. 19 Ole Miss [SEC]	•	14	3-4	0-1	1-2	1 • 2 • 3	4	0	1	1	1	7
	2 • No. 4 Alabama • 01/29/2025	MS	02/18 • No. 7 Texas A&M [SEC]	•	18	1-2	0-0	0-0	0 • 3 • 3	2	1	0	1	2	
	2 • vs. Utah • 11/17/2024	MS	02/22 • at Oklahoma [SEC]	•	12	3-6	0-0	0-0	3 • 2 • 5	2	1	1	0	0	6
	2 - V3. Otali - 11/17/2024	MS	02/25 • at No. 6 Alabama [SEC]	•	15	2-6	0-0	2-4	3 • 5 • 8	1	1	1	0	1	6
BLOCKS			03/01 • LSU [SEC]		15	3-5	0-0	0-0	3 • 3 • 6	3	0	1	0	0	6
Season	3 • 2x • Last: No. 18 Pitt • 12/04/2024		03/04 • Texas [SEC]		11	0-3	0-0	2-2	1.1.2	3	2	1	0	1	2
Career	3 • No. 18 Pitt • 12/04/2024	MS	03/08 • at Arkansas [SEC]		19	3-6	0-0	3-3	1.1.2	1	2	0	1	0	9
	3 • vs. Utah • 11/17/2024	MS	03/12 • vs. LSU [SEC-T]		14	4-6	0-0	0-0	3 • 2 • 5	5 • D	1	4	0	0	8
			03/13 • vs. No. 21 Missouri [SEC-T]		7	1-3	0-0	0-0	0 • 1 • 1	3	0	0	1	0	2
STEALS			03/21 • vs. Baylor [NCAA-T]												
Season	2 • 2x • Last: No. 7 Texas A&M • 02/18/2025														
Career	2 • No. 7 Texas A&M • 02/18/2025	MS	M. NWOKO'S STANDOUT PERFORMANCE	ES 2	23-24 • FR	• UM	24-25	• SO • MS						(CAREER
	2 • vs. McNeese • 12/14/2024	MS	10+ Points		-			7							7
	2 • North Florida • UNF • 12/29/2023	UM	20+ Points		-										0
			Led State in Scoring		-										0
MINUTE	5		5+ Rebounds		5			16							21
Season	23 • 2x • Last: No. 6 Kentucky • 01/11/2025		10+ Rebounds		-			3							3
Career	33 • at Syracuse • 01/20/2024	UM	Double-Doubles		-			2							2
			Led State in Rebounding		-			2							2
	KO'S TOP SCORING PERFORMANCES		5+ Field Goals Made		-			5							5
RK PT		TE • SCHOOL	10+ Field Goals Made		-										0
1 18		7/2024 • MS	2+ 3-Point Field Goals Made		-										0
18		4/2024 • MS	5+ 3-Point Field Goals Made		-			2							0
3 11		18/2025 ⋅ MS	5+ Free Throws Made		-			2							2
11		15/2025 • MS	10+ Free Throws Made 2+ Assists					4							4
6 10		9/2024 • MS 1/2025 • MS			-			4							4
6 10 10	•	1/2023 • MS 18/2024 • MS	5+ Assists					6							- 0
8 9		8/2024 • MS 8/2025 • MS	2+ Blocks 5+ Blocks					U							0
0 9		0/2023 • MS	2+ Steals		1			2							5
9			5+ Steals		-			4							0
10 8		2/2025 • MS	5 i 5icui3												- 0
8		7/2025 • MS													
8		8/2024 • MS													
8	-	21/2024 • UM													
Ω		21/2024 - UM 20/2022 - UM													

M. NWO	N. NWOKO'S CAREER STATISTICS																
					THREE-PO	DINT			REBOUND								
YEAR	GP-GS	MIN • AVG	FG-FGA	PCT	FG-FGA	PCT	FT-FTA	PCT	OFF • DEF • TOT	AVG	PF-FO	AST	TO	BLK	STL	PTS • AVG	SCH00L
2023-24	29-1	258 • 8.9	33-59	55.9	0-2	0.0	11-18	61.1	26 • 32 • 58	2.0	27-0	3	10	6	6	77 • 2.7	MIAMI
2024-25	33-31	508 • 15.4	83-156	53.2	1-7	14.3	40-66	60.6	63 • 89 • 152	4.6	77-3	23	23	27	13	207 • 6.3	STATE
TOTALS	62-32	766 • 12.4	116-215	54.0	1-9	11.1	51-84	60.7	89 • 121 • 210	3.4	104-3	26	33	33	19	284 • 4.6	

NO. O CLAUDELL HARRIS JR. • SEASON HIGHS					
CATEGORY	SEASON HIGH • OPPONENT • DATE				
POINTS	21 • Prairie View A&M • 12/08/2024				
REBOUNDS	9 • South Carolina • 01/04/2025				
FIELD GOALS MADE	7 • 3x • Last: South Carolina • 01/04/2025				
3-POINT FIELD GOALS MADE	6 • West Georgia • 11/04/2024				
FREE THROWS MADE	6 • Prairie View A&M • 12/08/2024				
ASSISTS	3 • 5x • Last: at No. 21 Memphis • 12/21/2024				
BLOCKS	1 • 3x • Last: No. 4 Alabama • 01/29/2025				
STEALS	5 • at No. 21 Memphis • 12/21/2024				
MINUTES	33 • 2x • Last: Bethune-Cookman • 12/30/2024				

NO. 2 RILEY KUGEL • SEASON HIGHS

CATEGORY	SEASON HIGH • OPPONENT • DATE
POINTS	22 • 2x • Last: Bethune-Cookman • 12/30/2024
REBOUNDS	7 • Texas • 03/04/2025
FIELD GOALS MADE	10 • Bethune-Cookman • 12/30/2024
3-POINT FIELD GOALS MADE	4 • 2x • Last: No. 21 Ole Miss • 01/18/2025
FREE THROWS MADE	5 • 2x • Last: Texas • 03/04/2025
ASSISTS	4 • 4x • Last: vs. No. 21 Missouri • SEC-T • 03/13/2025
BLOCKS	2 • No. 4 Alabama • 01/29/2025
STEALS	4 • at No. 19 Ole Miss • 02/15/2025
MINUTES	36 • Texas • 03/04/2025

NO. 3 KESHAWN MURPHY • SEASON HIGHS

CATEGORY	SEASON HIGH • OPPONENT • DATE
POINTS	20 • No. 18 Pitt • 12/04/2024
REBOUNDS	14 • vs. Utah • 11/17/2024
FIELD GOALS MADE	8 • 5x • Last: at No. 6 Alabama • 02/25/2025
3-POINT FIELD GOALS MADE	2 • at SMU • Southern Methodist • 11/22/2024
FREE THROWS MADE	8 • vs. Utah • 11/17/2024
ASSISTS	4 • 3x • Last: vs UNLV • Nevada-Las Vegas • 11/28/2024
BLOCKS	4 • South Carolina • 01/04/2025
STEALS	4 • 3x • Last: vs. No. 21 Missouri • SEC-T • 03/13/2025
MINUTES	34 • at No. 21 Memphis • 12/21/2024

NO. 4 CAMERON MATTHEWS • SEASON HIGHS

CATEGORY	SEASON HIGH • OPPONENT • DATE
POINTS	19 • No. 6 Kentucky • 01/11/2025
REBOUNDS	13 • 2x • Last: No. 18 Pitt • 12/04/2024
FIELD GOALS MADE	6 • 3x • Last: No. 6 Kentucky • 01/11/2025
3-POINT FIELD GOALS MADE	2 • No. 6 Kentucky • 01/11/2025
FREE THROWS MADE	8 • vs. Utah • 11/17/2024
ASSISTS	8 • at SMU • Southern Methodist • 11/22/2024
BLOCKS	3 • 2x • Last: at South Carolina • 01/25/2025
STEALS	6 • 2x • Last: No. 7 Texas A&M • 02/18/2025
MINUTES	41 • No. 21 Ole Miss • 01/18/2025

NO. 5 SHAWN JONES JR. • SEASON HIGHS

CATEGORY	SEASON HIGH • OPPONENT • DATE
POINTS	11 • Prairie View A&M • 12/08/2024
REBOUNDS	7 • at South Carolina • 01/25/2024
FIELD GOALS MADE	4 • 2x • Last: vs. No. 21 Missouri • SEC-T • 03/13/2025
3-POINT FIELD GOALS MADE	2 • 3x • Last: vs. No. 21 Missouri • SEC-T • 03/13/2025
FREE THROWS MADE	5 • at No. 21 Memphis • 12/21/2024
ASSISTS	5 • No. 6 Kentucky • 01/11/2025
BLOCKS	3 • No. 6 Kentucky • 01/11/2025
STEALS	3 • at Oklahoma • 02/22/2025
MINUTES	30 • vs. McNeese • 12/14/2024

NO. 0 CLAUDELL HARRIS JR. • CAREER HIGHS

CATEGORY	CAREER HIGH • OPPONENT • DATE • SCHOOL
POINTS	34 • High Point • 01/11/2023 • Charleston Southern
REBOUNDS	9 • 6x • Last: South Carolina • 01/04/2025 • Mississippi State
FIELD GOALS MADE	13 • High Point • 01/11/2023 • Boston College
3-POINT FIELD GOALS MADE	7 • Lehigh • 12/21/2023 • Boston College
FREE THROWS MADE	9 • Toccoa Falls • 11/07/2022 • Charleston Southern
ASSISTS	6 • 2x • Last: at Tulane • 11/16/2022 • Charleston Southern
BLOCKS	1 • 14x • Last: No. 4 Alabama • 01/29/2025 • Mississippi State
STEALS	5 • at No. 21 Memphis • 12/21/2024 • Mississippi State
MINUTES	42 • vs. Virginia • ACC-T • 03/14/2024 • Boston College

NO. 2 RILEY KUGEL - CAREER HIGHS

CATEGORY	CAREER HIGH • OPPONENT • DATE • SCHOOL
POINTS	25 • vs. No 13 Baylor • 11/24/2023 • Florida
REBOUNDS	9 • vs. No. 13 Baylor • 11/24/2023 • Florida
FIELD GOALS MADE	10 • 3x • Last: Bethune-Cookman • 12/30/2024 • Mississippi State
3-POINT FIELD GOALS MADE	4 • 6x • Last: No. 21 Ole MIss • 01/18/2025 • Mississippi State
FREE THROWS MADE	6 • 4x • Last: vs. Georgia • SEC-T • 03/14/2024 • Florida
ASSISTS	6 • 2x • Last: vs. Pittsburgh • 11/22/2023 • Florida
BLOCKS	2 • 2x • Last: No. 4 Alabama • 01/29/2025 • Mississippi State
STEALS	6 • Loyola • Maryland • 11/06/2023 • Florida
MINUTES	40 • vs. Mississippi State • SEC-T • 03/09/2023 • Florida

NO. 3 KESHAWN MURPHY - CAREER HIGHS

CATEGORY	CAREER HIGH • OPPONENT • DATE • SCHOOL
POINTS	20 • No. 18 Pitt • 12/04/2024 • Mississippi State
REBOUNDS	14 • vs. Utah • 11/17/2024 • Mississippi State
FIELD GOALS MADE	8 • 6x • Last: Last: at No. 6 Alabama • 02/25/2025 • Mississippi State
3-POINT FIELD GOALS MADE	3 • No. 8 Alabama • 12/28/2022 • Mississippi State
FREE THROWS MADE	8 • vs. Utah • 11/17/2024 • Mississippi State
ASSISTS	4 • 4x • Last: vs UNLV • Nevada-Las Vegas • 11/28/2024 • Mississippi State
BLOCKS	4 • South Carolina • 01/04/2025 • Mississippi State
STEALS	4 • 3x • Last: vs. No. 21 Missouri • SEC-T • 03/13/2025 • Mississippi State
MINUTES	34 • at No. 21 Memphis • 12/21/2024 • Mississippi State

NO. 4 CAMERON MATTHEWS • CAREER HIGHS

CATEGORY	CAREER HIGH • OPPONENT • DATE • SCHOOL
POINTS	19 • 2x • Last: No. 6 Kentucky • 01/11/2025 • Mississippi State
REBOUNDS	14 • North Alabama • 11/10/2021 • Mississippi State
FIELD GOALS MADE	9 • No. 17 South Carolina • 03/09/2024 • Mississippi State
3-POINT FIELD GOALS MADE	3 • 2x • Last: Montana • 11/13/2021 • Mississippi State
FREE THROWS MADE	8 • 2x • Last: vs. Utah • 11/17/2024 • Mississippi State
ASSISTS	8 • at SMU • Southern Methodist • 11/22/2024 • Mississippi State
BLOCKS	5 • Texas A&M - Corpus Christi • 11/07/2022 • Mississippi State
STEALS	7 • at Missouri • 02/10/2024 • Mississippi State
MINUTES	41 • 2x • Last: No. 21 Ole Miss • 01/18/2025 • Mississippi State

NO. 5 SHAWN JONES JR. • CAREER HIGHS

CATEGORY	CAREER HIGH • OPPONENT • DATE • SCHOOL
POINTS	11 • 2x • Last: Prairie View A&M • 12/08/2024 • Mississippi State
REBOUNDS	7 • at South Carolina • 01/25/2024 • Mississippi State
FIELD GOALS MADE	4 • 4x • Last: vs. No. 21 Missouri • SEC-T • 03/13/2025 • Mississippi State
3-POINT FIELD GOALS MADE	2 • 10x • Last: vs. No. 21 Missouri • SEC-T • 03/13/2025 • Mississippi State
FREE THROWS MADE	5 • at No. 21 Memphis • 12/21/2024 • Mississippi State
ASSISTS	5 • No. 6 Kentucky • 01/11/2025 • Mississippi State
BLOCKS	3 • No. 6 Kentucky • 01/11/2025 • Mississippi State
STEALS	3 • 2x • Last: at Oklahoma • 02/22/2025 • Mississippi State
MINUTES	33 • Georgia • 02/07/2024 • Mississippi State

NO. 12 JOSH HUBBARD • SEASON HIGHS	
CATEGORY	SEASON HIGH • OPPONENT • DATE
POINTS	38 • No. 4 Alabama • 01/29/2025
REBOUNDS	6 • Georgia State • 11/08/2024
FIELD GOALS MADE	14 • No. 4 Alabama • 01/29/2025
3-POINT FIELD GOALS MADE	6 • 4x • Last: vs. LSU • SEC-T • 03/12/2025
FREE THROWS MADE	11 • at No. 1 Auburn • 01/14/2025
ASSISTS	6 • 3x • Last: No. 3 Florida • 02/11/2025
BLOCKS	1 • 3x • Last: No. 19 Ole Miss • 02/15/2025
STEALS	4 • No. 7 Texas A&M • 02/18/2025
MINUTES	39 • No. 21 Ole Miss • 01/18/2025

40123	
NO 22 DI MEI ENDEZ . CEACON LIGUE	

CATEGORY	SEASON HIGH • OPPONENT • DATE
POINTS	19 • at Vanderbilt • 01/07/2025
REBOUNDS	10 • 2x • Last: at Oklahoma • 02/22/2025
FIELD GOALS MADE	8 • at Vanderbilt • 01/07/2025
3-POINT FIELD GOALS MADE	3 • Texas • 03/04/2025
FREE THROWS MADE	6 • at SMU • Southern Methodist • 11/22/2024
ASSISTS	3 • 3x • Last: Texas • 03/04/2025
BLOCKS	4 • No. 3 Florida • 02/11/2025
STEALS	3 • 3x • Last: South Carolina • 01/03/2025
MINUTES	35 • No. 21 Ole Miss • 01/18/2025

NO. 23 MICHAEL NWOKO • SEASON HIGHS

CATEGORY	SEASON HIGH • OPPONENT • DATE
POINTS	18 • 2x • Last: vs. Central Michigan • 12/17/2024
REBOUNDS	11 • 2x • Last: No. 18 Pitt • 12/04/2024
FIELD GOALS MADE	8 • vs. Central Michigan • 12/17/2024
3-POINT FIELD GOALS MADE	1 • No. 18 Pitt • 12/04/2024
FREE THROWS MADE	7 • vs. Butler • 11/29/2024
ASSISTS	2 • 4x • Last: at Arkansas • 03/08/2025
BLOCKS	3 • 2x • Last: No. 18 Pitt • 12/04/2024
STEALS	2 • 2x • Last: No. 7 Texas A&M • 02/18/2025
MINUTES	23 • 2x • Last: No. 6 Kentucky • 01/11/2025

NO. 34 GAI CHOL • SEASON HIGHS

CATEGORY	SEASON HIGH • OPPONENT • DATE
POINTS	8 • West Georgia • 11/04/2024
REBOUNDS	4 • vs. UNLV • Nevada-Las Vegas • 11/28/2024
FIELD GOALS MADE	4 • West Georgia • 11/04/2024
3-POINT FIELD GOALS MADE	
FREE THROWS MADE	2 • 2x • Last: vs. UNLV • Nevada-Las Vegas • 11/28/2024
ASSISTS	2 • vs. UNLV • Nevada-Las Vegas • 11/28/2024
BLOCKS	
STEALS	1 • 3x • Last: vs. UNLV • Nevada-Las Vegas • 11/28/2024
MINUTES	16 • vs. UNLV • Nevada-Las Vegas • 11/28/2024

NO. 6 DELLQUAN WARREN • SEASON & CAREER HIGHS

CATEGORY	SEASON & CAREER HIGH • OPPONENT • DATE
POINTS	5 • vs. LSU • SEC-T • 03/12/2025
REBOUNDS	3 • South Carolina • 01/04/2025
FIELD GOALS MADE	2 • vs. LSU • SEC-T • 03/12/2025
3-POINT FIELD GOALS MADE	1 • 2x • Last: vs. LSU • SEC-T • 03/12/2025
FREE THROWS MADE	1 • vs. UNLV • Nevada-Las Vegas • 11/28/2024
ASSISTS	4 • 2x • Last: vs. LSU • SEC-T • 03/12/2025
BLOCKS	1 • 4x • Last: No. 4 Alabama • 01/29/2025
STEALS	3 • West Georgia • 11/04/2024
MINUTES	16 • vs. LSU • SEC-T •03/12/2025

NO. 12 JOSH HUBBARD • CAREER HIGHS	
CATEGORY	CAREER HIGH • OPPONENT • DATE • SCHOOL
POINTS	38 • No. 4 Alabama • 01/29/2025 • Mississippi State
REBOUNDS	6 • Georgia State • 11/08/2024 • Mississippi State
FIELD GOALS MADE	14 • No. 4 Alabama • 01/29/2025 • Mississippi State
3-POINT FIELD GOALS MADE	7 • No. 16 Kentucky • 02/27/2024 • Mississippi State
FREE THROWS MADE	11 • at No. 1 Auburn • 01/14/2025 • Mississippi State
ASSISTS	7 • at Ole Miss • 11/30/2024 • Mississippi State
BLOCKS	2 • Murray State • 12/13/2023 • Mississippi State
STEALS	4 • No. 7 Texas A&M • 02/18/2025 • Mississinni State

42 • No. 17 South Carolina • 03/09/2024 • Mississippi State

NO. 22 RJ MELENDEZ • CAREER HIGHS

MINUTES

CATEGORY	CAREER HIGH • OPPONENT • DATE • SCHOOL
POINTS	35 • at Florida • 01/27/2024 • Georgia
REBOUNDS	11 • 2x • Last: at Florida State • 11/29/2023 • Georgia
FIELD GOALS MADE	13 • at Florida • 01/27/2024 • Georgia
3-POINT FIELD GOALS MADE	6 • at Florida • 01/27/2024 • Georgia
FREE THROWS MADE	8 • Arkansas • 01/10/2024 • Georgia
ASSISTS	4 • 3x • Last: Mount St. Mary's • 12/20/2023 • Georgia
BLOCKS	4 • No. 3 Florida • 02/11/2025 • Mississippi State
STEALS	5 • at Florida • 01/27/2024 • Georgia
MINUTES	35 • No. 21 Ole Miss • 01/18/2025 • Mississippi State

NO. 23 MICHAEL NWOKO • CAREER HIGHS

CATEGORY	CAREER HIGH • OPPONENT • DATE • SCHOOL
POINTS	18 • 2x • Last: vs. Central Michigan • 12/17/2024 • Mississippi State
REBOUNDS	11 • 2x • Last: No. 18 Pitt • 12/04/2024 • Mississippi State
FIELD GOALS MADE	8 • vs. Central Michigan • 12/17/2024 • Mississippi State
3-POINT FIELD GOALS MADE	1 • No. 18 Pitt • 12/04/2024 • Mississippi State
FREE THROWS MADE	7 • vs. Butler • 11/29/2024 • Mississippi State
ASSISTS	2 • 4x • Last: at Arkansas • 03/08/2025 • Mississippi State
BLOCKS	3 • 2x • Last: No. 18 Pitt • 12/04/2024 • Mississippi State
STEALS	2 • 3x • Last: No. 7 Texas A&M • 02/18/2025 • Mississippi State
MINUTES	33 • at Syracuse • 1/20/2024 • Miami

NO. 34 GAI CHOL • CAREER HIGHS

CATEGORY	CAREER HIGH • OPPONENT • DATE • SCHOOL
POINTS	11 • UT Martin • 11/11/2023 • Mississippi State
REBOUNDS	6 • UT Martin • 11/11/2023 • Mississippi State
FIELD GOALS MADE	4 • West Georgia • 11/04/2024 • Mississippi State
3-POINT FIELD GOALS MAD	E
FREE THROWS MADE	5 • UT Martin • 11/11/2023 • Mississippi State
ASSISTS	2 • vs. UNLV • Nevada-Las Vegas • 11/28/2024 • Mississippi State
BLOCKS	1 • 2x • Last: vs. Tulane • 12/09/2023 • Mississippi State
STEALS	1 • 3x • Last: vs. UNLV • Nevada-Las Vegas • 11/28/2024 • Mississippi State
MINUTES	17 • UT Martin • 11/11/2023 • Mississippi State

NO. 8 HARRISON ALEXANDER • SEASON & CAREER HIGHS

CATEGORY	SEASON/CAREER HIGH • OPPONENT • DATE
POINTS	3 • vs. UNLV • Nevada-Las Vegas • 11/28/202
REBOUNDS	2 • West Georgia •11/04/2024
FIELD GOALS MADE	1 • vs. UNLV • Nevada-Las Vegas • 11/28/2024
3-POINT FIELD GOALS MADE	1 • vs. UNLV • Nevada-Las Vegas • 11/28/2024
FREE THROWS MADE	
ASSISTS	1 • vs. LSU • SEC-T • 03/12/2025
BLOCKS	
STEALS	
MINUTES	4 • 3x • Last: vs. UNLV • Nevada-Las Vegas • 11/28/2024

NO. 1 KANYE CLARY • SEASON HIGHS			
CATEGORY	SEASON HIGH • OPPONENT • DATE		
POINTS	12 • Southeastern Louisiana • 11/12/2024		
REBOUNDS	3 • at SMU • Southern Methodist • 11/22/2024		
FIELD GOALS MADE	4 • 2x • Last: vs UNLV • Nevada-Las Vegas • 11/28/2024		
3-POINT FIELD GOALS MADE	1 • 2x • Last: vs UNLV • Nevada-Las Vegas • 11/28/2024		
FREE THROWS MADE	8 • Southeastern Louisiana •11/12/2024		
ASSISTS	6 • Georgia State • 11/08/2024		
BLOCKS			
STEALS	3 • West Georgia • 11/04/2024		
MINUTES	26 • at SMII • Southern Methodist • 11/22/2024		

NO. 7 JEREMY FOUMENA • SEASON HIGHS

CATEGORY	SEASON HIGH • OPPONENT • DATE
POINTS	3 • 2x • Last: vs. UNLV • Nevada-Las-Vegas • 11/28/2024
REBOUNDS	1 • 5x • Last: vs. LSU • SEC-T • 03/12/2025
FIELD GOALS MADE	1 • 3x • Last: No. 18 Pitt • 12/04/2024
3-POINT FIELD GOALS MADE	1 • UNLV • Nevada-Las-Vegas • 11/28/202
FREE THROWS MADE	3 • West Georgia • 11/04/2024
ASSISTS	1 • vs. Central Michigan • 12/17/2024
BLOCKS	1 • 2x • Last: vs. LSU • SEC-T • 03/12/2025
STEALS	
MINUTES	5 • 2x • Last: vs. UNLV • Nevada-Las Vegas • 11/28/2024

NO. 9 ADRIAN MYERS • SEASON HIGHS

CATEGORY	SEASON HIGH • OPPONENT • DATE
POINTS	
REBOUNDS	
FIELD GOALS MADE	
3-POINT FIELD GOALS MADE	
FREE THROWS MADE	
ASSISTS	
BLOCKS	
STEALS	
MINUTES	

NO. 21 MARTAVIOUS RUSSELL • SEASON HIGHS

CATEGORY	SEASON HIGH • OPPONENT • DATE
POINTS	7 • vs. LSU • SEC-T • 03/12/2025
REBOUNDS	2 • South Carolina • 01/04/2025
FIELD GOALS MADE	3 • vs. LSU • SEC-T • 03/12/2025
3-POINT FIELD GOALS MADE	1 • 3x • Last: vs. Central Michigan • 12/17/2024
FREE THROWS MADE	
ASSISTS	1 • 2x • South Carolina • 01/04/2025
BLOCKS	1 • 2x • South Carolina • 01/04/2025
STEALS	1 • vs. UNLV • Nevada-Las Vegas • 11/28/2024
MINUTES	9 • 2x • Last: vs. LSU • SEC-T • 03/12/2025

NO. 11 EJ PAYMON • SEASON & CAREER HIGHS

CATEGORY	SEASON/CAREER HIGH • OPPONENT • DATE
POINTS	
REBOUNDS	
FIELD GOALS MADE	
3-POINT FIELD GOALS MADE	
FREE THROWS MADE	
ASSISTS	
BLOCKS	
STEALS	
MINUTES	

NO. 1 KANYE CLARY • CAREER HIGHS

CAREER HIGH • OPPONENT • DATE • SCHOOL
29 • Rider • 12/29/2023 • Penn State
7 • 2x • Last: vs Georgia Tech • 12/16/2023 • Penn State
13 • vs. Butler • 11/24/2023 • Penn State
4 • Le Moyne • 12/21/2023 • Penn State
10 • 2x • Last: Northwestern • 01/10/2024 • Penn State
6 • 3x • Last: Georgia State • 11/08/2024 • Mississippi State
1 • Lehigh • 11/10/2023 • Penn State
3 • 2x • Last: West Georgia • 11/04/2024 • Mississippi State
41 • at Maryland • 12/06/2023 • Penn State

NO. 7 JEREMY FOUMENA • CAREER HIGHS

CATEGORY	CAREER HIGH • OPPONENT • DATE • SCHOOL
POINTS	16 • Wagner • 11/24/2023 • Rhode Island
REBOUNDS	10 • New Hampshire • 12/21/2023 • Rhode Island
FIELD GOALS MADE	8 • Wagner • 11/14/2023 • Rhode Island
3-POINT FIELD GOALS MADE	1 • 9x • Last: vs. UNLV • Nevada-Las Vegas • 11/28/2024 • Mississippi State
FREE THROWS MADE	3 • 2x • Last: West Georgia • 11/04/2024 • Mississippi State
ASSISTS	4 • Fairfield • 11/09/2023 • Rhode Island
BLOCKS	2 • 5x • Last: Fordham • 01/24/2024 • Rhode Island
STEALS	1 • 5x • Last: at George Washington • 02/06/2024 • Rhode Island
MINUTES	24 • Wagner • 11/14/2023 • Rhode Island

NO. 9 ADRIAN MYERS • CAREER HIGHS

CATEGORY	CAREER HIGH • OPPONENT • DATE • SCHOOL
POINTS	3 • 2x • Last: at No. 24 Alabama • 02/03/2024 • Mississippi State
REBOUNDS	2 • North Alabama • 11/14/2023 • Mississippi State
FIELD GOALS MADE	1 • 4x • Last: at Missouri • 02/10/2024 • Mississippi State
3-POINT FIELD GOALS MADE	1 • 2x • Last: at No. 24 Alabama • 02/03/2024 • Mississippi State
FREE THROWS MADE	
ASSISTS	
BLOCKS	
STEALS	1 • 2x • Last: Nicholls • 11/24/2023 • Mississippi State
MINUTES	9 • UT Martin • 11/11/2023 • Mississippi State

NO. 21 MARTAVIOUS RUSSELL • CAREER HIGHS

CATEGORY	CAREER HIGH • OPPONENT • DATE • SCHOOL
POINTS	7 • 2x • Last: vs. LSU • SEC-T • 03/12/2025 • Mississippi State
REBOUNDS	2 • 2x • South Carolina • 01/04/2025 • Mississippi State
FIELD GOALS MADE	3 • 2x • Last: vs. LSU • SEC-T • 03/12/2025 • Mississippi State
3-POINT FIELD GOALS MADE	1 • 5x • Last: vs. Central Michigan • 12/17/2024 • Mississippi State
FREE THROWS MADE	1 • Arkansas - Pine Bluff • 11/13/2022 • Mississippi State
ASSISTS	1 • 3x • Last: South Carolina • 01/04/2025 • Mississippi State
BLOCKS	1 • 3x • Last: South Carolina • 01/04/2025 • Mississippi State
STEALS	2 • Arkansas - Pine Bluff • 11/13/2022 • Mississippi State
MINUTES	12 • South Dakota • 11/17/2022 • Mississippi State

NO. 40 TREY JACKSON III • SEASON & CAREER HIGHS

CATEGORY	SEASON/CAREER HIGH • OPPONENT • DATE
POINTS	1 • Georgia State • 11/08/2024
REBOUNDS	2 • Georgia State • 11/08/2024
FIELD GOALS MADE	
3-POINT FIELD GOALS MADE	
FREE THROWS MADE	1 • Georgia State • 11/08/2024
ASSISTS	
BLOCKS	
STEALS	1 • Georgia State • 11/08/2024
MINUTES	4 • Georgia State • 11/08/2024

GEORGE BROOKS • ASSISTANT COACH • MISSISSIPPI STATE • 1997



- Brooks is in the midst of his 15th season of loyal service to the Maroon and White under Chris Jans, Ben Howland, Rick Ray and Rick Stansbury.
- Brooks is the second-longest tenured assistant coach in State history only behind Robert Kirby who was an assistant coach for 16 seasons.
- Brooks is the longest tenured SEC assistant coach. He one of five active NCAA assistant coaches at Power 5 conferences (ACC • BIG EAST • Big Ten • Big 12 • SEC) to be at their respective school for at least 15 seasons trailing only Stan Jones (Florida State), Tom Moore (UConn), Kurtis Townsend (Kansas) and Jason Williford (Virginia).
- Brooks has served as the lead recruiter for State's most recent NBA players which include 2021-22 NBA Champion Quinndary Weatherspoon along with Reggie Perry, Craig Sword and Robert Woodard II. His son, Garrison, plays professionally in Lithuania.
- The Bulldogs have had at least one player on the All-SEC First-Team or All-SEC Second-Team during eight consecutive seasons and in nine of the last 10 years going back to 2014-15. All but one of those players were Brooks' signees.
- Most recently, Tolu Smith III captured All-SEC First-Team honors for the second straight season in 2023-24. Josh Hubbard also secured 2023-24 All-SEC Second-Team and All-SEC Freshman Team selections, while Cameron Matthews was one of five players chosen to the 2023-24 All-SEC Defensive Team.

PATRICE DAYS • ASSISTANT COACH • NEW ORLEANS • 2010



- · Days, one of the nation's up-and-coming coaches, has already gained valuable coaching experience with nearly a decade of service as an assistant coach at the NCAA Division I level.
- At State, Days started as the Director of Recruiting. He has played an integral role in several aspects for all the program's he has worked for which include player development, scouting and recruiting.
- Prior to State, Days spent the 2021-22 season at East Tennessee State and worked at Coastal Carolina for Cliff Ellis from 2017-21 where the Chanticleers captured a pair of postseason berths.

DILLON ELDER - ASSISTANT COACH - TEXAS A&M - 2019



- Elder was elevated to assistant coach in 2024-25 after he spent his first two seasons at State as the program's director of scouting and analytics.
- · Leading into State, Elder had a yearlong stint as Tarleton State's Director of Operations in 2021-22. He also worked as a video assistant wit the Minnesota Timberwolves of the NBA in 2020-21.
- Elder was student manager at Texas A&M from 2015-18 and advanced to a graduate assistant role for two seasons ending in 2019-20.

DOUG WAGEMESTER • ASSOCIATE AD OF BASKETBALL



- Wagemester, one of Coach Jans' Loras College teammates, is on staff as Associate AD of Basketball. He followed Coach Jans at Kirkwood Community College as the program's head coach from 1998-99 to 2012-13.
- Coach Wags racked up 409 victories sparked by 12 conference championships at Kirkwood. He guided the program to nine NJCAA Tournaments fueled by three national runner-up finishes. Overall, the Eagles amassed nine NJCAA Top 5 finishes over his 15-year tenure.



Joe Rogers **COOR of Operations**



Dominick Walker Strength & Conditioning



Andrew Kegley Athletic Trainer



Danny Manuel Graduate Assistant



Reagan Jordan **Graduate Assistant**



Graduate Assistant







Jayden Saddler **Graduate Assistant**

DAVID ANWAR • ASSISTANT COACH • FITCHBURG STATE • 1998



- · Anwar has been an integral part of Coach Jans' staff and been by his side for every monumental moment between Mississippi State and New Mexico State over the last eight seasons.
- The two programs have racked up a 185-71 mark which has averaged out to 23.1 wins per season and a .723 winning percentage.
- Anwar is regarded as one of the nation's elite recruiters and possesses a wealth of experience gained over his 18 seasons as a NCAA Division I assistant coach which has paid more than its fair share of dividends for the programs he's been associated with.
- Anwar has served as the lead recruiter to numerous nationally ranked recruits over his career. Dellquan Warren joins State's roster in 2024-25 as an ESPN Top 100 recruit. He also played an important role in signing King Grace and Tee Bartlett, a pair of ESPN Top 100 signees, for the 2025-26 season.
- Affectionately known as 'Philly Dave' for his love of all things Philadelphia led by the Super Bowl LIX champion Eagles, Anwar also spent five seasons at North Texas from 2012-13 to 2016-17 working for Tony Benford. He also gained six years of coaching experience at the Power 5 level at Nebraska from 2006-07 to 2011-12 under Doc Sadler.
- Anwar made the jump to Division I basketball as UTEP's Director of Operations in 2004-05 and 2005-06 for Sadler after spending four seasons as an assistant coach at Division II's University of Arkansas at Fort Smith.

SCOTT PADGETT • ASSISTANT COACH • KENTUCKY • 1999



- Padgett, a 1997-98 national champion standout at Kentucky and an eight-year NBA veteran, possesses 15 seasons of coaching experience at the Division I level.
- Padgett piled up 1,224 of his 1,252 career points over the last three seasons of his highly decorated playing career at Kentucky for Hall of Fame coaches Rick Pitino and Tubby Smith.
- · Padgett served as Samford's head coach for six seasons starting in 2014-15. His 20-win season in 2016-17 was the program's first in over a decade at the time.

JOVAN AUSTIN - DIRECTOR OF RECRUITING



- · Austin moved into the director of recruiting role in 2024-25 after he spent his first two seasons as State's director of operations.
- Austin had the opportunity to suit up for Coach Jans at Bowling Green as a junior in 2014-15. The Falcons amassed 21 victories, one of the nation's best turnarounds, that season.
- Austin was on Coach Jans' staff as a graduate assistant in 2017-18 and 2018-19 where the Aggies amassed a 58-11 record.

JORDAN SPERBER • SENIOR DIRECTOR OF BASKETBALL STRATEGY



- Sperber has reunited with Coach Jans after he was a video coordinator. and analytics specialist at New Mexico State in 2017-18
- Sperber was well known around the college basketball community as the founder of HoopVision, a basketball analytics website he created when he was a junior in high school.
- HoopVision has been a resource for coaches and scouts by providing a blend of statistical analysis, video coverage and insider access to leading coaches and voices inside the basketball community.



Chris Jans

a fa

3rd Season • Mississippi State
NCAA Record • 206-83 • 9th Season
Mississippi State Record • 63-39 • 3rd Season
Loras College • 1991

COACH JANS FILE • HEAD COACHING EXPERIENCE Seasons • School • Years at School • Record

2023-Present - Mississippi State - 3 Seasons - 63-39
2018-22 - New Mexico State - 5 Seasons - 122-32
2015 - Bowling Green - 1 Season - 21-12
2004 - Chipola College - 1 Season - 32-5
2002-03 - Howard College - 2 Seasons - 49-14
1999 - Independence CC - 1 Season - 22-10

COACH JANS • NCAA YEAR-BY-YEAR RECORD MISSISSIPPI STATE • 2023-PRESENT

1997-98 • Kirkwood CC • 2 Seasons • 56-16

OVR SEASON W-L	CONF	CONF CONF		
	W-L	W-L	FINISH	POSTSEASON
2022-23	21-13	8-10	T-9th	NCAA • Round of 68
2023-24	21-14	8-10	9th	NCAA • Round of 64
2024-25	21-12	8-10	T-9th	NCAA • Round of 64

NEW MEXICO STATE • 2018-22

OVR		CONF CON	CONF	F	
SEASON	W-L	W-L W-L	FINISH	POSTSEASON	
2017-18	28-6	12-2	1st	NCAA • Round of 64	
2018-19	30-5	15-1	1st	NCAA • Round of 64	
2019-20	25-6	16-0	1st	COVID-19	
2020-21	12-8	7-6	3rd		
2021-22	27-7	14-4	T-1st	NCAA • Round of 32	

BOWLING GREEN • 2015

	OVR	CONF	CONF		
SEASON	W-L	W-L	FINISH	POSTSEASON	
2014-15	21-12	11-7	T-4th	CIT • Round of 16	

NJCAA RECORD • 159-45 • 6 SEASONS 1998 NJCAA DIVISION II NATIONAL CHAMPIONSHIP 1998 NJCAA DIVISION II NATIONAL COACH OF THE YEAR

COACH JANS FILE • NCAA DIVISION I ASSISTANT Seasons • School • Position • Years at School

2016-17 - Wichita State - Special Assistant - 2 Seasons 2008-14 - Wichita State - Assistant Coach - 7 Seasons 2005-07 - Illinois State - Assistant Coach - 3 Seasons

2000-01 • Idaho • Assistant Coach • 2 Seasons

.....

NCAA TOURNAMENTS	10
2024 • Mississippi State • Round of 64 • Head Coach	1
2023 • Mississippi State • Round of 68 • Head Coach	1
2022 • New Mexico State • Round of 32 • Head Coach	1
2018 • 2019 • New Mexico State • Round of 64 • Head Coach	2
2013 • Wichita State • Final Four • Assistant Coach	1
2014 • 2016 • 2017 • Wichita State • Round of 32 • Assistant Coach	3
2012 • Wichita State • Round of 64 • Assistant Coach	1
CONFERENCE REGULAR SEASON TITLES	8
2018 • 2019 • 2020 • 2022 • WAC • Head Coach	4
2012 • 2014 • 2016 • 2017 • Missouri Valley • Assistant Coach	4
CONFERENCE TOURNAMENT TITLES	5
2018 • 2019 • 2022 • WAC • Head Coach	3
2014 • 2017 • Missouri Valley • Assistant Coach	2
CONFERENCE COACH OF THE YEAR	6
2018 • 2019 • 2020 • WAC • Head Coach	3
2012 • 2013 • 2014 • Missouri Valley • Assistant Coach	3
NIT	2
2011 • Wichita State • Champions • Assistant Coach	1

2010 • Wichita State • Round of 32 • Assistant Coach

MISSISSIPPI STATE

Chris Jans, one of the nation's premier bench bosses, moves into his third season as head coach of the Mississippi State men's basketball program in 2024-25

Over his first three seasons, Jans has guided the Bulldogs back to college basketball's biggest stage fueled by three NCAA Tournament appearances and a trio of 21-win campaigns. The last time State collected three consecutive NCAA Tournament trips was in 2002-03, 2003-04 and 2004-05.

Nationally, Jans is joined by Duke's Jon Scheyer and Rodney Terry of Texas as the only NCAA third-year coaches to secure three NCAA Tournament bids starting in 2022-23. He is one of seven coaches in SEC history to lead his squad to three straight NCAA bids over their first three seasons.

Breaking it down further, Jans is in the elite company of John Calipari (Kentucky • 2009-10, 2010-11, 2011-12), Bruce Pearl (Tennessee • 2005-06, 2006-07, 2007-08) and Tubby Smith (Kentucky • 1997-98, 1998-99, 1999-2000) as the only SEC coaches to secure at least 21 wins and a NCAA Tournament berth in each of their first three seasons.

Jans has amassed 63 victories at State, which is second among the six current SEC third-year coaches who have coached all three of their seasons inside the SEC. He is the only active SEC coach to post back-to-back-to-back 20+ win seasons with a trio of NCAA Tournament trips at their respective school during their first three seasons with Calipari in his first season at Arkansas and Eric Musselman now coaching at Southern Cal.

In 2023-24, State racked up a trio of Associated Press Top 10 wins for the third time in program history and for the first time since 2001-02. The Bulldogs defeated No. 5 Tennessee, the SEC regular season champion, in the regular season and at the SEC Tournament in addition to No. 8 Auburn.

As of 03/18/2025, Jans is ranked tied for sixth in winning percentage with Rick Pitino (St. John's) and Darian DeVries (West Virginia) among NCAA active coaches with a minimum of five seasons as a NCAA Division I head coach. His .713 winning percentage is behind only Mark Few (Gonzaga), Bill Self (Kansas), John Calipari (Arkansas), Brian Dutcher (San Diego State) and Randy Bennett (Saint Mary's).

During his 2022-23 opening act, Jans etched his name in elite company as he became the third coach to begin their first season with at least 11 straight victories in SEC basketball history. The list now includes Chris Beard (Ole Miss • 2023-24), Calipari (Kentucky • 2009-10) and Floyd Burdette (Alabama • 1946-47).

State climbed as high as No. 15 in the national rankings after an 11-0 start which matched the program's second-best start to a season. The Bulldogs were joined by 2022-23 national champion Connecticut in addition to Purdue and New Mexico as the nation's last four undefeated teams.

The Maroon and White captured signature wins over Marquette, the BIG EAST regular season and tournament champion. State finished the regular season as one of the nation's hottest teams winning eight of its last 11 games fueled by top 25 triumphs versus TCU and Texas A&M.

A proven leader and winner, Jans has built the foundation of his programs on a culture of accountability. His teams have racked up 20-plus victories on 13 occasions over his 14 seasons as a head coach at the NCAA Division I and NJCAA junior college ranks. The only time without 20-plus wins was his 2020-21 New Mexico State squad that played a 20-game schedule and zero home games.

Jans places an emphasis on player development. Tolu Smith III tucked away National Association of Basketball Coaches (NABC) All-District, and consensus All-SEC First-Team accolades in back-to-back seasons.

Josh Hubbard set not only the program's single-season freshmen scoring record but finished eighth overall with 598 points. He also drained a program single-season mark of 108 three-pointers. Hubbard was an All-SEC Second-Team performer and was the 2023-24 Bailey Howell Trophy winner awarded to the state of Mississippi's top collegiate player.

PREVIOUS NCAA DIVISION I HEAD COACHING STOPS

Jans ushered in an unprecedented run of success over a five-year run at New Mexico State where "The Man" guided the Aggies to a 122-32 record fueled by three NCAA Tournament trips.

New Mexico State pulled a patented 12-5 upset over Connecticut during the 2022 Big Dance in Buffalo, New York. Jans led the Aggies to the program's first win in the NCAA Tournament since 1993. In the Round of 32, the Aggies held No. 4 seed Arkansas to season lows in both points (53) and field-goal percentage (27.5).

Jans' program was the WAC's standard bearer from 2017-18 to 2021-22 racking up four regular season championships and three WAC Tournament titles. The Aggies were nearly unbeatable in the WAC and amassed a 64-13 record in conference games. The .831 clip was the second-highest conference winning percentage in the nation during the five-year span.

Jans, a three-time WAC Coach of the Year, hit the 25-plus wins plateau during each of his first three seasons at New Mexico State. He was one of eight active NCAA Division I head coaches to accomplish the feat. The prestigious list is headed by Few (Gonzaga), Self (Kansas) and Calipari (Kentucky)

The Aggies were showered with numerous awards. Jemerrio Jones was tabbed the 2017-18 WAC Player of the Year, and Teddy Allen captured the 2021-22 WAC Player of the Year. Allen had a performance for the ages with a 37-point performance during New Mexico State's 70-63 victory over the Huskies in the 2022 NCAA Tournament.

Jans coordinated one of the nation's best turnarounds in 2014-15 as the head man at Bowling Green. He took the Falcons program that lost 20 games in 2013-14 and guided it to a record-setting 21-12 overall mark in 2014-15.

With the 21 wins, Jans became the first head coach in Falcons history to lead the team to 20 wins or more in his first year at the helm. The 2014-15 campaign also saw Jans lead BGSU to its first national postseason tournament victory since 1975 when the Falcons defeated Saint Francis (Pa.) in the 2015 Collegeinsider.com Tournament (CIT).

The historic season was capped by Jans being chosen by his peers as the National Association of Basketball Coaches' (NABC) top first-year head coach with the 2015 Joe B. Hall National Coach of the Year award.

ABOUT COACH JANS

Jans was a three-year starter at Loras College (1987-91) located in Dubuque, lowa and was named a captain as a senior. He helped the Duhawks break 16 scoring records and two NCAA Division III records for three-point shooting.

A graduate of Loras College in 1991, Jans earned his bachelor's degrees in marketing and in finance. He and his wife Sheri have two kids, Nick and Maddie Gazda.



Claudell Harris Jr. G • 6-4 • 200 • SR Hahnville, LA



Kanye Clary G•5-11•190•JR Virginia Beach, VA



Riley Kugel G•6-5•210•JR Orlando, FL



KeShawn Murphy F•6-10•230•R JR Birmingham, AL



Cameron Matthews F•6-7•235•G SR Olive Branch, MS



Shawn Jones Jr. G•6-5•205•JR Houston, TX



Dellquan Warren G • 6-2 • 180 • FR Erie, PA




Jeremy Foumena C•6-11•250•R SO Montreal, Canada



Harrison Alexander G • 6-5 • 190 • R FR Madison, MS



Adrian Myers F•6-6•210•SO Stephens City, VA



EJ Paymon F•6-9•230•FR Raymond, MS



Josh Hubbard G•5-11•190•SO Madison, MS



Martavious Russell G • 6-3 • 190 • R SO Coker, AL



RJ Melendez F • 6-7 • 210 • SR Arecibo, Puerto Rico



Michael Nwoko C•6-10•245•SO Toronto, Canada



Gai Chol
C•7-0•245•S0
Juba, South Sudan



Trey Jackson III G • 6-2 • 200 • R SR Starkville, MS



Chris Jans Head Coach 3rd Season



George Brooks Assistant Coach 15th Season



David Anwar Assistant Coach 3rd Season



Patrice Days Assistant Coach 3rd Season



Scott Padgett Assistant Coach 3rd Season



Dillon Elder Assistant Coach 3rd Season



Jovan Austin Director of Recruiting



Doug Wagemester Associate AD Men's Basketball



Jordan Sperber Senior Director of Basketball Strategy



Joe Rogers Coordinator of Operations



Dominick Walker Strength & Conditioning



Andrew Kegley Athletic Trainer



Matt Dunaway Communications



Danny Manuel Graduate Assistant

2024-25 MISSISSIPPI STATE ROSTER

	- 4		9911	119		NOS I EN
	NO.	NAME	POS	HT.	WT.	CLEXP
	0	Claudell Harris Jr.	G	6-4	200	SrTR
	1	Kanye Clary	G	5-11	190	JrTR
	2	Riley Kugel	G	6-5	210	JrTR
	3	KeShawn Murphy	F	6-10	230	R Jr2L
	4	Cameron Matthews	F	6-7	235	G Sr4L
	5	Shawn Jones Jr.	G	6-5	205	Jr2L
	6	Dellquan Warren	G	6-2	180	FrHS
	7	Jeremy Foumena	C	6-11	250	R SoTR
	8	Harrison Alexander	G	6-5	190	R FrHS
	9	Adrian Myers	F	6-6	210	So1L
	11	EJ Paymon	F	6-9	230	FrHS
	12	Josh Hubbard	G	5-10	190	FrHS
	21	Martavious Russell	G	6-2	190	So1L
	22	RJ Melendez	F	6-7	210	SrTR
	23	Michael Nwoko	C	6-10	245	SoTR
	34	Gai Chol	C	7-0	245	So1L
	40	Trey Jackson III	G	6-2	200	R Sr-TR
П						

HOMETOWN [HIGH SCHOOL/PREVIOUS SCHOOL]

Hahnville, Louisiana [Hahnville HS/Boston College] Virginia Beach, Virginia [Massanutten Military Academy/Penn State] Orlando, Florida [Dr. Phillips HS/Florida] Birmingham, Alabama [Ramsay HS] Olive Branch, Mississippi [Olive Branch HS] Houston, Texas [Shadow Creek HS] Erie, Pennsylvania [Our Saviour Lutheran HS – New York] Montreal, Quebec • Canada [Orangeville Prep/Rhode Island] Madison, Mississippi [Madison-Ridgeland Academy] Stephens City, Virginia [Massanutten Military Academy] Raymond, Mississippi [Raymond HS] Madison, Mississippi [Madison-Ridgeland Academy] Coker, Alabama [Sipsey Valley HS] Arecibo, Puerto Rico [Central Pointe Christian Academy — Florida/Georgia] Toronto, Ontario • Canada [Prolific Prep - California/Miami] Juba, South Sudan [Greenforest Mccalep Christian Academy Georgia] Starkville, Mississippi [Starkville HS/Mississippi University for Women]

G Sr. – Graduate senior playing fifth season of college basketball using COVID year eligibility.

PRONUNCIATON GUIDE

GAI Chol Guy
Riley KUGEL KOO-gull
Michael NWOKO nuh-WOH-koh

Jeremy FOUMENA
KESHAWN Murphy
MARTAVIOUS Russell
MA

foo-ME-nah KEY-shawn MAR-tay-VEE-us

COACHES • SUPPORT STAFF

Head Coach: Chris Jans (Loras College • 1991 • 3rd)

Assistant Coach: George Brooks (Mississippi State • 1997 • 15th)

Assistant Coach: David Anwar (Fitchburg State • 1998 • 3rd)

Assistant Coach: Patrice Days (New Orleans • 2010 • 3rd • 1st as AC)

Assistant Coach: Scott Padgett (Kentucky • 1999 • 3rd • 1st as AC)

Assistant Coach: Dillon Elder (Texas A&M • 2019 • 3rd • 1st as AC)

Director of Recruiting: Jovan Austin (Texas A&M-Commerce • 2016 • 3rd)
Associate AD: Doug Wagemester (Loras College • 1990 • 1st)
Senior Director Basketball Strategy: Jordan Sperber (Villanova • 2014 • 1st)
Coordinator of Operations: Joe Rogers (Georgia • 2019 • 3rd)
Strength & Conditioning Coach: Dominick Walker (McMurry • 2013 • 3rd)
Athletic Trainer: Andrew Kegley (Bridgewater College • 2019 • 3rd)
Athletic Communications: Matt Dunaway (UCF • 2005 • 7th)
Graduate Assistant: Danny Manuel (Davis & Elkins College • 2010 • 2nd)
Graduate Assistant: Reagan Jordan (Mississippi State • 2024 • 1st)
Graduate Assistant: Tony Lewis Jr. (Texas A&M - Corpus Christi • 2020 • 1st)
Graduate Assistant: Vladimir Lukomski (Wilfrid Laurier • 2023 • 1st)
Graduate Assistant: Jayden Saddler (Southern • 2022 • 1st)

PRONUNCIATON GUIDE

David ANWAR ANN-wahr
PATRICE Days puh-TREECE (Like Rece Davis)
Vladimir LUKOMSKI loo-KOM-skee
Doug WAGEMESTER wag-UH-mess-ter