

# **2025 BASEBALL GAME NOTES**



Follow Bavior Baseball on Twitter, Instagram and Facebook: @BaviorBaseball

**GAME 12** 

## RV BAYLOR (8-3, 0-0 Big 12) • NR TARLETON (4-8, 0-0 WAC)

Tues. March 4 • 6:30 p.m. CT • Watch: ESPN+ • Listen: Kicker Country 1590 AM/99.3 FM Stats: BaylorStats.com
 Waco, Texas
 Baylor Ballpark (5,000)
 Social Media: @BaylorBaseball | #SicEm

## BAYLOR BEARS 8-3, 0-0 Big 12

Rankings: BA D1 NCBWA COACHES PG NR

NR Head Coach **Career Record Baylor Record** 

RV MR NR Mitch Thompson (Fort Hays St, 1988) 50-69 (3rd season) 50-69 (3rd season)

## TARLETON TEXANS 4-8, 0-0 WAC

Rankings:	BA	D1	NCBWA	COACHES	PG
-	NR	NR	NR	NR	NF
Head Coach			Fuller Sm	iith	
Career R	lecord		36-37 (2	nd season)	
TSU Record			36-37 (2nd season)		

## 2025 SCHEDULE/RESULTS

2023 366	IEDULE/NEJULIJ	
Date	Opponent	Time/Result
Feb. 14	Youngstown State	W, 10-3
Feb. 15 · DH 1	Youngstown State	W, 16-4 (7 inn.)
Feb. 15 · DH 2	Youngstown State	W, 12-4
Feb. 18	UTSA	W, 5-0
Feb. 21	Gonzaga	W, 4-0
Feb. 22	Gonzaga	W, 5·2
Feb. 23	Gonzaga	L, 7-8 (10 inn.)
Feb. 25	Stephen F. Austin	W, 9-4
Feb. 28	vs. No. 8 Oregon State #	L, 3-4
March 1	vs. Ohio State #	W, 8-6
March 2	vs. No. 25 Auburn #	L, 4-7
March 4	Tarleton	6:30 p.m.
March 7	Loyola Marymount	6:30 p.m.
March 8	Loyola Marymount	2 p.m.
March 9	Loyola Marymount	1 p.m.
March 11	Sam Houston	6:30 p.m.
March 14	at Kansas*	6 p.m.
March 15	at Kansas*	2 p.m.
March 16	at Kansas*	1 p.m.
March 18	at Texas State	6 p.m.
March 21	Kansas State*	6:30 p.m.
March 22	Kansas State*	2 p.m.
March 23	Kansas State*	1 p.m.
March 25	UT Arlington	6:30 p.m.
March 28	at Arizona*	8 p.m.
March 29	at Arizona*	8 p.m.
March 30	at Arizona*	2 p.m.
April 1	HCU	6:30 p.m.
April 4	Houston*	6:30 p.m.
April 5	Houston*	2 p.m.
April 6	Houston*	1 p.m.
April 8	Texas State	6:30 p.m.
April 11	at Texas Tech*	6:30 p.m.
April 12	at Texas Tech*	2 p.m.
April 12 April 13	at Texas Tech*	2 p.m. 1 p.m.
April 15	at UT Arlington	
April 17	Utah*	6 p.m.
April 18	Utah*	6:30 p.m. 6:30 p.m.
April 19	Utah*	0.30 p.m. 1 p.m.
April 22	HCU	6:30 p.m.
April 25	at TCU*	
April 26	at TCU*	6 p.m. 2 n.m
	at TCU*	2 p.m.
April 27 April 29	at Sam Houston	1 p.m.
	Arizona State*	6 p.m.
May 2	Arizona State*	6:30 p.m.
May 3	Arizona State*	2 p.m.
May 4	UTRGV	1 p.m.
May 6 May 0	Oklahoma State*	6:30 p.m.
May 9 May 10	Oklahoma State*	6:30 p.m.
May 10 May 11		2 p.m.
May 11	Oklahoma State*	1 p.m.
May 15 May 16	at UCF* at UCF*	5:30 p.m.
May 16 May 17		5:30 p.m.
May 17	at UCF* Big 12 Chempionship I	12 p.m.
May 21-24	Big 12 Championship !	TBD TBD
May 30-June 2	NCAA Regionals \$	
June 6-9	NCAA Super Regionals \$	TBD
June 12-23	NCAA College World Series \$	TBD
All times CT and s	subject to change   Home games in h	hlo

All times CT and subject to change | Home games in **bold** \* Big 12 Conference game

# Amegy Bank College Baseball Series (Arlington, Texas) Big 12 Championship (Arlington, Texas)

\$ NCAA Championships (Campus Sites | Omaha, Neb.)

#### **STORYLINES LEADING OFF**

· Baylor Baseball returns to the friendly confines of Baylor Ballpark on Tuesday, embarking on a five-game homestand ahead of Big 12 Conference play.

• The Bears welcome Tarleton on Tuesday night, then host Loyola Marymount for a three-game weekend series, and round out the stretch in Waco against Sam Houston on Tuesday, March 11.

• BU is coming off a 1-2 weekend at the Amegy Bank College Baseball Series, where the Bears went toe-to-toe with No. 8 Oregon State on Friday night, defeated a scrappy Ohio State ballclub on Saturday and fell short to No. 25 Auburn in Sunday's weekend finale despite a late comeback bid.

• Baylor is off to an 8-3 start to begin the season, marking the 12th time in the last 30 seasons (since 1995) that the team has won at least eight of its first 11 games to open the year -- 1998 (8-3), 2000 (9-2), 2001 (8-3), 2003 (8-3), 2006 (8-3), 2008 (10-1), 2009 (9-2), 2012 (8-3), 2017 (10-1), 2019 (9-2) and 2020 (8-3).

• Baylor returns 22 players from its 2024 roster, including six position player starters, and welcomes 18 newcomers.

• BU has 16 seniors on its 2025 roster, including six fifth-year players and three sixth-year players.

• The Bears are led by the outfield trio of seniors -- Enzo Apodaca, Ty Johnson and Wesley Jordan, who accounted for nearly 36% of the team's offense a year ago (176 of 491 hits)

 Baylor plays a combined 13 games against five NCAA Tournament teams in 2025 and will face 10 30-game winners, including two squads that won 40 or more games last season.

• 46% of the schedule features opponents that finished 2024 with a top-75 RPI.

#### SERIES HISTORY AGAINST TARLETON

Baylor leads the all-time series against Tarleton, 3-1.

- BU has won each of the last two meetings, including an 11-4 victory last season in Waco.
- The Bears are 2-1 against the Texans under third-year head coach Mitch Thompson.

#### **TUESDAY NIGHT LIGHTS**

- Baylor is 18-10 in midweek ballgames under third-year head coach Mitch Thompson.
- BU has won each of its last seven midweek contests dating back to the 2024 season.
- The Bears are 2-0 in midweek games so far in 2025 and 2-0 against other teams from the state of Texas in 2025.

#### **PROBABLE STARTERS**

• Tues. March 4 • 6:30 p.m. • LHP Carson Bailey (1-0, 0.00 ERA) vs. RHP Tyler Olson (0-0, 11.57 ERA)

#### **EARLY SEASON HIGHLIGHTS**

• Baylor completed its first Opening Weekend sweep since 2019, outscoring Youngstown State 38-11.

 The Bears posted back-to-back shutouts against UTSA and Gonzaga, the team's first consecutive shutouts since April 1-2, 2021.

• BU's bullpen has allowed just 15 earned runs across 48.1 innings of relief, good for a 2.79 ERA.

• Junior LHP Ethan Calder was named the Big 12 Co-Pitcher of the Week after his outstanding Opening Day start in which he struck out 13 batters in just five innings against Youngstown State.

The squad's 3.06 team ERA ranks 24th in the country.

• For the third week in a row, Baylor is currently receiving votes in the National Collegiate Baseball Writers Association (NCBWA) Top 25 poll. Baylor has not been ranked in a major poll since 2019.

#### **CONTROLLING THE RUNNING GAME**

Opponents have attempted to run just three times on Baylor pitchers and catchers, and have been caught stealing twice.

 Meanwhile, the Bears have already stolen 15 bases as a team offensively, over a third of the squad's entire 2024 output (39 stolen bases).

#### **BROADCAST INFORMATION**

 Tuesday night's game can be streamed on ESPN+, with Lincoln Rose and Baylor Athletics Hall of Famer Pat Combs on the call.

• Fans can also tune in to the home radio broadcast on Kicker Country 1590 AM/99.3 FM to hear Derek Smith and Tom Barfield call the action.



# GAME 12 - TARLETON 2025 QUICK FACTS

#### UNIVERSITY

• • • • • • • • • • • •		
Location:		Waco, Texas
Chartered:	1845, t	y Republic of Texas
Enrollment:		20,626
Conference:		Big 12
Colors:	Green (PMS 560)	& Gold (PMS 1235)
Nickname:		Bears
Mascot:	Indy & Be	lle (live Black Bears)
President:	Dr.	Linda A. Livingstone
Faculty Represe	ntative:	Carson Mencken
Director of Athl	etics:	Mack Rhoades
Sport Administr	ator:	Brent Ingram
Athletic Depart	nent Phone:	254.710.1234
Ticket Informati	ion Phone:	254.710.1000
Stadium (capaci	ty): Baylor E	Ballpark at Ferrell Field
		(5,000)
Largest Crowd:	5,911 (4/21	/12 vs. Texas A&M)
Dimensions:		330-400-330
Press Box Phon	e:	254.754.5546

**BASEBALL HISTORY** 1902 First Season: All-Time Record: 2,444-1,827-12 (.572) All-Time Big 12 Record: 369-351 (.513) **Overall Postseason Record:** 45-45 (.500) NCAA Regional Appearances: 21 NCAA Super Regional Appearances: 3 (1977, 1978, 2005) **CWS Appearances:** Last NCAA Appearance: 2019 (Los Angeles Regional) Conference Titles: 5 (1923, 1966, 2000, 2005, 2012) Conf. Tournament Titles: 4 (1977, 1978, 1993, 2018)

#### **2024 REVIEW**

2024 Overall Record:	22-31
2024 Big 12 Record (Finish):	10-20 (11th)
2024 Final Rankings:	NR/NR/NR/NR/NR
2024 Postseason:	N/A

#### **2025 PREVIEW**

Returning/Lost:	22/18
Position Starters Returning/Lost:	6/3
Starting Pitchers Returning/Lost:	1/2
Newcomers:	18

#### **COACHING STAFF**

Head Coach: Mitch Thompson	(Fort Hays State, 1988)				
Record at Baylor:	50-69 (3rd season)				
Division I Career Record:	50-69 (3rd season)				
Overall Career Record:	422-207-1 (12th season)				
Assistant Coaches:					
Zach Dillon (3rd season; Baylo	r, 2005)				
Sean Snedeker (1st season; Texas A&M, 1990)					
Jim Blair (3rd season; Baylor, 2000)					
Director of Operations: Darin Thomas					
Director of Player Development: Brian Furlong					
Associate Director of Ath. Performance: Daniel Darcy					
Athletics Trainer:	Josh Barnhill				
Team Chaplains: Bob Jo	hns; Byron Weathersbee				
Baseball Office Phone:	254.710.3029				
Baseball Office Fax:	254.710.3008				

ATHLETICS	COMMUNIC	ATIONS

Baseball Contact:	Max Calderone
Cell Phone:	254-265-1639
E-mail:	Max Calderone@Baylor.edu
BAC Office:	1500 S. University Parks Dr.
	Waco, TX 76706
Athletics Website:	www.BaylorBears.com
Social Media:	@BaylorBaseball

#### HEALTH CAMP

- After suffering eight season-ending injuries in 2024 and having 17 players miss at least one game due to injury, the Bears are healthy entering the 2025 season.
- Fifth-year senior Hunter Simmons returns after suffering a gruesome lower leg injury in 2024. The former outfielder is expected to see time as a first baseman and designated hitter in 2025.
- After playing just one game in 2024, redshirt sophomore Gavin Brzozowski is back for BU and figures to see time at first base and in the outfield this season.
- Senior infielder Will Pendergrass is fully healthy entering his fifth season of collegiate baseball after suffering back-to-back season-ending injuries in 2023 and 2024.

• The Bears also return former Wichita State transfer Jack Little, who suffered a preseason injury and did not play in 2024.

#### **PRESEASON PRAISE**

• Senior outfielder Wesley Jordan was Baylor's lone representative named to the Preseason All-Big 12 Team. In a vote by the league's head coaches, Jordan was tabbed as the designated hitter on the 20-man team.

Two other Bears were tabbed to Perfect Game's list of top-75 players in their class, including fifth-year senior outfielder Enzo Apodaca (#56 Senior) and true freshman right-handed pitcher Brayden Bergman (#42 Freshman).
 Apodaca and Jordan were also each named to the Bobby Bragan National Collegiate Slugger Award Watch List, which

honors the nation's top collegiate hitter on the basis of on-field performance, academic strength and personal integrity.

#### **TOP-TIER TRIO**

Baylor is one of just three Big 12 schools (ARIZ, BYU) to return each of its top-three hitters from the 2024 season.
The Bears are led by the senior outfield trio of Enzo Apodaca (.333, 6 HR, 42 RBI), Ty Johnson (.313, 2 HR, 20 RBI) and Wesley Jordan (.331, 9 HR, 32 RBI), who combined to account for nearly 36% of the team's offense in 2024 (176 of 491 hits).

#### YOU GO, WE GO, 'ZO!

• In 2024, Enzo Apodaca served as a true tablesetter for the Bears, hitting in the leadoff spot in 37 of BU's 53 games.

- Apodaca either scored a run or drove in a run in 60 of the 108 times (56%) he reached base last season.
- In the 159 innings that Baylor scored a run in 2024, Apodaca reached base in 76 of them (48%).
- Apodaca ranked as the toughest Big 12 hitter to strike out, fanning once every 11.1 at-bats in 2024.

#### **ON-BASE MACHINE**

• Senior OF Wesley Jordan's 38-game on-base streak was snapped Friday (Feb. 21) against Gonzaga.

• Jordan's streak was the second-longest by a Bear in the StatCrew Era (since 2003), trailing only David Murphy's modern-era record of 42 straight in 2003.

#### **CALLING ON CALDER**

• Ethan Calder picked up Big 12 Co-Pitcher of the Week honors after his outstanding Opening Day start, in which he tossed five innings and allowed just one run on two hits and a walk, while striking out 13.

• His 13 strikeouts were the most by a Bear on Opening Day since at least 2003, and the most by a Bear in any start since Logan Verrett fanned 14 on March 11, 2011, in a complete game against Louisiana Tech.

- Calder followed up his Opening Day brilliance with seven shutout innings against Gonzaga, tying a career-high.
- A 2024 All-Big 12 honorable mention selection, Calder returned the second-lowest ERA among any returning qualified pitchers in the Big 12 (min. 1 IP/GP) after sporting a 3.23 ERA a year ago.

• A versatile weapon out of the bullpen in 2024, Calder racked up two scoreless streaks of six outings each last season and worked nine outings of at least two innings.

• He posted an impressive 41 strikeouts to just 12 walks (3.42 SO:BB ratio), just nearly cracking Baylor's all-time leaderboard for single-season strikeout to walk ratio.

• The junior southpaw slides into BU's Friday night starting role after making three starts last season (1-1, 4.70 ERA in 15.1 IP as a starter in 2024).

#### **BALES JOINS THE BEARS**

• Sixth-year senior left-handed pitcher Bryson Bales joins Baylor for his final year of eligibility after a stellar summer in the Cape Cod League, where he was a league champion with the Harwich Mariners and posted a 2.95 ERA with 21 strikeouts in 21.1 innings pitched.

• Bales comes to Waco after pitching two seasons at Division III Hendrix College in Conway, Ark., where he compiled a 3.96 ERA across 77.1 innings in two seasons. He went 5-2 across 15 career starts with 88 strikeouts and 41 walks with the Warriors.

• He punched out eight batters in four innings in his Baylor debut, including each of the first seven hitters he faced.

#### **GRANDPA STASIO**

• Fifth-year senior righty Cole Stasio returns from a season-ending injury and has earned the Sunday starter spot in Baylor's weekend rotation.

• Though Stasio struggled in three short appearances in 2024, he has been one of the more reliable relievers of the Thompson era with 33 appearances and 44.1 IP across 2022 and 2023.

• Stasio owns a career 4-2 record with one save and has struck out 36 batters and walked 25 in 47.1 career innings entering the 2025 season.

#### 2025 BAYLOR BASEBALL GAME NOTES NEW IMPACT ARMS

• Three of BU's junior college additions were selected among the Top Impact JUCO Transfer pitchers this preseason in RHP Lucas Davenport (#45, D1Baseball), LHP Caleb Jameson (#10, D1Baseball; #22, Prep Baseball) and LHP Stefan Stahl (#8, D1Baseball; #18 Prep Baseball).

• Davenport brings a championship pedigree after serving as the staff ace for Blinn College, the 2024 junior college national champions. He posted a 3.75 ERA and 10-2 record across 16 starts and 103.1 innings pitched with 86 strikeouts and 23 walks.

• Jameson went 3-0 with a 1.59 ERA in 17 innings as a sophomore at Paris JC and was named a 2023 Texas-New Mexico JUCO All-Star.

• Stahl went a perfect 5-0 with 99 strikeouts across 67 innings in two seasons at Waco's McLennan CC.

#### **A STABLE OF SOUTHPAWS**

The Bears have seven left-handed pitchers on their 2025 roster, a drastic increase from carrying just one in 2023.
Ethan Calder, who began his career as a walk-on outfielder, headlines the stable of lefties. A 2024 honorable

mention All-Big 12 selection as a relief pitcher, Calder will slide into the Bears' rotation to start the 2025 campaign.
Also returning are sophomores Mason Green (15 appearances, 8 starts, 40.0 IP) and RJ Ruais (22 appearances, 2 starts, 34.2 IP), who were among BU's most used arms in 2024.

 BU added junior college transfers in junior Caleb Jameson (Paris JC) and junior Stefan Stahl (McLennan CC), as well as sixth-year senior Bryson Bales, a Division I bounceback from Hendrix College who began his career at Louisiana Tech.
 Talented freshman Carson Bailey rounds out the left-handed portion of Baylor's pitching staff.

#### THE RIGHT SIDE, WHERE OLD MEETS NEW

• All six of the returning right-handed arms on the Baylor pitching staff are seniors, including three fifth-years (Drew Leach, Andrew Petrowski, Cole Stasio) and two sixth-years (Gabe Craig, Patrick Hail). Will Glatch is the lone "traditional" senior right-hander returning to the roster.

• Seven newcomers make up the remainder of the RHPs, including four freshmen (Cayden Baker, Brayden Bergman, Camden Clewett, Jack Hickerson), two junior college transfers (Lucas Davenport, Grayson Murry) and one transfer portal addition (Caleb Bunch).

#### **BEARS IN THE BIGS**

• Baylor Baseball saw five of its alumni compete in Major League Baseball in 2024 -- Cody Bradford (TEX), Shea Langeliers (ATH), Nick Loftin (KC), Max Muncy (LAD) and Davis Wendzel (CIN), who debuted with the Texas Rangers.

- Muncy became the first Bear in program history to win two World Series titles.
- There have now been 48 Bears all-time that have reached the big leagues.

#### **SNED EFFECT**

• Baylor introduced Sean Snedeker as the program's new pitching coach on June 12, 2024. A 31-year coaching veteran, "Sned" brings 18 years of experience as a collegiate pitching coach to Waco after spending the last seven seasons at Lamar. Prior to his time with the Cardinals, Snedeker made stops at Oral Roberts (2013-17) and Duke (2007-12) after a 13-year career in professional baseball.

• During his time at the college level, Snedeker has produced 39 MLB draft picks, six All-Americans, five conference pitchers of the year and 29 all-conference selections.

• At each of his three previous collegiate stops, Snedeker has led a pitching staff to a top-10 ERA ranking nationally, including Lamar in 2024 (3.74, 2nd) and 2023 (3.96, 6th), Oral Roberts in 2017 (3.06, 6th) and Duke in 2008 (3.71, 6th).

#### THE DREAM TEAM

Head coach Mitch Thompson has assembled an all-star cast of assistant coaches and support staff members, bringing home former Baylor greats Zach Dillon and Jim Blair, as well as familiar faces in Darin Thomas and Brian Furlong.
Dillon, a 2005 Baylor graduate, was hired as Thompson's hitting coach and recruiting coordinator. The starting catcher on the Bears' '05 College World Series team, Dillon later served as the volunteer assistant coach for BU in 2012. As a player, he was an integral part of three NCAA Tournament squads, two NCAA Super Regionals, and the CWS berth in 2005. He was a two-time All-Big 12 selection and was named the 2006 Big 12 Player of the Year, as well as a semifinalist for the Johnny Bench Award.

• Blair, a member of Thompson's first recruiting class at Baylor, is a 2000 Baylor graduate who owns the program's longest hitting streak, a 31-game stretch that lasted over parts of two seasons.

• Thomas, the director of baseball operations, served as the head coach at UT Arlington for the last 15 years before joining his longtime friend, Mitch Thompson, in Waco. He won over 400 games as the Mavericks' head man.

• Furlong, the director of player development, is a longtime friend of Zach Dillon and teamed up with the Bears after four seasons as the pitching coach at Xavier.

#### 2025 RECORD BY UNIFORM

• White - 3-0	<ul> <li>White Pinstripes - 2-1</li> </ul>	<ul> <li>Gray Pinstripes - 0-1</li> </ul>
• Green - 2-0	• Gold - 1-1	

#### **2025 RECORD BY DAY OF THE WEEK**

<ul> <li>Tuesday - 2-0</li> </ul>	<ul> <li>Wednesday - 0-0</li> </ul>	<ul> <li>Thursday - 0-0</li> </ul>
<ul> <li>Friday - 2-1</li> </ul>	<ul> <li>Saturday - 3-0</li> </ul>	<ul> <li>Sunday - 1-2</li> </ul>



#### THE THOMPSON FILE PERSONAL

Honotova: Goodland, Kan. College: Fort Hays State, 1988; Mississippi State, 1991 Family: Wife - Amber; Daughters - Mary Conley, Caroline

#### **COACHING EXPERIENCE**

1990 - Mississippi State, graduate assistant 1991 - Radford, assistant coach 1992-1993 - Mississippi State, assistant coach 1994 - Auburn, assistant coach 1995-2009 - Baylor, assistant coach 2010-2012 - Baylor, assistant head coach 2014-2022 - McLennan CC, head coach 2023-present - Baylor, head coach

#### **BY THE NUMBERS**

#### POSTSEASON EXPERIENCE

- 17 · NCAA Regionals
- 3 · NCAA Super Regionals
- 3 College World Series Appearances
- 8 NJCAA Region Tournaments
- 2 NJCAA Super Regionals
- 4 NJCAA World Series Appearances
- 1 NJCAA World Series Championship (2021)
- WHILE AT BAYLOR
- 3 Big 12 Championships
- 12 NCAA Regional Appearances
- 3 NCAA Super Regional Appearances
- 1 NCAA College World Series (2005)
- 10 40-Win Seasons
- 101 All-Conference Honorees
- 16 · All-Americans
- 13 Freshman All-Americans
- 73 MLB Draftees/Signees

#### THE THOMPSON WORKSHEET

SCHOOL	OVERALL	CONF.
McLennan CC	32-27	17-15
McLennan CC	41-20	19-13
McLennan CC	45-12	25-7
McLennan CC	52-13	26-6
McLennan CC	44-15	25-7
McLennan CC	42-17	24-8
McLennan CC	19-5	5-1
McLennan CC	47-16	27-7
McLennan CC	50-13-1	28-4
Baylor	20-35	6-18
Baylor	22-31	10-20
Baylor	8-3	0-0
12 Seasons	422-207-1	212-106
9 Seasons	372-138-1	196-68
3rd Season	50-69	16-38
3rd Season	50-69	16-38
	McLennan CC McLennan CC McLennan CC McLennan CC McLennan CC McLennan CC McLennan CC McLennan CC McLennan CC Baylor Baylor Baylor 12 Seasons 9 Seasons 3rd Season	McLennan CC         32-27           McLennan CC         41-20           McLennan CC         45-12           McLennan CC         52-13           McLennan CC         42-17           McLennan CC         42-17           McLennan CC         42-17           McLennan CC         19-5           McLennan CC         50-13-1           Baylor         20-35           Baylor         8-3           12 Seasons         422-207-1           9 Seasons         372-138-1           3rd Season         50-69

## **GAME 12 - TABLETON**

**TEAM HONORS** 

No. 12 in Preseason D1Baseball Big 12 Poll No. 13 in Preseason Big 12 Coaches Poll

## INDIVIDUAL SEASON HONORS

ENZO APODACA, OF Bobby Bragan National Collegiate Slugger Award Watch List Preseason - #56 Senior (Perfect Game)

**BRAYDEN BERGMAN, RHP** Preseason - #42 Freshman (Perfect Game)

ETHAN CALDER, LHP Feb. 17 - Big 12 Co-Pitcher of the Week

LUCAS DAVENPORT, RHP Preseason - #45 Impact JUCO Pitcher Transfer (D1Baseball)

**CALEB JAMESON, LHP** Preseason - #10 Impact JUCO Pitcher Transfer (D1Baseball) Preseason #22 Top JUCO Transfer (Prep Baseball)

WESLEY JORDAN OF

Bobby Bragan National Collegiate Slugger Award Watch List Preseason - All-Big 12 DH (Coaches Poll)

STEFAN STAHL, LHP Preseason - #8 Impact JUCO Pitcher Transfer (D1Baseball) Preseason - #18 Top JUCO Transfer (Prep Baseball)

## ROSTER BREAKDOWN

#### **BY YEAR**

Senior (16) - Enzo Apodaca, Bryson Bales, Caleb Bunch, Cortlan Castle, Gabe Craig, Will Glatch, Patrick Hail, Ty Johnson, Wesley Jordan, Tyriq Kemp, Drew Leach, Will Pendergrass, Andrew Petrowski, Hunter Simmons, Will Pehoetgrass, Anderwerter Versik, Hanter Sminners, Cole Stasio, Hunter Teplanszky Junior (5) - Caleb Bergman, Gavin Brzozowski, Ethan Calder, Jake Kolkhorst, Grayson Murry, Stefan Stahl Sophomore (9) - Gavin Brzozowski, Brayden Buchanan, Lucas Davenport, Mason Green, Caleb Jameson, JJ Kennett, Jack Little, RJ Ruais, Travis Sanders Freshman (11) - Carson Bailey, Cayden Baker, Brayden Bergman, Brytton Clements, Camden Clewett, Jack Hickerson, Samuel Jenkins, Pearson Riebock, Hunter Snow, Brett White, John Youens

## **BY EXPERIENCE AT BAYLOR**

5th Year (1) - Cole Stasio 4th Year (2) - Cortlan Castle, Drew Leach 3rd Year (8) - Caleb Bergman, Gavin Brzozowski, Ethan Calder, Gabe Craig, Will Pendergrass, Andrew Petrowski, Hunter Simmons, Hunter Teplanszky 2nd Year (11) - Enzo Apodaca, Brayden Buchanan, Will Glatch, Mason Green, Patrick Hail, Ty Johnson, Wesley Jordan, Tyriq Kemp, Jack Little, RJ Ruais, John Youens 1st Year (19) - Carson Bailey, Cayden Baker, Bryson Bales, Brayden Bergman, Caleb Bunch, Brytton Clements, Camden Clewett, Lucas Davenport, Jack Hickerson, Caleb Jameson, Samuel Jenkins, JJ Kennett, Jake Kolkhorst, Grayson Murry, Pearson Riebock, Travis Sanders, Stefan Stahl, Hunter Snow. Brett White.

#### **BY HOMETOWN**

Texas (34) - Carson Bailey, Bryson Bales, Brayden Bergman, Caleb Bergman, Gavin Brzozowski, Brayden Buchanan, Caleb Bunch, Ethan Calder, Cortlan Castle, Brytton Clements, Camden Clewett, Gabe Craig, Lucas Davenport, Will Glatch, Mason Green, Patrick Hail, Jack Hickerson, Caleb Jameson, Samuel Jenkins, Ty Johnson, Wesley Jordan, Jake Kolkhorst, Drew Leach, Jack Little, Grayson Murry, Will Pendergrass, Andrew Petrowski, Pearson Riebock, RJ Ruais, Travis Sanders, Hunter Simmons, Stefan Stahl, Hunter Teplanszky, John Youens

Arizona (1) - Enzo Apodaca Florida (1) · Cole Stasio Indiana (1) - Hunter Snow lowa (1) - Brett White Louisiana (1) - JJ Kennett Mississippi (1) - Cayden Baker The Netherlands (1) - Tyriq Kemp

#### **COACHING DUTIES**

**DUGOUT** - Head Coach Mitch Thompson **3RD BASE** - Assistant Coach Jim Blair **1ST BASE** - Assistant Coach Zach Dillon PITCHING COACH - Assistant Coach Sean Snedeker

#### 2025 NUMEDICAL DOCTED

<u>202</u>	<u>5 NUMERICAL I</u>	ROSTER					
No.	Name	Pos.	B/T	Ht.	Wt.	YR-Exp at BU.	Hometown/Previous School
1	Hunter Teplanszky	INF	S/R	6-3	188	SR-3rd Year	Flower Mound, Texas/Marcus HS/TCU
2	Gavin Brzozowski	1B/0F	L/L	6-1	198	R-SO-3rd Year	Mansfield, Texas/Mansfield HS/Northeast Texas CC
3	Enzo Apodaca	OF	L/L	5-9	194	R-SR-2nd Year	Scottsdale, Ariz./Chaparral HS/Gonzaga
4	JJ Kennett	C	R/R	5-10	174	SO-1st Year	Mandeville, La./Ridge Point [Texas] HS/Dallas Baptist
5	Pearson Riebock	INF	L/R	6-0	181	FR-1st Year	Rockwall, Texas/Rockwall HS
6	Travis Sanders	INF	R/R	6-1	186	R-SO-1st Year	Copperas Cove, Texas/Copperas Cove HS/Texas Tech
9	Hunter Simmons	1B/0F	R/R	5-11	229	R-SR-3rd Year	Mansfield, Texas/Mansfield HS/Howard College
10	Brayden Bergman	RHP	R/R	6-1	200	FR-1st Year	Parker, Texas/Plano East HS
11	Will Pendergrass	INF	R/R	6-2	211	R-SR-3rd Year	Missouri City, Texas/Ridge Point HS/Cisco CC
12	Mason Green	LHP	R/L	6-2	218	SO-2nd Year	Cypress, Texas/Cy Woods HS
13	Tyriq Kemp	INF	L/R	5-7	156	SR-2nd Year	Rotterdam, The Netherlands/Western Oklahoma CC
14	Samuel Jenkins	OF	L/R	6-2	220	FR-1st Year	Dallas, Texas/Trinity Christian Academy
15	Brayden Buchanan	C	R/R	6-1	229	SO-2nd Year	Austin, Texas/Vandegrift HS
16	Hunter Snow	OF	L/R	6-2	204	FR-1st Year	Carmel, Ind./Carmel HS
18	Andrew Petrowski	RHP	R/R	6-1	223	R-SR-3rd Year	San Antonio, Texas/Clark HS/San Jacinto CC
19	Cortlan Castle	C	R/R	5-11	200	SR-4th Year	Woodway, Texas/Midway HS
20	Brytton Clements	INF	R/R	6-1	185	FR-1st Year	Laredo, Texas/Alexander HS
22	Jack Little	INF	R/R	6-1	211	R-SO-2nd Year	Katy, Texas/Obra D. Tompkins HS/Wichita State
23	Ty Johnson	OF	L/R	6-0	188	SR-2nd Year	Flower Mound, Texas/Marcus HS/McLennan CC
26	Jack Hickerson	RHP	R/R	6-3	179	FR-1st Year	Corinth, Texas/Guyer HS
28	Brett White	INF	L/R	6-1	210	FR-1st Year	North Liberty, Iowa/Solon HS
29	Carson Bailey	LHP	R/L	6-3	202	FR-1st Year	Richardson, Texas/J.J. Pearce HS
30	Gabe Craig	RHP	R/R	6-5	209	R-SR-3rd Year	Tyler, Texas/Grace Community HS/Tyler JC
32	Caleb Bergman	OF	R/R	5-9	171	JR-3rd Year	Parker, Texas/Plano East HS
33	Wesley Jordan	OF	R/R	6-3	222	SR-2nd Year	Highland Village, Texas/Marcus HS/Navarro College
34	Caleb Jameson	LHP	L/L	6-1	184	R-SO-1st Year	Paris, Texas/Prairiland HS/Paris JC
36	Ethan Calder	LHP	L/L	5-11	191	JR-3rd Year	Austin, Texas/Lake Travis HS
37	Cayden Baker	RHP	L/R	6-0	211	FR-1st Year	Olive Branch, Miss./Lewisburg HS
38	Bryson Bales	LHP	L/L	6-3	227	R-SR-1st Year	Round Rock, Texas/Cedar Ridge HS/Hendrix College
42	Camden Clewett	RHP/UT	R/R	5-11	226	FR-1st Year	Montgomery, Texas/Montgomery HS
44	Will Glatch	RHP	R/R	6-2	214	SR-2nd Year	Frisco, Texas/Liberty HS/McLennan CC
45	John Youens	1B	L/L	6-2	204	R-FR-2nd Year	Waco, Texas/Bosqueville HS
46	Grayson Murry	RHP	S/R	6-5	219	JR-1st Year	Tyler, Texas/Brook Hill HS/Tyler JC
48	Lucas Davenport	RHP	R/R	6-6	231	R-SO-1st Year	Prosper, Texas/Prosper HS/Blinn College
49	Stefan Stahl	LHP	L/L	6-2	192	JR-1st Year	Richardson, Texas/J.J. Pearce HS/McLennan CC
50	Patrick Hail	RHP	R/R	6-6	250	R-SR-2nd Year	Arlington, Texas/Arlington Martin HS/Lamar
51	Cole Stasio	RHP	R/R	6-5	219	R-SR-5th Year	Davie, Fla./American Heritage HS
52	Caleb Bunch	RHP	R/R	6-6	213	SR-1st Year	Keller, Texas/Covenant Christian Academy/Northwestern St.
54	Drew Leach	RHP	R/R	6-3	239	R-SR-4th Year	Houston, Texas/Strake Jesuit College Prep/Alvin CC
63	Jake Kolkhorst	RHP	R/R	6-2	200	R-JR-1st Year	Brenham, Texas/Brenham HS/Blinn College
89	RJ Ruais	LHP/UT	L/L	6-2	212	SO-2nd Year	Celina, Texas/Celina HS

## **COACHING STAFF:**

Head Coach:	25 Mitch Thompson (Fort Hays State, 1988; 3rd Season)
Hitting Coach:	21 Zach Dillon (Baylor, 2005; 3rd Season)
Pitching Coach:	55 Sean Snedeker (Texas A&M, 1990; 1st Season)
Assistant Coach:	40 Jim Blair (Baylor, 2000; 3rd Season)
Dir. of Operations:	Darin Thomas (Oklahoma Christian, 1989; 3rd Season)
Dir. of Player Development:	Brian Furlong (Iowa, 2007; 3rd Season)
Assoc. Dir. of Ath. Performance	: Daniel Darcy (Canisius, 2008; 1st Season)
Athletic Trainer:	Josh Barnhill (Texas State, 2017; 5th Season)

## **PRONUNCIATIONS:**

Enzo APODACA	AH-poh-DAH-cuh	Andrew PETROWSKI	Puh-TROW-skee
Gavin BRZOZOWSKI	Briz-AH-skee	Pearson RIEBOCK	REE-bock
Ethan CALDER	CALL-der	RJ <b>RUAIS</b>	ROO-ay
BRYTTON Clements	BRY-ton	STEFAN STAHL	Stuh-FAHN Stall
TYRIQ Kemp	Ty-REEK	Cole STASIO	STAZ-ee-oh
JJ KENNETT	KEN-it	Hunter TEPLANSZKY	Tuh-PLAN-ski
Jake KOLKHORST	KOLK-horst	John YOUENS	YOU-ens

ear	Mandeville, La./Ridge Point [Texas] HS/Dallas Baptist
ear	Rockwall, Texas/Rockwall HS
Year	Copperas Cove, Texas/Copperas Cove HS/Texas Tech
Year	Mansfield, Texas/Mansfield HS/Howard College
ear	Parker, Texas/Plano East HS
Year	Missouri City, Texas/Ridge Point HS/Cisco CC
ear	Cypress, Texas/Cy Woods HS
ear	Rotterdam, The Netherlands/Western Oklahoma CC
ear	Dallas, Texas/Trinity Christian Academy
ear	Austin, Texas/Vandegrift HS
ear	Carmel, Ind./Carmel HS
Year	San Antonio, Texas/Clark HS/San Jacinto CC
ear	Woodway, Texas/Midway HS
ear	Laredo, Texas/Alexander HS
Year	Katy, Texas/Obra D. Tompkins HS/Wichita State
ear	Flower Mound, Texas/Marcus HS/McLennan CC
ear	Corinth, Texas/Guyer HS
ear	North Liberty, Iowa/Solon HS
ear	Richardson, Texas/J.J. Pearce HS
Year	Tyler, Texas/Grace Community HS/Tyler JC
ear	Parker, Texas/Plano East HS
ear	Highland Village, Texas/Marcus HS/Navarro College
Year	Paris, Texas/Prairiland HS/Paris JC
ear	Austin, Texas/Lake Travis HS
ear	Olive Branch, Miss./Lewisburg HS
Year	Round Rock, Texas/Cedar Ridge HS/Hendrix College
ear	Montgomery, Texas/Montgomery HS
ear	Frisco, Texas/Liberty HS/McLennan CC
Year	Waco, Texas/Bosqueville HS
ear	Tyler, Texas/Brook Hill HS/Tyler JC
Year	Prosper, Texas/Prosper HS/Blinn College
ear	Richardson, Texas/J.J. Pearce HS/McLennan CC
Year	Arlington, Texas/Arlington Martin HS/Lamar
Year	Davie, Fla./American Heritage HS
ear	Keller, Texas/Covenant Christian Academy/Northwestern St.
Year	Houston, Texas/Strake Jesuit College Prep/Alvin CC
Year	Brenham, Texas/Brenham HS/Blinn College

SITUATION         2025         THOMPSO ERA           Overall         8-3         50-69           Conference         0-0         16-38           Non-conference         8-3         34-31           Home games         7-1         41-36           Road games         0-0         8-28           Neutral site         1-2         1-5           Day games         7-2         24-38           Night games         1-1         26-31           vs. LHSP         2-1         10-22           vs. RHSP         6-2         40-47           1-run games         0-2         7-11           2-run games         1-0         9-11           5 + run games         5-0         25-33           Extra innings         0-1         4-5           Shutouts         2-0         3-3           Scoring 0-2 runs         0-0         0-24           Scoring 10-4 runs         3-0         21-0           Opponent scoring 0-2 runs         3-0         14-2           Opponent scoring 0-2 runs         3-0         14-2           Opponent scoring 0-2 runs         0-0         1-29           Scoring 10+ runs         0-0         1-	BAYLOR'S RECORD WHEN			
Overall         8-3         50-69           Conference         0-0         16-38           Non-conference         8-3         34-31           Home games         7-1         41-36           Road games         0-0         8-28           Neutral site         1-2         1-5           Day games         7-2         24-38           Night games         1-1         26-31           vs. LHSP         2-1         10-22           vs. RHSP         6-2         40-47           1-run games         1-0         9-11           2-run games         1-0         9-11           5-run games         1-0         9-11           5-run games         0-2         7-11           2-run games         1-0         9-11           5-run games         0-1         4-5           Shutouts         2-0         3-3           Scoring 0-2 runs         0-0         0-24           Scoring 10-runs         0-0         0-24           Scoring 10+runs         3-0         21-0           Opponent scoring 0-2 runs         3-0         14-2           Opponent scoring 3-5 runs         4-1         24-11	N			
Conference         0.0         16.38           Non-conference         8.3         34.31           Home games         7.1         41.36           Road games         0.0         8.28           Neutral site         1.2         1.5           Day games         7.2         24.38           Night games         1.1         26.31           vs. LHSP         2.1         10.22           vs. RHSP         6.2         40.47           1-run games         0.0         9.11           5-r run games         1.0         9.11           5-r run games         5.0         25.33           Extra innings         0.1         4.5           Shutouts         2.0         3.3           Scoring 0.2 runs         0.0         0.24           Scoring 3.5 runs         3.2         11.31           Scoring 0.9 runs         2.1         18.14           Scoring 10+ runs         3.0         14.2           Opponent scoring 0.5 runs         4.1         24.11           Opponent scoring 10+ runs         0.0         1.29           Scored in 1st inning         0.1         1.4.36           Scores first         0.2 <t< td=""><td></td></t<>				
Non-conference         8-3         34-31           Home games         7.1         41-36           Road games         0.0         8-28           Neutral site         1-2         1-5           Day games         7-2         24-38           Night games         1-1         26-31           Night games         1-1         26-32           vs. IHSP         2-1         10-22           vs. RHSP         6-2         40-47           1-run games         0.2         7-11           2-run games         1-0         9-11           5+ run games         5-0         25-33           Extra innings         0-1         4-5           Shutouts         2.0         3-3           Scoring 0-2 runs         0-0         0-24           Scoring 10-2 runs         3-0         21-0           Opponent scoring 0-2 runs         3-0         21-0           Opponent scoring 3-5 runs         4-1         24-11           Opponent scoring 3-5 runs         4-1         24-11           Opponent scoring 10+ runs         0-0         1-29           Scored in 1st inning         0-1         1-29           Scored in 1st inning         <				
Home games       7.1       41.36         Road games       0.0       8-28         Neutral site       1-2       1-5         Day games       7.2       24.38         Night games       1.1       26.31         vs. LHSP       2.1       10-22         vs. RHSP       6-2       40.47         1-run games       0.2       7.11         2-run games       1.0       9.11         5 + run games       5.0       25.33         Extra innings       0.1       4.5         Shutouts       2.0       3.3         Scoring 0-2 runs       0.0       0.24         Scoring 3-5 runs       3.2       11.31         Scoring 0-9 runs       2.1       18-14         Scoring 10+ runs       3.0       21-0         Opponent scoring 0-2 runs       3.0       14-2         Opponent scoring 0-2 runs       3.0       14-2         Opponent scoring 0-2 runs       0.0       124         Scoring 10+ runs       0.0       1-29         Scored in 1st inning       0.1       14.20         Opponent scores first       0.2       19-51         Leading after 6       0.1       3-10				
Road games         0.0         8-28           Neutral site         1-2         1-5           Day games         7-2         24-38           Night games         1.1         26-31           vs. LHSP         2.1         10-22           vs. RHSP         6-2         40-47           1-run games         0.2         7-11           2-run games         1.0         9-11           5+ run games         5.0         25-33           Extra innings         0.1         4-5           Shutouts         2.0         3-3           Scoring 0-2 runs         0.0         0-24           Scoring 3-5 runs         3-2         11-31           Scoring 10-4 runs         3-0         21-0           Opponent scoring 0-2 runs         3-0         14-2           Opponent scoring 0-2 runs         3-0         14-2           Opponent scoring 0-3 runs         1.2         11-27           Opponent scoring 0-4 runs         0-0         1-29           Scored in 1st inning         0-1         1-29           Scores first         0-2         19-51           Leading after 6         8-0         42-3           Trailing after 7				
Neutral site         1-2         1-5           Day games         7-2         24-38           Night games         1-1         26-31           vs. LHSP         2-1         10-22           vs. RHSP         6-2         40-47           1-run games         1-0         9-11           2-run games         1-0         9-11           5-run games         5-0         25-33           Extra innings         0-1         4-5           Shutouts         2-0         3-3           Scoring 0-2 runs         0-0         0-24           Scoring 3-5 runs         3-2         11-31           Scoring 10-4 runs         3-0         21-0           Opponent scoring 0-2 runs         3-0         14-2           Opponent scoring 0-2 runs         3-0         14-2           Opponent scoring 0-4 runs         0-0         1-29           Scored in 1st inning         0-1         1-27           Opponent scoring 10+ runs         0-0         1-29           Scored in 1st inning         0-1         14-36           Scores first         0-2         15-56           Tied after 6         0-1         3-10           Leading after 7				
Day games         7-2         24-38           Night games         1-1         26-31           vs. LHSP         2-1         10-22           vs. RHSP         6-2         40-47           1-run games         1-0         9-11           5-run games         1-0         9-11           5+run games         5-0         25-33           Extra innings         0-1         4-5           Shutouts         2-0         3-3           Scoring 0-2 runs         0-0         0-24           Scoring 3-5 runs         3-2         11-31           Scoring 6-9 runs         2-1         18-14           Scoring 10+ runs         3-0         21-0           Opponent scoring 0-2 runs         3-0         14-2           Opponent scoring 0-2 runs         3-0         14-2           Opponent scoring 10+ runs         0-0         1-29           Scored in 1st inning         0-1         129           Scores first         0-2         14-36           Scores first         0-2         15-56           Tied after 6         0-1         3-10           Leading after 7         7-0         44-3           Trailing after 7         0-2				
Night games       1.1       26.31         vs. LHSP       2.1       10.22         vs. RHSP       6-2       40.47         1-run games       1.0       9.11         5-run games       5.0       25.33         Extra innings       0.1       4-5         Shutouts       2.0       3.3         Scoring 0-2 runs       0.0       0.24         Scoring 3-5 runs       3.2       11.31         Scoring 6-9 runs       2.1       18.14         Scoring 10+ runs       3.0       21-0         Opponent scoring 0-2 runs       3.0       14-2         Opponent scoring 0-2 runs       3.0       14-2         Opponent scoring 10+ runs       0.0       1-24         Scored in 1st inning       4.1       27.16         Opponent scores in 1st inning       0.1       14-36         Scores first       0.2       19-51         Leading after 6       8-0       42-3         Trailing after 7       7.0       44-3         Trailing after 7       0.2       4-57         Tied after 7       0.1       1-6         Leading after 7       0.2       3-57         Tied after 7       0.1				
ws. LHSP       2.1       10.22         vs. RHSP       6.2       40.47         1-run games       1.0       9.11         2-run games       1.0       9.11         5+run games       5.0       25.33         Extra innings       0.1       4.5         Shutouts       2.0       3.3         Scoring 0-2 runs       0.0       0.24         Scoring 3-5 runs       3.2       11.31         Scoring 6-9 runs       2.1       18.14         Scoring 10+ runs       3.0       14-2         Opponent scoring 3-5 runs       4.1       24.11         Opponent scoring 6-9 runs       1.2       11.27         Opponent scoring 10+ runs       0-0       1.29         Scored in 1st inning       4.1       27.16         Opponent scores in 1st inning       0.1       14.36         Scores first       8-0       42.3         Trailing after 6       0.2       5.56         Tied after 7       0.2       4.57         Tied after 7       0.1       1.6         Leading after 7       0.2       3.57         Tied after 8       0.0       2.3         Hit 0 homers       4.0 <t< td=""><td></td></t<>				
vs. RHSP         6-2         40.47           1-run games         0-2         7-11           2-run games         1-0         9-11           5+ run games         5-0         25-33           Extra innings         0-1         4-5           Shutouts         2-0         3-3           Scoring 0-2 runs         0-0         0-24           Scoring 3-5 runs         3-2         1-31           Scoring 6-9 runs         2-1         18-14           Scoring 10+ runs         3-0         21-0           Opponent scoring 0-2 runs         3-0         14-2           Opponent scoring 3-5 runs         4-1         24-11           Opponent scoring 10+ runs         0-0         1-29           Scored in 1st inning         4-1         27-16           Opponent scores in 1st inning         0-1         14-36           Scores first         8-0         42-3           Trailing after 6         0-2         5-56           Tied after 7         7-0         44-3           Trailing after 7         0-2         4-57           Tied after 8         0-0         2-3           Hit 0 homers         4-0         2-36           Hit 1 hom				
1-run games         0-2         7-11           2-run games         1-0         9-11           5+run games         5-0         25-33           Extra innings         0-1         4-5           Shutouts         2-0         3-3           Scoring 0-2 runs         0-0         0-24           Scoring 3-5 runs         3-2         11-31           Scoring 6-9 runs         2-1         18-14           Scoring 10+ runs         3-0         21-0           Opponent scoring 0-2 runs         3-0         14-2           Opponent scoring 3-5 runs         4-1         24-11           Opponent scoring 10+ runs         0-0         1-29           Scored in 1st inning         4-1         27-16           Opponent scores in 1st inning         0-1         14-36           Scores first         8-1         31-18           Opponent scores first         0-2         5-56           Trailing after 6         8-0         42-3           Trailing after 7         7-0         44-3           Trailing after 7         0-2         4-57           Tied after 7         0-1         1-6           Leading after 7         0-2         3-57				
2-run games       1-0       9-11         5+ run games       5-0       25-33         Extra innings       0-1       4-5         Shutouts       2-0       3-3         Scoring 0-2 runs       0-0       0-24         Scoring 3-5 runs       3-2       11-31         Scoring 6-9 runs       2-1       18-14         Scoring 10+ runs       3-0       21-0         Opponent scoring 0-2 runs       3-0       14-2         Opponent scoring 0-2 runs       0-0       1-29         Scored in 1st inning       4-1       27-16         Opponent scores first       0-2       19-51         Leading after 6       8-0       42-3         Trailing after 7       7-0       44-3         Trailing after 7       0-2       4-57         Tied after 7       0-1       1-6         Leading after 8       0-2       3-57 <t< td=""><td></td></t<>				
5 + run games         5-0         25-33           Extra innings         0-1         4-5           Shutouts         2-0         3-3           Scoring 0-2 runs         0-0         0-24           Scoring 3-5 runs         3-2         11-31           Scoring 6-9 runs         2-1         18-14           Scoring 10 + runs         3-0         21-0           Opponent scoring 0-2 runs         3-0         14-2           Opponent scoring 10 + runs         0-0         1-29           Scored in 1st inning         4-1         27-16           Opponent scores first         0-2         19-51           Leading after 6         8-0         42-3           Trailing after 7         7-0         44-3           Trailing after 7         0-2         4-57           Tied after 7         0-1         1-6           Leading after 8         7-1         44-3           Trailing after 8         0-2         3				
Extra innings       0.1       4.5         Shutouts       2.0       3.3         Scoring 0.2 runs       0.0       0.24         Scoring 3.5 runs       3.2       11.31         Scoring 6.9 runs       2.1       18.14         Scoring 10 + runs       3.0       14.2         Opponent scoring 0.2 runs       3.0       14.2         Opponent scoring 0.5 runs       4.1       24.11         Opponent scoring 10 + runs       0.0       1.29         Scored in 1st inning       4.1       27.16         Opponent scores in 1st inning       0.1       14.36         Scores first       0.2       19.51         Leading after 6       8.0       42.3         Trailing after 6       0.2       5.56         Tied after 7       0.2       4.57         Tied after 7       0.1       1.6         Leading after 7       0.2       3.57         Tied after 8       0.2				
Shutouts         2-0         3-3           Scoring 0-2 runs         0-0         0-24           Scoring 3-5 runs         3-2         11-31           Scoring 6-9 runs         2-1         18-14           Scoring 10+ runs         3-0         21-0           Opponent scoring 0-2 runs         3-0         14-2           Opponent scoring 0-2 runs         3-0         14-2           Opponent scoring 0-4 runs         0-0         1-29           Scored in 1st inning         4-1         27-16           Opponent scores in 1st inning         0-1         14-36           Scores first         0-2         19-51           Leading after 6         8-0         42-3           Trailing after 6         0-2         5-56           Tied after 7         0-1         1-6           Leading after 7         0-2         4-57           Tied after 7         0-1         1-6           Leading after 8         7-1         44-3           Trailing after 7         0-2         3-57           Tied after 8         0-0         2-3           Hit 0 homers         4-0         23-36           Hit 1 homer         2-2         13-26				
Scoring 0-2 runs         0-0         0-24           Scoring 3-5 runs         3-2         11-31           Scoring 6-9 runs         2-1         18-14           Scoring 10 + runs         3-0         21-0           Opponent scoring 0-2 runs         3-0         14-2           Opponent scoring 3-5 runs         4-1         24-11           Opponent scoring 6-9 runs         1-2         11-27           Opponent scoring 10+ runs         0-0         1-29           Scored in 1st inning         4-1         27-16           Opponent scores in 1st inning         0-1         14-36           Scores first         0-2         19-51           Leading after 6         8-0         42-3           Trailing after 6         0-2         5-56           Tied after 7         0-1         1-6           Leading after 7         0-2         4-57           Tied after 7         0-1         1-6           Leading after 8         7-1         44-3           Trailing after 7         0-2         3-57           Tied after 8         0-0         2-3           Hit 0 homers         4-0         23-36           Hit 1 homer         2-2         13-26 </td <td></td>				
Scoring 3-5 runs         3-2         11-31           Scoring 6-9 runs         2-1         18-14           Scoring 10+ runs         3-0         21-0           Opponent scoring 0-2 runs         3-0         14-2           Opponent scoring 3-5 runs         4-1         24-11           Opponent scoring 6-9 runs         1-2         11-27           Opponent scoring 10+ runs         0-0         1-29           Scored in 1st inning         4-1         27-16           Opponent scores in 1st inning         0-1         14-36           Scores first         0-2         19-51           Leading after 6         8-0         42-3           Trailing after 6         0-2         5-56           Tied after 7         0-1         1-6           Leading after 7         0-2         4-57           Tied after 7         0-1         1-6           Leading after 8         7-1         44-3           Trailing after 7         0-2         3-57           Tied after 8         0-0         2-3           Hit 0 homers         4-0         23-36           Hit 1 homer         2-2         13-26           Hit 2 + homers         2-0         14-7				
Scoring 6-9 runs         2-1         18-14           Scoring 10 + runs         3-0         21-0           Opponent scoring 0-2 runs         3-0         14-2           Opponent scoring 3-5 runs         4-1         24-11           Opponent scoring 6-9 runs         1-2         11-27           Opponent scoring 10 + runs         0-0         1-29           Scored in 1st inning         4-1         27-16           Opponent scores in 1st inning         0-1         14-36           Scores first         0-2         19-51           Leading after 6         8-0         42-3           Trailing after 6         0-2         5-56           Tied after 7         0-2         4-57           Tied after 7         0-1         1-6           Leading after 7         0-2         4-57           Tied after 7         0-1         1-6           Leading after 8         0-1         3-10           Leading after 8         0-1         3-57           Tied after 8         0-0         2-3           Hit 0 homers         4-0         23-36           Hit 1 homer         2-2         13-26           Hit 2 + homers         2-0         14-7				
Scoring 6-9 runs         2-1         18-14           Scoring 10 + runs         3-0         21-0           Opponent scoring 0-2 runs         3-0         14-2           Opponent scoring 3-5 runs         4-1         24-11           Opponent scoring 6-9 runs         1-2         11-27           Opponent scoring 10 + runs         0-0         1-29           Scored in 1st inning         4-1         27-16           Opponent scores in 1st inning         0-1         14-36           Scores first         0-2         19-51           Leading after 6         8-0         42-3           Trailing after 6         0-2         5-56           Tied after 7         0-2         4-57           Tied after 7         0-1         1-6           Leading after 7         0-2         4-57           Tied after 7         0-1         1-6           Leading after 8         0-1         3-10           Leading after 8         0-2         3-57           Tied after 8         0-0         2-3           Hit 0 homers         4-0         23-36           Hit 1 homer         2-2         13-26           Hit 2 + homers         2-1         14-7				
Scoring 10 + runs         3-0         21-0           Opponent scoring 0-2 runs Opponent scoring 3-5 runs         3-0         14-2           Opponent scoring 6-9 runs Opponent scoring 10 + runs         1-2         11-27           Opponent scoring 10 + runs         0-0         1-29           Scored in 1st inning Opponent scores in 1st inning Scores first         4-1         27-16           Opponent scores in 1st inning Opponent scores first         0-1         14-36           Scores first         0-2         19-51           Leading after 6         8-0         42-3           Trailing after 6         0-2         5-56           Tied after 7         7-0         44-3           Trailing after 7         0-2         4-57           Tied after 7         0-1         1-6           Leading after 8         7-1         44-3           Trailing after 8         0-2         3-57           Tied after 7         0-1         1-6           Leading after 8         7-1         44-3           Trailing after 8         0-2         3-57           Tied after 7         0-1         1-6           Leading after 8         0-0         2-3           Hit 0 homers         2-0         3-57 <td></td>				
Opponent scoring 3-5 runs         4-1         24-11           Opponent scoring 6-9 runs         1-2         11-27           Opponent scoring 10+ runs         0-0         1-29           Scored in 1st inning         4-1         27-16           Opponent scores in 1st inning         0-1         14-36           Scores first         0-2         19-51           Leading after 6         8-0         42-3           Trailing after 6         0-2         5-56           Tied after 6         0-1         3-10           Leading after 7         7-0         44-3           Trailing after 7         0-2         4-57           Tied after 7         0-1         1-6           Leading after 7         0-1         1-6           Leading after 8         0-2         3-57           Tied after 7         0-1         1-6           Leading after 8         0-2         3-57           Tied after 8         0-0         2-3           Hit 0 homers         4-0         23-36           Hit 1 homer         2-2         13-26           Hit 2 + homers         1-0         7-30           Opponent hits 1 homer         2-3         11-17				
Opponent scoring 3-5 runs         4-1         24-11           Opponent scoring 6-9 runs         1-2         11-27           Opponent scoring 10+ runs         0-0         1-29           Scored in 1st inning         4-1         27-16           Opponent scores in 1st inning         0-1         14-36           Scores first         0-2         19-51           Leading after 6         8-0         42-3           Trailing after 6         0-2         5-56           Tied after 6         0-1         3-10           Leading after 7         7-0         44-3           Trailing after 7         0-2         4-57           Tied after 7         0-1         1-6           Leading after 7         0-1         1-6           Leading after 8         0-2         3-57           Tied after 7         0-1         1-6           Leading after 8         0-2         3-57           Tied after 8         0-0         2-3           Hit 0 homers         4-0         23-36           Hit 1 homer         2-2         13-26           Hit 2 + homers         1-0         7-30           Opponent hits 1 homer         2-3         11-17				
Opponent scoring 6-9 runs Opponent scoring 10 + runs         1-2         11-27           Opponent scoring 10 + runs         0-0         1-29           Scored in 1st inning Opponent scores in 1st inning Scores first         4-1         27-16           Opponent scores in 1st inning Opponent scores first         0-1         14-36           Scores first         0-2         19-51           Leading after 6         8-0         42-3           Trailing after 6         0-2         5-56           Tied after 6         0-1         3-10           Leading after 7         7-0         44-3           Trailing after 7         0-2         4-57           Tied after 7         0-1         1-6           Leading after 8         7-1         44-3           Trailing after 8         0-2         3-57           Tied after 8         0-0         2-3           Hit 0 homers         4-0         23-36           Hit 1 homer         2-2         13-26           Hit 2 + homers         5-0         32-22           Opponent hits 1 homer         2-3         11-17           Opponent hits 2 + homers         1-0         7-30           Made 1 error         3-1         15-30				
Opponent scoring 10 + runs         0-0         1-29           Scored in 1st inning Opponent scores in 1st inning Scores first         4-1         27-16           Opponent scores in 1st inning Opponent scores first         0-1         14-36           Scores first         0-2         19-51           Leading after 6         8-0         42-3           Trailing after 6         0-2         5-56           Tied after 6         0-1         3-10           Leading after 7         7-0         44-3           Trailing after 7         0-2         4-57           Tied after 7         0-1         1-6           Leading after 8         7-1         44-3           Trailing after 7         0-2         3-57           Tied after 8         0-2         3-57           Tied after 8         0-0         2-3           Hit 0 homers         4-0         23-36           Hit 1 homer         2-2         13-26           Hit 2 + homers         5-0         32-22           Opponent hits 0 homers         5-0         32-22           Opponent hits 1 homer         2-3         11-17           Opponent hits 2 + homers         1-0         7-30           Made 1 error				
Scored in 1st inning         4-1         27-16           Opponent scores in 1st inning         0-1         14-36           Scores first         0-2         19-51           Leading after 6         8-0         42-3           Trailing after 6         0-2         5-56           Tied after 6         0-1         3-10           Leading after 7         7-0         44-3           Trailing after 7         0-2         4-57           Tied after 7         0-1         1-6           Leading after 7         0-2         3-57           Tied after 7         0-1         1-6           Leading after 8         7-1         44-3           Trailing after 7         0-2         3-57           Tied after 8         0-2         3-57           Tied after 8         0-0         2-3           Hit 0 homers         4-0         23-36           Hit 1 homer         2-2         13-26           Hit 2 + homers         5-0         32-22           Opponent hits 0 homers         5-0         32-22           Opponent hits 1 homer         2-3         11-17           Opponent hits 2 + homers         1-0         7-30           Made				
Opponent scores in 1st inning Scores first         0.1         14.36           Scores first         8.1         31.18           Opponent scores first         0.2         19.51           Leading after 6         8.0         42.3           Trailing after 6         0.2         5.56           Tied after 6         0.1         3.10           Leading after 7         7.0         44.3           Trailing after 7         0.2         4.57           Tied after 7         0.1         1.6           Leading after 7         0.2         3.57           Tied after 8         7.1         44.3           Trailing after 8         0.2         3.57           Tied after 8         0.0         2.3           Hit 0 homers         4.0         23.36           Hit 1 homer         2.2         13.26           Hit 2 + homers         2.1         14.7           Opponent hits 0 homers         5.0         32.22           Opponent hits 1 homer         2.3         11.17           Opponent hits 2 + homers         1.0         7.30           Made 0 errors         2.2         17.21           Made 1 error         3.1         15.30				
Scores first         8.1         31.18           Opponent scores first         0-2         19-51           Leading after 6         0-2         5-56           Trailing after 6         0-2         5-56           Tied after 6         0-1         3-10           Leading after 7         7.0         44-3           Trailing after 7         0-2         4-57           Tied after 7         0-1         1-6           Leading after 7         0-1         1-6           Leading after 8         7-1         44-3           Trailing after 7         0-2         3-57           Tied after 8         0-0         2-3           Hit 0 homers         4-0         23-36           Hit 1 homer         2-2         13-26           Hit 2 + homers         2-1         14-7           Opponent hits 0 homers         5-0         32-22           Opponent hits 1 homer         2-3         11-17           Opponent hits 2 + homers         1-0         7-30           Made 0 errors         2-2         17-21           Made 1 error         3-1         15-30           Opponent made 0 errors         2-0         14-31				
Scores first         8-1         31-18           Opponent scores first         0-2         19-51           Leading after 6         8-0         42-3           Trailing after 6         0-2         5-56           Tied after 6         0-1         3-10           Leading after 7         7-0         44-3           Trailing after 7         0-2         4-57           Tied after 7         0-1         1-6           Leading after 7         0-2         3-57           Tied after 8         7-1         44-3           Trailing after 7         0-2         3-57           Tied after 8         0-2         3-57           Tied after 8         0-0         2-3           Hit 0 homers         4-0         23-36           Hit 1 homer         2-2         13-26           Hit 2 + homers         2-1         14-7           Opponent hits 0 homers         5-0         32-22           Opponent hits 1 homer         2-3         11-17           Opponent hits 2 + homers         1-0         7-30           Made 0 errors         2-2         17-21           Made 1 error         3-1         15-30           Opponent made 0 errors				
Opponent scores first         0-2         19-51           Leading after 6         8-0         42-3           Trailing after 6         0-2         5-56           Tied after 6         0-1         3-10           Leading after 7         7-0         44-3           Trailing after 7         0-2         4-57           Tied after 7         0-1         1-6           Leading after 7         0-1         1-6           Leading after 7         0-1         1-6           Leading after 8         7-1         44-3           Trailing after 7         0-1         1-6           Leading after 8         0-2         3-57           Tied after 8         0-0         2-3           Hit 0 homers         4-0         23-36           Hit 1 homer         2-2         13-26           Hit 2 + homers         2-1         14-7           Opponent hits 0 homers         5-0         32-22           Opponent hits 1 homer         2-3         11-17           Opponent hits 2 + homers         1-0         7-30           Made 0 errors         2-2         17-21           Made 1 error         3-1         15-30           Opponent made 0 e				
Trailing after 6       0.2       5-56         Tied after 6       0.1       3-10         Leading after 7       7.0       44.3         Trailing after 7       0.2       4-57         Tied after 7       0.1       1-6         Leading after 7       0.1       1-6         Leading after 7       0.1       1-6         Leading after 8       7.1       44.3         Trailing after 8       0.2       3-57         Tied after 8       0.0       2-3         Hit 0 homers       4-0       23-36         Hit 1 homer       2.2       13-26         Hit 2 + homers       5-0       32-22         Opponent hits 0 homers       5-0       32-22         Opponent hits 1 homer       2-3       11-17         Opponent hits 2 + homers       1-0       7-30         Made 0 errors       2-2       17-21         Made 1 error       3-0       18-18         Made 2 + errors       3-1       15-30         Opponent made 0 errors       2-0       14-31				
Trailing after 6       0-2       5-56         Tied after 6       0-1       3-10         Leading after 7       7-0       44-3         Trailing after 7       0-2       4-57         Tied after 7       0-1       1-6         Leading after 7       0-1       1-6         Leading after 8       7-1       44-3         Trailing after 7       0-1       1-6         Leading after 8       0-2       3-57         Tied after 8       0-0       2-3         Hit 0 homers       4-0       23-36         Hit 1 homer       2-2       13-26         Hit 2 + homers       5-0       32-22         Opponent hits 0 homers       5-0       32-22         Opponent hits 1 homer       2-3       11-17         Opponent hits 2 + homers       1-0       7-30         Made 0 errors       2-2       17-21         Made 1 error       3-0       18-18         Made 2 + errors       3-1       15-30         Opponent made 0 errors       2-0       14-31				
Tied after 6       0.1       3-10         Leading after 7       7-0       44-3         Trailing after 7       0-2       4-57         Tied after 7       0-1       1-6         Leading after 8       7-1       44-3         Trailing after 7       0-1       1-6         Leading after 8       7-1       44-3         Trailing after 8       0-2       3-57         Tied after 8       0-0       2-3         Hit 0 homers       4-0       23-36         Hit 1 homer       2-2       13-26         Hit 2 + homers       2-1       14-7         Opponent hits 0 homers       5-0       32-22         Opponent hits 1 homer       2-3       11-17         Opponent hits 2 + homers       1-0       7-30         Made 0 errors       2-2       17-21         Made 1 error       3-0       18-18         Made 2 + errors       3-1       15-30         Opponent made 0 errors       2-0       14-31				
Trailing after 7       0.2       4-57         Tied after 7       0.1       1-6         Leading after 8       7-1       44-3         Trailing after 8       0-2       3-57         Tied after 8       0-0       2-3         Hit 0 homers       4-0       23-36         Hit 1 homer       2-2       13-26         Hit 2 + homers       2-1       14-7         Opponent hits 0 homers       5-0       32-22         Opponent hits 1 homer       2-3       11-17         Opponent hits 2 + homers       1-0       7-30         Made 0 errors       2-2       17-21         Made 1 error       3-0       18-18         Made 2 + errors       3-1       15-30         Opponent made 0 errors       2-0       14-31				
Trailing after 7       0.2       4-57         Tied after 7       0.1       1-6         Leading after 8       7-1       44-3         Trailing after 8       0-2       3-57         Tied after 8       0-0       2-3         Hit 0 homers       4-0       23-36         Hit 1 homer       2-2       13-26         Hit 2 + homers       2-1       14-7         Opponent hits 0 homers       5-0       32-22         Opponent hits 1 homer       2-3       11-17         Opponent hits 2 + homers       1-0       7-30         Made 0 errors       2-2       17-21         Made 1 error       3-0       18-18         Made 2 + errors       3-1       15-30         Opponent made 0 errors       2-0       14-31				
Tied after 7       0.1       1-6         Leading after 8       7-1       44.3         Trailing after 8       0-2       3-57         Tied after 8       0-0       2.3         Hit 0 homers       4-0       23.36         Hit 1 homer       2.2       13.26         Hit 2 + homers       2.1       14-7         Opponent hits 0 homers       5-0       32-22         Opponent hits 1 homer       2-3       11-17         Opponent hits 2 + homers       1-0       7-30         Made 0 errors       2-2       17-21         Made 1 error       3-0       18-18         Made 2 + errors       3-1       15-30         Opponent made 0 errors       2-0       14-31				
Trailing after 8       0-2       3-57         Tied after 8       0-0       2-3         Hit 0 homers       4-0       23-36         Hit 1 homer       2-2       13-26         Hit 2 + homers       2-1       14-7         Opponent hits 0 homers       5-0       32-22         Opponent hits 1 homer       2-3       11-17         Opponent hits 2 + homers       1-0       7-30         Made 0 errors       2-2       17-21         Made 1 error       3-0       18-18         Made 2 + errors       3-1       15-30         Opponent made 0 errors       2-0       14-31				
Trailing after 8       0-2       3-57         Tied after 8       0-0       2-3         Hit 0 homers       4-0       23-36         Hit 1 homer       2-2       13-26         Hit 2 + homers       2-1       14-7         Opponent hits 0 homers       5-0       32-22         Opponent hits 1 homer       2-3       11-17         Opponent hits 2 + homers       1-0       7-30         Made 0 errors       2-2       17-21         Made 1 error       3-0       18-18         Made 2 + errors       3-1       15-30         Opponent made 0 errors       2-0       14-31				
Tied after 8         0-0         2-3           Hit 0 homers         4-0         23-36           Hit 1 homer         2-2         13-26           Hit 2+ homers         2-1         14-7           Opponent hits 0 homers         5-0         32-22           Opponent hits 1 homer         2-3         11-17           Opponent hits 2+ homers         1-0         7-30           Made 0 errors         2-2         17-21           Made 1 error         3-0         18-18           Made 2+ errors         3-1         15-30           Opponent made 0 errors         2-0         14-31				
Hit 0 homers         4-0         23-36           Hit 1 homer         2-2         13-26           Hit 2 + homers         2-1         14-7           Opponent hits 0 homers         5-0         32-22           Opponent hits 1 homer         2-3         11-17           Opponent hits 2 + homers         1-0         7-30           Made 0 errors         2-2         17-21           Made 1 error         3-0         18-18           Made 2 + errors         3-1         15-30           Opponent made 0 errors         2-0         14-31				
Hit 1 homer       2.2       13.26         Hit 2 + homers       2.1       14.7         Opponent hits 0 homers       5.0       32.22         Opponent hits 1 homer       2.3       11.17         Opponent hits 2 + homers       1.0       7.30         Made 0 errors       2.2       17.21         Made 1 error       3.0       18.18         Made 2 + errors       3.1       15.30         Opponent made 0 errors       2.0       14.31				
Hit 2+ homers       2-1       14-7         Opponent hits 0 homers       5-0       32-22         Opponent hits 1 homer       2-3       11-17         Opponent hits 2+ homers       1-0       7-30         Made 0 errors       2-2       17-21         Made 1 error       3-0       18-18         Made 2+ errors       3-1       15-30         Opponent made 0 errors       2-0       14-31				
Opponent hits 0 homers         5-0         32-22           Opponent hits 1 homer         2-3         11-17           Opponent hits 2+ homers         1-0         7-30           Made 0 errors         2-2         17-21           Made 1 error         3-0         18-18           Made 2+ errors         3-1         15-30           Opponent made 0 errors         2-0         14-31				
Opponent hits 1 homer         2-3         11-17           Opponent hits 2 + homers         1-0         7-30           Made 0 errors         2-2         17-21           Made 1 error         3-0         18-18           Made 2 + errors         3-1         15-30           Opponent made 0 errors         2-0         14-31				
Opponent hits 2+ homers         1-0         7-30           Made 0 errors         2-2         17-21           Made 1 error         3-0         18-18           Made 2+ errors         3-1         15-30           Opponent made 0 errors         2-0         14-31				
Made 0 errors         2-2         17-21           Made 1 error         3-0         18-18           Made 2 + errors         3-1         15-30           Opponent made 0 errors         2-0         14-31				
Made 1 error         3-0         18-18           Made 2 + errors         3-1         15-30           Opponent made 0 errors         2-0         14-31				
Made 1 error         3-0         18-18           Made 2 + errors         3-1         15-30           Opponent made 0 errors         2-0         14-31				
Made 2+ errors         3-1         15-30           Opponent made 0 errors         2-0         14-31				
••				
••				
Opponent made 1 error 1-2 10-25				
Opponent made 2 + errors 5-1 26-13				
Out-hit opponent 8-0 40-8				
Out-hit by opponent 0-3 7-58				
Hits are tied 0-0 3-3				
2025 SCORE BY INNINGS				
1 2 3 4 5 6 7 8 9 EX	тот			
Baylor 8 7 8 15 6 16 8 13 2 0	83			
Opponent 2 4 3 10 6 4 2 5 5 1	42			

INHERITED RUNNERS			
PITCHER	INHERITED	SCORED	
Carson Bailey	0	0	
Caleb Bunch	5	0	
Camden Clewett	0	0	
Gabe Craig	0	0	
Lucas Davenport	0	0	
Will Glatch	4	1	
Patrick Hail	0	0	
Caleb Jameson	2	1	
Drew Leach	0	0	
Grayson Murry	1	1	
Andrew Petrowski	1	0	
RJ Ruais	1	1	
Stefan Stahl	1	0	
TOTAL	15	4	

## **2025 SAVES**

PITCHER (No	).) vs.	IP (H, R-ER, BB, SO)
Caleb Bunch (1)	Youngstown St. (2/14	4) 3.0 (6, 2-2, 0, 0)
Will Glatch (1)	Youngstown St. (2/15	-1)1.2 (0, 0-0, 1, 1)
Stefan Stahl (1)	Gonzaga (2/21)	2.0 (0, 0-0, 0, 1)
Gabe Craig (1)	Gonzaga (2/22)	1.0 (0, 0-0, 1, 0)
Gabe Craig (2)	vs. Ohio State (3/1)	) 1.0 (0, 0-0, 0, 0)

## STARTS OF 5+ IP & 3 ER OR LESS

PITCHER	vs.	IP (H, R·ER, BB, SO)
Ethan Calder (1)	Youngstown St. (2/14	4) 5.0 (2, 1-1, 1, 13)
Ethan Calder (2)	Gonzaga (2/21)	7.0 (4, 0-0, 0, 2)*
Carson Bailey (1)	SFA (2/25)	5.0 (3, 4-0, 0, 7)
Bryson Bales (1)	vs. Ohio State (3/1)	5.0 (3, 1-1, 2, 3)

\*Quality Start

## MISCELLANEOUS STATISTICS Current Streak ..... Lost 1

Current Home Streak	Won 1
Current Road/Neutral Streak	Lost 1
Current Nonconference Streak	Lost 1
Current Conference Streak	Lost 1
Last Win March 1, 2025, vs. Ohio St	ate (8-6)
Last Home Win Feb. 25, 2025, vs. 5	SFA (9-4)
Last Away Win April 16, 2024, at UT Arling	ton (3-1)
Last Loss March 2, 2025, vs. Aub	urn (4-7)
Last Home Loss Feb. 22, 2025, vs. Gonzaga (7-8,	, 10 inn.)
Last Away Loss May 11, 2024, at #17 OU (7-1)	9, 7 inn.)

## GAME 12 · TARLETON

HITTING ST	'REAKS*	
Player	Longest	Current
Caleb Bergman		4*
Hunter Simmons	6	4
Tyriq Kemp	7	2
JJ Kennett	2	2
Jack Little	4	3
Pearson Riebock	3	2
Travis Sanders	2	2
Enzo Apodaca	8	1
Wesley Jordan	4	1
Ty Johnson	3	
Gavin Brzozowski	2	
Cortlan Castle	1	
Will Pendergrass	1	
Hunter Teplanszky	1	

## \*Dates back to 2024 season

REACHED B	BASE STRE	AKS*
Player	Longest	Current
Hunter Simmons	11	18**
Tyriq Kemp	10	10
Jack Little	6	6
Cortlan Castle	5	5
Caleb Bergman		4*
Travis Sanders	3	3
Brayden Buchanan		2*
JJ Kennett	2	2
Pearson Riebock	3	2
Hunter Teplanszky	2	2
Enzo Apodaca	9	1
Gavin Brzozowski	2	1
Wesley Jordan	4	1
Will Pendergrass	1	1
Ty Johnson	8	

\*Dates back to 2024 season

**Dates back to 2	023 season
-------------------	------------

MULTI-HIT	GAN	AES				
Player	2	3	4	5+	Total	
Jack Little	4	2			6	
Tyriq Kemp	4	1			5	
Wesley Jordan	1	4			5	
Hunter Simmons	2	2			4	
Ty Johnson	4				4	
Enzo Apodaca	1	1			2	
JJ Kennett	1	1			2	
Pearson Riebock	2				2	

MULTI-RBI	GAN	ЛES			
Player	2	3	4	5+	Total
Wesley Jordan	3		1		4
Enzo Apodaca	1	2			3
Hunter Simmons	3				3
Ty Johnson	1		1		2
JJ Kennett		2			2
Jack Little	1	1			2
Pearson Riebock	1				1
Hunter Teplanszky	1				1

**@BAYLORBASEBALL** 

	· TARLETON	UEEEWGN	/F PASIT								
ATE	OPPONENT	P	<u>ve pusiti</u> C	1B	2B	3B	SS	LF	CF	RF	DH
	YOUNGSTOWN STATE	CALDER	CASTLE	BRZOZOWSKI	LITTLE	TEPLANSZKY	KEMP	JORDAN	JOHNSON	APODACA	SIMMONS
	YOUNGSTOWN STATE	BALES	KENNETT	BRZOZOWSKI	LITTLE	SANDERS	KEMP	JORDAN	JOHNSON	APODACA	SIMMONS
	YOUNGSTOWN STATE	STASIO	CASTLE	PENDERGRASS	LITTLE	RIEBOCK	KEMP	JORDAN	JOHNSON	APODACA	SIMMONS
	UTSA	BAILEY	KENNETT	BRZOZOWSKI	LITTLE	TEPLANSZKY	KEMP	JORDAN	JOHNSON	APODACA	SIMMONS
	GONZAGA	CALDER	CASTLE	BRZOZOWSKI	LITTLE	RIEBOCK	KEMP	JORDAN	JOHNSON	APODACA	SIMMONS
	GONZAGA	BALES	CASTLE	LITTLE	SANDERS	TEPLANSZKY	KEMP	JORDAN	JOHNSON	APODACA	SIMMONS
	GONZAGA	STASIO	KENNETT	BRZOZOWSKI	LITTLE	RIEBOCK	KEMP	JORDAN	JOHNSON	APODACA	SIMMONS
5	STEPHEN F. AUSTIN	BAILEY	KENNETT	PENDERGRASS	LITTLE	SANDERS	KEMP	JORDAN	JOHNSON	APODACA	SIMMONS
}	vs. OREGON STATE	CALDER	CASTLE	PENDERGRASS	LITTLE	TEPLANSZKY	KEMP	JORDAN	JOHNSON	APODACA	SIMMONS
	vs. OHIO STATE	BALES	KENNETT	LITTLE	RIEBOCK	TEPLANSZKY	KEMP	JORDAN	JOHNSON	APODACA	SIMMONS
	vs. AUBURN	STASIO	KENNETT	LITTLE	RIEBOCK	TEPLANSZKY	KEMP	JORDAN	JOHNSON	APODACA	SIMMONS
	TARLETON										
	LOYOLA MARYMOUNT										
	LOYOLA MARYMOUNT										
	LOYOLA MARYMOUNT										
	SAM HOUSTON										
ļ	at KANSAS										
j	at KANSAS										
, }	at KANSAS										
3	at TEXAS STATE										
, 	KANSAS STATE										
2	KANSAS STATE										
3	KANSAS STATE										
5	UT ARLINGTON										
8	at ARIZONA										
9	at ARIZONA										
)	at ARIZONA										
0	HCU										
	HOUSTON										
	HOUSTON										
	HOUSTON										
	TEXAS STATE										
1	at TEXAS TECH										
2	at TEXAS TECH										
- }	at TEXAS TECH										
5	at UT ARLINGTON										
7	UTAH										
}	UTAH										
)	UTAH										
<u>)</u>	HCU										
5	at TCU										
3	at TCU										
7	at TCU										
, }	at SAM HOUSTON										
,	ARIZONA STATE										
	ARIZONA STATE										
	ARIZONA STATE										
	UTRGV										
	OKLAHOMA STATE										
)	OKLAHOMA STATE										
:	OKLAHOMA STATE										
	at UCF										
; ,	at UCF										
	at UCF										

DATE	UFFUNENT	LEADUFF	Z	3	4	9	U	1	0	9	
2/14	YOUNGSTOWN STATE	LITTLE	APODACA	JORDAN	SIMMONS	BRZOZOWSKI	JOHNSON	TEPLANSZKY	CASTLE	KEMP	
2/15	YOUNGSTOWN STATE	LITTLE	APODACA	JORDAN	SIMMONS	BRZOZOWSKI	SANDERS	JOHNSON	KENNETT	KEMP	
2/16	YOUNGSTOWN STATE	LITTLE	APODACA	JORDAN	SIMMONS	JOHNSON	PENDERGRASS	RIEBOCK	CASTLE	KEMP	
2/18	UTSA	LITTLE	APODACA	JORDAN	SIMMONS	BRZOZOWSKI	JOHNSON	TEPLANSZKY	KENNETT	KEMP	
2/21	GONZAGA	LITTLE	APODACA	JORDAN	SIMMONS	BRZOZOWSKI	JOHNSON	RIEBOCK	CASTLE	KEMP	
2 22	GONZAGA	LITTLE	APODACA	JORDAN	SIMMONS	JOHNSON	SANDERS	TEPLANSZKY	CASTLE	KEMP	
2/23	GONZAGA	LITTLE	APODACA	JORDAN	SIMMONS	BRZOZOWSKI	JOHNSON	RIEBOCK	KENNETT	KEMP	
2/25	STEPHEN F. AUSTIN	LITTLE	APODACA	JORDAN	SIMMONS	JOHNSON	SANDERS	PENDERGRASS	KENNETT	KEMP	
2/23	vs. OREGON STATE	LITTLE	APODACA	JORDAN	SIMMONS	PENDERGRASS	JOHNSON	TEPLANSZKY	CASTLE	KEMP	
3/1	vs. OHIO STATE	LITTLE	APODACA	JORDAN	SIMMONS	RIEBOCK	JOHNSON	TEPLANSZKY	KENNETT	KEMP	
3/2	vs. AUBURN	LITTLE	APODACA	JORDAN	SIMMONS	JOHNSON	TEPLANSZKY	RIEBOCK	KENNETT	KEMP	
3/4	TARLETON										
3 7	LOYOLA MARYMOUNT										
3/8	LOYOLA MARYMOUNT										
3/9	LOYOLA MARYMOUNT										
3/11	SAM HOUSTON										
3/14	at KANSAS										
3/15	at KANSAS										
3/16	at KANSAS										
3/18	at TEXAS STATE										
3/21	KANSAS STATE										
3/22	KANSAS STATE										
3/23	KANSAS STATE										
3/25	UT ARLINGTON										
3/28	at ARIZONA										
3/29	at ARIZONA										
3/30	at ARIZONA										
4/1	HCU										
4/4	HOUSTON										
4/5 4/6	HOUSTON										
4/6	HOUSTON										
4/8	TEXAS STATE										
4/11	at TEXAS TECH										
4/12	at TEXAS TECH										
4/13	at TEXAS TECH										
4/15	at UT ARLINGTON										
4/17	UTAH										
4/18	UTAH										
4/19	UTAH										
4/22	HCU										
4/25	at TCU										
4/26	at TCU										
4/27	at TCU										
4/29	at SAM HOUSTON										
5/2	ARIZONA STATE										
5/3	ARIZONA STATE										
5/4	ARIZONA STATE										
5/6	UTRGV										
5/9	OKLAHOMA STATE										
5/10	OKLAHOMA STATE										
5/10 5/11	OKLAHOMA STATE										
5/15	at UCF										
5/16	at UCF										
F/17	-+ 1100										

3

2

4

5

6

7

8

9

at UCF

5/17

#### GAME 12 - TARLETON 2025 Home Run Tracker

#### **2025 BAYLOR BASEBALL GAME NOTES**

Player (No.)	Gm#	Date	Opponent	Pitcher (RH or LH)	On Base	Inn	Outs	Count	Score	Exit Velocity	Distance	Final
Johnson (1)	1	Feb. 14	Youngstown State	Ulrich, S. (L)	0	7	0	1.1	6-1	95 mph	370 feet	W, 10-3
Kemp (1)	3	Feb. 15-2	Youngstown State	Brennaman, P. (R)	0	2	0	1-1	2-2	101 mph	386 feet	W, 12-4
Jordan (1)	3	Feb. 15-2	Youngstown State	Brennaman, P. (R)	.1	2	1	0-1	3-2	108 mph	422 feet	W, 12-4
Apodaca (1)	4	Feb. 18	UTSA	Cothran, J. (L)	.1	3	1	2-2	1-0	102 mph	367 feet	W, 5-0
Kennett (1)	7	Feb. 23	Gonzaga	Hernandez, R. (L)	.1	6	0	0-0	3-5	101 mph	369 feet	L, 7-8 (10 inn.)
Jordan (2)	9	Feb. 28	vs. Oregon State	Keljo, N. (L)	.1	4	1	1.1	0-2	113 mph	445 feet	L, 3-4
Simmons (1)	10	March 1	vs. Ohio State	Herrell, C. (R)	.1	4	0	0-0	0-0	100 mph	382 feet	W, 8-6
Little (1)	10	March 1	vs. Ohio State	Herrell, C. (R)	.1	5	0	2-2	2-1	105 mph	410 feet	W, 8-6
Little (2)	11	March 2	vs. Auburn	Chatterton, C. (R)	*0	1	0	0-1	0-0	110 mph	436 feet	L, 4·7
Apodaca (2)	11	March 2	vs. Auburn	Watts, D. (R)	.1	8	0	0-1	1.7	103 mph	390 feet	L, 4-7
	Kemp (1) Jordan (1) Apodaca (1) Kennett (1) Jordan (2) Simmons (1) Little (1) Little (2)	Kemp (1)         3           Jordan (1)         3           Apodaca (1)         4           Kennett (1)         7           Jordan (2)         9           Simmons (1)         10           Little (1)         10           Little (2)         11	Kemp (1)         3         Feb. 15-2           Jordan (1)         3         Feb. 15-2           Apodaca (1)         4         Feb. 18           Kennett (1)         7         Feb. 23           Jordan (2)         9         Feb. 28           Simmons (1)         10         March 1           Little (1)         10         March 1           Little (2)         11         March 2	Kemp (1)3Feb. 15-2Youngstown StateJordan (1)3Feb. 15-2Youngstown StateApodaca (1)4Feb. 18UTSAKennett (1)7Feb. 23GonzagaJordan (2)9Feb. 28vs. Oregon StateSimmons (1)10March 1vs. Ohio StateLittle (1)10March 1vs. Ohio StateLittle (2)11March 2vs. Auburn	Kemp (1)3Feb. 15-2Youngstown StateBrennaman, P. (R)Jordan (1)3Feb. 15-2Youngstown StateBrennaman, P. (R)Apodaca (1)4Feb. 18UTSACothran, J. (L)Kennett (1)7Feb. 23GonzagaHernandez, R. (L)Jordan (2)9Feb. 28vs. Oregon StateKeljo, N. (L)Simmons (1)10March 1vs. Ohio StateHerrell, C. (R)Little (1)10March 1vs. Ohio StateHerrell, C. (R)Little (2)11March 2vs. AuburnChatterton, C. (R)	Kemp (1)         3         Feb. 15-2         Youngstown State         Brennaman, P. (R)         0           Jordan (1)         3         Feb. 15-2         Youngstown State         Brennaman, P. (R)         .1           Apodaca (1)         4         Feb. 18         UTSA         Cothran, J. (L)         .1           Apodaca (1)         4         Feb. 23         Gonzaga         Hernandez, R. (L)         .1           Jordan (2)         9         Feb. 28         vs. Oregon State         Keljo, N. (L)         .1           Simmons (1)         10         March 1         vs. Ohio State         Herrell, C. (R)         .1           Little (1)         10         March 1         vs. Ohio State         Herrell, C. (R)         .1           Little (2)         11         March 2         vs. Auburn         Chatterton, C. (R)         *0	Kemp (1)         3         Feb. 15-2         Youngstown State         Brennaman, P. (R)         0         2           Jordan (1)         3         Feb. 15-2         Youngstown State         Brennaman, P. (R)         1         2           Apodaca (1)         4         Feb. 18         UTSA         Cothran, J. (L)         1         3           Kennett (1)         7         Feb. 23         Gonzaga         Hernandez, R. (L)         1         6           Jordan (2)         9         Feb. 28         vs. Oregon State         Keljo, N. (L)         1         4           Simmons (1)         10         March 1         vs. Ohio State         Herrell, C. (R)         .1         5           Little (1)         10         March 1         vs. Auburn         Chatterton, C. (R)         *0         1	Kemp (1)         3         Feb. 15-2         Youngstown State         Brennaman, P. (R)         0         2         0           Jordan (1)         3         Feb. 15-2         Youngstown State         Brennaman, P. (R)         .1         2         1           Apodaca (1)         4         Feb. 18         UTSA         Cothran, J. (L)         .1         3         1           Kennett (1)         7         Feb. 23         Gonzaga         Hernandez, R. (L)         .1         6         0           Jordan (2)         9         Feb. 28         vs. Oregon State         Keljo, N. (L)         .1         4         1           Simmons (1)         10         March 1         vs. Ohio State         Herrell, C. (R)         .1         5         0           Little (1)         10         March 1         vs. Auburn         Chatterton, C. (R)         *0         1         0	Kemp (1)         3         Feb. 15-2         Youngstown State         Brennaman, P. (R)         0         2         0         1-1           Jordan (1)         3         Feb. 15-2         Youngstown State         Brennaman, P. (R)         .1         2         1         0-1           Apodaca (1)         4         Feb. 18         UTSA         Cothran, J. (L)         .1         3         1         2-2           Kennett (1)         7         Feb. 23         Gonzaga         Hernandez, R. (L)         .1         6         0         0-0           Jordan (2)         9         Feb. 28         vs. Oregon State         Keljo, N. (L)         .1         4         1         1-1           Simmons (1)         10         March 1         vs. Ohio State         Herrell, C. (R)         .1         4         0         0-0           Little (1)         10         March 1         vs. Ohio State         Herrell, C. (R)         .1         5         0         2-2           Little (2)         11         March 2         vs. Auburn         Chatterton, C. (R)         *0         1         0         0-1	Kemp (1)         3         Feb. 15-2         Youngstown State         Brennaman, P. (R)         0         2         0         1-1         2-2           Jordan (1)         3         Feb. 15-2         Youngstown State         Brennaman, P. (R)         .1         2         1         0-1         3-2           Apodaca (1)         4         Feb. 18         UTSA         Cothran, J. (L)         .1         3         1         2-2         1-0           Kennett (1)         7         Feb. 23         Gonzaga         Hernandez, R. (L)         .1         6         0         0-0         3-5           Jordan (2)         9         Feb. 28         vs. Oregon State         Keljo, N. (L)         .1         4         1         1-1         0-2           Simmons (1)         10         March 1         vs. Ohio State         Herrell, C. (R)         .1         4         0         0-0         0-0           Little (1)         10         March 1         vs. Ohio State         Herrell, C. (R)         .1         5         0         2-2         2-1           Little (2)         11         March 2         vs. Auburn         Chatterton, C. (R)         *0         1         0         0-1 <t< td=""><td>Kemp (1)         3         Feb. 15-2         Youngstown State         Brennaman, P. (R)         0         2         0         1-1         2-2         101 mph           Jordan (1)         3         Feb. 15-2         Youngstown State         Brennaman, P. (R)         .1         2         1         0-1         3-2         108 mph           Apodaca (1)         4         Feb. 18         UTSA         Cothran, J. (L)         .1         3         1         2-2         1-0         102 mph           Kennett (1)         7         Feb. 23         Gonzaga         Hernandez, R. (L)         .1         6         0         0-0         3-5         101 mph           Jordan (2)         9         Feb. 28         vs. Oregon State         Keljo, N. (L)         .1         4         1         1-1         0-2         113 mph           Simmons (1)         10         March 1         vs. Ohio State         Herrell, C. (R)         .1         5         0         2-2         2-1         100 mph           Little (2)         11         March 1         vs. Ohio State         Herrell, C. (R)         .1         5         0         2-2         2-1         105 mph           Little (2)         11</td><td>Kemp (1)         3         Feb. 15-2         Youngstown State         Brennaman, P. (R)         0         2         0         1-1         2-2         101 mph         386 feet           Jordan (1)         3         Feb. 15-2         Youngstown State         Brennaman, P. (R)         1         2         1         0-1         3-2         108 mph         422 feet           Apodaca (1)         4         Feb. 18         UTSA         Cothran, J. (L)         1         3         1         2-2         1-0         102 mph         367 feet           Kennett (1)         7         Feb. 23         Gonzaga         Hernandez, R. (L)         1         6         0         0-0         3-5         101 mph         369 feet           Jordan (2)         9         Feb. 28         vs. Oregon State         Keljo, N. (L)         1         4         1         1-1         0-2         113 mph         445 feet           Simmons (1)         10         March 1         vs. Ohio State         Herrell, C. (R)         .1         5         0         2-2         2-1         105 mph         410 feet           Little (2)         11         March 2         vs. Auburn         Chatterton, C. (R)         *0         1</td></t<>	Kemp (1)         3         Feb. 15-2         Youngstown State         Brennaman, P. (R)         0         2         0         1-1         2-2         101 mph           Jordan (1)         3         Feb. 15-2         Youngstown State         Brennaman, P. (R)         .1         2         1         0-1         3-2         108 mph           Apodaca (1)         4         Feb. 18         UTSA         Cothran, J. (L)         .1         3         1         2-2         1-0         102 mph           Kennett (1)         7         Feb. 23         Gonzaga         Hernandez, R. (L)         .1         6         0         0-0         3-5         101 mph           Jordan (2)         9         Feb. 28         vs. Oregon State         Keljo, N. (L)         .1         4         1         1-1         0-2         113 mph           Simmons (1)         10         March 1         vs. Ohio State         Herrell, C. (R)         .1         5         0         2-2         2-1         100 mph           Little (2)         11         March 1         vs. Ohio State         Herrell, C. (R)         .1         5         0         2-2         2-1         105 mph           Little (2)         11	Kemp (1)         3         Feb. 15-2         Youngstown State         Brennaman, P. (R)         0         2         0         1-1         2-2         101 mph         386 feet           Jordan (1)         3         Feb. 15-2         Youngstown State         Brennaman, P. (R)         1         2         1         0-1         3-2         108 mph         422 feet           Apodaca (1)         4         Feb. 18         UTSA         Cothran, J. (L)         1         3         1         2-2         1-0         102 mph         367 feet           Kennett (1)         7         Feb. 23         Gonzaga         Hernandez, R. (L)         1         6         0         0-0         3-5         101 mph         369 feet           Jordan (2)         9         Feb. 28         vs. Oregon State         Keljo, N. (L)         1         4         1         1-1         0-2         113 mph         445 feet           Simmons (1)         10         March 1         vs. Ohio State         Herrell, C. (R)         .1         5         0         2-2         2-1         105 mph         410 feet           Little (2)         11         March 2         vs. Auburn         Chatterton, C. (R)         *0         1

## \* - leadoff homerun

**bold** indicates grand slam, hardest hit, furthest traveled

all data courtesy of Trackman

2025 BIG INNINGS TRACK 3+ RUNS SCORED		
Game	Inn.	Runs
YOUNGSTOWN STATE (2/14)	5th	3
YOUNGSTOWN STATE (2/14)	8th	3
YOUNGSTOWN STATE (2/15-1)	4th	6
YOUNGSTOWN STATE (2/15-1)	6th	9
YOUNGSTOWN STATE (2/15-2)	2nd	5
YOUNGSTOWN STATE (2/15-2)	7th	4
GONZAGA (2/22)	3rd	3
GONZAGA (2/23)	4th	3
STEPHEN F. AUSTIN (2/25)	6th	4
vs. OHIO STATE (3/1)	8th	4

# 2025 BAYLOR BASEBALL GAME NOTES LAST TIME A BAYLOR PLAYER...

LAGI IIIVIL A DAILOIII LA	
	Jack Little (vs. Auburn, March 2, 2025) Jared McKenzie (vs. ETSU, April 1, 2022)
-	Cole Posey (vs. Incarnate Word, April 5, 2024)
	Wesley Jordan (vs. Youngstown State, Feb. 15, 2025)
	Cole Posey (at West Virginia, April 28, 2024)
	Beamer Weems (at Kansas, April 15, 2007)
	Jared McKenzie (vs Oklahoma State, May 19, 2022) (6th·7th)
Homered in consecutive games:	Jack Little (vs. Ohio State, March 1; vs. Auburn, March 2, 2025)
Homered in three straight games:	Kyle Nevin (vs. Kansas, April 15·16, vs. Lamar, April 18, 2022)
Homered in four straight games:	Josh Ludy (vs. KSU, vs. Oklahoma, vs. Oral Roberts,
	vs. UT Arlington; May 25 - June 2, 2012) (4)
Homered in both games of a doubleheader:	Antonio Valdez (at Kansas, April 17, 2021)
Hit for the cycle:	Josh Ford (at Texas Tech, May 23, 2004)
	Hunter Teplanszky (2·RBI single in 9th vs. Texas, April 14, 2023) Antonio Valdez (vs. Oklahoma State, May 19, 2022)
	Enzo Apodaca (at BYU, April 13, 2024) (6)
Reached in six or more straight plate appearances:	Wesley Jordan (vs. Youngstown State, Feb. 14-15, 2025) (6)
Reached safely in 30 or more consecutive games:	Wesley Jordan (March 1, 2024-Feb. 18, 2025) (38)
Scored five or more runs in a game:	
Had eight or more consecutive hits:	Darryn Sheppard (Feb. 26-27, 2016) (8)
Had six or more hits in a game:	*Michael Griffin (at Arizona, Feb. 9, 2003) (6)
Had four or more RBI in a came:	
-	
-	
-	Kyle Nevin (vs. Texas Tech, May 1 2022) (3)
Hit four or more doubles in a game	Andy Thomas (March 17, 2019 vs. Cal Poly) (4)
Hit two or more triples in a game:	*** Beamer Weems (vs. Texas Southern, March 20, 2007) (2)
Hit two extra-base hits in an inning:	Jared McKenzie (vs. Kansas State, May 9, 2021; 5th inn.) (2B, 2B)
Stole three bases in a game:	
-	Jack Little (vs. SFA, Feb. 25, 2025) (3)
walked four or more times in a game:	Gavin Brzozowski (vs Youngstown State, March 3, 2023) (4)
Had 10 or more consecutive scoreless outings:	Kyle Hill (Feb. 16, 2019 · May 31, 2019) (18)
Had a scoreless streak of at least 25 innings:	
	n:Kyle Hill (Feb. 16, 2019 - May 31, 2019) (25.2)
Threw a nine-inning no-hitter:	
	Cody Bradford (vs. TCU, April 20, 2018)
Struck out four batters in an inning:	Adam Muirhead (at Sam Houston, April 18, 2023)
	Ethan Calder (vs. Youngstown State, Feb. 14, 2025) (13)
	Ethan Calder (vs. Youngstown State, Feb. 14, 2025) (13)
	Ethan Calder (vs. Youngstown State, Feb. 14, 2025) (13)
	Ethan Calder (vs. Youngstown State, Feb. 14, 2025) (13)
	Logan Verrett (vs. Louisiana Tech, March 11, 2011) (14)
Struck out eight or more batters in a name in relief.	
	** Aaron Miller (vs. Missouri, April 11, 2009) (10)
Pitched a 9-inning complete game shutout:	Tyler Thomas (vs. NC A&T, April 1, 2021)
	Cody Bradford (vs. TCU, April 20, 2018)
	(at Kansas State, April 27, 2018)
	*Cody Bradford (vs. TCU, April 20, 2018) (at Kansas State, April 27, 2018)
Had an unassisted triple play:	Scott Morrison (at Rice, April 27, 1996)
* - school record	
** - ties school record	
Bold indicates 2025 season	

LAST TIME A BAYLOR TEAM.

LAST TIME A BAYLOR TEAM	
	April 14, 2012 (at UT Arlington, 10th inn.) (2)
Had three or more triples in a game:	March 24, 2018 (vs. Kansas) (3)
	Feb. 15, 2025 (vs. Youngstown State, 2nd inn.) (2) 
	April 6, 2024 (vs. Incarnate Word) (4)
	June 1, 2019 (vs. Omaha) (5) 
	*April 5, 2009 (at Rahas) (0)
Scored 15 or more runs in a game:	Feb. 15, 2025 (vs. Youngstown State) (16)
	April 23, 2008 (at Texas State) (25) Feb. 15, 2025 (vs. Youngstown State, 6th inn.) (9)
Scored 9 or more runs in an inning:	Feb. 15, 2025 (vs. Youngstown State, 6th inn.) (9)
	May 9, 2021 (vs. Kansas State, 5th inn.) (17)
	May 9, 2021 (vs. Kansas State, 5th inn.) (17) * May 9, 2021 (vs. Kansas State, 5th inn.) (17)
	May 19, 2022 (vs. Oklahoma State) (8) (3-11, 13-11)
	May 19, 2022 (vs. Oklahoma State) (8) (3-11, 13-11)
	May 19, 2022 (vs. Oklahoma State) (8) (3·11, 13·11) May 19, 2022 (vs. Oklahoma State) (8) (3·11, 13·11)
Overcame a deficit of three or more runs in the 9th to win at ho	me:April 15, 2023 (vs. Texas) (4) (5-9, 10-9)
	e road:April 9, 2017 (at Texas Tech) (5) (9-4, 10-9)
	March 23, 1996 (vs. Texas Tech) (17) March, 6, 2021 (vs. Memphis, 5th-6th inn.)
	April 23, 2008 (at Texas State, 3rd-5th innings)
Batted around twice in one inning:	May 9, 2021 (vs. Kansas State, 5th inning)
	April 5, 2024 (vs. Incarnate Word, 2nd inning) (5) March 1, 2024 (vs. Oral Roberts, 6th inning) (6)
	March 1, 2024 (vs. Ural Roberts, 6th Inning) (6) April 3, 2010 (at Missouri, 8th inning) (7)
	Feb. 15, 2025 (vs. Youngstown State, 6th inn.) (9)
	Feb. 15, 2025 (vs. Youngstown State, 6th inn.) (9)
	March 12, 2005 (at Vanderbilt, 5th inn.) (4) 
	April 23, 2008 (at Texas State)
	March 12, 2024 (vs. SFA)
	April 5, 2024 (vs. Incarnate Word) April 15, 2022 (vs. Kansas)
Had two players score five runs each in a game:	April 23, 2008 (at Texas State; B. Kimmey & J. Ringenberg)
	April 7, 2010 (vs. Northwestern State, 8th inn.)
	(Andrew Cooley, Jake Miller, Wes Mercurio, Cal Towey) March 5, 2022 (vs. Tennessee) (7)
	March 3, 2022 (vs. remessee) (r)
Stole nine or more bases in a game:	* Feb. 11, 1992 (vs. St. Mary's) (9)
	March 15, 2024 (2·0 vs. Texas Tech) April 23·25, 2014 (2·0 at Texas State; 1·0 vs. Kansas)
	eb. 15, 2004 (VanAllen/Carlson vs. Loyola Marymount) (7 inn., 1-0)
No-nit the opposition, nine innings: Was no hit:	April 15, 2000 (Kyle Evans vs. lowa State) (4-0) April 23, 1971 (by Texas Tech's Ruben Garcia) (8 inn.)
One-hit the opposition, nine innings:	
Shut out an opponent (7-inning game):	May 17, 2022 (12-0 vs. Stephen F. Austin)
	Feb. 18, 2025 (5·0, vs. UTSA)
	March 16, 2018 (2-0 vs. No. 8 Texas Tech) March 16, 2018 (2-0 vs. No. 8 Texas Tech)
	May 12, 2004 (vs. Texas State, 1st inn.)
	* March 23, 1996 (vs. Texas Tech) (17)
	Feb. 15, 2025 (vs. Youngstown State, Bryson Bales) (7) Feb. 15, 2025 (vs. Youngstown State, Bryson Bales) (7)
	Feb. 18, 2025 (vs. UTSA) (12)
	(Shawn Tolleson & Logan Verrett)
Swept three straight three-game series:	
	012 (vs. Texas Tech, vs. Kansas, vs. Oklahoma State, at Missouri,
Swept a three-game road Big 12 series:	April 11-13, 2024 (at BYU)
	May 10-11, 2024 (at Oklahoma)
	May 3-5, 2024 (vs. 100) May 10-11, 2024 (at Oklahoma)
Swept a conference home doubleheader:	April 11, 2009 (vs. Missouri)
Swept a conference road doubleheader:	April 17, 2021 (at Kansas)
-	March 9, 2008 (at Mississippi State)
* - school record	

\* - school record \*\* - ties school record † - ties Big 12 record **Bold** indicates 2025 season



## 2025 Baylor Bears Baseball Overall Statistics for Baylor (as of Mar 02, 2025) (All games Sorted by Batting avg)



Record: 8-3 Home: 7-1 Away: 0-0 Neutral: 1-2 Big 12: 0-0

Player	avg	gp-gs	ab	r	h	2b	Зb	hr	rbi	tb	slg%	bb	hp	so g	gdp	ob%	sf	sh	sb-att	ро	а	е	fld%
13 Kemp, Tyriq	.441	11-11	34	11	15	6	0	1	6	24	.706	7	2	4	1	.545	1	1	2-3	17	36	3	.946
9 Simmons, Hunter	.400	11-11	40	6	16	2	0	1	9	21	.525	4	5	9	2	.510	0	0	1-1	0	0	0	.000
33 Jordan, Wesley	.395	11-11	43	7	17	4	1	2	12	29	.674	7	0	5	1	.480	0	0	2-3	12	0	0	1.000
22 Little, Jack	.319	11-11	47	15	15	3	0	2	9	24	.511	8	0	12	0	.418	0	0	2-3	44	15	3	.952
3 Apodaca, Enzo	.293	11-11	41	12	12	1	1	2	13	21	.512	4	6	5	0	.415	2	0	0-0	23	1	0	1.000
23 Johnson, Ty	.282	11-11	39	8	11	1	1	1	9	17	.436	9	0	7	2	.417	0	0	3-3	31	0	0	1.000
1 Teplanszky, Hunter	.167	10-6	18	2	3	1	0	0	4	4	.222	4	0	5	0	.318	0	2	0-0	4	11	0	1.000
5 Riebock, Pearson	.368	7-5	19	4	7	3	0	0	4	10	.526	3	0	4	0	.455	0	1	0-0	1	8	2	.818
4 Kennett, JJ	.333	7-6	24	5	8	0	0	1	7	11	.458	2	1	3	1	.407	0	0	2-2	52	3	0	1.000
2 Brzozowski, Gavin	.176	6-5	17	6	3	0	0	0	1	3	.176	6	0	6	1	.391	0	0	2-2	40	1	0	1.000
6 Sanders, Travis	.167	5-3	12	4	2	0	0	0	1	2	.167	0	1	2	0	.214	1	0	0-0	1	11	3	.800
19 Castle, Cortlan	.143	5-5	14	2	2	0	0	0	1	2	.143	4	1	0	2	.368	0	1	0-0	40	2	0	1.000
11 Pendergrass, Will	.083	6-3	12	0	1	0	0	0	1	1	.083	0	0	2	1	.077	1	0	0-0	24	1	0	1.000
32 Bergman, Caleb	.000	4-0	1	1	0	0	0	0	0	0	.000	0	0	0	0	.000	0	0	1-1	1	0	0	1.000
45 Youens, John	.000	1-0	1	0	0	0	0	0	0	0	.000	0	0	1	0	.000	0	0	0-0	0	0	0	.000
Totals	.309	11	362	83	112	21	3	10	77	169	.467	58	16	65	11	.422	5	5	15-18	291	102	14	.966
Opponents	.209	11	359	42	75	14	1	7	40	112	.312	30	8	91	7	.285	0	5	1-3	270	109	17	.957

LOB - Team (93), Opp (69). DPs turned - Team (10), Opp (14). IBB - Team (1), Kemp 1, Opp (1).

## (All games Sorted by Earned run avg)

Player	era	w-l	app gs	cq	sho	sv	ip	h	r	er	bb	so	2b	3b	hr l	b/avg	wp	hp	bk s	fa s	sha
36 Calder, Ethan	2.60	2-1	3 3	_	0/1	0	17.1	10	5	5	2	19	1	0	2	.161	0	0	0	0	0
38 Bales, Bryson	3.46	1-0	33	0	0/0	0	13.0	9	5	5	5	16	3	0	1	.200	2	1	0	0	2
29 Bailey, Carson	0.00	1-0	32	0	0/1	0	9.0	4	4	0	1	13	3	0	0	.121	0	3	0	0	0
44 Glatch, Will	0.00	0-0	3 0	0	0/0	1	5.2	2	0	0	1	4	1	0	0	.105	0	0	0	0	0
46 Murry, Grayson	0.00	1-0	30	0	0/0	0	4.1	1	0	0	0	4	0	0	0	.067	0	0	0	0	0
18 Petrowski, Andrew	0.00	0-1	2 0	0	0/0	0	2.0	3	1	0	0	1	0	0	0	.429	0	0	0	0	1
50 Hail, Patrick	0.00	0-0	2 0	0	0/0	0	1.2	1	0	0	2	1	0	0	0	.167	0	0	0	0	0
54 Leach, Drew	0.00	0-0	1 0	0	0/0	0	0.1	1	0	0	0	0	0	1	0	.500	0	0	0	0	0
34 Jameson, Caleb	1.50	0-0	3 0	0	0/1	0	6.0	2	1	1	4	3	0	0	0	.105	0	2	1	0	0
30 Craig, Gabe	1.80	0-0	50	0	0/1	2	5.0	4	2	1	1	4	0	0	0	.222	1	1	0	0	1
48 Davenport, Lucas	2.25	1-0	3 0	0	0/0	0	8.0	5	5	2	3	9	0	0	1	.156	1	0	0	0	0
52 Bunch, Caleb	4.32	0-0	4 0	0	0/1	1	8.1	13	4	4	0	4	2	0	1	.371	0	0	1	0	0
49 Stahl, Stefan	5.40	1-0	3 0	0	0/1	1	3.1	1	2	2	1	3	0	0	1	.100	0	0	0	0	0
51 Stasio, Cole	6.97	1-1	33	0	0/0	0	10.1	13	8	8	7	8	2	0	0	.302	0	1	0	0	1
89 Ruais, RJ	11.57	0-0	3 0	0	0/1	0	2.1	5	3	3	1	2	1	0	1	.455	0	0	0	0	0
42 Clewett, Camden	54.00	0-0	1 0	0	0/0	0	0.1	1	2	2	2	0	1	0	0	.500	0	0	0	0	0
Totals	3.06	8-3	11 11	0	2/2	5	97.0	75	42	33	30	91	14	1	7	.209	4	8	2	0	5
Opponents	7.40	3-8	11 11	0	0/0	2	90.0	112	83	74	58	65	21	3	10	.309	8	16	1	5	5

PB - Team (3), Castle 2, Kennett 1. Pickoffs - Team (2), Bunch 1, Stahl 1. SBA/ATT - Davenport (1-1), Kennett (1-1), Stasio (0-1), Castle (0-1), Petrowski (0-1).

## 2025 Baylor Bears Baseball Individual Game-by-Game for Baylor (as of Mar 02, 2025)

#3 Apodaca, Enzo - 11 games (All games)

Date	Opponent	Pos	AB	R	н	RBI	2B	3B	HR	BB	SB	CS	HBP	SAC	SF	GDP	к	PO	Α	Е	Avg
Feb 14	YOUNGSTOWN STAT	*of	4	1	0	0	0	0	0	0	0	0	1	0	0	0	1	2	0	0	.00Ō
Feb 15	YOUNGSTOWN STAT	*of	4	2	2	3	0	1	0	0	0	0	1	0	0	0	0	0	0	0	.250
Feb 15	YOUNGSTOWN STAT	*of	4	4	3	1	0	0	0	1	0	0	1	0	0	0	0	3	0	0	.417
Feb 18	UTSA	*of	3	1	1	2	0	0	1	1	0	0	0	0	0	0	0	3	0	0	.400
Feb 21	GONZAGA	*of	2	0	1	1	0	0	0	0	0	0	1	0	1	0	0	1	0	0	.412
Feb 22	GONZAGA	*of	3	1	1	1	0	0	0	1	0	0	0	0	0	0	0	1	0	0	.400
Feb 23	GONZAGA	*of	5	0	1	1	0	0	0	0	0	0	1	0	0	0	0	2	0	0	.360
Feb 25	SFA	*of	3	1	1	1	1	0	0	1	0	0	1	0	0	0	0	2	0	0	.357
Feb 28	vs Oregon State	*of	4	1	1	0	0	0	0	0	0	0	0	0	0	0	1	3	0	0	.344
Mar 01	vs Ohio State	*of	5	0	0	0	0	0	0	0	0	0	0	0	0	0	1	4	0	0	.297
Mar 02	vs Auburn	*of	4	1	1	3	0	0	1	0	0	0	0	0	1	0	2	2	1	0	.293
Totals		11gs	41	12	12	13	1	1	2	4	0	0	6	0	2	0	5	23	1	0	.293

On base pct. .415 • Slugging pct. .512



## 2025 Baylor Bears Baseball Game Results for Baylor (as of Mar 02, 2025) (All games)



Date	Opponent		Score	Inns	Overall	Big 12	Pitcher of record	Attend	Time
Feb 14, 2025	YOUNGSTOWN STATE	w	10-3	9	1-0-0	0-0-0	Calder (W 1-0)	1679	2:38
Feb 15, 2025	YOUNGSTOWN STATE-1	W	16-4	7	2-0-0	0-0-0	Bales (W 1-0)	-	2:38
Feb 15, 2025	YOUNGSTOWN STATE-2	W	12-4	9	3-0-0	0-0-0	Stasio (W 1-0)	1952	3:16
Feb 18, 2025	UTSA	W	5-0	9	4-0-0	0-0-0	Bailey (W 1-0)	1537	2:57
Feb 21, 2025	GONZAGA	W	4-0	9	5-0-0	0-0-0	Calder (W 2-0)	1496	2:19
Feb 22, 2025	GONZAGA	W	5-2	9	6-0-0	0-0-0	Davenport (W 1-0)	1605	2:36
Feb 23, 2025	GONZAGA	L	7-8	(10)	6-1-0	0-0-0	Petrowski (L 0-1)	1615	3:37
Feb 25, 2025	SFA	W	9-4	9	7-1-0	0-0-0	Murry (W 1-0)	1837	2:45
Feb 28, 2025	vs #8 Oregon State	L	3-4	9	7-2-0	0-0-0	Calder (L 2-1)	3253	2:23
Mar 01, 2025	vs Ohio State	W	8-6	9	8-2-0	0-0-0	Stahl (W 1-0)	5433	2:55
Mar 02, 2025	vs #25 Auburn	L	4-7	9	8-3-0	0-0-0	Stasio (L 1-1)	2258	3:02

() extra inning game

## 2025 Baylor Bears Baseball Team Game-by-Game for Baylor (as of Mar 02, 2025) Batting (All games)

Date	Opponent	ab	r	h	rbi	2b	3b	hr	tb	bb	ibb	sb	CS	hbp	sac	sf	gdp	k	ро	а	е	lob	avg
Feb 14	YOUNGSTOWN STATE	34	10	13	10	3	0	1	19	7	0	0	0	2	0	0	1	5	27	9	1	9	.382
Feb 15	YOUNGSTOWN STATE	34	16	16	15	3	1	0	21	4	0	2	0	3	0	0	1	2	21	5	3	7	.426
Feb 15	YOUNGSTOWN STATE	39	12	17	10	3	1	2	28	7	0	0	0	2	0	0	4	4	27	7	1	12	.430
Feb 18	UTSA	32	5	9	4	3	0	1	15	3	0	2	1	1	1	0	0	5	27	7	1	8	.396
Feb 21	GONZAGA	28	4	7	3	1	0	0	8	4	0	2	0	1	2	1	2	8	27	12	0	8	.371
Feb 22	GONZAGA	31	5	8	5	2	0	0	10	5	0	0	0	0	0	1	0	6	27	12	0	8	.354
Feb 23	GONZAGA	35	7	10	7	0	1	1	15	7	1	2	1	4	2	0	0	6	30	14	4	11	.343
Feb 25	SFA	30	9	10	8	2	0	0	12	10	0	5	0	2	0	2	1	5	27	14	2	11	.342
Feb 28	vs Oregon State	31	3	4	3	0	0	1	7	4	0	1	0	0	0	0	1	7	24	5	0	5	.320
Mar 01	vs Ohio State	33	8	9	8	2	0	2	17	4	0	1	1	1	0	0	0	5	27	6	2	6	.315
Mar 02	vs Auburn	35	4	9	4	2	0	2	17	3	0	0	0	0	0	1	1	12	27	11	0	8	.309
Totals		362	83	112	77	21	3	10	169	58	1	15	3	16	5	5	11	65	291	102	14	93	.309

#### 2025 Baylor Bears Baseball Team Game-by-Game for Baylor (as of Mar 02, 2025) Pitching (All games)

Date	Opponent	ір	h	r	er	bb	SO	2b	3b	hr	wp	bk	hbp	dp	ibb	score	w-l	sv	era
Feb 14	YOUNGSTOWN STATE	9.0	8	3	3	1	14	2	0	1	0	1	1	2	0	10-3	1-0	1	3.00
Feb 15	YOUNGSTOWN STATE	7.0	3	4	2	5	11	1	0	1	0	0	0	2	0	16-4	2-0	2	2.81
Feb 15	YOUNGSTOWN STATE	9.0	7	4	4	4	9	3	0	0	0	0	1	1	0	12-4	3-0	2	3.24
Feb 18	UTSA	9.0	8	0	0	1	12	1	0	0	1	1	1	0	0	5-0	4-0	2	2.38
Feb 21	GONZAGA	9.0	4	0	0	0	3	0	0	0	0	0	0	0	0	4-0	5-0	3	1.88
Feb 22	GONZAGA	9.0	5	2	2	2	8	1	0	0	0	0	1	1	0	5-2	6-0	4	1.90
Feb 23	GONZAGA	10.0	13	8	6	5	7	2	0	1	0	0	0	0	1	7-8	6-1	4	2.47
Feb 25	SFA	9.0	4	4	0	1	9	2	1	0	0	0	2	2	0	9-4	7-1	4	2.15
Feb 28	vs Oregon State	8.0	5	4	4	1	7	1	0	1	0	0	0	0	0	3-4	7-2	4	2.39
Mar 01	vs Ohio State	9.0	7	6	5	4	7	1	0	2	3	0	1	0	0	8-6	8-2	5	2.66
Mar 02	vs Auburn	9.0	11	7	7	6	4	0	0	1	0	0	1	2	0	4-7	8-3	5	3.06
Totals		97.0	75	42	33	30	91	14	1	7	4	2	8	10	1	83-42	8-3	5	3.06



## 2025 Baylor Bears Baseball Games Summary for Baylor (as of Mar 02, 2025) (All games)



<b>Score l</b> Baylor Oppone	-	ngs	<b>1</b> 8 2	<b>2</b> 7 4	<b>3</b> 8 3	<b>4</b> 15 10	<b>5</b> 6	<b>6</b> 16 4	<b>7</b> 8 2	<b>8</b> 13 5	<b>9</b> 2 5	<b>EX</b> 0 1	То	<b>tal</b> 83 42
	-	Non-Co Hom Awa Nei Da Nigh vs Lei	Overa nference e game y game utral sit y game it game		8- 0- 8- 7- 1- 7- 1- 2-	0 3 1 0 2 2 1 1				After  After	tı 7 le tı tı 8 le tı	railin tie adin railin tie		8-0 0-2 0-1 7-0 0-2 0-1 7-1 0-2 0-0
		2-Ru 5+Ru Extra	n game n game n game a inning	25 25 25 35 35	6-2 0-2 1-0 5-0	2 0 0 1		0		Hit 0 h 1 . 2+ h	hom	ne ru e rur	n IS	4-0 2-2 2-1
	ç	Scoring	3-5 rur	IS IS	2-0 0-0 3-2	0 2		Opp			hom 2·	ne ru + HR	n Is	5-0 2-3 1-0
	0	1	6-9 rur L0+ rur	IS	2-: 3-(	0				-	1	erro erro erro	or	2-2 3-0 3-1
	Op		3-5 rur 6-9 rur	is Is	3-0 4-1 1-2 0-0	1 2				o. mad	1	erro	or	2-0 1-2 5-1
	Op	red in 1 op. scor Sco Opp. sco	ed in 1 ores fir:	st st	4- 0- 8- 0-2	1 1		C		ut-hit hit by Hit	opp		nt	8-0 0-3 0-0
<b>Record</b> Runs W-L	<b>when</b> 0 0-0	team s 1 0-0	2 0-0	3 0-1	2 1-	-	5 2-0	6 0-		7 0-1	8 1-		9 1-0	10+ 3-0
<b>Record</b> Runs W-L	<b>when</b> 0 2-0	<b>oppon</b> 1 0-0	<b>ent sco</b> 2 1-0	or <b>es:</b> 3 1-0	4 3-		5 0-0	6 1-		7 0-1	ع -0		9 0-0	10+ 0-0
<b>Record</b> Inn. W-L	<b>when</b> 1 4-1	leading 2 5-0	<b>g after</b> 3 7-0	4 7-1	5 7-	5 •0	6 8-0	7 7-		8 7-1				
<b>Record</b> Inn. W-L	<b>when</b> 1 0-1	<b>trailing</b> 2 0-2	<b>g after</b> 3 0-3	4 1-2		5 ·3	6 0-2	7 0-		8 0-2				
<b>Record</b> Inn. W-L	<b>when</b> 1 4-1	<b>tied af</b> 2 3-1	<b>ter:</b> 3 1-0	4 0-0	5 0-	-0	6 0-1	7 0-		8 0-0				
Current Longest Longest	: winnin	g streal	<: 6											
Home a Away at Total at	tendan	ce: 10	944 (	3 dat	es a	vg =	364	48)						



## 2025 Baylor Bears Baseball Miscellaneous Stats for Baylor (as of Mar 02, 2025) (All games)




## Starting Lineup By Position (Team W-L record when starter)

PITCHER: 51 Stasio, Cole 38 Bales, Bryson 36 Calder, Ethan 29 Bailey, Carson CATCHER:	3 3 3 2	(1-2) (3-0) (2-1) (2-0)
4 Kennett, JJ 19 Castle, Cortlan FIRST BASE:	6 5	(4-2) (4-1)
2 Brzozowski, Gavin 11 Pendergrass, Will 22 Little, Jack SECOND BASE:	5 3 3	(4-1) (2-1) (2-1)
22 Little, Jack 5 Riebock, Pearson 6 Sanders, Travis THIRD BASE:	8 2 1	(6-2) (1-1) (1-0)
1 Teplanszky, Hunte 5 Riebock, Pearson 6 Sanders, Travis SHORTSTOP:	6 3 2	(4-2) (2-1) (2-0)
13 Kemp, Tyriq LEFT FIELD:	11	(8-3)
33 Jordan, Wesley CENTER FIELD:	11	(8-3)
23 Johnson, Ty	11	(8-3)
RIGHT FIELD: 3 Apodaca, Enzo	11	(8-3)
DESIGNATED HITTER: 9 Simmons, Hunter	11	(8-3)

## Starting Lineup By Lineup Spot (Team W-L record when starter)

LEADOFF: 22 Little, Jack 2ND SPOT:	11	(8-3)
3 Apodaca, Enzo 3RD SPOT:	11	(8-3)
33 Jordan, Wesley CLEANUP:	11	(8-3)
9 Simmons, Hunter 5TH SPOT:	11	(8-3)
2 Brzozowski, Gavin 23 Johnson, Ty 11 Pendergrass, Will 5 Riebock, Pearson 6TH SPOT:	5 4 1 1	(4-1) (3-1) (0-1) (1-0)
23 Johnson, Ty 6 Sanders, Travis 11 Pendergrass, Will 1 Teplanszky, Hunte 7TH SPOT:	6 3 1 1	(4-2) (3-0) (1-0) (0-1)
1 Teplanszky, Hunte 5 Riebock, Pearson 23 Johnson, Ty 11 Pendergrass, Will 8TH SPOT:	5 4 1 1	(4-1) (2-2) (1-0) (1-0)
4 Kennett, JJ 19 Castle, Cortlan 9TH SPOT:	6 5	(4-2) (4-1)
13 Kemp, Tyriq	11	(8-3)



## **3 - ENZO APODACA**

OF • L/L • 5-9 • 194 • R-SR. • 2ND YEAR AT BU SCOTTSDALE, ARIZ, (GONZAGA)

## 2025 SEASON HIGHS

Hits: 3, vs. YSU (2/15/25) Game 2 Runs: 4, vs. YSU (2/15/25) Game 2 Doubles: 1, 2x last vs. SFA (2/25/25) Triples: 1, vs. YSU (2/15/25) Game 1 Homers: 1, 2x, last vs. Auburn (3/2/25) RBI: 3, 2x, last vs. Auburn (3/2/25) Walks: 1, 4x, last vs. SFA (2/25/25) Steals: N/A Hitting Streak: 8 games, 2/15/25-2/28/25 On-Base Streak: 9 games, 2/14/24-2/28/25

#### CAREER HIGHS \*AT GONZAGA

Hits: 5, at BYU (4/13/24) Runs: 4, 2x last vs. YSU (2/15/25) Doubles: 2, 7x, last vs. UCF (5/18/24) Triples: 1, 9x, last vs. YSU (2/15/25) Homers: 1, 13x, last vs. Auburn (2/2/25) RBI: 4, 2x, last at Grand Canyon (2/25/23)\* Walks: 3, vs. HCU (4/2/24) Steals: 2, 3x, last at BYU (4/13/24) Hitting Streak: 16 games, 3/23/24-4/20/24 On-Base Streak: 16 games, 3/23/24-4/20/24

## THE APODACA FILE

- Nickname is "'Zo"
- Son of Sandy and Alex Apodaca
- Older sister, Rayne, is a Baylor graduate
- Majoring in communications
- Came to Baylor after playing three seasons at Gonzaga
- Was a 2023 Cape Cod League All Star
- A 2022 Freshman All American
- Favorite team is the New York Yankees
- Favorite player is Derek Jeter
- Enjoys thrifting, painting shoes and photography
- Walkup Music: "I Was Lovin' You" (TS7 Remix) by James Hype
- Walkup Music: "Love Tonight" by Shouse

## 2025 GAME-BY-GAME

#### 2025 Baylor Bears Baseball Individual Game-by-Game for Baylor (as of Mar 02, 2025)

#3 Apodaca, Enzo - 11 games (All games)

Date Feb 14 Feb 15 Feb 15 Feb 18 Feb 21 Feb 22 Feb 23 Feb 23 Feb 25 Feb 28 Mar 01 Mar 02 Totals	Opponent YOUNGSTOWN STAT YOUNGSTOWN STAT UTSA GONZAGA GONZAGA GONZAGA SFA vs Oregon State vs Ohio State vs Aubum	Pos *of *of *of *of *of *of *of *of *of *of	AB 4 4 3 2 3 5 3 4 5 4 5 4	R 1 2 4 1 0 1 0 1 1 0 1 2	H 0 2 3 1 1 1 1 1 0 1 2	RBI 0 3 1 2 1 1 1 0 0 3 13	2B 0 0 0 0 0 0 0 0 0 1 0 0 0	3B 0 1 0 0 0 0 0 0 0 0 0	HR 0 0 1 0 0 0 0 0 0 0 1 2	BB 0 1 1 0 1 0 0 0 0 0	SB 0 0 0 0 0 0 0 0 0 0 0 0	CS   0 0 0 0 0 0 0 0 0 0 0 0 0 0	HBP 1 1 1 0 1 0 1 0 0 0 0	SAC 0 0 0 0 0 0 0 0 0 0 0 0	SF 0 0 0 0 1 0 0 0 0 0 0 0 0	GDP 0 0 0 0 0 0 0 0 0 0 0 0 0	<b>K</b> 100000001125	PO 20 33 11 22 34 23	A 0 0 0 0 0 0 0 0 0 0 0 0 0 0 0 0 0 0 0	E 0 0 0 0 0 0 0 0 0 0 0 0	Avg .000 .250 .417 .400 .412 .400 .360 .357 .344 .297 .293 .293
Totals		11gs	41	12	12	13	1	1	2	4	Ō	Ö	6	Ö	2	Ö	5	23	1	Ő	.293


On base pct. .415 • Slugging pct. .512

## BROADCAST NOTES

## 2025:

- Has recorded a hit and an RBI in eight games this season.
- 2024:
- The only Bear to have started all 53 games at the same position in 2024.
- Became the first Baylor player in two seasons to hit a leadoff home run (at WVU, 4/26).
- Apodaca either scored a run or drove in a run in 60 of the 108 times (56%) he reached base last season.
- In the 159 innings that Baylor scored a run in 2024, Apodaca reached base in 76 of them (48%).
- Apodaca ranked as the toughest Big 12 hitter to strike out, fanning once every 11.1 at bats in 2024.

APODAC	CA'S C	AREER	STAT	S	*A	T GONZ	AGA															
Season	AVG.	<b>GP</b> ·GS	AB	R	H	2B	3B	HR	RBI	SLG%	BB	HBP	SO	GDP	<b>OB</b> %	SF	SH	SB	PO	Α	Ε	FLD%
2021*		DID	NOT P	LAY																		
2022*	.279	56-55	240	47	67	19	2	3	45	.412	21	10	46	2	.358	3	1	8	116	1	1	.992
2023*	.281	52-52	199	39	56	13	3	3	23	.422	23	10	33	4	.382	1	1	6	124	3	2	.984
2024	.333	53-53	210	46	70	14	3	6	42	.514	21	12	19	1	.415	5	0	2	106	1	3	.973
2025	.293	11-11	41	12	12	1	1	2	13	.512	4	6	5	0	.415	2	0	0	23	1	0	1.000
TOTAL	.297	172-171	690	144	205	47	9	14	123	.452	69	38	103	7	.386	11	2	16	369	6	6	.984



## 29 - CARSON BAILEY

LHP • R/L • 6-3 • 202 • FR • 1ST YEAR AT BU RICHARDSON, TEXAS (J.J. PEARCE HS)

## **2025 SEASON HIGHS**

Starter Innings: 5.0, vs. SFA (2/25/25) Relief Innings: 1.0, vs. YSU (2/14/25) Strikeouts: 7, vs. SFA (2/25/25) Scoreless Appearance Streak: N/A

## **CAREER HIGHS**

Starter Innings: 5.0, vs. SFA (2/25/25) Relief Innings: 1.0, vs. YSU (2/14/25) Strikeouts: 7, vs. SFA (2/25/25) Scoreless Appearance Streak: 2, 2/14/25-2/25/25

## THE BAILEY FILE

- Son of Jennifer and Andrew Bailey
- The youngest of three siblings
- Majoring in pre-business
- Three-year letterwinner at J.J. Pearce High School
- Favorite team is the New York Yankees
- Favorite player is Greg Maddux
- Entrance Music is "Thunderstruck" by AC/DC

## 2025 GAME-BY-GAME

#### 2025 Baylor Bears Baseball Individual Game-by-Game for Baylor (as of Mar 02, 2025)

#29 Bailey, Carson - 1 game (All games)



## #29 Bailey, Carson - 3 appearances (All games)

Date Feb 14 Feb 18 Feb 25	Opponent YOUNGSTOWN STAT UTSA SEA	GS *	1.0 3.0	H 0 1	R 0 0	<b>ER</b> 0	<b>BB</b> 0	<b>so</b> 1 5	2B 0 1	3B 0 0	HR 0 0	<b>WP</b> 0	<b>ВК</b> 0 0	HBP 1 0	<b>IBB</b> 0 0	Score 10-3 5-0 9_4	<b>W-L</b> 0-0 1-0	Sv 0 0	ERA 0.00 0.00 0.00	NP 19 60 68
rep 25	SLA		5.0	<u> </u>	4	0	U			0	U	0	0	2	0	J-7	1-0	0		00
Totals		2	9.0	4	4	0	1	13	3	0	0	0	0	3	0	24-7	1-0	0	0.00	-

- Made his collegiate debut on Opening Day as the first arm in relief vs. YSU
- Made his first-career start on Tuesday, Feb. 18, vs. UTSA and struck out five in three scoreless innings
- Punched out seven in five innings without allowing an earned run against SFA.

BAILEY'S	S CARE	ER S	TATS																			
Season	ERA	W·L	APP-GS	CG	SHO	SV	IP	H	R	ER	BB	SO	2B	3B	HR	BF	B/AVG	WP	HBP	BK	SFA	SHA
2025	0.00	1-0	3-2	0	0-0	0	9.0	4	4	0	1	13	3	0	0	37	.121	0	3	0	0	0
TOTAL	0.00	1.0	3.2	0	0-0	0	9.0	4	4	0	1	13	3	0	0	37	.121	0	3	0	0	0



## 38 - BRYSON BALES LHP • L/L • 6-3 • 227 • R-SR. • 1ST YEAR AT BU ROUND ROCK, TEXAS (HENDRIX COLLEGE)

## **2025 SEASON HIGHS**

Starter Innings: 5.0, last vs. Ohio State (3/2/25) Relief Innings: N/A Strikeouts: 8, vs. YSU (2/15/25) Game 1 Scoreless Appearance Streak: N/A

## **CAREER HIGHS**

Starter Innings: 5.0, last vs. Ohio State (3/2/25) Relief Innings: N/A Strikeouts: 8, vs. YSU (2/15/25) Game 1 Scoreless Appearance Streak: N/A

## THE BALES FILE

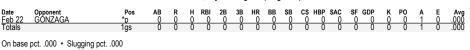
- Son of Tabatha and Jeremy Bales
- Has a sister, Brianna
- Completed his undergraduate degree in economics
- Master's candidate in sports management
- Favorite team is the Texas Rangers
- Favorite player is Nolan Ryan
- Was a 2024 Cape Cod League Champion with the Harwich Mariners this past summer
- Entrance Music is "Rooster" by Alice in Chains

## 2025 GAME-BY-GAME

#### **2025 BAYLOR BASEBALL GAME NOTES**

#### 2025 Baylor Bears Baseball Individual Game-by-Game for Baylor (as of Mar 02, 2025)

#38 Bales, Bryson - 1 game (All games)



## #38 Bales, Bryson - 3 appearances (All games)

Date Opp	onent	GS	IP	н	R	ER	BB	SO	2B	3B	HR	WP	BK	HBP	IBB	Score	W-L	Sv	ERA	NP
Feb 15 YO	UNGSTOWN STAT	*	4.0	2	2	2	2	8	1	0	1	0	0	0	0	16-4	1-0	0	4.50	65
	NZAGA	*	4.0	4	2	2	1	5	1	0	0	0	0	1	0	5-2	1-0	0	4.50	70
	Ohio State	*	5.0	3	1	1	2	3	1	0	0	2	0	0	0	8-6	1-0	0	3.46	81
Totals		3	13.0	9	5	5	5	16	3	0	1	2	0	1	0	29-12	1-0	0	3.46	-

- Tossed a career-high 5.0 innings vs. Ohio State at Globe Life Field (3/1).
- Had a nearly identical start in the second weekend series vs. Gonzaga, striking out five batters in four innings while allowing two runs on four hits.
- Made his Baylor debut as the Saturday starter against YSU, striking out eight batters in just four innings.

<b>BALES'</b>	CAREEF	STA	TS	*	AT LOUI	ISIANA	TECH	**AT I	IENDRI	X COLL	EGE											
Season	ERA	W·L	APP-GS	CG	SHO	SV	IP	Н	R	ER	BB	SO	2B	3B	HR	BF	B/AVG	WP	HBP	BK	SFA	SHA
2020*		DI	) NOT PL	AY																		
2021*	13.50	0-0	3-0	0	0-0	0	1.1	1	2	2	3	1	1	0	0	9	.200	4	1	0	0	0
2022*		DI	) NOT PL	AY																		
2023**	2.00	1.0	2-2	0	0-0	0	9.0	5	5	2	7	12	0	0	0	41	.161	1	1	1	1	1
2024**	4.21	4-2	13-13	0	0-0	0	68.1	61	42	32	34	76	12	3	0	311	.234	10	12	0	3	1
2025	3.46	1.0	3-3	0	0-0	0	13.0	9	5	5	5	16	3	0	1	53	.200	2	1	0	0	2
TOTAL	4.40	1.0	6-3	0	0.0	0	14.1	10	7	7	8	17	4	0	1	62	.196	6	2	0	0	1



## 2 - GAVIN BRZOZOWSKI

OF • L/L • 6-1 • 198 • R-JR. • 3RD YEAR AT BU Mansfield, Texas (Northeast Texas CC)

## **2025 SEASON HIGHS**

Hits: 1, 3x, last vs. Gonzaga (2/21/25) Runs: 2, 2x, last vs. Gonzaga (2/21/25) Doubles: N/A Triples: N/A Homers: N/A RBI: 1, last vs. YSU (2/14/25) Walks: 2, last vs. YSU (2/15/25) Game 1 Steals: 1, 2x, last vs. Oregon State (2/28/25) Hitting Streak: 2 games, 2/14/25-2/15/25 On-Base Streak: 2 games, 2x, last 2/23/25-present

## **CAREER HIGHS**

Hits: 3, 3x, last at Tarleton (5/16/23) Runs: 2, 5x, last vs. Gonzaga (2/21/25) Doubles: 1, 3x, last vs. Tarleton (4/25/23) Triples: 1, 2x, last at TCU (5/14/23) Homers: 1, 5x, last vs. CSU Bakersfield (5/19/23) RBI: 4, vs. HCU (2/21/23) Walks: 4, vs. Youngstown State (3/3/23) Steals: 1, 2x, last vs. Oregon State (2/28/25) Hitting Streak: 4 games, 5/19/23-2/15/25 On-Base Streak: 6 games, 4/15/23-4/25/23

## THE BRZOZOWSKI FILE

- Nickname is "'Gav" or "G-Brow"
- Son of Cynthia and Brian Brzozowski
- Has a sister, Bella
- Majoring in finance
- Came to Baylor after redshirting a year at Northeast Texas CC
- Favorite team is the Texas Rangers
- Favorite player is Ken Griffey Jr.
- Walkup Music: "Tragos Profundos" by Ram Herrera and the Outlaw Band

## 2025 GAME-BY-GAME

#### 2025 Baylor Bears Baseball Individual Game-by-Game for Baylor (as of Mar 02, 2025)

#2 Brzozowski, Gavin - 6 games (All games)

Date         Opponent           Feb 14         YOUNGSTOWN ST           Feb 15         YOUNGSTOWN ST           Feb 18         UTSA           Feb 21         GONZAGA           Feb 23         GONZAGA           Feb 24         vs Oregon State           Totals         Totals		AB 3 2 4 3 4 1 17	<b>R</b> 1 2 0 2 1 0 6	H 1 0 1 0 3	<b>RBI</b> 1 0 0 0 0 0	<b>2B</b> 0 0 0 0 0 0 0	3B 0 0 0 0 0 0 0	HR 0 0 0 0 0 0	<b>BB</b> 2 0 1 0 1 6	<b>SB</b> 0 1 0 0 0 1 2	<b>CS</b> 0 0 0 0 0 0	HBP 0 0 0 0 0 0	<b>SAC</b> 0 0 0 0 0 0	SF 0 0 0 0 0	GDP 1 0 0 0 0 0	к 1 2 1 2 0 6	<b>PO</b> 7 6 12 7 1 40	A 0 0 0 1 0	E 0 0 0 0 0 0	Avg .333 .400 .222 .250 .188 .176 .176	
--	--	--	---	----------------------------	--	--	---------------------------------------	----------------------------------	---	--	---	-----------------------------------	--	-----------------------------	-----------------------------------	---------------------------------	---	----------------------------	---------------------------------	---	--

On base pct. .391 • Slugging pct. .176

- Turned two unassisted double plays on Saturday vs. YSU (2/15/25)
- Played in just one game last season, suffering a season-ending injury vs. Oregon on Feb. 17.
- Hit five home runs in 2023.

BRZOZO	WSKI'	S CARE	ER S	TATS																		
Season	AVG.	<b>GP</b> · <b>GS</b>	AB	R	Н	2B	3B	HR	RBI	SLG%	BB	HBP	SO	GDP	<b>0B%</b>	SF	SH	SB	PO	Α	E	FLD%
2022		NOR	THEAS	T TEXA	S CC																	
2023	.247	50-39	146	24	36	3	2	5	20	.397	25	4	40	1	.367	2	1	2	54	4	1	.983
2024	.500	1-1	2	0	1	0	0	0	1	.500	1	0	0	0	.667	0	0	0	1	0	1	.500
2025	.176	6-5	17	6	3	0	0	0	1	.176	6	0	6	1	.391	0	0	2	40	1	0	1.000
TOTAL	.242	57-45	165	30	40	3	2	5	22	.376	32	4	46	2	.374	2	1	4	95	5	2	.980



## 52- CALEB BUNCH RHP • R/R • 6-6 • 213 • SR. • 1ST YEAR AT BU KELLER, TEXAS (NORTHWESTERN STATE)

## 2025 SEASON HIGHS

Starter Innings: N/A Relief Innings: 3.0 2x, last vs. Auburn (3/2/25) Strikeouts: 3 vs. UTSA (3/18/25) Scoreless Appearance Streak: 2, 2/18/25-2/23/25

## CAREER HIGHS \*AT NORTHWESTERN STATE


Starter Innings: N/A Relief Innings: 5.0, 2x, last vs. Lamar (5/23/24)\* Strikeouts: 6, 2x, last at Nicholls (4/12/24)\* Scoreless Appearance Streak: 2, 2x, last: 2/18/25-2/23/25

## THE BUNCH FILE


- Son of Davney and Brandon Bunch
- Has two sisters, Ellary and Abby
- Majoring in corporate communications
- Two-year letterwinner at Keller High School and Covenant Christian Academy
- Named District Newcomer of the Year, Pitcher of the Year, First-Team All-State and All-District
- Three-year letterwinner in basketball
- Entrance Muisc is "Take Care" by Bigxthaplug

#### 2025 Baylor Bears Baseball Individual Game-by-Game for Baylor (as of Mar 02, 2025)

#### #52 Bunch, Caleb - 3 games (All games)



On base pct. .000 • Slugging pct. .000



- Made his Baylor debut on Opening Day vs. YSU (2/14/25) and picked up a three-inning save.
- Threw two scoreless frames in relief against UTSA (2/18/25).
- Got a big out to strand the bases loaded in eighth inning against Gonzaga in series finale (2/23/25).
- Matched his season high with three innings of relief at Globe Life against Auburn on Sunday (3/2/25).

BUNCH'S	S CARE	ER S	FATS *	AT NO	DRTHWE	STER	STATE															
Season	ERA	W·L	APP-GS	CG	SHO	SV	IP	Η	R	ER	BB	SO	2B	3B	HR	BF	B/AVG	WP	HBP	BK	SFA	SHA
2022				RAI	NGER CO	LLEGE																
2023	RANGER COLLEGE																					
2024*	2.58	2-1	17-0	0	0-1	4	45.1	33	15	13	16	40	0	2	3	188	.194	1	0	8	1	0
2025	4.32	0-0	4-0	0	0-1	1	8.1	13	4	4	0	4	2	0	1	35	.371	0	0	1	0	0
TOTAL	2.85	2.1	21.0	0	0-2	5	53.2	46	19	17	16	44	2	2	4	223	.224	1	0	9	1	0



#### 36 - ETHAN CALDER LHP • L/L • 5-11 • 191 • JR. • 3RD YEAR AT BU AUSTIN, TEXAS (LAKE TRAVIS HS)

## **2025 SEASON HIGHS**

Starter Innings: 7.0, vs. Gonzaga (2/21/25) Relief Innings: N/A Strikeouts: 13, vs. YSU (2/14/25) Scoreless Appearance Streak: 1 game, vs. Gonzaga (2/21/25)

## **CAREER HIGHS**

Starter Innings: 7.0, 2x, last vs. Gonzaga (2/21/25) Relief Innings: 6.2, vs. TCU (5/4/24) Strikeouts: 13, vs. YSU (2/14/25) Scoreless Appearance Streak: 6 games, 2x, last 4/2/24-4/19/24

## THE CALDER FILE

- Nickname is "E"
- Son of Carole and John Calder
- A third generation Baylor legacy; 10 family members have attended Baylor
- Has two siblings, Bryce and Kate
- Grandfather, Billy, played football at Baylor
- Majoring in management and entrepreneurship
- Enjoys fishing
- Favorite team is the Texas Rangers
- Favorite player is Kevin Millar
- Inititally came to Baylor as a position player before becoming
- a pitcher only
- Entrance Music: "Shook Ones Pt. II" by Mobb Deep

## 2025 GAME-BY-GAME

## 2025 Baylor Bears Baseball Individual Game-by-Game for Baylor (as of Mar 02, 2025) #36 Calder, Ethan - 2 games (All games) Opponent CONZAGA \*p Pos AB R H BB SB CONZAGA \*p 0 0 0 0 0 0 0 0 CONZAGA \*p 0 <

On base pct. .000 • Slugging pct. .000

				#36	Cald	er, Et	han -	· 3 ap	pearar	ices	(All g	ames)								
Date Feb 14	<b>O</b> pponent YOUNGSTOWN STAT	GS	<b>іР</b> 5.0	н 2	<b>R</b> 1	er 1	вв 1	<b>so</b> 13	<b>2B</b> 0	3B 0	hr 1	<b>WP</b> 0	<b>вк</b> 0	<b>нвр</b> 0	<b>івв</b> 0	Score 10-3	<b>w-L</b> 1-0	Sv 0	<b>ERA</b> 1.80	<b>NР</b> 73
Feb 21	GONZAGA	*	7.0	4	0	0	0	2	0	0	0	0	0	0	0	4-0	2-0	0	0.75	82
Feb 28	vs Oregon State	*	5.1	4	4	4	1	4	1	0	1	0	0	0	0	3-4	2-1	0	2.60	85
Totals		3	17.1	10	5	5	2	19	1	0	2	0	0	0	0	17-7	2-1	0	2.60	-

- Tied a career high for innings pitched as a starter with seven in a scoreless outing against Gonzaga (2/21/25)
  Struck out a career- high 13 batters vs. YSU (2/14/25), becoming the first Bear to fan 13+ since Logan Verrett
- punched out 14 in a complete game vs. Louisiana Tech on March 11, 2011
- Returns the second-lowest ERA among qualified pitchers in the Big 12 (3.23 in 2024)
- 12 of his 18 relief appearances in 2024 were scoreless
- Posted a 4.70 ERA in three starts last season, going 1-1

CALDER	'S CARI	ER S	TATS																			
Season	ERA	W·L	APP-GS	CG	SHO	SV	IP	H	R	ER	BB	SO	2B	3B	HR	BF	B/AVG	WP	HBP	BK	SFA	SHA
2023	6.89	3-0	22-0	0	0-0	0	32.2	49	26	25	11	30	10	0	6	154	.360	3	2	1	1	4
2024	3.23	5-3	21-3	0	0-0	2	55.2	50	22	20	12	41	4	2	3	218	.248	0	2	1	0	2
2025	2.60	2-1	3-3	0	0-0	0	17.1	10	5	5	2	19	1	0	2	64	.161	0	0	0	0	0
TOTAL	4.26	10-4	46-6	0	0-0	2	105.2	109	53	50	25	90	15	2	11	436	.273	3	4	2	1	6



## **19 · CORTLAN CASTLE**

C • R/R • 5-11 • 200 •SR. • 4TH YEAR AT BU WOODWAY, TEXAS (MIDWAY HS)

## **2025 SEASON HIGHS**

Hits: 1, 2x last vs. Gonzaga (2/22/25) Runs: 1, 2x last vs. Gonzaga (2/22/25) Doubles: N/A Triples: N/A Homers: N/A RBI: 1, vs. YSU (2/14/25) Walks: 1, 4x, last vs. Oregon State (2/28/25) Steals: N/A Hitting Streak: 1 game, 2x, last 2/22/25 On-Base Streak: 5 games, 2/14/25-present

## **CAREER HIGHS**

Hits: 3, 3x, last vs. Kansas (4/19/24) Runs: 2, 12x, last vs. UCF (5/18/24) Doubles: 2, vs. Kansas (4/19/24) Triples: 1, 2x, last vs. Texas A&M-Corpus Christi (5/3/23) Homers: 1, at Oklahoma State (3/25/23) RBI: 4, vs. Kansas (4/19/24) Walks: 2, 2x, last vs. Grand Canyon (5/9/23) Steals: 1, 5x, last vs. Sam Houston (4/23/24) Hitting Streak: 9 games, 4/8/23-5/9/23 On-Base Streak: 15 games, 4/1/23-5/14/23

## THE CASTLE FILE

- Nickname is "Cort"
- Son of Chad and Kesleigh Castle
- Has three siblings, Kate, Caroline and Clayton
   Sat amount to big sinfriend. Amount to be a placed by the sinfriend of the second seco
- Got engaged to his girlfriend, Anna, at home plate at Baylor Ballpark on January 25
- Triple majoring in finance, management information systems and business analytics
- Favorite team is the Texas Rangers
- Favorite player is Bobby Witt Jr.
- Walkup Music: "Go Back" by John Summit & Sub Focus
- Walkup Music: "Shiver" by John Summit & Hayla

#### **2025 BAYLOR BASEBALL GAME NOTES**

#### 2025 Baylor Bears Baseball Individual Game-by-Game for Baylor (as of Mar 02, 2025)

#19 Castle, Cortlan - 5 games (All games)


Date Feb 14 Feb 15 Feb 21 Feb 22 Feb 28	Opponent YOUNGSTOWN STAT YOUNGSTOWN STAT GONZAGA GONZAGA vs Oregon State	Pos *C *C *C *C *C *C	<b>AB</b> 2 4 2 4 2	<b>R</b> 0 1 0	H 1 0 1 0	<b>RBI</b> 1 0 0 0	2B 0 0 0 0	3B 0 0 0 0	HR 0 0 0 0	<b>BB</b> 1 1 0 1	<b>SB</b> 0 0 0 0	<b>cs</b> 0 0 0 0	HBP 1 0 0 0	<b>SAC</b> 0 1 0	SF 0 0 0 0	GDP 0 1 1 0 0	<b>K</b> 0 0 0 0	<b>PO</b> 13 9 3 8 7	<b>A</b> 1 0 0	<b>E</b> 000000000000000000000000000000000000	Avg .500 .167 .125 .167 .143
Totals		5gs	14	2	2	1	0	0	0	4	0	0	1	1	0	2	0	40	2	0	.143

On base pct. .368 • Slugging pct. .143

## **BROADCAST NOTES**

• Has played in 104 career games with Baylor, the second-most on the team.

CASTLE	'S CAR	EER ST	ATS																			
Season	AVG.	GP·GS	AB	R	H	2B	3B	HR	RBI	SLG%	BB	HBP	SO	GDP	<b>0B</b> %	SF	SH	SB	PO	Α	E	FLD%
2022	.262	16-12	42	8	11	2	1	0	6	.357	3	3	6	1	.354	0	0	0	114	7	4	.968
2023	.299	40-30	117	23	35	5	1	1	13	.385	9	3	16	2	.364	0	0	2	240	28	6	.978
2024	.273	43-37	132	21	36	7	0	0	24	.326	8	4	21	0	.331	1	8	3	307	31	1	.997
2025	.143	5-5	14	2	2	0	0	0	1	.143	4	1	0	2	.368	0	1	0	40	2	0	1.000
TOTAL	.275	104-84	305	54	84	14	2	1	44	.344	24	11	43	5	.349	1	9	5	701	68	11	.986



## **30 - GABE CRAIG**

 $\label{eq:RHP} \begin{array}{l} \textbf{RHP} \bullet \textbf{R} / \textbf{R} \bullet \textbf{6} \cdot \textbf{5} \bullet \textbf{209} \bullet \textbf{R} \cdot \textbf{SR.} \bullet \textbf{3RD} \ \textbf{YEAR} \ \textbf{AT} \ \textbf{BU} \\ \textbf{TYLER}, \ \textbf{TEXAS} \ \textbf{(TYLER} \ \textbf{JC)} \end{array}$ 

## 2025 SEASON HIGHS

Starter Innings: N/A Relief Innings: 1.0, 5x, last vs. Ohio State (3//1/25) Strikeouts: 2, 2x, last vs. UTSA (2/18/25) Scoreless Appearance Streak: 3 games, 2/15/25-2/22/25

**CAREER HIGHS** 

Starter Innings: N/A

Relief Innings: 2.1, at Kansas (3/31/23)

Strikeouts: 3, 3x, last vs. Sam Houston (4/23/24)

Scoreless Appearance Streak: 9 games, 4/19/24-2/22/25

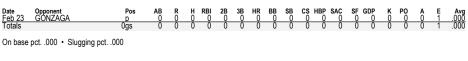
## **THE CRAIG FILE**

- Nickname is "Gaber" or "Sliderman"
- Son of Sherry Craig
- $\bullet$  Has five siblings: Brandon, Ben, Katherine, Nate and Faith
- $\bullet$  Graduated with degree in corporate communication
- $\bullet$  Currently pursuing a master's in sports management
- Favorite team is the Texas Rangers
- Favorite player is Adrian Beltre
- Enjoys hunting and wakesurfing outside of baseball
- Entrance Music: "Married to the Game" by Future

#### GAME 12 · TARLETON

#### 2025 Baylor Bears Baseball Individual Game-by-Game for Baylor (as of Mar 02, 2025)

#30 Craig, Gabe - 1 game (All games)



#### #30 Craig, Gabe - 5 appearances (All games) Date Feb Feb Feb Opponent YOUNGSTOWN STAT UTSA GONZAGA GONZAGA vs Ohio State GS RF so 3B HBP IBB Score 12-4 5-0 5-2 H 0 2 0 0 0 0 0 1.0 1.0 1.0 000 000 10 22 14 19 0 000 000 0

- Four of his five outings so far in 2025 have been scoreless.
- Earned his first save of the season on Saturday vs. Gonzaga (2/22/25).
- Picked up his second save of the year against Ohio State (3/1/25).
- 11 of his 14 appearances in 2024 were scoreless.

CRAIG'S	CAREE	R ST	ATS		*AT TE	KAS A	&M															
Season	ERA	W·L	APP-GS	CG	SHO	SV	IP	H	R	ER	BB	SO	2B	3B	HR	BF	B/AVG	WP	HBP	BK	SFA	SHA
2020			TYLE	R JUI	NIOR COL	LEGE																
2021*	7.71	0-0	4-0	0	0-0	0	2.1	1	2	2	4	1	1	0	0	12	.125	0	0	0	0	0
2022	TYLER JUNIOR COLLEGE         7.71       0.0       4.0       0       0.0       2.1       1       2       2       4       1       1       0       12       .125       0																					
2023	6.75	0-0	18-0	0	0-1	2	13.1	13	11	10	7	17	2	0	1	65	.245	3	5	0	0	0
2024	3.09	1-0	14-0	0	0-0	0	11.2	8	5	4	11	17	3	0	0	56	.195	3	3	0	0	1
2025	1.80	0-0	5-0	0	0-1	2	5.0	4	2	1	1	4	0	0	0	21	.222	1	1	0	0	1
TOTAL	4.73	1.0	41-0	0	0-2	4	32.1	26	20	17	23	39	6	0	1	154	.217	7	9	0	0	2



## 48 - LUCAS DAVENPORT

RHP • R/R • 6-6 • 231 • R-SR. • 1ST YEAR AT BU PROSPER, TEXAS (BLINN COLLEGE)

## **2025 SEASON HIGHS**

#### Starter Innings: N/A

Relief Innings: 4.0, vs. Gonzaga (2/22/25) Strikeouts: 4, vs. Ohio State (3/1/25) Scoreless Appearance Streak: 1 game, 2/22/25

## CAREER HIGHS

Starter Innings: N/A Relief Innings: 4.0, vs. Gonzaga (2/22/25) Strikeouts: 4, vs. Ohio State (3/1/25)

Scoreless Appearance Streak: 1 game, 2/22/25

## THE DAVENPORT FILE

• Son of Lauren and Mays Davenport


- Has three siblings, Pearson, Logan and Aubrey
- Favorite team is the Texas Rangers
- Favorite player is Max Scherzer
- Majoring in finance
- $\bullet$  All four of his great-grandparents attended Baylor

## 2025 GAME-BY-GAME

#### **2025 BAYLOR BASEBALL GAME NOTES**

#### 2025 Baylor Bears Baseball Individual Game-by-Game for Baylor (as of Mar 02, 2025)


#48 Davenport, Lucas - 1 game (All games)



#### #48 Davenport, Lucas - 3 appearances (All games) ER 0 0 BB 3B Opponent YOUNGSTOWN STAT GONZAGA GS SO 2E 16-4 5-2 0 44 54 47 Feb 15 Feb 22 0 0 0 Mar 01 vs Ohio Stat

- Struck out a season-high four batters against Ohio State on March 1.
- Made a scoreless appearance across four innings of work against Gonzaga (2/22/25), earning first career win.
- Made Baylor debut against YSU (2/15/25) Game 1.

DAVENP	ORT'S	CARE	ER ST/	ATS	*AT TE	XAS A	&M															
Season	ERA	W·L	APP-GS	CG	SHO	SV	IP	H	R	ER	BB	SO	2B	3B	HR	BF	B/AVG	WP	HBP	BK	SFA	SHA
2023*			DID	NOT P	LAY																	
2024			BLIN	IN COL	LEGE																	
2025	2.25	1.0	3-0	0	0	0	8.0	5	5	2	3	9	0	0	1	35	.156	1	0	0	0	0
TOTAL	2.25	1.0	3-0	0	0	0	8.0	5	5	2	3	9	0	0	1	35	.156	1	0	0	0	0



## 44 - WILL GLATCH

RHP • R/R • 6·2 • 214 • SR. • 2ND YEAR AT BU FRISCO, TEXAS (MCLENNAN CC)

## **2025 SEASON HIGHS**

#### Starter Innings: N/A

Relief Innings: 3.0, vs. Gonzaga (2/23/25) Strikeouts: 2, vs. Gonzaga (2/23/25) Scoreless Appearance Streak: 3 games, 2/15/25-present

## **CAREER HIGHS**

Starter Innings: N/A

Relief Innings: 3.0, vs. Gonzaga (2/23/25)

Strikeouts: 2, 2x, last vs. Gonzaga (2/23/25)

Scoreless Appearance Streak: 3 games, 2/15/25-present

## **THE GLATCH FILE**


#### • Son of Luann and Bill Glatch

- Has two sisters, Laurel and Adeline
- Both his parents are Baylor graduates
- Favorite team is the Texas Rangers
- Favorite player is Freddie Freeman
- Majoring in accounting

## 2025 GAME-BY-GAME

#### GAME 12 · TARLETON

#### 2025 Baylor Bears Baseball Individual Game-by-Game for Baylor (as of Mar 02, 2025)



#### #44 Glatch, Will - 3 appearances (All games) ER 0 0 **вк** 0 BB 3B Date Feb 15 Feb 23 Opponent YOUNGSTOWN STAT GONZAGA GS 1.2 3.0 SO 2E HRP 16-4 7-8 26 40 10 0 0 0 vs Oregon State

- Was excellent in relief on Sunday vs. Gonzaga (2/23/25), tossing three scoreless innings.
- Made Baylor debut vs. Tennessee (2/18/24)

GLATCH	'S CARI	EER S	TATS																			
Season	ERA	W·L	APP-GS	CG	SHO	SV	IP	Η	R	ER	BB	SO	2B	3B	HR	BF	B/AVG	WP	HBP	BK	SFA	SHA
2022		MC	LENNAN	CC																		
2023	MCLENNAN CC MCLENNAN CC																					
2024	18.00	0-0	5-0	0	0	0	3.0	8	7	6	4	4	1	0	2	22	.500	0	1	0	0	1
2025	0.00	0-0	3-0	0	0	1	5.2	2	0	0	1	4	1	0	0	20	.105	0	0	0	0	0
TOTAL	6.23	0-0	8-0	0	0	1	8.2	10	7	6	5	8	2	0	2	42	.286	0	1	0	0	1



## **50 · PATRICK HAIL**

RHP • R/R • 6-6 • 250 • R-SR. • 2ND YEAR AT BU ARLINGTON, TEXAS (LAMAR)

## **2025 SEASON HIGHS**

Starter Innings: N/A

Relief Innings: 1.0, vs. YSU (2/15/25) Game 1 Strikeouts: 1, vs. Gonzaga (2/23/25)

Scoreless Appearance Streak: 2 games, 2/15/25-present

## CAREER HIGHS \*AT LAMAR

Starter Innings: 5.2, at Southeastern Louisiana (4/30/23)\* Relief Innings: 4.0, at TCU (4/18/23)\*

Strikeouts: 6, at TCU (4/18/23)\*


Scoreless Appearance Streak: 6 games, 2/26/23-3/21/23\*

## THE HAIL FILE

- Nickname is "Patty"
- Son of Susan and Michael Hail
- Has two siblings, Sarah and Christopher
- Currently pursuing a master's in sports management
- Favorite team is the Texas Rangers
- Favorite player is Corey Seager
- Enjoys fishing
- Entrance Music: "Everytime We Touch" by Cascada

#### 2025 Baylor Bears Baseball Individual Game-by-Game for Baylor (as of Mar 02, 2025)

#50 Hail, Patrick - 1 game (All games)



# #50 Hail, Patrick - 2 appearances (All games) Date Opponent GS IP H R ER BB SO 2B 3B HR WP BK HB Score W-L Sv ERA NP Date OPponent 10 0 0 0 Score W-L Sv ERA NP PD 0 0 0 0 0 0 0 0 W-L Sv ERA NP B SCore W-L Sv ERA NP 0 0 0 0 0 0 0 0 <th col

- Has made two scoreless appearances in 2025; got two big outs in 8th inning vs. Gonzaga (2/23/25)
- Seven of his 16 appearances in 2024 were scoreless; allowed more than one earned run in just four outings

HAIL'S C	CAREER	STA <sup>®</sup>	TS	*	AT LAM/	AR																
Season	ERA	W·L	APP-GS	CG	SHO	SV	IP	H	R	ER	BB	SO	2B	3B	HR	BF	B/AVG	WP	HBP	BK	SFA	SHA
2020			BLIN	N COL	LEGE																	
2021			BLIN	N COL	LEGE																	
2022*	BLINN COLLEGE DID NOT PLAY																					
2023*	3.38	3.0	21-4	0	0-0	0	42.2	35	17	16	23	38	7	2	4	182	.222	1	0	0	1	0
2024	7.06	1.0	17-0	0	0-0	1	29.1	36	24	23	23	27	7	0	5	154	.293	2	5	0	2	1
2025	0.00	0-0	2-0	0	0-0	0	1.2	1	0	0	2	1	0	0	0	8	.167	0	0	0	0	0
TOTAL	4.76	4-0	40-4	0	0-0	1	73.2	72	41	39	48	66	14	2	9	344	.251	3	5	0	3	1



## 23 - TY JOHNSON

OF • L/R • 6-0 • 188 • SR. • 2ND YEAR AT BU FLOWER MOUND, TEXAS (MCLENNAN CC)

## **2025 SEASON HIGHS**

Hits: 2, 4x, last vs. Ohio State (3/1/25) Runs: 2, vs. Gonzaga (2/23/25) Doubles: 1, vs. SFA (2/25/25) Triples: 1, vs. Gonzaga (2/23/25) Homers: 1, vs. YSU (2/14/2025) RBI: 4, vs. YSU (2/14/2025) Walks: 2, vs. SFA (2/25/25) Steals: 2, vs. SFA (2/25/25) Hitting Streak: 3 games, 2/15/25-2/21/25 On-Base Streak: 8 games, 2/14/25-2/25/25

## **CAREER HIGHS**

Hits: 4, at BYU (4/12/24) Runs: 4, vs. Tarleton (5/7/24) Doubles: 2, at Oklahoma (5/10/24) Triples: 1, 4x, last vs. Gonzaga (2/23/25) Homers: 1, 3x, last vs. YSU (2/14/2025) RBI: 4, vs. YSU (2/14/2025) Walks: 2, 5x last vs. SFA (2/25/25) Steals: 3, vs. Sam Houston (4/23/24) Hitting Streak: 11 games, 3/29/24-4/19/24 On-Base Streak: 16 games, 3/29/24-4/27/24

## **THE JOHNSON FILE**

- Nickname is "TyJo"
- Son of Melissa and Wade Johnson
- Has two brothers, Blake and Chase
- Majoring in health, kinesiology and leisure studies (HKLS)
- Was HS teammates with Wesley Jordan and Hunter Teplanszky
- Favorite team is the Texas Rangers
- Favorite player is Bryson Stott
- Enjoys playing the guitar
- Walkup Music: "NO LONGER BOUND" by Forrest Frank, Hulvey
- Walkup Music: "Broadway Girls" by Morgan Wallen & Lil Durk

# 2025 GAME-BY-GAME

#### **GAME 12 · TARLETON**

#### 2025 Baylor Bears Baseball Individual Game-by-Game for Baylor (as of Mar 02, 2025)

#23 Johnson, Ty - 11 games (All games)

te 20 14 20 15 20 15 20 15 20 15 20 21 20 22 20 23	Opponent YOUNGSTOWN STAT YOUNGSTOWN STAT YOUNGSTOWN STAT UTSA GONZAGA GONZAGA GONZAGA	Pos *of *of *of *of *of *of	AB 4 3 4 3 4	<b>R</b> 1 1 0 0	H 2 2 1 1 0	<b>RBI</b> 4 1 0 0	2B 0 0 0 0 0	3B 0 0 0 0 0	HR 1 0 0 0 0	BB 1 1 1 0	SB 0 0 0 0 0	<b>cs</b> 0 0 0 0 0	HBP 0 0 0 0 0 0	<b>SAC</b> 0 0 0 0 0	SF 0 0 0 0 0 0	GDP 0 1 0 1 0	<b>K</b> 0 0 1 2 2	PO 0 3 2 8 1	A 0 0 0 0 0 0 0	E0000000	Avg .500 .286 .364 .357 .333 .286 .320	
eb 25 eb 28 ar 01 <u>ar 02</u> otals	SFA vs Oregon State vs Ohio State vs Auburn	*of *of *of <u>*of</u> 11gs	3 4 3 4 39	1 0 1 0 8	1 0 2 0 11	2 0 0 0 9	1 0 0 1	0 0 0 1	0 0 0 1	2 0 1 0 9	2 0 0 0 3	0 0 0 0	0 0 0 0	0 0 0 0	0 0 0 0	0 0 0 2	0 0 2 7	2 3 6 3 31	0 0 0 0	0 0 0 0	.321 .281 .314 .282 .282	

On base pct. .417 • Slugging pct. .436

Date Fet Fet Fet Fet Fet Fet Ma Ma Tot

## **BROADCAST NOTES**

- Hit a game-tying RBI triple against Gonzaga (2/23/25) in 9th inning of series finale
- Launched Baylor's first home run of the season on Opening Day (vs. YSU, 2/14/25)

• Played fearless defense in center field during the 2024 campaign, crashing into the wall twice after making impressive catches.

JOHNSC	DN'S C	AREER	STAT	S																		
Season	n AVG. GP-GS AB R H 2B 3B HR RBI SLG% BB HBP SO GDP OB% SF SH SB PO A E FLD% Mclennan CC															FLD%						
2022			Mcl	ENNAN	I CC																	
2023	MCLENNAN CC MCLENNAN CC																					
2024																.978						
2025	.282	11-11	39	8	11	1	1	1	9	.436	9	0	7	2	.417	0	0	3	31	0	0	1.000
TOTAL	.308	60-60	237	54	73	9	4	3	29	.418	29	6	47	6	.397	0	4	13	162	1	3	.982



## 33 • WESLEY JORDAN OF • R/R • 6-3 • 222 • SR. • 2ND YEAR AT BU

HIGHLAND VILLAGE, TEXAS (NAVARRO COLLEGE)

## 2025 SEASON HIGHS

Hits: 3, 4x last vs. SFA (2/25/25) Runs: 3, vs. YSU (2/15/25) Doubles: 2, vs. YSU (2/14/25) Triples: 1, vs. YSU (2/15/25) Game 2 Homers: 1, 2x, last vs. Oregon State (2/28/25) RBI: 4, vs. YSU (2/15/25) Game 2 Walks: 2, vs. Gonzaga (2/23/25) Steals: 1, 2x last vs. Gonzaga (2/21/25) Hitting Streak: 4 games, 2/22/25-2/28/25 On-Base Streak: 38 games, 3/1/24- 2/18/25

## **CAREER HIGHS**

Hits: 3, 9x, last vs. SFA (2/25/25) Runs: 3, 3x, last vs. YSU (2/15/25) Doubles: 2, vs. YSU (2/14/25) Triples: 1, 2x last vs. YSU (2/15/25) Homers: 2, vs. UIW (4/6/24) RBI: 5, at BYU (4/13/24) Walks: 3, vs. UIW (4/7/24) Steals: 1, 6x, last vs. Gonzaga (2/21/25) Hitting Streak: 8 games, 3/10/24-3/23/24 On-Base Streak: 38 games, 3/1/24-2/18/25

## **THE JORDAN FILE**

- Son of Beverly and Jeff Jordan
- Has two siblings, Zach and Lora
- Majoring in business management
- Was HS teammates with Ty Johnson and Hunter Teplanszky
- Favorite team is the Texas Rangers
- Favorite player is Adrian Beltre
- Walkup Music: "Sleeping on the Blacktop" by Colter Wall
- Walkup Music: "Mamma Song" by Cody Jinks

## 2025 GAME-BY-GAME

## 2025 BAYLOR BASEBALL GAME NOTES

#### 2025 Baylor Bears Baseball Individual Game-by-Game for Baylor (as of Mar 02, 2025)

#33 Jordan, Wesley - 11 games (All games)

e b 14 b 15 b 15 b 21 b 22 b 23 b 25 b 23 b 25 b 28 r 01 r 02	Opponent YOUNGSTOWN STAT YOUNGSTOWN STAT YOUNGSTOWN STAT UTSA GONZAGA GONZAGA GONZAGA SFA vs Oregon State vs Ohio State vs Auburn	Pos *of *of *of *of *of *of *of *of	<b>AB</b> 4 5 4 3 4 3 5 4 4 4 4	<b>R</b> 301000011100	H33300113102	<b>RBI</b> 1 2 4 1 0 0 2 2 0 0	2B 2 0 0 0 1 0 0 0 0 0	3B 0 1 0 0 0 0 0 0 0	HR 0 1 0 0 0 0 0 1 0 0	BB 1 1 1 0 1 2 0 0 0	SB 0 0 1 1 0 0 0 0 0 0	<b>cs</b> 0 0 0 0 0 1 0 0 0 0	HBP 0 0 0 0 0 0 0 0 0 0 0 0	SAC 0 0 0 0 0 0 0 0 0 0 0 0 0	SF 000000000000000000000000000000000000	GDP 0 1 0 0 0 0 0 0 0 0 0 0	<b>K</b> 00002010110	PO 0311320002	A 0 0 0 0 0 0 0 0 0 0 0 0	E 0 0 0 0 0 0 0 0 0 0	Avg .750 .667 .692 .562 .450 .435 .423 .452 .429 .385 .395
tals	vs Auburn	11gs	43	7	17	12	4	1	2	7	2	1	0	0	0	1	5	12	0	0	.395

On base pct. .480 • Slugging pct. .674

Date Feb Feb Feb Feb Feb Feb Feb Mar Tota

## **BROADCAST NOTES**

- Crushed a 445-foot home run at Globe Life Field against Oregon State (2/28/25) that reached the second deck.
- Went 9-for-13 with seven RBIs in YSU series (2/14/25-2/15/25)

• Launched a 476-foot two-run bomb vs. Texas Tech (3/16/24), the second-longest HR by a Bear in the Trackman era (since 2018) at Baylor Ballpark

## **BAYLOR'S ON-BASE STREAK LEADERBOARD (SINCE 2003)**

1. David Murphy, 2003 - 42 **2. Wesley Jordan, 2024-2025 - 38** T3. Davis Wendzel, 2018 - 37 T3. Josh Ford, 2005 - 37 5. Max Muncy, 2012 - 36 6. Lawton Langford, 2013 - 35 7. Logan Vick, 2010 - 33 8. Michael Griffin, 2004 - 32 9. Ryan Bennett, 2003 - 31 10. Raynor Campbell, 2007 - 29

JORDAN Season				_	Н	2B	3B	HR	BBI	SI G%	BB	HBP	SO	GDP	<b>0B</b> %	SF	SH	SB	PO	Δ	F	FI D%
2022	AVG. GP-GS AB R H 2B 3B HR RBI SLG% BB HBP SO GDP OB% SF SH SB PO A E FLD% NAVARRO COLLEGE NAVARRO COLLEGE																					
2023			NAV	ARRO (	COLLEGE																	
2024	.331	40-37	133	34	44	11	1	9	32	.632	23	8	33	4	.455	1	0	4	15	0	0	1.000
2025	.395	11.11	43	7	17	4	1	2	12	.674	7	0	5	1	.480	0	0	2	12	0	0	1.000
TOTAL	.347	51-48	176	41	61	15	2	11	44	.642	30	8	38	5	.460	1	0	6	27	0	0	1.000



## 13 - TYRIQ KEMP

INF • L/R • 5-7 • 156 • SR. • 2ND YEAR AT BU Rotterdam, the Netherlands (Western Oklahoma CC)

## 2025 SEASON HIGHS

Hits: 3, vs. UTSA (2/18/25) Runs: 3, vs. YSU (2/15/2025) Game 1 Doubles: 2, vs. YSU (2/15/2025) Game 1 Triples: N/A Homers: 1, vs. YSU (2/15/2025) Game 2 RBI:1, 6x, last vs. Ohio State (3/1/25) Walks: 2, vs. YSU (2/15/25) Game 2 Steals: 1, 2x, last vs. SFA (2/25/25) Hitting Streak: 7 games, 2/15/25-2/25/25 On-Base Streak: 10 games, 2/15/25-present

## **CAREER HIGHS**

Hits: 3, 4x, last vs. UTSA (2/18/25) Runs: 3, vs. YSU (2/15/2025) Game 1 Doubles: 2, last vs.YSU (2/15/2025) Game 1 Triples: N/A Homers: 1, 3x, last vs. YSU (2/15/2025) Game 2 RBI: 4, at BYU (4/13/24) Walks: 2, 4x, last vs. YSU (2/15/25) Game 2 Steals: 1, 7x, last vs. SFA (2/25/25) Hitting Streak: 7 games, 2x, last: 2/15/25-2/25/25 On-Base Streak: 16 games, 3/24/24-4/21/24

## THE KEMP FILE

- Son of Susan Kemp Chung and Adonis Kemp
- Has two older brothers, Dwayne and Urving
- Brother, Dwayne, played professional baseball
- Majoring in communication
- Favorite team is the Atlanta Braves
- Favorite player is Ronald Acuña Jr.
- Enjoys playing soccer
- Walkup Music: "Pretty Girls" by Frenna
- Walkup Music: "TSU" by Drake

## 2025 GAME-BY-GAME

#### 2025 Baylor Bears Baseball Individual Game-by-Game for Baylor (as of Mar 02, 2025)

#13 Kemp, Tyriq - 11 games (All games)

Feb 18     UTSA     *ss     4     1     3     0     1     0     0     0     0     0     0     0     1     2       Feb 22     GONZAGA     *ss     3     1     1     1     0     1     1     0     0     0     0     0     1     1     0     0     0     0     0     1     1     0     0     0     1     1     0     0     0     1     1     0     0     0     1     1     0     0     0     0     0     0     1     0	2B         3B         HR         BB         SS         CS         HBP         SAC         SF         GOP         K         PO         A         E         Avg           0         0         0         0         0         0         0         0         2         1         3         1         000           2         0         0         0         0         0         0         0         0         1         1         0         286           0         0         1         2         0         0         0         0         0         0         1         1         0         286           0         0         0         0         0         0         0         0         0         1         1         0         286           1         0         0         0         0         0         0         0         1         1         0         3         4         0         400           1         0         0         0         0         0         0         1         500         0         1         522           0         0         0 <t< th=""><th>B         HR           0         0           0         0           0         1           0         0           0         0           0         0           0         0           0         0           0         0           0         0           0         0           0         0           0         0           0         0           0         0           0         0           0         0</th><th><math display="block">\begin{array}{c} 0 &amp; 0 \\ 2 &amp; 0 \\ 0 &amp; 0 \\ 1 &amp; 0 \\ 1 &amp; 0 \\ 0 &amp; 0 \\ 0 &amp; 0 \\ 0 &amp; 0 \\ 1 &amp; 0 \\ 0 &amp; 0 \\ 0 &amp; 0 \\ 1 &amp; 0 \\ 0 &amp; 0 \\ 0 &amp; 0 \\ 1 &amp; 0 \\ 0 &amp; 0 \\ 0 &amp; 0 \\ 1 &amp; 0 \\ 0 &amp; 0 \\ 0 &amp; 0 \\ 0 &amp; 0 \\ 1 &amp; 0 \\ 0 &amp; 0 \\</math></th><th><math display="block">\begin{array}{cccc} 0 &amp; 0 \\ 1 &amp; 2 \\ 1 &amp; 0 \\ 0 &amp; 1 \\ 1 &amp; 1 \\ 1 &amp; 1 \\ 0 &amp; 0 \\ 1 &amp; 0 \\ 0 &amp; 0 \\ 1 &amp; 0 \\ 0 &amp; 1 \\ 0 &amp; 1 \\ \end{array}</math></th><th>H 0 2 2 3 1 2 2 1 0 1 1 5</th><th>R 0 32 1 1 0 1 1 1 0 1</th><th>4</th><th>*SS *SS *SS *SS *SS *SS *SS *SS</th><th>GONZAGA GONZAGA GONZAGA SFA vs Oregon State vs Oreio State</th><th>Feb 21 Feb 22 Feb 23 Feb 25 Feb 28 Mar 01 Mar 02</th></t<>	B         HR           0         0           0         0           0         1           0         0           0         0           0         0           0         0           0         0           0         0           0         0           0         0           0         0           0         0           0         0           0         0           0         0           0         0	$\begin{array}{c} 0 & 0 \\ 2 & 0 \\ 0 & 0 \\ 1 & 0 \\ 1 & 0 \\ 0 & 0 \\ 0 & 0 \\ 0 & 0 \\ 1 & 0 \\ 0 & 0 \\ 0 & 0 \\ 1 & 0 \\ 0 & 0 \\ 0 & 0 \\ 1 & 0 \\ 0 & 0 \\ 0 & 0 \\ 1 & 0 \\ 0 & 0 \\ 0 & 0 \\ 0 & 0 \\ 1 & 0 \\ 0 & 0 \\$	$\begin{array}{cccc} 0 & 0 \\ 1 & 2 \\ 1 & 0 \\ 0 & 1 \\ 1 & 1 \\ 1 & 1 \\ 0 & 0 \\ 1 & 0 \\ 0 & 0 \\ 1 & 0 \\ 0 & 1 \\ 0 & 1 \\ \end{array}$	H 0 2 2 3 1 2 2 1 0 1 1 5	R 0 32 1 1 0 1 1 1 0 1	4	*SS *SS *SS *SS *SS *SS *SS *SS	GONZAGA GONZAGA GONZAGA SFA vs Oregon State vs Oreio State	Feb 21 Feb 22 Feb 23 Feb 25 Feb 28 Mar 01 Mar 02
--	---	--	---	---	---	--	---	--	---	--

On base pct. .545 • Slugging pct. .706

- Crushed his first HR of the season in Saturday game vs. YSU (2/15/25)
- One of three Bears to have played every game in 2024

KEMP'S	CARE	ER STA	TS																			
Season	AVG.	GP·GS	AB	R	Η	2B	3B	HR	RBI	SLG%	BB	HBP	SO	GDP	<b>0B</b> %	SF	SH	SB	PO	Α	E	FLD%
2022		WESTERN OKLAHOMA CC Western oklahoma CC																				
2023																						
2024	.238	53-51	160	25	38	8	0	2	18	.325	25	4	37	1	.349	3	2	5	76	129	15	.932
2025	.441	11-11	34	11	15	6	0	1	6	.706	7	2	4	1	.545	1	1	2	17	36	3	.946
TOTAL	.273	64-62	194	36	53	14	0	3	24	.392	32	6	41	2	.386	4	3	7	93	165	18	.935



#### 4 - JJ KENNETT C • R/R • 5-10 • 174 • SO. • 1ST YEAR AT BU MANDEVILLE, LA (DALLAS BAPTIST)

**2025 SEASON HIGHS** 

Hits: 3, vs. YSU (2/15/25) Runs: 2, vs. YSU (2/15/25) Doubles: N/A Triples: N/A Homers: 1, vs. Gonzaga (2/23/25) RBI: 3, 2x last vs. Gonzaga (2/23//25) Walks: 2, vs. SFA (2/25/25) Steals: 1, 2x, last vs. Ohio State (3/1/25) Hitting Streak: 2 games, 2x, last 3/1/25-present On-Base Streak: 2 games, 2x, last 3/1/25-present

## CAREER HIGHS

Hits: 3, vs. YSU (2/15/25) Runs: 2, vs. YSU (2/15/25) Doubles: N/A Triples: N/A Homers: 1, vs. Gonzaga (2/23/25) RBI: 3, 2x last vs. Gonzaga (2/23//25) Walks: 2, vs. SFA (2/25/25) Steals: 1, vs. SFA (2/25/25) Hitting Streak: 2 games, 2x, last 3/1/25-present On-Base Streak: 2 games, 2x, last 3/1/25-present

## THE KENNETT FILE

- Son of Maria and Jay Kennett
- · Has a sister, Carmer
- Majoring in pre-business
- Favorite team is the New York Yankees
- Favorite player is Derek Jeter
- Walkup Music: "Wipe Me Down" by Boosie
- Walkup Music: "The Thrill" by Wiz Khalifa

## 2025 GAME-BY-GAME

#### 2025 Baylor Bears Baseball Individual Game-by-Game for Baylor (as of Mar 02, 2025)

#4 Kennett, JJ - 7 games (All games) GDP 0 0 0 0 2B 0 0 **SAC** 0 0 3B 0 0 0 0 **SB** 0 0 0 0 0 Pos \*c \*c \*c \*c ph \*c HR 0 0 AB **R** 2 SF 0 0 0 0 Opponent YOUNGSTOWN STAT UTSA GONZAGA H PO 11 12 9 8 0 A 0 0 F00000 000000 4 Ő 000 02 0300 1 0 SFA vs Oregon State vs Ohio State vs Auburn 0 0 3 0 1 20 1 0 0 1 1 0

On base pct. .407 • Slugging pct. .458

6gs

Date Feb 15 Feb 18 Feb 23

Feb 25 Feb 28 Mar 01

## **BROADCAST NOTES**

- Had a career day in Baylor debut, going 3-for 4 with 3 RBIs on Feb. 15 vs. YSU
- Launched his first-career home run vs. Gonzaga (2/23/25)

KENNET	T'S CA	REER S	STATS	S *AT	DALLA	S BAPT	IST															
Season	AVG.	GP·GS	AB	R	Н	2B	3B	HR	RBI	SLG%	BB	HBP	SO	GDP	<b>0B</b> %	SF	SH	SB	PO	Α	E	FLD%
2024*	.056	12-4	18	0	1	0	0	0	0	.056	0	0	3	1	.056	0	0	0	58	1	0	1.000
2025	.333	7-6	24	5	8	0	0	1	7	.458	2	1	3	1	.407	0	0	2	52	3	0	1.000
TOTAL	.214	19-10	42	5	9	0	0	1	7	.286	2	1	6	2	.267	0	0	2	110	4	0	1.000

Ō

.750 .375 .385 .375 .353 .350



## 22 - JACK LITTLE INF • R/R • 6·1 • 211 • R·SO. • 2ND YEAR AT BU KATY, TEXAS (WICHITA STATE)

## **2025 SEASON HIGHS**

Hits: 3, 2x, last vs. UTSA (2/18/25) Runs: 3, vs YSU (2/15/2025) Game 1 Doubles: 1, 3x, last vs. UTSA (2/18/25) Triples: N/A Homers: 1, 2x, last vs. Auburn (3/2/25) RBI: 3, vs. YSU (2/15/2025) Game 1 Walks: 3, vs. SFA (2/25/25) Steals: 1, 2x last vs. Gonzaga (2/21/25) Hitting Streak: 4 games, 2/14/2025-2/18/25 On-Base Streak: 6 games, 2/22/2025-present

#### CAREER HIGHS \*AT WICHITA STATE

Hits: 3, 5x, last vs. UTSA (2/18/25) Runs: 3, 3x, last vs. UTSA (2/18/25) Doubles: 1, 10x, last vs. UTSA (2/18/25) Triples: 1, vs. UMass (3/26/23)\* Homers: 1, 5x, last vs. Auburn (3/2/25) RBI: 4, at UCF (5/18/23)\* Walks: 3, vs. SFA (2/25/25) Steals: 2, at Tulane (4/14/23)\* Hitting Streak: 5 games, 5/12/23-5/19/23\* On-Base Streak: 9 games, 3/24/23-4/7/23\*

## THE LITTLE FILE

- Son of Charity and Mark Little
- $\bullet$  Father, Mark, played five years in MLB
- Sister, Ryan, runs track at Texas A&M
- Majoring in health, kinesiology and leisure studies
- $\bullet$  Favorite team is the Minnesota Twins
- Favorite player is Jose Ramirez
- Entrance Music: "Change" by John Waite

## 2025 GAME-BY-GAME

#### 2025 Baylor Bears Baseball Individual Game-by-Game for Baylor (as of Mar 02, 2025)

#22 Little, Jack - 11 games (All games)

Date	Opponent	Pos	AB	R	H	RBI	2B	3B	HŖ	BB	SB	CS I	HBP	SAC	SF	GDP	Ķ	PO	A	E	Avg
Feb 14	YOUNGSTOWN STAT	*2b	5	2	2	0	0	0	0	0	0	0	0	0	0	0	0	3	2	0	.40Ō
Feb 15	YOUNGSTOWN STAT	*2b	4	3	2	3	1	0	0	1	1	0	0	0	0	0	1	0	1	1	.444
Feb 15	YOUNGSTOWN STAT	*2b	6	2	3	1	1	0	0	0	0	0	0	0	0	0	1	1	2	1	.467
Feb 18	UTSA	*2b	5	2	3	1	1	0	0	0	0	1	0	0	0	0	0	0	2	0	.500
Feb 21	GONZAGA	*2b	4	0	0	0	0	0	0	0	1	0	0	0	0	0	2	2	2	0	.417
Feb 22	GONZAGA	*1b	4	1	0	0	0	0	0	1	0	0	0	0	0	0	2	12	0	0	.357
Feb 23	GONZAGA	*2b/1b	4	0	0	0	0	0	0	2	0	0	0	0	0	0	1	5	4	0	.312
Feb 25	SFA	*2b	2	2	0	0	0	0	0	3	0	0	0	0	0	0	1	2	2	1	.294
Feb 28	vs Oregon State	*2b	3	0	1	1	0	0	0	1	0	0	0	0	0	0	1	1	0	0	.297
Mar 01	vs Ohio State	*1b	5	1	2	2	0	0	1	0	0	0	0	0	0	0	1	7	0	0	.310
Mar 02	vs Auburn	*1b	5	2	2	1	0	0	1	0	0	0	0	0	0	0	2	11	0	0	.319
Totals		11gs	47	15	15	9	3	0	2	8	2	1	0	0	0	0	12	44	15	3	.319

On base pct. .418 • Slugging pct. .511

## **BROADCAST NOTES**

- Logged multi-hit performances in his first 4 games of 2025
- Made his Baylor debut with seven hits and seven runs scored in Youngstown State series
- Hit his first two home runs as a Bear at Globe Life Field -- a two-run shot against Ohio State and a leadoff homer against Auburn.
- Did not play in 2024 after suffering season-ending injury in the preseason
- Transferred from Wichita State, where he was a 2023 All-Freshman Team selection in the American Conference

## Bears Baseball

**GAME 12 · TARLETON** 

	5 UAIL		413			UNITA	STATE															
Season	AVG.	GP·GS	AB	R	H	2B	3B	HR	RBI	SLG%	BB	HBP	SO	GDP	<b>0B</b> %	SF	SH	SB	PO	Α	E	FLD%
2023*	.250	46-45	152	34	38	7	1	3	25	.368	14	5	49	2	.326	4	2	10	31	61	7	.929
2024	.250       46.45       152       34       38       7       1       3       25       .368       14       5       49       2       .326       4       2       10       31       61       7       .929         DID NOT PLAY         .319       11.11       47       15       15       3       0       2       9       .511       8       0       12       0       .418       0       2       44       15       3       .952																					
2025	.319	11-11	47	15	15	3	0	2	9	.511	8	0	12	0	.418	0	0	2	44	15	3	.952
TOTAL	.266	57.56	199	49	53	10	1	5	34	.402	22	5	61	2	.348	4	2	12	75	76	10	.938

LITTLE'S CAREER STATS



#### 89 - RJ RUAIS LHP/UT • L/L • 6-2 • 212 • SO. • 2ND YEAR AT BU CELINA, TEXAS (CELINA HS)

## **2025 SEASON HIGHS**

Starter Innings: N/A Relief Innings: 1.1, vs. Auburn (3/2/25) Strikeouts: 1, 2x, last vs. Auburn (3/2/25) Scoreless Appearance Streak: 1 game, 2x last 3/2/25

## **CAREER HIGHS**

Starter Innings: 2.0, vs. HCU (4/2/24) Relief Innings: 3.1, vs. Texas Tech (3/17/24) Strikeouts: 4, at Oklahoma (5/10/24) Scoreless Appearance Streak: 3 games, 4/28/24-5/5/24

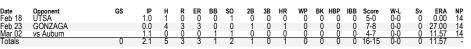
## **THE RUAIS FILE**

- Son of Erin and Phillip Ruais
- Has a sister, Elizabeth
- Majoring in finance
- $\bullet$  Favorite team is the Boston Red Sox
- Favorite player is David Ortiz
- Enjoys playing golf and fishing
- Walkup Music: "Me On You" by Muscadine Bloodline
- Entrance Music: "Run This Town" by Jay Z & Rihanna

# 2024 GAME-BY-GAME

2025 Baylor Bears Baseball Individual Game-by-Game for Baylor (as of Mar 02, 2025)

#89 Ruais, RJ - 3 appearances (All games)



- Totaled nine multi-strikeout outings in 2024
- Eight of his 22 appearances on the mound last year were scoreless
- Collected his first-career win vs. Texas Tech (3/16) after going 3.1 IP in relief

RUAIS' (	CAREER	STA	TS																			
Season	ERA	W-L	APP-GS	CG	SHO	SV	IP	Н	R	ER	BB	SO	2B	3B	HR	BF	B/AVG	WP	HBP	BK	SFA	SHA
2024	5.45	2-0	22-2	0	0-0	0	34.2	40	26	21	18	34	12	0	3	162	.299	2	4	0	2	4
2025	11.57	0-0	3-0	0	0-1	0	2.1	5	3	3	1	2	1	0	1	12	.455	0	0	0	0	0
TOTAL	5.84	2.0	25-2	0	0-1	0	37.0	45	29	24	19	36	13	0	4	174	.310	2	4	0	2	4



## 9 – HUNTER SIMMONS

1B/OF • R/R • 5-11 • 229 • R-SR. • 3RD YEAR AT BU MANSFIELD, TEXAS (HOWARD COLLEGE)

#### 2025 SEASON HIGHS

Hits: 3, 2x, last vs. YSU (2/15/2025) Game 1 Runs: 1, 6x, last vs. Ohio State (3/1/25) Doubles: 1, 2x, last vs. UTSA (2/18/25) Triples: N/A Homers: 1, vs. Ohio State (3/1/25) RBI: 2, 3x, last vs. Ohio State (3/1/25) Walks: 2, vs. YSU (2/14/2025) Steals: 1, vs. UTSA (2/18/25) Hitting Streak: 6 games, 2/14/25-2/22/25 On-Base Streak: 11 games, 2/14/25-present

## **CAREER HIGHS**

Hits: 4, 2x, last vs. Stephen F. Austin (4/4/23) Runs: 3, vs. Stephen F. Austin (4/4/23) Doubles: 1, 11x, last vs. UTSA (2/18/2025) Triples: 1, 2x, last vs. Oregon (2/17/24) Homers: 1, 6x, last vs. Ohio State (3/1/25) RBI: 4, 2x, last vs. Lamar (2/20/24) Walks: 2, 2x, last vs. YSU (2/14/2025) Steals: 1, vs. UTSA (2/18/25) Hitting Streak: 6 games, 2/14/25-2/22/25 On-Base Streak: 18 games, 5/18/23-present

## THE SIMMONS FILE

- Son of Rachel Simmons
- Has two younger brothers, Aidan and Riley
- Graduated with degree in HKLS
- Currently pursuing master's in sports management
- Favorite team is the Texas Rangers
- Favorite player is Bryce Harper
- $\bullet$  Walkup Music: "Too Hotty" by Quality Control, Migos and Eurielle
- Walkup Music: "Cameras/Good Ones Go Interlude" by Drake

## 2025 GAME-BY-GAME

#### **GAME 12 · TARLETON**

#### 2025 Baylor Bears Baseball Individual Game-by-Game for Baylor (as of Mar 02, 2025)

#9 Simmons, Hunter - 11 games (All games)


b 15       YOUNGSTOWN STAT       "dh       5       1       3       2       0	$ \begin{smallmatrix} 0 & 0 & .667 \\ 0 & 0 & .600 \\ 0 & 0 & .526 \\ 0 & 0 & .522 \\ 0 & 0 & .480 \\ 0 & 0 & .484 \\ 0 & 0 & .438 \\ 0 & 0 & .417 \\ 0 & 0 & .400 \\ 0 & 0 & .400 \\ \hline \ \ \ \ \ \ \ \ \ \ \ \ \ \ \ \ \ \$
	0 0 .400 0 0 .400

On base pct. .510 • Slugging pct. .525

Date Feb Feb Feb Feb Feb Feb Feb Mar Tota

- Currently owns a 18-game on-base streak, dating back to the Cal State Bakersfield series in 2023
- Returned to the field in season opening series vs. YSU and went 8-for-12 at the plate with five RBIs.
- Suffered a season-ending broken leg on Feb. 23 vs. Indiana after getting out to scorching start at the plate in 2024

SIMMO	NS' CA	REER S	TATS	;																		
Season	AVG.	GP·GS	AB	R	H	2B	3B	HR	RBI	SLG%	BB	HBP	SO	GDP	<b>0B%</b>	SF	SH	SB	PO	Α	E	FLD%
2021			HOV	VARD C	OLLEGE																	
2022			HOV	VARD C	OLLEGE																	
2023	.297	44-42	158	23	47	7	1	4	34	.430	13	8	33	4	.374	3	0	0	74	2	2	.974
2024	.353	5-5	17	3	6	2	1	1	6	.765	2	0	5	0	.421	0	0	0	4	0	1	.800
2025	.400	11.11	40	6	16	2	0	1	9	.525	4	5	9	2	.510	0	0	1	0	0	0	.000
TOTAL	.321	60-58	215	32	69	11	2	6	49	.474	19	13	47	6	.404	3	0	1	78	2	3	.964



## 49 - STEFAN STAHL LHP • L/L • 6-2 • 192 • JR. • 1ST YEAR AT BU **RICHARDSON, TEXAS (MCLENNAN CC)**

## 2025 SEASON HIGHS

Starter Innings: N/A Relief Innings: 2, vs. Gonzaga (2/21/25) Strikeouts: 2, vs. YSU (2/15/25) Game 2 Scoreless Appearance Streak: 2 games, 2/15/25-2/21/25

## CAREER HIGHS

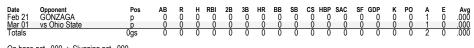
Starter Innings: N/A Relief Innings: 2, vs. Gonzaga (2/21/25) Strikeouts: 2, vs. YSU (2/15/25) Game 2 Scoreless Appearance Streak: 2 games, 2/15/25-2/21/25

## THE STAHL FILE

- Nickname is "Stef"
- Son of Cassandra and Lennart Stahl
- Has two sisters, Sophia and Linnea
- Favorite team is the Texas Rangers
- Favorite player is Josh Smith
- Is a Swedish citizen -- father, Lennart, was born there
- Majoring in applied mathematics

#### 2025 Baylor Bears Baseball Individual Game-by-Game for Baylor (as of Mar 02, 2025)

#49 Stahl, Stefan - 2 games (All games)




#### On base pct. .000 • Slugging pct. .000

				#49	Stah	I, Ste	fan -	3 app	earan	ces (	(All ga	imes)								
Date Feb 15	Opponent YOUNGSTOWN STAT	GS	<b>іР</b> 1.0	н 0	<b>R</b> 0	er 0	<b>вв</b> 0	<b>so</b> 2	<b>2B</b> 0	<b>3В</b> 0	hr 0	<b>WP</b> 0	<b>вк</b> 0	<b>нвр</b> 0	<b>IBB</b> 0	Score 12-4	<b>W-L</b> 0-0	Sv 0	<b>ERA</b> 0.00	<b>NР</b> 19
Feb 21	GONZAGA		2.0	0	0	0	0	1	0	0	0	0	0	0	0	4-0	0-0	1	0.00	24
Mar 01	vs Ohio State		0.1	1	2	2	1	0	0	0	1	0	0	0	0	8-6	1-0	1	5.40	9
Totals		0	3.1	1	2	2	1	3	0	0	1	0	0	0	0	24-10	1-0	1	5.40	-

- Earned first-career save against Gonzaga (2/21/25)
- Made Baylor debut against YSU (2/15/25) Game 2

STAHL'S	CARE	ER ST.	ATS																			
Season	ERA	W-L	APP-GS	CG	SHO	SV	IP	н	R	ER	BB	SO	2B	3B	HR	BF	B/AVG	WP	HBP	BK	SFA	SHA
2023		MC	LENNAN	CC																		
2024		MC	LENNAN	CC																		
2025	5.40	1.0	3-0	0	0-0	1	3.1	1	2	2	1	3	0	0	1	11	.100	0	0	0	0	0
TOTAL	5.40	1.0	3.0	0	0-0	1	3.1	1	2	2	1	3	0	0	1	11	.100	0	0	0	0	0



## **51 · COLE STASIO**

RHP • R/R • 6-5 • 219 • SR. • 5TH YEAR AT BU **DAVIE, FLA. (AMERICAN HERITAGE HS)** 

## 2025 SEASON HIGHS

Starter Innings: 4.0, 2x, last: vs. Gonzaga (2/23/25) Relief Innings: N/A Strikeouts: 4, vs. Gonzaga (2/23/25) Scoreless Appearance Streak: N/A

## CAREER HIGHS

Starter Innings: 4.0, 2x, last: vs. Gonzaga (2/23/25) Relief Innings: 2.2, vs. Dallas Baptist (3/7/23) Strikeouts: 4, 2x, last: vs. Gonzaga (2/23/25) Scoreless Appearance Streak: 6 games (2/19/22-4/1/22)

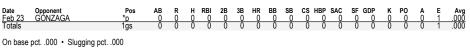
## THE STASIO FILE

- Nickname is "Stas"
- Son of Trisha and Chris Stasio
- Has a brother, Max, and a sister, Carly, who is on the Baylor equestrian team
- Father, Chris, played professionally in the Boston Red Sox and San Francisco Giants organizations
- Favorite players are Francisco Lindor and Marcus Stroman
- Entrance Music: "Goosebumps (HVME Remix)" by Travis Scott

## 2025 GAME-BY-GAME

#### 2025 Baylor Bears Baseball Individual Game-by-Game for Baylor (as of Mar 02, 2025)


#51 Stasio, Cole - 1 game (All games)



#### #51 Stasio, Cole - 3 appearances (All games)

- Made first start of the season and just second of his career, going 4.0 IP against YSU on 2/15
- Pitched just two innings in 2024 before suffering a season-ending injury
- Went 4-2 with a save as one of main bullpen pieces in 2023 before suffering a season-ending injury

STASIO'	S CARE	ER S	TATS																			
Season	ERA	W·L	APP-GS	CG	SHO	SV	IP	Н	R	ER	BB	SO	2B	3B	HR	BF	B/AVG	WP	HBP	BK	SFA	SHA
2021	9.00	0-0	1-0	0	0-0	0	1.0	1	1	1	3	2	1	0	0	7	.333	0	0	0	1	0
2022	6.75	0-0	16-0	0	0-0	0	17.1	18	16	13	9	12	2	0	6	78	.281	1	3	0	2	0
2023	5.33	4-2	17-0	0	0-0	1	27.0	29	20	16	10	22	6	0	0	116	.290	3	2	0	0	4
2024	36.00	0-0	3-1	0	0-0	0	2.0	6	8	8	3	0	1	1	0	16	.545	0	2	0	0	0
2025	6.97	1.1	3-3	0	0	0	10.1	13	8	8	7	8	2	0	0	52	.302	0	1	0	0	1
TOTAL	7.18	5-3	40-4	0	0	1	57.2	67	53	46	32	44	12	1	6	269	.303	4	8	0	3	5



## **1 - HUNTER TEPLANSZKY**

INF • S/R • 6-3 • 188 • SR. • 3RD YEAR AT BU Flower mound, texas (TCU)

## 2025 SEASON HIGHS

Hits: 1, 3x, last: vs. Ohio State (3/1/25) Runs: 1, 2x, vs. Ohio State (3/1/25) Doubles: 1, vs. Ohio State (3/1/25) Triples: N/A Homers: N/A RBI: 2, vs. Ohio State (3/1/25) Walks: 2, vs. Auburn (3/2/25) Steals: N/A Hitting Streak: N/A On-Base Streak: 2 games, 3/1/25-presemt

## **CAREER HIGHS**

Hits: 4, vs. Abilene Christian (3/28/23) Runs: 3, 2x, last vs. CSU Bakersfield (5/19/23) Doubles: 2, vs. Texas (4/14/23) Triples: 1, 2x, last vs. Sam Houston (3/21/23) Homers: 2, at Oklahoma State (3/25/23) RBI: 3, 5x, last vs. Cincinnati (3/30/24) Walks: 3, vs. Tarleton (5/7/24) Steals: 1, 5x, last vs. Sam Houston (4/23/24) Hitting Streak: 13 games, 3/28/23-4/18/23 On-Base Streak: 25 games, 3/4/23-4/18/23

## THE TEPLANSZKY FILE

- Nickname is "Plank"
- Son of Dava and Chris Teplanszky
- Has a brother, Layne
- Majoring in HKLS
- Favorite team is the Texas Rangers
- Favorite player is Randy Johnson
- $\bullet$  Played high school ball with Ty Johnson and Wesley Jordan
- Walkup Song: "Boomtown" by Treaty Oak Revival
- Walkup Song: "Good Time" by Alan Jackson

## 2025 GAME-BY-GAME

#### **2025 BAYLOR BASEBALL GAME NOTES**

#### 2025 Baylor Bears Baseball Individual Game-by-Game for Baylor (as of Mar 02, 2025)

#1 Teplanszky, Hunter - 10 games (All games)

Date           Feb 14           Feb 15           Feb 18           Feb 21           Feb 22           Feb 23           Feb 25           Feb 28           Mar 01           Mate 02           Tetala	Opponent YOUNGSTOWN STAT YOUNGSTOWN STAT UTSA GONZAGA GONZAGA GONZAGA SFA vs Oregon State vs Ohio State vs Auburn	Pos *3b 3b *3b ph/3b *3b 3b *3b *3b *3b	<b>AB</b> 3 1 4 0 1 1 3 2	R 0 0 1 0 0 0 0 1 0	H 1 0 1 0 0 0 1 0 0	<b>RBI</b> 1 0 0 1 0 0 0 2 0	2B 0 0 0 0 0 0 0 0 0 1 0	3B 0 0 0 0 0 0 0 0 0 0	HR 0 0 0 0 0 0 0 0 0	BB 0 0 1 0 0 0 0 1 2	SB 0 0 0 0 0 0 0 0 0	<b>cs</b> 0 0 0 0 0 0 0 0 0 0 0	HBP 0 0 0 0 0 0 0 0 0 0 0	SAC 0 1 0 1 0 0 0 0 0 0 0	SF 0 0 0 0 0 0 0 0 0 0 0 0	GDP 0 0 0 0 0 0 0 0 0 0 0 0	<b>K</b> 1010001101	PO 0 1 0 0 0 0 0 2 0	A 1 1 1 1 0 2 1 1	E 0 0 0 0 0 0 0 0 0 0	Avg .333 .333 .167 .286 .182 .182 .167 .154 .188 .167
Totals	VS Aubuili	6gs	18	2	3	4	1	Ŏ	Ŏ	4	Ő	Ŏ	Ŏ	2	Ő	Ö	5	4	11	Ŏ	.167

On base pct. .318 • Slugging pct. .222

## **BROADCAST NOTES**

• Has played 110 career games as a Baylor Bear, the most on the 2025 roster.

TEPLAN	SZKY'S	S CARE	ER ST	FATS		*AT T	CU															
Season	AVG.	GP·GS	AB	R	H	2B	3B	HR	RBI	SLG%	BB	HBP	SO	GDP	<b>0B</b> %	SF	SH	SB	PO	Α	E	FLD%
2022*	.167	14-4	18	1	3	1	0	0	2	.222	2	1	7	1	.286	0	0	0	6	7	0	1.000
2023	.308	47-46	172	34	53	10	2	6	34	.494	20	11	39	6	.406	4	3	3	20	67	13	.870
2024	.273	53-50	187	25	51	8	0	5	32	.396	27	6	58	1	.378	2	1	2	28	78	5	.955
2025	.167	10-6	18	2	3	1	0	0	4	.222	4	0	5	0	.318	0	2	0	4	11	0	1.000
TOTAL	.278	124-106	395	62	110	20	2	11	72	.423	53	18	109	8	.383	6	6	5	58	163	18	.925

## 2025 Baylor Bears Baseball Individual Game-by-Game for Baylor (as of Mar 02, 2025)

## #32 Bergman, Caleb - 4 games (All games)

Date Feb 14 Feb 15 Feb 23 <u>Feb 25</u> Totals	Opponent YOUNGSTOWN STAT YOUNGSTOWN STAT GONZAGA SFA	Pos of ph/or of <u>pr</u> Ogs	<b>AB</b> 0 1 0 0 1	<b>R</b> 0 0 1	H F 0 0 0 0	<b>BI</b> 2 0 0 0 0 0	2 <b>B</b> 3 <b>B</b> 0 0 0 0 0 0 0 0 0 0	0 0 0	<b>BB</b> 0 0 0 0	<b>SB</b> 0 0 1	<b>cs</b> 0 0 0 0	HBP 0 0 0 0	<b>SAC</b> 0 0 0 0	SF 0 0 0 0	<b>GDP</b> 0 0 0 0	K         PO           0         0           0         1           0         0           0         0           0         0           0         1	A 0 0 0 0	E 0 0 0 0	Avg .000 .000 .000 .000 .000
On base	pct000 • Slugging pct	000																	
			#42	2 Clev	vett, C	amde	n - 1 a	ppear	ance	(All g	ame	s)							
Date Feb 15 Totals	Opponent YOUNGSTOWN STAT	<b>GS</b>	IP 0.1 0.1	H F 1 2 1 2	<b>R ER</b> 222 222	вв 2 2	<b>SO</b> 0	2B 1 1	3B 0 0	HR 0 0	<b>WP</b> 0 0	вк 0 0	нвр 0 0	1 <b>BB</b> 0 0	Score 12-4 12-4	W-L 0-0 0-0	<b>Sv</b> 0 0	ERA 54.00 54.00	NP 20 -
			#34	Jam	eson.	Caleb	) - 3 ap	peara	nces	(All o	ame	s)							
Date	Opponent	GS	IP	н ғ	r er	BB	SO	2B	3B	HR	WP	-	нвр	IBB	Score	W-L	Sv	ERA	NP
Feb 18 Feb 25	UTSA SFA		2.0 1.2		0 0	0	1	0	0	0	0	1	1	0	5-0 9-4	0-0 0-0	0	0.00	24 14
<u>Mar 02</u> Totals	vs Auburn	0	<u>2.1</u> 6.0	2 '	<u>1 1</u> 1 1	3 4	1 3	0	0	0	0	0	2	0	<u>4-7</u> 18-11	0-0 0-0	0 0	<u>1.50</u> 1.50	47
			+	<del>1</del> 54   c	ach [	)row.	- 1 app	oaran	co (A	ll aan	199								
Date	Opponent	GS	IP "		R ER	BB	so	2B	3B	HR	WP	BK	HBP	IBB	Score	W-L	Sv	ERA	NP
Feb 25 Totals	SFA	0	0.1 0.1	1 (	<u>0</u> 0 0	0	0	0	1	0	0	0	0	0	<u>9-4</u> 9-4	<u>0-0</u> 0-0	0	0.00	8
						•													
5.4	<b>a</b> <i>i</i>	_			-		son - 1	-		-								_	
Date Feb 25	Opponent SFA	Pos p	AB 0 0	R 0 0	н ғ 0	20 0	2B 3B 0 0 0 0		BB 0	<b>SB</b> 0	0	HBP 0		0	GDP 0	к ро 0 0	A 1 1	E 0	Avg .000 .000
Totals	nat 000 · Olympian act	0gs	0	0	0	0	0 0	0	0	0	0	0	0	0	U	0 0	1	0	.000
On base	pct000 • Slugging pct	000																	
			#40	6 Mur	ry, Gra	ayson	- 3 ap	peara	nces	(All g	ames	S)							
Date Feb 15	Opponent YOUNGSTOWN STAT	GS	<b>IР</b> 0.2	0 (	<b>r er</b> 0 0	<b>BB</b> 0	<b>so</b> 1	<b>2B</b> 0	<b>3В</b> 0	hr 0	<b>WP</b> 0	0	<b>нвр</b> 0	<b>івв</b> 0	Score 12-4	<b>W-L</b> 0-0	<b>Sv</b> 0	<b>ERA</b> 0.00	<b>NP</b> 11
Feb 25 <u>Feb 28</u>	SFA vs Oregon State		2.0 1.2	0 (	0 0 0 0	0	1	0	0	0	0 0	0	0	0	9-4 3-4	1-0 <u>1-0</u>	0	0.00 0.00	17 19
Totals		0	4.1	1 (	00	0	4	0	0	0	0	0	0	0	24-12	1-0	0	0.00	-
			#	11 Pe	enderg	ırass,	Will - (	6 gam	es (A	All gar	nes)								
Date Feb 14 Feb 15 Feb 15 Feb 18 Feb 25 Feb 28 Totals	Opponent YOUNGSTOWN STAT YOUNGSTOWN STAT YOUNGSTOWN STAT UTSA SFA vs Oregon State	Pos 1b ph/1 *1b 1b *1b *1b 3gs	AB 0 b 1 5 0 4 2 12	R 0 0 0 0 0	H F 0 0 0 1 0	ВІ 2 0 0 0 1 0 1	2 <b>B</b> 3 <b>B</b> 0 0 0 0 0 0 0 0 0 0 0 0	0 0 0 0	<b>BB</b> 0 0 0 0 0	SB 0 0 0 0 0 0	<b>cs</b> 0 0 0 0 0 0	HBP 0 0 0 0 0	<b>SAC</b> 0 0 0 0 0	SF 0 0 0 1 0	GDP 0 1 0 0 0	K         PO           0         1           0         1           1         4           0         1           0         12           1         5           2         24	A 0 1 0 0 0 0	E 0 0 0 0 0	Avg .000 .000 .000 .000 .100 .083 .083
	not 077 • Slugging not	-		-					5	-	-	-	-	-	-		-	=1	

On base pct. .077 • Slugging pct. .083

### GAME 12 - TARLETON INDIVIDUAL GAME-BY-GAMES

## 2025 Baylor Bears Baseball Individual Game-by-Game for Baylor (as of Mar 02, 2025)

#### #18 Petrowski, Andrew - 1 game (All games)

Date	Opponent	Pos	AB	R	н	RBI	2B	3B	HR	BB	SB	CS	HBP	SAC	SF	GDP	κ	PO	Α	Е	Avg
Feb 23	GÓNZAGA	р	0	0	0	0	0	0	0	0	0	0	0	0	0	0	0	0	1	0	.00Ō
Totals		0gs	0	0	0	0	0	0	0	0	0	0	0	0	0	0	0	0	1	0	.000

On base pct. .000 • Slugging pct. .000

#### #18 Petrowski, Andrew - 2 appearances (All games)

Date Feb 15	<b>Opponent</b> YOUNGSTOWN STAT	GS	<b>IР</b> 1.0	н 1	<b>R</b> 0	er 0	<b>BB</b> 0	<b>so</b> 1	<b>2B</b> 0	<b>3B</b> 0	HR 0	<b>WP</b> 0	<b>вк</b> 0	<b>НВР</b> 0	<b>ІВВ</b> 0	Score 12-4	<b>W-L</b> 0-0	Sv 0	<b>ERA</b> 0.00	<b>NР</b> 26
Feb 23	GONZAGA		1.0	2	1	Ŏ	Õ	Ó	Õ	Õ	Õ	Õ	Ŏ	Õ	Õ	7-8	0-1	Ŏ	0.00	10
Totals		0	2.0	3	1	0	0	1	0	0	0	0	0	0	0	19-12	0-1	0	0.00	-

#### #5 Riebock, Pearson - 7 games (All games)

Date Feb 14	<b>O</b> pponent YOUNGSTOWN STAT	Pos pr	<b>AB</b> 0	<b>R</b> 1	н 0	<b>RBI</b> 0	<b>2B</b> 0	<b>3В</b> 0	hr 0	<b>вв</b> 0	<b>SB</b> 0	<b>cs</b> 0	<b>нвр</b> 0	SAC 0	SF 0	GDP 0	<b>к</b> 0	<b>РО</b> 0	<b>A</b> 0	Е 0	<b>Avg</b> .000
Feb 15	YOUNGSTOWN STAT	*3b	4	0	2	1	2	0	0	1	0	0	0	Ó	0	Ó	1	Ó	Ó	Ó	.500
Feb 21	GONZAGA	*3b	1	0	1	1	0	0	0	1	0	0	0	0	0	0	0	0	3	0	.600
Feb 23	GONZAGA	*3b/2b	4	2	2	2	0	0	0	0	0	0	0	1	0	0	0	0	1	2	.556
Feb 28	vs Oregon State	ph/3b	3	0	0	0	0	0	0	0	0	0	0	0	0	0	1	0	0	0	.417
Mar 01	vs Ohio State	*2b	3	1	1	0	1	0	0	1	0	0	0	0	0	0	1	0	2	0	.400
Mar 02	vs Auburn	*2b	4	0	1	0	0	0	0	0	0	0	0	0	0	0	1	1	2	0	.368
Totals		5gs	19	4	7	4	3	0	0	3	0	0	0	1	0	0	4	1	8	2	.368

On base pct. .455 • Slugging pct. .526

#### #6 Sanders, Travis - 5 games (All games)

Date	Opponent	Pos	AB	R	H	RBI	2B	3B	HR	BB	SB	cs	HBP	SAC	SF	GDP	K	PO	A	Ę	Avg
Feb 14	YOUNGSTOWN STAT	ph/3b	-2	0	0	0	0	0	0	0	0	0	0	0	0	0	0	0	0	0	.000
Feb 15	YOUNGSTOWN STAT	*3b	3	2	0	0	0	0	0	0	0	0	1	0	0	0	0	0	1	2	.000
Feb 22	GONZAGA	*2b	3	0	1	1	0	0	0	0	0	0	0	0	1	0	1	1	7	0	.125
Feb 23	GONZAGA	pr	0	1	0	0	0	0	0	0	0	0	0	0	0	0	0	0	0	0	.125
Feb 25	SFA	*3b	4	1	1	0	0	0	0	0	0	0	0	0	0	0	1	0	3	1	.167
Totals		3gs	12	4	2	1	0	0	0	0	0	0	1	0	1	0	2	1	11	3	.167


On base pct. .214 • Slugging pct. .167

## #45 Youens, John - 1 game (All games)

Date	Opponent	Pos	AB	R	н	RBI	2B	3B	HR	BB	SB	CS	HBP	SAC	SF	GDP	κ	PO	Α	Е	Avg
Feb 23	GÓNZAGA	ph	1	0	0	0	0	0	0	0	0	0	0	0	0	0	1	0	0	0	.00Ō
Totals		0gs	1	0	0	0	0	0	0	0	0	0	0	0	0	0	1	0	0	0	.000

On base pct. .000 • Slugging pct. .000

## **2025 BAYLOR BASEBALL GAME NOTES BROADCAST ROSTER**



#3 Enzo Apodaca OF • R-Sr. (2nd Year at BU) L/L • 5-9 • 194 Scottsdale, Ariz. (Gonzaga)



#29 Carson Bailey LHP • Fr. (1st Year at BU) R/L • 6-3 • 202 Richardson, Texas (J.J. Pearce HS)



#37 Cayden Baker RHP • Fr. (1st Year at BU) L/R • 6-0 • 211 Olive Branch, Miss. (Lewisburg HS)



LHP • R-Sr.. (1st Year at BU) L/L • 6-3 • 227 Round Rock, Texas (Hendrix College)



#10 Brayden Bergman RHP • Fr. (1st Year at BU) R/R • 6-1 • 200 Parker, Texas (Plano East HS)



#32 Caleb Bergman OF • Jr. (3rd Year at BU) R/R • 5-9 • 171 Parker, Texas (Plano East HS)



#2 Gavin Brzozowski 1B/OF • R-Jr. (3rd Year at BU) C • So. (2nd Year at BU) L/L • 6-1 • 198 Mansfield, Texas (Northeast Texas CC)



#15 Brayden Buchanan R/R • 6-1 • 229 Austin, Texas (Vandegrift HS)



#52 Caleb Bunch RHP • Sr. (1st Year at BU) R/R • 6-6 • 213 Keller, Texas (Northwestern State)



LHP • Jr. (3rd Year at BU) L/L • 5-11 • 191 Austin, Texas (Lake Travis HS)



#19 Cortlan Castle C • Sr. (4th Year at BU) R/R • 5-11 • 200 Woodway, Texas (Midway HS)



**#20 Brytton Clements** INF • Fr. (1st Year at BU) R/R • 6-1 • 185 Laredo, Texas (Alexander HS)



#42 Camden Clewett R/R • 5-11 • 226 Montgomery, Texas (Montgomery HS)



#30 Gabe Craig RHP/UT • Fr. (1st Year at BU) RHP • R-Sr. (3rd Year at BU) R/R • 6-5 • 209 Tyler, Texas (Tyler JC)



#48 Lucas Davenport RHP • R-So. (1st Year at BU) R/R • 6-6 • 231 Prosper, Texas (Blinn College)



#44 Will Glatch RHP • Sr. (2nd Year at BU) R/R • 6-2 • 214 Frisco, Texas (McLennan CC)




#12 Mason Green LHP • So. (2nd Year at BU) R/L • 6-2 • 218 Cypress, Texas (Cy Woods HS)



#50 Patrick Hail RHP • R-Sr. (2nd Year at BU) R/R • 6-6 • 250 Arlington, Texas (Lamar)



#26 Jack Hickerson RHP • Fr. (1st Year at BU) R/R • 6-3 • 179 Corinth, Texas (Guyer HS)



#34 Caleb Jameson LHP • Jr. (1st Year at BU) L/L • 6-0 • 184 Paris. Texas (Paris JC)



#14 Samuel Jenkins OF • Fr. (1st Year at BU) L/R • 6-2 • 220 Dallas, Texas (Trinity Christian Academy)



#23 Ty Johnson OF • Sr. (2nd Year at BU) L/R • 6-0 • 188 Flower Mound, Texas (McLennan CC)



#33 Wesley Jordan OF • Sr. (2nd Year at BU) R/R • 6-3 • 222 Highland Village, Texas (Navarro College)



#13 Tyriq Kemp INF • Sr. (2nd Year at BU) L/R • 5-7 • 156 Rotterdam. The Netherlands (Western Oklahoma CC)


## **GAME 12 · TARLETON BROADCAST ROSTER**



#4 JJ Kennett C • So. (1st Year at BU) R/R • 5-10 • 174 Mandeville, La. (Dallas Baptist)



#63 Jake Kolkhorst RHP • R-Jr. (1st Year at BU) R/R • 6-2 • 200 Brenham, Texas (Blinn College)



#54 Drew Leach RHP • R-Sr. (4th Year at BU) R/R • 6-3 • 239 Houston, Texas (Alvin CC)



INF • R-So. (2nd Year at BU) R/R • 6-1 • 211 Katy, Texas (Wichita State)



#46 Grayson Murry RHP • Jr. (1st Year at BU) S/R • 6-5 • 219 Tyler, Texas (Tyler JC)



#11 Will Pendergrass INF • R-Sr. (3rd Year at BU) R/R • 6-2 • 211 Missouri City, Texas (Cisco CC)



#18 Andrew Petrowski RHP • R-Sr. (3rd Year at BU) R/R • 6-1 • 223 San Antonio, Texas (San Jacinto CC)



#5 Pearson Riebock INF • Fr. (1st Year at BU) L/R • 6-0 • 181 Rockwall, Texas (Rockwall HS)



#89 RJ Ruais L/L • 6 2 • 212 Celina, Texas (Celina HS)




LHP/UT • So. (2nd Year at BU) INF • R-So. (1st Year at BU) R/R • 6 1 • 186 Copperas Cove, Texas (Texas Tech)



**#9 Hunter Simmons** 1B/OF • Sr. (3rd Year at BU) R/R • 5-11 • 229 Mansfield, Texas (Howard College)



#16 Hunter Snow OF • Fr. (1st Year at BU) L/R • 6-2 • 204 Carmel, Ind. (Carmel HS)



#49 Stefan Stahl LHP • Jr. (1st Year at BU) L/L • 6-2 • 192 Richardson, Texas (McLennan CC)



#51 Cole Stasio RHP • R-Sr. (5th Year at BU) R/R • 6-5 • 219 Davie, Fla. (American Heritage HS)



#1 Hunter Teplanszky INF • Sr. (3rd Year at BU) S/R • 6-3 • 188 Flower Mound, Texas (TCU)



#28 Brett White INF • Fr. (1st Year at BU) L/R • 6-1 • 210 North Liberty, Iowa (Solon HS)



#45 John Youens 1B • R-Fr. (2nd Year at BU) L/L • 6-2 • 204 Waco, Texas (Bosqueville HS)



#25 Mitch Thompson Head Coach Fort Hays State, 1988 3rd Season



#21 Zach Dillon Assistant Coach Baylor, 2005 3rd Season



#55 Sean Snedeker Assistant Coach Texas A&M, 1990 1st Season



#40 Jim Blair Assistant Coach Baylor, 2000 3rd Season



**Darin Thomas Director of Operations** Oklahoma Christian, 1989 3rd Season



Brian Furlong Director of Player Development Iowa, 2007 3rd Season