

BAYLOR

MEN'S BASKETBALL





rv/rv BAYLOR (14-7, 6-4 Big 12) vs. 13/12 TEXAS TECH (17-4, 8-2 Big 12)

Feb 4, 2025 • 8:00 pm CT • ESPN2 and The ESPN App • Listen: Baylor Sports Media Network via ESPN Central Texas Lubbock, Texas • United Supermarkets Arena (15,098) • Social Media: @BaylorMBB | #SicEm | #CultureofJOY

MEDIA INFORMATION

TV: ESPN2 and the ESPN App

Talent: Rich Hollenberg (pxp), King McClure (analyst)
BU Radio: Baylor Sports Media Network via ESPN
Central Texas 1660 AM & 92.3 FM

Talent: John Morris (pxp), Pat Nunley (analyst)
Satellite Radio: Sirius 146 or on the SXM App
Social Media: @BaylorMBB | #SicEm | #CultureofJOY
All-Time Series Baylor trails 65-83

Drew Era Baylor leads 25-16
Waco Baylor trails 40-30
Lubbock Baylor trails 22-48
Neutral Baylor trails 3-5

Last Meeting TTU won 78-68 on 3/9/24 in Lubbock

2024-25 SCHEDIII F & RESIII TS

ZUZ4-ZO SCHEDULE & RESULTS							
DATE	BU	OPP	OPPONENT	TV T	IME/SCORE		
N4	8/8	6/7	at Gonzaga ¹	ESPN2	L, 63-101		
N9	8/8	16/16	vs. Arkansas ²	ESPNU	W, 62-67		
N12	12/14	- -	SAM HOUSTON	ESPN+	W, 104-67		
N17	12/14	- -	TARLETON	ESPN+	W, 104-41		
N21	13/14	22/21	vs. St. Johns ²	CBSSN	W, 99-98 ^{20T}		
N22	13/14	11/9	vs. Tennessee ²	CBSSN	L, 62-77		
N27	17/18	- -	NEW ORLEANS	ESPN+	W, 91-60		
D4	15/16	25/rv	vs. UCONN ³	FS1	L, 76-72		
D9	rv/25	- -	ACU	CBSSN	W, 88-57		
D11	rv/25	- -	NORFOLK STATE	ESPN+	W, 94-69		
D27	25/23	- -	ARLINGTON BAPTIST	ESPN+	W, 107-53		
D31	25/21	- -	UTAH	ESPN+	W, 81-56		
J4	25/21	3/3	 at Iowa State 	CBS	L, 55-74		
J7	rv/rv	rv/rv	 CINCINNATI 	ESPN+	W, 68-48		
J11	rv/rv	- -	 at Arizona State 	ESPN+	W, 72-66 ^{0T}		
J14	25/24	rv/rv	 at Arizona 	ESPN	L, 70-81		
J19	25/24	- -	• TCU	ESPN	L, 71-74		
J22	rvrv	- -	 KANSAS STATE 	ESPNU	W, 70-62		
J25	rv/rv	- -	at Utah	ESPN2	W, 76-61		
J28	rv/rv	- -	at BYU	ESPN2	L, 89-93 ⁰⁷		
F1	rv/rv	11/11	 KANSAS 	ESPN	W, 81-70		
F4	rvrv	13/12	 at Texas Tech 	ESPN2	8pm		
F8	rv/rv	- -	• UCF	ESPN+	1pm		
F10	- -	- -	 at Houston 	ESPN	8pm		
F15	- -	- -	 WEST VIRGINIA 	ESPN/2	1 pm		
F17	- -	- -	 ARIZONA 	ESPN	9pm		
F22	- -	- -	 at Colorado 	ESPN	3pm		
F25	- -	- -	 at Cincinnati 	ESPN2	6pm		
M1	- -	- -	 OKLAHOMA STATE 	ESPN+	7pm		
M4	- -	- -	at TCU	ESPN+	7pm		
M8	- -	- -	 HOUSTON 	ESPN/2	8pm		
M11-I	W15		Big 12 Championship	TBD/TBD			

SCHEDULE KEY

- 1 Veterans Memorial Arena; Spokane, Wash
- 2 American Airlines Center; Dallas, Texas
- 3 Continental Tire Baha Mar Championship; Nassasu, Bahamas
- 4 Big 12-Big East Battle; Storrs, Conn. (Gampel Pavilion)
- 5 Big 12 Championship; Kansas City, Mo. (T-Mobile Center)

Rankings: AP/Coaches at time of game; All times Central

BAYLOR ATHLETICS COMMUNICATIONS MATT ROBERTS Director of Athletic Communications

254-227-2280 • WM Roberts@baylor.edu

STORY LINES

- Fresh off its biggest win of the season against No. 11 Kansas, Baylor heads to the Hub City for a Super Tuesday Showdown in search of another ranked win against former Baylor player and Scott Drew Assistant, Grant McCasland on ESPN2
- Drew split two meetings with McCasland last year, and is 2-4 against his former assistants
- Tuesday is the only regular-season meeting between these two teams, marking the first time since 1957 the Bears and Red Raiders will not play home-and-home
- This is the first meeting since February 16, 2019, where BU enters as the lower-ranked team
- The Bears have won seven of the last 10 meetings against Tech, including three of the last four
- In the last meeting, the Bears erased a 16-point second-half lead by the Red Raiders to lead by one with 7:25 to play, but Tech went on a 14-2 run, to go back in front by 10 and closed out the game
- Baylor has 70 conference wins over the last six seasons, second only to Kansas' 72, the next closest team in that span is Texas Tech with 54
- BU is 32-17 in Big 12 Road games since 2019-20, The best mark in the league in that span
- The last time out, Baylor won its fifth-straight game against the Kansas Jayhawks in dramatic fashion, 81-70
- Down by 19 at the break, BU erased the KU lead less than seven minutes into the second half, and matched the largest halftime comeback in Big 12 history
- In the process Baylor became the only team over the last 15 seasons to beat a ranked opponent by double-digits after trailing by 20+ points
- Drew is one of six active coaches with a national title, and now has wins over three of the other five (Calipari, Pitino and Self)
- Baylor freshmen VJ Edgecombe and Robert Wright have taken their games to the next level, averaging 22.2 and 14.8 points per game, respectively, over the last five games, and are the two highest-scoring freshmen in the league
- Wright was named the Big 12's Newcomer of the Week, after Edgecombe picked up co-honors last week, becoming the first Baylor duo to win newcomer of the week in consecutive weeks
- Against BYU, Wright and Edgecombe became the first BU true freshmen to each score 20 points in the same game since John Lucas III and Lawrence Roberts did it against UNT in December of 2001
- Edgecombe has seven 15+ point performances in Big 12 Play, and now ranks fifth in the conference in points per game in league play (18.1)
- Across his last five games, Edgecombe is averaging 22.2 points per game, shooting 50% from the field and 58% from three-point range
- With his 78th career double-double against the Jayhawks, Norchad Omier moved into a tie for 11th in NCAA history with three players including UCLA's Lew Alcindor (Kareem Abdul-Jabbar), one more moves him into the top-10 all-time
- BU is 169-102 in Big 12 play in 15 seasons since 2010 after going 59-149 in the league's first 13 seasons
- Five of Baylor's seven losses have come against teams that have been ranked in the top-10 at some point this season, while Gonzaga, Tennessee, UConn and Iowa State have been ranked in the top 3
- The Bears lead the conference and rank seventh in the Power-5 with 13.4 offensive rebounds per game

DAVIOR COOK OF OTATO

• Sitting at +2.9, BU is third in the Big 12 conference in turnover margin

TEARA INCODRAATION

• Baylor has had its full complement of rotation players available for just four full games this season

IEAI	VIINFURIVIATIUN			BAYLUK 20	U24:	25 8	IAI	S	
BAYLOR (14-7,	6.4 Rig 12)	#	P	NAME	YR	PPG	RPG	APG	MPG
Ranking	RV — AP. RV — Coaches	15	F	Norchad Omier	5th	15.4	10.3	1.0*	29.2
Head Coach	Scott Drew (Butler, 1993)	7	G	VJ Edgecombe	Fr.	14.9	5.3	3.2	31.3
Career Record	478-262 (23rd season)	1	G	Robert Wright	Fr.	13.0	2.2	4.9	30.0
BU Record	458-251 (22nd season)	3	G	Jeremy Roach	5th	11.9	1.9	3.5	31.9
vs. Tech	25-16	2	G	Jayden Nunn	Sr.	9.7	3.1	1.9	30.8
		32	F	Jalen Celestine	Gr.	8.5	2.9	0.6	23.8
TEXAS TECH	17-4, 8-2 Big 12)	17	F	Josh Ojianwuna	Jr.	7.5	6.8	0.8*	25.4
Ranking	13 — AP, 12 — Coaches	13	G	Langston Love	RJr.	6.5	2.5	1.0	21.9
Head Coach	Grant McCasland (Baylor, 1999)	5	F	Jason Asemota	Fr.	1.8	1.9	0.3	7.7
TTU Record	40-15 (Second Season)	25	G	Omar Adegbola	RFr.	1.3	0.3	0.1	2.3
Career Record	251-104 (11th Season)	22	F	Marino Dubravcic	Fr.	1.1	0.8	0.0*	2.6
vs. Baylor	1-1	21	G	Davidson Hubbard	Gr.	0.8	0.6	0.0	2.3
SID	Wes Bloomquist — Wes.Bloomquist@ttu.edu	* -	olocl	ks per game					

PRONUNCIATIONS

Omar ADEGBOLA AH-deg-bowl-uh Jason ASEMOTA AH-su-MOAT-uh Jalen CELESTINE Cell-LESS-steen MARINO DUBRAVCIC Muh-REEN-o Do-BRA-vuh-chich

VJ **EDGECOMBE** EDGE-comb

YANIS NDJONGA YAW-ness JOHN-go Josh OJIANWUNA Oh-JON-wuh-nuh **NORCHAD OMIER** NOR-chad OH-meer

BAVIOR IN THE BANKINGS

DYLLEO		IIL IIAIVINI	us
WEEK	W/L	AP	COACHES
Preseason	0-0	8th(1,109)	8th (545)
Nov. 11	1-1	12th (806)	14th (328)
Nov. 18	3-1	13th (765)	14th (370)
Nov. 25	4-2	17th (482)	18th (244)
Dec. 2	5-2	15th (567)	16th (262)
Dec. 9	5-3	RV (150)	25th (99)
Dec. 16	7-3	RV (115)	RV (79)
Dec. 23	7-3	25 (123)	23 (83)
Dec. 30	8-3	25 (139)	21 (113)
Jan. 6	9-4	RV (32)	RV (49)
Jan. 13	11-4	25th (119)	24th (72)
Jan. 20	11-6	RV (4)	RV (2)
Jan. 27	13-6	RV (8)	RV (4)
Feb. 3	14-7	RV (3)	RV (1)

ACTIVE STREAKS

CONSECUTIVE STARTS

Norchad Omier (21 at BU)

Josh Ojianwuna 21 13 VJ Edgecombe

5 Robert Wright

4 Jayden Nunn

CONSECUTIVE GAMES PLAYED

Jayden Nunn (56 at BU)

Josh Oiianwuna 58

34 Norchad Omier (21 at BU)

21 Robert Wright 13

VJ Edgecombe 5

Jalen Celestine

4 Jason Asemota

CONSECUTIVE GAMES WITH 3-POINTER

10	Norchad Omier
9	Jalen Celestine
8	VJ Edgecombe
3	Jeremy Roach

CONSECUTIVE GAMES WITH 10+ POINTS

8	VJ Edgecombe
3	Norchad Omier
2	Jeremy Roach
3	Robert Wright

2

QUICK HITS

- Baylor is the only team in the country to be a top-3 seed in each of the last four NCAA Tournaments
- BU joins Gonzaga, Kansas and Houston as one of four teams to win a game in each of the last five NCAA Tournaments.
- The Bears are the only team in the Big 12 with 11+ conference wins in a Power-5 conference in five-straight seasons.
- The Bears have now been ranked in the top-10 for a sixth-straight year, one of just five programs (Duke, Gonzaga, Kentucky and Kansas) to accomplish that feat.
- Selected 19th overall by the New Orleans Pelicans in June's NBA Draft, Ja'Kobe Walter gave BU four-straight top-19 picks for the first time in program history, the only school in the country to claim that distinction (Keyonte George 16th overall to Utah, Jeremy Sochan 9th overall to San Antonio in 2022 Davion Mitchell 9th overall to Sacramento in 2021).
- The Bears have had 13 picks in the last 12 drafts, which is the most in the state of Texas and second-most in the Big 12 since 2012
- Baylor is on a school-record streak of 12-consecutive postseason appearances, the nations fifth-longest active streak
- The Bears have gone to 10 NCAA Tournaments and two National Invitation Tournaments since 2012.
- BU is 79-9 in home games over the last six seasons.
- Baylor is 35-20 against ranked teams over the last six seasons, including a 17-4 mark at home.
- Baylor will play its first full season in the brand-new state of the art Foster Pavilion
- Baylor has reached the 25-win milestone in three of the last five seasons and in 7 of the last 15 years. Prior to that, BU reached 25 wins just once in the program's first 103 years (25-5 in 1945-46).
- Baylor's 70-26 Big 12 record over the last six seasons is the second best record of any Power-5 team in that span
- Head coach Scott Drew is in his 22nd season at Baylor with a school-record 458 career victories.
- Drew is tied for the eighth longest-tenured head coach in Division I men's college basketball.
- Drew is a part of the second-winningest college basketball family. Entering the 2024-25 season, Scott, his brother Bryce (GCU) and their Dad Homer combined for 1,393 wins, 250 wins behind the Iba Family for most wins among father/son combinations in division I college basketball.
- Baylor is playing its 710th game of the 22-year Drew era more than half (394) have been as a ranked team.
- Over the last six seasons, Baylor is 108-13 when leading at the half and 133-20 when taking a 2nd-half lead.
- The Bears have been ranked in 103 of the last 110 AP Polls, after having it's 36-week streak snapped on Dec. 9th
- BU spent a school-record 54-straight weeks ranked in the top-10 of the AP Poll, from Dec. 16, 2019-Dec 5, 2022.
- BU set a school-record streak of 65-straight weeks ranked in the AP Top 25 from Nov. 5, 2019 to Jan 9, 2023 (1,161 Days).
- Baylor has been ranked in all 25 spots in the AP Top 25 at some point in the last 8 years.
- Baylor has been No. 1 ranked in 4 of the last 9 seasons (Gonzaga, Duke and Kansas are only others).
- Baylor and Kansas are the only Power-5 schools to win 18+ games every year since 2008.
- BU has built double-digit leads in 130 of 166 games over the last five seasons (121-8).
- Baylor has won 90% of its games when leading at the half since 2011-12 (258-30).
- Entering 2024-25, Baylor is averaging 24.5 wins per season since 2011-12.
- Baylor's 333 wins since 2011-12 are second-most in the Big 12 behind only Kansas (370). • Baylor is 424-182 since 2007-08, the first year Drew's staff had a full allotment of scholarships.
- Thirteen of Baylor's 14 starting point guards under Drew have earned All-Big recognition (17 of last 18 seasons).
- Baylor is 142-42 over the last six seasons, the nation's second-best winning percentage among Power-5 teams in that span (.772%)

2024-25 BAYLOR BASKETBALL ROSTER

	ZT ZU DA I EUII DAUI	N-11-7-	444	OOIL			
NO.	NAME	POS.	HT.	WT.	CL.	EXP.	HOMETOWN/HIGH SCHOOL (PREVIOUS COLLEGE)
1	Robert Wright III	G	6-1	183	F		Wilmington Delaware/Montverde Academy
2	Jayden Nunn	G	6-4	190	S		Flint, Mich./Dream City Academy/ VCU
3	Jeremy Roach	G	6-2	180	5th		Leesburg, Va./St. Paul VI/Duke
5	Jason Asemota	F	6-8	200	F		Lynn, Mass./Hillcrest Prep
7	VJ Edgecombe	G	6-5	180	F		Bimini Bahamas/Long Island Lutheran HS
11	Kaleb Jackson	G	6-2	175	F		Lake Forest, Illinois/Carmel Catholic HS/
13	Langston Love	G	6-5	210	R-Jr		Universal City, Texas/ Montverde Academy
15	Norchad Omier	F	6-7	244	5th		Bluefields Nicaragua/Miami Prep (Fla.)/ Arkansas State/ Miami
17	Josh Ojianwuna	F	6-10	230	Jr		Asaba, Nigeria/NBA Global Academy
21	Davidson Hubbard	G	6-5	215	GS		Charlotee, N.C./Ardrey Kell/Hampden-Sydney
22	Marino Dubravcic	F	6-10	228	F		Split, Croatia/Obrtna tehnicka
25	Omar Adegbola	G	6-4	205	R-Fr		Houston, Texas/Montverde Academy
32	Jalen Celestine	G	6-7	215	GS		Ajax, Ontario/Long Island Lutheran HS/ California
41	Yanis Ndjonga	F	6-7	210	R-So		Yaounde, Cameroon/College Francois-Xavier Vogt/New Mexico Military Institute
43	Cameron Carr	G	6-5	175	So.		Eden Prairie, Minn. / Link Academy (Tennessee)

Head Coach: Scott Drew (Butler, 1993), 22nd season at Baylor (23rd season as a Division 1 Head Coach)

Assistant Coach: Jared Nuness (Valparaiso, 2001), 15th season at Baylor Assistant Coach: Tweety Carter (Baylor, 2010) Third season at Baylor

Assistant Coach: Bill Armstrong (Link Academy, 2024) First season at Baylor Assistant Coach: Steve Henson (Kansas State, 1990) First season at Baylor

Assistant Coach: Melvin Hunt (Baylor, 1987) First season at Baylor

Director of Basketball Operations: Ty Beard (Baylor, 2009), Eighth season at Baylor

General Manager: Jason Smith (Baylor, 2007), Fourth season at Baylor

Director of Video Operation: Gabe Awbrey (Manhattan Christian College, 2022), First Season at Baylor

Director of Athletics Performance: Charlie Melton (Baylor, 2005), 22nd season at Baylor Assistant AD of Athletic Medicine: Dave Snyder (Baylor 2017), Seventh year at Baylor

ONE OF THE GREATEST REBUILDS IN NCAA HISTORY

- Scott Drew became Baylor's head coach in 2003, starting of one of the greatest rebuilds in NCAA history.
- Drew is one of eight active men's Division I coaches with at least 400 wins at their current school.
- Drew is one of 2 active coaches to have won an NCAA Title and an NIT Title. He is the only active coach to have won both at the same school (John Calipari NCAA: Kentucky, NIT: Memphis).
- Drew was named 2020 NBC Sports National Coach of the Year and 2017 Basketball Times National COY.
- Drew is now in his 22nd season at Baylor and is the school's all-time wins leader (458).
- Baylor has a .700 winning percentage (424-181) since Drew's first year with no scholarship restrictions in 2007-08 and a .712 winning percentage (333-134) over the last 12 seasons since 2011-12.
- Drew (54) is the second-youngest active collegiate head coach to win a National Championship.
- Drew is one of just seven active coaches with at least 450 wins at their current institution (Mark Few, Tom Izzo, Bill Self, Greg Kampe, Randy Bennett, Matt Painter)
- In Drew's first 21 seasons at Baylor, 58 players have gone on to professional careers.
- Was announced as a member of the Texas Sports Hall of Fame Class of 2023.
- He was the 23rd BU player or coach to be inducted into the Texas Sports Hall of Fame

NATION'S-BEST 35-20 VS. RANKED TEAMS OVER LAST FIVE SEASONS

- Baylor is 35-20 against AP Top-25 ranked teams since 2019-2020, the second-best mark in the nation.
- BU is 17-4 at home vs. ranked teams in the last five seasons wins vs. #12 Arizona (Dec. 2019), #18 Butler (Dec. 2019), #14 West Virginia (Feb. 2020), #9 Kansas (Jan. 2021), #17 Oklahoma State (March 2021), #18 Texas Tech (March 2021), #6 Villanova (Dec. 2021), #20 Texas (Feb. 2022), #5 Kansas (Feb. 2022), #9 Kansas (Feb. 2023), #8 Texas (Feb. 2023), #18 BYU (Jan. 2024), #12 Iowa State (Feb. 2024), #23 Texas Tech, #25 Oklahoma, No. 7 Kansas (March 2024), and No. 11 Kansas (Feb. 2024) and Iosses by 3 points to #3 Kansas (Feb. 2020) and #19 Texas Tech (Jan. 2022).
- The record includes 18-17 away from home, with neutral wins vs. #17 Villanova (Nov. 2019), vs. #5 Illinois (Nov. 2020), vs. #18 Villanova (March 2021), vs. #10 Arkansas (March 2021), vs. #6 Houston (April 2021), #1 Gonzaga (April 2021), #8 UCLA and #14 Gonzaga, with road wins at #22 Texas Tech (Jan. 2020), at #4 Kansas (Jan. 2020), at #15 Texas Tech (Jan. 2021), at #6 Texas (Feb. 2021), at #6 West Virginia (March 2021), at #8 Iowa State (January 2022), at #21 Texas (Feb. 2022), at #17 TCU (Feb. 2023) and vs. Arkansas (Nov. 2024)

WEST TEXAS TUSSLE

- Baylor heads to the Hub City for a Super Tuesday Showdown in search of another ranked win against former Baylor player and Scott Drew Assistant, Grant McCasland
- Tuesday is the 149th all-time meeting between Baylor and Texas Tech, with the Red Raiders holding an 83-65 edge, while BU leads 25-16 in the Drew era
- Drew split two meetings with McCasland last year, and is 2-4 against his former assistants
- Tuesday is the only regular-season meeting between these two teams, marking the first time since 1957 the Bears and Red Raiders will not play home-and-home
- This is the first meeting since February 16, 2019, where BU enters as the lower-ranked team
- The Bears have won seven of the last 10 meetings against Tech, including three of the last four
- In the last meeting, the Bears erased a 16-point second-half lead by the Red Raiders to lead by one with 7:25 to play, but Tech went on a 14-2 run, to go back in front by 10 and closed out the game
- Baylor has 70 conference wins over the last six seasons, second only to Kansas' 72, the next closest team in that span is Texas Tech with 54

UP NEXT

- Baylor hosts UCF in the second meeting between the two teams and the Knights' first visit to Waco
- BU heads for a big Monday matchup with the Houston Cougars on Feb. 10, its first visit to Houston since Nov. 30, 2022

MILESTONE WATCH

- Norchad Omier is tied for 11th in NCAA history with 78 career double-doubles, tied with three players, including Kareem Abdul-Jabbar. One more double-double and he will tie for the 10th-most in NCAA history
- Rob Wright has 102 assists, 18 shy of John Lucas III's BU freshman record of 120
- Jeremy Roach has 455 career assists, 45 away from 500 for his career
- Davidson Hubbard has played in 100 career games and is 9 made three-pointers away from 100 for his career
- Scott Drew is 7 wins away from 200-career Big 12 wins

NOTABLE STREAKS

- BU is 107-3 in its last 110 games when shooting a higher percentage than its opponent (losses @ BYU x2 and @ UCONN)
- Baylor has won 65 of it's last 66 games when shooting 50% or higher (only loss 1/25/25 @ BYU)
- BU had its streak snapped of 36-straight appearances in the top-25 of the AP Poll, which was the 8th-longest
 active streak in the nation, the fourth-longest in the Big 12 and the second-longest in program history.
- The Bears have been ranked in 103 of the last 110 AP Polls.



SCOTT DREW HEAD COACH 22ND SEASON AT BAYLOR

THE DREW FILE

PERSONAL

Birthdate: Oct. 23, 1970 Birthplace: Kansas City, Mo.

Family: Wife, Kelly; daughter Mackenzie, sons Peyton and Brody

EDUCATION

College: Butler, 1993; Valparaiso, 1994 (Master's)

COACHING EXPERIENCE

1993-01 Valparaiso (assistant coach)
2001-02 Valparaiso (associate head coach)
2002-03 Valparaiso (head coach)
2003-pres. Baylor (head coach)

THE DREW WORKSHEET

YEAR	SCHOOL	OVERALL	CONF.
2002-03	Valparaiso	20-11	12-2
2003-04	Baylor	8-21	3-13
2004-05	Baylor	9-19	1-15
2005-06‡	Baylor	4-13	4-12
2006-07	Baylor	15-16	4-12
2007-08	Baylor ¹	21-11	9-7
2008-09	Baylor ²	24-15	5-11
2009-10	Baylor ¹	28-8	11-5
2010-11	Baylor	18-13	7-9
2011-12	Baylor ¹	30-8	12-6
2012-13*	Baylor ²	23-14	9-9
2013-14	Baylor ¹	26-12	9-9
2014-15	Baylor ¹	24-10	11-7
2015-16	Baylor ¹	22-12	10-8
2016-17	Baylor ¹	27-8	12-6
2017-18	Baylor ²	19-15	8-10
2018-19	Baylor ¹	20-14	10-8
2019-20	Baylor ³	26-4	15-3
2020-21	Baylor ¹	28-2	13-1
2021-22	Baylor ¹	27-7	14-4
2022-23	Baylor ¹	23-11	11-7
2023-24	Baylor ¹	24-11	11-7
2024-25	Baylor	14-7	6-4
TOTAL	23rd season	478-262	205-175
BAYLOR	22nd season	458-251	193-173

‡ Baylor played no non-conference schedule due to NCAA sanctions.

DREW VS 2024-25 OPPONENTS

DREW VS. 2024-25 OPPUNENTS	
OPPONENT	CAREER
Abilene Christian	1-0
Arizona	2-1
Arizona State	6-0
Arkansas	
Arlington Baptist	1-0
BYU	4-2
Cincinnati	3-1
Colorado	7-6
Gonzaga	2-5
Houston	
Iowa State	
Kansas	
Kansas State	
New Orleans	
Norfolk State	
Northwestern State	
Oklahoma State	
Sam Houston	
St. Johns	
Tarleton	
TCU	
Tennessee	
Texas Tech	
UCF	
UCONN	
Utah	
West Virginia	1/-8
CAREER W-L TOTAL	4/8-262

^{*} Two of Baylor's wins were credited to interim head coach Jerome Tang. ¹ NCAA Tournament Appearances | ² NIT Appearances | ³ COVID-19 pandemic

MISCELLANEOUS STATISTICS Current Streak Won 1 Current Home Streak Lost 1 Current Road Streak Lost 1 Current Road Streak Lost 1 Last Win Feb. 1 vs. Kansas (81-70) Last Home Win Nov. 21 vs. St. John's (99-98²⁰⁷) Last Neutral Win Jan. 25 at Utah (76-61) Last Loss Jan. 28 at BYU (89-93) Last Home Loss Jan. 19 vs. TCU (71-74) Last Neutral Loss Nov. 22, 2024 vs. Tennessee (62-77) Last Road Loss Jan. 28 at BYU (89-93)

2024-25 RECORD BY STARTING LINEUP

Roach (g), Nunn (g), Edgecombe (g), Omier (f), Ojianwuna (f)	9-4
Roach (g), Nunn (g), Love (g), Omier (f), Ojianwuna (f)	0-1
Wright (g), Nunn (g), Edgecombe (g), Omier (f), Ojianwuna (f)	2-0
Wright (g), Roach (g), Edgecombe (g), Omier (f), Ojianwuna (f)	0-1
Wright (g), Nunn (g), Edgecombe (g), Omier (f), Ojianwuna (f)	3-1

RECORD WHEN 2024-25 DREW ALL B12 ERA Leading or tied at halftime 11-2 4-1 37-60 Trailing at halftime 3-5 2-3 89-191 Shoot 50 percent or higher 6-1 1-1 207-13 Shoot lower than 50 percent 8-6 5-3 252-239 Shoot lower percentage than opp 3-6 2-4 76-220 Opp. shoot lower than 50 percent 12-2 5-2 423-135 Opp. shoot 50 percent or higher 1-5 0-3 36-117 Score 60-plus points 0-1 0-1 18-55 Score 60-plus points 14-6 6-3 442-197 Score 70-plus points 9-1 2-1 202-17 Score 80-plus points 9-1 2-1 202-17 Score 90-plus points 9-1 2-1 202-17 Score 100-plus points 3-0 0-0 88-5 Score fewer than 50 points 2-0 1-0 48-1 <t< th=""></t<>
ALL B12 ERA Leading or tied at halftime 11-2 4-1 370-60 Trailing at halftime 3-5 2-3 89-191 Shoot 50 percent or higher 6-1 1-1 207-13 Shoot lower than 50 percent 8-6 5-3 252-239 Shoot higher pct than opponent 11-1 4-0 384-31 Shoot lower percentage than opp 3-6 2-4 76-220 Opp. shoot lower than 50 percent 12-2 5-2 423-135 Opp. shoot 50 percent or higher 1-5 0-3 36-117 Score fewer than 60 points 0-1 0-1 18-55 Score 60-plus points 14-6 6-3 442-197 Score 70-plus points 9-1 2-1 202-17 Score 80-plus points 6-0 0-0 88-5 Score 100-plus points 2-0 1-0 48-1 Opp. score fewer than 50 points 2-0 1-0 48-1 Opp. score fewer than 70 points 12-0 5-0 326-59 Op
Leading or tied at halftime 11-2 4-1 370-60 Trailing at halftime 3-5 2-3 89-191 Shoot 50 percent or higher 6-1 1-1 207-13 Shoot lower than 50 percent 8-6 5-3 252-239 Shoot higher pct than opponent 11-1 4-0 384-31 Shoot lower percentage than opp 3-6 2-4 76-220 Opp. shoot lower than 50 percent 12-2 5-2 423-135 Opp. shoot 50 percent or higher 1-5 0-3 36-117 Score 60-plus points 0-1 0-1 18-55 Score 60-plus points 13-4 5-3 381-88 Score 70-plus points 9-1 2-1 202-17 Score 80-plus points 9-1 2-1 202-17 Score 90-plus points 3-0 0-0 38-5 Score 100-plus points 3-0 0-0 32-1 Opp. score fewer than 50 points 2-0 1-0 48-1 Opp. score fewer than 70 points 12-0 5-0 326-59
Trailing at halftime 3-5 2-3 89-191 Shoot 50 percent or higher 6-1 1-1 207-13 Shoot lower than 50 percent 8-6 5-3 252-239 Shoot lower than 50 percent 11-1 4-0 384-31 Shoot lower percentage than opp 3-6 2-4 76-220 Opp. shoot lower than 50 percent 12-2 5-2 423-135 Opp. shoot 50 percent or higher 1-5 0-3 36-117 Score fewer than 60 points 0-1 0-1 18-55 Score 60-plus points 14-6 6-3 442-197 Score 70-plus points 13-4 5-3 381-88 Score 80-plus points 9-1 2-1 202-17 Score 90-plus points 3-0 0-0 38-5 Score 100-plus points 3-0 0-0 32-1 Opp. score fewer than 50 points 2-0 1-0 48-1 Opp. score fewer than 60 points 5-0 20 164-9 Opp. score fewer than 70 points 12-0 5-0 326-5
Shoot lower than 50 percent 8-6 5-3 252-239 Shoot higher pct than opponent 11-1 4-0 384-31 Shoot lower percentage than opp 3-6 2-4 76-220 Opp. shoot lower than 50 percent 12-2 5-2 423-135 Opp. shoot 50 percent or higher 1-5 0-3 36-117 Score fewer than 60 points 0-1 0-1 18-55 Score 60-plus points 14-6 6-3 442-197 Score 70-plus points 9-1 2-1 202-17 Score 80-plus points 6-0 0-0 88-5 Score 100-plus points 3-0 0-0 32-1 Opp. score fewer than 50 points 2-0 1-0 48-1 Opp. score fewer than 60 points 5-0 2-0 164-9 Opp. score fewer than 70 points 12-0 5-0 326-59 Opp. score 80-plus points 1-3 0-2 26-86 Opp. score 90-plus points 1-2 0-1 5-25 More rebounds than opponent 12-2 6-0
Shoot higher pct than opponent 11-1 4-0 384-31 Shoot lower percentage than opp 3-6 2-4 76-220 Opp. shoot lower than 50 percent 12-2 5-2 423-135 Opp. shoot 50 percent or higher 1-5 0-3 36-117 Score fewer than 60 points 0-1 0-1 18-55 Score 60-plus points 14-6 6-3 442-197 Score 70-plus points 13-4 5-3 381-88 Score 80-plus points 9-1 2-1 202-17 Score 90-plus points 6-0 0-0 88-5 Score 100-plus points 3-0 0-0 32-1 Opp. score fewer than 50 points 2-0 1-0 48-1 Opp. score fewer than 60 points 5-0 2-0 164-9 Opp. score fewer than 70 points 12-0 5-0 326-59 Opp. score fewer than 80 points 13-4 6-2 430-165 Opp. score 90-plus points 1-2 0-1 5-25 More rebounds than opponent 12-2 6-0
Shoot lower percentage than opp 3-6 2-4 76-220 Opp. shoot lower than 50 percent 12-2 5-2 423-135 Opp. shoot 50 percent or higher 1-5 0-3 36-117 Score fewer than 60 points 0-1 0-1 18-55 Score 60-plus points 14-6 6-3 442-197 Score 70-plus points 9-1 2-1 202-17 Score 80-plus points 6-0 0-0 88-5 Score 100-plus points 3-0 0-0 32-1 Opp. score fewer than 50 points 2-0 1-0 48-1 Opp. score fewer than 60 points 5-0 2-0 164-9 Opp. score fewer than 70 points 12-0 5-0 326-59 Opp. score fewer than 80 points 1-3 0-2 26-86 Opp. score 80-plus points 1-2 0-1 5-25 More rebounds than opponent 12-2 6-0 342-98 Equal/fewer rebounds than opp. 2-5 0-4 118-153 Fewer turnovers than opp. 10-3 3-2
Opp. shoot lower than 50 percent 12-2 5-2 423-135 Opp. shoot 50 percent or higher 1-5 0-3 36-117 Score fewer than 60 points 0-1 0-1 18-55 Score 60-plus points 14-6 6-3 442-197 Score 70-plus points 13-4 5-3 381-88 Score 80-plus points 9-1 2-1 202-17 Score 90-plus points 6-0 0-0 88-5 Score 100-plus points 3-0 0-0 32-1 Opp. score fewer than 50 points 2-0 1-0 48-1 Opp. score fewer than 60 points 5-0 2-0 164-9 Opp. score fewer than 70 points 12-0 5-0 326-59 Opp. score fewer than 80 points 1-3 0-2 26-86 Opp. score 80-plus points 1-2 0-1 5-25 More rebounds than opponent 12-2 6-0 342-98 Equal/fewer rebounds than opp. 2-5 0-4 118-153 Fewer turnovers than opp. 10-3 3-2 <td< td=""></td<>
Opp. shoot 50 percent or higher 1-5 0-3 36-117 Score fewer than 60 points 0-1 0-1 18-55 Score 60-plus points 14-6 6-3 442-197 Score 70-plus points 13-4 5-3 381-88 Score 80-plus points 9-1 2-1 202-17 Score 90-plus points 6-0 0-0 88-5 Score 100-plus points 3-0 0-0 32-1 Opp. score fewer than 50 points 2-0 1-0 48-1 Opp. score fewer than 60 points 5-0 2-0 164-9 Opp. score fewer than 70 points 12-0 5-0 326-59 Opp. score fewer than 80 points 13-4 6-2 430-165 Opp. score 80-plus points 1-3 0-2 26-86 Opp. score 90-plus points 1-2 0-1 5-25 More rebounds than opponent 12-2 6-0 342-98 Equal/fewer rebounds than opp. 2-5 0-4 118-153 Fewer turnovers than opp. 10-3 3-2 253-84
Score 60-plus points 14-6 6-3 442-197 Score 70-plus points 13-4 5-3 381-88 Score 80-plus points 9-1 2-1 202-17 Score 90-plus points 6-0 0-0 88-5 Score 100-plus points 3-0 0-0 32-1 Opp. score fewer than 50 points 2-0 1-0 48-1 Opp. score fewer than 60 points 5-0 2-0 164-9 Opp. score fewer than 70 points 12-0 5-0 326-59 Opp. score fewer than 80 points 1-3 0-2 26-86 Opp. score 80-plus points 1-3 0-2 26-86 Opp. score 90-plus points 1-2 0-1 5-25 More rebounds than opponent 12-2 6-0 342-98 Equal/fewer rebounds than opp. 2-5 0-4 118-153 Fewer turnovers than opp. 10-3 3-2 253-84
Score 70-plus points 13-4 5-3 381-88 Score 80-plus points 9-1 2-1 202-17 Score 90-plus points 6-0 0-0 88-5 Score 100-plus points 3-0 0-0 32-1 Opp. score fewer than 50 points 2-0 1-0 48-1 Opp. score fewer than 60 points 5-0 2-0 164-9 Opp. score fewer than 70 points 12-0 5-0 326-59 Opp. score fewer than 80 points 1-3 0-2 26-86 Opp. score 80-plus points 1-3 0-2 26-86 Opp. score 90-plus points 1-2 0-1 5-25 More rebounds than opponent 12-2 6-0 342-98 Equal/fewer rebounds than opp. 2-5 0-4 118-153 Fewer turnovers than opp. 10-3 3-2 253-84
Score 80-plus points 9-1 2-1 202-17 Score 90-plus points 6-0 0-0 88-5 Score 100-plus points 3-0 0-0 32-1 Opp. score fewer than 50 points 2-0 1-0 48-1 Opp. score fewer than 60 points 5-0 2-0 164-9 Opp. score fewer than 70 points 12-0 5-0 326-59 Opp. score fewer than 80 points 13-4 6-2 430-165 Opp. score 80-plus points 1-3 0-2 26-86 Opp. score 90-plus points 1-2 0-1 5-25 More rebounds than opponent 12-2 6-0 342-98 Equal/fewer rebounds than opp. 2-5 0-4 118-153 Fewer turnovers than opp. 10-3 3-2 253-84
Score 90-plus points 6-0 0-0 88-5 Score 100-plus points 3-0 0-0 32-1 Opp. score fewer than 50 points 2-0 1-0 48-1 Opp. score fewer than 60 points 5-0 2-0 164-9 Opp. score fewer than 70 points 12-0 5-0 326-59 Opp. score fewer than 80 points 13-4 6-2 430-165 Opp. score 80-plus points 1-3 0-2 26-86 Opp. score 90-plus points 1-2 0-1 5-25 More rebounds than opponent 12-2 6-0 342-98 Equal/fewer rebounds than opp. 2-5 0-4 118-153 Fewer turnovers than opp. 10-3 3-2 253-84
Score 100-plus points 3-0 0-0 32-1 Opp. score fewer than 50 points 2-0 1-0 48-1 Opp. score fewer than 60 points 5-0 2-0 164-9 Opp. score fewer than 70 points 12-0 5-0 326-59 Opp. score fewer than 80 points 1-3 0-2 26-86 Opp. score 80-plus points 1-3 0-2 26-86 Opp. score 90-plus points 1-2 0-1 5-25 More rebounds than opponent 12-2 6-0 342-98 Equal/fewer rebounds than opp. 2-5 0-4 118-153 Fewer turnovers than opp. 10-3 3-2 253-84
Opp. score fewer than 60 points 5-0 2-0 164-9 Opp. score fewer than 70 points 12-0 5-0 326-59 Opp. score fewer than 80 points 13-4 6-2 430-165 Opp. score 80-plus points 1-3 0-2 26-86 Opp. score 90-plus points 1-2 0-1 5-25 More rebounds than opponent 12-2 6-0 342-98 Equal/fewer rebounds than opp. 2-5 0-4 118-153 Fewer turnovers than opp. 10-3 3-2 253-84
Opp. score fewer than 70 points 12-0 5-0 326-59 Opp. score fewer than 80 points 13-4 6-2 430-165 Opp. score 80-plus points 1-3 0-2 26-86 Opp. score 90-plus points 1-2 0-1 5-25 More rebounds than opponent 12-2 6-0 342-98 Equal/fewer rebounds than opp. 2-5 0-4 118-153 Fewer turnovers than opp. 10-3 3-2 253-84
Opp. score fewer than 80 points 13-4 6-2 430-165 Opp. score 80-plus points 1-3 0-2 26-86 Opp. score 90-plus points 1-2 0-1 5-25 More rebounds than opponent 12-2 6-0 342-98 Equal/fewer rebounds than opp. 2-5 0-4 118-153 Fewer turnovers than opp. 10-3 3-2 253-84
Opp. score 80-plus points 1-3 0-2 26-86 Opp. score 90-plus points 1-2 0-1 5-25 More rebounds than opponent 12-2 6-0 342-98 Equal/fewer rebounds than opp. 2-5 0-4 118-153 Fewer turnovers than opp. 10-3 3-2 253-84
Opp. score 90-plus points 1-2 0-1 5-25 More rebounds than opponent 12-2 6-0 342-98 Equal/fewer rebounds than opp. 2-5 0-4 118-153 Fewer turnovers than opp. 10-3 3-2 253-84
More rebounds than opponent 12-2 6-0 342-98 Equal/fewer rebounds than opp. 2-5 0-4 118-153 Fewer turnovers than opp. 10-3 3-2 253-84
Equal/fewer rebounds than opp. 2.5 0.4 118.153 Fewer turnovers than opp. 10.3 3.2 253.84
Fewer turnovers than opp. 10-3 3-2 253-84
Games decided by 5 or fewer pts 1.3 0.2 88.75
OT games 2-1 0-1 24-11
Games as a ranked team 9-6 1-3 288-107
Games vs. AP ranked opponents 3-4 1-0 76-119
Games following a win 8-5 3-3 320-144
Games following a loss 6-2 3-2 138-107
More points in paint than opp. 12-2 4-0 313-100 Equal/fewer pts in paint than opp. 2-5 2-4 147-151
More points off TO than opp. 10-4 4-3 294-86 Equal/fewer pts off TO than opp. 4-3 2-1 166-166
More bench points than opp. 9-1 1-0 273-119
Equal/fewer bench points than opp. 4-6 4-4 186-132
More 2nd-chance points than opp. 13-3 5-2 288-134 Equal/fewer 2nd-ch. pts than opp. 1-4 1-2 172-117
desire a second
Playing in November 5-2 — 103-20 Playing in December 4-1 1-0 102-23
Playing in January 4-4 106-76
Playing in February 1-0 1-0 88-77
Playing in March 0-0 0-0 59-54
Playing in April – 4-1

AGAINST ALL ODDS

- Baylor won its fifth-straight game against the Kansas Jayhawks in dramatic fashion, 81-70
- Down by 19 at the break, BU erased the KU lead less than seven minutes into the second half, and matched the largest halftime comeback in Big 12 history
- In the process Baylor became the only team over the last 15 seasons to beat a ranked opponent by double-digits after trailing by 20+ points
- Trailing by 21 points in the first half, Saturday marked Baylor's biggest comeback since November 2017, when it came back from down 22 against Louisville
- Robert Wright notched a career-high in points (24) for a second-straight game, going for 20 points in the second
 half, combining for 38 points in the second-half and overtime of the last two games

FELL JUST SHORT IN PROVO

- Baylor had five players log 35-plus minutes in an overtime loss at BYU
- The Bears shot 50% from the field, marking just the third time in the last 110 games BU has lost when shooting 50% or higher from the field, with two of those losses coming to BYU in Provo the last two yrs
- Baylor had it's streak of 65-straight wins when shooting 50% or better snapped, dating back to March of 2018
- Freshmen VJ Edgecombe and Robert Wright combined for 50 points in the game, including the final 25 points in the second half and overtime
- Wright and Edgecombe are the first BU true freshmen to each score 20 points in the same game since John Lucas III and Lawrence Roberts did it against North Texas in December of 2001

SWEEPING AWAY THE UTES

- Baylor Swept the regular-season series with Utah after a 76-61 win at the Jon M. Huntsman Center improving to 12-0 on the season when holding its opponent under 70 points
- Norchad Omier pulled down 12 rebounds to go along with his game-high 22 points, his 77th career double-double, which ranks 14th in NCAA History
- With his next double-double, Omier will move into a tie for 11th in NCAA history with three players including UCLA's Lew Alcindor (Kareem Abdul-Jabbar)
- VJ Edgecombe notched his sixth 15+ point performance in Big 12 Play, and now ranks in the top-5 in the Big 12 in points per game in conference play (17.4)

CLAWING BACK AGAINST THE CATS

- Recovering from a 12-point second-half deficit, Baylor snapped a three-game losing streak against Kansas State, giving Scott Drew his first win over former assistant, Jerome Tang
- The win was the largest second-half comeback at home since erasing Texas' 13-point lead on March 4, 2024
- For the second-straight game the Bears notched a season-low with 4 turnovers
- VJ Edgecombe's 30 points were the most by a Baylor freshman since Keyonte George put up 32 at West Virginia on 1/11/23
- Jalen Celestine poured in 18 points and grabbed a season-high seven rebounds, his most points against a powerconference foe since netting 20 against Washington State on Feb. 5, 2022

BEFUDDLED BY THE FROGS

- Despite leading by 12 at one point, BU had it's 10-game home winning streak snapped by TCU, marking the thirdstraight game where Baylor let a double-digit lead slip against the Frogs in Waco
- Baylor posted a season-best five turnovers
- Norchad Omier recorded his third 20-point game of the season and the 33rd of his career
- Robert Wright notched eight assists, his most in Big 12 play and his most since setting the single-game freshman record of 13 against Norfolk State

SLOW START DOOMS THE BEARS IN TUCSON

- Baylor trailed by as many as 27 in the second half at Arizona but used a 20-6 run late to get within nine, before falling 81-70 to the Wildcats
- Down by 23 at the break, BU scored 51 second-half points, its most in a half against a power-conference foe this season and the most since getting 53 in the second-half against Texas on March 4, 2024
- Robert Wright had a team-high 16 points, the second time he led the team in scoring this season
- Jeremy Roach scored in double figures for the third time in five Big 12 games and the eighth time this season

BEARS OUTLAST THE SUN DEVILS IN A DUEL IN THE DESERT

- Baylor outscored ASU 11-5 in overtime to seal it's first road win since Feb. 26, 2024 (at TCU), snapping a fourgame road losing streak
- Shooting .431 from the field to ASU's .367, BU improved to 106-2 in its last 108 games when shooting a higher percentage than its opponent
- Josh Ojianwuna recorded his third double-double in the last five games with 12 points and a career-high 17 rebs
- Ojianwuna's 17 rebounds were the most by a Baylor player against a Big 12 opponent since Freddie Gillespie had 17 at TCU on Feb. 29, 2020

ALL BEARS NO CATS

- BU beat Cincinnati 68-48 to win its 10th-straight home contest and improve to 2-1 in conference play
- Baylor held UC to just 48 points, the fewest vs. a Big 12 foe since 2020 vs. Texas, holding the Horns to 45 on Feb. 10, 2020
- Norchad Omier recorded his eighth double-double of the year and the 76th of his career
- Omier is the NCAA's active leader in career rebounds (1,466), double-doubles (76) and rebound average, while
 owning 2,043 career points.

NO MAGIC FOR THE BEARS AT HILTON COLISEUM

- Without the services of Langston Love and Jalen Celestine, BU dropped its contest at lowa State 74-55
- 55 points are Baylor's fewest scored in Big 12 Play since scoring 54 vs. Oklahoma State on Jan. 15, 2022
- The Bears' eight turnovers are tied for their second-fewest this season and the fewest since turning it over eight times against Norfolk State on Dec. 12, 2024
- Josh Ojianwuna Score 13 points and grabbed 10 rebounds for his second double-double in three games and the third of his career

BEARS CRUISE PAST THE UTES IN BIG 12 OPENER

- The Utes scored just 56 points, the fewest allowed by BU in Big 12 play since surrendering just 54 to TCU on Feb.
 26 of last season
- The 25-point margin of victory is the largest in a Big 12 game since BU beat Texas Tech by 27 on Feb. 4, 2023
- The Bears held Utah's leading scorer, Gabe Madsen, to just three points, his fewest since netting just two at Washington on Jan. 27 last year
- Norchad Omier scored 15 points to go along with a game-high 14 rebounds, giving him 75 career double-double's which leads all active players
- Baylor had four players score 15-plus points for the second time this season, also pulling that off against Norfolk State on Dec. 11.

BEARS BEAT DOWN ARLINGTON BAPTIST

- Baylor scored a season-high 107 points, in a 54-point victory over Arlington Baptist in its first game back from the break
- The 54-point margin of victory is tied for the 10th largest in program history and the second largest this season
- The Bears pulled down 66 rebounds, the fifth-most in program history and the most since grabbing 70 against Texas A&M at Jan. 23, 2008
- Norchad Omier scored a game-high 19 points to go along with a season-high 24 rebounds, eclipsing the 2,000 career-point mark
- His 24 boards are the most by a Baylor player since Rico Gathers had a program-record 28 against Huston-Tillotson on Jan. 21, 2015

NOT SCARED OF THE SPARTANS

- BU shot .554 from the field, marking the first time since Dec. 22 and Jan. 2 last year where they shot .550 or better in back-to-back games (.672 vs. MVSU and .554 vs. Cornell)
- Norchad Omier (19), VJ Edgecombe (16), Josh Ojianwuna (16) and Rob Wright (16) eclipsed the 15-point
 plateau, marking the first time four Bears have done that since Nov. 28, 2020, against Louisiana-Lafayette
- Wright dished out 13 assists, setting a new single-game freshman record previously held by L.J. Rose who dished out 12 dimes against Hardin Simmons on Jan. 19, 2013
- The freshman's 13 assists are the most by a Baylor player since Jared Butler had 13 at Kansas State on Dec. 19, 2020

MAKING QUICK WORK OF THE WILDCATS

- •The Bears blistered the ACU Wildcats making each of their first 10 shots en route to a 74.1% [20-27] clip in the first half, its best shooting half since making 75.9% [22-of-29] against Mississippi Valley last season in the final game at the Ferrell Center (12/22/23)
- BU finished the game shooting .593 from the field, it's best clip this season and the best since shooting .672 last December against the Delta Devils (12/22/23)
- Jayden Nunn finished with a game-high 18 points, upping his average to 17.8 points per game at home this season

SHORT-HANDED BEARS COME UP JUST SHORT IN STORRS

- Without the services of freshman **VJ Edgecombe**, The Bears dropped a four-point contest in a tough road environment at UCONN it's fifth ranked opponent in eight games to start the season
- The Bears dropped to lost just its second game in six seasons when shooting a higher percentage than its opponent (99-2)
- Robert Wright led the team in scoring for the first time in his career-pouring in a career-high 22 points
- Josh Ojianwuna became just the second player since 2021 to have 14 rebounds in a game (Yves Missi, last yr vs. Oregon St.)

2024-25 HONORS

VJ EDGECOMBE

Preseason Big 12 Freshman of the Year Jerry West Award Watch List Naismith Trophy Watch List Wooden Award Preseason Top-50 Sporting News All-America Third Team Lute Olson Award Early Season Watch List Big 12 co-Newcomer of the Week (1/27)

NORCHAD OMIER

Preseason All-Big 12 Second Team
NABC Player of the Year Watch List
Naismith Trophy Player of the Year Watch List
Karl Malone Award Watch List
Wooden Award Preseason Top-50
Lute Olson Award Early Season Watch List
Big 12 Player of the Week (11/25)
Oscar Robertson Midseason Top-50

JEREMY ROACH

Big 12 co-Newcomer of the Year Preseason All-Big 12 Second Team Bob Cousy Award Watch list Naismith Trophy Award Watch List Wooden Award Preseason Top-50 Lute Olson Award Early Season Watch List

ROBERT WRIGHT

Big 12 Newcomer of the Week (2/3)

ADJ. POINTS PER	POSSESS	SION
GAME	BAYLOR	OPPONENT
at Gonzaga	0.90	1.44
vs. Arkansas	1.11	1.03
SAM HOUSTON STATE	1.42	0.92
TARLETON	1.46	0.58
vs. St. Johns	1.10	1.09
vs. Tennessee	1.02	1.26
NEW ORLEANS	1.42	0.94
at UConn	1.20	1.27
ACU	1.33	0.86
NORFOLK STATE	1.34	0.99
ARLINGTON BAPTIST	1.26	0.62
UTAH	1.05	0.73
at Iowa State	0.85	1.14
CINCINNATI	1.13	0.80
at Arizona State	1.04	0.96
at Arizona	1.03	1.19
TCU	1.06	1.10
KANSAS STATE	1.21	1.07
at Utah	1.23	0.98
at BYU	1.27	1.33
KANSAS	1.07	0.92
at Texas Tech	_	_
UCF	_	_
at Houston	_	_
WEST VIRGINIA	_	_
ARIZONA	_	_
at Colorado	_	_
at Cincinnati	_	_
OKLAHOMA STATE	_	_
at TCU	_	_
HOUSTON		

KENPOM RANKINGS (2024-25 SEASON)						
CATEGORY	NATIONAL	BIG 12				
Team Rankings — +21.89	25th	6th				
Adj. Offensive Eff. — 122.2	12th	3rd				
Adj. Defensive Eff. — 100.3	68th	11th				
Strength of Schedule - +12.63	10th	3rd				

LARGEST	LEADS	& I	DEFI	CITS	
EMIGEOI	W/L		FTIME	LARGEST	LARGES
	SCORE		RGIN	LEAD	DEFICIT
at No. 6 Gonzaga	L,63-101	-19		+1	-38
vs. No. 16 Arkansas	W,72-67	+9	42-33	+11	_
SAM HOUSTON	W,104-67	+17	54-37	+40	_
TARLETON	W,104-41	+43	56-13	+63	_
vs. St. John's	W, 99-98	-14	30-44	+5	-18
vs. Tennessee	L. 62-77	-27	20-47	_	-28
NEW ORLEANS	W. 90-61	+27	50-23	+41	_
at UCONN	L, 72-76	+1	37-36	+11	-7
ACU	W. 88-57	+24		+38	_
NORFOLK ST.	W, 94-69	+6	39-33	+28	-3
ARLINGTON BAPTIST	r w 107-53	+23	51-28	+58	-1
UTAH	W, 81-56	+20	37-17	+31	_
at Iowa State	L, 55-74	-8	25-33	_	-25
CINCINNATI	W, 68-48	+15	35-20	+23	-1
at Arizona St.	W, 72-66	+12	32-20	+15	-2
at Arizona	L, 70-81	-23	19-42	+2	-27
TCU	L, 71-74	+7	39-32	+12	-6
KANSAS STATE	W, 70-62	-4	26-30	+9	-12
at Utah	W, 76-61	+7	38-31	+17	-7
at BYU	L, 89-93	-8	36-44	+3	-13
KANSAS	W, 81-70	-19	21-40	+11	-21
at Texas Tech	_	_	_	_	_
UCF	_	_	_	_	_
at Houston	_	_	_	_	_
WEST VIRGINIA	_	-	-	-	-
ARIZONA	_	_	_	_	_
at Colorado	_	_	_	_	_
at Cincinnati	_	_	_	_	_
OKLAHOMA ST.	_	_	_	_	_
at TCU	_	-	-	-	-
HOUSTON	_	_	_	_	_

GAME TR	ENDS			
	W/L	TIME	TIME	TIME
	SCORE	LEADING	TRAILING	TIED
at Gonzaga	L, 63-101	0:53	38:07	1:00
vs. Arkansas	W, 72-67	38:07	0:00	1:52
SAM HOUSTON	W, 104-67	39:50	0:00	0:10
TARLETON	W, 104-41	38:57	0:00	1:03
vs. St. John's	W, 99-98	5:59	40:40	3:22
vs. Tennessee	L. 62-77	0:00	39:51	0:09
NEW ORLEANS	W, 91-60	39:35	0:00	0:05
at UCONN	L. 72-76	17:46	18:42	3:32
ACU	W. 88-57	39:32	0:00	0:28
NORFOLK St.	W, 94-69	32:31	6:52	0:20
NOM OLK OL	11, 04-00	02.01	0.52	0.07
ARLINGTON BAPTIS	T W.107-53	38:49	0:54	0:17
UTAH	W, 81-56	39:30	0:00	0:30
at Iowa State	L, 55-74	0:00	39:21	0:39
CINCINNATI	W, 68-48	38:13	1:27	0:20
at Arizona St.	W, 72-66	39:44	0:17	4:59
at Arizona	L, 70-81	1:10	37:40	1:10
TCU	L, 71-74	31:43	6:30	1:47
KANSAS ST.	W, 70-62	8:31	28:44	2:45
at Utah	W, 76-61	32:55	5:51	1:14
at BYU	L, 89-93	1:47	42:10	1:03
KANSAS	W, 81-70	6:39	32:07	1:14
at Texas Tech	_	_	_	_
UCF	_	_	_	_
at Houston	_	_	_	_
WEST VIRGINIA	_	_	_	_
ARIZONA	_	_	_	_
at Colorado	_	_	_	_
at Cincinnati	_	_	_	_
OKLAHOMA ST.	_	_	_	_
at TCU	_	_	_	_
попетом				
HOUSTON	_	_	_	_
TOTAL		499:21 (58.1%)	348:03 (40.5%)	28:26 (3.3%)

BEARS BLOW OUT NEW ORLEANS IN PRE-THANKSGIVING MATINEE

- Baylor improved its home win streak to five at Foster Pavilion including 11 of the last 13 games
- The Bears had just six turnovers, its fewest since only committing five against Oklahoma last season (2/13/24)
- Jayden Nunn finished with a game-high 23 points, his 8th-career 20-point game and his fourth at BU
- Going 6-for-7 from three to start the game, **Nunn** was the first player with six threes in a half since King McClure was 6-of-7 in the first half against Oklahoma State (1/14/19)
- Nunn was also the first player with 20 points in a half since McClure had 20 on that January day against Ok.
 State

ANOTHER SLOW START DOOMS THE BEARS

- Down 15-2 at the first media timeout, BU trailed by 27 at the half it's largest halftime deficit since trailing by 28 at Michigan State Dec. 16, 2023.
- Baylor outscored the Vols 42-30 in the second half, but the hole was too deep to dig out of as BU dropped its second game of the season
- Norchad Omier recorded his fourth double-double in six games this season, the first Bear since Epke Udoh to
 accomplish that feat in their first six games at Baylor
- VJ Edgecombe established a career high in points with 20, the fifth time in the first six games he netted a careerhigh on points

A BATTLE AT BAHA MAR GOES TO THE BEARS

- Down five points with 8 seconds to play, BU won a double-overtime thriller against No. 22 St. John's
- A 14-point halftime deficit is the largest deficit overcome in a win since the Bears came back from down 15 at the half against Louisville in the 2016 Battle 4 Atlantis Championship
- BU improves to 6-1 in double overtime games in the Drew Era
- Jeremy Roach is the first Baylor player to hit a game-winning shot at the buzzer since Lester Medford beat Texas Tech at the gun on Jan. 16, 2016
- Norchad Omier had a game-high in points (24) and rebounds (10) giving him 71 double-doubles for his career, building on his lead as the NCAA's active career-leader in that stat

GETTING IT DONE ON BOTH ENDS AGAINST TARLETON

- Baylor's 63-point win was its largest since a 64-point victory over Mississippi Valley in the season opener of the 2022-23 season (11/7/22), and just it's fourth 60+ point margin of victory since 1980.
- BU scored 100 points in back-to-back games for the first time since 1989 when The Bears scored 100 against Texas State and then Mercer in back-to-back games
- Tarleton's 13 first-half points were the second-fewest first-half points allowed by Baylor in the Big 12 era.
 Arkansas Pine Bluff scored 12 against the Bears on 12/21/2020
- VJ Edgecombe established a career high in points for the fourth-straight game with 17 points
- Jalen Celestine scored 20 points on 6-of-9 shooting, one off his career-high of 21 points

A FUN ONE FOR THE HOME FANS

- Baylor eclipsed the 100-point mark for the 31st time in the Drew Era with a 104-67 win over Sam Houston
- BU had seven players score in double figures for the first time since 2013 against Long Beach State
- Baylor's 30 assists were its most since it had 30 against McNeese Nov. 23, 2022
- The Bears shot .586 from the field, it's best clip since shooting .672 against Mississippi Valley State in the final
 game at the Ferrell Center (12/22/23)
- Norchad Omier and VJ Edgecombe recorded double-doubles, the second Baylor duo in the last six games to accomplish that feat

BACK ON TRACK

- Baylor picked up its first win of the season with a 72-67 win over the Arkansas Razorbacks in the 4PT Dallas Duel, never trailing in the game
- Saturday was the first time since Jan. 1, 2022 (No. 8 lowa State) Baylor never trailed in a game against a ranked opponent
- Norchad Omier scored 15 points and pulled down 12 rebounds, for his career-first double-double at Baylor and the 69th of his career
- VJ Edgecombe established a new career high in points (11), rebounds (8) and assists (5)

A TOUGH NIGHT IN THE PNW

- BU dropped its season opener against No. 6 Gonzaga 101-63, the largest loss for BU since a 91-51 setback against Oklahoma in 2007.
- The loss marked just the fourth time in the Drew Era the Bears have allowed 100 point in regulation, and the 38-point loss was Baylor's worst since a 91-51 setback against Oklahoma in January of 2007
- **Norchad Omier** led the way for BU scoring 15 points and grabbing nine rebounds, the first Baylor player with at least 15 pts and 9 rebs. in their debut since MaCio Teague has 18 pts and 10 rebs against UCA in 2019 season
- With his 12 pts and 6 assist on Monday, Robert Wright became the first freshman in the Drew era with 10+
 points and 6+ assists in their debut, and the first Baylor player since Manu Lecomte in 2016 with those numbers
 in a Baylor debut.

TWELVE CONSECUTIVE POSTSEASON BERTHS

- Baylor is on a school-record streak of 12-consecutive postseason berths and has appeared in 15 of the last 16
 postseasons. BU made seven postseason appearances in the program's 97 seasons prior to the Scott Drew era.
- Baylor is 1 of 7 teams to appear in every postseason since 2012, joining Gonzaga, Kansas, Michigan State, Oregon, Saint Mary's and Virginia.
- BU earned NCAA bids in 2012, 2014, 2015, 2016, 2017, 2019, 2021, 2022, 2023 and 2024 and NIT bids in 2013 and 2018.
- Baylor has appeared in 14 of 15 postseasons since 2008. Prior to that, Baylor's only postseason berths were in 1946 (NCAA), 1948 (NCAA), 1950 (NCAA), 1987 (NIT), 1988 (NCAA), 1990 (NIT) and 2001 (NIT).

FOUR-STRAIGHT TOP-THREE SEEDS

- Baylor earned its third-straight top-three seed for a fourth-straight NCAA Tournament becoming the only team to
 accomplish that.
- 2024 marks the fifth time BU has earned a No. 3 seed after also doing it in 2010, 2012, 2015, 2017 and 2023.
- Baylor has earned a top-3 seed in 8 of the last 14 NCAA Tournaments.
- BU is 17-7 in NCAAT games as the higher seed, but 2021 was the first time as a higher seed after the Sweet 16.
- BU is 3-5 in NCAAT games as the lower/same seed, though four of those five losses were to top-2 seeds.

A TOP-25 STAPLE

- . BU has now been ranked in 103 of the last 110 AP Polls.
- BU had it's 36-poll stretch in the AP Top-25 come to an end on Dec. 9, the streak was the eighth-longest active streak in the country and the fourth-longest in the Big 12 Conference.
- Ranked No. 8 to start the year, The Bears have now been ranked in the top-10 for a sixth-straight year, one of
 just four programs (Duke, Gonzaga and Kansas) to accomplish that feat.
- BU spent a school-record 54 weeks in the AP Top-10 from Dec. 16, 2019-Dec. 5, 2022.
- Baylor set a school-record streak of 65-straight weeks ranked in the AP Top 25 (previous record was 25). The streak lasted from Nov. 5, 2019 to Jan 9, 2023 (1,161 Days).
- This is the first season since 2018-19 the Bears have spent more than one week ranked outside the top 25 in the AP or Coaches Poll
- Baylor was ranked for just two of the 2,197 games in the 97 years prior to Drew's Arrival, and has now played 394 as a ranked team in 22 years

THE BIG 12'S MOST WINS IN CONFERENCE CHALLENGES

- Baylor is 14-5 in conference challenges 8-2 in Big 12/SEC Challenge, 3-1 in Big 12/Pac-12, 3-2 in Big 12/Big East.
- Baylor's 14-5 record in conference challenges (Big 12-Big East, Big 12/SEC, Big 12/Pac-12) is best in the Big 12, followed by Kansas at 12-8, OSU at 11-8, Iowa State at 11-8, Texas Tech at 11-9, OU at 10-9, Texas at 8-9, TCU at 8-7, K-State at 7-11 and WVU at 5-10.

SUCCESS IN TOURNAMENTS

- Baylor is 43-14 in regular-season tournaments during the Drew era, including titles in 4 of the last 6 tournaments.
- BU is 30-6 in its 11 regular-season tournaments since 2013-14, going 3-1, 3-1, 3-1, 4-0, 4-0, 3-1, 3-0, 3-0, 1-1, 2-0 and 1-1
- BU advanced to championship games in the 2007 Paradise Jam (won), 2008 76 Classic (lost), 2011 Las Vegas
 Classic (won), 2013 Maui Invitational (lost), 2014 Las Vegas Invitational (lost), 2016 Battle 4 Atlantis (won),
 2017 Hall of Fame Classic (won), 2019 Myrtle Beach Invitational (won), 2021 Battle 4 Atlantis (won), the 2023
 Preseason NIT (won) and the Baha Mar Bahamas Championship (Lost)
- Baylor has won seven regular-season tournament titles under Drew 2023 NIT Season Tip-Off, 2021 Battle 4
 Atlantis, 2019 Myrtle Beach Invitational, 2017 Hall of Fame Classic, 2016 Battle 4 Atlantis, 2011 Las Vegas
 Classic and 2007 Paradise Jam.

		IE ZZ — TEXAS
DOUBLE-FIGUR		
POINTS	24-25	CAREER
Norchad Omier	17	114 (17 at BU)
Jeremy Roach	9	84 (9 at BU)
Davidson Hubbard	0	64 (0 at BU)
Jayden Nunn	10	51 (26 at BU)
Langston Love	3	27
Jalen Celestine	6	25 (6 at BU)
VJ Edgecombe	17	17
Josh Ojianwuna	10	15
Robert Wright	15	15
REBOUNDS	24-25	CAREER
Norchad Omier	12	90 (12 at BU)
Davidson Hubbard	0	24 (0 at BU)
Josh Ojianwuna	4	6
Langston Love	0	1
VJ Edgecombe	1	1
ASSISTS	24-25	CAREER
Robert Wright	1	1
Jeremy Roach	0	1 (0 at BU)
DOUBLE-DOUBLES	24-25	CAREER
Norchad Omier	10	78 (10 at BU)
Davidson Hubbard	0	21 (0 at BU)
Josh Ojianwuna	4	5
Jeremy Roach	0	1 (0 at BU)
Langston Love	0	1
VJ Edgecombe	1	1
Robert Wright	1	1
20+ POINTS	24-25	CAREER
Norchad Omier	4	34 (4 at BU)
Davidson Hubbard	0	16 (0 at BU)
Daviuson Hubbaru		40.44 . 510
Jeremy Roach	1	13 (1 at BU)
	1 1	13 (1 at BU) 8 (4 at BU)
Jeremy Roach		
Jeremy Roach Jayden Nunn	1	8 (4 at BU)
Jeremy Roach Jayden Nunn Langston Love	1 0	8 (4 at BU) 4

PARTICIPATION

CAREER STARTS

- 138 Norchad Omier (21 at BU)
- 123 Jeremy Roach (15 at BU)
- 119 Jayden Nunn (55 at BU)
- 82 Davidson Hubbard (0 at BU)
- 45 Jalen Celestine (0 at BU)
- 22 Josh Ojianwuna
- 20 VJ Edgecombe
- 7 Robert Wright
- 3 Langston Love

CAREER GAMES PLAYED (NCAA)

- 145 Jeremy Roach (15 at BU)
- 141 Norchad Omier (21 at BU)
- 122 Jayden Nunn (56 at BU)
- 101 Davidson Hubbard (9 at BU)
- 97 Jalen Celestine (17 at BU)
- 85 Josh Ojianwuna
- 62 Langston Love
- 21 Robert Wright
- 20 VJ Edgecombe
- 17 Jason Asemota
- 9 Omar Adegbola 8 Marino Dubravcic

SPECIALTY STATISTICS

(PP - Paint; POT - Turnovers; 2nd - Second chance; BP - Bench)

[B	BAYLOR-C	PPONEN	T]	
OPPONENT	PP	POT	2ND	BP
at Gonzaga vs. Arkansas	36-48 38-28	9-17 10-10	8-17 11-10	19-42 13-8
SAM HOUSTON	52-24	17-15	18-4	31-17
TARLETON	28-14	46-10	16-0	47-19
vs. St. John's	36-34	12-18	22-8	31-30
vs. Tennessee	34-24	20-13	12-15	7-30
NEW ORLEANS at UCONN	36-20 40-24	22-6 12-21	14-11 14-11	35-17 22-20
ACU	50-28	18-11	14-11	20-13
NORFOLK ST.	46-22	30-10	15-4	21-20
ARLINGTON BAPTIST	54-28	22-14	22-16	49-36
UTAH	30-28	22-8	16-8	20-37
at Iowa State CINCINNATI	22-26 40-16	12-8 13-7	10-8 11-15	10-25 7-9
at Arizona St.	28-24	15-19	15-8	9-6
at Arizona TCU	38-42 28-36	9-22 21-5	5-13 19-10	16-35 14-27
KANSAS STATE	26-36 16-36	7.4	14-9	23-8
at Utah	26-32	11-12	18-12	10-27
at BYU	32-36	20-16	17-14	7-45
KANSAS	36-34	24-11	14-11	12-28
at Texas Tech UCF	_	_	_	_
at Houston	_	_	_	_
WEST VIRGINIA	_	_	_	-
ARIZONA	_	_	_	_
at Colorado	_	_	_	_
at Cincinnati	_	_	_	-
OKLAHOMA ST. at TCU	_	_	_	-
	_	_	_	_
HOUSTON	_	_	_	-
BAYLOR TOTAL	746	372	305	424
Baylor Average	35.5	17.7	14.5	20.2
OPP TOTAL Opp Average	604 28.8	258 12.3	205 9.8	499 23.8
opp Average	20.0	12.3	შ.0	23.6

RUN TRACKER	BAYLOR	OPPONEN
at Gonzaga	8-0	10-0
vs. Arkansas	8-0 6-0	9-0
Sam Houston State	9-0	5-0 5-0
Tarleton	19-0	7-0
vs. St. John's	6-0	8-0
vs. Tennessee	5-0	9-0
New Orleans	11-0	8-0
at UCONN	10-0	9-0
ACU	10-0	7-0
Norfolk State	11-0	6-0
Arlington Baptist	23-0	6-0
Utah	11-0	8-0
at Iowa State	9-0	11-0
Cincinnati	9-0	4-0
at Arizona St.	8-0	6-0
at Arizona	7-0	12-0
TCU	7-0	9-0
Kansas State	7-0	20-0
at Utah	13-0	6-0
at BYU	8-0	10-0
Kansas	17-0	11-0
at Texas Tech	_	_
UCF	_	_
at Houston	_	_
West Virginia	-	_
Arizona	-	_
at Colorado	_	_
at Cincinnati	-	_
Oklahoma St. at TCU	_	_
Houston	_	_

RANKED IN EVERY AP TOP 25 SPOT IN LAST SEVEN YEARS

- Baylor has been ranked in every AP Top 25 spot at some point in the last seven years (since March 2, 2015).
- The Bears were ranked in every AP Top 10 spot at some point over the last three seasons (since Dec. 6, 2021).

RANK · LAST TIME	RANK - LAST TIME
No. 1 – Jan. 10, 2022	No. 14 - March 18, 2024
No. 2 - Dec. 6, 2021	No. 15 - Dec. 2, 2024
No. 3 – March 7, 2022	No. 16 - Oct. 21, 2019
No. 4 – March 14, 2022	No. 17 - Nov. 25, 2024
No. 5 – Nov. 14, 2022	No. 18 – Jan. 19, 2024
No. 6 – Dec. 11, 2023	No. 19 - Nov. 29, 2019
No. 7 – Feb. 27, 2023	No. 20 - Oct. 16, 2023
No. 8 - Oct. 14, 2024	No. 21 – Jan. 16, 2023
No. 9 – Jan. 15, 2024	No. 22 - Nov. 20, 2017
No. 10 – Dec. 19, 2023	No. 23 - Dec. 4, 2017
No. 11 – March 4, 2024	No. 24 - Nov. 18, 2019
No. 12 – Feb. 12, 2024	No. 25 – Jan. 13, 2025
No. 13 - Nov. 19, 2024	

SCOTT DREW COACHING TREE

- Five current Division I head coaches took their first DI head coaching jobs after stints on Scott Drew's BU staff.
- Jerome Tang is in his third year as head coach at Kansas State. He was a member of Drew's original Baylor staff in 2003-04 and spent 19 years with Drew.
- Grant McCasland is in his second season as head coach at Texas Tech. He spent five years as a Baylor assistant before taking over as Arkansas State head coach for one season in 2016-17.
- Matthew Driscoll is in his 16th season as head coach at North Florida after six seasons as a Baylor assistant.
- Paul Mills is in his second season as head coach at Wichita State. He was a member of Drew's original Baylor staff in 2003-04 and spent 14 years with Drew, the final eight as an assistant coach.
- John Jakus is set to begin his first season at Florida Atlantic after seven seasons on the Baylor bench as an
 assistant, also sereving as a graduate assistant for Drew from 2012-14.
- All four former assistants have led their teams to NCAA Tournaments Driscoll led UNF to the 2015 NCAA
 Tournament, while McCasland took UNT to the 2021 Second Round and Mills took ORU to the 2021 Sweet 16.
- Additionally, McCasland led North Texas to the NIT Championship in 2023, prior to leaving for Texas Tech.
- Drew is 2-4 all time when facing a former assistant as a head coach.

PROTECTING HALFTIME LEADS

- Baylor is 140-17 when leading at halftime since the start of 2017-18.
- Baylor has won 90% of its games (255-30) when leading at the half in the last 14 seasons ... 11-2 in 2024-25, 19-2 in 2023-24, 19-5 in 2022-23 20-3 in 2021-22, 24-0 in 2020-21, 21-2 in 2019-20, 15-3 in 2018-19, 15-0 in 2017-18, 18-3 in 2016-17, 18-2 in 2015-16, 21-7 in 2014-15, 18-2 in 2013-14, 17-1 in 2012-13 and 26-1 in 2011-12.
- BU has won 42% of games in which it's been tied or trailing at the half since 2011-12, going 73-100 in those.

THIRD-MOST WINS AMONG BIG 12 TEAMS IN LAST 14 YEARS

- Baylor's 333-135 record since 2011-12 trails only Kansas (370-101) and Arizona (359-112), and is tied with Houston (333-126) among Big 12 teams.
- Cincinnati (316-143) is fifth, BYU (314-148) is sixth, lowa State (283-174) is seventh, Colorado (283-181) is eighth, West Virginia (267-191) is ninth, Kansas State (261-194) is 10th, Texas Tech (260-189) is 11th, Utah (245-198) is 12th, Oklahoma St. (240-206) is 13th, UCF (240-187) is 14th, TCU (239-214) is 15th and Arizona State (238-202) is 16th.
- Baylor has averaged 24.5 wins per season over the last 13 seasons since 2011-12.

NON-CONFERENCE HIGHLIGHTS

- Baylor is 15-4 against the Big East during the Drew era.
- The Bears are 21-12 against the SEC during the Drew era, including 16-8 since 2012-13.
- Drew is 6-6 against the ACC since BU's first year without scholarship restrictions in 2007-08.

POINT GUARDS THRIVE IN DREW'S SYSTEM

- Thirteen of Baylor's 14 starting point guards during the Scott Drew era have earned All-Big 12 recognition.
- Baylor's starting point guard has earned All-Big 12 recognition in 17 of 18 seasons since 2004-05.
- Adam Flagler (2023), James Akinjo (2022), Jared Butler (2019, 2020, 2021), Davion Mitchell (2020, 2021),
 Makai Mason (2019), Manu Lecomte (2017, 2018), Lester Medford (2016), Kenny Chery (2014, 2015), Pierre Jackson (2012, 2013), Tweety Carter (2010), Curtis Jerrells (2007, 2008, 2009) and Aaron Bruce (2005, 2006, 2007) have earned All-Big 12 recognition.

58 PRO PLAYERS IN DREW ERA

- In Scott Drew's 21 years at Baylor, 58 of his players have gone on to professional careers.
- Eleven Bears are currently on NBA rosters (Including two-way contracts)

 Jalen Bridges (Suns), Jared Butler (Wizards), RayJ Dennis (Pacers), Adam Flagler (Thunder), Keyonte George (Jazz), Yves Missi (Pelicans), Davion Mitchell (Raptors), Royce O'Neale (Suns), Taurean Prince (Bucks), Jeremy Sochan (Spurs) and Ja'Kobe Walter (Raptors).
- In addition to the ten current NBA players, ten more of Drew's former players have played in the NBA (most recent team) — Quincy Acy (Raptors), Kendall Brown (Pacers), Freddie Gillespie (Raptors), Pierre Jackson (Mavs), Cory Jefferson (Suns), Perry Jones III (Thunder), Quincy Miller (Kings), Johnathan Motley (Clippers), Ekpe Udoh (Jazz) and Ish Wainright (Portland)
- Sochan (2023 & 24) and George (2024) have each participated in the Rising Stars Challenge in each of the last two seasons, Baylor's first two All-Star Weekend participants.

BAYLOR BASKETBALL ON THE RADIO

- Baylor basketball is aired live via the Baylor Sports Media Network from Playfly on ESPN Central Texas and Flagship station 1660AM/92.3 FM ESPN Radio (KRZI) in Waco and worldwide on Sirius/XM Radio.
- Games are broadcast by the "Voice of the Bears" **John Morris**, who was named NSMA 2019 Texas co-Sportscaster of the Year on Jan. 13, 2020, and Baylor Hall of Famer **Pat Nunley**.
- In early November, Morris was awarded the 2024 Chris Schenkel Award by the National Football Foundation
- First presented in 1996, the award recognizes individuals who have had long, distinguished careers broadcasting college football with direct ties to a specific university or platform
- Morris is in his 41st year doing BU broadcasts (30th full-time), and Nunley is in his 44th season as analyst.
- A year after his Baylor Hall of Fame indiction, **Nunley** was honored by the Baylor Chamber of Commerce with the Frank Fallon Award prior to the season.
- The award, named for Nunley's longtime broadcast partner, Frank Fallon, is presented annually to someone who has made a significant impact on basketball in McLennan County.
- At 30 years together, Morris and Nunley rank in the top-5 of the longest radio duo's in men's college basketball
- All of Baylor's games can be heard live on the Internet at https://www.centexsportsfan.com.

OFFENSIVE REBOUNDING A BAYLOR STAPLE

- Baylor ranks 23rd in the nation in offensive rebounding percentage (36.4%)
- BU has ranked top-13 nationally in offensive rebounding percentage in nine of the last 11 seasons since 2013-14, including six times ranked in the nation's top-5. The Bears only cracked the top-20 once in Drew's first 10 years.
- Baylor finished ranked No. 24 nationally in 2023-24, No. 22 nationally in 2022-23, No. 13 nationally in 2021-22, No. 5 nationally in 2020-21, No. 8 in 2019-20, No. 2 in 2018-19, No. 9 in 2017-18, No. 3 in 2016-17, No. 4 in 2015-16, No. 1 in 2014-15 and No. 3 in 2013-14. Prior to that streak, BU's best rank was No. 16 in 2011-12.

BREAKTHROUGH IN BIG 12

- BU is 168-103 in Big 12 play in 15 seasons since 2010 after going 59-149 in the league's first 13 seasons.
- BU is 182-121 in Big 12 play in 17 seasons since 2008 after going 45-131 in the league's first 11 seasons.
- Baylor is 67-56 in Big 12 road games since 2012, second-best in the league behind only Kansas
- BU is 70-26 in Big 12 play over the last six season, second only to Kansas (72-27)
- BU is 32-17 in Big 12 Road games since 2019-20, The best mark in the league in that span
- BU has won 8+ Big 12 games in 13-straight seasons after winning 8+ just 3 times in the league's first 15 years.
- BU has double-digit Big 12 wins in six-straight seasons, 8 of the last 9 years and 10 of the last 14 seasons. BU
 didn't reach double-digit Big 12 wins in any of its first 13 years in the league before reaching 10+ for the first
 time in 2010.

DREW IS THIRD BIG 12 COACH TO REACH 150 CONFERENCE WINS

- Scott Drew joined Rick Barnes and Bill Self as the only coaches to reach 150 Big 12 wins on March 4, 2021 vs. OSU.
- Drew needed 136 games over 2,940 days for his first 50 Big 12 wins (50-86), 88 games over 1,821 days for his next 50 Big 12 wins (50-38) and only 77 games over 1,493 days for his next 50 Big 12 wins (50-27).

IMPRESSIVE NON-CONFERENCE NUMBERS AT HOME

- Baylor is 94-4 in its last 94 non-conference home games dating back to Dec. 12, 2012.
- Baylor is 158-16 in non-conference home games in the **Drew era**, including 125-8 since 2007-08.
- Baylor is 79-9 in home games against unranked opponents (including Big 12 play) since 2016.

GRADUATING 91 PERCENT OF SENIORS

- Since Scott Drew took over the Baylor Basketball program in 2003, 40 of 44 scholarship players who have
 played their final years of collegiate eligibility under Drew have graduated from Baylor.
- Players recruited by Drew to graduate at Baylor: Tim Bush, Patrick Fields, Aaron Bruce, Mamadou Diene, Delbert Simpson, Curtis Jerrells, Henry Dugat, Kevin Rogers, Tweety Carter, Josh Lomers, Ekpe Udoh, Fred Ellis, Quincy Acy, Anthony Jones, J'mison Morgan, A.J. Walton, Cory Jefferson, Brady Heslip, Gary Franklin, Kenny Chery, Royce O'Neale, Lester Medford, Rico Gathers, Taurean Prince, Al Freeman, Johnathan Motley, Ishmail Wainright, Manu

DUNKS

BAYLOR 64, OPPONENT 56

- 28 Josh Ojianwuna
- 21 VJ Edgecombe
- 9 Norchad Omier
- 2 Jason Asemota
- Marino DubravcicJayden Nunn
- Omar Adegbola



5 — JASON ASEMOTA F • 6-8 • 205 • FR. • HS LYNN, MASS. (HILLCREST PREP)

SEASON/CAREER HIGHS

Points: — 8 vs. Tarleton (11/17/24)

 $\mathbf{FG:} - 3 \text{ vs. Tarleton } (11/17/24); \text{ vs. ABU } (12/27/24)$

FGA: — 7 vs. ABU (12/27/24)

 $\mathbf{3FG}: -1$, three times; last vs. ABU (12/27/24)

3FGA: -3 vs. Tarleton (11/17/24)

FT: - 1 at Gonzaga (11/4/24) , vs. Tarleton (11/17/24)

FTA: — 4 vs. Tarleton (11/17/24)

Rebounds: - 9 vs. ABU (12/27/24)

Assists: 1; five times, last vs. Kansas (2/1/25)

Turnovers: - 1 vs. Cincinnati (1/7/25), at Arizona (1/11/25)

Blocks: -1; four times, last at Utah (1/25/25)

Steals: – 2 vs. Tarleton (11/17/24)

Minutes Played: — 14 vs. ABU (12/27/24), vs. Cincinnati (1/7/24)

MISCELLANEOUS		
·	24-25	BU RECORD
Double-Figure Points:	0	0-0
20+ Points:	0	0-0
5+ Assists:	0	0-0
Led team in Points:	0	0-0
Led team in Rebounds:	0	0-0
Led team in Assists:	0	0-0
Led team in Blocks:	0	0-0
Led team in Bench Points:	0	_

ASEMOTA NOTEBOOK

- Freshman from Lynn, Mass., by way of Hillcrest Prep in Phoenix, Ariz.
- Last name pronounced Ah-SUH-moat-uh
- Tied for the team lead with a + 18 rating in a home win over Cincinnati (1/7/25)
- A Five-star prospect by Rivals and 247Sports
- The 6-foot-8 forward was rated as the 29th-best player in the 2024 class by ESPN
- During his junior year, the versatile wing competed on the Overtime Elite circuit with Hillcrest, averaging 15.7 points, 7.5 rebounds, 2.1 assists and 1.2 steals
- Attended the NBPA Top-100 camp in 2022 and 2023

2024-25 GAME	·BY-G/	MI:											
OPPONENT	DATE	GS	MIN	FG	3FG	FT	OR-DR-TR	PF	Α	T	В	S	PTS
at Gonzaga	11/4		6	0-0	0-0	1-2	1-0-1	1	0	0	0	0	1
vs. Arkansas	11/9		2	0-1	0-0	0-0	0-0-0	0	0	0	0	0	0
SAM HOUSTON STATE	11/12		6	1-2	1-2	0-0	1-0-1	0	0	0	0	1	3
TARLETON	11/17		12	3-5	1-3	1-4	0-3-3	0	0	0	0	2	8
vs. St. Johns	11/21						DNP						
vs. Tennnessee	11/22						DNP						
NEW ORLEANS	11/27						DNP						
at UCONN	12/4		0	0	0	0	0-0-0	0	0	0	0	0	0
ABILENE CHRISTIAN	12/9		5	1-2	0-1	0-0	1-1-2	1	0	0	0	0	4
NORFOLK STATE	12/11		7	1-2	0-1	0-0	1-1-2	1	1	0	0	0	2
ARLINGTON BAPTIST	12/27		14	3-7	1-2	0-0	2-7-9	0	0	0	0	1	7
UTAH	12/31		2	0-0	0-0	0-0	0-1-1	0	1	0	0	1	0
at Iowa State	1/4		8	0-2	0-2	2-2	1-2-3	3	0	0	1	0	0
CINCINNATI	1/7		14	0-0	0-0	0-0	1-3-4	1	1	1	1	1	0
at Arizona St.	1/11		10	0-4	0-1	0-0	0-1-1	4	0	0	0	0	0
at Arizona	1/14		6	0-3	0-2	0-0	0-2-2	0	0	1	0	0	0
TCU	1/19						DNP						
KANSAS STATE	1/22		14	2-6	1-4	0-0	2-1-3	2	1	0	1	0	5
at Utah	1/25		9	1-1	1-1	0-0	0-2-2	4	1	0	1	0	3
at BYU	1/28		6	0-0	0-0	0-0	0-0-0	2	0	1	0	0	0
KANSAS	2/1		8	0-2	0-2	0-0	0-0-0	3	1	0	0	0	0
at Texas Tech	2/4		_	_	_	_	_	-	_	_	_	_	_
UCF	2/8		_	_	_	_	_	_	_	_	_	_	_
at Houston	2/10		_	_	_	_	_	_	_	_	_	_	_
WEST VIRGINIA	2/15		_	_	_	_	_	_	_	_	_	_	_
ARIZONA	2/17		_	_	_	_	_	_	_	_	_	_	_
at Colorado	2/22		_	_	_	_	_	_	_	_	_	_	_
at Cincinnati	2/25		_	_	_	_	_	_	_	_	_	_	_
OKLAHOMA STATE	3/1		-	_	_	_	-	_	_	_	_	_	_
at TCU	3/4		-	_	_	_	-	_	_	_	_	_	_
HOUSTON	3/8		_	_	_	_	_	-	_	_	_	_	_

ASEMO	ASEMOTA, Jason																			
				Field G	ioals	3-Point F-Throws Re			Rebounds									Scoring		
SEASON	TEAM	GP-GS	MIN/AVG	FG-FGA	FG%	3FG-3FGA	3FG%	FT-FTA	FT%	OFF	DEF	тот	AVG	PF-FO	Α	то	BLK	STL	PTS	AVG
2024-25	Baylor	17-0	131/7.7	12-37	.324	5-21	.238	2-6	.333	10	23	33	1.9	22-0	5	3	3	6	31	1.8
тот	AL	17-0	131/7.7	12-37	.324	5-21	.238	2-6	.333	10	23	33	1.9	22-0	5	3	3	6	31	1.8



32 — JALEN CELESTINE

F • 6-7 • 216 • GR. • TR AJAX, ONTARIO (LONG ISLAND LUTHERAN / CALIFORNIA)

SEASON HIGHS

Points: - 20 vs. Tarleton (11/17/24)

FG: - 6 vs. Tarleton (11/17/24)

FGA: - 9 vs. Tarleton (11/17/24)

3FG: -4; four times, last vs. Kansas (2/1/25)

3FGA: - 7 vs. Sam Houston (11/12/24) , vs. Tarleton (11/17/24)

FT: - 4 vs. Tarleton (11/17/24)

FTA: - 4 vs. Tarleton (11/17/24)

Rebounds: -5 , four times; last vs. Utah (12/31/24)

Assists: - 2, three times; last at UCONN (12/4/24)

Turnovers: — 2 vs. ABU (12/27/24)

Blocks: - 2 vs. New Orleans (11/27/24)

Steals: - 1; four times; last vs. Norfolk State (12/11/24)

 $\textbf{Minutes Played: } -31; \textbf{three times, last vs. Kansas} \ (2/1/25)$

CAREER HIGHS

Points: - 21 vs. St. Thomas (Minn.) (11/6/23)

FG: - 7; vs. Washington St. (2/5/22) and St. Thomas (Minn.) (11/6/23)

FGA: — 12; at Arizona St. (3/3/23) and vs. Stanford (2/26/22)

 $\mathbf{3FG}$: — 4; Six times; last vs. Kansas (2/1/25)

3FGA: - 9 vs. UCLA (2/10/24), vs. Stanford (3/13/24)

FT: -4; four times; last vs. Tarleton (11/17/24) FTA: -6 vs. St. Thomas (Minn.) 11/06/23

Rebounds: — 9 vs. Washington St. 01/20/24

Assists: — 4 at Arizona St. (1/28/21)

Turnovers: -3, three times, last vs. USC (2/7/24)

Blocks: -2 three times; last vs. New Orleans (11/27/24)

Steals: -5 at Colorado (2/28/24)

Minutes Played: -37 vs. USC (2/7/24)


CELESTINE NOTEBOOK

- Graduate Transfer from Cal, where he earned a degree in legal studies
- Shot 44% from three-point range last year at Cal, which led all players with at least 100 attempts
 Scored 18 points off the bench in a comeback win over Kansas State, his most points against a p-conference foe since netting 20 against Washington State on Feb. 5, 2022. (1/22/25)
- Returned to the floor with 6 points on 2-of-4 shooting against TCU after missing four games with an ankle injury (1/19/24)
- Became Baylor's first 20-point scorer this season with 20 on 6-of-9 shooting against Tarleton (11/17/24)
- Made a career-high four three pointers against UCLA (2/10/24) and Stanford (3/7/24)
- Scored Cal's final eight points, including the game-winning 3-pointer with five seconds left in an 82-80 road win at Washington (2/17/24)
- Notched a career high 21-points on 7-of-10 shooting in the season-opener against St. Thomas (11/6/23), 607 days after recovering from a knee injury suffered in 2022.
- Missed the entierty of the 2022-23 season with a knee injury
- Attended Long Island Lutheran, the same high school as freshman teammate, VJ Edgecombe
- Named to the New York State Sportswriters Association All-State Team
- Played AAU ball with the NY Jayhawks and Nike UPlay Canada on the EYBL circuit, averaging 16 points, 6 rebounds and 3
 assists in the summer of 2019

2024-25 GAME	BY-G/	MI											
OPPONENT	DATE	GS	MIN	FG	3FG	FT	OR-DR-TR	PF	Α	T	В	S	PTS
at Gonzaga	11/4		23	2-5	2-5	0-0	1-0-1	4	0	0	0	0	6
vs. Arkansas	11/9		31	1-6	1-5	0-0	2-3-5	2	2	0	0	1	3
SAM HOUSTON STATE	11/12		20	4-11	2-7	0-0	2-2-4	2	2	1	0	0	10
TARLETON	11/17		22	6-9	4-7	4-4	0-1-1	2	0	0	0	1	20
vs. St. Johns	11/21		31	4-7	4-5	2-2	2-0-2	5	0	1	0	0	14
vs. Tennessee	11/22		25	1-7	1-5	0-0	1-1-2	2	0	0	0	1	3
NEW ORLEANS	11/27		22	2-4	2-4	0-0	0-1-1	2	0	0	2	0	6
at UCONN	12/4		16	0-3	0-3	0-0	0-1-1	5	2	1	0	0	0
ABILENE CHRISTIAN	12/9		26	3-4	2-3	0-0	1-4-5	3	1	0	0	0	8
NORFOLK STATE	12/11		18	3-9	1-6	2-2	0-1-1	1	1	0	0	1	9
ARLINGTON BAPTIST	12/27		16	3-6	3-5	2-2	2-3-5	0	1	2	0	2	11
UTAH	12/31		26	2-9	1-6	0-0	1-4-5	1	0	1	0	1	5
at Iowa State	1/4						DNP (Ankle)						
CINCINNATI	1/7						DNP (Ankle)						
at Arizona St.	1/11						DNP (Ankle)						
at Arizona	1/14						DNP (Ankle)						
TCU	1/19		16	2-4	2-4	0-0	0-1-1	0	0	0	0	0	6
KANSAS STATE	1/22		30	5-8	4-7	4-5	0-7-7	2	0	0	0	0	18
at Utah	1/25		27	3-7	1-5	0-0	0-2-2	4	1	0	1	0	7
at BYU	1/28		25	2-8	2-6	1-2	2-2-4	2	0	1	0	0	7
KANSAS	2/1		31	4-9	4-8	0-0	0-3-3	0	0	3	0	0	12
at Texas Tech	2/4		_	_	_	_	_	_	_	_	_	_	_
UCF	2/8		-	_	_	_	_	-	_	_	_	_	_
at Houston	2/10		-	_	_	_	_	-	_	_	_	_	_
WEST VIRGINIA	2/15		_	_	_	_	_	-	_	_	_	_	_
ARIZONA	2/17		_	_	_	_	_	-	_	_	_	_	_
at Colorado	2/22		-	_	_	_	_	-	_	_	_	_	_
at Cincinnati	2/25		_	_	_	_	_	-	_	_	_	_	_
OKLAHOMA STATE	3/1		_	-	_	_	-	_	_	_	_	_	-
at TCU	3/4		-	-	_	_	-	_	_	_	_	_	_
HOUSTON	3/8		-	_	_	-	-	_	_	_	_	_	_

MISCELLANEOUS		
	24-25	BU RECORD
Double-Figure Points:	6	6-0
20+ Points:	1	1-0
5+ Assists:	0	0-0
Led team in Points:	1	1-0
Led team in Rebounds:	0	0-0
Led team in Assists:	0	0-0
Led team in Blocks:	1	1-0
Led team in Steals:	0	0-0
Led team in Bench Points:	7	6-1

C	ELESTII	VE, Jale	en																		
					Field G	oals	3-Point F-Throws Reboun			unds	unds						Scoring				
	SEASON	TEAM	GP-GS	MIN/AVG	FG-FGA	FG%	3FG-3FGA	3FG%	FT-FTA	FT%	OFF	DEF	TOT	AVG	PF-FO	Α	ΤO	BLK	STL	PTS	AVG
	2020-21	Cal	22-6	282/12.8	21-51	.412	12-29	.414	8-10	.800	13	25	38	1.7	33-1	13	14	3	6	62	2.8
	2021-22	Cal	31-16	775/25.0	89-214	.416	30-88	.341	25-31	.806	24	72	96	3.1	74-2	28	32	4	16	233	7.5
	2023-24	Cal	27-23	725/26.9	79-175	.451	48-109	.440	28-39	.718	12	75	87	3.2	66-1	23	21	6	20	234	8.7
	2024-25	Baylor	17-0	405/23.8	47-116	.405	36-91	.396	15-17	.882	14	36	50	2.9	37-2	10	10	5	8	145	8.5
-	TOTAL FO	R Baylor	17-0	405/23.8	47-116	.405	36-91	.396	15-17	.882	14	36	50	2.9	37-2	10	10	5	8	145	8.5
	TOT	AL .	97-45	2187/22.5	236-556	.424	126-317	.397	76-97	.784	63	208	271	2.8	210-6	74	77	18	50	674	6.9



22 - MARINO DUBRAVCIC F • 6-10 • 228 • FR. • HS SPLIT, CROATIA (OBRTNA TECHNICKA)

SEASON/CAREER HIGHS

Points: - 3 vs. Tarleton (11/17/24)

FG: - 1, three times; last vs. ABU (12/27/24)

FGA: - 3 vs. ABU (12/27/24)

3FG: -

3FGA: -

FT: - 3 vs. Tarleton (11/17/24)

FTA: — 4 vs. Tarleton (11/17/24)

Rebounds: - 2 vs. Tarleton (11/17/24) Assists: -

Turnovers: - 2 vs. Sam Houston (11/12/24)

Blocks: -Steals: -

Minutes Played: -5 vs. ABU (12/27/24)

MISCELLANEOUS		
	24-25	BU RECORD
Double-Figure Points:	_	_
Double-Figure Assists:	_	_
Double-Doubles:	_	_
20+ Points:	_	_
5+ Assists:	_	_
Led team in Points:	_	_
Led team in Rebounds:	_	_
Led team in Assists:	_	_
Led team in Blocks:	_	_
Led team in Rench Points:	_	_

DUBRAVCIC NOTEBOOK

- Freshman forward from Split, Croatia
- Scored his career-first bucket in the final minutes of the game against New Orleans (11/27/24)
- Has international experience including a solid showing at the FIBA U18 European Championship in 2022 where he averaged 6.7 points and 3.9 rebounds across seven games for Croatia
- His high-water mark in the event was a 12-point, eight-rebound performance against North Macedonia

2024-25 GAME-	BY-G	ME											
OPPONENT	DATE	GS	MIN	FG	3FG	FT	OR-DR-TR	PF	Α	T	В	S	PTS
at Gonzaga	11/4		1	0-0	0-0	0-0	0-0-0	0	0	0	0	0	0
vs. Arkansas	11/9		-	-	_	-	DNP	-	_	_	_	_	_
SAM HOUSTON STATE	11/12		4	0-0	0-0	0-0	0-1-1	0	0	2	0	0	0
TARLETON	11/17		4	0-0	0-0	3-4	2-0-2	0	0	0	0	0	3
vs. St. Johns	11/21						DNP						
vs. Tennessee	11/22						DNP						
NEW ORLEANS	11/27		2	1-1	0-0	0-0	1-0-1	0	0	0	0	0	2
at UCONN	12/4						DNP						
ABILENE CHRISTIAN	12/9						DNP						
NORFOLK STATE	12/11		3	1-2	0-0	0-0	0-1-1	1	0	0	0	0	2
ARLINGTON BAPTIST	12/27		5	1-3	0-0	0-0	1-0-1	0	0	1	0	0	2
UTAH	12/31		1	0-0	0-0	0-0	0-0-0	1	0	0	0	0	0
at Iowa State	1/4						DNP						
CINCINNATI	1/7		1	0-0	0-0	0-0	0-0-0	0	0	0	0	0	0
at Arizona St.	1/11						DNP						
at Arizona	1/14						DNP						
TCU	1/19						DNP						
KANSAS STATE	1/22						DNP						
at Utah	1/25						DNP						
at BYU	1/28						DNP						
KANSAS	2/1						DNP						
at Texas Tech	2/4		-	_	_	_	_	_	_	_	_	_	-
UCF	2/8		_	_	_	-	_	-	_	_	_	_	_
at Houston	2/10		_	_	_	-	_	_	_	_	_	_	_
WEST VIRGINIA	2/15		-	_	_	_	_	_	_	_	_	_	-
ARIZONA	2/17		_	_	_	-	_	_	_	_	_	_	_
at Colorado	2/22		-	_	_	_	_	_	_	_	_	_	-
at Cincinnati	2/25		-	_	_	_	-	_	_	_	_	_	-
OKLAHOMA STATE	3/1		-	_	_	_	-	_	_	_	_	_	_
at TCU	3/4		-	_	_	_	-	_	_	_	_	_	-
HOUSTON	3/8		-	-	_	-	-	-	-	-	-	-	

DUBRA	VCIC, I	Marin	0																	
				Field G	ioals	3-Poi	nt	F-Thr	ows	F	Rebo	unds	5						Sco	ring
SEASON	TEAM	GP-GS	MIN/AVG	FG-FGA	FG%	3FG-3FGA	3FG%	FT-FTA	FT%	OFF	DEF	тот	AVG	PF-FO	Α	TO	BLK	STL	PTS	AVG
2024-25	Baylor	8-0	21/2.6	3-6	.500	0-0	.000	3-4	.750	4	2	6	0.8	1-0	0	3	0	0	9	1.1
ТОТ	AL	8-0	21/2.6	3-6	.500	0-0	.000	3-4	.750	4	2	6	8.0	1-0	0	3	0	0	9	1.1



7 — VJ EDGECOMBE

G • 6-4 • 190 • FR • HS BIMINI, BAHAMAS (LONG ISLAND LUTHERAN)

SEASON/CAREER HIGHS

Points: 30 vs. Kansas State (1/22/25) FG: 9 at BYU (1/28/25) FGA: 18 at Utah (1/25/25) 3FGA: 8 at BYU (1/28/25) FFT: 11 vs. Kansas State (1/22/25)

FTA: 12 vs. vs. Kansas State (1/22/25)
Rebounds:10 vs. Sam Houston (11/12/24)
Assists: 7 vs. Sam Houston (11/12/24)
Turnovers: 5 at Arizona (1/14/25)
Blocks: 3 vs. Tarleton (11/17/24)

Steals: 4 vs. Tarleton (11/17/2), vs. ACU (12/9/24), at lowa St. (1/5/25)

Minutes Played: 43 at BYU (1/28/25)

MISCELLANEOUS		
	24-25	BU RECORD
Double-Figure Points:	17	13-4
20+ Points:	4	2-2
5+ Assists:	4	3-1
Led team in Points:	4	3-1
Led team in Rebounds:	3	2-1
Led team in Assists:	2	1-1
Led team in Blocks:	6	5-1
Led team in Bench Points:	0	_

EDGECOMBE NOTEBOOK

- Freshman guard from Bimini, Bahamas
- Preseason Big 12 Freshman of the Year
- Seventh McDonald's All-American in program history
- Named Big 12 co-newcomer of the week on Jan. 27 averaging 25.5 points per game in wins over Kansas State (30) and Utah (21)
- scored a game-high 28 points, 18 in the 2nd half and OT in loss at BYU, his third-straight game of 20+ points
- With 30 points against Kansas State, he became the first freshman since Keyonte George (1/11/23) to record a 30+ point game for the Bears, and one of seven 30-point scorers in the Big 12 this season (1/22/25)
- Scored 18 points vs. Cincinnati reaching double figures for the 10th time in 13 games, with the Bears 9-1 in those games (1/7/25)
- Had a game-high 19 points in the Big 12 Opener against Utah (12/31/24)
- Impressed in his return to his home country, averaging 15.0 points and leading the team in steals and blocks against No. 22 St. John's and No. 11 Tennessee.
- Established a career-high in points for a fourth-straight game with 17 against Tarleton (11/17/24)
- Recorded his career-first double-double with 13 points and 10 rebounds to go along with his 7 assists against Sam Houston, establishing career highs in all three categories for the second-straight game (11/12/24)
- Notching a double-double in just his third game with the Bears, Edgecombe is the fastest Baylor player to record their first
 double-double since Kendall Brown notched one in his second game against Nicholls on 11/15/21.
- Notched career highs with 11 pts, 8 rebs and 5 assists, boasting a game-high + 13 plus-minus rating in a 72-67 win over No. 16 Arkansas (11/9/24)
- Rated as the No. 4 prospect in the 2025 NBA Draft by ESPN
- Spent the summer playing for the Bahamian National Team in the FIBA Olympic qualifying tournament
- Playing alongside the likes of Buddy Hield and Deandre Ayton, Edgecombe impressed, averaging 16.5 points, 3.8 assists and 2.0 steals in four games
- . Coming off a stellar senior season at Long Island Lutheran, helping the Crusaders reach No. 2 in the ESPN High School basketball rankings
- Long Island reached the Chipotle National Finals (formerly GEICO Nationals), falling in the quarterfinals of the eight-team national tournament against Columbus
- That Columbus team that beat Edgecombe's Crusaders eventually bowed out in the semifinals against fellow Baylor signee Robert Wright and his Montverde Academy Eagles
- Gatorade Player of the Year in New York in 2022-23 and 2023-24, joining his classmate Wright, who was named the Gatorade Player of the Year in Pennsylvania in 2022-23

2024-25 GAME-	BY-G/	A M E											
OPPONENT	DATE	GS	MIN	FG	3FG	FT	OR-DR-TR	PF	Α	T	В	S	PTS
at Gonzaga	11/4	*	29	2-11	0-3	0-0	3-4-7	2	1	3	2	1	4
vs. Arkansas	11/9	*	35	3-12	1-7	4-6	2-6-8	2	5	1	1	1	11
SAM HOUSTON STATE	11/12	*	30	6-9	1-3	0-0	5-5-10	3	7	0	1	3	13
TARLETON	11/17	*	24	4-9	1-4	8-11	4-1-5	1	2	4	3	4	17
vs. St. Johns	11/21	*	36	4-15	2-5	0-0	1-3-4	2	3	4	2	3	10
vs. Tennessee	11/22	*	27	8-16	3-6	1-2	2-0-2	3	3	2	1	2	20
NEW ORLEANS	11/27	*	11	1-4	0-2	0-0	1-1-2	2	0	0	1	1	2
at UCONN	12/4					D	INP (Hamstring	J)					
ABILENE CHRISTIAN	12/9	*	30	6-9	0-3	2-4	0-6-6	1	3	3	1	4	14
NORFOLK STATE	12/11	*	32	6-11	2-5	2-4	4-5-9	2	4	1	0	3	16
ARLINGTON BAPTIST	12/27	*	24	3-10	2-4	2-2	2-4-6	1	6	1	3	3	10
UTAH	12/31	*	25	6-10	2-4	5-6	2-3-5	3	1	2	0	2	19
at Iowa State	1/4	*	36	1-9	0-3	2-2	1-6-7	3	4	1	0	4	4
CINCINNATI	1/7	*	30	7-13	2-4	2-2	0-4-4	3	2	1	0	1	18
at Arizona St.	1/11	*	41	5-13	3-6	2-3	1-3-4	4	4	3	0	2	15
at Arizona	1/14	*	35	6-13	2-7	0-0	1-6-7	4	2	5	0	2	14
TCU	1/19	*	34	6-16	1-3	5-5	3-1-4	3	4	0	0	3	18
KANSAS STATE	1/22	*	38	8-13	3-7	11-12	0-1-1	1	3	1	0	2	30
at Utah	1/25	*	38	8-18	4-6	1-2	3-3-6	3	3	5	2	2	21
at BYU	1/28	*	43	9-15	6-8	4-5	1-3-4	4	5	2	0	0	28
KANSAS	2/1	*	25	4-9	4-8	0-0	0-3-3	0	0	3	0	0	12
at Texas Tech	2/4		_	_	_	_	_	_	_	_	_	_	_
UCF	2/8		-	_	_	_	-	-	_	_	_	_	_
at Houston	2/10		_	_	-	_	_	-	-	_	_	_	_
WEST VIRGINIA	2/15		-	_	_	_	-	-	_	_	_	_	_
ARIZONA	2/17		_	_	-	_	_	-	-	_	_	_	_
at Colorado	2/22		_	_	_	_	_	_	_	_	_	_	_
at Cincinnati	2/25		-	_	_	_	-	-	_	_	_	_	_
OKLAHOMA STATE	3/1		-	_	-	_	-	-	-	-	-	_	_
at TCU	3/4		-	_	_	-	-	-	_	_	-	-	-
HOUSTON	3/8		_	_	_	_	_	_	_	_	_	_	_

EDGEC	ОМВЕ	, V.j.																		
				Field G	oals	3-Poii	nt	F-Thr	ows		Rebo	ounds	;						Sco	ring
SEASON	TEAM	GP-GS	MIN/AVG	FG-FGA	FG%	3FG-3FGA	3FG%	FT-FTA	FT%	OFF	DEF	TOT	AVG	PF-FO	Α	то	BLK	STL	PTS	AVG
2024-25	Baylor	20-20	626/31.3	104-236	.441	36-92	.391	54-70	.771	38	68	106	5.3	47-0	63	40	16	45	298	14.9
тот	AL	20-20	626/31.3	104-236	.441	36-92	.391	54-70	.771	38	68	106	5.3	47-0	63	40	16	45	298	14.9



21 - DAVIDSON HUBBARD

G • 6-5 • 216 • GR • TR CHARLOTTE, N.C (ARDREY KELL/HAMPDEN-SYDNEY)

SEASON HIGHS

Points: - 2 vs. Sam Houston (11/12/24), vs. New Orleans (11/27/24)

FG: - 1 three times; last vs. ABU (12/27/24)

FGA: - 2 vs. Sam Houston (11/12/24)

3FG: - 1 vs. ABU (12/27/24)

3FGA: - 1, three times; last vs. ABU (12/27/24)

FT: -FTA: -

Rebounds: - 2 vs. Sam Houston (11/12/24)

Assists: -

Turnovers: - 1 at Gonzaga (11/4/24)

Blocks: - 1 vs. Sam Houston (11/12/24)

Steals: -

Minutes Played: - 5 vs. ABU (12/27/24)

CAREER HIGHS

Points: — 31 at John Carroll (12/19/23)

FG: - 13 at Salisbury (1/21/23); at John Carroll (12/19/23)

FGA: - 23 at John Carroll (12/19/23)

3FG: - 4; three times, last vs. Ferrum (2/22/24)

3FGA: - 10 at Washington and Lee (2/18/23)

FT: - 6 vs. La Roche (3/1/24)

FTA: -6 seven times

Rebounds: - 16; Washington & Lee (2/18/23) vs. Widener (11/17/23) **Assists:** — 4, Randolph-Macon (2/16/22), at Lynchburg (12/7/22), vs.

Nebraska Weslevan (3/9/24)

Turnovers: -5, at Salisbury (1/21/23) and Shenandoah (2/4/23)

Blocks: - 4 vs. Guilford (1/25/23) vs. Washington & Lee (2/25/24)

Steals: -4 vs. Emory 3/3/23

Minutes Played: - 37 vs. Guilford (12/2/24)

HUBBARD NOTEBOOK

- Graduate transfer guard from Charlotte, N.C., by way of Division III Hampden-Sydney College
- Scored his career-first points in a BU win over Sam Houston (11/12/24).
- Helped the Tigers to a 31-3 record and a berth in the Division III National title game last season
- 2023-24 NABC Second Team All-American and a Third Team All-American by D3Hoops.com
- Shot .469% from the field, .318% from three-point range and .818% from the free-throw line while nabbing 31 steals and 14 blocks en route to a Division III title-game berth
- Two-time First Team Old Dominion Athletic Conference honoree
- 21 career double-doubles
- Appeared in 92 games with 82 starts in four seasons with the Tigers
- 2020 graduate of Ardrey Kell High School in Charlotte, North Carolina
- Named a team captain as a senior, earning All-Conference honors, averaging 15.0 points and 7.5 rebounds
- Helped AKHS to three-straight Conference Championships (2018-20)

2024 2F CAME	DV C												
2024-25 GAME	DATE	GS	MIN	FG	3FG	FT	OR-DR-TR	PF	Α	T	В	S	PTS
at Gonzaga	11/4	uJ	1	0-0	0.0	0-0	0-0-0	0	Ô	1	0	0	0
vs. Arkansas	11/9			0 0	0 0	0 0	DNP	U	Ü		Ü	Ü	o
SAM HOUSTON STATE	11/12		2	1-2	0-1	0-0	1-1-2	0	0	0	1	0	2
TARLETON	11/17		4	0-1	0-1	0-0	0-1-1	0	0	0	Ö	0	0
vs. St. Johns	11/21		7	0-1	0-1	0-0	DNP	U	U	U	U	U	U
vs. Tennessee	11/22						DNP						
NEW ORLEANS	11/27		2	1-1	0.0	0-0	0-0-0	0	0	0	0	0	2
at UCONN	12/4		2	1-1	0-0	0-0	DNP	U	U	U	U	U	2
ABILENE CHRISTIAN	12/9		3	0-1	0-0	0-0	0-0-0	0	0	0	0	0	0
NORFOLK STATE	12/11		1	0-0	0-0	0-0	0-0-0	0	0	0	0	0	0
ARLINGTON BAPTIST	12/11		5	1-1	1-1	0-0	0-1-1	0	0	0	0	0	3
UTAH	12/27		1	0-0	0-0	0-0	0-0-0	1	0	0	0	0	0
at Iowa State	1/4		'	0-0	0.0	0-0	DNP	'	U	U	U	U	U
CINCINNATI	1/7		1	0-0	0-0	0-0	0-0-0	0	0	0	0	0	0
at Arizona St.	1/11		'	0-0	0-0	0-0	DNP	U	U	U	U	U	U
at Arizona ot.	1/14						DNP						
TCU	1/19						DNP						
KANSAS STATE	1/13						DNP						
at Utah	1/25						DNP						
at BYU	1/28						DNP						
KANSAS	2/1						DNP						
at Texas Tech	2/4						DIVI						
UCF	2/8			_		Ξ.	_						
at Houston	2/10						_						
WEST VIRGINIA	2/15		_	_	_	Ξ.	_						
ARIZONA	2/13		_	_	_	_	_	_	_	_	_	_	
at Colorado	2/17		_	_			_	_		_	_	_	_
at Cincinnati	2/25		_	_	_		_	_		_	_	_	_
OKLAHOMA STATE	3/1		_	_	_	_	_	_	_	_	_	_	_
at TCU	3/4		_	_	_	_	_	_	_	_	_	_	_
HOUSTON	3/8		_	_	_	_	_	_	_	_	_	_	_
HUUSTUN	3/0		_	_	_	_	_	_	_	_	_	_	_

MISCELLANEOUS 24-25 **BU RECORD Double-Figure Points:** 0 0-0 20+ Points: 0 0-0 5+ Assists: 0 0-0 Led team in Points: 0-0 0 Led team in Rebounds: N N-N Led team in Assists: 0 0-0 Led team in Blocks: 0-0 Led team in Bench Points: 0-0

				Field G	oals	3-Poi	nt	F-Thro	WS		Rebo	unds							Sco	ring
SEASON	TEAM	GP-GS	MIN/AVG	FG-FGA	FG%	3FG-3FGA	3FG%	FT-FTA	FT%	OFF	DEF	TOT	AVG	PF-FO	Α	то	BLK	STL	PTS	AVG
2020-21	HSC	6-0	74/12.3	12-22	.545	0-5	.000	4-7	.571	5	9	14	2.3	5-0	4	2	0	1	28	4.7
2021-22	HSC	23-21	548/23.8	94-180	.522	12-32	.375	30-41	.732	50	104	154	6.7	54-2	19	35	16	21	230	10.0
2022-23	HSC	29-28	819/28.2	166-314	.529	30-68	.441	60-83	.723	79	182	261	9.0	73-1	38	61	28	20	422	14.6
2023-24	HSC	34-33	986/29.0	203-433	.469	48-151	.318	54-66	.818	68	177	245	7.2	79-1	37	35	14	31	508	14.9
2024-25	Baylor	9-0	20/2.3	3-6	.500	1-3	.333	0-0	.000	1	4	5	0.6	1-0	0	1	1	0	7	0.8
TOTAL FO	R Baylor	9-0	20/2.3	3-6	.500	1-3	.333	0-0	.000	1	4	5	0.6	1-0	0	1	1	0	7	0.8
тот	AL	101-82	2447/24.2	478-955	.501	91-259	.351	148-197	.751	203	476	679	6.7	212-4	98	134	59	73	1195	11.8



13 — LANGSTON LOVE

G • 6-5 • 215 • RJR. • 2L UNIVERSAL CITY, TEXAS (MONTVERDE ACADEMY)

SEASON HIGHS

Points: — 16 at UCONN (12/4/24) **FG:** — 6 at UCONN (12/4/24)

FGA: -12 at UCONN (12/4/24)

3FG: - 3 at UCONN (12/4/24)

3FGA: — 6 vs. New Orleans (11/27/24)

FT: — 1 at UCONN (12/4/24)

FTA: — 1 at UCONN (12/4/24)

Rebounds: — 4 vs. New Orleans (11/27/24) **Assists:** — 4 vs. St. John's (11/21/24)

Turnovers: — 2 vs. Norfolk State (12/11/24)

Blocks: - 1 vs. Utah (12/31/24)

Steals: -3 vs. Norfolk State (12/11/24)

Minutes Played: - 36 at UCONN (12/4/24)

CAREER HIGHS

Points: 24 at UCF (1/31/24)

FG: 8 vs. John Brown (11/9/23), vs. Nicholls (11/28/23)

FGA: 15 vs. Tarleton (12/6/22)

3FG: 5 vs. Nicholls (11/28/23), at UCF (1/31/24)

3FGA: 7 vs. Nicholls (11/28/23), at Kansas State (1/16/24), at UCF (1/31/24)

FT: 7 vs. Gardner-Webb (11/12/23), at UCF (1/31/24)

FTA: 8 vs. Gardner-Webb (11/12/23) Rebounds: 10 vs. TCU (1/27/24)

Assists: 4 vs. four times; last vs. St. John's (11/21/24)

Turnovers: 3 vs. Tarleton (12/6/22) vs. Iowa State (12/31/22)

Blocks: 1, four times

Led team in Bench Points:

Steals: 3, vs. Norfolk State (12/11/24) **Minutes Played:** 42 vs. TCU (1/27/24)

MISCELLANEOUS			
	2024-25BU	RECORD	BU CAREER
Double-Figure Points:	3	2-1	20-7
20+ Points:	_	0	4-0
5+ Assists:	_	0	_
Led team in Points:	_	0	3-1
Led team in Rebounds:	_	0	_
Led team in Assists:	1	1-0	2-0

21-5

LOVE NOTEBOOK

- · Redshirt Junior guard from Universal City, Texas
- Netted a season-high 16 points on 6-of-12 shooting in 36 minutes at UCONN (12/4/24)
- Suffered a left ankle injury that against Texas Tech (2/6/24) that cost him 11 of the last 13 games last season
- In the mix for Big 12 Sixth-man of the Year before his injury, Love earned All-Big 12 Honorable Mention Honors in 2024
- Played his first game since March 9, 2024 (257 days) against St. John's, tying a career high with four assists (11/21/24)
- Set a new career-high with 24 points to go along with a game-high seven rebounds at UCF (1/31/24)
- Notched his career-first double-double with 11 points and 10 rebounds, his first double-digit rebounding performance of his career vs. TCU (1/27/24)
- Scored 11 first-half points en route to a team-high 14 against Cincinnati (1/13/24).
- Notched his second-straight game game of 15+ points with 15 against BYU in the conference home opener (1/9/24).
- Came up with 17 big points off the bench for the Bears in an overtime win at Oklahoma State (1/6/24)
- Enjoyed a career night with 23 points on 8-of-10 shooting (5-of-7 from three) as the Bears routed Nicholls (11/28/23)
- Finished with 16 points and a plus-minus rating of +18, helping Baylor win the NIT Season Tip-Off against Florida (11/25/23)
- Tallied 11 points on 4-of-7 shooting (.571) in a home win over No. 8 Texas (2/25/23)
- Scored 19 points on .778 shooting, including a pair of threes, helping the Bears beat Oklahoma (2/8/23)
- Led the team in bench points for a sixth time with 11 points to help lift BU to a win over Kansas (1/23/23)
- Had a career night in his first career start, scoring 20 points with 6 rebs., 2 assists and 2 steals to lift the short-handed Bears past Tarleton (12/6)
- Notched his third-career game in double figures, scoring 10 points to help lift the Bears over No. 14 Gonzaga (12/2/22)
- Scored 13 points against MVSU (11/7/22), which are the most in a BU debut since LJ Cryer had 17 against UL on 11/28/2020
 Decreate the first allow with 10 points and 0 per hard in it. BU debut since LJ Cryer had 17 against UL on 11/28/2020
- Became the first player with 10+ points and 8+ rebounds in his BU debut since MaCio Teague against Central Arkansas (11/5/19)
- Suffered a torn ACL in a private scrimmage prior to 2021-22 and missed the full season
- Four-star guard ranked No. 28 in 2021 recruiting class (ESPN100)
- Attended Montverde Academy in Florida, signed with Baylor in Nov. 2020 as part of highest-ranked recruiting class in program history (No. 4 by ESPN)
- Helped Montverde Academy to a 24-1 record and MaxPreps National Championship as a senior in 2020-21
- Participated in 2021 USA Basketball Men's U19 World Cup Team Training Camp
- Played in 2019 USA Basketball Men's Junior National Team minicamps
- · Played first two high school seasons at Cibolo Steele High School before transferring to Montverde
- Averaged 23.1 points and 7.8 rebounds to help Steele to Class 6A state semifinals as a sophomore in 2018-19

2024-25 GAME-	BY-G/	MI:											
OPPONENT	DATE	GS	MIN	FG	3FG	FT	OR-DR-TR	PF	Α	T	В	S	PTS
at Gonzaga	11/4						DNP (ANKLE)						
vs. Arkansas	11/9						DNP (ANKLE)						
SAM HOUSTON STATE	11/12						DNP (ANKLE)						
TARLETON	11/17						DNP (ANKLE)						
vs. St. Johns	11/21		16	0-3	0-1	0-0	2-1-3	1	4	1	0	0	0
vs. Tennessee	11/22		18	0-3	0-2	0-0	0-3-3	0	0	0	0	0	0
NEW ORLEANS	11/27		27	3-8	1-6	0-0	0-4-4	2	0	0	0	0	7
at UCONN	12/4	*	36	6-12	3-5	1-1	1-1-2	4	1	1	0	1	16
ABILENE CHRISTIAN	12/9		23	4-9	2-5	0-0	0-1-1	2	0	1	0	0	10
NORFOLK STATE	12/11		26	1-5	1-1	1-1	1-2-3	2	3	2	0	3	8
ARLINGTON BAPTIST	12/27		12	4-5	2-3	1-2	1-0-1	0	0	1	0	0	11
UTAH	12/31		17	0-7	0-4	0-0	1-2-3	1	0	0	1	0	
at Iowa State	1/4					DN	P (ANKLE SORE	NESS)					
CINCINNATI	1/7					DN	P (ANKLE SORE	NESS)					
at Arizona St.	1/11					DN	P (ANKLE SORE	NESS)					
at Arizona	1/14					DN	P (ANKLE SORE	NESS)					
TCU	1/19					DN	P (ANKLE SORE	NESS)					
KANSAS STATE	1/22					DN	P (ANKLE SORE	NESS)					
at Utah	1/25					DN	P (ANKLE SORE	NESS)					
at BYU	1/28					DN	P (ANKLE SORE	NESS)					
KANSAS	2/1					DN	P (ANKLE SORE	NESS)					
at Texas Tech	2/4		_	_	_	_	_	_	_	_	_	_	_
UCF	2/8		_	_	_	_	_	_	_	_	_	_	_
at Houston	2/10		_	_	_	_	_	_	_	_	_	_	_
WEST VIRGINIA	2/15		_	_	_	_	_	_	_	_	_	_	_
ARIZONA	2/17		_	_	_	_	_	_	_	_	_	_	_
at Colorado	2/22		_	_	_	_	_	_	_	_	_	_	_
at Cincinnati	2/25		_	_	_	_	_	_	_	_	_	_	_
OKLAHOMA STATE	3/1		_	_	_	_	_	_	_	_	_	_	_
at TCU	3/4		_	_	_	_	_	_	_	_	_	_	_
HOUSTON	3/8		_	_	_	_	_	_	_	_	_	_	_

L	LOVE,	Langs	ton																		
					Field G	oals	3-Poii	nt	F-Thre	ows		Rebo	unds							Sco	ring
[SEASON	TEAM	GP-GS	MIN/AVG	FG-FGA	FG%	3FG-3FGA	3FG%	FT-FTA	FT%	OFF	DEF	TOT	AVG	PF-FO	Α	то	BLK	STL	PTS	AVG
	2022-23	Baylor	30-2	501/16.7	64-148	.432	24-66	.364	38-55	.691	27	39	66	2.2	46-0	24	21	4	12	190	6.3
	2023-24	Baylor	24-0	599/24.9	87-187	.465	36-75	.480	54-69	.783	16	53	69	2.9	43-0	29	25	5	9	264	11.0
	2024-25	Baylor	8-1	175/21.9	20-56	.357	9-31	.290	3-4	.750	6	14	20	2.5	15-0	8	6	1	4	52	6.5
	тот	AL	62-3	1274/20.6	171-391	.437	69-172	.401	95-128	.742	49	106	155	2.5	104-0	61	52	10	25	506	8.2



2 — JAYDEN NUNN G • 6-4 • 190 • SR. • 1L FLINT, MICH (DREAM CITY CHRISTIAN SCHOOL/ VCU)

SEASON HIGHS

Points: 23 vs. New Orleans (11/27/24)

FG: - 7 vs. New Orleans (11/27/24)

FGA: - 13 vs. Arkansas (11/9/24), vs. New Orleans (11/27/24)

3FG: - 7 vs. New Orleans (11/27/24) 3FGA: - 10 vs. New Orleans (11/27/24)

FT: - 5 at Arizona St. (1/11/25) FTA: -5 at Arizona St. (1/11/25)

Rebounds: - 8 vs. St. John's (11/21/24)

Assists: - 5 vs. Utah (12/31/24)

Turnovers: - 2 three; last vs. Norfolk State (12/11/24)

Blocks: - 1 vs. St. John's (11/21/24)

Steals: - 3 vs. Arkansas (11/9/24), vs. Sam Houston (11/12/24)

Minutes Played: - 41 at BYU (1/28/25)

CAREER HIGHS

Points: - 31 at Saint Joes (2/21/23)

FG: - 12 at Saint Joes (2/21/23)

FGA: - 14 vs. UCONN (11/26/21)

3FG: - 7 vs. New Orleans (11/27/24), at Saint Joes (2/21/23)

3FGA: - 10 vs. New Orleans (11/27/24), Wake Forest (3/19/22)

FT: - 8; twice, vs. Kennesaw St. (11/26/22), vs. Saint Louis (2/28/23)

FTA: - 12 vs. Kennesaw St. (11/26/22)

Rebounds: - 8 vs. UCONN (11/26/21), vs. St. John's (11/21/24)

Assists: - 5; five times, last vs. Utah (12/31/24)

Turnovers: - 6 vs. Saint Peters (11/9/21), vs. Michigan State (12/16/23)**Blocks:** - 3 vs. Saint Louis (3/11/23)

Steals: - 5 vs. Cincinnati (3/14/24)

Minutes Played: - 43 vs. Houston (2/24/24)


MISCELLANEOUS	S		
	2024-251	BU RECORD	BU CAREER
Double-Figure Points:	10	8-2	22-5
20 + Points:	1	1-0	4-0
5+ Assists:	_	0	0-1
Led team in Points:	4	4-0	6-0
Led team in Rebounds:	_	_	_
Led team in Assists:	3	3-0	4-1
Led team in Steals:	1	1-0	7-2
Led team in Bench Points:	1	0-1	0-1

NUNN NOTEBOOK

- A 6-foot-4 190-pound senior transfer guard
- . Brings the experience of 122 games and 119 starts over the last three seasons between Baylor and VCU
- Averaging 10.6 points per game at home this season
- Led the team in scoring for the third time in four home games with 18 points against ACU (12/9/24)
- Finished with a game-high 23 points against UNO, his 8th-career 20-point game and his fourth at BU, where he wen't 6-of-7 from three, becoming the the first player with six threes in a half since King McClure was 6-of-7 in the first half against Oklahoma State in Jan. of 2019
- Eclipsed the 1,000-point mark with 11 points against Tarleton (11/17/24)
- Paced the team in scoring for the second-straight game with 19 points against Sam Houston State (11/12/24)
- Scored a team-high 16 points on 6-of-13 shooting against No. 16 Arkansas (11/9/24)
- Scored 15 points on 4-of-5 shooting from beyond the arc in the first round of the NCAA Tournament against Colgate (3/22/24).
- Averaged 11.6 points per game in the 11 games without Langston Love last year, with five games in double figures. Averaged 9.8 points per game before that.
- Went a perfect 4-for-4 in the second half en route to 18 points in a win over No. 7 Kansas (3/2/24)
- Averaged 23.5 points on 15-of-23 shooting (.652) en roue to becoming the first player in program history to sweep Big 12 Player and Newcomer of the week in the same week (2/19).
- Notched back-to-back 20-point games for the first time in his career, with 20 points in a road win at West Virginia (2/17/24).
- Recorded his best game at Baylor with 27 points on 8 of 12 shooting and a team-high three steals against OU (2/13/24).
- Had his Big 12-best 16 points including the game-winning shot with 2.0 seconds left against ISU, the first BU player to hit a game-winning shot in the final 10 seconds since Jo Lual-Acuil in Feb. of 2018. (2/3/24)
- Had game-high three steals and hit a couple of big three-pointers in route to 11 points in a win over BYU (1/9/24).
- With VCU, he averaged 9.0 points and 1.7 assists while shooting 42% from the floor and 38.3% from long distance
- Finished fourth in the conference in three-point field goal percentage (.404), and ninth in steals per game (1.5) in 2022-23
- 2021-22 Atlantic 10 All-Rookie team, averaging 8.6 points, 2.5 rebounds and 1.8 assists in 29.1 minutes per game
- Became just the third true freshman since 2009 to start the season opener for the Rams
- Father, Tim. played basketball at Wisconsin-Green Bay after winning a Michigan State High School Championship alongside future NBA star Glen Rice and future NFL star Andre Rison

2024-25 GAME-	BY-G/	AME											
OPPONENT	DATE	GS	MIN	FG	3FG	FT	OR-DR-TR	PF	Α	T	В	S	PTS
at Gonzaga	11/4	*	27	3-8	0-5	0-0	1-3-4	1	0	0	0	0	6
vs. Arkansas	11/9	*	35	6-13	4-7	0-0	2-0-2	1	0	1	0	3	16
SAM HOUSTON STATE	11/12	*	30	6-9	5-8	2-2	0-2-2	0	4	2	0	3	19
TARLETON	11/17	*	24	4-7	3-5	0-1	1-3-4	1	3	1	0	2	11
vs. St. Johns	11/21	*	38	4-12	2-5	2-4	1-7-8	3	4	1	1	2	12
vs. Tennessee	11/22	*	25	1-7	1-5	0-0	1-1-2	2	0	1	0	0	3
NEW ORLEANS	11/27	*	28	7-13	7-10	2-2	1-2-3	0	4	0	0	2	23
at UCONN	12/4	*	31	3-7	1-2	1-1	1-0-1	3	0	2	0	0	8
ABILENE CHRISTIAN	12/9	*	33	7-12	4-4	0-2	1-3-4	2	4	0	0	1	18
NORFOLK STATE	12/11	*	29	2-5	2-4	0-0	1-0-1	1	1	2	0	1	6
ARLINGTON BAPTIST	12/27	*	22	4-11	3-8	0-0	2-1-3	2	1	1	1	2	11
UTAH	12/31	*	24	2-10	2-6	0-0	0-3-3	0	5	1	0	0	6
at Iowa State	1/4	*	31	1-5	1-3	0-0	0-1-1	1	0	2	0	1	3
CINCINNATI	1/7	*	34	3-9	2-6	1-2	0-0-0	1	0	0	0	0	9
at Arizona St.	1/11	*	33	2-5	1-3	5-5	0-2-2	1	1	1	0	1	10
at Arizona	1/14	*	30	3-9	2-4	2-2	3-2-5	4	0	1	0	1	10
TCU	1/19		24	3-7	2-5	0-2	0-3-3	1	2	0	0	1	8
KANSAS STATE	1/22	*	35	1-6	1-5	1-2	2-3-5	2	2	2	0	2	4
at Utah	1/25	*	38	3-10	1-5	0-0	1-5-6	1	2	1	0	1	7
at BYU	1/28	*	41	4-8	2-5	1-3	1-2-3	3	4	1	0	0	11
KANSAS	2/1	*	36	1-8	0-3	0-0	1-3-4	5	2	0	0	1	2
at Texas Tech	2/4		_	_	_	_	_	_	_	_	_	_	_
UCF	2/8		_	_	_	_	_	-	_	_	_	_	_
at Houston	2/10		_	_	_	_	_	_	_	_	_	_	_
WEST VIRGINIA	2/15		_	_	_	_	_	_	_	_	_	_	_
ARIZONA	2/17		_	_	_	_	_	_	_	_	_	_	_
at Colorado	2/22		_	_	_	_	_	_	_	_	_	_	_
at Cincinnati	2/25		_	_	_	_	_	_	_	_	_	_	_
OKLAHOMA STATE	3/1		_	_	_	_	_	_	_	_	_	_	_
at TCU	3/4		_	_	_	_	_	_	_	_	_	_	_
HOUSTON	3/8		_	_	-	_	_	-	_	_	_	_	-

NUNN, J	ayden																			
				Field G	oals	3-Poir	nt	F-Thro	ws		Rebo	unds							Scor	ring
SEASON	TEAM	GP-GS	MIN/AVG	FG-FGA	FG%	3FG-3FGA	3FG%	FT-FTA	FT%	OFF	DEF	TOT	AVG	PF-FO	Α	то	BLK	STL	PTS	AVG
2021-22	VCU	31-29	898/29.0	88-219	.402	32-89	.360	59-78	.756	12	65	77	2.5	46-0	56	51	9	46	267	8.6
2022-23	VCU	35-35	996/28.4	107-247	.433	40-99	.404	70-100	.700	13	75	88	2.5	75-1	53	41	19	51	324	9.3
2023-24	Baylor	35-35	1003/28.7	117-257	.455	50-114	.439	83-117	.709	11	80	91	2.6	76-2	70	49	14	46	367	10.5
2024-25	Baylor	21-20	646/30.8	70-181	.387	46-108	.426	17-28	.607	20	46	66	3.1	35-1	39	21	3	22	203	9.7
TOTAL FO	R Baylor	56-55	1650/29.5	187-438	.427	96-222	.432	100-145	.690	31	126	157	2.8	111-3	109	70	17	68	570	10.2
тот	AL	122-119	3544/29.0	382-904	.423	168-410	.410	229-323	.709	56	266	322	2.6	232-4	218	162	45	165	1161	9.5



15 - JOSH OJIANWUNA

F • 6-10 • 255 • JR. • 2L ASABA, NIGERIA (NBA GLOBAL ACADEMY)

SEASON HIGHS

Points: - 16 vs. Norfolk State (12/11/24)

FG: - 6 vs. Norfolk State (12/11/24) , at Arizona St. (1/11/25)

FGA: -7 vs. Norfolk State (12/11/24) **3FG:** -

3FGA: — 1 at Inwa State (1/4/25)

FT: - 6 vs. Tarleton (11/17/24), at Arizona St. (1/11/25)

FTA: - 7 at Gonzaga (11/4/24)

Rebounds: - 17 at Arizona St. (1/11/25)

Assists: - 2 vs. ACU (12/9/24)

Turnovers: — 4 vs. Kansas (2/1/25)

Blocks: — 3 vs. ABU (12/27/24), vs. Utah (12/31/24)

Steals: - 3 at Gonzaga (11/4/24)

Minutes Played: - 39 at Arizona St. (1/11/25)

CAREER HIGHS

Points: — 16 vs. Norfolk State (12/11/24)

FG: 6 vs. Norfolk State (12/11/24), at Arizona St. (1/11/25)

FGA: 9 vs. Cincinnati (1/7/25)

3FG: —

3FGA: 1 at TCU (2/26/24) **FT**: 6 vs. Tarleton (11/17/24) **FTA**: 7 at Gonzaga (11/4/24)

Rebounds: 17 at Arizona St. (1/11/25)

Assists: 2, four times; last vs. ACU (12/9/24)

Turnovers: 4 at Kansas (2/10/24)

Blocks: 3 vs. Nicholls (12/28/22), vs. ABU (12/27/24, vs. Utah (12/31/24) Steals: 3 vs. West Virginia (2/17/24) at Gonzaga (11/4/24), at Iowa St. (1/4/25)

Minutes Played: 39 at Arizona St. (1/11/25)

MICOLLANDOUG			
MISCELLANEOUS			
	24-25	BU RECORD	BU CAREER
Double-Figure Points:	10	8-2	13-2
Double-Figure Rebounds:	4	2-2	4-2
Double-Doubles:	3	2-1	3-1
2+ Blocks:	1	1-0	3-0
Led team in Points:	_	_	_
Led team in Rebounds:	4	2-2	10-2
Led team in Blocks:	5	3-2	7-2
Led team in Bench Points:	_	_	21-2

OJIANWUNA NOTEBOOK

- 6-foot-10 junior from Asaba, Nigeria, who played at the NBA Global Academy
- Put on 25 pounds since last season
- Brings the experience of 85 games played, including every game over the last two seasons
- Has ten double-figure scoring games this season, after having just five in his previous two seasons
- Notched his third double-double in the last five games with 12 points and a career-high 17 rebounds at Arizona St. (1/11/25)
- His 17 rebounds at Arizona St. are the most by a BU player against a Big 12 opponent since Freddie Gillespie had at TCU on Feb. 29, 2020
- Recorded his third career double-double and his second in two games with 13 points and 10 rebounds at lowa State (1/5/25)
- Has scored in double-figures eight times this season, entering the year with five-career double-figure games in his previous two seasons
- Recorded his second-career double-double with 10 points and 10 rebounds against Arlington Baptist (12/27/24)
- Notched a career high in scoring for a second-straight game with 16 points against Norfolk State (12/11/24)
- Scored a career-high 13 points to go with a game-high 8 rebounds against ACU (12/9/24)
- Pulled down a career-high 14 rebounds at UCONN (12/4/24)
- Recorded his third double-figure scoring game against Tarleton (11/17/24) after having five in his previous two seasons
- Matched a career-high with 11 points, highlighted by four dunks in a win over Sam Houston (11/12/24)
- Made his career-first start last season in the final game at the Ferrell Center against Mississippi Valley State (12/22/24)
- whate his career his total that season in the final game at the Ferrei Genter against wississippi valley state (12/22
- Had a game-high seven rebounds in the opening round of the NCAA Tournament against Colgate (3/22/24)
- Gave the Bears big minutes off the bench with 10 points and seven rebounds on 5-for-5 shooting in a win at WVU (2/14/24).
 Recorded his career-first double-double with 11 points and 11 rebounds against Nicholls (12/28/22)
- Made his debut with the Bears as they represented Team USA in the inaugural GLOBL JAM in Toronto in July of 2021
- He arrived just hours before BU's game against Team Canada, but played 14 minutes, scoring 6 points and grabbing 4 rebounds
- Attended NBA Academy Africa in 2017, before transitioning to NBA Global Academy in 2019
- Participated in the NCAA's Next Generation Sunday event at the 2019 Men's Final Four
- Competed for The NBA Academy Africa at the 2019 NBA Academy Games in Atlanta
- Participated in Basketball Without Borders Africa 2019 in Senegal
- Helped his team to a third-place finish in the 2018 NBA Academy Games for NBA Academy Africa
- Competed alongside top prospects from the league's academies in a series of exhibition games at the NBA G League Winter Showcase in Las Vegas in December of 2018

2024-25 GAME	-BY-G	AME											
OPPONENT	DATE	GS	MIN	FG	3FG	FT	OR-DR-TR	PF	Α	T	В	S	PTS
at Gonzaga	11/4	*	24	3-3	0-0	4-7	4-2-6	2	1	1	0	3	10
vs. Arkansas	11/9	*	20	2-2	0-0	0-0	0-3-3	2	0	2	0	1	4
SAM HOUSTON STATE	11/12	*	24	4-5	0-0	3-6	1-3-4	5	1	0	0	1	11
TARLETON	11/17	*	26	2-4	0-0	6-6	4-4-8	1	0	0	1	2	10
vs. St. Johns	11/21	*	17	1-1	0-0	0-0	2-2-4	1	1	0	1	1	2
vs. Tennessee	11/22	*	16	1-1	0-0	0-0	3-1-4	0	0	1	0	1	2
NEW ORLEANS	11/27	*	22	1-1	0-0	0-0	3-2-5	3	0	0	1	2	2
at UCONN	12/4	*	30	1-3	0-0	1-3	4-10-14	4	0	1	0	0	3
ABILENE CHRISTIAN	12/9	*	29	4-6	0-0	5-6	2-6-8	4	2	1	0	0	13
NORFOLK STATE	12/11	*	23	6-7	0-0	4-6	1-3-4	2	0	0	1	1	16
ARLINGTON BAPTIST	12/27	*	21	4-5	0-0	2-5	3-7-10	2	0	3	3	0	10
UTAH	12/31	*	18	2-2	0-0	2-3	4-2-6	5	2	0	3	1	6
at Iowa State	1/4	*	32	5-6	0-1	3-5	5-5-10	2	1	0	1	3	13
CINCINNATI	1/7	*	26	5-9	0-0	0-0	4-3-7	2	0	2	0	0	10
at Arizona St.	1/11	*	39	6-6	0-0	0-2	6-11-17	2	0	0	1	1	12
at Arizona	1/14	*	36	2-2	0-0	4-5	1-5-6	4	2	0	1	2	8
TCU	1/19	*	25	1-2	0-0	0-0	0-3-3	1	0	0	0	0	2
KANSAS STATE	1/22	*	16	1-3	0-0	0-0	3-0-3	3	0	0	0	0	2
at Utah	1/25	*	23	1-1	0-0	0-0	2-3-5	4	1	0	1	0	2
at BYU	1/28	*	35	4-5	0-0	1-2	3-4-7	3	1	2	1	2	9
KANSAS	2/1	*	30	4-5	0-0	3-4	3-6-9	4	1	4	0	0	11
at Texas Tech	2/4		_	_	_	_	_	_	_	_	_	_	_
UCF	2/8		_	_	_	_	_	_	_	_	_	_	_
at Houston	2/10		_	_	_	_	_	_	_	_	_	_	_
WEST VIRGINIA	2/15		_	_	_	_	_	_	_	_	_	_	_
ARIZONA	2/17		_	_	_	_	_	_	_	_	_	_	_
at Colorado	2/22		_	_	_	_	_	_	_	_	_	_	_
at Cincinnati	2/25		_	_	_	_	_	_	_	_	_	_	_
OKLAHOMA STATE	3/1		_	_	_	_	_	_	_	_	_	_	_
at TCU	3/4		_	_	_	_	_	_	_	_	_	_	_
HOUSTON	3/8		_	_	_	_	_	_	_	_	_	_	_

OJIANW	/UNA,	Josh																		
				Field G	oals	3-Poir	nt	F-Thre	ows		Rebo	unds							Scoi	ring
SEASON	TEAM	GP-GS	MIN/AVG	FG-FGA	FG%	3FG-3FGA	3FG%	FT-FTA	FT%	OFF	DEF	TOT	AVG	PF-FO	Α	то	BLK	STL	PTS	AVG
2022-23	Baylor	29-0	381/13.1	46-78	.590	0-0	.000	29-44	.659	46	55	101	3.5	55-0	7	19	11	11	121	4.2
2023-24	Baylor	35-1	542/15.5	72-98	.735	0-1	.000	29-46	.630	53	65	118	3.4	81-0	10	34	4	17	173	4.9
2024-25	Baylor	21-21	534/25.4	60-79	.759	0-1	.000	38-60	.633	58	85	143	6.8	56-2	13	16	15	21	158	7.5
тот	AL	85-22	1457/17.1	178-255	.698	0-2	.000	96-150	.640	157	205	362	4.3	192-2	30	69	30	49	452	5.3



15 — NORCHAD OMIER

F • 6-7 • 244 • 5TH • TR **BLUEFIELDS, NICARAGUA** (MIAMI PREP / ARKANSAS STATE / MIAMI)

SEASON HIGHS

Points: - 24 vs. St. John's (11/21/24)

FG: - 9 vs. St. John's (11/21/24)

FGA: - 18 vs. St. John's (11/21/24)

3FG: - 2 at Arizona St. (1/11/25), at Utah (1/25/25)

3FGA: - 7 at Iowa State (1/4/25) FT: - 13 vs. Kansas (2/1/25)

FTA: - 14 vs. Kansas (2/1/25)

Rebounds: - 24 vs. ABU (12/27/24)

Assists: - 3; five times, last vs. Kansas St. (1/22/25)

Turnovers: - 5 vs. Sam Houston (11/12/24)

Blocks: - 3 vs. ABU (12/27/24), vs. Utah (12/31/24)

Steals: - 5 vs. Norfolk State (12/11/24)

Minutes Played: - 40 vs. St. John's (11/21/24)

CAREER HIGHS

Points: - 35 vs. ULM (3/3/22)

FG: - 15 vs. Lyon (12/21/21)

FGA: - 21 vs. ULM (3/3/22)

3FG: - 4 at North Carolina (2/26/24) 3FGA: - 9 at North Carolina (2/26/24)

FT: - 13 vs. Kansas (2/1/25)

FTA: - 14 vs. Kansas (2/1/25)

Rebounds: - 26 vs. ULM (2/3/22)

Assists: - 4 vs. Florida State (1/24/23), vs. NJIT (11/6/23) and UNC

Greensboro (11/11/22)

Turnovers: - 6 vs. Georgia Southern (1/1/22)

Blocks: - 6 vs. Air Force (12/19/21)

Steals: - 5, vs. Coastal Carolina (2/23/22), vs. Norfolk State (12/11/24)

Minutes Played: — 42 at Wake Forest (1/6/24)


MISCELLANEOUS		
	2024-25	BU RECORD
Double-Figure Points:	17	13-4
Double-Figure Rebounds:	12	10-2
Double-Double	10	9-1
20+ Points:	4	2-2
Led team in Points:	10	7-3
Led team in Rebounds:	17	12-5
Led team in Blocks:	10	8-2
Led team in Bench Points:	0	0-0

OMIER NOTEBOOK

- Fifth-Year senior transfer from Miami after starting his collegiate career at Arkansas State
- With 12 rebounds against Utah he became the 13th player in NCAA history with 2,000 + points and 1,500 + boards (1/25/25)
- NCAA's active leader in career rebounds (1,532) and double-doubles (78), rebound average (10.9) and 11th in career points (2,146)
- Tied for 11th in NCAA history with 78 career double-doubles, with one more, he will enter the top-10 in NCAA History
- His ten double-doubles this season are the most by a BU player since Freddie Gillispie had 11 in 2019-20
- Eclipsed the 2,000 point mark with games highs in points (19) and rebounds (24) against Arlington Baptist (12/27/24)
- First player since Terry Black to have five double-doubles in his first seven games at Baylor
- · Capped off his trip to the Baha Mar Bahamas Championship with 20 points and 10 rebounds vs. Tennessee, securing all-tournament team honors (11/22/24)
- . Scored a game-high 24 points and pulled down 10 rebounds, his 3rd double-double of the season, in a thrilling double-overtime win over St. John's (11/21/24)
- Recorded his second-straight double-double with 18 points and 10 rebounds in a win over Sam Houston (11/12/24)
- With 15 points and 12 rebounds in a win over No. 16 Arkansas, Omier earned "4PT Dallas Duel" MVP honors (11/9/24)
- The first player with at least 15 points and 9 rebounds in their Baylor debut since MaCio Teague had 18 pts and 10 rebs against UCA in 2019 (11/4/24)
- Preseason All-Big 12 Second Team
- Named to the Naismith Trophy, NABC Player of the Year and Karl Malone Power Forward of the Year watch lists
- The Bluefields, Nicaragua, native is the first person from Nicaragua to receive a Division I basketball scholarship
- . Named to the 2024 ALL-ACC Second Team after averaging a career-best 17.0 points and 10.0 rebounds per game
- . Honored with the Skip Prosser Award for men's basketball last season, given to the top scholar-athlete in ACC men's basketball
- Was the only player in the conference to average at least 15 points and nine rebounds last year
- He was the first Hurricane since Rion Brown in 2013-14 to lead the team in points and rebounds and just the sixth to do so since 1985
- Helped Miami to its first-ever Final Four Appearance in 2023
- 2021-22 Sunbelt Player of the Year and Sunbelt Defensive Player of the Year, just the 3rd player in conference history to do that
- 2020-21 Sunbelt Freshman of the Year
- In 2020-21 he became the fourth DI freshman since 1992-93 to average at least 12.0 points and 12.0 rebounds per game. joining Kansas State's Michael Beasley (2007-08), Louisiana Tech's Paul Millsap (2003-04) and Colgate's Adonal Foyle (1994-95)
- Played for the Nicaraguan National team in 2021, where he notched six games, including four wins, during FIBA World Cup 2023 Americas Pre-Qualifiers

2024-25 GAME	-BY-G/	AME											
OPPONENT	DATE	GS	MIN	FG	3FG	FT	OR-DR-TR	PF	Α	T	В	S	PTS
at Gonzaga	11/4	*	30	5-12	0-2	5-7	2-7-9	2	0	3	1	1	15
vs. Arkansas	11/9	*	29	7-10	0-1	1-2	3-9-12	4	1	0	0	0	15
SAM HOUSTON STATE	11/12	*	29	8-11	1-2	1-1	5-5-10	2	2	5	1	1	18
TARLETON	11/17	*	25	2-3	0-0	1-2	4-5-9	4	3	2	1	2	5
vs. St. Johns	11/21	*	40	9-18	0-3	6-10	4-6-10	4	3	2	1	3	24
vs. Tennessee	11/22	*	30	8-10	1-1	5-6	4-6-10	4	3	3	0	0	22
NEW ORLEANS	11/27	*	23	5-10	0-2	2-2	8-5-13	2	2	3	1	2	12
at UCONN	12/4	*	31	5-10	0-2	4-6	5-2-7	5	2	2	2	1	14
ABILENE CHRISTIAN	12/9	*	17	7-7	0-0	1-1	2-4-6	3	1	2	0	0	15
NORFOLK STATE	12/11	*	26	7-10	1-1	4-6	2-5-7	2	2	2	1	5	19
ARLINGTON BAPTIST	12/27	*	26	8-15	0-0	3-4	7-17-24	4	2	5	3	2	19
UTAH	12/31	*	29	5-7	1-3	4-4	4-10-14	3	1	3	3	2	15
at Iowa State	1/4	*	27	3-11	1-7	3-5	4-6-10	2	2	2	0	0	9
CINCINNATI	1/7	*	28	7-9	1-1	3-3	3-7-10	3	3	1	1	2	18
at Arizona St.	1/11	*	33	7-12	2-4	3-4	3-5-8	3	0	4	1	1	19
at Arizona	1/14	*	26	4-6	1-2	0-1	0-4-4	4	2	4	1	1	9
TCU	1/19	*	31	6-11	1-3	7-11	1-4-5	4	1	3	2	0	20
KANSAS STATE	1/22	*	34	1-9	1-3	0-0	6-7-13	4	3	0	1	0	3
at Utah	1/25	*	30	6-9	2-3	8-10	6-6-12	3	2	2	1	2	22
at BYU	1/28	*	36	5-12	1-5	1-4	5-3-8	5	2	4	0	1	12
KANSAS	2/1	*	33	2-8	1-4	13-14	4-12-16	4	0	4	1	1	18
at Texas Tech	2/4		_	_	_	_	_	-	_	_	_	_	_
UCF	2/8		_	-	-	-	_	-	-	_	_	-	_
at Houston	2/10		_	_	_	-	_	-	_	_	_	-	_
WEST VIRGINIA	2/15		_	_	_	-	_	-	_	_	_	-	_
ARIZONA	2/17		_	_	_	-	_	-	_	_	_	-	_
at Colorado	2/22		_	_	_	-	_	-	_	_	_	-	_
at Cincinnati	2/25		_	_	_	-	_	-	_	_	_	-	_
OKLAHOMA STATE	3/1		_	-	-	-	_	-	-	_	_	-	_
at TCU	3/4		_	-	-	-	_	-	-	_	_	-	_
HOUSTON	3/8		_	_	_	_	_	_	_	_	_	_	_

				Field Go	als	3-Poii	nt	F-Thro	ws		Rebo	unds							Sco	ring
SEASON	TEAM	GP-GS	MIN/AVG	FG-FGA	FG%	3FG-3FGA	3FG%	FT-FTA	FT%	OFF	DEF	TOT	AVG	PF-FO	Α	то	BLK	STL	PTS	AVG
2020-21	ASU	23-22	614/26.7	118-219	.539	0-3	.000	53-77	.688	92	190	282	12.3	72-2	18	41	33	28	289	12.6
2021-22	ASU	29-28	839/28.9	203-321	.632	1-3	.333	113-155	.729	116	237	353	12.2	97-7	34	78	57	46	520	17.9
2022-23	UM	37-36	1067/28.8	186-324	.574	5-16	.313	109-148	.736	133	238	371	10.0	111-3	47	72	42	41	486	13.1
2023-24	UM	31-31	948/30.6	198-359	.552	24-68	.353	108-144	.750	105	204	309	10.0	91-4	38	72	24	47	528	17.0
2024-25	Baylor	21-21	613/29.2	117-210	.557	15-49	.306	74-101	.733	82	135	217	10.3	71-2	37	56	22	27	323	15.4
TOTAL FO	R Baylor	21-21	613/29.2	117-210	.557	15-49	.306	74-101	.733	82	135	217	10.3	71-2	37	56	22	27	323	15.4
тот	AL	141-138	4081/28.9	822-1433	.574	45-139	.324	457-625	.731	528	1004	1532	10.9	442-18	174	319	178	189	2146	15.7



3 — JEREMY ROACH

G • 6-2 • 180 • 5TH • TR LEESBURG, VA (ST. PAUL IV VI / DUKE)

SEASON HIGHS

Points: - 20 vs. St. John's (11/21/24)

FG: -7 vs. St. John's (11/21/24), vs. New Orleans (1/27/24)

FGA: — 18 vs. New Orleans (1/27/24) **3FG:** — 4 vs. Tarleton (11/12/24)

3FGA: - 9 vs. TCU (1/19/25)

FT: — 4 at Gonzaga (11/4/24)

FTA: - 5 vs. St. John's (11/21/24) Rebounds: - 3 vs. St. John's (11/21/24)

Assists: - 8 vs. Sam Houston (11/12/24)

Turnovers: — 4 vs. Sam Houston (11/12/24)

Blocks: — 1 at Gonzaga (11/4/24) **Steals:** — 2 vs. Utah (12/31/24)

Minutes Played: - 44 vs. St. John's (11/21/24)

CAREER HIGHS

Points: — 23 vs. Virginia (3/11/23) and Oral Roberts (3/16/23)

 $\textbf{FG:} - 9; \, \text{six times}$

FGA: - 20 vs. North Carolina (2/4/23)

3FG: - 5 vs. Syracuse (3/10/22) **3FGA:** - 10 vs. Syracuse (3/10/22)

FT: — 9 at Notre Dame (1/6/24)

FTA: - 9; five times

Rebounds: - 8 at Georgia Tech (12/2/23)

Assists: - 11 vs. Virginia Tech (2/25/23)

Turnovers: -5; five fimes **Blocks:** -2 vs. Elon (12/18/21)

Steals: — 5 vs. South Carolina (2/23/22)

MISCELLANEOUS

Minutes Played: — 44 vs. St. John's (11/21/24)


MISCELLAMEUUS		
	24-25	BU RECORD
Double-Figure Points:	9	6-3
Double-Double	0	0-0
20+ Points:	1	1-0
5+ Assists:	4	4-0
Led team in Points:	1	0-1
Led team in Rebounds:	0	0-0
Led team in Assists:	4	3-1
Led team in Bench Points:	0	0-0

ROACH NOTEBOOK

- Fifth-Year transfer point guard from Leesburg, Va., by way of Duke University
- Big 12 Preseason Newcomer of the Year and Preseason All-Big 12 Second Team
- A two-time team captain for the Blue Devils in 2022-23 and 2023-24
- Tied for a game-high 16 points to lead the Bears at Iowa State (1/5/25)
- Scored 17 points with 8 assists against UNO, his 8-0 assist-turnover ratio was his best at BU and his best since recording 8 assists and no turnovers against Hofstra last season at Duke (12/12/23)
- Hit a game-winning three-pointer as time expired to lift the Bears to a double-overtime win over No. 22 St. John's, the first game-winning shot by a Baylor player since 2016, earning a spot on the Baha Mar Bahamas Championship All-Tournament Team (11/21/24)
- Scored in double-figures and a season-high 14 points in a 63-point win over Tarleton (11/17/24)
- Contributed 12 points and a season-high 8 assists in a 37 point win over Sam Houston (11/12/24)
- Recorded his first double-figure scoring effort in green and gold with 13 points against Arkansas (11/9/24).
- Four-year letterwinner for the Blue Devils, playing 130 career games with 108 starts, including 33 starts in 2023-24
- Eclipsed 1,000 career points in Duke's game versus Arizona (11/10/23) nd finished his senior season with 1,469 total points
- Helped Duke to an ACC regular season title (2022), the Final Four (2022) and claimed the ACC Tournament title (2023)
- Selected as the team's most valuable player in 2022-23, Roach was an All-ACC Honorable Mention selection and made the All-ACC Tournament Team as Duke's second-leading scorer at 13.6 points per game
- Selected to NCAA West Region All-Tournament Team in a run to the 2022 Final Four
- Averaged 11.8 points, 2.8 boards and 3.0 dimes in five NCAA Tournament games in 2022
- A five-star point guard, ranked No. 18 overall and the No. 4 point guard in ESPN 100's rankings for the class of 2020
- Averaged 19.1 points, 6.3 rebounds, 2.8 assists and 1.9 steals per game as a senior and guided St. Paul VI HS to the VISAA D-I State Championship
- Named to the Virginia All-State Boys Basketball First Team presented by Suddenlink
- The Virginia Gatorade Player of the Year as a senior
- 2020 McDonalds All-American

2024-25 GAME-	BY-G/	AME											
OPPONENT	DATE	GS	MIN	FG	3FG	FT	OR-DR-TR	PF	Α	T	В	S	PTS
at Gonzaga	11/4	*	27	2-9	1-4	4-4	0-2-2	1	3	2	1	1	9
vs. Arkansas	11/9	*	31	5-10	1-5	2-4	0-1-1	2	2	2	0	0	13
SAM HOUSTON STATE	11/12	*	30	5-9	2-5	0-0	0-2-2	2	8	4	0	0	12
TARLETON	11/17	*	29	5-11	4-8	0-0	0-2-2	0	5	2	0	1	14
vs. St. Johns	11/21	*	44	7-14	3-5	3-5	1-2-3	2	4	3	0	1	20
vs. Tennessee	11/22	*	37	4-9	0-2	0-0	1-0-1	1	3	2	0	0	8
NEW ORLEANS	11/27	*	32	7-18	2-7	1-1	0-3-3	0	8	0	0	1	17
at UCONN	12/4	*	23	1-2	2-3	2-3	0-1-1	1	0	1	0	0	9
ABILENE CHRISTIAN	12/9					DNI	P (Concussion	Protoco	l)				
NORFOLK STATE	12/11					DNI	P (Concussion	Protoco	l)				
ARLINGTON BAPTIST	12/27	*	25	4-9	0-2	0-0	1-1-2	1	7	2	0	2	8
UTAH	12/31	*	27	6-12	4-6	1-1	0-3-3	2	1	3	0	2	15
at Iowa State	1/4	*	37	5-14	4-7	2-2	1-0-1	3	3	0	0	1	16
CINCINNATI	1/7	*	36	3-8	0-3	0-0	0-0-0	2	4	1	0	1	6
at Arizona St.	1/11	*	38	2-11	1-6	2-5	0-2-2	3	2	2	0	1	7
at Arizona	1/14	*	32	5-9	1-2	2-2	2-1-3	4	1	0	0	1	13
TCU	1/19	*	34	4-15	3-9	0-0	1-1-2	2	2	0	0	2	11
KANSAS STATE	1/22					DNI	P (Concussion	Protoco	l)				
at Utah	1/25					DNI	P (Concussion I	Protoco	l)				
at BYU	1/28					DNI	P (Concussion	Protoco	l)				
KANSAS	2/1					DNI	P (Concussion	Protoco	l)				
at Texas Tech	2/4		_	_	_	_	_	_	_	_	_	_	_
UCF	2/8		_	_	_	_	_	_	_	_	_	_	_
at Houston	2/10		_	_	_	_	_	_	_	_	_	_	_
WEST VIRGINIA	2/15		_	_	_	-	_	-	_	_	_	_	_
ARIZONA	2/17		_	_	_	_	_	_	_	_	_	_	_
at Colorado	2/22		_	_	_	_	_	_	_	_	_	_	_
at Cincinnati	2/25		_	_	_	_	_	_	_	_	_	_	_
OKLAHOMA STATE	3/1		_	_	_	_	_	_	_	_	_	_	_
at TCU	3/4		_	_	_	_	_	_	_	_	_	_	_
HOUSTON	3/8		_	_	-	_	-	_	-	-	-	_	-

ROACH,	Jerem	У																		
				Field Go	als	3-Poi	nt	F-Thro	ws		Rebo	unds	,						Sco	ring
SEASON	TEAM	GP-GS	MIN/AVG	FG-FGA	FG%	3FG-3FGA	3FG%	FT-FTA	FT%	OFF	DEF	TOT	AVG	PF-FO	Α	то	BLK	STL	PTS	AVG
2020-21	DU	24-18	657/27.4	78-172	.453	26-84	.310	27-40	.675	14	38	52	2.2	65-2	66	47	1	18	209	8.7
2021-22	DU	39-27	1145/29.4	118-288	.410	39-121	.322	61-80	.763	13	81	94	2.4	86-0	123	63	4	33	336	8.6
2022-23	DU	32-30	1062/33.2	159-373	.426	46-134	.343	71-91	.780	21	58	79	2.5	58-1	99	71	0	28	435	13.6
2023-24	DU	35-33	1144/32.7	166-355	.468	54-126	.429	103-122	.844	21	67	88	2.5	75-1	114	49	5	39	489	14.0
2024-25	Baylor	15-15	479/31.9	67-164	.409	25-72	.347	19-27	.704	7	21	28	1.9	26-0	53	24	1	14	178	11.9
TOTAL FO	R Baylor	15-15	479/31.9	67-164	.409	25-72	.347	19-27	.704	7	21	28	1.9	26-0	53	24	1	14	178	11.9
тот	AL	145-123	4488/30.9	588-1352	.435	190-537	.354	281-360	.781	76	265	341	2.4	310-4	455	254	11	132	1647	11.4



1 — ROBERT WRIGHT

G • 6-1 • 180 • FR. • HS WILMINGTON, DEL. (MONTVERDE ACADEMY)

SEASON/CAREER HIGHS

Points: — 24 vs. Kansas (2/1/25)
FG: — 9 at UCONN (12/4/24)
FGA: — 16 vs. Kansas (2/1/25)
3FG: — 4 vs. St. John's (11/21/24)
3FGA: — 6 vs. New Orleans (11/27/24)
FT: — 8 at Utah (1/25/25), at BYU (1/28/25)
FTA: —8 at Utah (1/25/25), at BYU (1/28/25)
Rebounds: — 4; three times, last at BYU (1/28/25)
Assists: — 13 vs. Norfolk St. (12/11/24)
Turnovers: — 3; Seven times; last at Utah (1/25/25)

Blocks: — 1 at Arizona St. (1/11/25) Steals: — 5 vs. TCU (1/19/25) Minutes Played: — 39 at BYU (1/28/25)

MISCELLANEOUS		
	2024-25	BU RECORD
Double-Figure Points:	14	10-4
Double-Double	1	1-0
20+ Points:	3	1-2
5+ Assists:	8	6-2
Led team in Points:	3	1-2
Led team in Rebounds:	0	0-0
Led team in Assists:	11	6-5
Led team in Bench Points:	12	7-5

WRIGHT NOTEBOOK

• Freshman point guard from Wilmington, Del.

DOOM OF CARME DV CARME

- Just 18 assists shy of the Baylor freshman record held by John Lucas III (120)
- Has made 22-straight free throws
- Wright was named the Big 12 Newcomer of the Week after averaging 23 points against BYU (22) and Kansas (24)
- Scoring 20 of his 24 points in the second half, helping erase Kansas' 19-point halftime lead before the 13-minute mark (2/1/25)
- Scored the final 14-points to help Baylor get to overtime and combined with VJ Edgecombe to score the team's final 25 points at BYU (1/28/25)
- Set the Baylor freshman single-game record with 13 assists to go along with 16 points against Norfolk State (12/11/24)
- Notched a career-high 22 points in 33 minutes, while leading the team in assists (4) at UConn (12/4/24)
- Established a career high with 18 points against New Orleans, his sixth game leading the team in bench points (11/27/24)
- Recorded five-straight double-figure scoring efforts to start his career, the first freshman since Kendall Brown to accomplish that (8)
- Set a career high with four threes en route to a career-high 17 points off the bench in a double-overtime win against St. John's (11/21/24)
- Tied a season-high with 12 points and set a new season high with 9 assists against Tarleton, boasting a +55 plus-minus rating, the highest by any player since Keyonte George had a +56 against Mississippi Valley in the 2022-23 season opener (11/17/24).
- With 12 points and six assists in the opener against Gonzaga, became the first Baylor freshman in the Drew Era and the first player since Manu LeComte (2016) to notch 10+points and 6+ assists in his debut (11/4/24)
- Played his senior season at Montverde Academy after a stellar prep career at Neumann-Goretti High School in Pennsylvania
- Helped Montverde to a 33-0 record and a Chipotle Nationals Title (Formerly GEICO Nationals)
- Was a perfect 4-for-4 from the field with nine points, leading the Eagles to a 79-63 victory over Paul VI
- Named the Gatorade Player of the Year in the Keystone State in 2022-23
- As a junior, Wright led the Saints to a 22-3 record and a berth in the Class 4A state tournament
- He averaged 23.1 points, 4.6 rebounds and 4.9 assists, helping his team reach the state championship game
- En route to a state title in 2021-22, Wright averaged 22.2 points, 5.0 rebounds, 5.0 assists and 2.4 steals
- Was named the 2022 and 2023 Class 4A Player of the Year in Pennsylvania
- MVP of both the 2023 Iolani Classic in Hawaii and the Spalding Hoophall Classic in Massachusetts.

2024-25 GAME	·BY-G <i>i</i>	AME											
OPPONENT	DATE	GS	MIN	FG	3FG	FT	OR-DR-TR	PF	Α	T	В	S	PTS
at Gonzaga	11/4		30	6-14	0-2	0-0	1-0-1	0	6	1	0	2	12
vs. Arkansas	11/9		17	3-4	0-0	4-5	0-1-1	3	2	2	0	0	10
SAM HOUSTON STATE	11/12		24	4-10	1-3	1-1	1-2-3	2	6	1	0	0	10
TARLETON	11/17		27	3-6	2-3	4-4	1-2-3	1	9	3	0	1	12
vs. St. Johns	11/21		27	6-13	4-5	1-2	0-1-1	0	3	3	0	1	17
vs. Tennessee	11/22		22	2-6	0-1	0-0	2-1-3	0	3	3	0	0	4
NEW ORLEANS	11/27		31	7-12	3-6	1-2	0-2-2	2	4	3	0	1	18
at UCONN	12/4		33	9-14	1-3	3-5	0-1-1	3	4	0	0	1	22
ABILENE CHRISTIAN	12/9	*	31	3-8	0-1	2-3	2-0-2	1	4	2	0	0	8
NORFOLK STATE	12/11	*	35	7-10	2-4	0-0	1-3-4	1	13	1	0	2	16
ARLINGTON BAPTIST	12/27		25	5-8	1-2	2-2	1-1-2	1	9	3	0	3	13
UTAH	12/31		27	5-12	1-3	4-4	1-3-4	2	2	1	0	2	15
at Iowa State	1/4		27	1-6	1-2	1-2	0-1-1	2	1	2	0	0	10
CINCINNATI	1/7		27	2-6	0-0	3-4	0-3-3	1	2	1	0	1	7
at Arizona St.	1/11		31	3-7	1-1	2-2	0-1-1	4	2	3	1	0	9
at Arizona	1/14		34	7-14	0-3	2-3	0-1-1	1	4	1	0	1	16
TCU	1/19	*	36	3-8	0-1	0-0	0-3-3	0	8	1	0	5	6
KANSAS STATE	1/22	*	33	3-11	1-3	1-2	0-1-1	1	5	1	0	0	8
at Utah	1/25	*	35	3-11	0-4	8-8	0-2-2	2	3	3	0	1	14
at BYU	1/28	*	39	6-12	2-4	8-8	1-3-4	3	6	2	0	1	22
KANSAS	2/1	*	37	9-16	0-1	6-6	0-2-2	1	6	3	0	2	24
at Texas Tech	2/4		_	_	_	_	_	_	_	_	_	_	_
UCF	2/8		_	_	_	_	_	-	_	-	_	_	_
at Houston	2/10		_	_	_	_	_	-	_	-	_	_	_
WEST VIRGINIA	2/15		_	_	_	_	_	-	_	-	_	_	_
ARIZONA	2/17		_	_	_	_	_	_	_	_	_	_	_
at Colorado	2/22		_	_	_	_	-	_	_	_	_	_	_
at Cincinnati	2/25		_	_	_	_	_	_	_	_	_	_	_
OKLAHOMA STATE	3/1		_	_	_	_	_	_	_	_	_	_	_
at TCU	3/4		_	_	_	_	-	_	_	_	_	_	_
HOUSTON	3/8		_	_	_	_	_	_	_	_	_	_	_

WRIGH	T, Rol	pert																		
				Field G	oals	3-Poir	nt	F-Thr	ows	ı	Rebo	unds	5						Sco	ring
SEASON	TEAM	GP-GS	MIN/AVG	FG-FGA	FG%	3FG-3FGA	3FG%	FT-FTA	FT%	OFF	DEF	тот	AVG	PF-FO	Α	то	BLK	STL	PTS	AVG
2024-25	Baylor	21-7	629/30.0	100-219	.457	20-56	.357	53-63	.841	11	35	46	2.2	28-0	102	40	2	24	273	13.0
тот	AL	21-7	629/30.0	100-219	.457	20-56	.357	53-63	.841	11	35	46	2.2	28-0	102	40	2	24	273	13.0

2024-25 SEASON STATISTICS



2024-25 Baylor Men's Basketball Combined Team Statistics All games

Page 1/1 **as of Feb 02, 2025**

Game Records				
Record	Overall	Home	Away	Neutral
ALL GAMES	14-7	10-1	2-5	2-1
CONFERENCE	6-4	4-1	2-3	0-0
NON-CONFERENCE	8-3	6-0	0-2	2-1

_	Score by Periods				
al	Team	1st	2nd	ОТ	тот
U	Baylor	763	882	44	1689
1	Opponents	674	736	41	1451

Team Box Score

Cuill DOX	x 500.0																					
No Diavo					Total		3-Poii	nt	F-Thr	ow		Rebo	ounds									
No. Playe	ei	GP-GS	MIN	AVG	FG-FGA	FG%	3FG-3FGA	3FG%	FT-FTA	FT%	OFF	DEF	TOT	AVG	PF	DQ	Α	то	BLK	STL	PTS	AVG
15 OMIER	R, Norchad	21-21	613:10	29.2	117-210	.557	15-49	.306	74-101	.733	82	135	217	10.3	71	2	37	56	22	27	323	15.4
7 EDGE	ECOMBE, V.J.	20-20	625:54	31.3	104-236	.441	36-92	.391	54-70	.771	38	68	106	5.3	47	0	63	40	16	45	298	14.9
1 WRIGI	GHT, Robert	21-7	629:05	30.0	100-219	.457	20-56	.357	53-63	.841	11	35	46	2.2	28	0	102	40	2	24	273	13.0
3 ROAC	CH, Jeremy	15-15	479:09	31.9	67-164	.409	25-72	.347	19-27	.704	7	21	28	1.9	26	0	53	24	1	14	178	11.9
2 NUNN	N, Jayden	21-20	646:24	30.8	70-181	.387	46-108	.426	17-28	.607	20	46	66	3.1	35	1	39	21	3	22	203	9.7
32 CELES	STINE, Jalen	17-0	405:01	23.8	47-116	.405	36-91	.396	15-17	.882	14	36	50	2.9	37	2	10	10	5	8	145	8.5
17 OJIAN	NWUNA, Josh	21-21	534:21	25.4	60-79	.759	0-1	.000	38-60	.633	58	85	143	6.8	56	2	13	16	15	21	158	7.5
13 LOVE,	E, Langston	8-1	175:10	21.9	20-56	.357	9-31	.290	3-4	.750	6	14	20	2.5	15	0	8	6	1	4	52	6.5
5 ASEM	ИОТА, Jason	17-0	130:38	7.7	12-37	.324	5-21	.238	2-6	.333	10	23	33	1.9	22	0	5	3	3	6	31	1.8
25 ADEG	GBOLA, Omar	9-0	20:16	2.3	5-9	.556	1-3	.333	1-1	1.000	2	1	3	0.3	1	0	1	1	0	0	12	1.3
22 DUBR	RAVCIC, Marino	8-0	20:36	2.6	3-6	.500	0-0	.000	3-4	.750	4	2	6	0.8	1	0	0	3	0	0	9	1.1
21 HUBB	BARD, Davidson	9-0	20:16	2.3	3-6	.500	1-3	.333	0-0	.000	1	4	5	0.6	1	0	0	1	1	0	7	0.8
Team											28	22	50					15				
Total		21	4300		608-1319	.461	194-527	.368	279-381	.732	281	492	773	36.8	340	7	331	236	69	171	1689	80.4
Opponen	nts	21	4300		509-1159	.439	167-466	.358	266-398	.668	206	471	677	32.2	346	7	312	297	96	126	1451	69.1

Team Statistics

	BAYLOR	OP
Scoring	1689	1451
Points per game	80.4	69.1
Scoring margin	+11.3	
Field goals-att	608-1319	509-1159
Field goal pct	.461	.439
3 point fg-att	194-527	167-460
3-point FG pct	.368	.358
3-pt FG made per game	9.2	8.0
Free throws-att	279-381	266-398
Free throw pct	.732	.668
F-Throws made per game	13.3	12.
Rebounds	773	67
Rebounds per game	36.8	32.:
Rebounding margin	+4.6	
Assists	331	31:
Assists per game	15.8	14.9
Turnovers	236	29
Turnovers per game	11.2	14.
Turnover margin	+2.9	
Assist/turnover ratio	1.4	1.1
Steals	171	120
Steals per game	8.1	6.
Blocks	69	90
Blocks per game	3.3	4.
Winning streak	1	
Home win streak	2	
Attendance	82500	8565
Home games-Avg/Game	11-7500	7-1223
Neutral site-Avg/Game	-	3-480

Team Results

Date	Opponent		Score	Att.
11/04/2024	at Gonzaga	L	63-101	12000
11/09/2024	vs Arkansas	W	72-67	10207
11/12/2024	Sam Houston	W	104-67	7500
11/17/2024	Tarleton St.	W	104-41	7500
11/21/2024	vs St. John's (NY)	Wot2	99-98	2077
11/22/2024	vs Tennessee	L	62-77	2119
11/27/2024	New Orleans	W	91-60	7500
12/04/2024	at UConn	L	72-76	10299
12/09/2024	Abilene Christian	W	88-57	7500
12/11/2024	Norfolk St.	W	94-69	7500
12/27/2024	Arlington Baptist	W	107-53	7500
12/31/2024	Utah	W	81-56	7500
01/04/2025	at Iowa St.	L	55-74	14267
01/07/2025	Cincinnati	W	68-48	7500
01/11/2025	at Arizona St.	Wot	72-66	9449
01/14/2025	at Arizona	L	70-81	14034
01/19/2025	TCU	L	71-74	7500
01/22/2025	Kansas St.	W	70-62	7500
01/25/2025	at Utah	W	76-61	8311
01/28/2025	at BYU	Lot	89-93	17297
02/01/2025	Kansas	W	81-70	7500

2024-25 CONFERENCE STATISTICS



2024-25 Baylor Men's Basketball Combined Team Statistics In Conference games

Page 1/1 **as of Feb 02, 2025**

Game Records

Guine Records				
Record	Overall	Home	Away	Neutral
ALL GAMES	6-4	4-1	2-3	0-0
CONFERENCE	6-4	4-1	2-3	0-0
NON-CONFERENCE	0-0	0-0	0-0	0-0

Score b	v Pe	rio	ds
---------	------	-----	----

Team	1st	2nd	ОТ	тот
Baylor	308	403	22	733
Opponents	309	356	20	685

Team Box Score

NI-	Diaver				Tota	ıl	3-Poir	nt	F-Thro	ow		Rebo	unds	3								
NO.	Player	GP-GS	MIN	AVG	FG-FGA	FG%	3FG-3FGA	3FG%	FT-FTA	FT%	OFF	DEF	TOT	AVG	PF	DQ	Α	то	BLK	STL	PTS	AVG
7	EDGECOMBE, V.J.	10-10	347:00	34.7	61-130	.469	24-50	.480	35-41	.854	14	33	47	4.7	29	0	29	21	3	20	181	18.1
15	OMIER, Norchad	10-10	307:56	30.8	46-94	.489	12-35	.343	41-54	.759	36	64	100	10.0	35	1	16	27	11	10	145	14.5
1	WRIGHT, Robert	10-5	327:10	32.7	45-114	.395	6-26	.231	35-39	.897	2	21	23	2.3	14	0	39	18	2	13	131	13.1
3	ROACH, Jeremy	6-6	203:03	33.8	25-69	.362	11-33	.333	7-10	.700	4	7	11	1.8	16	0	13	6	0	8	68	11.3
32	CELESTINE, Jalen	6-0	155:18	25.9	18-45	.400	14-36	.389	5-7	.714	3	19	22	3.7	9	0	1	5	1	1	55	9.2
17	OJIANWUNA, Josh	10-10	281:13	28.1	31-41	.756	0-1	.000	13-21	.619	31	42	73	7.3	30	1	8	7	8	9	75	7.5
2	NUNN, Jayden	10-9	324:52	32.5	23-77	.299	14-45	.311	10-16	.625	8	24	32	3.2	19	1	18	10	1	6	70	7.0
5	ASEMOTA, Jason	9-0	78:26	8.7	3-18	.167	2-12	.167	0-0	.000	4	11	15	1.7	19	0	4	3	3	2	8	0.9
21	HUBBARD, Davidson	2-0	02:36	1.3	0-0	.000	0-0	.000	0-0	.000	0	0	0	0.0	1	0	0	0	0	0	0	0.0
13	LOVE, Langston	1-0	17:14	17.2	0-7	.000	0-4	.000	0-0	.000	1	2	3	3.0	1	0	0	0	1	0	0	0.0
25	ADEGBOLA, Omar	2-0	02:36	1.3	0-0	.000	0-0	.000	0-0	.000	0	0	0	0.0	0	0	0	1	0	0	0	0.0
22	DUBRAVCIC, Marino	2-0	02:36	1.3	0-0	.000	0-0	.000	0-0	.000	0	0	0	0.0	0	0	0	0	0	0	0	0.0
Tea	ım										16	10	26					12				
Tot	al	10	2050		252-595	.424	83-242	.343	146-188	.777	119	233	352	35.2	173	3	128	110	30	69	733	73.3
Op	ponents	10	2050		244-556	.439	74-220	.336	123-187	.658	103	233	336	33.6	167	3	151	126	48	58	685	68.5

Team Statistics

	BAYLOR	OPI
Scoring	733	685
Points per game	73.3	68.5
Scoring margin	+4.8	-
Field goals-att	252-595	244-556
Field goal pct	.424	.439
3 point fg-att	83-242	74-220
3-point FG pct	.343	.336
3-pt FG made per game	8.3	7.4
Free throws-att	146-188	123-187
Free throw pct	.777	.658
F-Throws made per game	14.6	12.3
Rebounds	352	336
Rebounds per game	35.2	33.6
Rebounding margin	+1.6	-
Assists	128	151
Assists per game	12.8	15.1
Turnovers	110	126
Turnovers per game	11.0	12.6
Turnover margin	+1.6	-
Assist/turnover ratio	1.2	1.2
Steals	69	58
Steals per game	6.9	5.8
Blocks	30	48
Blocks per game	3.0	4.8
Winning streak	1	-
Home win streak	2	-
Attendance	37500	63358
Home games-Avg/Game	5-7500	5-12672
Neutral site-Avg/Game	-	0-0

Team Results

Team Results									
Date	Opponent		Score	Att.					
12/31/2024	Utah	W	81-56	7500					
01/04/2025	at Iowa St.	L	55-74	14267					
01/07/2025	Cincinnati	W	68-48	7500					
01/11/2025	at Arizona St.	Wot	72-66	9449					
01/14/2025	at Arizona	L	70-81	14034					
01/19/2025	TCU	L	71-74	7500					
01/22/2025	Kansas St.	w	70-62	7500					
01/25/2025	at Utah	W	76-61	8311					
01/28/2025	at BYU	Lot	89-93	17297					
02/01/2025	Kansas	W	81-70	7500					

2024-25 BAYLOR GAME-BY-GAME STATISTICS



2024-25 Baylor Men's Basketball Team Game-by-Game All games

Page 1/1 as of Feb 02, 2025

				Total		3-Pointe	ers	Free the	ows		Rebo	unds								
Opponent	Date	Score		FG-FGA	PCT	3FG-3FGA	PCT	FT-FTA	PCT	OFF	DEF	тот	AVG	PF	Α	то	BLK	STL	PTS	AVG
at Gonzaga	11/04/2024	63-101	L	23-62	.371	3-21	.143	14-20	.700	14	18	32	32.0	14	11	12	4	8	63	63.0
vs Arkansas	11/09/2024	72-67	W	27-58	.466	7-24	.292	11-17	.647	9	23	32	32.0	16	12	8	1	6	72	67.5
Sam Houston	11/12/2024	104-67	W	41-70	.586	14-32	.438	8-11	.727	16	26	42	35.3	16	30	15	3	9	104	79.7
Tarleton St.	11/17/2024	104-41	W	31-60	.517	15-32	.469	27-36	.750	18	23	41	36.8	10	22	12	7	15	104	85.8
vs St. John's (NY)	11/21/2024	99-98	Wot2	35-83	.422	15-29	.517	14-23	.609	16	25	41	37.6	18	22	15	5	11	99	88.4
vs Tennessee	11/22/2024	62-77	L	25-59	.424	6-22	.273	6-8	.750	15	14	29	36.2	15	12	12	1	4	62	84.0
New Orleans	11/27/2024	91-60	W	35-72	.486	15-37	.405	6-7	.857	16	21	37	36.3	13	19	6	5	10	91	85.0
at UConn	12/04/2024	72-76	L	27-55	.491	6-17	.353	12-19	.632	13	17	30	35.5	25	9	10	2	3	72	83.4
Abilene Christian	12/09/2024	88-57	W	35-59	.593	8-18	.444	10-16	.625	10	27	37	35.7	17	15	9	1	5	88	83.9
Norfolk St.	12/11/2024	94-69	W	36-65	.554	9-26	.346	13-19	.684	12	22	34	35.5	12	25	8	2	16	94	84.9
Arlington Baptist	12/27/2024	107-53	W	41-81	.506	13-27	.481	12-17	.706	23	43	66	38.3	11	26	19	8	15	107	86.9
Utah	12/31/2024	81-56	W	28-69	.406	9-32	.281	16-18	.889	14	32	46	38.9	18	13	12	8	11	81	86.4
at Iowa St.	01/04/2025	55-74	L	19-64	.297	7-29	.241	10-14	.714	13	22	35	38.6	16	11	8	2	9	55	84.0
Cincinnati	01/07/2025	68-48	W	27-54	.500	5-14	.357	9-11	.818	8	21	29	37.9	13	12	11	2	6	68	82.9
at Arizona St.	01/11/2025	72-66	Wot	25-58	.431	8-21	.381	14-21	.667	15	28	43	38.3	18	9	16	3	6	72	82.1
at Arizona	01/14/2025	70-81	L	27-56	.482	6-20	.300	10-13	.769	7	22	29	37.7	21	11	13	2	8	70	81.4
TCU	01/19/2025	71-74	L	25-63	.397	9-25	.360	12-18	.667	9	16	25	36.9	11	17	5	2	11	71	80.8
Kansas St.	01/22/2025	70-62	W	21-56	.375	11-29	.379	17-21	.810	13	22	35	36.8	15	14	4	2	3	70	80.2
at Utah	01/25/2025	76-61	W	25-57	.439	9-24	.375	17-20	.850	15	24	39	36.9	21	12	11	6	5	76	79.9
at BYU	01/28/2025	89-93	Lot	30-60	.500	13-28	.464	16-24	.667	14	17	31	36.7	22	18	13	2	4	89	80.4
Kansas	02/01/2025	81-70	W	25-58	.431	6-20	.300	25-28	.893	11	29	40	36.8	18	11	17	1	6	81	80.4
Total		1689		608-1319	.461	194-527	.368	279-381	.732	281	492	773	36.8	340	331	236	69	171	1689	80.4
Opponents		1451		509-1159	.439	167-466	.358	266-398	.668	206	471	677	32.2	346	312	297	96	126	1451	69.1

Baylor Averages

	Games Played	Points/ game	FG Pct	3FG Pct	FT Pct	Rebounds/ game	Assists/ game	Turnovers/ game	Assist/Turnover ratio	Steals/ game	Blocks/ game
İ	21	80.4	46.1	36.8	73.2	36.8	15.8	11.2	1.4	8.1	3.3



2024-25 Baylor Men's Basketball Category Leaders All games

Page 1/3 as of Feb 02, 2025

Points

##	Player	G	Pts	Pts/G
15	Omier, Norchad	21	323	15.4
7	Edgecombe, V.J.	20	298	14.9
1	Wright, Robert	21	273	13.0
2	Nunn, Jayden	21	203	9.7
3	Roach, Jeremy	15	178	11.9
17	Ojianwuna, Josh	21	158	7.5
32	Celestine, Jalen	17	145	8.5
13	Love, Langston	8	52	6.5
5	Asemota, Jason	17	31	1.8
25	Adegbola, Omar	9	12	1.3
22	Dubravcic, Marino	8	9	1.1
21	Hubbard, Davidson	9	7	0.8

Field Goal Percentage

##	Player	FG	Att	Pct
17	Ojianwuna, Josh	60	79	.759
15	Omier, Norchad	117	210	.557
25	Adegbola, Omar	5	9	.556
22	Dubravcic, Marino	3	6	.500
21	Hubbard, Davidson	3	6	.500
1	Wright, Robert	100	219	.457
7	Edgecombe, V.J.	104	236	.441
3	Roach, Jeremy	67	164	.409
32	Celestine, Jalen	47	116	.405
2	Nunn, Jayden	70	181	.387
13	Love, Langston	20	56	.357
5	Asemota, Jason	12	37	.324

3-Point FG Percentage

##	Player	3FG	Att	Pct
2	Nunn, Jayden	46	108	.426
32	Celestine, Jalen	36	91	.396
7	Edgecombe, V.J.	36	92	.391
1	Wright, Robert	20	56	.357
3	Roach, Jeremy	25	72	.347
25	Adegbola, Omar	1	3	.333
21	Hubbard, Davidson	1	3	.333
15	Omier, Norchad	15	49	.306
13	Love, Langston	9	31	.290
5	Asemota, Jason	5	21	.238

Scoring Average

##	Player	G	Pts	Pts/G
15	Omier, Norchad	21	323	15.4
7	Edgecombe, V.J.	20	298	14.9
1	Wright, Robert	21	273	13.0
3	Roach, Jeremy	15	178	11.9
2	Nunn, Jayden	21	203	9.7
32	Celestine, Jalen	17	145	8.5
17	Ojianwuna, Josh	21	158	7.5
13	Love, Langston	8	52	6.5
5	Asemota, Jason	17	31	1.8
25	Adegbola, Omar	9	12	1.3
22	Dubravcic, Marino	8	9	1.1
21	Hubbard, Davidson	9	7	0.8

Field Goal Attempts

##	Player	G	Att	Att/G
7	Edgecombe, V.J.	20	236	11.8
1	Wright, Robert	21	219	10.4
15	Omier, Norchad	21	210	10.0
2	Nunn, Jayden	21	181	8.6
3	Roach, Jeremy	15	164	10.9

Field Goals Made

##	Player	G	Made	Made/G
15	Omier, Norchad	21	117	5.6
7	Edgecombe, V.J.	20	104	5.2
1	Wright, Robert	21	100	4.8
2	Nunn, Jayden	21	70	3.3
3	Roach, Jeremy	15	67	4.5

3-Point FG Attempts

	i			
##	Player	G	Att	Att/G
2	Nunn, Jayden	21	108	5.1
7	Edgecombe, V.J.	20	92	4.6
32	Celestine, Jalen	17	91	5.4
3	Roach, Jeremy	15	72	4.8
1	Wright, Robert	21	56	2.7

3-Point FG Made

##	Player	G	Made	Made/G
2	Nunn, Jayden	21	46	2.2
7	Edgecombe, V.J.	20	36	1.8
32	Celestine, Jalen	17	36	2.1
3	Roach, Jeremy	15	25	1.7
1	Wright, Robert	21	20	1.0



2024-25 Baylor Men's Basketball Category Leaders All games

Page 2/3 as of Feb 02, 2025

Free Throw Percentage

##	Player	Made	Att	Pct
25	Adegbola, Omar	1	1	1.000
32	Celestine, Jalen	15	17	.882
1	Wright, Robert	53	63	.841
7	Edgecombe, V.J.	54	70	.771
13	Love, Langston	3	4	.750
22	Dubravcic, Marino	3	4	.750
15	Omier, Norchad	74	101	.733
3	Roach, Jeremy	19	27	.704
17	Ojianwuna, Josh	38	60	.633
2	Nunn, Jayden	17	28	.607
5	Asemota, Jason	2	6	.333

Free Throw Attempts

##	Player	G	Att	Att/G
15	Omier, Norchad	21	101	4.8
7	Edgecombe, V.J.	20	70	3.5
1	Wright, Robert	21	63	3.0
17	Ojianwuna, Josh	21	60	2.9
2	Nunn, Jayden	21	28	1.3

Free Throws Made

##	Player	G	Made	Made/G
15	Omier, Norchad	21	74	3.5
7	Edgecombe, V.J.	20	54	2.7
1	Wright, Robert	21	53	2.5
17	Ojianwuna, Josh	21	38	1.8
3	Roach, Jeremy	15	19	1.3

Rebounds

##	Player	G	Reb	Reb/G
15	Omier, Norchad	21	217	10.3
17	Ojianwuna, Josh	21	143	6.8
7	Edgecombe, V.J.	20	106	5.3
2	Nunn, Jayden	21	66	3.1
32	Celestine, Jalen	17	50	2.9

Assists

##	Player	G	Ast	Ast/G
1	Wright, Robert	21	102	4.9
7	Edgecombe, V.J.	20	63	3.2
3	Roach, Jeremy	15	53	3.5
2	Nunn, Jayden	21	39	1.9
15	Omier, Norchad	21	37	1.8

Rebounds Average

##	Player	G	Reb	Reb/G
15	Omier, Norchad	21	217	10.3
17	Ojianwuna, Josh	21	143	6.8
7	Edgecombe, V.J.	20	106	5.3
2	Nunn, Jayden	21	66	3.1
32	Celestine, Jalen	17	50	2.9

Steals

##	Player	G	Stl	StI/G
7	Edgecombe, V.J.	20	45	2.3
15	Omier, Norchad	21	27	1.3
1	Wright, Robert	21	24	1.1
2	Nunn, Jayden	21	22	1.0
17	Ojianwuna, Josh	21	21	1.0

Offensive Rebounds

##	Player	G	OReb	OReb/G
15	Omier, Norchad	21	82	3.9
17	Ojianwuna, Josh	21	58	2.8
7	Edgecombe, V.J.	20	38	1.9
2	Nunn, Jayden	21	20	1.0
32	Celestine, Jalen	17	14	0.8

Blocked Shots

D.00	ikea Silots			
##	Player	G	Blk	Blk/G
15	Omier, Norchad	21	22	1.0
7	Edgecombe, V.J.	20	16	0.8
17	Ojianwuna, Josh	21	15	0.7
32	Celestine, Jalen	17	5	0.3
2	Nunn, Jayden	21	3	0.1

Defensive Rebounds

##	Player	G	DReb	DReb/G
15	Omier, Norchad	21	135	6.4
17	Ojianwuna, Josh	21	85	4.0
7	Edgecombe, V.J.	20	68	3.4
2	Nunn, Jayden	21	46	2.2
32	Celestine, Jalen	17	36	2.1

Minutes

IALLL	utes			
##	Player	G	Min	Min/G
2	Nunn, Jayden	21	646	30:47
1	Wright, Robert	21	629	29:57
7	Edgecombe, V.J.	20	626	31:18
15	Omier, Norchad	21	613	29:12
17	Ojianwuna, Josh	21	534	25:27

THE LAST TIME

THE LAST TIME	
THE LAST TIME A BAYLOR TEAM Shot 65 pct from floor	
Shot 65 pct from floor	67.2 (41-61) vs. MVSU (12/22/23)
Shot 60 pct from floor	
Shot less than 30 pct from floor	
Shot 65 pct from 3FGShot 60 pct from 3FG	
Shot less than 15 pct from 3FG	
Shot less than 10 pct from 3FG	
Made 15 3-point field goals	
Failed to make a 3FG	
Shot 95 pct from FT line	
Shot 90 pct from FT line	
Shot less than 40 pct from FT line Had 60 Rebounds	
Had 55 Rebounds	
Had 50 Rebounds	
Had 25 Offensive Rebounds	26 vs. Kansas (1/12/19)
Had 20 Offensive Rebounds	
Had 40 Defensive Rebounds	
Had 30 Assists	
Had 25 AssistsHad 25 Turnovers	
Had 20 Turnovers	
Had fewer than 6 Turnovers	
Had fewer than 5 Turnovers	
Had fewer than 4 Turnovers	
Had O Live-Ball Turnovers	
Had 17 Steals	
Had 15 StealsHad 12 Blocked Shots	
Had 10 Blocked Shots	
Had no Blocked Shots	
Had two 20-point scorersVJ Edgecon	nbe (28), Robert Wright (22) at BYU (1/28/25)
Had two 25-point scorers Jo Lual-Acuil Jr. (31), Manu	
Had seven double-figure scorers	
Had six double-figure scorers Had all five starters score in double figures	
Had all five starters score 15+ points	
Had three reserves score in double figures	
Had no players score in double figures	
Had no starters score in double figures	
Had four players score 15+ points	
Had five players score 15+ points	
Had four players score 18+ points Had four players with 5+ assists	
Had two double-doubles	
Had two double-figure rebounders Norchad Omier (19p/24r),	
Scored 50-plus points in first half	
Scored 50-plus points in first half on road	
Scored 50-plus points in second half	
Scored 50-plus points in both halves	
Scored 60-plus points in first half	
Scored fewer than 20 points in 1st half	
Scored fewer than 20 points in 2nd half	
Never trailed in a game	vs. Utah (12/31/24)
Came back from a 20-point deficit	
Overcame a 20-point deficit to win	rs. Kansas, trailed 38-17, won 81-70 (2/1/25)
Overcame a 15-pt deficit with less than 10 min left to win Overcame a 15-point deficit to winvs. St.	
Overcame a 19-point deficit to win	
Overcame a 15-point halftime deficit to winvs. Lo	
Overcame a 10-point halftime deficit to winvs. St.	
Overcame a 10-point 2nd half deficit to win at home vs. Ka	
Overcame a 10-point 2nd half deficit to win on the road	
Won an OT game	
Lost an OT game Won a 20T game	
Lost a 20T game	
Won a 30T game	
Lost a 30T game	102-105 vs TCU (1/27/24)
Won a 40T game	
Won a 50T game	116-110 at Texas A&M (1/23/08)

THE LAST TIME AN OPPOSING	PLAYER
Scored 35 Points	Brandon Clarke (36) vs. Gonzaga (3/23/
Scored 30 Points	Max Abmas (33) vs. Texas (3/4/2
	Jamahl Mosley (20) vs. Colorado [Kansas City] (3/8/0
	Ernest Udeh (15) vs. TCU (1/19/2
	Ryan Nembhard (11) at Gonzaga (11/4/2
	Vasean Allette (9) vs. TCU (1/19/2 Trae Young (8) vs. Oklahoma (2/27/
	Sagaba Konate (9) vs. West Virginia (2/20/
	doka Azubuike (7) at Kansas (1/11/2
	J'Wan Roberts (6) vs. Houston (2/24/
Had 6 Steals	
TIME A BAYLOR PLAYER	
	Ekpe Udoh (18/17/10) vs. Morgan State (1/6/
	ne Norchad Omier (13p/11r) vs. Arlington Baptist (12/27/
	Makai Mason (40) vs. TCU (2/2/
	VJ Edgecombe (30) vs. Kansas St. (1/22/
Scored 30 Points in a Road Game	Keyonte George (32) at WVU (1/11/
Scored 20 Points in a 1st Half	Jayden Nunn (20) vs. New Orleans (11/27)
	Robert Wright (20) vs. Kansas (2/1/ Nuni Omot (30) at Kansas State (3/3/
	Terry Maston (26) vs. Mississippi State (3/18/
	Langston Love (24) at UCF (1/31/
	Jayden Nunn (6-7) 1st half vs. New Orleans (11/27)
	Jayden Nunn (6-7) 1st half vs. New Orleans (11/27/2
Made 5+ 3-pointers in a 2nd Half	Langston Love (5-6) vs. Nicholls (11/28/
Made 7 + 3-pointers in a 2nd Half	MaCio Teague (7-8) vs. Texas Tech (3/7/
	Norchad Omier (8) vs. New Orleans (11/27/
13 13 Neviullus III 8 11811	Norchau Offiler (13 in 2nd harr) vs Affiligion Baptist (12/27)Robert Wright (13) vs. Norfolk State (12/11).
	Dale Bonner (12) vs. McNeese (11/23/
	Adam Flagler (11 AST/O TO) vs. Northwestern State (12/28/
Had 6 Blocked Shots	Freddie Gillespie (6) vs. TCU (2/1/
Had 7 Blocked Shots	
	RayJ Dennis (6) vs. John Brown (11/12/
	Lester Medford (7) vs. Savannah State (11/23/
	VJ Edgecombe (43), Jayden Nunn (41) at BYU (1/28)
Made a Game Winning Shot	Jeremy Roach (3FG) vs. St. John's, 99-98 <i>20T</i> (11/21)
	econdsJayden Nunn vs. ISU, 70-68 (2/3/
	Jeremy Roach (3FG) vs. St. John's, 99-98 20T (11/21/
Made a Game-Winning FT in Final 10 Sec	conds Mario Kegler vs. Texas, 84-83 <i>0T</i> (2/29/
THE LAST TIME A BAYLOR OPP	
Scored 100 Points	
Scored 100 Points Scored 90 Points Scored Fewer than 50 Points at Home	101 at Gonzaga (11/4/ 93 vs. BYU (1/28/ 49 at TCU (1/9/
Scored 100 Points	101 at Gonzaga (11/4/ 93 vs. BYU (1/28/ 49 at TCU (1/9/ d48 vs. Cincinnati (12/7/
Scored 100 Points	101 at Gonzaga (11/4/ 93 vs. BYU (1/28/ 49 at TCU (1/9/ d
Scored 100 Points	
Scored 100 Points	101 at Gonzaga (11/4/ 93 vs. BYU (1/28/ 49 at TCU (1/9/ d
Scored 100 Points	
Scored 100 Points	
Scored 100 Points	101 at Gonzaga (11/4/ 93 vs. BYU (1/28) 49 at TCU (1/9) d
Scored 100 Points	101 at Gonzaga (11/4/ 93 vs. BYU (1/28/ 49 at TCU (1/9/ d
Scored 100 Points Scored 90 Points Scored 90 Points Scored Fewer than 50 Points at Home Scored Fewer than 50 Points on the Roa Scored Fewer than 40 Points Shot 65 pct from floor Shot 60 pct from floor Shot 60 pct from 3FG Shot 55 pct from 3FG Shot 55 pct from 3FG Shot 155 pct from 3FG Shot 155 pct from 3FG Shot 155 pct from 3FG Made 15 3-point field goals Shot 95 pct from FT line (min. 10 FTS) Shot 158 sthan 40 pct from FT line Had 50 Rebounds Had 20 Offensive Rebounds Had 20 Offensive Rebounds Had 25 Assists	
Scored 100 Points. Scored 90 Points. Scored Fewer than 50 Points at Home Scored Fewer than 50 Points on the Road Scored Fewer than 40 Points on the Road Scored Fewer than 40 Points. Shot 65 pct from floor Shot 60 pct from floor Shot less than 25 pct from floor Shot 165 pct from 3FG Shot less than 15 pct from 3FG Shot less than 15 pct from 3FG Shot 95 pct from FT line (min. 10 FTs) Shot 95 pct from FT line (min. 10 FTs) Shot 16 Rebounds Had 20 Rebounds Had 20 Offensive Rebounds Had 25 Turnovers	
Scored 100 Points. Scored 90 Points. Scored 90 Points. Scored Fewer than 50 Points at Home Scored Fewer than 50 Points on the Road Scored Fewer than 40 Points. Shot 65 pct from floor. Shot 60 pct from floor. Shot 1ess than 25 pct from floor Shot 1ess than 15 pct from 3FG. Shot 1ess than 15 pct from 3FG. Shot 1ess than 15 pct from 3FG. Shot 1ess than 15 pct from FT line (min. 10 FTs) Shot 1ess than 40 pct from FT line 4ad 50 Rebounds. 4ad 20 Offensive Rebounds. 4ad 25 Turnovers. 4ad 25 Turnovers.	101 at Gonzaga (11/4) 93 vs. BYU (1/28) 49 at TCU (1/9) d
Scored 100 Points	101 at Gonzaga (11/4/ 93 vs. BYU (1/28) 49 at TCU (1/9) d
Scored 100 Points Scored 90 Points Scored 90 Points Scored Fewer than 50 Points at Home Scored Fewer than 50 Points on the Roal Scored Fewer than 40 Points Shot 65 pct from floor Shot 60 pct from floor Shot 55 pct from 3FG Shot 95 pct from FT line (min. 10 FTS) Shot 95 pct from FT lin	101 at Gonzaga (11/4/ 93 vs. BYU (1/28/ 49 at TCU (1/9/ d
Scored 100 Points. Scored Fewer than 50 Points at Home Scored Fewer than 50 Points on the Road Scored Fewer than 40 Points on the Road Scored Fewer than 40 Points. Shot 65 pct from floor Shot 60 pct from floor Shot less than 25 pct from floor Shot less than 15 pct from 3FG Made 15 3-point field goals. Shot 95 pct from FT line (min. 10 FTs) Shot less than 40 pct from FT line Had 50 Rebounds Had 60 Rebounds Had 20 Offensive Rebounds Had 25 Assists Had 25 Turnovers Had 13 Steals Had 13 Steals Had 13 Steals Had 12 Hocked Shots.	
Scored 100 Points Scored 90 Points Scored 90 Points Scored Fewer than 50 Points at Home Scored Fewer than 50 Points on the Road Scored Fewer than 40 Points Shot 65 pct from floor Shot 60 pct from floor Shot 65 pct from 3FG Shot less than 25 pct from 3FG Shot less than 15 pct from 3FG Shot less than 15 pct from 3FG Shot less than 15 pct from FT line (min. 10 FTs) Shot less than 40 pct from FT line Had 50 Rebounds Had fewer than 20 Rebounds Had 25 Assirts Had 25 Assirts Had 25 Turnovers Had 13 Steals Had 10 + Blocked Shots Had 10 + Blocked Shots Had 10 + Blocked Shots	101 at Gonzaga (11/4/ 93 vs. BYU (1/28/ 49 at TCU (1/9/ d
Scored 100 Points Scored 90 Points Scored 90 Points Scored Fewer than 50 Points at Home Scored Fewer than 50 Points on the Road Scored Fewer than 40 Points. Shot 65 pct from floor Shot less than 25 pct from floor Shot 1ess than 25 pct from floor Shot 1ess than 15 pct from 3FG Made 15 3-point field goals Shot 95 pct from FT line (min. 10 FTs) Shot less than 15 pct from FT line Had 50 Rebounds Had 50 Rebounds Had 50 Rebounds Had 13 Steals Had 13 Steals Had 13 Steals Had 13 Steals Had 14 Blocked Shots Had 10 + Blocked Shots Had 10 - Blocked Shots Had 10 Blocked Shots Had 10 Blocked Shots Had 10 - Blocked Shots Had 10 Blocked Shots Had 10 Blocked Shots Had 10 Blocked Shots Had 10 Blocked Shots	101 at Gonzaga (11/4/ 93 vs. BYU (1/28/ 49 at TCU (1/9/ d
Scored 100 Points Scored 90 Points Scored 90 Points Scored Fewer than 50 Points at Home Scored Fewer than 50 Points on the Roa Scored Fewer than 50 Points on the Roa Scored Fewer than 40 Points. Shot 65 pct from floor Shot 60 pct from floor Shot 55 pct from 3FG Shot 55 pct from 3FG Shot 55 pct from 3FG Made 15 3-point field goals Shot 95 pct from FT line (min. 10 FTs) Shot less than 15 pct from FT line Had 50 Rebounds Had 50 Rebounds Had 20 Offensive Rebounds Had 22 Offensive Rebounds Had 25 Turnovers Had 13 Steals Had 14 Steals Had 10 Steals Had 10 Blocked Shots Had 10 Stooppint scorers	101 at Gonzaga (11/4/ 93 vs. BYU (1/28/ 49 at TCU (1/9/ d
Scored 100 Points Scored 90 Points Scored 90 Points Scored Fewer than 50 Points at Home Scored Fewer than 50 Points on the Roa Scored Fewer than 50 Points on the Roa Scored Fewer than 40 Points. Shot 65 pct from floor Shot 60 pct from floor Shot 55 pct from 3FG Shot 55 pct from 3FG Shot 155 pct from 3FG Shot 153 pcint field goals Shot 95 pct from FT line (min. 10 FTS) Shot 95 pct from FT line (min. 10 FTS) Shot 95 pct from FT line (min. 10 FTS) Had 50 Rebounds Had 50 Rebounds Had 52 Assists Had 25 Assists Had 25 Assists Had 13 Steals Had 13 Steals Had 14 Hocked Shots Had 10 Blocked Shots Had 10 Point scorers Had Nader Volpoint scorers Had Nader Volpoint scorers Abdel Nader	101 at Gonzaga (11/4/ 93 vs. BYU (1/28/ 49 at TCU (1/9/ d
Scored 100 Points Scored 90 Points Scored 90 Points Scored Fewer than 50 Points at Home Scored Fewer than 50 Points on the Road Scored Fewer than 40 Points. Shot 65 pct from floor Shot 60 pct from floor Shot 60 pct from floor Shot 160 pct from 3FG Shot less than 25 pct from floor Shot 160 pct from 3FG Shot less than 15 pct from 3FG Shot less than 15 pct from 3FG Made 15 3-point field goals Shot 95 pct from FT line (min. 10 FTs) Had 25 Apoint field goals Had 20 Offensive Rebounds Had 20 Offensive Rebounds Had 25 Assists Had 25 Turnovers Had 13 Steals Had 13 Steals Had 12 Blocked Shots Had 10+ Blocked Shots Had 10+ Blocked Shots Had no Blocked Shots Had three 20-point scorers Had twree 20-point scorers Had five double-figure scorers Had five double-figure scorers Had four 15+ point scorers.	101 at Gonzaga (11/4/ 93 vs. BYU (1/28/ 49 at TCU (1/9/ d
Scored 100 Points Scored 90 Points Scored 90 Points Scored Fewer than 50 Points at Home Scored Fewer than 50 Points on the Road Scored Fewer than 40 Points. Shot 65 pct from floor Shot 65 pct from floor Shot 165 pct from floor Shot 165 pct from 3FG Shot 165 pct from 3FG Shot 165 pct from 3FG Made 15 3-point field goals Shot 165 pct from FT line (min. 10 FTs) Shot 165 pct from FT line (min. 10 FTs) Shot 165 pct from FT line (min. 10 FTs) Had 15 Rebounds Had 20 Offensive Rebounds Had 20 Offensive Rebounds Had 13 Steals Had 13 Steals Had 13 Steals Had 19 Blocked Shots Had 10 Blocked Shots Had 10 Blocked Shots Had two 20-point scorers Abdel Nader Had five double-figure scorers Had flour 15+ point scorers Had flour 15+ point scorers	101 at Gonzaga (11/4/ 93 vs. BYU (1/28/ 49 at TCU (1/9/ 48 vs. Cincinnati (12/7/ 36 vs. Villanova (12/12/ 66.1 (39-59) at Oklahoma (2/26/ 63.3 (31-49) vs. Mich. State (12/16/ 22.2 (12-52) vs. Villanova (12/12/ 58.3 (14-24) vs. St. John's (11/21/ 11.1 (2-18) vs. Nicholls (12/28/ 15 vs. Texas (2/27/ 100.0 (22-22) vs. Creighton (3/19/ 14.3 (1-7) at UCF (1/31/ 62 vs. Wake Forest [Anaheim] (11/30/ 18 vs. Tarleton (11/4/ 21 vs. lowa State (3/9/ 25 at Gonzaga (1/24/ 28 at Tarleton (11/17/ 4 at Kansas (2/18/ 13 vs. West Virginia (2/20/ 10 at Kansas (1/11/ 11 vs. MVSU (12/22/ 11 vs. Iowa State (1/26/ 12 vs. Wws Virginia (2/20/ 10 at Kansas (1/11/ 11 vs. MVSU (12/22/ 11 vs. Iowa State (2/16/ 11 vs. MVSU (12/22/ 11 vs. Iowa State (2/16/ 12 vs. Iowa State (1/16/ vs. TCU (1/27/ vs. TCU (1/27/ vs. TCU (1/27/ vs. TCU (1/27/ vs. Iowa State (1/15/ vs. Iowa State (1/15/
Scored 100 Points Scored 90 Points Scored Fewer than 50 Points at Home Scored Fewer than 50 Points on the Road Scored Fewer than 40 Points on the Road Scored Fewer than 40 Points Shot 65 pct from floor Shot 60 pct from floor Shot 160 pct from floor Shot 160 pct from 3FG Shot 160 pct from 3FG Shot 160 pct from 3FG Made 15 3-point field goals Shot 160 pct from FT line (min. 10 FTS) Shot 160 pct from FT line (min. 10 FTS) Shot 160 pct from FT line Had 50 Rebounds Had 50 Rebounds Had 20 Offensive Rebounds Had 25 Assists Had 25 Turnovers Had 13 Steals Had 12 Flocked Shots Had 12 Flocked Shots Had 10 Flocked Shots Had 10 Plocked Shots Had Had How Ouble-figure scorers Had Had no double-figure scorers Had Had no double-figure rebounders	101 at Gonzaga (11/4/ 93 vs. BYU (1/28/ 93 vs. BYU (1/28/ 49 at TCU (1/9/ 36 vs. Villanova (12/12/ 66.1 (39-59) at Oklahoma (2/26/ 63.3 (31-49) vs. Mich. State (12/16/ 22.2 (12-52) vs. Villanova (12/12/ 58.3 (14-24) vs. St. John's (11/21/ 11.1 (2-18) vs. Nicholls (12/28/ 15 vs. Texas (2/27/ 100.0 (22-22) vs. Creighton (3/19/ 14.3 (1-7) at UCF (1/31/ 62 vs. Wake Forest [Anaheim] (11/30/ 18 vs. Tarleton (14/ 21 vs. lowa State (3/9/ 28 at Tarleton (11/17/ 4 at Kansas (2/18/ 13 vs. West Virginia (2/20/ vs. Wisconsin (3/21/ vs. Wvs. Wisconsin (3/21/ vs. Wvs. Uriginia (2/20/ 10 at Kansas (1/11/ vs. MVSU (1/22/ lunter Dickinson (20), Kevin McCullar Jr. (20) vs. Kansas (3/216/ at Gonzaga (11/4/ vs. TCU (1/27/ vs. Lowa State (1/15/ at Gonzaga (11/4/ vs. TCU (1/27/ vs. Lowa State (1/15/ 20avid McCormack (13), Christian Braun (10) vs. Kansas (2/16/ David McCormack (13), Christian Braun (10) vs. Kansas (2/16/ David McCormack (13), Christian Braun (10) vs. Kansas (2/16/ David McCormack (13), Christian Braun (10) vs. Kansas (2/26/ David McCormack (13), Christian Braun (10) vs. Kansas (2/26/ David McCormack (13), Christian Braun (10) vs. Kansas (2/26/ 20 vs. Wiscansa (2/26/ 20 vs. Kansas (2/26/ 21 vs. Kansas (2/26/ 22 vs. Kansas (2/26/ 21 vs. Kan
Scored 100 Points Scored 90 Points Scored Fewer than 50 Points at Home Scored Fewer than 50 Points on the Road Scored Fewer than 40 Points. Shot 65 pct from floor Shot 60 pct from floor Shot 85 pct from floor Shot 100 pct from FT line (min. 10 FTs) Shot 100 pct from FT line (min. 10 FTs) Shot 100 pct from FT line (min. 10 FTs) Shot 100 pct from FT line Had 50 Rebounds Had 100 Rebounds Had 100 Pct from FT line Had 100 Steals Had 100 Ftensive Rebounds Had 100 Ftensive Rebounders Had five double-figure scorers Had two double-figure rebounders Scored 50-plus points in 1st half	
Scored 100 Points Scored 90 Points Scored Fewer than 50 Points at Home Scored Fewer than 50 Points on the Road Scored Fewer than 50 Points on the Road Scored Fewer than 40 Points. Shot 65 pct from floor Shot 60 pct from floor Shot 60 pct from floor Shot 160 pct from floor Shot 160 pct from 3FG Shot 160 pct from 3FG Shot 160 pct from 3FG Shot 160 pct from 150 pct from 3FG Shot 160 pct from FT line (min. 10 FTs) Shot 160 pct from FT line (min. 10 FTs) Had 15 3 point field goals. Shot 160 pct from FT line Had 50 Rebounds Had 10 Pct from FT line Had 50 Rebounds Had 20 Offensive Rebounds Had 25 Turnovers Had 12 pct from FT line Had 17 pct from FT line Had 18 pct from FT line Had 19 pct from FT line Had 19 pct from FT line Had 10 pct from FT line Had three 20 point scorers Had five double-figure scorers Had four 15 point scorers Had four 15 point scorers Had tow double-figure scorers Had tow double-figure scorers Had tow double-figure scorers Had tow double-figure scorers Had two double-figure scorers Had tow double-figure scorers	
Scored 100 Points Scored 90 Points Scored 90 Points Scored Fewer than 50 Points at Home Scored Fewer than 50 Points on the Road Scored Fewer than 50 Points on the Road Scored Fewer than 40 Points. Shot 65 pct from floor Shot 65 pct from floor Shot 65 pct from floor Shot 1ess than 25 pct from floor Shot 1ess than 15 pct from 3FG Made 15 3-point field goals. Shot 1ess than 15 pct from FT line (min. 10 FTs) Shot 1ess than 40 pct from FT line Add 50 Rebounds Had 25 Assists Had 10 Steals Had 20 Offensive Rebounds Had 25 Assists Had 13 Steals Had 13 Steals Had 14 Had 19- Holcked Shots Had 19- Blocked Shots Had 10+ Blocked Shots Had five double-figure scorers Had four 15+ point scorers Had four 15+ point scorers Had no double-figure rebounders Scored 50-plus points in 1st half Scored 50-plus points in 2nd half Scored 50-plus points in 1st half Scored 20 points or fewer in 1st half	

2024-25 TEAM SUPERLATIVES



2024-25 Baylor Men's Basketball Team High/Low Analysis All games

Page 1/4 as of Feb 02, 2025

Baylor - Game Highs

Baylor - Game Highs			
POINTS	107		Arlington Baptist (12/27/2024)
	104		Tarleton St. (11/17/2024)
	104		Sam Houston (11/12/2024)
	99		vs St. John's (NY) (N) (11/21/2024)
	94		Norfolk St. (12/11/2024)
FIELD GOALS MADE	41		Arlington Baptist (12/27/2024)
	41		Sam Houston (11/12/2024)
FIELD GOAL ATTEMPTS	83		vs St. John's (NY) (N) (11/21/2024)
	81		Arlington Baptist (12/27/2024)
FIELD GOAL PERCENTAGE	.593	(35-59)	Abilene Christian (12/09/2024)
	.586	(41-70)	Sam Houston (11/12/2024)
3 PT FG MADE	15		New Orleans (11/27/2024)
	15		vs St. John's (NY) (N) (11/21/2024)
	15		Tarleton St. (11/17/2024)
3 PT FG ATTEMPTS	37		New Orleans (11/27/2024)
	32		Utah (12/31/2024)
	32		Tarleton St. (11/17/2024)
	32		Sam Houston (11/12/2024)
3 PT FG PERCENTAGE	.517	(15-29)	vs St. John's (NY) (N) (11/21/2024)
	.481	(13-27)	Arlington Baptist (12/27/2024)
FREE THROWS MADE	27		Tarleton St. (11/17/2024)
	25		Kansas (02/01/2025)
FREE THROW ATTEMPTS	36		Tarleton St. (11/17/2024)
	28		Kansas (02/01/2025)
FREE THROW PERCENTAGE	.893	(25-28)	Kansas (02/01/2025)
	.889	(16-18)	Utah (12/31/2024)
REBOUNDS	66		Arlington Baptist (12/27/2024)
	46		Utah (12/31/2024)
ASSISTS	30		Sam Houston (11/12/2024)
	26		Arlington Baptist (12/27/2024)
STEALS	16		Norfolk St. (12/11/2024)
	15		Arlington Baptist (12/27/2024)
	15		Tarleton St. (11/17/2024)
BLOCKED SHOTS	8		Utah (12/31/2024)
	8		Arlington Baptist (12/27/2024)
TURNOVERS	19		Arlington Baptist (12/27/2024)
	17		Kansas (02/01/2025)
FOULS	25		at UConn (12/04/2024)
	23		at BYU (01/28/2025)



2024-25 TEAM SUPERLATIVES



2024-25 Baylor Men's Basketball Team High/Low Analysis All games

Page 3/4 as of Feb 02, 2025

Baylor - Game Lows

Baylor - Game Lows			
POINTS	55		at Iowa St. (01/04/2025)
	62		vs Tennessee (N) (11/22/2024)
	63		at Gonzaga (11/04/2024)
	68		Cincinnati (01/07/2025)
	70		Kansas St. (01/22/2025)
	70		at Arizona (01/14/2025)
FIELD GOALS MADE	19		at Iowa St. (01/04/2025)
	21		Kansas St. (01/22/2025)
FIELD GOAL ATTEMPTS	54		Cincinnati (01/07/2025)
	55		at UConn (12/04/2024)
FIELD GOAL PERCENTAGE	.297	(19-64)	at Iowa St. (01/04/2025)
	.371	(23-62)	at Gonzaga (11/04/2024)
3 PT FG MADE	3		at Gonzaga (11/04/2024)
	5		Cincinnati (01/07/2025)
3 PT FG ATTEMPTS	14		Cincinnati (01/07/2025)
	17		at UConn (12/04/2024)
3 PT FG PERCENTAGE	.143	(3-21)	at Gonzaga (11/04/2024)
	.241	(7-29)	at Iowa St. (01/04/2025)
FREE THROWS MADE	6		New Orleans (11/27/2024)
	6		vs Tennessee (N) (11/22/2024)
FREE THROW ATTEMPTS	7		New Orleans (11/27/2024)
	8		vs Tennessee (N) (11/22/2024)
FREE THROW PERCENTAGE	.609	(14-23)	vs St. John's (NY) (N) (11/21/2024)
	.625	(10-16)	Abilene Christian (12/09/2024)
REBOUNDS	25		TCU (01/19/2025)
	29		at Arizona (01/14/2025)
	29		Cincinnati (01/07/2025)
	29		vs Tennessee (N) (11/22/2024)
ASSISTS	9		at Arizona St. (01/11/2025)
	9		at UConn (12/04/2024)
STEALS	3		Kansas St. (01/22/2025)
	3		at UConn (12/04/2024)
BLOCKED SHOTS	1		Kansas (02/01/2025)
	1		Abilene Christian (12/09/2024)
	1		vs Tennessee (N) (11/22/2024)
	1		vs Arkansas (N) (11/09/2024)
TURNOVERS	4		Kansas St. (01/22/2025)
	5		TCU (01/19/2025)
FOULS	10		Tarleton St. (11/17/2024)
	11		TCU (01/19/2025)
	11		Arlington Baptist (12/27/2024)

29

2024-25 OPPONENT SUPERLATIVES



2024-25 Baylor Men's Basketball Team High/Low Analysis All games

Page 2/4 as of Feb 02, 2025

Opponent - Game Highs

Opponent - Game Highs			
POINTS	101		at Gonzaga (11/04/2024)
	98		vs St. John's (NY) (N) (11/21/2024)
	93		at BYU (01/28/2025)
	81		at Arizona (01/14/2025)
	77		vs Tennessee (N) (11/22/2024)
FIELD GOALS MADE	40		at Gonzaga (11/04/2024)
	34		vs St. John's (NY) (N) (11/21/2024)
FIELD GOAL ATTEMPTS	71		at Gonzaga (11/04/2024)
	68		Arlington Baptist (12/27/2024)
FIELD GOAL PERCENTAGE	.563	(40-71)	at Gonzaga (11/04/2024)
	.552	(32-58)	at BYU (01/28/2025)
3 PT FG MADE	14		vs St. John's (NY) (N) (11/21/2024)
	13		at Gonzaga (11/04/2024)
3 PT FG ATTEMPTS	31		at Gonzaga (11/04/2024)
	30		Utah (12/31/2024)
3 PT FG PERCENTAGE	.583	(14-24)	vs St. John's (NY) (N) (11/21/2024)
	.556	(10-18)	Norfolk St. (12/11/2024)
FREE THROWS MADE	26		at UConn (12/04/2024)
	21		at BYU (01/28/2025)
FREE THROW ATTEMPTS	33		at UConn (12/04/2024)
	28		vs St. John's (NY) (N) (11/21/2024)
FREE THROW PERCENTAGE	.824	(14-17)	vs Arkansas (N) (11/09/2024)
	.808	(21-26)	at BYU (01/28/2025)
REBOUNDS	46		at Gonzaga (11/04/2024)
	42		at Iowa St. (01/04/2025)
ASSISTS	24		at Gonzaga (11/04/2024)
	22		vs St. John's (NY) (N) (11/21/2024)
STEALS	12		Arlington Baptist (12/27/2024)
	9		at BYU (01/28/2025)
	9		vs St. John's (NY) (N) (11/21/2024)
BLOCKED SHOTS	11		vs St. John's (NY) (N) (11/21/2024)
	8		at UConn (12/04/2024)
TURNOVERS	28		Tarleton St. (11/17/2024)
	20		Norfolk St. (12/11/2024)
FOULS	26		Tarleton St. (11/17/2024)
	19		Kansas (02/01/2025)
	19		at BYU (01/28/2025)
	19		at Utah (01/25/2025)
	19		Kansas St. (01/22/2025)
	19		at UConn (12/04/2024)
	19		vs Arkansas (N) (11/09/2024)

2024-25 OPPONENT SUPERLATIVES



2024-25 Baylor Men's Basketball Team High/Low Analysis All games

Page 4/4 **as of Feb 02, 2025**

Opponent - Game Lows

Opponent - Game Lows			
POINTS	41		Tarleton St. (11/17/2024)
	48		Cincinnati (01/07/2025)
	53		Arlington Baptist (12/27/2024)
	56		Utah (12/31/2024)
	57		Abilene Christian (12/09/2024)
FIELD GOALS MADE	15		Tarleton St. (11/17/2024)
	17		Cincinnati (01/07/2025)
FIELD GOAL ATTEMPTS	39		Tarleton St. (11/17/2024)
	46		at UConn (12/04/2024)
	46		vs Tennessee (N) (11/22/2024)
FIELD GOAL PERCENTAGE	.279	(19-68)	Arlington Baptist (12/27/2024)
	.318	(21-66)	Utah (12/31/2024)
3 PT FG MADE	2		Abilene Christian (12/09/2024)
	5		at Utah (01/25/2025)
	5		Arlington Baptist (12/27/2024)
	5		Tarleton St. (11/17/2024)
	5		vs Arkansas (N) (11/09/2024)
3 PT FG ATTEMPTS	14		at Arizona (01/14/2025)
	14		Abilene Christian (12/09/2024)
	14		Tarleton St. (11/17/2024)
3 PT FG PERCENTAGE	.143	(2-14)	Abilene Christian (12/09/2024)
	.217	(5-23)	at Utah (01/25/2025)
	.217	(5-23)	Arlington Baptist (12/27/2024)
FREE THROWS MADE	5		Kansas St. (01/22/2025)
	5		Sam Houston (11/12/2024)
FREE THROW ATTEMPTS	9		Kansas St. (01/22/2025)
	9		Sam Houston (11/12/2024)
FREE THROW PERCENTAGE	.500	(6-12)	Cincinnati (01/07/2025)
	.538	(7-13)	Utah (12/31/2024)
REBOUNDS	18		Tarleton St. (11/17/2024)
	21		Sam Houston (11/12/2024)
ASSISTS	9		Arlington Baptist (12/27/2024)
	10		Abilene Christian (12/09/2024)
STEALS	2		Kansas St. (01/22/2025)
	2		New Orleans (11/27/2024)
BLOCKED SHOTS	2		at BYU (01/28/2025)
	2		Norfolk St. (12/11/2024)
	2		New Orleans (11/27/2024)
	2		Sam Houston (11/12/2024)
TURNOVERS	7		at UConn (12/04/2024)
	9		Kansas St. (01/22/2025)
	9 ;		
FOULS	10		New Orleans (11/27/2024)
FOULS			



2024-25 BAYLOR INDIVIDUAL SUPERLATIVES



2024-25 Baylor Men's Basketball Player Highs Analysis All games

Page 1/3 as of Feb 02, 2025

Baylor - Individual Game Highs

Baylor - Individual Game Highs			
POINTS	30		V.J. Edgecombe vs Kansas St. (01/22/2025)
	28		V.J. Edgecombe at BYU (01/28/2025)
	24		Robert Wright vs Kansas (02/01/2025)
	24		Norchad Omier vs St. John's (NY) (N) (11/21/2024)
	23		Jayden Nunn vs New Orleans (11/27/2024)
FIELD GOALS MADE	9		Robert Wright vs Kansas (02/01/2025)
THE COALS TIASE	9		V.J. Edgecombe at BYU (01/28/2025)
	9		Robert Wright at UConn (12/04/2024)
	9		Norchad Omier vs St. John's (NY) (N) (11/21/2024)
FIELD GOAL ATTEMPTS	18		V.I. Edgecombe at Utah (01/25/2025)
FIELD GOAL ATTEMPTS	18		Jeremy Roach vs New Orleans (11/27/2024)
	18		Norchad Omier vs St. John's (NY) (N) (11/21/2024)
FIELD GOAL PERCENTAGE (min 5 made)	1.000	(7-7)	Norchad Omier vs St. John's (NT) (N) (11/21/2024) Norchad Omier vs Abilene Christian (12/09/2024)
FIELD GOAL PERCENTAGE (min 5 made)			
	1.000	(6-6)	Josh Ojianwuna at Arizona St. (01/11/2025)
3 PT FG MADE	7		Jayden Nunn vs New Orleans (11/27/2024)
	6		V.J. Edgecombe at BYU (01/28/2025)
3 PT FG ATTEMPTS	10		Jayden Nunn vs New Orleans (11/27/2024)
	9		Jeremy Roach vs TCU (01/19/2025)
3 PT FG PERCENTAGE (min 2 made)	1.000	(4-4)	Jayden Nunn vs Abilene Christian (12/09/2024)
	.800	(4-5)	Jalen Celestine vs St. John's (NY) (N) (11/21/2024)
	.800	(4-5)	Robert Wright vs St. John's (NY) (N) (11/21/2024)
FREE THROWS MADE	13		Norchad Omier vs Kansas (02/01/2025)
	11		V.J. Edgecombe vs Kansas St. (01/22/2025)
FREE THROW ATTEMPTS	14		Norchad Omier vs Kansas (02/01/2025)
	12		V.J. Edgecombe vs Kansas St. (01/22/2025)
FREE THROW PERCENTAGE (min 3 made)	1.000	(8-8)	Robert Wright at BYU (01/28/2025)
	1.000	(8-8)	Robert Wright at Utah (01/25/2025)
	1.000	(6-6)	Robert Wright vs Kansas (02/01/2025)
	1.000	(6-6)	Josh Ojianwuna vs Tarleton St. (11/17/2024)
	1.000	(5-5)	V.J. Edgecombe vs TCU (01/19/2025)
	1.000	(5-5)	Jayden Nunn at Arizona St. (01/11/2025)
	1.000	(4-4)	Norchad Omier vs Utah (12/31/2024)
	1.000	(4-4)	Robert Wright vs Utah (12/31/2024)
	1.000	(4-4)	Jalen Celestine vs Tarleton St. (11/17/2024)
	1.000	(4-4)	Robert Wright vs Tarleton St. (11/17/2024)
	1.000	(4-4)	Jeremy Roach at Gonzaga (11/04/2024)
	1.000	(3-3)	Norchad Omier vs Cincinnati (01/07/2025)
REBOUNDS	24		Norchad Omier vs Arlington Baptist (12/27/2024)
	17		Josh Ojianwuna at Arizona St. (01/11/2025)
ASSISTS	13		Robert Wright vs Norfolk St. (12/11/2024)
	9		Robert Wright vs Arlington Baptist (12/27/2024)
	9		Robert Wright vs Tarleton St. (11/17/2024)
STEALS	5		Robert Wright vs TCU (01/19/2025)
J. LALD	5		Norchad Omier vs Norfolk St. (12/11/2024)
BLOCKED SHOTS	3		Norchad Omier vs Utah (12/31/2024)
	3		Josh Ojianwuna vs Utah (12/31/2024)
	3		Norchad Omier vs Arlington Baptist (12/27/2024)
	3		Josh Ojianwuna vs Arlington Baptist (12/27/2024)
	3		
TUDNOVEDS			V.J. Edgecombe vs Tarleton St. (11/17/2024)
TURNOVERS	5		V.J. Edgecombe at Utah (01/25/2025)
	5		V.J. Edgecombe at Arizona (01/14/2025)
	5		Norchad Omier vs Arlington Baptist (12/27/2024)
	5		Norchad Omier vs Sam Houston (11/12/2024)



2024-25 BAYLOR OPPONENT INDIVIDUAL SUPERLATIVES



2024-25 Baylor Men's Basketball Player Highs Analysis All games

Page 3/3 as of Feb 02, 2025

Opponent - Individual Game Highs			
POINTS	25		Chaz Lanier vs Tennessee (N) (11/22/2024)
	24		Adou Thiero vs Arkansas (N) (11/09/2024)
	23		Kanon Catchings at BYU (01/28/2025)
	22		BJ Freeman at Arizona St. (01/11/2025)
	22		Zuby Ejiofor vs St. John's (NY) (N) (11/21/2024)
FIELD GOALS MADE	10		Adou Thiero vs Arkansas (N) (11/09/2024)
	9		Henri Veesaar at Arizona (01/14/2025)
	9		Chaz Lanier vs Tennessee (N) (11/22/2024)
FIELD GOAL ATTEMPTS	19		BJ Freeman at Arizona St. (01/11/2025)
THE COALATTER TO	16		Chaz Lanier vs Tennessee (N) (11/22/2024)
FIELD GOAL PERCENTAGE (min 5 made)	1.000	(8-8)	Kanon Catchings at BYU (01/28/2025)
,, ,, ,, ,, ,,	.818	(9-11)	Henri Veesaar at Arizona (01/14/2025)
3 PT FG MADE	7	(/	Chaz Lanier vs Tennessee (N) (11/22/2024)
	6		Dae Dae Hunter vs New Orleans (11/27/2024)
3 PT FG ATTEMPTS	12		Lamar Wilkerson vs Sam Houston (11/12/2024)
	10		Dae Dae Hunter vs New Orleans (11/27/2024)
	10		Chaz Lanier vs Tennessee (N) (11/22/2024)
3 PT FG PERCENTAGE (min 2 made)	1.000	(4-4)	Kanon Catchings at BYU (01/28/2025)
311101 ENCENTAGE (IIIII E IIIdde)	1.000	(2-2)	Christian Ings vs Norfolk St. (12/11/2024)
FREE THROWS MADE	7	(2 2)	KJ Lewis at Arizona (01/14/2025)
TREE TIMOWS PIADE	7		Hassan Diarra at UConn (12/04/2024)
	7		Jordan Gainey vs Tennessee (N) (11/22/2024)
FREE THROW ATTEMPTS	12		Zuby Ejiofor vs St. John's (NY) (N) (11/21/2024)
FREE THROW ATTEMPTS	11		Ezra Ausar at Utah (01/25/2025)
FREE THROW PERCENTAGE (min 3 made)	1.000	(7-7)	KJ Lewis at Arizona (01/14/2025)
FREE THROW PERCENTAGE (IIIII 3 IIIaue)	1.000	(6-6)	Miro Little at Utah (01/14/2025)
	1.000		Richie Saunders at BYU (01/28/2025)
		(5-5)	
	1.000	(5-5) (4-4)	Liam McNeeley at UConn (12/04/2024) Dawson Baker at BYU (01/28/2025)
	1.000	(4-4) (4-4)	Noah Reynolds vs TCU (01/19/2025) Quion Williams vs Abilene Christian (12/09/2024)
	1.000	(4-4)	Johnell Davis vs Arkansas (N) (11/09/2024)
	1.000	(4-4)	Boogie Fland vs Arkansas (N) (11/09/2024)
	1.000	(3-3)	Kanon Catchings at BYU (01/28/2025)
REBOUNDS	1.000	(3-3)	Ernest Udeh Jr. vs TCU (01/19/2025)
REBOUNDS	11		David N'Guessan vs Kansas St. (01/22/2025)
ASSISTS	11		Ryan Nembhard at Gonzaga (11/04/2024)
A331313	9		Zakai Zeigler vs Tennessee (N) (11/22/2024)
STEALS	4		Curtis Jones at Iowa St. (01/04/2025)
STEALS	4		John Gray vs Arlington Baptist (12/27/2024)
BLOCKED SHOTS	5		Zuby Ejiofor vs St. John's (NY) (N) (11/21/2024)
BEOCKED SHOTS	4		Ernest Udeh Jr. vs TCU (01/19/2025)
TURNOVERS	9		Vasean Allette vs TCU (01/19/2025)
TORNOVERS	6		Nick Krass vs Tarleton St. (11/17/2024)
	6		Bubu Benjamin vs Tarleton St. (11/17/2024)
FOULS	5		Hunter Dickinson vs Kansas (02/01/2025)
10023	5		Richie Saunders at BYU (01/28/2025)
	5		BJ Freeman at Arizona St. (01/11/2025)
	5		Samson Johnson at UConn (12/04/2024)
	5		Ronnie Harrison Jr. vs Tarleton St. (11/17/2024)
	5		Chris Mpaka vs Tarleton St. (11/17/2024)
	5		Kalifa Sakho vs Sam Houston (11/12/2024)
	3		Rama Sakno vs Sam Houston (11/12/2024)





2024-25 14-7 **BIG 12** 6-4

AP R۷ COACHES R۷ NET 27th

Feb. 4, 2025 (Lubbock, Texas) / United Supermarkets Arena GAME 22 RV/RV BAYLOR vs. 13/12 Texas Tech



Robert Wright

RFR AST FG% 3FG% FT% MIN 13.0 2.2 4.9 .457 .357 .841 30.0 B12 13.1 2.3 3.9 .395 .231 .897 32.7 CAR 30.0 13.0 22 49 .457 .357 841

> LAST GAME vs. KANSAS PTS REB AST STL BLK MIN 2 6 0

G • 6-1 • 180 • Fr. • Wilmington, Del.

• Freshman point guard from Wilmington, Del.

• 18 Assists shy of the BU Freshman record held by John Lucas (120)

• Enters Tuesday with 22-straight made free throws

• Set the Baylor single-game record for assts by a freshman w/ 13 against Norfolk (12/11/24) Helped Montverde to a 33-0 record and a Chipotle Nationals Title (Formerly GEICO Nationals)

• Gatorade Player of the Year in the Pennsylvania in 2023

CAREER HIGHS PTS REB AST STL **BLK** 24 4 13 5



Javden Nunn (JAY-den)

SEA 9.7 3.1 1.9 .387 .426 .607 30.8 **B12** 7.0 1.8 .311 32.5 BUCAR 9.7 2.8 1.9 .427 .432 690 29.5 CAR* 9.5 2.6 1.8 .423 .410 .709 29.0 Includes VCIJ (2021-23)

LAST GAME vs. KANSAS PTS REB AST STL BLK MIN 4 35:41 0

G • 6-4 • 190 • Sr. • Flint, Michigan

• Senior guard with 122 career games of experience

• Among the top three-point shooters in the Big 12 (.426) Averages 11.0 PPG in wins and 7.0 PPG in losses (10.6 PPG at home)

• The only player in program history to sweep Big 12 Player and Newcomer of the

Week (Feb. 2024)

CAREER HIGHS (*-at VCU) **PTS REB AST** STL **BLK** 31* R 5 5 3*



Preseason Big 12 co-Newcomer of the Year **Jeremy Roach** AST FG% 3FG% PTS REB FT% MIN SFA 11.9 1.9 3.5 .409 347 .704 31.9 B12 11.3 .333 1.8 2.2 .362 .700 33.8 **BUCAR** 11.9 1.9 3.5 .409 .347 .704 31.9 CAR* 11.4 .435 · Includes Duke (2020-24)

LAST GAME vs. TCU **PTS** REB BLK MIN AST

G • 6-2 • 180 • 5th • Leesburg, Va. Preseason All-Big 12 Second Team • Fifth-Year transfer point guard from Leesburg, Va., by way of Duke

• One of 11 active players with 1,500+ pts and 450+ assists

• A two-time team captain at Duke in 2022-23 and 2023-24

• Third on the team in scoring (11.3 ppg) in Big 12 Play

Helped Duke to an ACC title (2022), Final Four (2022) and ACC Tournament title (2023)

CAREER HIGHS (*-at Duke) REB STL PTS **AST BLK** 23* 5* 8* 11* 2*



Jason Asemota (AH-suh-moat-uh)

PTS REB AST FG% 3FG% FT% MIN .324 .238 7.7 SEA 1.8 1.9 0.3 .333 B12 0.9 1.7 0.4 .167 .167 ດດດ 8.7 CAR 1.8 .238 .333 7.7 1.9 0.3 .324

> **LAST GAME vs. KANSAS** PTS STL MIN AST

F • 6-8 • 205 • Fr. • Lynn, Mass.

• Freshman from Lynn, Mass., by way of Hillcrest Prep in Phoenix, Ariz. • Rated as a Five-star prospect by Rivals and 247Sports

• The 6-foot-8 forward was rated as the 29th-best player in the 2024 class by ESPN

• During his junior year, the versatile wing competed on the Overtime Elite circuit with Hillcrest, averaging 15.7 points, 7.5 rebounds, 2.1 assists and 1.2 steals

CAREER HIGHS

PTS REB STL **BLK** AST 8 9 1 2 1



VJ Edgecombe (EDGE-comb) Preseason Big 12 Freshman of the Year G ● 6-4 ● 190 ● Fr. ● Bimini, Bahamas PTS RFR RIK FG% 3FG% FT% MIN

SEA 14.9 5.3 0.8 .441 .391 .771 31.3 B12 18.1 4.7 0.3 .469 .480 .854 34.7 CAR 14.9 5.3 0.8 .441 .391 .771 31.3

> LAST GAME vs. KANSAS PTS REB AST STL MIN 24:44

Seventh McDonald's All-American in program history
 Avging 22.2 points, shooting 50% from the field & 58% from three in last 5 gms

• Played for the Bahamian National Team in the FIBA Olympic qualifying tournament

One of seven 30+ point scorers in the Big 12 (in conference play) this season
 He averaged 16.5 pts, 3.8 assts and 2 steals in four games in quest for the Olympics

• 2-time Gatorade Player of the Yr. in NY, 1 of 3 former Gatorade Players of the year on

this team (Wright, Roach) **CAREER HIGHS**

PTS **REB** STL **AST** BLK 30 10 4 3



Kaleb Jackson

PTS REB AST FG% 3FG% FT% MIN SEA **B12** CAR

> LAST GAME N/A PTS REB BLK MIN AST STL

 $G \bullet 6-2 \bullet 174 \bullet Fr. \bullet Lake Forest, III.$

• Freshman walk-on from Lake Forest, III.

• Averaged 18.0 points, 4.0 rebounds and 3.0 assists at Carmel Catholic in 2023-24

• Named All-State Honorable Mention in 2024, 2-time all-area & all-conference selection led his conference in scoring as a senior

• Helped the Carmel Corsairs to a 123-12 record en route to a 3A Regional Champion

ship in 2022 CAREER HIGHS **PTS REB** AST STL **BLK**

Langston Love 2024 All-Big 12 Honorable Mention G • 6-5 • 215 • RJr. • Universal City, Texas

PTS REB AST FG% 3FG% FT% MIN .357 .290 21.9 6.5 2.5 1.0 .750 B12 0.0 3.0 0.0 .000 .000 .000 17.2 CAR 8.2 2.5 1.0 .437 .401 .742 20.6

LAST GAME vs. UTAH

U U

AST STL

BLK MIN

17:14

PTS

RFR

• Suffered a left ankle injury that against Texas Tech (2/6/24) that cost him 11 of the last 13 games last season

• Averaged 11.5 points per game in Big 12 Play at the time of his injury last year, which was most in conf. among players with 0 starts

• Averaging 13.0 points per game in last two games

CARFER HIGHS

PTS REB AST STL **BLK** 23 10 4 2 1





Scott Drew **Head Coach**



Tweety Nuness Carter



Bill Assistant Coach Assistant Coach Assistant Coach Assistant Coach Assistant Coach Director of Ops General Manager Director of Video Ops Strength Coach 22nd season at BU 15th season at BU Third season at BU First season at



















Charlie Melton Snyder Athletic Trainer 20th season at BU Eighth season at BU

Armstrong

Hunt

Ty Beard

Jason Smith

Gabe Awbrev

Dave