





NORFOLK STATE (6-4, 0-0 MEAC) vs. No. RV/25 BAYLOR (6-3, 0-0 Big 12)

Dec. 11, 2024 • 7:00 pm CT • Watch: ESPN+ and The ESPN App • Listen: Baylor Sports Media Network via ESPN Central Texas Waco, Texas • Foster Pavilion (7,500) • Social Media: @BaylorMBB | #SicEm | #CultureofJOY

MEDIA INFORMATION

TV: ESPN + and the ESPN App Talent: Lincoln Rose (pxp), King McClure (analyst) BU Radio: Baylor Sports Media Network via ESPN Central Texas 1660 AM & 92.3 FM

 Talent: Pete Sousa (pxp), Pat Nunley (analyst)

 Satellite Radio: Sirius 198, or on the SXM App

 Social Media: @BaylorMBB | #SicEm | #CultureofJOY

All-Time Series	Baylor leads 4-0
Drew Era	Baylor Leads 4-0
Waco	Baylor Leads 3-0
Norfolk	Never Met
Neutral	Baylor Leads 1-0
Last Meeting	BU won 87-70 in Waco (11/11/22)

2024-25 SCHEDULE & RESULTS

ZUZ4-ZJ JUILDULL & NLJULIJ						
DATE	BU	OPP	OPPONENT	TV T	IME/SCORE	
N4	8/8	6/7	at Gonzaga ¹	ESPN2	L, 63-101	
N9	8/8	16/16	Arkansas ²	ESPNU	W, 62-67	
N12	12/14	- -	SAM HOUSTON	ESPN+	W, 104-67	
N17	12/14	- -	TARLETON	ESPN+	W, 104-41	
N21	13/14	22/21	vs. St. Johns ²	CBSSN	W, 99-98 ²⁰⁷	
N22	13/14	11/9	vs. Tennessee ²	CBSSN	L, 62-77	
N27	17/18	- -	NEW ORLEANS	ESPN+	W, 91-60	
D4	15/16	25/rv	vs. UCONN ³	FS1	L, 76-72	
D9	RV/25	-j-	ACU	CBSSN	W, 88-57	
D11	RV/25	·j-	NORFOLK STATE	ESPN+	11am	
D27	·]-	·]-	ARLINGTON BAPTIST	ESPN+	6pm	
D31	- -	- -	UTAH	ESPN+	1pm	
J4	- -	- -	at lowa State	CBS	1pm	
J7	.j.	·j-	CINCINNATI	ESPN+	7pm	
J11	.j.	·j-	at Arizona State	ESPN+	8:30pm	
J14	·]-	·]-	at Arizona	ESPN	10:30pm	
J19	·]-	·]-	TCU	ESPN/2	TBD	
J22	·]-	·]-	KANSAS STATE	ESPN2/U	8pm	
J25	- -	- -	at Utah	ESPN+	3:30pm	
J28	- -	- -	at BYU	ESPN/2	8pm	
F1	- -	- -	KANSAS	ESPN	3pm	
F4	- -	- -	at Texas Tech	ESPN/2	8pm	
F8	- -	- -	UCF	ESPN+	1pm	
F10	- -	- -	at Houston	ESPN	8pm	
F15	- -	- -	WEST VIRGINIA	ESPN/2	1 pm	
F17	- -	- -	ARIZONA	ESPN	9pm	
F22	- -	- -	at Colorado	ESPN	3pm	
F25	- -	- -	at Cincinnati	ESPN2	6pm	
M1	- -	- -	Oklahoma State	ESPN+	7pm	
M4	- -	- -	at TCU	ESPN+	7pm	
M8	- -	- -	HOUSTON	ESPN/2	8pm	
M11-M	M15		Big 12 Championship	TBD/TBD		

SCHEDULE KEY

- 1 Veterans Memorial Arena; Spokane, Wash
- 2 American Airlines Center; Dallas, Texas
 3 Continental Tire Baha Mar Championship; Nassasu, Bahamas
- 4 Big 12-Big East Battle; Storrs, Conn. (Gampel Pavilion)
- 5 Big 12 Championship; Kansas City, Mo. (T-Mobile Center)

Rankings: AP/Coaches at time of game; All times Central

BAYLOR ATHLETICS COMMUNICATIONS MATT ROBERTS Director of Athletic Communications

254-227-2280 • WM Roberts@baylor.edu

STORY LINES

- No. RV/25 Baylor puts its six-game home winning streak on the line against Norfolk State in an 11
 a.m. tip against Norfolk State in a rematch of the opening round of 2022 NCAA Tournament
- The Spartans are one of nine opponents on BU's schedule they have faced previously in the NCAA Tournament (Gonzaga (2021), Arkansas (2021), Sam Houston (2010), Norfolk State (2022), Kansas State (1948), BYU (1950), Houston (2021), Colorado (2012) and Oklahoma State (1946)
- The Bears are averaging 96.8 points per game in three home tilts this year while giving up an average of just 56.3 points per game
- Baylor has not trailed for a single second of game time this season at home, leading for a total of 156:54, while spending just 2:06 tied
- Last time out the Bears blistered the ACU Wildcats making each of their first 10 shots en route to a 74.1% [20-27] clip in the first half, its best shooting half since making 75.9% [22-of-29] against Mississippi Valley last season in the final game at the Ferrell Center (12/22/23)
- BU finished the game shooting .593 from the field, it's best clip this season and the best since shooting .672 last December against the Delta Devils (12/22/23)
- Jayden Nunn scored a game-high 18 win the win and is averaging a team-leading 17.8 points per game in four home games this season
- The win vs. ACU was Scott Drew's 450th win at Baylor and the 470th of his career overall
- One of six active coaches who have won a national title, **Drew** will see four of the five other coaches as a part of its regular season schedule. **Drew** has wins against John Calipari & Rick Pitino, with his only loss coming to Dan Hurley last week.
- Hailing from basketball families, the Drews are the second winningest father-son combination in NCAA history, compiling 1,374 wins between Scott, Bryce and Homer, trailing only the Iba family (1,624) for the most by a family in NCAA history.
- The Bears and Spartans have met four times, with BU holding a 4-0 series advantage
- The Bears are 10-0 against the MEAC in the Drew Era
- Baylor is 11-0 all time against current MEAC teams
- Over the last six seasons the Bears are 134-38, the second-best record among power-conference teams for the duration of that span
- Baylor is one of five programs to be ranked inside the top-10 in each of the last six seasons
- The Bears have played five ranked teams in its first nine games of the season, the first time in program history they have played five ranked teams before January
- Baylor was ranked 22nd in the initial NET rankings release last week, the sixth-straight year they have been a top-25 team in the initial NET
- The Bears are led by Miami transfer, Norchad Omier, The NCAA's active leader in career rebounds
- (1,401), double-doubles (73) and rebound average (10.9), while sitting 11th in career points (1,963)
- The senior is 37 points and 99 rebounds from becoming the 14th player in NCAA history with 2,000 points and 1,500 rebounds
- **Omier** and Duke transfer **Jeremy Roach**, each bring Final Four experience to a Baylor roster that is replacing nine lettermen and four of its five starters from a season ago.
- Roach ranks third on the team in points per game (12.8), and second in assists per game (4.1)

TEA	M INFORMATION			BAYLOR 2	024	25 S	STAT	r s	
BAYLOR (6-3, 0	I-O Big 12)	#	Р	NAME	YR	PPG	RPG	APG	MPG
Ranking	RV – AP, 25 – Coaches	15	F	Norchad Omier	5th	15.6	9.6	0.8*	28.1
Head Coach	Scott Drew (Butler, 1993)	2	G	Jayden Nunn	Sr.	12.9	3.3	2.1	30.1
Career Record	470-258 (23rd season)	3	G	Jeremy Roach	5th	12.8	1.9	4.1	31.4
BU Record	450-247 (22nd season)	1	G	Robert Wright	Fr.	12.6	1.9	4.6	26.9
vs. Norfolk St.	4-0	7	G	VJ Edgecombe	Fr.	11.4	5.5	3.0	27.8
		32	F	Jalen Celestine	Gr.	7.8	2.4	0.8	24.0
NORFOLK ST	ATE (6-4, 0-0 MEAC)	13	G	Langston Love	RJr.	6.6	2.6	1.0	23.9
Ranking	NR — AP, NR — Coaches	17	F	Josh Ojianwuna	Jr.	6.3	6.2	0.3*	23.2
Head Coach	Robert Jones (SUNY New Paltz, 2002)	5	F	Jason Asemota	Fr.	2.3	1.2	0.0	5.2
NSU Record	218-152 (12th season)	25	G	Omar Adegbola	RFr.	2.0	0.6	0.2	2.4
Career Record	218-152 (12th season)	22	F	Marino Dubravcic	Fr.	1.3	1.0	0.5*	2.6
vs. Baylor	0-3	21	G	Davidson Hubbard	Gr.	0.8	0.6	0.0	2.4
SID	Alex Lehmbeck— aclehmbeck@nsu.edu	*.	bloc	ks per game					

PRONUNCIATIONS	
Omar ADEGBOLA	AH-deg-bowl-uh
Jason ASEMOTA	AH-su-MOAT-uh
Jalen CELESTINE	Cell-LESS-steen
MARINO DUBRAVCIC	Muh-REEN-o Do-BRA-vuh-chich
VJ EDGECOMBE	EDGE-comb
YANIS NDJONGA	YAW-ness JOHN-go
Josh OJIANWUNA	Oh-JON-wuh-nuh
NORCHAD OMIER	NOR-chad OH-meer

BAYLOR IN THE RANKINGS

WEEK	W/L	AP	COACHES
Preseason	0-0	8th (1,109)	8th (545)
Nov. 11	1-1	12th (806)	14th (328)
Nov. 18	3-1	13th (765)	14th (370)
Nov. 25	4-2	17th (482)	18th (244)
Dec. 2	5-2	15th (567)	16th (262)
Dec. 9	5-3	RV (150)	25th (99)

ACTIVE STREAKS

CONSECUTIVE STARTS

- 99 Javden Nunn (44 at BU) 23
- Norchad Omier (9 at BU) 9
- Josh Ojianwuna

CONSECUTIVE GAMES PLAYED

- Jayden Nunn (44 at BU) 99
- 46 Josh Ojianwuna
- 33 Jalen Celestine (9 at BU)
- 23 Norchad Omier (9 at BU)
- 9 **Robert Wright** 5 Langston Love

CONSECUTIVE GAMES WITH 3-POINTER

- 8 Javden Nunn
- Langston Love 3
- 2 Jeremv Roach

CONSECUTIVE GAMES WITH 10+ POINTS

5 Norchad Omier 2 Langston Love

QUICK HITS

- Baylor is the only team in the country to be a top-3 seed in each of the last four NCAA Tournaments
- BU joins Gonzaga, Kansas and Houston as one of four teams to win a game in each of the last five NCAA Tournaments.
- The Bears are the only team in the Big 12 with 11 + conference wins in a Power-5 conference in five-straight seasons.
- The Bears have now been ranked in the top-10 for a sixth-straight year, one of just five programs (Duke, Gonzaga, Kentucky and Kansas) to accomplish that feat.
- Selected 19th overall by the New Orleans Pelicans in June's NBA Draft, Ja'Kobe Walter gave BU four-straight top-19 picks for the first time in program history, the only school in the country to claim that distinction (Keyonte George 16th overall to Utah, Jeremy Sochan 9th overall to San Antonio in 2022 Davion Mitchell 9th overall to Sacramento in 2021).
- The Bears have had 13 picks in the last 12 drafts, which is the most in the state of Texas and second-most in the Big 12 since 2012
- Baylor is on a school-record streak of 12-consecutive postseason appearances, the nations fifth-longest active streak
- The Bears have gone to 10 NCAA Tournaments and two National Invitation Tournaments since 2012.
- BU is 73-8 in home games over the last six seasons.
- Baylor will play its first full season in the brand-new state of the art Foster Pavilion
- Baylor has reached the 25-win milestone in three of the last five seasons and in 7 of the last 15 years. Prior to that, BU reached 25 wins just once in the program's first 103 years (25-5 in 1945-46).
- Baylor is 34-18 against ranked teams over the last four seasons, including a 18-15 mark away from home.
- Baylor's 65-25 Big 12 record over the last five seasons is the second best record of any Power-5 team in that span.
- Head coach Scott Drew is in his 22nd season at Baylor with a school-record 450 career victories.
- Drew is tied for the eighth longest-tenured head coach in Division I men's college basketball.

 Drew is a part of the second-winningest college basketball family. Entering the 2024-25 season, Scott, his brother Bryce (GCU) and their Dad Homer combined for 1,374 wins, 250 wins behind the Iba Family for most wins among father/son combinations in division I college basketball.

- Baylor is playing its 698th game of the 22-year Drew era more than half (389) have been as a ranked team.
- Over the last six seasons, Baylor is 103-12 when leading at the half and 127-19 when taking a 2nd-half lead.
- The Bears have been ranked in the AP Poll for 35-straight weeks, the fourth-longest active streak in the Big 12 Conference. BU spent a school-record 54-straight weeks ranked in the top-10 of the AP Poll, from Dec. 16, 2019-Dec 5, 2022.
- BU set a school-record streak of 65-straight weeks ranked in the AP Top 25 from Nov. 5, 2019 to Jan 9, 2023 (1,161 Days). In total, the Bears have been ranked in the AP Poll for 99 of the last 100 weeks
- Baylor has been ranked in all 25 spots in the AP Top 25 at some point in the last 8 years.
- Baylor has been No. 1 ranked in 4 of the last 9 seasons (Gonzaga, Duke and Kansas are only others).
- Baylor and Kansas are the only Power-5 schools to win 18+ games every year since 2008.
- BU has built double-digit leads in 122 of 159 games over the last five seasons (115-7).
- Baylor has won 90% of its games when leading at the half since 2011-12 (252-29).
- Entering 2024-25, Baylor is averaging 24.5 wins per season since 2011-12.
- Baylor's 325 wins since 2011-12 are second-most in the Big 12 behind only Kansas (362).
- Baylor is 416-178 since 2007-08, the first year Drew's staff had a full allotment of scholarships.
- Thirteen of Baylor's 14 starting point guards under Drew have earned All-Big recognition (17 of last 18 seasons).
- Baylor is 134-38 over the last six seasons, the nation's 2nd best winning percentage among Power-5 teams in that span (.780%)

2024-25 BAYLOB BASKETBALL BOSTER

I	20	24-25 DATLON DASI		\LL 	USIL			
	NO.	NAME	POS.	HT.	WT.	CL.	EXP.	HOMETOWN/HIGH SCHOOL (PREVIOUS COLLEGE)
	1	Robert Wright III	G	6-1	183	F		Wilmington Delaware/Montverde Academy
	2	Jayden Nunn	G	6-4	190	S		Flint, Mich./Dream City Academy/ VCU
	3	Jeremy Roach	G	6-2	180	5th		Leesburg, Va./St. Paul VI/Duke
	5	Jason Asemota	F	6-8	200	F		Lynn, Mass./Hillcrest Prep
	7	VJ Edgecombe	G	6-5	180	F		Bimini Bahamas/Long Island Lutheran HS
	11	Kaleb Jackson	G	6-2	175	F		Lake Forest, Illinois/Carmel Catholic HS/
	13	Langston Love	G	6-5	210	R-Jr		Universal City, Texas/ Montverde Academy
	15	Norchad Omier	F	6-7	244	5th		Bluefields Nicaragua/Miami Prep (Fla.)/ Arkansas State/ Miami
	17	Josh Ojianwuna	F	6-10	230	Jr		Asaba, Nigeria/NBA Global Academy
	21	Davidson Hubbard	G	6-5	215	GS		Charlotee, N.C./Ardrey Kell/Hampden-Sydney
	22	Marino Dubravcic	F	6-10	228	F		Split, Croatia/Obrtna tehnicka
	25	Omar Adegbola	G	6-4	205	R-Fr		Houston, Texas/Montverde Academy
	32	Jalen Celestine	G	6-7	215	GS		Ajax, Ontario/Long Island Lutheran HS/ California
	41	Yanis Ndjonga	F	6-7	210	R-So		Yaounde, Cameroon/College Francois-Xavier Vogt/New Mexico Military Institute

COACHING STAFF

Head Coach: Scott Drew (Butler, 1993), 22nd season at Baylor (23rd season as a Division 1 Head Coach) Assistant Coach: Jared Nuness (Valparaiso, 2001), 15th season at Baylor

Assistant Coach: Tweety Carter (Baylor, 2010) Third season at Baylor

Assistant Coach: Bill Armstrong (Link Academy, 2024) First season at Baylor

Assistant Coach: Steve Henson (Kansas State, 1990) First season at Baylor

Assistant Coach: Melvin Hunt (Baylor, 1987) First season at Baylor

Director of Basketball Operations: Ty Beard (Baylor, 2009), Eighth season at Baylor

General Manager: Jason Smith (Baylor, 2007), Fourth season at Baylor

Director of Video Operation: Gabe Awbrey (Manhattan Christian College, 2022), First Season at Baylor

Director of Athletics Performance: Charlie Melton (Baylor, 2005), 22nd season at Baylor

Assistant AD of Athletic Medicine: Dave Snyder (Baylor 2017), Seventh year at Baylor Assistant Director of Operations: Matt Rodgers (Baylor 2003), 1st season at Baylor

ONE OF THE GREATEST REBUILDS IN NCAA HISTORY

- Scott Drew became Baylor's head coach in 2003, starting of one of the greatest rebuilds in NCAA history.
- Drew is one of eight active men's Division I coaches with at least 400 wins at their current school.
- Drew is one of 2 active coaches to have won an NCAA Title and an NIT Title. He is the only active coach to have won both at the same school (John Calipari NCAA: Kentucky, NIT: Memphis).
- Drew was named 2020 NBC Sports National Coach of the Year and 2017 Basketball Times National COY.
- Drew is now in his 22nd season at Baylor and is the school's all-time wins leader (450).

• Baylor has a .701 winning percentage (416-178) since Drew's first year with no scholarship restrictions in 2007-08 and a .714 winning percentage (325-131) over the last 12 seasons since 2011-12.

- Drew (54) is the second-youngest active collegiate head coach to win a National Championship.
- Drew is one of just seven active coaches with at least 450 wins at their current insitution (Mark Few, Tom Izzo, Bill Self, Greg Kampe, Randy Bennett, Matt Painter)
- In Drew's first 21 seasons at Baylor, 58 players have gone on to professional careers.
- \bullet Was announced as a member of the Texas Sports Hall of Fame Class of 2023.
- \bullet He is the 23rd BU player or coach to be inducted into the Texas Sports Hall of Fame

NATION'S-BEST 34-18 VS. RANKED TEAMS OVER LAST FIVE SEASONS

• Baylor is 34-18 against AP Top-25 ranked teams since 2019-2020, the second-best mark in the nation.

• BU is 16-4 at home vs. ranked teams in the last five seasons – wins vs. #12 Arizona (Dec. 2019), #18 Butler (Dec. 2019), #14 West Virginia (Feb. 2020), #9 Kansas (Jan. 2021), #17 Oklahoma State (March 2021), #18 Texas Tech (March 2021), #6 Villanova (Dec. 2021), #20 Texas (Feb. 2022), #5 Kansas (Feb. 2022), #9 Kansas (Feb. 2023), #8 Texas (Feb. 2023), #18 BYU (Jan. 2024), #12 Iowa State (Feb.2024), #23 Texas Tech, #25 Oklahoma, and No. 7 Kansas (March 2024), and Iosses by 3 points to #3 Kansas (Feb. 2020) and #19 Texas Tech (Jan. 2022).

• The record includes 18-14 away from home, with neutral wins vs. #17 Villanova (Nov. 2019), vs. #5 Illinois (Nov. 2020), vs. #18 Villanova (March 2021), vs. #10 Arkansas (March 2021), vs. #6 Houston (April 2021), #1 Gonzaga (April 2021), #8 UCLA and #14 Gonzaga, with road wins at #22 Texas Tech (Jan. 2020), at #4 Kansas (Jan. 2020), at #15 Texas Tech (Jan. 2021), at #6 Texas (Feb. 2021), at #6 West Virginia (March 2021), at #8 Iowa State (January 2022), at #21 Texas (Feb. 2022), at #17 TCU (Feb. 2023) and vs. Arkansas (Nov. 2024)

NCAA TOURNAMENT REMATCH

- Baylor and Norfolk State are meeting for the fifth time, with BU holding a 4-0 series advantage
- The Spartans are one of 9 opponents on BU's schedule they have faced previously in the NCAA Tournament (Gonzaga (2021), Arkansas (2021), Sam Houston (2010), Norfolk State (2022), Kansas State (1948), BYU (1950), Houston (2021), Colorado (2012) and Oklahoma State (1946)
- The Bears are 10-0 against the MEAC in the Drew Era and 11-0 all time against current MEAC members

UP NEXT

• After a 14-day break for Christmas, the Bears will return to Foster Pavilion for a 6 p.m. tip against the ARlington Baptist Patriots on Dec. 27

• BU will embark on it's 20-game conference schedule with a New Years Eve matinee against Utah on Dec. 31

MILESTONE WATCH

- With 487 points, Langston Love is just 13 away from 500 for his career
- Jayden Nunn eclipsed the 1,000-point mark for his career against Sam Houston (1,074) and 2 assists away from 200
- Norchad Omier is 37 points and 99 rebounds from becoming the 14th player in NCAA History with 2,000 points and 1,500 rebounds
- Omier has 1,963 points, 37 from 2,000 for his career
- Jeremy Roach has 435 career assists, 65 away from 500 for his career
- Roach eclipsed the 1,500-point mark with 12 points against Sam Houston (1,571)
- Jalen Celestine surpassed 100-career threes against St. John's (108)
- Davidson Hubbard has played in 97 career games and is 10 made three-pointers away from 100 for his career

NOTABLE STREAKS

- BU is 101-2 in its last 103 games when shooting a higher percentage than its opponent (losses @ BYU and @ UCONN)
- Baylor has won 612straight games when shooting 50% or higher (last loss March 18, 2018 vs. Mississippi State).
 BU had its streak snapped of 36-straight appearances in the top-25 of the AP Poll, which was the 8th-longest active streak in the nation, the fourth-longest in the Big 12 and the second-longest in program history.
- active streak in the nation, the roundhindingest in the Day 12 and the Second-Johnson and AD Dall where the David and appear in the Tap 25 since March 22-4, 20
- Monday marked just the second AP Poll where the Bears did not appear in the Top-25 since March 23rd, 2019

S L HE 22



THE DREW FILE

PERSONAL Birthdate: Oct. 23, 1970 Birthplace: Kansas City, Mo. Family: Wife, Kelly; daughter Mackenzie, sons Peyton and Brody

EDUCATION

College: Butler, 1993; Valparaiso, 1994 (Master's)

COACHING EXPERIENCE

1993-01	Valparaiso (assistant coach)
2001-02	Valparaiso (associate head coach)
2002-03	Valparaiso (head coach)

2003-pres. Baylor (head coach)

THE DREW WORKSHEET

YEAR	SCHOOL	OVERALL	CONF.
2002-03	Valparaiso	20-11	12-2
2003-04	Baylor	8-21	3-13
2004-05	Baylor	9-19	1-15
2005-06‡	Baylor	4-13	4-12
2006-07	Baylor	15-16	4-12
2007-08	Baylor ¹	21-11	9-7
2008-09	Baylor ²	24-15	5-11
2009-10	Baylor ¹	28-8	11-5
2010-11	Baylor	18-13	7-9
2011-12	Baylor ¹	30-8	12-6
2012-13*	Baylor ²	23-14	9-9
2013-14	Baylor ¹	26-12	9-9
2014-15	Baylor ¹	24-10	11-7
2015-16	Baylor ¹	22-12	10-8
2016-17	Baylor ¹	27-8	12-6
2017-18	Baylor ²	19-15	8-10
2018-19	Baylor ¹	20-14	10-8
2019-20	Baylor ³	26-4	15-3
2020-21	Baylor ¹	28-2	13-1
2021-22	Baylor ¹	27-7	14-4
2022-23	Baylor ¹	23-11	11-7
2023-24	Baylor ¹	24-11	11-7
2024-25	Baylor	6-3	0-0
TOTAL	23rd season	470-258	199-171
BAYLOR	22nd season	450-247	187-169

[#] Baylor played no non-conference schedule due to NCAA sanctions.

* Two of Baylor's wins were credited to interim head coach Jerome Tang. ¹ NCAA Tournament Appearances | ² NIT Appearances | ³ COVID-19 pandemic

DREW VS. 2024-25 OPPONENTS

OPPONENT	CAREER
OPPONENT Abilene Christian	1-0
Arizona	2-0
Arizona State	5-0
Arkansas	
Arlington Baptist	
BYU	4-1
Cincinnati	
Colorado	
Gonzaga	2-5
Houston	
Iowa State	
Kansas	
Kansas State	
New Orleans	
Norfolk State	
Northwestern State	
Oklahoma State	
Sam Houston	
St. Johns	
Tarleton	
TCU	
Tennessee	
Texas Tech	
UCF	
UCONN	
Utah	
West Virginia	
CAREER W-L TOTAL	470-258

GAME 10 – NORFOLK STATE MISCELLANEOUS STATISTICS

Current Streak Won 1
Current Home Streak Won 6
Current Neutral Streak Lost 1
Current Road Streak Lost 3
Last Win Dec. 9 vs. ACU (88-57)
Last Home Win Dec. 9 vs. ACU (88-57)
Last Neutral WinNov. 21 vs. St. John's (99-98 ²⁰⁷)
Last Road WinFeb. 26 vs. TCU (62-54)
Last LossDec. 4, 2024 at UCONN (72-76)
Last Home Loss Feb. 24 vs. No. 2 Houston (76-82 ⁰⁷)
Last Neutral LossNov. 22, 2024 vs. Tennessee (62-77)
Last Road LossDec. 4, 2024 at UCONN (72-76)

2024-25 RECORD BY STARTING LINEUP

Roach (g), Nunn (g), Edgecombe (g), Omier (f), Ojianwuna (f)......5-2 Roach (g), Nunn (g), Love (g), Omier (f), Ojianwuna (f)......0-1 Wright (g), Nunn (g), Edgecombe (g), Omier (f), Ojianwuna (f)......1-0

RECORD WHEN...

	2024-25		DREW
	ALL	B12	ERA
Leading or tied at halftime	5-1	0-0	364-59
Trailing at halftime	1-2	0-0	87-188
Shoot 50 percent or higher	3-0	0-0	204-12
Shoot lower than 50 percent	3-3	0-0	247-236
Shoot higher pct than opponent	5-1 1-2	0-0 0-0	378-31 74-216
Shoot lower percentage than opp Opp. shoot lower than 50 percent	1-2 5-1	0-0 0-0	416-133
Opp. shoot 50 percent or higher	1-2	0-0	36-114
Score fewer than 60 points	0-0	0-0	18-54
Score 60-plus points	6-3	0-0	434-194
Score 70-plus points Score 80-plus points	6-1 5-0	0-0 0-0	374-85 198-16
Score 90-plus points	5-0 4-0	0-0	86-5
Score 100-plus points	2.0	0-0	31-1
Opp. score fewer than 50 points	1-0	-	47-1
Opp. score fewer than 60 points	2-0	0-0	161-9
Opp. score fewer than 70 points	5-0	0-0	319-59
Opp. score fewer than 80 points Opp. score 80 plus points	5-2 1-1	0-0 0-0	422-163 26-84
Opp. score 90-plus points	1-1	0-0	20-84 5-24
More rebounds than opponent	4-2	0-0	334-98
Equal/fewer rebounds than opp.	2-1	0-0	118-149
Fewer turnovers than opp.	6-1	0-0	249-82
Equal/more turnovers than opp.	0-2	0-0	203-165
Games decided by 5 or fewer pts	1-1	0-0	88-73
OT games	1.0	0-0	23-10
Games as a ranked team Games vs. AP ranked opponents	6-3 2-3	0-0 0-0	285-104 75-118
Games following a win	3-2	0-0	316-141
Games following a loss	3-1	0-0	135-106
More points in paint than opp.	6-2	0-0	307-100
Equal/fewer pts in paint than opp.	0-1	0-0	145-147
More points off TO than opp. Equal/fewer pts off TO than opp.	4-1 2-2	0-0 0-0	288-83 164-165
More bench points than opp.	6-1	0-0	270-119
Equal/fewer bench points than opp.	0-1	0-0	182-128
More 2nd-chance points than opp.	6-1	0-0	281-132
Equal/fewer 2nd-ch. pts than opp.	0-2	0-0	171-115
Playing in November	5-2	-	103-20
Playing in December	1-1	_	99-23
Playing in January	0-0 0-0	0-0 0-0	102-72 87-77
Playing in February Playing in March	0-0 0-0	0-0 0-0	87-77 59-54
Playing in April	_	_	4-1

MAKING QUICK WORK OF THE WILDCATS

- •the Bears blistered the ACU Wildcats making each of their first 10 shots en route to a 74.1% [20-27] clip in the first half, its best shooting half since making 75.9% [22-of-29] against Mississippi Valley last season in the final game at the Ferrell Center (12/22/23)
- BU finished the game shooting .593 from the field, it's best clip this season and the best since shooting .672 last December against the Delta Devils (12/22/23)
- Jayden Nunn finished with a game-high 18 points, upping his average to 17.8 points per game at home this season

SHORT-HANDED BEARS COME UP JUST SHORT IN STORRS

- Without the services of freshman VJ Edgecombe, The Bears dropped a four-point contest in a tough road envirnoment at UCONN it's fifth ranked opponent in eight games to start the season
- The Bears dropped to lost just its second game in six seasons when shooting a higher percentage than its opponent (99-2)
- Robert Wright led the team in scoring for the first time in his career-pouring in a career-high 22 points
- Josh Ojianwuna became just the second player since 2021 to have 14 rebounds in a game (Yves Missi, last yr vs. Oregon St.)

BEARS BLOW OUT NEW ORLEANS IN PRE-THANKSGIVING MATINEE

- Baylor improved its home win streak to five at Foster Pavilion including 11 of the last 13 games
- The Bears had just six turnovers, its fewest since only committing five against Oklahoma last season (2/13/24)
- Jayden Nunn finished with a game-high 23 points, his 8th-career 20-point game and his fourth at BU
- Going 6-for-7 from three to start the game, **Nunn** was the first player with six threes in a half since King McClure was 6-of-7 in the first half against Oklahoma State (1/14/19)
- Nunn was also the first player with 20 points in a half since McClure had 20 on that January day against Ok. State

ANOTHER SLOW START DOOMS THE BEARS

- Down 15-2 at the first media timeout, BU trailed by 27 at the half it's largest halftime deficit since trailing by 28 at Michigan State Dec. 16, 2023.
- Baylor outscored the Vols 42-30 in the second half, but the hole was too deep to dig out of as BU dropped its second game of the season
- Norchad Omier recorded his fourth double-double in six games this season, the first Bear since Epke Udoh to accomplish that feat in their first six games at Baylor
- VJ Edgecombe established a career high in points with 20, the fifth time in the first six games he netted a careerhigh on points

A BATTLE AT BAHA MAR GOES TO THE BEARS

- Down five points with 8 seconds to play, BU won a double-overtime thriller against No. 22 St. John's
- A 14-point halftime deficit is the largest deficit overcome in a win since the Bears came back from down 15 at the half against Louisville in the 2016 Battle 4 Atlantis Championship
- BU improves to 6-1 in double overtime games in the Drew Era
- Jeremy Roach is the first Baylor player to hit a game-winning shot at the buzzer since Lester Medford beat Texas Tech at the gun on Jan. 16, 2016
- Norchad Omier had a game-high in points (24) and rebounds (10) giving him 71 double-doubles for his career, building on his lead as the NCAA's active career-leader in that stat

GETTING IT DONE ON BOTH ENDS AGAINST TARLETON

- Baylor's 63-point win was its largest since a 64-point victory over Mississippi Valley in the season opener of the 2022-23 season (11/7/22), and just it's fourth 60 + point margin of victory since 1980.
- BU scored 100 points in back-to-back games for the first time since 1989 when The Bears scored 100 against Texas State and then Mercer in back-to-back games
- Tarleton's 13 first-half points were the second-fewest first-half points allowed by Baylor in the Big 12 era. Arkansas Pine Bluff scored 12 against the Bears on 12/21/2020
- VJ Edgecombe established a career high in points for the fourth-straight game with 17 points
- Jalen Celestine scored 20 points on 6-of-9 shooting, one off his career-high of 21 points

A FUN ONE FOR THE HOME FANS

- Baylor eclipsed the 100-point mark for the 31st time in the Drew Era with a 104-67 win over Sam Houston
- BU had seven players score in double figures for the first time since 2013 against Long Beach State
- Baylor's 30 assists were its most since it had 30 against McNeese Nov. 23, 2022
- The Bears shot .586 from the field, it's best clip since shooting .672 against Mississippi Valley State in the final game at the Ferrell Center (12/22/23)
- Norchad Omier and VJ Edgecombe recorded double-doubles, the second Baylor duo in the last six games to accomplish that feat

BACK ON TRACK

- Baylor picked up its first win of the season with a 72-67 win over the Arkansas Razorbacks in the 4PT Dallas Duel, never trailing in the game
- Saturday was the first time since Jan. 1, 2022 (No. 8 lowa State) Baylor never trailed in a game against a ranked opponent
- Norchad Omier scored 15 points and pulled down 12 rebounds, for his career-first double-double at Baylor and the 69th of his career
- VJ Edgecombe established a new career high in points (11), rebounds (8) and assists (5)

A TOUGH NIGHT IN THE PNW

- BU dropped its season opener against No. 6 Gonzaga 101-63, the largest loss for BU since a 91-51 setback against Oklahoma in 2007.
- The loss marked just the fourth time in the Drew Era the Bears have allowed 100 point in regulation, and the 38-point loss was Baylor's worst since a 91-51 setback against Oklahoma in January of 2007
- Norchad Omier led the way for BU scoring 15 points and grabbing nine rebounds, the first Baylor player with at least 15 pts and 9 rebs. in their debut since MaCio Teague has 18 pts and 10 rebs against UCA in 2019 season
- With his 12 pts and 6 assist on Monday, **Robert Wright** became the first freshman in the **Drew** era with 10+ points and 6+ assists in their debut, and the first Baylor player since **Manu Lecomte** in 2016 with those numbers in a Baylor debut.

TWELVE CONSECUTIVE POSTSEASON BERTHS

- Baylor is on a school-record streak of 12-consecutive postseason berths and has appeared in 15 of the last 16
 postseasons. BU made seven postseason appearances in the program's 97 seasons prior to the Scott Drew era.
- Baylor is 1 of 7 teams to appear in every postseason since 2012, joining Gonzaga, Kansas, Michigan State, Oregon, Saint Mary's and Virginia.
- BU earned NCAA bids in 2012, 2014, 2015, 2016, 2017, 2019, 2021, 2022, 2023 and 2024 and NIT bids in 2013 and 2018.
- Baylor has appeared in 14 of 15 postseasons since 2008. Prior to that, Baylor's only postseason berths were in 1946 (NCAA), 1948 (NCAA), 1950 (NCAA), 1987 (NIT), 1988 (NCAA), 1990 (NIT) and 2001 (NIT).

FOUR-STRAIGHT TOP-THREE SEEDS

- Baylor earned its third-straight top-three seed for a fourth-straight NCAA Tournament becoming the only team to
 accomplish that.
- 2024 marks the fifth time BU has earned a No. 3 seed after also doing it in 2010, 2012, 2015, 2017 and 2023.
- Baylor has earned a top-3 seed in 8 of the last 14 NCAA Tournaments.
- BU is 17-7 in NCAAT games as the higher seed, but 2021 was the first time as a higher seed after the Sweet 16.
- BU is 3-5 in NCAAT games as the lower/same seed, though four of those five losses were to top-2 seeds.

A TOP-25 STAPLE

- BU has now been ranked in 100 of the last 102 AP Polls.
- BU had it's 36-poll stretch in the AP Top-25 come to an end on Dec. 9, the streak was the eighth-longest active streak in the country and the fourth-longest in the Big 12 Conference. (Houston 90, Kansas 69).
- Ranked No. 8 to start the year, The Bears have now been ranked in the top-10 for a sixth-straight year, one of
 just four programs (Duke, Gonzaga and Kansas) to accomplish that feat.
- BU spent a school-record 54 weeks in the AP Top-10 from Dec. 16, 2019-Dec. 5, 2022.
- Baylor set a school-record streak of 65-straight weeks ranked in the AP Top 25 (previous record was 25). The streak lasted from Nov. 5, 2019 to Jan 9, 2023 (1,161 Days).

THE BIG 12'S MOST WINS IN CONFERENCE CHALLENGES

Baylor is 14-5 in conference challenges – 8-2 in Big 12/SEC Challenge, 3-1 in Big 12/Pac-12, 3-2 in Big 12/Big East.
Baylor's 14-5 record in conference challenges (Big 12-Big East, Big 12/SEC, Big 12/Pac-12) is best in the Big 12, followed by Kansas at 12-8, OSU at 11-8, Iowa State at 11-8, Texas Tech at 11-9, OU at 10-9, Texas at 8-9, TCU at 8-7, K-State at 7-11 and WVU at 5-10.

SUCCESS IN TOURNAMENTS

- Baylor is 43-14 in regular-season tournaments during the Drew era, including titles in 4 of the last 6 tournaments.
- BU is 30-6 in its 11 regular-season tournaments since 2013-14, going 3-1, 3-1, 3-1, 4-0, 4-0, 3-1, 3-0, 3-0, 1-1, 2-0 and 1-1
- BU advanced to championship games in the 2007 Paradise Jam (won), 2008 76 Classic (lost), 2011 Las Vegas Classic (won), 2013 Maui Invitational (lost), 2014 Las Vegas Invitational (lost), 2016 Battle 4 Atlantis (won), 2017 Hall of Fame Classic (won), 2019 Myrtle Beach Invitational (won), 2021 Battle 4 Atlantis (won), the 2023 Preseason NIT (won) and the Baha Mar Bahamas Championship (Lost)
- Baylor has won seven regular-season tournament titles under Drew 2023 NIT Season Tip-Off, 2021 Battle 4 Atlantis, 2019 Myrtle Beach Invitational, 2017 Hall of Fame Classic, 2016 Battle 4 Atlantis, 2011 Las Vegas Classic and 2007 Paradise Jam.

VJ EDGECOMBE

2024-25 HONORS

Preseason Big 12 Freshman of the Year Jerry West Award Watch List Naismith Trophy Watch List Wooden Award Preseason Top-50 Sporting News All-America Third Team Lute Olson Award Early Season Watch List

NORCHAD OMIER

Preseason All-Big 12 Second Team NABC Player of the Year Watch List Naismith Trophy Player of the Year Watch List Karl Malone Award Watch List Wooden Award Preseason Top-50 Lute Olson Award Early Season Watch List Big 12 Player of the Week (11/25)

JEREMY ROACH

Big 12 co-Newcomer of the Year Preseason All-Big 12 Second Team Bob Cousy Award Watch list Naismith Trophy Award Watch List Wooden Award Preseason Top-50 Lute Olson Award Early Season Watch List

ADJ. POINTS PER POSSESSION

GAME	BAYLOR	OPPONENT
at Gonzaga	0.90	1.44
vs. Arkansas	1.11	1.03
SAM HOUSTON STATE	1.42	0.92
TARLETON	1.46	0.58
vs. St. Johns	1.10	1.09
vs. Tennessee	1.02	1.26
NEW ORLEANS	1.42	0.94
at UConn	1.20	1.27
ACU	1.33	0.86
NORFOLK STATE	_	_
ARLINGTON BAPTIST	_	_
UTAH	_	-
at Iowa State	_	_
CINCINNATI	-	-
at Arizona State	-	-
at Arizona	-	-
TCU	_	-
KANSAS STATE	-	-
at Utah	-	-
at BYU	-	-
KANSAS	-	-
at Texas Tech	-	-
UCF	-	-
at Houston WEST VIRGINIA	-	-
ARIZONA	_	_
at Colorado	_	_
at Cincinnati	_	_
OKLAHOMA STATE	_	_
at TCU	_	-
HOUSTON	_	_
	_	_

KENPOM RANKIN	GS (2024-25 SE	ASON)
CATEGORY	NATIONAL	BIG 12
Team Rankings – +21.81	17th	4th
Adj. Offensive Eff. – 121.9	7th	2nd
Adj. Defensive Eff. – 100.1	76th	14th

LARGEST	LEADS	8		ITS	
	W/L		FTIME	LARGEST	LARGEST
	SCORE	MA	RGIN	LEAD	DEFICIT
at No. 6 Gonzaga	L,63-101	-19	30-49	+1	-38
vs. No. 16 Arkansas	W,72-67	+9	42-33	+11	_
SAM HOUSTON	W,104-67	+17	54-37	+40	_
TARLETON	W,104-41	+43	56-13	+63	_
vs. St. John's	W, 99-98	-14	30-44	+5	-18
vs. Tennessee	L, 62-77	-27	20-47	_	-28
NEW ORLEANS	W, 90-61	+27	50-23	+41	-
at UCONN	L, 72-76	+1	37-36	+11	-7
ACU	W, 88-57	+24	46-22	+38	-
NORFOLK ST.	-	-	-	-	-
ARLINGTON BAPTIST	_	-	_	-	-
at Iowa State	-	-	_	-	-
CINCINNATI	-	-	_	-	-
at Arizona St.	_	-	_	-	_
at Alizolia St.	_	_	_	-	_
at Arizona	_	_	_	_	_
TCU	_	_	_	_	_
KANSAS STATE	_	_	_	_	_
at Utah	_	_	_	_	_
at BYU	_	-	_	-	-
KANSAS	-	-	-	-	-
at Texas Tech	-	-	-	-	-
UCF	-	-	-	-	-
at Houston	-	-	-	-	-
WEST VIRGINIA	-	-	-	-	-
ARIZONA					
at Colorado	_	-	_	-	_
at Colorado at Cincinnati	_	_	_	_	_
OKLAHOMA ST.	_	_	_	_	_
at TCU	_	_	_	_	_
	_				
HOUSTON	_	_	_	_	_

GAME TRENDS

UA			TIME	TIME	TIME
		W/L	TIME	TIME	TIME
at Car		SCORE	LEADING	TRAILING	TIED
at Gon vs. Arl		L, 63-101 W, 72-67	0:53 38:07	38:07 0:00	1:00 1:52
	ansas Iouston	W, 72-67 W, 104-67		0:00	0:10
TARLE		W, 104-67 W, 104-41	39:50 38:57	0:00	1:03
	John's	W, 104-41 W, 99-98	38:57	40:40	3:22
vs. ət.	JUIIIIS	W, 99-90	5.59	40.40	3.22
vs. Tei	inessee	L, 62-77	0:00	39:51	0:09
NEW 0	RLEANS	W, 91-60	39:35	0:00	0:25
at UCC	NN	L, 72-76	17:46	18:42	3:32
ACU		W, 88-57	39:32	0:00	0:28
NORFO	ILK St.	-	-	-	-
ARLING	TON BAPTIS	ат —	_	_	_
UTAH			_	_	_
	a State	_	_	_	_
CINCIN	INATI	_	_	_	_
at Ariz	ona St.	-	-	-	-
at Ariz	0.02	_	_	_	_
TCU	Ulla	_	_	_	_
KANS	IS ST	_	_	_	_
at Utal		_	_	_	_
at BYU		_	_	_	_
KANS					
	as Tech	_	_	-	-
UCF	as recii	_	_	_	-
at Hou	oton	_	_	_	-
	VIRGINIA	_	_	-	_
WEST	VIIIGINIA	_	_	_	_
ARIZOI		-	-	-	_
at Colo		_	-	-	-
at Cinc		_	_	_	-
	IOMA ST.	-	-	-	-
at TCU		-	-	-	_
HOUST	ron	-	-	-	-
TOTAL			218:39 (59.1%)	137:20 (37.1%)	11:51 (3.2%)

RANKED IN EVERY AP TOP 25 SPOT IN LAST SEVEN YEARS

• Baylor has been ranked in every AP Top 25 spot at some point in the last seven years (since March 2, 2015).

• The Bears were ranked in every AP Top 10 spot at some point over the last three seasons (since Dec. 6, 2021).

RANK - LAST TIME	RANK · LAST TIME
No. 1 – Jan. 10, 2022	No. 14 – March 18, 2024
No. 2 – Dec. 6, 2021	No. 15 – Dec. 2, 2024
No. 3 – March 7, 2022	No. 16 – Oct. 21, 2019
No. 4 – March 14, 2022	No. 17 – Nov. 25, 2024
No. 5 – Nov. 14, 2022	No. 18 – Jan. 19, 2024
No. 6 – Dec. 11, 2023	No. 19 – Nov. 29, 2019
No. 7 – Feb. 27, 2023	No. 20 – Oct. 16, 2023
No. 8 – Oct. 14, 2024	No. 21 – Jan. 16, 2023
No. 9 – Jan. 15, 2024	No. 22 – Nov. 20, 2017
No. 10 – Dec. 19, 2023	No. 23 – Dec. 4, 2017
No. 11 – March 4, 2024	No. 24 – Nov. 18, 2019
No. 12 – Feb. 12, 2024	No. 25 – Nov. 13, 2017
No. 13 – Nov. 19, 2024	

SCOTT DREW COACHING TREE

- Five current Division I head coaches took their first DI head coaching jobs after stints on Scott Drew's BU staff.
- Jerome Tang is in his third year as head coach at Kansas State. He was a member of Drew's original Baylor staff in 2003-04 and spent 19 years with Drew.
- Grant McCasland is in his second season as head coach at Texas Tech. He spent five years as a Baylor assistant before taking over as Arkansas State head coach for one season in 2016-17.
- Matthew Driscoll is in his 16th season as head coach at North Florida after six seasons as a Baylor assistant.
- Paul Mills is in his second season as head coach at Wichita State. He was a member of Drew's original Baylor staff in 2003-04 and spent 14 years with Drew, the final eight as an assistant coach.
- John Jakus is set to begin his first season at Florida Atlantic after seven seasons on the Baylor bench as an
 assistant, also sereving as a graduate assistant for Drew from 2012-14.
- All four former assistants have led their teams to NCAA Tournaments Driscoll led UNF to the 2015 NCAA
- Tournament, while McCasland took UNT to the 2021 Second Round and Mills took ORU to the 2021 Sweet 16.
- Additionally, McCasland led North Texas to the NIT Championship in 2023, prior to leaving for Texas Tech.
- Drew is 1-4 all time when facing a former assistant as a head coach.

PROTECTING HALFTIME LEADS

- Baylor is 134-16 when leading at halftime since the start of 2017-18.
- Baylor has won 90% of its games (250-29) when leading at the half in the last 14 seasons ... 5-1 in 2024-25, 19-2 in 2023-24, 19-5 in 2022-23 20-3 in 2021-22, 24-0 in 2020-21, 21-2 in 2019-20, 15-3 in 2018-19, 15-0 in 2017-18, 18-3 in 2016-17, 18-2 in 2015-16, 21-7 in 2014-15, 18-2 in 2013-14, 17-1 in 2012-13 and 26-1 in 2011-12.
- BU has won 42% of games in which it's been tied or trailing at the half since 2011-12, going 71-97 in those.

THIRD-MOST WINS AMONG BIG 12 TEAMS IN LAST 14 YEARS

- Baylor's 325-131 record since 2011-12 trails only Kansas (362-97) and Arizona (347-110) among Big 12 teams.
- Houston (320-126) is fourth, Cincinnati (310-135) is fifth, BYU (305-144) is sixth, Colorado (280-171) is seventh, lowa State (272-171) is eighth, West Virginia (258-186) is ninth, Kansas State (257-185) is 10th, Texas Tech (250-186) is 11th, Utah (239-190) is 12th, UCF (233-181) is 13th, Arizona State (234-194) is 14th, Oklahoma St. (233-198) is 15th and TCU (233-207) is 16th.
- Baylor has averaged 24.5 wins per season over the last 13 seasons since 2011-12.

NON-CONFERENCE HIGHLIGHTS

- Baylor is 15-4 against the Big East during the Drew era.
- The Bears are 21-12 against the SEC during the Drew era, including 16-8 since 2012-13.
- Drew is 6-6 against the ACC since BU's first year without scholarship restrictions in 2007-08.

POINT GUARDS THRIVE IN DREW'S SYSTEM

- Thirteen of Baylor's 14 starting point guards during the Scott Drew era have earned All-Big 12 recognition.
- Baylor's starting point guard has earned All-Big 12 recognition in 17 of 18 seasons since 2004-05.
- Adam Flagler (2023), James Akinjo (2022), Jared Butler (2019, 2020, 2021), Davion Mitchell (2020, 2021), Makai Mason (2019), Manu Lecomte (2017, 2018), Lester Medford (2016), Kenny Chery (2014, 2015), Pierre Jackson (2012, 2013), Tweety Carter (2010), Curtis Jerrells (2007, 2008, 2009) and Aaron Bruce (2005, 2006, 2007) have earned All-Big 12 recognition.

58 PRO PLAYERS IN DREW ERA

- In Scott Drew's 21 years at Baylor, 58 of his players have gone on to professional careers.
- Ten Bears are currently on NBA rosters (Including two-way contracts)
 Jalen Bridges (Suns), Jared Butler (Wizards), Adam Flagler (Thunder), Keyonte George (Jazz), Yves Missi (Pelicans), Davion Mitchell (Raptors), Royce O'Neale (Suns), Taurean Prince (Bucks), Jeremy Sochan (Spurs) and Ja'Kobe Walter (Raptors).
- In addition to the ten current NBA players, ten more of Drew's former players have played in the NBA (most recent team) - Quincy Acy (Raptors), Kendall Brow (Pacers), Freddie Gillespie (Raptors), Pierre Jackson (Mavs), Cory Jefferson (Suns), Perry Jones III (Thunder), Quincy Miller (Kings), Johnathan Motley (Clippers), Ekpe Udoh (Jazz) and Ish Wainright (Portland)
- Sochan (2023 & 24) and George (2024) have each participated in the Rising Stars Challenge in each of the last two seasons, Baylor's first two All-Star Weekend particpants.

BAYLOR BASKETBALL ON THE RADIO

· Baylor basketball is aired live via the Baylor Sports Media Network from Playfly on ESPN Central Texas and Flagship station 1660AM/92.3 FM ESPN Radio (KRZI) in Waco and worldwide on Sirius/XM Radio.

 Games are broadcast by the "Voice of the Bears" John Morris, who was named NSMA 2019 Texas co-Sportscaster of the Year on Jan. 13, 2020, and Baylor Hall of Famer Pat Nunley.

• In early November, Morris was awarded the 2024 Chris Schenkel Award by the National Football Foundation

 First presented in 1996, the award recognizes individuals who have had long, distinguished careers broadcasting college football with direct ties to a specific university or platform

Morris is in his 41st year doing BU broadcasts (30th full-time), and Nunley is in his 44th season as analyst.

 A year after his Baylor Hall of Fame indiction. Nunley was honored by the Baylor Chamber of Commerce with the Frank Fallon Award prior to the season.

• The award, named for Nunley's longtime broadcast partner, Frank Fallon, is presented annually to someone who has made a significant impact on basketball in McLennan County.

- At 30 years together, Morris and Nunley rank in the top-5 of the longest radio duo's in men's college basketball
- All of Baylor's games can be heard live on the Internet at https://www.centexsportsfan.com.

OFFENSIVE REBOUNDING A BAYLOR STAPLE

• Baylor ranks 12th in the nation in offensive rebounding percentage (39.2%)

- BU has ranked top-13 nationally in offensive rebounding percentage in nine of the last 11 seasons since 2013-14, including six times ranked in the nation's top-5. The Bears only cracked the top-20 once in Drew's first 10 years.
- Baylor finished ranked No. 24 nationally in 2023-24, No. 22 nationally in 2022-23, No. 13 nationally in 2021-22, No. 5 nationally in 2020-21, No. 8 in 2019-20, No. 2 in 2018-19, No. 9 in 2017-18, No. 3 in 2016-17, No. 4 in 2015-16, No. 1 in 2014-15 and No. 3 in 2013-14. Prior to that streak, BU's best rank was No. 16 in 2011-12.

BREAKTHROUGH IN BIG 12

- BU is 171-111 in Big 12 play in 14 seasons since 2010 after going 59-149 in the league's first 13 seasons.
- BU is 188-131 in Big 12 play in 16 seasons since 2008 after going 45-131 in the league's first 11 seasons.
- Baylor is 64-52 in Big 12 road games since 2012, second-best in the league behind only Kansas (70-46).
- BU has won 8+ Big 12 games in 13-straight seasons after winning 8+ just 3 times in the league's first 15 years.
- BU has double-digit Big 12 wins in six-straight seasons, 8 of the last 9 years and 10 of the last 14 seasons. BU didn't reach double-digit Big 12 wins in any of its first 13 years in the league before reaching 10+ for the first time in 2010.

DREW IS THIRD BIG 12 COACH TO REACH 150 CONFERENCE WINS

• Scott Drew joined Rick Barnes and Bill Self as the only coaches to reach 150 Big 12 wins on March 4, 2021 vs. OSU.

• Drew needed 136 games over 2,940 days for his first 50 Big 12 wins (50-86), 88 games over 1,821 days for his next 50 Big 12 wins (50-38) and only 77 games over 1,493 days for his next 50 Big 12 wins (50-27).

IMPRESSIVE NON-CONFERENCE NUMBERS AT HOME

- Baylor is 92-4 in its last 94 non-conference home games dating back to Dec. 12, 2012.
- Baylor is 156-16 in non-conference home games in the **Drew era**, including 125-8 since 2007-08.
- Baylor is 73-8 in home games against unranked opponents (including Big 12 play) since 2016.

GRADUATING 91 PERCENT OF SENIORS

- Since Scott Drew took over the Baylor Basketball program in 2003, 40 of 44 scholarship players who have played their final years of collegiate eligibility under Drew have graduated from Baylor.
- Players recruited by Drew to graduate at Baylor: Tim Bush, Patrick Fields, Aaron Bruce, Mamadou Diene, Delbert Simpson, Curtis Jerrells, Henry Dugat, Kevin Rogers, Tweety Carter, Josh Lomers, Ekpe Udoh, Fred Ellis, Quincy Acy, Anthony Jones, J'mison Morgan, A.J. Walton, Cory Jefferson, Brady Heslip, Gary Franklin, Kenny Chery, Royce O'Neale, Lester Medford, Rico Gathers, Taurean Prince, Al Freeman, Johnathan Motley, Ishmail Wainright, Manu Lecomte, Jo Lual-Acuil Jr., Nuni Omot, Jake Lindsey, King McClure, Freddie Gillespie, Devonte Bandoo, MaCio Teague, Jared Butler, Mark Vital, Flo Thamba, Matthew Mayer and Adam Flagler.

GAME 10 - NORFOLK STATE

DOUBLE-FIGU	RE GAM	ES
POINTS	24-25	CAREER
Norchad Omier	8	106 (8 at BU)
Jeremy Roach	5	80 (5 at BU)
Davidson Hubbard	0	64 (0 at BU)
Jayden Nunn	6	47 (22 at BU)
Langston Love	2	26
Jalen Celestine	3	22 (3 at BU)
Josh Ojianwuna	4	9
Robert Wright	7	7
VJ Edgecombe	6	6
REBOUNDS	24-25	CAREER
Norchad Omier	5	83 (5 at BU)
Davidson Hubbard	0	24 (0 at BU)
Josh Ojianwuna	1	3
Langston Love	0	1
VJ Edgecombe	1	1
ASSISTS	24-25	CAREER
Jeremy Roach	0	1 (O at BU)
DOUBLE-DOUBLES	24-25	CAREER
Norchad Omier	5	73 (5 at BU)
Davidson Hubbard	0	21 (O at BU)
Jeremy Roach	0	1 (0 at BU)
Josh Ojianwuna	0	1
Langston Love	0	1
VJ Edgecombe	1	1
20+ POINTS	24-25	CAREER
Norchad Omier	2	32 (2 at BU)
Davidson Hubbard	0	16 (0 at BU)
Jeremy Roach	1	13 (1 at BU)
Jayden Nunn	1	8 (4 at BU)
Langston Love	0	4
Jalen Celestine	1	3 (0 at BU)
VJ Edgecombe	1	1
Robert Wright	1	1

PARTICIPATION

CAREER STARTS

- 126 Norchad Omier (9 at BU)
- 116 Jeremy Roach (8 at BU)
- 108 Jayden Nunn (44 at BU)
- 82 Davidson Hubbard (0 at BU)
- 45 Jalen Celestine (0 at BU)
- 10 Josh Ojianwuna
- 8 VJ Edgecombe
- 3 Langston Love

1

Robert Wright

CAREER GAMES PLAYED (NCAA)

- 138 Jeremy Roach (8 at BU)
- 129 Norchad Omier (9 at BU)
- 110 Jayden Nunn (44 at BU)
- 97 Davidson Hubbard (5 at BU)
- 89 Jalen Celestine (9 at BU)
- 73 Josh Ojianwuna
- 59 Langston Love
- 9 **Robert Wright**
- 8 VJ Edgecombe
- 6 Jason Asemota
- 5 Omar Adegbola 5
 - Marino Dubravcic

SPECIALTY STATISTICS [PP - Paint; POT - Turnovers; 2nd - Second chance; BP - Bench]

	BAYLOR-C			DI - Denong
OPPONENT	PP	POT	2ND	BP
at Gonzaga	36-48	9-17	8-17	19-42
vs. Arkansas	38-28	10-10	11-10	13-8
SAM HOUSTON	52-24	17-15	18-4	31-17
TARLETON	28-14	46-10	16-0	47-19
vs. St. John's	36-34	12-18	22-8	31-30
vs. Tennessee	34-24	20-13	12-15	7-30
NEW ORLEANS	36-20	22-6	14-11	35-17
at UCONN	40-24	12-21	14-11	22-20
ACU	50-28	18-11	14-12	20-13
NORFOLK ST.	-	-	-	-
ARLINGTON BAPTIST	_	_	_	_
UTAH	_	_	_	_
at Iowa State	_	_	_	_
CINCINNATI	_	-	-	-
at Arizona St.	-	-	-	-
at Arizona	_	_	_	_
TCU	_	_	_	-
KANSAS STATE	_	-	-	_
at Utah	-	-	-	-
at BYU	-	-	-	_
KANSAS	_	_	_	_
at Texas Tech	_	-	-	_
UCF	-	-	-	-
at Houston	_	-	-	-
WEST VIRGINIA	-	-	-	-
ARIZONA	_	_	_	_
at Colorado	-	-	-	_
at Cincinnati	-	-	-	-
OKLAHOMA ST.	_	-	-	_
at TCU	-	-	-	-
HOUSTON	-	-	-	-
BAYLOR TOTAL Baylor Average	350 38.9	166 18.4	129 14.3	226 25.1
, ,				
OPP TOTAL	244	121	88	196
Opp Average	27.1	13.4	9.8	21.8

BEST IN TEXAS

• Baylor is 87-25 against in-state opponents since the start of the 2011-12 season, and the Bears have advanced deeper into postseason play than any of Texas' 23 Division I teams in five of the last ten seasons.

BU is a combined 101-29 against Lone Star State teams over the last 16 seasons after going 10-27 against in-state teams in Scott Drew's first six seasons at Baylor (3-0 in 2024-25, 3-3 in 2023-24, 5-2 in 2022-23, 5-2 in 2021-22, 6-0 in 2020-21, 6-1 in 2019-20, 4-5 in 2018-19, 6-3 in 2017-18, 7-1 in 2016-17, 9-3 in 2015-16, 10-1 in 2014-15, 6-3 in 2013-14, 7-1 in 2012-13, 10-0 in 2011-12, 5-3 in 2010-11 and 9-1 in 2009-10).
Additionally, 13 of the 36 NBA Draft picks from Texas colleges since 2012 have come from Baylor. Texas (seven),

Houston (five), SMU (three), Texas Tech (three), Texas A&M (two), North Texas (one), TCU (one) and UT Arlington (one) have also had players selected in the last 13 NBA Drafts.

FEELING FINE AT FOSTER

- Baylor and the City of Waco have partnered on a \$700 million riverfront development project, headlined by the \$212 million Foster Pavilion, the home of Baylor's national champion basketball programs.
- The Allison Development Centers for both basketball programs are included in the 245k square foot Foster Pavilion
 project were completed in the summer of 2024.
- Foster Pavilion (capacity 7,500) is located along the Brazos River on the opposite side of I-35 from McLane Stadium.
- BU MBB beat Cornell 98-79 in the first game at Foster Pavilion, while the BU women's team beat TCU 71-50 the following night in their first game in the new building.

BIG 12 BOASTS SOME OF THE BEST

- The new-look Big 12 is first conference to have 5 of the top 10 teams in the preseason AP Poll. In total, six Big 12 teams were ranked in the preseason top 25, which is the most in conference history.
- The league has led the way with four-straight years leding all conferences in average Net Rating
- The Big 12 has also led the nation in Conference RPI in each of the last four seasons and 9 of the last 11 seasons
- The conference had a Big 12 record eight teams make the NCAA Tournament last season

RUN TRACKER		
GAME	BAYLOR	OPPONENT
at Gonzaga	8-0	10-0
vs. Arkansas	6-0	9-0
Sam Houston State	9-0	5-0
Tarleton	19-0	7-0
vs. St. John's	6-0	8-0
vs. Tennessee	5-0	9-0
New Orleans	11-0	8-0
at UCONN	10-0	9-0
ACU	10-0	7-0
Norfolk State	-	-
Arlington Baptist	-	-
Utah	-	_
at Iowa State	_	-
Cincinnati	_	_
at Arizona St.	-	-
at Arizona	-	-
TCU	_	_
Kansas State at Utah	_	_
	_	_
at BYU	-	-
Kansas	-	-
at Texas Tech UCF	_	_
at Houston	_	_
	_	_
West Virginia	-	-
Arizona	_	_
at Colorado	-	_
at Cincinnati	-	-
Oklahoma St.	-	-
at TCU	-	-
Houston	-	-

DUNKS

- BAYLOR 26, OPPONENT 23

 11
 Josh Ojianwuna

 9
 VJ Edgecombe

 5
 Norchad Omier

 1
 Jason Asemota



5 – JASON ASEMOTA F • 6-8 • 205 • FR. • HS LYNN, MASS. (HILLCREST PREP)

SEASON/CAREER HIGHS

 $\begin{array}{l} \mbox{Points:} & - 8 \ \mbox{vs. Tarleton (11/17/24)} \\ \mbox{FG:} & - 3 \ \mbox{vs. Tarleton (11/17/24)} \\ \mbox{FG:} & - 5 \ \mbox{vs. Tarleton (11/17/24)} \\ \mbox{FG:} & - 1 \ \mbox{vs. Sam Houston (11/12/24)} \\ \mbox{SFG:} & - 3 \ \mbox{vs. Tarleton (11/17/24)} \\ \mbox{FF:} & - 1 \ \mbox{td. Gonzaga (11/4/24)}, \ \mbox{vs. Tarleton (11/17/24)} \\ \mbox{FT:} & - 4 \ \mbox{vs. Tarleton (11/17/24)} \\ \mbox{Rebounds:} & - 3 \ \mbox{vs. Tarleton (11/17/24)} \\ \mbox{Rebounds:} & - 3 \ \mbox{vs. Tarleton (11/17/24)} \\ \mbox{Assists:} & - \\ \mbox{Turnovers:} & - \\ \mbox{Blocks:} & - \\ \mbox{Steals:} & - 2 \ \mbox{vs. Tarleton (11/17/24)} \\ \mbox{Minutes Played:} & -12 \ \mbox{vs. Tarleton (11/17/24)} \\ \mbox{Minutes Played:} & -12 \ \mbox{vs. Tarleton (11/17/24)} \\ \mbox{Minutes Played:} & -12 \ \mbox{vs. Tarleton (11/17/24)} \\ \mbox{Minutes Played:} & -12 \ \mbox{vs. Tarleton (11/17/24)} \\ \end{tabular}$

MISCELLANEOUS

	24-25	BU RECORD
Double-Figure Points:	0	0-0
20+ Points:	0	0-0
5+ Assists:	0	0-0
Led team in Points:	0	0-0
Led team in Rebounds:	0	0-0
Led team in Assists:	0	0-0
Led team in Blocks:	0	0-0
Led team in Bench Points:	0	_

ASEMOTA NOTEBOOK

- Freshman from Lynn, Mass., by way of Hillcrest Prep in Phoenix, Ariz.
- Last name pronounced Ah-SUH-moat-uh
- A Five-star prospect by Rivals and 247Sports
- The 6-foot-8 forward was rated as the 29th-best player in the 2024 class by ESPN
- During his junior year, the versatile wing competed on the Overtime Elite circuit with Hillcrest, averaging 15.7 points, 7.5
- rebounds, 2.1 assists and 1.2 steals

• Attended the NBPA Top-100 camp in 2022 and 2023

2024-25 GAME-		N/I I	1										
ZUZ4-Z5 GAIVIE-	DATE	GS	MIN	FG	3FG	FT	OR-DR-TR	PF	Α	T	В	S	PTS
at Gonzaga	11/4	43	6	0-0	0.0	1.2	1.0.1	1	0	0	0	0	1
vs. Arkansas	11/9		2	0-1	0.0	0-0	0-0-0	0	0	n	0	0	0
SAM HOUSTON STATE	11/12		6	1-2	1-2	0-0	1-0-1	0	0	0	0	1	3
TARLETON	11/17		12	3-5	1-3	1-4	0-3-3	0	0	0	0	2	8
vs. St. Johns	11/21		12	0-0	1-5	1.4	DNP	0	0	0	0	2	0
vs. Tennnessee	11/22						DNP						
NEW ORLEANS	11/27						DNP						
at UCONN	12/4		0	0	0	0	0-0-0	0	0	0	0	0	0
ABILENE CHRISTIAN	12/9		5	1.2	0-1	0-0	1-1-2	1	0	0	0	0	4
NORFOLK STATE	12/11		_	-	_	0.0	1-1-2	_	0	U	0	0	4
ARLINGTON BAPTIST	12/11		_	_	_	-	_	_	_	_	_	_	_
UTAH	12/31		_	-	_	-	_	_	_	_	_	_	_
at Iowa State	1/4		_	_	-	-	_	_	_	_	_	_	_
CINCINNATI	1/4		-	_	_	_	_	_	_	_	_	_	_
at Arizona St.	1/11		_	_	_	-	_	_	_	_	_	_	_
at Arizona	1/14		_	-	_	_	_	_	_	_	_	_	-
TCU	1/19		_	_	_	_	_	_	_	_	_	_	_
KANSAS STATE	1/22								_	_	_	_	_
at Utah	1/22		-	_	_	_	-	_	_	_	_	_	_
at BYU	1/23		-		-	_	-	-	_	_	_	-	_
KANSAS	2/1		-	-	-	-	_	-	_	_	_	_	_
at Texas Tech	2/1		-	_	_	-	_	-	_	_	_	_	_
UCF			-	-	_	-	-	-	-	_	_	-	-
at Houston	2/8 2/10		_	-	_	-	_	_	-	-	_	-	_
WEST VIRGINIA			-	-	-	-	_	_	-	_	_	-	-
ARIZONA	2/15		_	-	_	_	_	_	_	_	_	_	_
	2/17		-	-	-	-	-	-	_	_	_	_	_
at Colorado	2/22		-	-	_	-	-	-	-	-	-	-	-
at Cincinnati	2/25		-	-	-	-	_	-	-	-	-	-	-
OKLAHOMA STATE	3/1		-	-	-	-	-	-	-	-	-	-	-
at TCU	3/4		-	-	-	-	-	-	-	-	-	-	-
HOUSTON	3/8		-	-	-	-	-	_	-	_	-	-	-

ASEMO [®]	TA, Jas	son																		
				Field G	ioals	3-Poir	nt	F-Thr	ows	I	Rebo	unds	5						Sco	oring
SEASON	TEAM	GP-GS	MIN/AVG	FG-FGA	FG%	3FG-3FGA	3FG%	FT-FTA	FT%	OFF	DEF	тот	AVG	PF-FO	Α	то	BLK	STL	PTS	AVG
2024-25	Baylor	6-0	31/5.2	5-10	.500	2-6	.333	2-6	.333	3	4	7	1.2	2-0	0	0	0	3	14	2.3
тот	AL	6-0	31/5.2	5-10	.500	2-6	.333	2-6	.333	3	4	7	1.2	2-0	0	0	0	3	14	2.3



32 – JALEN CELESTINE F • 6-7 • 216 • GR. • TR AJAX, ONTARIO (LONG ISLAND LUTHERAN / CALIFORNIA)

SEASON HIGHS

Points: – 20 vs. Tarleton (11/17/24)
FG: – 6 vs. Tarleton (11/17/24)
FGA: – 9 vs. Tarleton (11/17/24)
3FG: – 4 vs. Tarleton (11/17/24), vs. St. John's (11/21/24)
3FGA: – 7 vs. Sam Houston (11/12/24), vs. Tarleton (11/17/24)
FT: - 4 vs. Tarleton (11/17/24)
FTA: – 4 vs. Tarleton (11/17/24)
Rebounds: - 5 vs. Arkansas (11/9/24); vs. ACU (12/9/24)
Assists: – 2, three times; last at UCONN (12/4/24)
Turnovers: – 1 vs. Sam Houston (11/12/24)
Blocks: – 2 vs. New Orleans (11/27/24)
Steals: - 1; three times; last vs. Tennessee (11/22/24)
Minutes Played: - 31 vs. Arkansas (11/9/24) vs. St. John's (11/21/24)

CAREER HIGHS

Points: – 21 vs. St. Thomas (Minn.) (11/6/23)
FG: - 7; vs. Washington St. (2/5/22) and St. Thomas (Minn.) (11/6/23)
FGA: - 12; at Arizona St. (3/3/23) and vs. Stanford (2/26/22)
3FG: - 4 Four times; last vs. St. John's (11/21/24)
3FGA: - 9 vs. UCLA (2/10/24), vs. Stanford (3/13/24)
FT: – 4; four times; last vs. Tarleton (11/17/24)
FTA: - 6 vs. St. Thomas (Minn.) 11/06/23
Rebounds: – 9 vs. Washington St. 01/20/24
Assists: – 4 at Arizona St. (1/28/21)
Turnovers: - 3, three times, last vs. USC (2/7/24)
Blocks: – 2 three times; last vs. New Orleans (11/27/24)
Steals: -5 at Colorado (2/28/24)
Minutes Played: - 37 vs. USC (2/7/24)

MISCELLANEOUS

	24-25	BU RECORD
Double-Figure Points:	2	2-0
20+ Points:	1	1-0
5+ Assists:	0	0-0
Led team in Points:	1	1-0
Led team in Rebounds:	0	0-0
Led team in Assists:	0	0-0
Led team in Blocks:	1	1-0
Led team in Steals:	0	0-0
Led team in Bench Points:	2	2-0

CELEST	INE, Jal	en																		
	Field Goals 3-Point F-Throws Rebounds											Sco	ring							
SEASON	TEAM	GP-GS	MIN/AVG	FG-FGA	FG%	3FG-3FGA	3FG%	FT-FTA	FT%	OFF	DEF	тот	AVG	PF-FO	Α	то	BLK	STL	PTS	AVG
2020-21	Cal	22-6	282/12.8	21-51	.412	12-29	.414	8-10	.800	13	25	38	1.7	33-1	13	14	3	6	62	2.8
2021-22	Cal	31-16	775/25.0	89-214	.416	30-88	.341	25-31	.806	24	72	96	3.1	74-2	28	32	4	16	233	7.5
2023-24	Cal	27-23	725/26.9	79-175	.451	48-109	.440	28-39	.718	12	75	87	3.2	66-1	23	21	6	20	234	8.7
2024-25	Baylor	9-0	216/24.0	23-56	.411	18-44	.409	6-6	1.000	9	13	22	2.4	27-2	7	3	4	4	70	7.8
TOTAL FO	OR Baylor	9-0	216/24.0	23-56	.411	18-44	.409	6-6	1.000	9	13	22	2.4	27-2	7	3	4	4	70	7.8
ТО	TAL	89-45	1998/22.4	212-496	.427	108-270	.400	67-86	.779	58	185	243	2.7	200-6	71	70	17	46	599	6.7

- Graduate Transfer from Cal, where he earned a degree in legal studies
- Shot 44% from three point range last year at Cal, which led all players with at least 100 attempts
- Became Baylor's first 20-point scorer this season with 20 on 6-of-9 shooting against Tarleton (11/17/24)
 - Made a career-high four three pointers against UCLA (2/10/24) and Stanford (3/7/24)
 - Scored Cal's final eight points, including the game-winning 3-pointer with five seconds left in an 82-80 road win at Washington (2/17/24)
 - Notched a career high 21-points on 7-of-10 shooting in the season-opener against St. Thomas (11/6/23), 607 days after recover-

 - Ing from a knee injury suffered in 2022.
 Missed the entierty of the 2022-23 season with a knee injury
 Attended Long Island Lutheran, the same high school as freshman teammate, VJ Edgecombe
 - Named to the New York State Sportswriters Association All-State Team
 - Played AAU ball with the NY Jayhawks and Nike UPlay Canada on the EYBL circuit, averaging 16 points, 6 rebounds and 3

assists in the summer of 2019

2024-25 GAME	-BY-G/	AME											
OPPONENT	DATE	GS	MIN	FG	3FG	FT	OR-DR-TR	PF	Α	Т	В	S	PTS
at Gonzaga	11/4		23	2-5	2-5	0-0	1-0-1	4	0	0	0	0	6
vs. Arkansas	11/9		31	1-6	1-5	0-0	2-3-5	2	2	0	0	1	3
SAM HOUSTON STATE	11/12		20	4-11	2-7	0-0	2-2-4	2	2	1	0	0	10
TARLETON	11/17		22	6-9	4-7	4-4	0-1-1	2	0	0	0	1	20
vs. St. Johns	11/21		31	4-7	4-5	2-2	2-0-2	5	0	1	0	0	14
vs. Tennessee	11/22		25	1-7	1-5	0-0	1-1-2	2	0	0	0	1	3
NEW ORLEANS	11/27		22	2-4	2-4	0-0	0-1-1	2	0	0	2	0	6
at UCONN	12/4		16	0-3	0-3	0-0	0-1-1	5	2	1	0	0	0
ABILENE CHRISTIAN	12/9		26	3-4	2-3	0-0	1-4-5	3	1	0	0	0	8
NORFOLK STATE	12/11		_	_	_	_	_	_	_	_	_	_	_
ARLINGTON BAPTIST	12/27		_	_	_	_	_	_	_	_	_	_	_
UTAH	12/31		_	_	_	_	_	_	_	_	_	_	_
at Iowa State	1/4		-	_	_	-	_	-	-	_	_	-	_
CINCINNATI	1/7		-	_	_	-	_	-	-	_	_	-	_
at Arizona St.	1/11		-	_	-	-	_	_	-	_	_	_	_
at Arizona	1/14		-	_	_	-	_	-	-	_	_	_	_
TCU	1/19		-	_	-	-	_	_	-	_	_	_	-
KANSAS STATE	1/22		-	-	_	-	_	-	-	_	_	-	_
at Utah	1/25		-	_	-	-	_	_	-	_	_	_	_
at BYU	1/28		-	-	_	-	_	_	_	_	_	_	-
KANSAS	2/1		-	_	-	-	_	_	-	_	_	_	_
at Texas Tech	2/4		-	_	-	-	_	_	-	_	_	_	-
UCF	2/8		-	-	_	-	_	-	-	_	_	-	_
at Houston	2/10		-	-	_	-	_	_	_	_	_	_	_
WEST VIRGINIA	2/15		-	-	_	-	_	-	-	_	_	-	_
ARIZONA	2/17		-	-	_	-	_	_	_	_	_	_	_
at Colorado	2/22		-	_	-	-	_	_	-	_	_	_	-
at Cincinnati	2/25		-	-	_	-	_	_	_	_	_	_	_
OKLAHOMA STATE	3/1		-	_	_	-	-	-	-	_	_	_	-
at TCU	3/4		-	-	-	-	-	_	_	-	-	_	-
HOUSTON	3/8		-	-	-	-	-	_	_	-	-	_	-



22 — MARINO DUBRAVCIC F • 6-10 • 228 • FR. • HS SPLIT, CROATIA (OBRTNA TECHNICKA)

SEASON/CAREER HIGHS

Points: – 3 vs. Tarleton (11/17/24)
FG: - 1 vs. New Orleans (11/27/24)
FGA: — 1 vs. New Orleans (11/27/24)
3FG: —
3FGA: —
FT: – 3 vs. Tarleton (11/17/24)
FTA: – 4 vs. Tarleton (11/17/24)
Rebounds: – 2 vs. Tarleton (11/17/24)
Assists: –
Turnovers: – 2 vs. Sam Houston (11/12/24)
Blocks: –
Steals: –
Minutes Played: – 4 vs. Sam Houston (11/12/24), vs. Tarleton (11/17/24)

MISCELLANEOUS

	24-25	BU RECORD
Double-Figure Points:	_	_
Double-Figure Assists:	_	_
Double-Doubles:	_	_
20+ Points:	_	_
5+ Assists:	_	_
Led team in Points:	_	_
Led team in Rebounds:	_	_
Led team in Assists:	_	_
Led team in Blocks:	_	_
Led team in Bench Points:	_	_

DUBRAVCIC NOTEBOOK

• Freshman forward from Split, Croatia

• Scored his career-first bucket in the final minutes of the game against New Orleans (11/27/24)

• Has international experience including a solid showing at the FIBA U18 European Championship in 2022 where he averaged 6.7 points and 3.9 rebounds across seven games for Croatia

• His high-water mark in the event was a 12-point, eight-rebound performance against North Macedonia

2024-25 GAME-	BY-G/	ME											
OPPONENT	DATE	GS	MIN	FG	3FG	FT	OR·DR·TR	PF	Α	Т	В	S	PTS
at Gonzaga	11/4		1	0-0	0-0	0-0	0-0-0	0	0	0	0	0	0
vs. Arkansas	11/9		-	-	-	-	DNP	-	-	_	_	_	_
SAM HOUSTON STATE	11/12		4	0-0	0-0	0-0	0-1-1	0	0	2	0	0	0
TARLETON	11/17		4	0-0	0-0	3-4	2-0-2	0	0	0	0	0	3
vs. St. Johns	11/21						DNP						
vs. Tennessee	11/22						DNP						
NEW ORLEANS	11/27		2	1-1	0-0	0-0	1-0-1	0	0	0	0	0	2
at UCONN	12/4						DNP						
ABILENE CHRISTIAN	12/9						DNP						
NORFOLK STATE	12/11		-	-	-	-	-	-	-	-	-	-	-
ARLINGTON BAPTIST	12/27		-	-	-	-	_	-	-	-	-	_	-
UTAH	12/31		-	-	-	-	_	-	-	-	-	_	-
at Iowa State	1/4		-	-	-	-	-	-	-	-	-	-	-
CINCINNATI	1/7		-	-	-	-	_	-	-	-	-	_	-
at Arizona St.	1/11		-	-	-	-	_	-	-	-	-	_	-
at Arizona	1/14		-	-	-	-	_	-	-	-	-	_	-
TCU	1/19		-	-	-	-	_	-	-	-	-	_	-
KANSAS STATE	1/22		-	-	-	-	_	-	-	-	-	_	-
at Utah	1/25		-	-	-	-	_	-	-	-	-	-	-
at BYU	1/28		-	-	-	-	_	-	-	-	-	_	-
KANSAS	2/1		-	-	-	-	-	-	-	-	-	-	-
at Texas Tech	2/4		-	-	-	-	_	-	-	-	-	_	-
UCF	2/8		-	-	-	-	_	-	-	-	-	_	-
at Houston	2/10		-	-	-	-	_	-	-	-	-	-	-
WEST VIRGINIA	2/15		-	-	-	-	_	-	-	-	-	_	-
ARIZONA	2/17		-	-	-	-	-	-	-	-	-	-	-
at Colorado	2/22		-	-	-	-	_	-	-	-	-	_	-
at Cincinnati	2/25		-	-	-	-	-	-	-	-	-	-	-
OKLAHOMA STATE	3/1		-	-	-	-	-	-	-	-	-	-	-
at TCU	3/4		-	-	-	-	-	-	-	-	-	-	-
HOUSTON	3/8		-	-	-	-	-	-	-	-	-	-	

DUBRA	/CIC,	Marin	0																	
				Field (Goals	3-Poir	nt	F-Thr	ows	F	Rebo	und	5						Sco	oring
SEASON	TEAM	GP-GS	MIN/AVG	FG-FGA	FG%	3FG-3FGA	3FG%	FT-FTA	FT%	OFF	DEF	тот	AVG	PF-FO	A	то	BLK	STL	PTS	AVG
2024-25	Baylor	4-0	11/2.6	1-1	1.000	0-0	.000	3-4	.750	3	1	4	1.0	0-0	0	2	0	0	5	1.3
тот/	AL	4-0	11/2.6	1-1	1.000	0-0	.000	3-4	.750	3	1	4	1.0	0-0	0	2	0	0	5	1.3



7 – VJ EDGECOMBE

G • 6-4 • 190 • FR • HS Bimini, Bahamas (Long Island Lutheran)

SEASON/CAREER HIGHS

Points: - 20 vs. Tennessee (11/21/24) FG: - 8 vs. Tennessee (11/21/24) FGA: - 16 vs. Tennessee (11/21/24) 3FGA: - 7 vs. Tennessee (11/21/24) 3FGA: - 7 vs. Arkansas (11/9/24) FT: - 8 vs. Tarleton (11/17/24) FTA: - 11 vs. Tarleton (11/17/24) Rebounds: -10 vs. Sam Houston (11/12/24) Assists: - 7 vs. Sam Houston (11/12/24) Turnovers: - 4 vs. Tarleton (11/17/24) Blocks: - 2 at Gonzaga (11/4/24) Steals: - 4 vs. Tarleton (11/17/2), vs. ACU (12/9/24) Minutes Played: - 36 vs. St. John's (11/21/24)

MISCELLANEOUS

	24-25	BU RECORD
Double-Figure Points:	6	5-1
20+ Points:	1	0-1
5+ Assists:	2	2-0
Led team in Points:	0	0-0
Led team in Rebounds:	1	1-0
Led team in Assists:	1	0-1
Led team in Blocks:	5	4-1
Led team in Bench Points:	0	_

EDGECOMBE NOTEBOOK

- Freshman guard from Bimini, Bahamas
- Preseason Big 12 Freshman of the Year
- Seventh McDonald's All-American in program history
- Impressed in his return to his home country, averaging 15.0 points and leading the team in steals and blocks against No. 22 St. John's and No. 11 Tennessee.
- Established a career-high in points for a fourth-straight game with 17 against Tarleton (11/17/24)
- Recorded his career-first double-double with 13 points and 10 rebounds to go along with his 7 assists against Sam Houston, establishing career highs in all three categories for the second-straight game (11/12/24)
- Notching a double-double in just his third game with the Bears, Edgecombe is the fastest Baylor player to record their first double-double since **Kendall Brown** nothed one in his second game against Nicholls on 11/15/21.
- Notched career highs with 11 pts, 8 rebs and 5 assists, boasting a game-high + 13 plus-minus rating in a 72-67 win over No. 16 Arkansas (11/9/24)
 Rated as the No. 4 prospect in the 2025 NBA Draft by ESPN
- Spent the summer playing for the Bahamian National Team in the FIBA Olympic qualifying tournament
- Playing alongside the likes of Buddy Hield and Deandre Ayton, Edgecombe impressed, averaging 16.5 points, 3.8 assists and 2.0 steals in four games
- . Coming off a stellar senior season at Long Island Lutheran, helping the Crusaders reach No. 2 in the ESPN High School basketball rankings
- Long Island reached the Chipotle National Finals (formerly GEICO Nationals), falling in the quarterfinals of the eight-team national tournament against Columbus

 That Columbus team that beat Edgecombe's Crusaders eventually bowed out in the semifinals against fellow Baylor signee Robert Wright and his Montverde Academy Eagles

• Gatorade Player of the Year in New York in 2022-23 and 2023-24, joining his classmate Wright, who was named the Gatorade Player of the Year in Pennsylvania in 2022-23

2024-25 GAME	-BY-G/	ME											
OPPONENT	DATE	GS	MIN	FG	3FG	FT	OR-DR-TR	PF	Α	Т	В	S	PTS
at Gonzaga	11/4	*	29	2-11	0-3	0-0	3-4-7	2	1	3	2	1	4
vs. Arkansas	11/9	*	35	3-12	1.7	4-6	2-6-8	2	5	1	1	1	11
SAM HOUSTON STATE	11/12	*	30	6-9	1-3	0-0	5-5-10	3	7	0	1	3	13
TARLETON	11/17	*	24	4-9	1-4	8-11	4-1-5	1	2	4	3	4	17
vs. St. Johns	11/21	*	36	4-15	2-5	0-0	1-3-4	2	3	4	2	3	10
vs. Tennessee	11/22	*	27	8-16	3-6	1-2	2-0-2	3	3	2	1	2	20
NEW ORLEANS	11/27	*	11	1-4	0-2	0-0	1-1-2	2	0	0	1	1	2
at UCONN	12/4					D)NP (Hamstring	<u>j)</u>					
ABILENE CHRISTIAN	12/9	*	30	6-9	0-3	2-4	0-6-6	1	3	3	1	4	14
NORFOLK STATE	12/11		-	-	-	_	-	-	-	-	-	-	-
ARLINGTON BAPTIST	12/27		-	-	-	_	-	-	-	-	-	-	-
UTAH	12/31		-	-	-	_	-	-	-	-	-	-	-
at Iowa State	1/4		-	-	-	_	-	-	-	-	-	-	-
CINCINNATI	1/7		-	-	-	_	-	-	-	-	-	-	-
at Arizona St.	1/11		-	-	-	-	-	-	-	-	-	-	-
at Arizona	1/14		-	-	-	-	-	-	-	-	-	-	-
TCU	1/19		-	-	-	-	-	-	-	-	-	-	-
KANSAS STATE	1/22		-	-	-	_	-	-	-	-	-	-	—
at Utah	1/25		-	-	-	_	-	-	-	-	-	-	—
at BYU	1/28		-	-	-	_	-	-	-	-	-	-	—
KANSAS	2/1		-	-	-	_	-	-	-	-	-	-	—
at Texas Tech	2/4		-	-	-	_	-	-	-	-	-	-	—
UCF	2/8		-	-	-	-	_	-	-	-	-	-	-
at Houston	2/10		-	-	-	-	_	-	-	-	-	-	-
WEST VIRGINIA	2/15		-	-	-	-	—	-	-	-	-	-	-
ARIZONA	2/17		-	-	-	-	_	-	-	-	-	-	-
at Colorado	2/22		-	-	-	-	_	-	-	-	-	-	-
at Cincinnati	2/25		-	-	-	-	-	-	-	-	-	-	-
OKLAHOMA STATE	3/1		-	-	-	-	-	-	-	-	-	-	-
at TCU	3/4		-	-	-	-	-	-	-	-	-	-	-
HOUSTON	3/8		-	-	-	-	-	-	-	-	-	-	-

EDGECOMBE, V.j.																				
				Field G	ioals	3-Poii	nt	F-Thr	ows	I	Rebo	unds	5						Sco	oring
SEASON	TEAM	GP-GS	MIN/AVG	FG-FGA	FG%	3FG-3FGA	3FG%	FT-FTA	FT%	OFF	DEF	тот	AVG	PF-FO	Α	то	BLK	STL	PTS	AVG
2024-25	Baylor	8-8	222/27.8	34-85	.400	8-33	.242	15-23	.652	18	26	44	5.5	16-0	24	17	12	19	91	11.4
тот	AL	8-8	222/27.8	34-85	.400	8-33	.242	15-23	.652	18	26	44	5.5	16-0	24	17	12	19	91	11.4



21 — DAVIDSON HUBBARD G • 6-5 • 216 • GR • TR

CHARLOTTE, N.C (ARDREY KELL/HAMPDEN-SYDNEY)

SEASON HIGHS

 $\begin{array}{l} \mbox{Points:} -2 \mbox{vs. Sam Houston (11/12/24), vs. New Orleans (11/27/24)} \\ \mbox{FG:} -1 \mbox{vs. Sam Houston (11/12/24)} \\ \mbox{FG:} -2 \mbox{vs. Sam Houston (11/12/24)} \\ \mbox{3FG:} -0 \mbox{vs. Sam Houston (11/12/24)} \\ \mbox{3FG:} -0 \mbox{vs. Sam Houston (11/12/24)} \\ \mbox{FT:} -\\ \mbox{FT:} -\\ \mbox{FTA:} -\\ \mbox{Rebounds:} -2 \mbox{vs. Sam Houston (11/12/24)} \\ \mbox{Assist:} -\\ \mbox{Turnovers:} -1 \mbox{at Gonzaga (11/4/24)} \\ \mbox{Blocks:} -1 \mbox{vs. Sam Houston (11/12/24)} \\ \mbox{Steals:} -\\ \mbox{Minutes Played:} -4 \mbox{vs. Tarleton (11/17/24)} \\ \end{array}$

CAREER HIGHS

 $\begin{array}{l} \mbox{Points:} & - 31 \mbox{ at John Carroll (12/19/23)} \\ \mbox{FG:} & - 13 \mbox{ at Salisbury (1/21/23); at John Carroll (12/19/23)} \\ \mbox{FGA:} & - 23 \mbox{ at John Carroll (12/19/23)} \\ \mbox{3FGA:} & - 10 \mbox{ at Washington and Lee (2/18/23)} \\ \mbox{3FGA:} & - 10 \mbox{ at Washington and Lee (2/18/23)} \\ \mbox{FT:} & - 6 \mbox{ seven times} \\ \mbox{Rebounds:} & - 16; \mbox{ Washington & Lee (2/18/23) vs. \mbox{Widener (11/17/23)} \\ \mbox{Assists:} & - 4, \mbox{ Randolph-Macon (2/16/22), at Lynchburg (12/7/22), vs. \mbox{Nebraska Wesleyan (3/9/24)} \\ \mbox{Turnovers:} & - 5, \mbox{ at Salisbury (1/21/23) and Shenandoah (2/4/23)} \\ \mbox{Blocks:} & - 4 \ vs. \mbox{ Guilford (1/25/23) vs. \mbox{ Washington & Lee (2/25/24)} \\ \mbox{Steals:} & - 4 \ vs. \mbox{ Emotry 3/3/23} \\ \mbox{Minutes Played:} & - 37 \ vs. \mbox{ Guilford (1/2/24)} \\ \end{array}$

MISCELLANEOUS


	24-25	BU RECORD
Double-Figure Points:	0	0-0
20+ Points:	0	0-0
5+ Assists:	0	0-0
Led team in Points:	0	0-0
Led team in Rebounds:	0	0-0
Led team in Assists:	0	0-0
Led team in Blocks:	0	0-0
Led team in Bench Points:	0	0-0

HUBBARD NOTEBOOK

- Graduate transfer guard from Charlotte, N.C., by way of Division III Hampden-Sydney College
- Scored his career-first points in a BU win over Sam Houston (11/12/24).
- Helped the Tigers to a 31-3 record and a berth in the Division III National title game last season
 - 2023-24 NABC Second Team All-American and a Third Team All-American by D3Hoops.com
 - Shot .469% from the field, .318% from three-point range and .818% from the free-throw line while nabbing 31 steals and 14 blocks en route to a Division III title-game berth
- Two-time First Team Old Dominion Athletic Conference honoree
- 21 career double-doubles
- Appeared in 92 games with 82 starts in four seasons with the Tigers
- 2020 graduate of Ardrey Kell High School in Charlotte, North Carolina
- Named a team captain as a senior, earning All-Conference honors, averaging 15.0 points and 7.5 rebounds
- Helped AKHS to three-straight Conference Championships (2018-20)

													_
2024-25 GAME-													
OPPONENT	DATE	GS	MIN	FG	3FG	FT	OR-DR-TR	PF	Α	Т	В	S	PTS
at Gonzaga	11/4		1	0-0	0-0	0-0	0-0-0	0	0	1	0	0	0
vs. Arkansas	11/9						DNP						
SAM HOUSTON STATE	11/12		2	1-2	0-1	0-0	1-1-2	0	0	0	1	0	2
TARLETON	11/17		4	0-1	0-1	0-0	0-1-1	0	0	0	0	0	0
vs. St. Johns	11/21						DNP						
vs. Tennessee	11/22						DNP						
NEW ORLEANS	11/27		2	1-1	0-0	0-0	0-0-0	0	0	0	0	0	2
at UCONN	12/4						DNP						
ABILENE CHRISTIAN	12/9		3	0-1	0-0	0-0	0-0-0	0	0	0	0	0	0
NORFOLK STATE	12/11		-	_	-	-	-	-	-	-	-	-	-
ARLINGTON BAPTIST	12/27		-	-	-	-	-	-	-	-	-	-	-
UTAH	12/31		-	_	-	-	_	-	-	_	-	-	-
at Iowa State	1/4		-	_	-	-	_	-	-	_	-	-	-
CINCINNATI	1/7		-	-	-	_	_	_	_	_	_	_	-
at Arizona St.	1/11		-	-	-	_	_	_	_	_	_	_	-
at Arizona	1/14		-	-	-	-	_	_	-	_	_	_	-
TCU	1/19		-	_	_	-	_	-	-	_	-	_	_
KANSAS STATE	1/22		_	_	_	-	_	-	-	_	_	_	_
at Utah	1/25		-	_	_	-	_	-	-	_	-	_	_
at BYU	1/28		-	_	_	-	_	-	-	_	-	_	_
KANSAS	2/1		_	_	-	_	_	_	_	_	_	_	_
at Texas Tech	2/4		_	_	_	_	_	_	_	_	_	_	_
UCF	2/8		_	_	_	_	_	_	_	_	_	_	_
at Houston	2/10		_	_	_	_	_	_	_	_	_	_	_
WEST VIRGINIA	2/15		_	_	_	_	_	_	_	_	_	_	_
ARIZONA	2/17		_	_	_	_	_	_	_	_	_	_	_
at Colorado	2/22		_	_	_	_	_	_	_	_	_	_	_
at Cincinnati	2/25		_	_	_	_	_	_	_	_	_	_	_
OKLAHOMA STATE	3/1		_	_	_	_	_	_	_	_	_	_	_
at TCU	3/4		_	_	_	_	_	_	_	_	_	_	_
HOUSTON	3/8		_	_	_	_	_	_	_	_	_	_	_
	0,0												

HUBBARD, Davidson																				
				Field G	oals	3-Poi	nt	F-Thro	ws		Rebo	unds							Scor	ing
SEASON	TEAM	GP-GS	MIN/AVG	FG-FGA	FG%	3FG-3FGA	3FG%	FT-FTA	FT%	OFF	DEF	тот	AVG	PF-FO	Α	то	BLK	STL	PTS	AVG
2020-21	HSC	6-0	74/12.3	12-22	.545	0-5	.000	4-7	.571	5	9	14	2.3	5-0	4	2	0	1	28	4.7
2021-22	HSC	23-21	548/23.8	94-180	.522	12-32	.375	30-41	.732	50	104	154	6.7	54-2	19	35	16	21	230	10.0
2022-23	HSC	29-28	819/28.2	166-314	.529	30-68	.441	60-83	.723	79	182	261	9.0	73-1	38	61	28	20	422	14.6
2023-24	HSC	34-33	986/29.0	203-433	.469	48-151	.318	54-66	.818	68	177	245	7.2	79-1	37	35	14	31	508	14.9
2024-25	Baylor	5-0	12/2.4	2-5	.400	0-2	.000	0-0	.000	1	2	3	0.6	0-0	0	1	1	0	4	0.8
TOTAL FO	R Baylor	5-0	12/2.4	2-5	.400	0-2	.000	0-0	.000	1	2	3	0.6	0-0	0	1	1	0	4	0.8
тот	AL	97-82	2439/25.1	477-954	.500	90-258	.349	148-197	.751	203	474	677	7.0	211-4	98	134	59	73	1192	12.3



13 – LANGSTON LOVE

G • 6-5 • 215 • RJR. • 2L UNIVERSAL CITY, TEXAS (MONTVERDE ACADEMY)

SEASON HIGHS

Points: -- 16 at UCONN (12/4/24) FG: -- 6 at UCONN (12/4/24) FGA: -- 12 at UCONN (12/4/24) 3FGA: -- 12 at UCONN (12/4/24) 3FGA: -- 6 vs. New Orleans (11/27/24) FT: -- 1 at UCONN (12/4/24) FTA: -- 1 at UCONN (12/4/24) Rebounds: -- 4 vs. New Orleans (11/27/24) Assists: -- 4 vs. St. John's (11/21/24) Turnovers: -- 1 vs. St. John's (11/21/24), at UCONN (12/4/24) Blocks: --Steals: -- 1 at UCONN (12/4/24) Minutes Played: -- 36 at UCONN (12/4/24)

CAREER HIGHS

Points: 24 at UCF (1/31/24) FG: 8 vs. John Brown (11/9/23), vs. Nicholls (11/28/23) FGA: 15 vs. Tarleton (12/6/22) 3FG: 5 vs. Nicholls (11/28/23), at UCF (1/31/24) 3FGA: 7 vs. Nicholls (11/28/23), at UCF (1/31/24) FT. 7 vs. Gardner-Webb (11/12/23), at UCF (1/31/24) FTA: 8 vs. Gardner-Webb (11/12/23) Rebounds: 10 vs. TCU (1/27/24) Assists: 4 vs. four times; last vs. St. John's (11/21/24) Turnovers: 3 vs. Tarleton (12/6/22) vs. lowa State (12/31/22) Blocks: 1, three times Minutes Played: 42 vs. TCU (1/27/24)

MISCELLANEOUS


	2024-25B	U RECORD	BU CAREER
Double-Figure Points:	1	1	18-7
20+ Points:	-	0	4-0
5+ Assists:	-	0	_
Led team in Points:	-	0	3-1
Led team in Rebounds:	_	0	_
Led team in Assists:	1	1-0	2-0
Led team in Bench Points:	1	1-0	21-5

LOVE NOTEBOOK

- Redshirt Junior guard from Universal City, Texas
- Netted a season-high 16 points on 6-of-12 shooting in 36 minutes at UCONN (12/4/24)
- Suffered a left ankle injury that against Texas Tech (2/6/24) that cost him 11 of the last 13 games last season
- In the mix for Big 12 Sixth-man of the Year before his injury, Love earned All-Big 12 Honorable Mention Honors in 2024
- Played his first game since March 9, 2024 (257 days) against St. John's, tying a career high with four assists (11/21/24)
- Set a new career-high with 24 points to go along with a game-high seven rebounds at UCF (1/31/24)
- Notched his career first double-double with 11 points and 10 rebounds, his first double-digit rebounding performance of his career vs. TCU (1/27/24)
 - Scored 11 first-half points en route to a team-high 14 against Cincinnati (1/13/24).
- Notched his second-straight game game of 15+ points with 15 against BYU in the conference home opener (1/9/24).
- Came up with 17 big points off the bench for the Bears in an overtime win at Oklahoma State (1/6/24)
- Enjoyed a career night with 23 points on 8-of-10 shooting (5-of-7 from three) as the Bears routed Nicholls (11/28/23)
 Finished with 16 points and a plus-minus rating of +18, helping Baylor win the NIT Season Tip-Off against Florida (11/25/23)
- Finished with 16 points and a plus-fining rating of + 18, helping Baylor with the WT Seaso
 Talliad 11 paints on 4 of 7 about ing (E71) in a home win every No. 0 Tavas (2)(25)(2))
- Tallied 11 points on 4-of-7 shooting (.571) in a home win over No. 8 Texas (2/25/23)
 Scored 19 points on .778 shooting, including a pair of threes, helping the Bears beat Oklahoma (2/8/23)
- Led the team in bench points for a sixth time with 11 points to help lift BU to a win over Kansas (1/23/23)
- Had a career night in his first career start, scoring 20 points with 6 rebs., 2 assists and 2 steals to lift the short-handed Bears past Tarleton (12/6)
- Notched his third-career game in double figures, scoring 10 points to help lift the Bears over No. 14 Gonzaga (12/2/22)
- Scored 13 points against MVSU (11/7/22), which are the most in a BU debut since LJ Cryer had 17 against UL on 11/28/2020
- Became the first player with 10+ points and 8+ rebounds in his BU debut since MaCio Teague against Central Arkansas (11/5/19)
- Suffered a torn ACL in a private scrimmage prior to 2021-22 and missed the full season
- Four-star guard ranked No. 28 in 2021 recruiting class (ESPN100)
- Attended Montverde Academy in Florida, signed with Baylor in Nov. 2020 as part of highest-ranked recruiting class in program history (No. 4 by ESPN)
- Helped Montverde Academy to a 24-1 record and MaxPreps National Championship as a senior in 2020-21
- Participated in 2021 USA Basketball Men's U19 World Cup Team Training Camp
- Played in 2019 USA Basketball Men's Junior National Team minicamps
- Played first two high school seasons at Cibolo Steele High School before transferring to Montverde
- Averaged 23.1 points and 7.8 rebounds to help Steele to Class 6A state semifinals as a sophomore in 2018-19

2024-25 GAME-	BY-G/	AME											
OPPONENT	DATE	GS	MIN	FG	3FG	FT	OR·DR·TR	PF	Α	Т	В	S	PTS
at Gonzaga	11/4						DNP (ANKLE)						
vs. Arkansas	11/9						DNP (ANKLE)						
SAM HOUSTON STATE	11/12						DNP (ANKLE)						
TARLETON	11/17						DNP (ANKLE)						
vs. St. Johns	11/21		16	0-3	0-1	0-0	2-1-3	1	4	1	0	0	0
vs. Tennessee	11/22		18	0-3	0-2	0-0	0-3-3	0	0	0	0	0	0
NEW ORLEANS	11/27		27	3-8	1-6	0-0	0-4-4	2	0	0	0	0	7
at UCONN	12/4	*	36	6-12	3-5	1-1	1-1-2	4	1	1	0	1	16
ABILENE CHRISTIAN	12/9		23	4-9	2-5	0-0	0-1-1	2	0	1	0	0	10
NORFOLK STATE	12/11		-	-	_	-	_	_	-	_	_	_	_
ARLINGTON BAPTIST	12/27		_	-	-	-	_	_	-	_	_	_	-
UTAH	12/31		_	-	-	-	_	_	-	_	_	_	-
at Iowa State	1/4		_	-	-	-	_	_	-	_	_	_	-
CINCINNATI	1/7		-	-	-	-	-	-	-	-	-	_	-
at Arizona St.	1/11		-	-	-	-	-	-	-	-	-	_	-
at Arizona	1/14		-	-	-	-	-	-	-	-	-	-	-
TCU	1/19		-	-	-	-	-	-	-	-	-	_	-
KANSAS STATE	1/22		-	-	-	-	-	-	-	-	-	_	-
at Utah	1/25		-	-	_	-	-	-	-	-	-	-	-
at BYU	1/28		-	-	-	-	-	-	-	-	-	_	-
KANSAS	2/1		-	-	-	-	-	-	-	-	-	-	-
at Texas Tech	2/4		-	-	-	-	-	-	-	-	-	-	-
UCF	2/8		-	-	-	-	-	-	-	-	-	_	-
at Houston	2/10		-	-	-	-	-	-	-	-	-	-	-
WEST VIRGINIA	2/15		-	-	_	-	-	-	-	-	-	-	-
ARIZONA	2/17		-	-	-	-	-	-	-	-	-	-	-
at Colorado	2/22		-	-	-	-	-	-	-	-	-	-	-
at Cincinnati	2/25		-	-	-	-	-	-	-	-	-	-	-
OKLAHOMA STATE	3/1		-	-	-	-	-	-	-	-	-	-	-
at TCU	3/4		-	-	-	-	-	-	-	-	-	-	-
HOUSTON	3/8		-	-	-	-	-	-	-	-	-	-	-

L	LOVE, Langston																				
					Field G	oals	3-Poi	nt	F-Thr	ows		Rebo	unds							Sco	ring
S	EASON	TEAM	GP-GS	MIN/AVG	FG-FGA	FG%	3FG-3FGA	3FG%	FT-FTA	FT%	OFF	DEF	тот	AVG	PF-FO	Α	то	BLK	STL	PTS	AVG
2	022-23	Baylor	30-2	501/16.7	64-148	.432	24-66	.364	38-55	.691	27	39	66	2.2	46-0	24	21	4	12	190	6.3
2	023-24	Baylor	24-0	599/24.9	87-187	.465	36-75	.480	54-69	.783	16	53	69	2.9	43-0	29	25	5	9	264	11.0
2	024-25	Baylor	5-1	120/23.9	13-35	.371	6-19	.316	1-1	1.000	3	10	13	2.6	12-0	5	3	0	1	33	6.6
	тот	AL	59-3	1219/20.7	164-370	.443	66-160	.413	93-125	.744	46	102	148	2.5	101-0	58	49	9	22	487	8.3



2 – JAYDEN NUNN

G • 6-4 • 190 • SR. • 1L Flint, Mich (Dream City Christian School/ VCU)

SEASON HIGHS

Points: 23 vs. New Orleans (11/27/24) FG: – 7 vs. New Orleans (11/27/24) FGA: – 13 vs. Arkansas (11/9/24), vs. New Orleans (11/27/24) 3FGA: – 10 vs. New Orleans (11/27/24) FFGA: – 10 vs. New Orleans (11/27/24) FTA: – 4 vs. St. John's (11/12/24), vs. New Orleans (11/27/24) FTA: – 4 vs. St. John's (11/21/24) Rebounds: – 8 vs. St. John's (11/21/24) Assists: – 4; three times, last vs. New Orleans (11/27/24) Turnovers: – 2 vs. Sam Houston (11/12/24), at UCONN (12/4/24) Blocks: – 1 vs. St. John's (11/21/24) Steals: – 3 vs. Arkansas (11/9/24), vs. Sam Houston (11/12/24) Minutes Played: – 38 vs. St. John's (11/21/24)

CAREER HIGHS

Points: — 31 at Saint Joes (2/21/23) FG: — 12 at Saint Joes (2/21/23) FGA: — 14 vs. UCONN (11/26/21) 3FGA: — 7 vs. New Orleans (11/27/24), at Saint Joes (2/21/23) 3FGA: — 10 vs. New Orleans (11/27/24), Wake Forest (3/19/22) FT: — 8; twice, vs. Kennesaw St. (11/26/22), vs. Saint Louis (2/28/23) FTA: — 12 vs. Kennesaw St. (11/26/22), Rebounds: — 8 vs. UCONN (11/26/21), vs. St. John's (11/21/24) Assists: — 5; four times Turnovers: — 6 vs. Saint Peters (11/9/21), vs. Michigan State (12/16/23) Blocks: — 3 vs. Saint Louis (3/11/24) Steals: — 5 vs. Cinclinnati (3/14/24) Minutes Played: — 43 vs. Houston (2/24/24)

MISCELLANEOUS

	2024-25	BU RECORD	BU CAREER
Double-Figure Points:	6	6-0	19-3
20+ Points:	1	1-0	4-0
5+ Assists:	_	0	0-1
Led team in Points:	4	4-0	6-0
Led team in Rebounds:	_	_	-
Led team in Assists:	2	2-0	3-1
Led team in Steals:	1	1-0	7-2
Led team in Bench Points:	-	_	_

NUNN NOTEBOOK

- A 6-foot-4 190-pound senior transfer guard
- Brings the experience of 110 games and 108 starts (every game at BU) over the last three seasons between Baylor and VCU
- Averaging 17.8 points per game at home this season
- Led the team in scoring for the third time in four home games with 18 points against ACU (12/9/24)
- Finished with a game-high 23 points against UNO, his 8th career 20-point game and his fourth at BU, where he wen't 6-of-7 from three,
- becoming the the first player with six threes in a half since King McClure was 6-of-7 in the first half against Oklahoma State in Jan. of 2019 • Eclipsed the 1,000-point mark with 11 points against Tarleton (11/17/24)
- Paced the team in scoring for the second-straight game with 19 points against Sam Houston State (11/12/24)
- Scored a team-high 16 points on 6-of-13 shooting against No. 16 Arkansas (11/9/24)
- Scored 15 points on 4-of-5 shooting from beyond the arc in the first round of the NCAA Tournament against Colgate (3/22/24).
 Averaged 11.6 points per game in the 11 games without Langston Love last year, with five games in double figures. Averaged 9.8 points per game before that.
- Went a perfect 4-for-4 in the second half en route to 18 points in a win over No. 7 Kansas (3/2/24)

 Averaged 23.5 points on 15-of-23 shooting (.652) en roue to becoming the first player in program history to sweep Big 12 Player and Newcomer of the week in the same week (2/19).

- Notched back-to-back 20-point games for the first time in his career, with 20 points in a road win at West Virginia (2/17/24).
- Recorded his best game at Baylor with 27 points on 8 of 12 shooting and a team-high three steals against OU (2/13/24).
- Had his Big 12-best 16 points including the game-winning shot with 2.0 seconds left against ISU, the first BU player to hit a game-winning shot in the final 10 seconds since Jo Lual-Acuil in Feb. of 2018. (2/3/24)
- Had game-high three steals and hit a couple of big three-pointers in route to 11 points in a win over BYU (1/9/24).
- With VCU, he averaged 9.0 points and 1.7 assists while shooting 42% from the floor and 38.3% from long distance
- Finished fourth in the conference in three-point field goal percentage (.404), and ninth in steals per game (1.5) in 2022-23
- 2021-22 Atlantic 10 All-Rookie team, averaging 8.6 points, 2.5 rebounds and 1.8 assists in 29.1 minutes per game
- Became just the third true freshman since 2009 to start the season opener for the Rams
- Father, Tim, played basketball at Wisconsin-Green Bay after winning a Michigan State High School Championship alongside future NBA star Glen Rice and future NFL star Andre Rison

0004.05.04445													
2024-25 GAME										_	_		
OPPONENT	DATE	GS *	MIN	FG	3FG	FT	OR-DR-TR	PF	A	T	В	S	PTS
at Gonzaga	11/4		27	3-8	0-5	0-0	1-3-4	1	0	0	0	0	6
vs. Arkansas	11/9	*	35	6-13	4-7	0-0	2-0-2	1	0	1	0	3	16
SAM HOUSTON STATE	11/12	*	30	6-9	5-8	2-2	0-2-2	0	4	2	0	3	19
TARLETON	11/17	*	24	4-7	3-5	0-1	1-3-4	1	3	1	0	2	11
vs. St. Johns	11/21	*	38	4-12	2-5	2-4	1-7-8	3	4	1	1	2	12
vs. Tennessee	11/22	*	25	1-7	1-5	0-0	1-1-2	2	0	1	0	0	3
NEW ORLEANS	11/27	*	28	7-13	7-10	2-2	1-2-3	0	4	0	0	2	23
at UCONN	12/4	*	31	3-7	1-2	1-1	1-0-1	3	0	2	0	0	8
ABILENE CHRISTIAN	12/9	*	33	7-12	4-4	0-2	1-3-4	2	4	0	0	1	18
NORFOLK STATE	12/11		-	-	_	_	_	-	_	_	_	_	-
ARLINGTON BAPTIST	12/27		-	-	-	-	_	-	-	-	_	_	-
UTAH	12/31		-	-	_	-	_	-	-	_	_	_	_
at Iowa State	1/4		-	-	_	_	_	-	_	_	_	_	_
CINCINNATI	1/7		-	-	_	-	_	-	-	_	_	_	_
at Arizona St.	1/11		_	-	_	_	_	_	_	_	_	_	_
at Arizona	1/14		_	-	_	_	_	_	_	_	_	_	_
TCU	1/19		_	-	_	_	_	_	_	_	_	_	_
KANSAS STATE	1/22		_	-	_	_	_	_	_	_	_	_	_
at Utah	1/25		_	_	_	_	_	_	_	_	_	_	_
at BYU	1/28		_	_	_	_	_	_	_	_	_	_	_
KANSAS	2/1		_	_	_	_	_	_	_	_	_	_	_
at Texas Tech	2/4		_	_	_	_	_	_	_	_	_	_	_
UCF	2/8		_	_	_	_	_	_	_	_	_	_	_
at Houston	2/10		_	_	_	_	_	_	_	_	_	_	_
WEST VIRGINIA	2/15		_	_	_	_	_	_	_	_	_	_	_
ARIZONA	2/17		_	_	_	_	_	_	_	_	_	_	_
at Colorado	2/22		_	_	_	_	_	_	_	_	_	_	_
at Cincinnati	2/25		_	_	_	_	_	_	_	_	_	_	_
OKLAHOMA STATE	3/1		_	_	_	_	_	_	_	_	_	_	_
at TCU	3/4		_	_	_	_	_	_	_	_	_	_	_
HOUSTON	3/8		_	_	_	_	_	_	_	_	_	_	_
1000101	0,0												

NUNN, Jayden **Field Goals** 3-Point **F-Throws** Rebounds Scoring SEASON TEAM **GP-GS** MIN/AVG FG-FGA FG% 3FG-3FGA 3FG% FT-FTA FT% OFF DEF TOT AVG PF-FO A то BLK STL PTS AVG 2021-22 VCU 31-29 898/29.0 88-219 .402 32-89 59-78 77 46-0 56 51 9 46 267 .360 .756 12 65 2.5 8.6 2022-23 VCU 996/28.4 40-99 41 35-35 107-247 .433 .404 70-100 .700 13 75 88 2.5 75-1 53 19 51 324 9.3 2023-24 Baylor 35-35 1003/28.7 117-257 .455 50-114 .439 83-117 .709 11 80 91 2.6 76-2 70 49 14 46 367 10.5 9-9 27-51 .529 9 2024-25 Baylor 271/30.1 41-88 .466 7-12 .583 21 30 3.3 13-0 19 8 1 13 12.9 116 TOTAL FOR Baylor 44-44 1274/29.0 158-345 .458 77-165 .467 90-129 .698 20 101 121 2.8 89-2 89 57 15 59 483 11.0 TOTAL 110-108 3168/28.8 353-811 .435 149-353 .422 219-307 .713 45 241 286 2.6 210-3 198 149 43 156 1074 9.8



15 – JOSH OJIANWUNA

F • 6-10 • 255 • JR. • 2L ASABA, NIGERIA (NBA GLOBAL ACADEMY)

SEASON HIGHS

Points: - 11 vs. Sam Houston State (11/12/24) FG: - 4 vs. Sam Houston State (11/12/24) FGA: -5 vs. Sam Houston State (11/12/24) 3FG: --3FGA: -FT: - 6 vs. Tarleton (11/17/24) FTA: - 6 vs. Tarleton (11/17/24) Rebounds: - 14 at UCONN (12/4/24) Assists: - 2 vs. ACU (12/9/24) Turnovers: - 2 vs. Arkansas (11/9/24) Blocks: - 1 vs. Tarleton (11/17/24), vs. St. John's (11/21/24) Steals: - 3 at Gonzaga (11/4/24) Minutes Played: - 30 at UCONN (12/4/24)

CAREER HIGHS

Points: - 11 four times: last vs. Sam Houston (11/12/24) FG: 5 vs. West Virginia (2/17/24) FGA: 7 vs. Tarleton (12/6/22), vs. Nicholls (12/28/22) 3FG: -3FGA: 1 at TCU (2/26/24) FT: 6 vs. Tarleton (11/17/24) FTA: 7 at Gonzaga (11/4/24) Rebounds: 14 at UCONN (12/4/24) Assists: 2, four times; last vs. ACU (12/9/24) Turnovers: 4 at Kansas (2/10/24) Blocks: 3 vs. Nicholls (12/28/22) Steals: 3 vs. West Virginia (2/17/24) at Gonzaga (11/4/24) Minutes Played: 30 at UCONN (12/4/24)

MISCELLANEOUS

	24-25	BU RECORD	BU CAREEI
Double-Figure Points:	4	3-1	9-1
Double-Figure Rebounds:	1	0-1	2-1
Double-Doubles:	_	-	1-0
2+ Blocks:	_	_	2-0
Led team in Points:	_	-	_
Led team in Rebounds:	2	1-1	9-1
Led team in Blocks:	_	_	4-1
Led team in Bench Points:	_	_	21-2

OJIANWUNA NOTEBOOK

- 6-foot-10 junior from Asaba, Nigeria, who played at the NBA Global Academy
- Put on 25 pounds since last season
- Brings the experience of 73 games played, including all 35 a season ago
- Scored a career-high 13 points to go with a game-high 8 rebounds against ACU (12/9/24)
- Pulled down a career high 14 rebounds at UCONN (12/4/24)
- Recorded his third double-figure scoring game against Tarleton (11/17/24) after having five in his previous two seasons
- · Has scored in double-figures twice this season, entering the year with five-career double-figure games in his previous two seasons
- Matched a career high with 11 points, highlighted by four dunks in a win over Sam Houston (11/12/24)
- Made his career-first start last season in the final game at the Ferrell Center against Mississippi Valley State (12/22/24)
- Had a game high seven rebounds in the opening round of the NCAA Tournament against Colgate (3/22/24)
- Gave the Bears big minutes off the bench with 10 points and seven rebounds on 5-for-5 shooting in a win at WVU (2/14/24).
- Tied a career high with 11 points including three rim-rocking dunks to help lead BU past Cincinnati (1/13/24).
- Matched his career high with 11 points off the bench against TCU (1/4/23) • Recorded his career first double double with 11 points and 11 rebounds against Nicholls (12/28/22)
- Made his debut with the Bears as they represented Team USA in the inaugural GLOBL JAM in Toronto in July of 2021
- . He arrived just hours before BU's game against Team Canada, but played 14 minutes, scoring 6 points and grabbing 4 rebounds
- Attended NBA Academy Africa in 2017, before transitioning to NBA Global Academy in 2019
 - · Participated in the NCAA's Next Generation Sunday event at the 2019 Men's Final Four
 - Competed for The NBA Academy Africa at the 2019 NBA Academy Games in Atlanta • Participated in Basketball Without Borders Africa 2019 in Senegal

 - Helped his team to a third-place finish in the 2018 NBA Academy Games for NBA Academy Africa

• Competed alongside top prospects from the league's academies in a series of exhibition games at the NBA G League Winter Showcase in Las Vegas in December of 2018

2024-25 GAME-	BY-G <i>A</i>	ME											
OPPONENT	DATE	GS	MIN	FG	3FG	FT	OR·DR·TR	PF	Α	Т	В	S	PTS
at Gonzaga	11/4	*	24	3-3	0-0	4-7	4-2-6	2	1	1	0	3	10
vs. Arkansas	11/9	*	20	2-2	0-0	0-0	0-3-3	2	0	2	0	1	4
SAM HOUSTON STATE	11/12	*	24	4-5	0-0	3-6	1-3-4	5	1	0	0	1	11
TARLETON	11/17	*	26	2-4	0-0	6-6	4-4-8	1	0	0	1	2	10
vs. St. Johns	11/21	*	17	1-1	0-0	0-0	2-2-4	1	1	0	1	1	2
vs. Tennessee	11/22	*	16	1-1	0-0	0-0	3-1-4	0	0	1	0	1	2
NEW ORLEANS	11/27	*	22	1-1	0-0	0-0	3-2-5	3	0	0	1	2	2
at UCONN	12/4	*	30	1-3	0-0	1.3	4-10-14	4	0	1	0	0	3
ABILENE CHRISTIAN	12/9	*	29	4-6	0-0	5-6	2-6-8	4	2	1	0	0	13
NORFOLK STATE	12/11		-	-	-	-	_	_	-	_	_	_	-
ARLINGTON BAPTIST	12/27		-	-	-	-	_	-	-	-	-	_	-
UTAH	12/31		-	-	-	-	_	-	-	-	-	_	-
at Iowa State	1/4		-	-	-	-	-	-	-	-	-	-	-
CINCINNATI	1/7		-	-	-	-	_	-	-	-	-	_	-
at Arizona St.	1/11		-	-	-	-	_	-	-	-	-	_	-
at Arizona	1/14		-	-	-	-	_	-	-	-	-	_	-
TCU	1/19		-	-	-	-	_	-	-	-	-	_	-
KANSAS STATE	1/22		-	-	-	-	-	-	-	-	-	-	-
at Utah	1/25		-	-	-	-	_	-	-	-	-	_	-
at BYU	1/28		-	-	-	-	_	-	-	-	-	_	-
KANSAS	2/1		-	-	-	-	_	-	-	-	-	_	-
at Texas Tech	2/4		-	-	_	-	_	_	-	_	_	_	-
UCF	2/8		-	-	-	-	_	-	-	-	-	_	-
at Houston	2/10		-	-	-	-	_	-	-	-	-	_	-
WEST VIRGINIA	2/15		-	-	_	-	_	_	-	_	_	_	-
ARIZONA	2/17		-	-	-	-	_	-	-	-	-	_	-
at Colorado	2/22		-	-	_	-	_	_	-	_	_	_	-
at Cincinnati	2/25		-	-	-	-	-	-	-	-	-	-	-
OKLAHOMA STATE	3/1		-	-	_	-	-	_	-	_	_	-	_
at TCU	3/4		-	-	_	-	-	_	-	_	_	-	_
HOUSTON	3/8		-	-	-	-	-	-	-	-	-	-	-

OJIANW	/UNA,	Josh																		
				Field G	oals	3-Poir	nt	F-Thre	ows		Rebo	unds							Sco	ring
SEASON	TEAM	GP-GS	MIN/AVG	FG-FGA	FG%	3FG-3FGA	3FG%	FT-FTA	FT%	OFF	DEF	тот	AVG	PF-FO	Α	то	BLK	STL	PTS	AVG
2022-23	Baylor	29-0	381/13.1	46-78	.590	0-0	.000	29-44	.659	46	55	101	3.5	55-0	7	19	11	11	121	4.2
2023-24	Baylor	35-1	542/15.5	72-98	.735	0-1	.000	29-46	.630	53	65	118	3.4	81-0	10	34	4	17	173	4.9
2024-25	Baylor	9-9	209/23.2	19-26	.731	0-0	.000	19-28	.679	23	33	56	6.2	22-1	5	6	3	11	57	6.3
тот	AL	73-10	1132/15.5	137-202	.678	0-1	.000	77-118	.653	122	153	275	3.8	158-1	22	59	18	39	351	4.8



<u>15 – NORCHAD OMIER</u>

F • 6-7 • 244 • 5TH • TR Bluefields, Nicaragua (Miami Prep / Arkansas State / Miami)

SEASON HIGHS

 $\label{eq:points: - 24 vs. St. John's (11/21/24) \\ FG: - 9 vs. St. John's (11/21/24) \\ FGA: - 18 vs. St. John's (11/21/24) \\ 3FG: - 1 vs. Sam Houston (11/12/24), vs. New Orleans (11/27/24) \\ 3FGA: - 3 vs. St. John's (11/21/24) \\ FT: - 6 vs. St. John's (11/21/24) \\ FTA: - 10 vs. St. John's (11/21/24) \\ Rebounds: - 12 vs. Arkansas (11/9/24) \\ Assists: - 3 vs. Tarleton (11/17/24), vs. St. John's (11/21/24) \\ Iurnovers: - 5 vs. Sam Houston (11/12/24) \\ Blocks: - 2 at UCONN (12/4/24) \\ Steals: - 3 vs. St. John's (11/21/24) \\ Minutes Played: - 40 vs. St. John's (11/21/24) \\ \end{tabular}$

CAREER HIGHS

Points: - 35 vs. ULM (3/3/22)
FG: — 15 vs. Lyon (12/21/21)
FGA: - 21 vs. ULM (3/3/22)
3FG: – 4 at North Carolina (2/26/24)
3FGA: — 9 at North Carolina (2/26/24)
FT: - 9 vs. ULM (3/3/22), vs. Louisville (2/11/23 and vs. Kansas State
11/19/23
FTA: – 12 vs. Florida State (1/17/24) and vs. ULM (3/3/22)
Rebounds: - 26 vs. ULM (2/3/22)
Assists: - 4 vs. Florida State (1/24/23), vs. NJIT (11/6/23) and UNC
Greensboro (11/11/22)
Turnovers: – 6 vs. Georgia Southern (1/1/22)
Blocks: – 6 vs. Air Force (12/19/21)
Steals: – 5, vs. Coastal Carolina (2/23/22)
Minutes Played: – 42 at Wake Forest (1/6/24)

MISCELLANEOUS		
	2024-25	BU RECORD
Double-Figure Points:	8	6-2
Double-Double	5	4-1
20+ Points:	2	1.1
Led team in Points:	4	2-2
Led team in Rebounds:	7	5-2
Led team in Blocks:	2	1.1
Led team in Bench Points:	0	0-0

OMIER NOTEBOOK


- Fifth-Year senior transfer from Miami after starting his collegiate career at Arkansas State
- 37 points and 99 rebounds from becoming the 14th player in NCAA History with 2,000 points and 1,500 rebounds
 - NCAA's active leader in career rebounds (1,401) and double-doubles (73), rebound average (10.9) and 11th in career points (1,963)
 First player since Terry Black to have five double-doubles in his first seven games at Baylor
 - Capped off his trip to the Baha Mar Bahamas Championship with 20 points and 10 rebounds vs. Tennessee, securing all-tourna-
 - ment team honors (11/22/24)

 Scored a game-high 24 points and pulled down 10 rebounds, his 3rd double-double of the season, in a thrilling double-overtime
 - Scored a game-high 24 points and pulled down 10 rebounds, his 3rd double-double of the season, in a thrilling double-overtime win over St. John's (11/21/24)
 - Recorded his second-straight double double with 18 points and 10 rebounds in a win over Sam Houston (11/12/24)
 - With 15 points and 12 rebounds in a win over No. 16 Arkansas, Omier earned "4PT Dallas Duel" MVP honors (11/9/24)
 - The first player with at least 15 points and 9 rebounds in their Baylor debut since MaCio Teague had 18 pts and 10 rebs against UCA in 2019 (11/4/24)
 - Preseason All-Big 12 Second Team
 - Named to the Naismith Trophy, NABC Player of the Year and Karl Malone Power Forward of the Year watch lists
 - The Bluefields, Nicaragua, native is the first person from Nicaragua to receive a Division I basketball scholarship
 - Described by Scott Drew as a "walking double-double", Omier has 68 career double-doubles
 - Named to the 2024 ALL-ACC Second Team after averaging a career best 17.0 points and 10.0 rebounds per game
 - Honored with the Skip Prosser Award for men's basketball last season, given to the top scholar athlete in ACC men's basketball
 Was the only player in the conference to average at least 15 points and nine rebounds last year
 - He was the first Hurricane since Rion Brown in 2013-14 to lead the team in points and rebounds and just the sixth to do so since 1985
 - Helped Miami to its first-ever Final Four Appearance in 2023
 - 2021-22 Sunbelt Player of the Year and Sunbelt Defensive Player of the Year, just the 3rd player in conference history to do that
 2020-21 Sunbelt Freshman of the Year
 - In 2020-21 he became the fourth DI freshman since 1992-93 to average at least 12.0 points and 12.0 rebounds per game.
 - joining Kansas State's Michael Beasley (2007-08), Louisiana Tech's Paul Millsap (2003-04) and Colgate's Adonal Foyle (1994-95) • Played for the Niccaraguan National team in 2021, where he notched six games, including four wins, during FIBA World Cup 2023 Americas Pre-Qualifiers

2024-25 GAME-BY-GAME

ZUZ4·Z5 GAIVIE·	BY-U/	AIVIE											
OPPONENT	DATE	GS	MIN	FG	3FG	FT	OR-DR-TR	PF	Α	Т	В	S	PTS
at Gonzaga	11/4	*	30	5-12	0-2	5-7	2-7-9	2	0	3	1	1	15
vs. Arkansas	11/9	*	29	7-10	0-1	1-2	3-9-12	4	1	0	0	0	15
SAM HOUSTON STATE	11/12	*	29	8-11	1-2	1-1	5-5-10	2	2	5	1	1	18
TARLETON	11/17	*	25	2-3	0-0	1-2	4-5-9	4	3	2	1	2	5
vs. St. Johns	11/21	*	40	9-18	0-3	6-10	4-6-10	4	3	2	1	3	24
vs. Tennessee	11/22	*	30	8-10	1-1	5-6	4-6-10	4	3	3	0	0	22
NEW ORLEANS	11/27	*	23	5-10	0-2	2-2	8-5-13	2	2	3	1	2	12
at UCONN	12/4	*	31	5-10	0-2	4-6	5-2-7	5	2	2	2	1	14
ABILENE CHRISTIAN	12/9	*	17	7-7	0-0	1-1	2-4-6	3	1	2	0	0	15
NORFOLK STATE	12/11		_	-	_	-	_	_	-	_	_	_	-
ARLINGTON BAPTIST	12/27		_	-	_	-	_	_	-	_	_	_	-
UTAH	12/31		-	-	-	-	-	-	-	-	-	-	-
at Iowa State	1/4		-	-	-	-	-	-	-	-	-	-	-
CINCINNATI	1/7		-	-	-	-	-	-	-	-	-	-	-
at Arizona St.	1/11		-	-	-	-	-	-	-	-	-	-	-
at Arizona	1/14		-	-	-	-	-	-	-	-	-	-	-
TCU	1/19		-	-	-	-	-	-	-	-	-	-	-
KANSAS STATE	1/22		_	-	_	-	_	_	-	_	_	_	-
at Utah	1/25		-	-	-	-	-	-	-	-	-	-	-
at BYU	1/28		-	-	-	-	-	-	-	-	-	-	-
KANSAS	2/1		-	-	-	-	-	-	-	-	-	-	-
at Texas Tech	2/4		_	-	_	-	_	_	-	_	_	_	-
UCF	2/8		-	-	-	-	-	-	-	_	_	_	-
at Houston	2/10		-	-	-	-	-	-	-	-	-	-	-
WEST VIRGINIA	2/15		_	-	_	-	_	_	-	_	_	_	-
ARIZONA	2/17		_	-	_	-	_	_	-	_	_	_	-
at Colorado	2/22		_	-	_	-	_	_	-	_	_	_	-
at Cincinnati	2/25		_	_	_	_	_	-	-	_	_	_	_
OKLAHOMA STATE	3/1		-	-	-	-	-	-	-	_	_	_	-
at TCU	3/4		-	-	-	_	-	-	-	_	_	_	_
HOUSTON	3/8		-	-	-	-	-	-	-	-	_	-	-

OMIER,	Norch	ad																		
				Field Go	als	3-Poi	nt	F-Thro	ws		Reb	ounds							Sco	ring
SEASON	TEAM	GP-GS	MIN/AVG	FG-FGA	FG%	3FG-3FGA	3FG%	FT-FTA	FT%	OFF	DEF	тот	AVG	PF-FO	Α	то	BLK	STL	PTS	AVG
2020-21	ASU	23-22	614/26.7	118-219	.539	0-3	.000	53-77	.688	92	190	282	12.3	72-2	18	41	33	28	289	12.6
2021-22	ASU	29-28	839/28.9	203-321	.632	1-3	.333	113-155	.729	116	237	353	12.2	97-7	34	78	57	46	520	17.9
2022-23	UM	37-36	1067/28.8	186-324	.574	5-16	.313	109-148	.736	133	238	371	10.0	111-3	47	72	42	41	486	13.1
2023-24	UM	31-31	948/30.6	198-359	.552	24-68	.353	108-144	.750	105	204	309	10.0	91-4	38	72	24	47	528	17.0
2024-25	Baylor	9-9	253/28.1	56-91	.615	2-13	.154	26-37	.703	37	49	86	9.6	30-1	17	22	7	10	140	15.6
TOTAL FO	R Baylor	9-9	253/28.1	56-91	.615	2-13	.154	26-37	.703	37	49	86	9.6	30-1	17	22	7	10	140	15.6
тот	AL	129-126	3721/28.8	761-1314	.579	32-103	.311	409-561	.729	483	918	1401	10.9	401-17	154	285	163	172	1963	15.2



3 – JEREMY ROACH

G • 6-2 • 180 • 5TH • TR LEESBURG, VA (ST. PAUL IV VI / DUKE)

SEASON HIGHS

 $\begin{array}{l} \mbox{Points:} - 20 \ vs. \ St. \ John's (11/21/24), \ vs. \ New \ Orleans (1/27/24) \\ \mbox{FG} : - 7 \ vs. \ St. \ John's (11/21/24), \ vs. \ New \ Orleans (1/27/24) \\ \mbox{FG} : - 4 \ vs. \ Tarleton (11/12/24) \\ \mbox{FG} : - 8 \ vs. \ Tarleton (11/12/24) \\ \mbox{FT} : - 4 \ ta \ Gonzaga (11/4/24) \\ \mbox{FT} : - 4 \ ta \ Gonzaga (11/4/24) \\ \mbox{FT} : - 5 \ vs. \ St. \ John's (11/21/24) \\ \mbox{Rebounds:} - 3 \ vs. \ St. \ John's (11/21/24) \\ \mbox{Rebounds:} - 3 \ vs. \ St. \ John's (11/21/24) \\ \mbox{Rebounds:} - 4 \ vs. \ Sam \ Houston (11/12/24) \\ \mbox{Blocks:} - 1 \ at \ Gonzaga (11/4/24) \\ \mbox{Blocks:} - 1 \ four \ times; \ vs. \ St. \ John's (11/21/24) \\ \mbox{Minutes \ Played:} - 44 \ vs. \ St. \ John's (11/21/24) \\ \mbox{Minutes \ Played:} - 44 \ vs. \ St. \ John's (11/21/24) \\ \mbox{Minutes \ Played:} - 44 \ vs. \ St. \ John's (11/21/24) \\ \mbox{Minutes \ Played:} - 44 \ vs. \ St. \ John's (11/21/24) \\ \mbox{Minutes \ Played:} - 44 \ vs. \ St. \ John's (11/21/24) \\ \mbox{Minutes \ Played:} - 44 \ vs. \ St. \ John's (11/21/24) \\ \mbox{Minutes \ Played:} - 44 \ vs. \ St. \ John's (11/21/24) \\ \mbox{Minutes \ Played:} - 1 \ St. \ John's (11/21/24) \\ \mbox{Minutes \ Played:} - 1 \ St. \ John's (11/21/24) \\ \mbox{Minutes \ Played:} - 1 \ St. \ John's (11/21/24) \\ \mbox{Minutes \ Played:} - 1 \ St. \ John's (11/21/24) \\ \mbox{Minutes \ Played:} - 1 \ St. \ John's (11/21/24) \\ \mbox{Minutes \ Played:} - 1 \ St. \ John's (11/21/24) \\ \mbox{Minutes \ Played:} - 1 \ St. \ John's (11/21/24) \\ \mbox{Minutes \ Played:} - 1 \ St. \ John's (11/21/24) \\ \mbox{Minutes \ Played:} - 1 \ St. \ John's (11/21/24) \\ \mbox{Minutes \ Played:} - 1 \ St. \ John's (11/21/24) \\ \mbox{Minutes \ Played:} - 1 \ St. \ John's (11/21/24) \\ \mbox{Minutes \ Played:} - 1 \ St. \ John's (11/21/24) \\ \mbox{Minutes \ Played:} - 1 \ St. \ John's (11/21/24) \\ \mbox{Minutes \ Played:} - 1 \ St. \ John's (11/21/24) \\ \mbox{Minutes \ Played:} - 1 \ St. \ John's (11/21/24) \\ \mbox{Minutes \ Played:} - 1 \ St. \ John's (11/21/24) \\$

CAREER HIGHS

 $\begin{array}{l} \mbox{Points:} - 23 \mbox{ vs. Virginia (3/11/23) and Oral Roberts (3/16/23)} \\ \mbox{FG.} - 9; six times \\ \mbox{FGA:} - 20 \mbox{ vs. North Carolina (2/4/23)} \\ \mbox{3FG:} - 5 \mbox{ vs. Syracuse (3/10/22)} \\ \mbox{3FGA:} - 10 \mbox{ vs. Syracuse (3/10/22)} \\ \mbox{FT.} - 9 \mbox{ at Norte Dame (1/6/24)} \\ \mbox{FTA:} - 9; five times \\ \mbox{Rebounds:} - 8 \mbox{ at Georgia Tech (12/2/23)} \\ \mbox{Assists:} - 11 \mbox{ vs. Virginia Tech (2/25/23)} \\ \mbox{Turnovers:} - 5; five fimes \\ \mbox{Blocks:} - 2 \mbox{ vs. Elon (12/18/21)} \\ \mbox{Steals:} - 5 \mbox{ vs. South Carolina (2/23/22)} \\ \mbox{Minutes Played:} - 44 \mbox{ vs. St. John's (11/21/24)} \\ \end{array}$

MISCELLANEOUS

	24-25	BU RECORD
Double-Figure Points:	5	5-0
Double-Double	0	0-0
20+ Points:	1	1-0
5+ Assists:	3	3-0
Led team in Points:	0	0-0
Led team in Rebounds:	0	0-0
Led team in Assists:	3	2-1
Led team in Bench Points:	0	0-0

ROACH NOTEBOOK

- Fifth-Year transfer point guard from Leesburg, Va., by way of Duke University
- Big 12 Preseason Newcomer of the Year and Preseason All-Big 12 Second Team
- A two-time team captain for the Blue Devils in 2022-23 and 2023-24
- Scored 17 points with 8 assists against UNO, his 8-0 assist-turnover ratio was his best at BU and his best since recording 8
 assists and no turnovers against Hofstra last season at Duke (12/12/23)

• Hit a game-winning three-pointer as time expired to lift the Bears to a double-overtime win over No. 22 St. John's, the first game-winning

- shot by a Baylor player since 2016, earning a spot on the Baha Mar Bahamas Championship All-Tournament Team (11/21/24)
- Scored in double-figures and a season-high 14 points in a 63-point win over Tarleton (11/17/24)
- Contributed 12 points and a season-high 8 assists in a 37 point win over Sam Houston (11/12/24)
- Recorded his first double figure scoring effort in green and gold with 13 points against Arkansas (11/9/24).
- Four-year letterwinner for the Blue Devils, playing 130 career games with 108 starts, including 33 starts in 2023-24
 Eclipsed 1,000 career points in Duke's game versus Arizona (11/10/23) nd finished his senior season with 1,469 total points
- Eclipseu 1,000 career points in Duke's game versus Arizona (11/10/23) nu ninisneu nis senior season with 1,469 total
- Helped Duke to an ACC regular season title (2022), the Final Four (2022) and claimed the ACC Tournament title (2023)
 Selected as the team (a mast visited by the planer in 2003, 22, Passable Mastian selection
- Selected as the team's most valuable player in 2022-23, Roach was an All-ACC Honorable Mention selection and made the All-ACC Tournament Team as Duke's second-leading scorer at 13.6 points per game
- Selected to NCAA West Region All Tournament Team in a run to the 2022 Final Four
- Averaged 11.8 points, 2.8 boards and 3.0 dimes in five NCAA Tournament games in 2022
- A five-star point guard, ranked No. 18 overall and the No. 4 point guard in ESPN 100's rankings for the class of 2020
- Averaged 19.1 points, 6.3 rebounds, 2.8 assists and 1.9 steals per game as a senior and guided St. Paul VI HS to the VISAA D-I
- State Championship
- Named to the Virginia All-State Boys Basketball First Team presented by Suddenlink
- The Virginia Gatorade Player of the Year as a senior
- 2020 McDonalds All-American

2024-25 GAME-BY-GAME

OPPONENT	DATE	GS	MIN	FG	3FG	FT	OR-DR-TR	PF	Α	Т	В	S	PTS
at Gonzaga	11/4	*	27	2-9	1-4	4-4	0-2-2	1	3	2	1	1	9
vs. Arkansas	11/9	*	31	5-10	1-5	2-4	0-1-1	2	2	2	0	0	13
SAM HOUSTON STATE	11/12	*	30	5-9	2-5	0-0	0-2-2	2	8	4	0	0	12
TARLETON	11/17	*	29	5-11	4-8	0-0	0-2-2	0	5	2	0	1	14
vs. St. Johns	11/21	*	44	7-14	3-5	3-5	1-2-3	2	4	3	0	1	20
vs. Tennessee	11/22	*	37	4-9	0-2	0-0	1-0-1	1	3	2	0	0	8
NEW ORLEANS	11/27	*	32	7-18	2-7	1-1	0-3-3	0	8	0	0	1	17
at UCONN	12/4	*	23	1-2	2-3	2-3	0-1-1	1	0	1	0	0	9
ABILENE CHRISTIAN	12/9					D	NP (Concussio	n)					
NORFOLK STATE	12/11		_	_	_	-	_	-	-	_	_	_	_
ARLINGTON BAPTIST	12/27		-	-	-	-	-	_	-	_	_	_	-
UTAH	12/31		-	-	-	-	-	_	-	_	_	_	-
at Iowa State	1/4		-	-	-	-	-	-	-	-	-	-	-
CINCINNATI	1/7		-	-	-	-	-	-	-	-	-	-	-
at Arizona St.	1/11		-	-	-	-	-	-	-	-	-	-	-
at Arizona	1/14		-	-	-	-	-	-	-	-	-	-	-
TCU	1/19		-	-	-	-	-	-	-	-	-	-	-
KANSAS STATE	1/22		-	-	-	-	-	-	-	-	-	-	-
at Utah	1/25		-	-	-	-	-	-	-	-	-	-	-
at BYU	1/28		-	-	_	-	-	-	-	-	-	-	-
KANSAS	2/1		-	-	-	-	-	-	-	-	-	-	-
at Texas Tech	2/4		-	-	_	-	-	-	-	-	-	-	-
UCF	2/8		-	-	-	-	-	-	-	-	-	-	-
at Houston	2/10		-	-	-	-	-	-	-	-	-	-	-
WEST VIRGINIA	2/15		-	-	_	-	-	-	-	-	-	-	-
ARIZONA	2/17		-	-	-	-	-	-	-	-	-	-	-
at Colorado	2/22		-	-	-	-	-	-	-	-	-	-	-
at Cincinnati	2/25		-	-	-	-	-	-	-	-	-	-	-
OKLAHOMA STATE	3/1		-	-	_	-	-	-	-	-	-	-	-
at TCU	3/4		-	_	_	-	-	_	-	_	_	_	_
HOUSTON	3/8		_	_	_	-	_	-	-	_	_	_	_

ROACH	, Jerem	y																		
				Field Go	bals	3-Poir	nt	F-Thro	ws		Rebo	unds							Scor	ring
SEASON	TEAM	GP-GS	MIN/AVG	FG-FGA	FG%	3FG-3FGA	3FG%	FT-FTA	FT%	OFF	DEF	тот	AVG	PF-FO	Α	то	BLK	STL	PTS	AVG
2020-21	DU	24-18	657/27.4	78-172	.453	26-84	.310	27-40	.675	14	38	52	2.2	65-2	66	47	1	18	209	8.7
2021-22	DU	39-27	1145/29.4	118-288	.410	39-121	.322	61-80	.763	13	81	94	2.4	86-0	123	63	4	33	336	8.6
2022-23	DU	32-30	1062/33.2	159-373	.426	46-134	.343	71-91	.780	21	58	79	2.5	58-1	99	71	0	28	435	13.6
2023-24	DU	35-33	1144/32.7	166-355	.468	54-126	.429	103-122	.844	21	67	88	2.5	75-1	114	49	5	39	489	14.0
2024-25	Baylor	8-8	251/31.4	38-86	.442	14-37	.378	12-17	.706	2	13	15	1.9	9-0	33	16	1	4	102	12.8
TOTAL FO	OR Baylor	8-8	251/31.4	38-86	.442	14-37	.378	12-17	.706	2	13	15	1.9	9-0	33	16	1	4	102	12.8
TO	TAL	138-116	4260/30.9	559-1274	.439	179-502	.357	274-350	.783	71	257	328	2.4	293-4	435	246	11	122	1571	11.4



<u>1 – ROBERT WRIGHT</u>

G • 6-1 • 180 • FR. • HS WILMINGTON, DEL. (MONTVERDE ACADEMY)

SEASON/CAREER HIGHS

 $\begin{array}{l} \mbox{Points:} - 22 \mbox{ at UCONN (12/4/24)} \\ \mbox{FG:} - 9 \mbox{ at UCONN (12/4/24)} \\ \mbox{FG.} - 14 \mbox{ at Gonzaga (11/4/24)} \\ \mbox{FG.} - 4 \mbox{ vs. St. John's (11/21/24)} \\ \mbox{FG.} - 4 \mbox{ vs. St. John's (11/21/24)} \\ \mbox{FT.} - 4 \mbox{ vs. New Orleans (11/27/24)} \\ \mbox{FT.} - 4 \mbox{ vs. Arkansas (11/9/24), vs. Tarleton (11/17/24)} \\ \mbox{FT.} - 4 \mbox{ vs. Arkansas (11/9/24), at UCONN (12/4/24)} \\ \mbox{Fbounds:} - 3 \mbox{ vs. Sam Houston (11/12/24), vs. Tarleton (11/17/24)} \\ \mbox{Assists:} - 9 \mbox{ vs. Tarleton (11/17/24)} \\ \mbox{Turnovers:} - 3 \mbox{ foor times; last vs. New Orleans (11/27/24)} \\ \mbox{Blocks:} - 0 \mbox{ at Gonzaga (11/4/24)} \\ \mbox{Steals:} - 2 \mbox{ at Gonzaga (11/4/24)} \\ \mbox{Minutes Played:} - 33 \mbox{ at UCONN (12/4/24)} \\ \end{array}$

MISCELLANEOUS

	2024-25	BU RECOR
Double-Figure Points:	7	5-2
Double-Double	0	0-0
20+ Points:	1	0-1
5+ Assists:	3	2-1
Led team in Points:	1	0-1
Led team in Rebounds:	0	0-0
Led team in Assists:	3	1-2
Led team in Bench Points:	7	4-3

WRIGHT NOTEBOOK

- Freshman point guard from Wilmington, Del.
- Notched a career high 22 points in 33 minutes, while leading the team in assists (4) at UConn (12/4/24)
- Established a career high with 18 points against New Orleans, his sixth game leading the team in bench points (11/27/24)
- Recorded five-straight double-figure scoring efforts to start his career, the first freshman since Kendall Brown to accomplish that (8)
- Set a career high with four threes en route to a career-high 17 points off the bench in a double-overtime win against St. John's (11/21/24)
 Tied a season-high with 12 points and set a new season high with 9 assists against Tarleton, boasting a +55 plus minus rating, the
- The a season right with 12 points and set a new season night with 9 assists against 1 areton, boasting a +55 plus minus ratio highest by any player since Keyonte George had a +56 against Mississippi Valley in the 2022-23 season opener (11/17/24).

With 12 points and six assists in the opener against Gonzaga, became the first Baylor freshman in the Drew Era and the first player since Manu LeComte (2016) to notch 10 + points and 6 + assists in his debut (11/4/24)

- Played his senior season at Montverde Academy after a stellar prep career at Neumann Goretti High School in Pennsylvania
- Helped Montverde to a 33-0 record and a Chipotle Nationals Title (Formerly GEICO Nationals)
- Was a perfect 4-for-4 from the field with nine points, leading the Eagles to a 79-63 victory over Paul VI
- Named the Gatorade Player of the Year in the Keystone State in 2022-23
- As a junior, Wright led the Saints to a 22-3 record and a berth in the Class 4A state tournament
- He averaged 23.1 points, 4.6 rebounds and 4.9 assists, helping his team reach the state championship game
- En route to a state title in 2021-22, Wright averaged 22.2 points, 5.0 rebounds, 5.0 assists and 2.4 steals
- Was named the 2022 and 2023 Class 4A Player of the Year in Pennsylvania
- MVP of both the 2023 Iolani Classic in Hawaii and the Spalding Hoophall Classic in Massachusetts.

2024-25 GAME-	BY-G/	ME											
OPPONENT	DATE	GS	MIN	FG	3FG	FT	OR-DR-TR	PF	Α	Т	В	S	PTS
at Gonzaga	11/4		30	6-14	0-2	0-0	1-0-1	0	6	1	0	2	12
vs. Arkansas	11/9		17	3-4	0-0	4-5	0-1-1	3	2	2	0	0	10
SAM HOUSTON STATE	11/12		24	4-10	1-3	1-1	1-2-3	2	6	1	0	0	10
TARLETON	11/17		27	3-6	2-3	4-4	1-2-3	1	9	3	0	1	12
vs. St. Johns	11/21		27	6-13	4-5	1-2	0-1-1	0	3	3	0	1	17
vs. Tennessee	11/22		22	2-6	0-1	0-0	2-1-3	0	3	3	0	0	4
NEW ORLEANS	11/27		31	7-12	3-6	1-2	0-2-2	2	4	3	0	1	18
at UCONN	12/4		33	9-14	1-3	3-5	0-1-1	3	4	0	0	1	22
ABILENE CHRISTIAN	12/9	*	31	3-8	0-1	2-3	2-0-2	1	4	2	0	0	8
NORFOLK STATE	12/11		-	-	-	-	-	-	-	-	-	-	-
ARLINGTON BAPTIST	12/27		-	-	-	-	-	-	-	-	-	-	-
UTAH	12/31		-	-	-	-	-	-	-	-	-	-	_
at Iowa State	1/4		-	-	-	-	_	-	-	-	-	-	-
CINCINNATI	1/7		-	-	-	-	-	-	-	-	-	-	_
at Arizona St.	1/11		-	-	-	-	_	-	-	-	-	-	-
at Arizona	1/14		-	-	-	-	-	-	-	-	-	-	-
TCU	1/19		-	-	-	-	-	-	-	-	-	-	_
KANSAS STATE	1/22		-	-	-	-	_	-	-	-	-	-	-
at Utah	1/25		-	-	-	-	-	-	-	-	-	-	_
at BYU	1/28		-	-	-	-	_	-	-	-	-	-	-
KANSAS	2/1		-	-	-	-	-	-	-	-	-	-	_
at Texas Tech	2/4		-	-	-	-	-	-	-	-	-	-	_
UCF	2/8		-	-	-	-	-	-	-	-	-	-	-
at Houston	2/10		-	-	-	-	-	-	-	-	-	-	_
WEST VIRGINIA	2/15		-	-	-	-	_	-	-	-	-	-	-
ARIZONA	2/17		-	-	-	-	-	-	-	-	-	-	_
at Colorado	2/22		-	-	-	-	-	-	-	-	-	-	_
at Cincinnati	2/25		-	-	-	-	-	-	-	-	-	-	_
OKLAHOMA STATE	3/1		-	-	-	-	-	-	-	-	-	-	-
at TCU	3/4		-	-	-	-	-	-	-	-	-	-	-
HOUSTON	3/8		-	-	-	-	-	-	-	-	-	-	-

WRIGH	T, Rob	ert																		
				Field G	ioals	3-Poir	nt	F-Thr	ows	F	lebo	unds	5						Sco	ring
SEASON	TEAM	GP-GS	MIN/AVG	FG-FGA	FG%	3FG-3FGA	3FG%	FT-FTA	FT%	OFF	DEF	тот	AVG	PF-FO	Α	TO E	BLK	STL	PTS	AVG
2024-25	Baylor	9-1	242/26.9	43-87	.494	11-24	.458	16-22	.727	7	10	17	1.9	12-0	41	18	0	6	113	12.6
тот	AL	9-1	242/26.9	43-87	.494	11-24	.458	16-22	.727	7	10	17	1.9	12-0	41	18	0	6	113	12.6

2024-25 SEASON STATISTICS



2024-25 Baylor Men's Basketball Combined Team Statistics All games

Page 1/1 as of Dec 10, 2024

Game Records					Score by Periods				
Record	Overall	Home	Away	Neutral	Team	1st	2nd	ОТ	тот
ALL GAMES	6-3	4-0	0-2	2-1	Bavlor	365	368	22	755
CONFERENCE	0-0	0-0	0-0	0-0	Dayioi			22	/))
NON-CONFERENCE	6-3	4-0	0-2	2-1	Opponents	304	319	21	644

Team Box Score

	Disver				Tota	al	3-Poi	nt	F-Thr	ow		Rebo	ounds									
NO.	Player	GP-GS	MIN	AVG	FG-FGA	FG%	3FG-3FGA	3FG%	FT-FTA	FT%	OFF	DEF	тот	AVG	PF	DQ	Α	то	BLK	STL	PTS	AVG
15	OMIER, Norchad	9-9	253:12	28.1	56-91	.615	2-13	.154	26-37	.703	37	49	86	9.6	30	1	17	22	7	10	140	15.6
2	NUNN, Jayden	9-9	271:12	30.1	41-88	.466	27-51	.529	7-12	.583	9	21	30	3.3	13	0	19	8	1	13	116	12.9
3	ROACH, Jeremy	8-8	251:28	31.4	38-86	.442	14-37	.378	12-17	.706	2	13	15	1.9	9	0	33	16	1	4	102	12.8
1	WRIGHT, Robert	9-1	241:42	26.9	43-87	.494	11-24	.458	16-22	.727	7	10	17	1.9	12	0	41	18	0	6	113	12.6
7	EDGECOMBE, V.J.	8-8	222:14	27.8	34-85	.400	8-33	.242	15-23	.652	18	26	44	5.5	16	0	24	17	12	19	91	11.4
32	CELESTINE, Jalen	9-0	215:50	24.0	23-56	.411	18-44	.409	6-6	1.000	9	13	22	2.4	27	2	7	3	4	4	70	7.8
13	LOVE, Langston	5-1	119:44	23.9	13-35	.371	6-19	.316	1-1	1.000	3	10	13	2.6	12	0	5	3	0	1	33	6.6
17	OJIANWUNA, Josh	9-9	209:03	23.2	19-26	.731	0-0	.000	19-28	.679	23	33	56	6.2	22	1	5	6	3	11	57	6.3
5	ASEMOTA, Jason	6-0	31:09	5.2	5-10	.500	2-6	.333	2-6	.333	3	4	7	1.2	2	0	0	0	0	3	14	2.3
25	ADEGBOLA, Omar	5-0	11:58	2.4	4-8	.500	1-3	.333	1-1	1.000	2	1	3	0.6	1	0	1	0	0	0	10	2.0
22	DUBRAVCIC, Marino	4-0	10:31	2.6	1-1	1.000	0-0	.000	3-4	.750	3	1	4	1.0	0	0	0	2	0	0	5	1.3
21	HUBBARD, Davidson	5-0	11:58	2.4	2-5	.400	0-2	.000	0-0	.000	1	2	3	0.6	0	0	0	1	1	0	4	0.8
Теа	am										10	11	21					3				
To	tal	9	1850		279-578	.483	89-232	.384	108-157	.688	127	194	321	35.7	144	4	152	99	29	71	755	83.9
Op	ponents	9	1850		223-488	.457	78-205	.380	120-174	.690	86	197	283	31.4	153	4	140	132	42	51	644	71.6

Team Statistics

	BAYLOR	OPP
Scoring	755	644
Points per game	83.9	71.6
Scoring margin	+12.3	-
Field goals-att	279-578	223-488
Field goal pct	.483	.457
3 point fg-att	89-232	78-205
3-point FG pct	.384	.380
3-pt FG made per game	9.9	8.7
Free throws-att	108-157	120-174
Free throw pct	.688	.690
F-Throws made per game	12.0	13.3
Rebounds	321	283
Rebounds per game	35.7	31.4
Rebounding margin	+4.2	-
Assists	152	140
Assists per game	16.9	15.6
Turnovers	99	132
Turnovers per game	11.0	14.7
Turnover margin	+3.7	-
Assist/turnover ratio	1.5	1.1
Steals	71	51
Steals per game	7.9	5.7
Blocks	29	42
Blocks per game	3.2	4.7
Winning streak	1	-
Home win streak	4	-
Attendance	30000	22299
Home games-Avg/Game	4-7500	2-11150
Neutral site-Avg/Game	-	3-4801

Team Results

ream Results				
Date	Opponent		Score	Att.
11/04/2024	at Gonzaga	L	63-101	12000
11/09/2024	vs Arkansas	W	72-67	10207
11/12/2024	Sam Houston	W	104-67	7500
11/17/2024	Tarleton St.	W	104-41	7500
11/21/2024	vs St. John's (NY)	Wot2	99-98	2077
11/22/2024	vs Tennessee	L	62-77	2119
11/27/2024	New Orleans	W	91-60	7500
12/04/2024	at UConn	L	72-76	10299
12/09/2024	Abilene Christian	W	88-57	7500

GAME 10 - NORFOLK STATE 2024-25 BAYLOR GAME-BY-GAME STATISTICS



2024-25 Baylor Men's Basketball Team Game-by-Game All games

Page 1/1 as of Dec 10, 2024

				Tota	I	3-Pointe	ers	Free the	ows		Rebo	ounds	;							
Opponent	Date	Score		FG-FGA	РСТ	3FG-3FGA	РСТ	FT-FTA	РСТ	OFF	DEF	тот	AVG	PF	Α	то	BLK	STL	PTS	AVG
at Gonzaga	11/04/2024	63-101	L	23-62	.371	3-21	.143	14-20	.700	14	18	32	32.0	14	11	12	4	8	63	63.0
vs Arkansas	11/09/2024	72-67	W	27-58	.466	7-24	.292	11-17	.647	9	23	32	32.0	16	12	8	1	6	72	67.5
Sam Houston	11/12/2024	104-67	W	41-70	.586	14-32	.438	8-11	.727	16	26	42	35.3	16	30	15	3	9	104	79.7
Tarleton St.	11/17/2024	104-41	W	31-60	.517	15-32	.469	27-36	.750	18	23	41	36.8	10	22	12	7	15	104	85.8
vs St. John's (NY)	11/21/2024	99-98	Wot2	35-83	.422	15-29	.517	14-23	.609	16	25	41	37.6	18	22	15	5	11	99	88.4
vs Tennessee	11/22/2024	62-77	L	25-59	.424	6-22	.273	6-8	.750	15	14	29	36.2	15	12	12	1	4	62	84.0
New Orleans	11/27/2024	91-60	W	35-72	.486	15-37	.405	6-7	.857	16	21	37	36.3	13	19	6	5	10	91	85.0
at UConn	12/04/2024	72-76	L	27-55	.491	6-17	.353	12-19	.632	13	17	30	35.5	25	9	10	2	3	72	83.4
Abilene Christian	12/09/2024	88-57	W	35-59	.593	8-18	.444	10-16	.625	10	27	37	35.7	17	15	9	1	5	88	83.9
Total		755		279-578	.483	89-232	.384	108-157	.688	127	194	321	35.7	144	152	99	29	71	755	83.9
Opponents		644		223-488	.457	78-205	.380	120-174	.690	86	197	283	31.4	153	140	132	42	51	644	71.6

Baylor Averages

Games Played	Points/ game	FG Pct	3FG Pct	FT Pct	Rebounds/ game	Assists/ game	Turnovers/ game	Assist/Turnover ratio	Steals/ game	Blocks/ game
9	83.9	48.3	38.4	68.8	35.7	16.9	11.0	1.5	7.9	3.2



2024-25 CATEGORY LEADERS



2024-25 Baylor Men's Basketball Category Leaders All games

GAME 10 - NORFOLK STATE

Page 1/3 as of Dec 10, 2024

Points				
##	Player	G	Pts	Pts/G
15	Omier, Norchad	9	140	15.6
2	Nunn, Jayden	9	116	12.9
1	Wright, Robert	9	113	12.6
3	Roach, Jeremy	8	102	12.8
7	Edgecombe, V.J.	8	91	11.4
32	Celestine, Jalen	9	70	7.8
17	Ojianwuna, Josh	9	57	6.3
13	Love, Langston	5	33	6.6
5	Asemota, Jason	6	14	2.3
25	Adegbola, Omar	5	10	2.0
22	Dubravcic, Marino	4	5	1.3
21	Hubbard, Davidson	5	4	0.8

Field Goal Percentage

##	Player	FG	Att	Pct
22	Dubravcic, Marino	1	1	1.000
17	Ojianwuna, Josh	19	26	.731
15	Omier, Norchad	56	91	.615
5	Asemota, Jason	5	10	.500
25	Adegbola, Omar	4	8	.500
1	Wright, Robert	43	87	.494
2	Nunn, Jayden	41	88	.466
3	Roach, Jeremy	38	86	.442
32	Celestine, Jalen	23	56	.411
7	Edgecombe, V.J.	34	85	.400
21	Hubbard, Davidson	2	5	.400
13	Love, Langston	13	35	.371

3-Point FG Percentage

##	Player	3FG	Att	Pct
2	Nunn, Jayden	27	51	.529
1	Wright, Robert	11	24	.458
32	Celestine, Jalen	18	44	.409
3	Roach, Jeremy	14	37	.378
5	Asemota, Jason	2	6	.333
25	Adegbola, Omar	1	3	.333
13	Love, Langston	6	19	.316
7	Edgecombe, V.J.	8	33	.242
15	Omier, Norchad	2	13	.154

Sco	Scoring Average					
##	Player	G	Pts	Pts/G		
15	Omier, Norchad	9	140	15.6		
2	Nunn, Jayden	9	116	12.9		
3	Roach, Jeremy	8	102	12.8		
1	Wright, Robert	9	113	12.6		
7	Edgecombe, V.J.	8	91	11.4		
32	Celestine, Jalen	9	70	7.8		
13	Love, Langston	5	33	6.6		
17	Ojianwuna, Josh	9	57	6.3		
5	Asemota, Jason	6	14	2.3		
25	Adegbola, Omar	5	10	2.0		
22	Dubravcic, Marino	4	5	1.3		
21	Hubbard, Davidson	5	4	0.8		

Field Goal Attempts

##	Player	G	Att	Att/G
15	Omier, Norchad	9	91	10.1
2	Nunn, Jayden	9	88	9.8
1	Wright, Robert	9	87	9.7
3	Roach, Jeremy	8	86	10.8
7	Edgecombe, V.J.	8	85	10.6

Field Goals Made

##	Player	G	Made	Made/G
15	Omier, Norchad	9	56	6.2
1	Wright, Robert	9	43	4.8
2	Nunn, Jayden	9	41	4.6
3	Roach, Jeremy	8	38	4.8
7	Edgecombe, V.J.	8	34	4.3

3-Point FG Attempts

##	Player	G	Att	Att/G
2	Nunn, Jayden	9	51	5.7
32	Celestine, Jalen	9	44	4.9
3	Roach, Jeremy	8	37	4.6
7	Edgecombe, V.J.	8	33	4.1
1	Wright, Robert	9	24	2.7

3-Point FG Made

##	Player	G	Made	Made/G
2	Nunn, Jayden	9	27	3.0
32	Celestine, Jalen	9	18	2.0
3	Roach, Jeremy	8	14	1.8
1	Wright, Robert	9	11	1.2
7	Edgecombe, V.J.	8	8	1.0

GAME 10 - NORFOLK STATE 2024-25 CATEGORY LEADERS



2024-25 Baylor Men's Basketball Category Leaders All games

Page 2/3 as of Dec 10, 2024

Free Throw Percentage

##	Player	Made	Att	Pct
32	Celestine, Jalen	6	6	1.000
13	Love, Langston	1	1	1.000
25	Adegbola, Omar	1	1	1.000
22	Dubravcic, Marino	3	4	.750
1	Wright, Robert	16	22	.727
3	Roach, Jeremy	12	17	.706
15	Omier, Norchad	26	37	.703
17	Ojianwuna, Josh	19	28	.679
7	Edgecombe, V.J.	15	23	.652
2	Nunn, Jayden	7	12	.583
5	Asemota, Jason	2	6	.333

Free Throw Attempts

##	Player	G	Att	Att/G
15	Omier, Norchad	9	37	4.1
17	Ojianwuna, Josh	9	28	3.1
7	Edgecombe, V.J.	8	23	2.9
1	Wright, Robert	9	22	2.4
3	Roach, Jeremy	8	17	2.1

Free Throws Made

##	Player	G	Made	Made/G
15	Omier, Norchad	9	26	2.9
17	Ojianwuna, Josh	9	19	2.1
1	Wright, Robert	9	16	1.8
7	Edgecombe, V.J.	8	15	1.9
3	Roach, Jeremy	8	12	1.5

Rebounds

##	Player	G	Reb	Reb/G
15	Omier, Norchad	9	86	9.6
17	Ojianwuna, Josh	9	56	6.2
7	Edgecombe, V.J.	8	44	5.5
2	Nunn, Jayden	9	30	3.3
32	Celestine, Jalen	9	22	2.4

Rebounds Average

##	Player	G	Reb	Reb/G
15	Omier, Norchad	9	86	9.6
17	Ojianwuna, Josh	9	56	6.2
7	Edgecombe, V.J.	8	44	5.5
2	Nunn, Jayden	9	30	3.3
13	Love, Langston	5	13	2.6

Offensive Rebounds

##	Player	G	OReb	OReb/G
15	Omier, Norchad	9	37	4.1
17	Ojianwuna, Josh	9	23	2.6
7	Edgecombe, V.J.	8	18	2.3
2	Nunn, Jayden	9	9	1.0
32	Celestine, Jalen	9	9	1.0

Defensive Rebounds

##	Player	G	DReb	DReb/G
15	Omier, Norchad	9	49	5.4
17	Ojianwuna, Josh	9	33	3.7
7	Edgecombe, V.J.	8	26	3.3
2	Nunn, Jayden	9	21	2.3
3	Roach, Jeremy	8	13	1.6

Assists

A331	565			
##	Player	G	Ast	Ast/G
1	Wright, Robert	9	41	4.6
3	Roach, Jeremy	8	33	4.1
7	Edgecombe, V.J.	8	24	3.0
2	Nunn, Jayden	9	19	2.1
15	Omier, Norchad	9	17	1.9

Steals				
##	Player	G	Stl	Stl/G
7	Edgecombe, V.J.	8	19	2.4
2	Nunn, Jayden	9	13	1.4
17	Ojianwuna, Josh	9	11	1.2
15	Omier, Norchad	9	10	1.1
1	Wright, Robert	9	6	0.7

Blocked Shots

##	Player	G	Blk	Blk/G
7	Edgecombe, V.J.	8	12	1.5
15	Omier, Norchad	9	7	0.8
32	Celestine, Jalen	9	4	0.4
17	Ojianwuna, Josh	9	3	0.3
2	Nunn, Jayden	9	1	0.1

Minutes

##	Player	G	Min	Min/G
2	Nunn, Jayden	9	271	30:08
15	Omier, Norchad	9	253	28:08
3	Roach, Jeremy	8	251	31:26
1	Wright, Robert	9	242	26:51
7	Edgecombe, V.J.	8	222	27:47

THE LAST TIME ...

THE LAST TIME A BAYLOR TEAM Shot 65 pct from floor	
Shot 60 pct from floor	
Shot less than 30 pct from floor	
Shot 65 pct from 3FG	69.2 (9-13 vs. Texas (3/4/2
Shot 60 pct from 3FG	
Shot less than 15 pct from 3FG	
Shot less than 10 pct from 3FG	
Made 15 3-point field goals	
ailed to make a 3FG	
Shot 95 pct from FT line	
Shot 90 pct from FT line	
Shot less than 40 pct from FT line	
Had 60 Rebounds Had 55 Rebounds	
Had 50 Rebounds	
Had 25 Offensive Rebounds	
Had 20 Offensive Rebounds	
Had 40 Defensive Rebounds	
lad 30 Assists	
lad 25 Assists	
lad 25 Turnovers	
lad 20 Turnovers	
lad fewer than 7 Turnovers	
lad fewer than 6 Turnovers	
lad fewer than 4 Turnovers	
lad O Live-Ball Turnovers	
lad 17 Steals	
lad 15 Steals	
lad 12 Blocked Shots	
Had 10 Blocked Shots	
lad no Blocked Shots	vs. Mich. State (12/16/2
lad two 20-point scorersNorchad Omier (22	!), VJ Edgecombe (20) vs. Tennessee (11/22/2
lad two 25-point scorers Jo Lual-Acuil Jr. (31), Ma	nu Lecomte (25) vs. Savannah State (12/17/1
lad seven double-figure scorers	
lad six double-figure scorers	
lad all five starters score in double figures	
lad all five starters score 15+ points	
lad three reserves score in double figures	
Had no players score in double figures	
Had no starters score in double figures	
lad four players score 15+ points	
lad five players score 15+ points	
lad four players score 18+ points	
Had four players with 5+ assists	
Had two double-doublesNorchad Omier (18p/10	
Had two double-figure reboundersNorchad Omier (18p/10 Scored 50-plus points in first half	
Scored 50-plus points in first half on road Scored 50-plus points in second half	
Scored 50-plus points in second nam Scored 50-plus points in both halves	
Scored 60-plus points in first half	
Scored 60-plus points in first half Scored 60-plus points in second half	60 at Iowa State (1/9/1
Scored 60-plus points in first half Scored 60-plus points in second half Scored fewer than 20 points in 1st half	60 at Iowa State (1/9/1 17 vs. Mich. State (12/16/2
Scored 60-plus points in first half Scored 60-plus points in second half Scored fewer than 20 points in 1st half Scored fewer than 20 points in 2nd half	
Scored 60-plus points in first half Scored 60-plus points in second half Scored fewer than 20 points in 1st half Scored fewer than 20 points in 2nd half Vever trailed in a game	
Scored 60-plus points in first half Scored 60-plus points in second half Scored fewer than 20 points in 1st half Scored fewer than 20 points in 2nd half lever trailed in a game Came back from a 20-point deficit	
Scored 60-plus points in first half Scored 60-plus points in second half Scored fewer than 20 points in 1st half Scored fewer than 20 points in 2nd half Never trailed in a game Same back from a 20-point deficit to win	
Scored 60-plus points in first half Scored 60-plus points in second half Scored fewer than 20 points in 1st half Scored fewer than 20 points in 2nd half lever trailed in a game Same back from a 20-point deficit	
Scored 60-plus points in first half Scored 60-plus points in second half Scored fewer than 20 points in 1st half Scored fewer than 20 points in 2nd half lever trailed in a game Came back from a 20-point deficit	
Scored 60-plus points in first half Scored 60-plus points in second half Scored fewer than 20 points in 1st half Scored fewer than 20 points in 2nd half lever trailed in a game Same back from a 20-point deficit	
Scored 60-plus points in first half Scored 60-plus points in second half Scored fewer than 20 points in 1st half Scored fewer than 20 points in 2nd half Lever trailed in a game Came back from a 20-point deficit	
Scored 60-plus points in first half Scored 60-plus points in second half Scored fewer than 20 points in 1st half Scored fewer than 20 points in 2nd half Vever trailed in a game Came back from a 20-point deficit vs. North Caroli Dvercame a 10-point deficit to win vs. Dvercame a 15-pt deficit to win vs. Dvercame a 15-point deficit to win	
Scored 60-plus points in first half	
Scored 60-plus points in first half Scored 60-plus points in second half Scored fewer than 20 points in 1st half Never trailed in a game Came back from a 20-point deficit	
Scored 60-plus points in first half Scored 60-plus points in second half Scored fewer than 20 points in 1st half Never trailed in a game Came back from a 20-point deficit	
Scored 60-plus points in first half	
Scored 60-plus points in first half	
Scored 60-plus points in first half	
Scored 60-plus points in first half	

THE LAST TIME AN OPPOSING PLAYER

Scored 35 Points	Brandon Clarke (36) vs. Gonzaga (3/23/19)
Scored 30 Points	Max Abmas (33) vs. Texas (3/4/24)
Had 20 Rebounds	Jamahl Mosley (20) vs. Colorado [Kansas City] (3/8/01)
Had 15 Rebounds	Armando Bacott (16) vs. North Carolina (3/19/22)
Had 10 Assists	Ryan Nembhard (11) at Gonzaga (11/4/24)
Had 8 Turnovers	Trae Young (8) vs. Oklahoma (2/27/18)
Had 7 Turnovers	Cam Carter (7) at Oklahoma (1/22/22)
Had 8 Blocked Shots	
Had 7 Blocked Shots	doka Azubuike (7) at Kansas (1/11/20)
Had 5 Steals	J'Wan Roberts (6) vs. Houston (2/24/24)
Had 6 Steals	J'Wan Roberts (6) vs. Houston (2/24/24)
@BAYLORMBB	

THE LAST TIME A BAYLOR PLAYER...

	Kenny Chery (20/10/12) vs. Kansas State (2/15/14)
	Ekpe Udoh (18/17/10) vs. Morgan State (1/6/10)
Recorded a Double-Double Before Halftime	King McClure (12p/10r) vs. George Mason (11/24/18)
Scored 40 Points	Makai Mason (40) vs. TCU (2/2/19)
	Jalen Bridges (32) vs. Texas (3/4/24)
Scored 30 Points in a Road Game	Keyonte George (32) at WVU (1/11/23)
Scored 20 Points in a 1st Half	Jayden Nunn (20) vs. New Orleans (11/27/24)
Scored 20 Points in a 2nd Half	RayJ Dennis (22) vs. Florida (11/24/23)
	Nuni Omot (30) at Kansas State (3/3/18)
Scored 25 Points off the Bench	Terry Maston (26) vs. Mississippi State (3/18/18)
	Langston Love (24) at UCF (1/31/24)
	Jayden Nunn (6-7) 1st half vs. New Orleans (11/27/24)
Made 6+ 3-pointers in a 1st Half	Jayden Nunn (6-7) 1st half vs. New Orleans (11/27/24))
Made 5+ 3-pointers in a 2nd Half	Langston Love (5-6) vs. Nicholls (11/28/23)
Made 7+ 3-pointers in a 2nd Half	MaCio Teague (7-8) vs. Texas Tech (3/7/21)
Had 20 Rebounds	Jo Lual-Acuil Jr. (20) vs. Savannah State (12/17/17)
	Mark Vital (15) vs. Oklahoma State (3/12/21)
Had 8+ Offensive Rebounds	Norchad Omier (8) vs. New Orleans (11/27/24)
	Mark Vital (9) at Arizona (12/15/18)
Had 12 Rebounds in a Half	Johnathan Motley (14 in 2nd half) vs. Texas (1/17/17)
Had 10 Rebounds in a Half	Josh Ojianwuna (10 in 2nd half) at UCONN (12/4/24)
Had 13+ Assists	Jared Butler (13) at Kansas State (12/19/20)
Had 12+ Assists	Dale Bonner (12) vs. McNeese (11/23/22)
Had 11+ Assists	
Had 10+ Assists and 0 Turnovers Ad	lam Flagler (11 AST/0 TO) vs. Northwestern State (12/28/21)
Had 6 Blocked Shots	Freddie Gillespie (6) vs. TCU (2/1/20)
Had 7 Blocked Shots	Jo Lual-Acuil Jr. (7) vs. Oklahoma (2/21/17)
Had 6 Steals	RayJ Dennis (6) vs. John Brown (11/12/23)
Had 7 Steals	Lester Medford (7) vs. Savannah State (11/23/15)
Played 40+ Minutes	Jeremy Roach (44), Norchad Omier (40) (11/21/24)
Played 45+ Minutes	
	Jeremy Roach (3FG) vs. St. John's, 99-98 207 (11/21/24)
	ndsJayden Nunn vs. ISU, 70-68 (2/3/24)
Made a Game-Winning Shot at Buzzer	Jeremy Roach (3FG) vs. St. John's, 99-98 207 (11/21/24)
	s Mario Kegler vs. Texas, 84-83 <i>0T</i> (2/29/19)

THE LAST TIME A BAYLOR OPPONENT...

Scored 100 Points	
Scored 90 Points	
Scored Fewer than 50 Points at Home	
Scored Fewer than 50 Points on the Road	
Scored Fewer than 40 Points	
Shot 65 pct from floor	
Shot 60 pct from floor	
Shot less than 25 pct from floor	
Shot 55 pct from 3FG	
Shot less than 15 pct from 3FG	
Made 15 3-point field goals	
Shot 95 pct from FT line (min. 10 FTs)	
Shot less than 40 pct from FT line	
Had 50 Rebounds	
Had fewer than 20 Rebounds	
Had 20 Offensive Rebounds	
Had 25 Assists	
Had 25 Turnovers	
Had fewer than 5 Turnovers	
Had 13 Steals	
Had 0 Steals	
Had 12+ Blocked Shots Had 10+ Blocked Shots	
Had TO+ Blocked Shots	
Had two 20-point scorers	
Had three 20-point scorers Abdel Nader (26), Georges Nian	
Had five double-figure scorers Abdel Nadel (20), deorges Main	
Had four 15+ point scorers	
Had no double-figure scorers	
Had two double-figure rebounders	
Scored 50-plus points in 1st half	
Scored 50-plus points in 2nd half	
Scored 20 points or fewer in 1st half at home	
Scored 20 points or fewer in 1st half on road	
Scored 20 points of fewer in 2nd half	
Failed to make a 3FG	

2024-25 TEAM SUPERLATIVES



2024-25 Baylor Men's Basketball Team High/Low Analysis All games

Page 1/4 as of Dec 10, 2024

Baylor - Game Highs			
POINTS	104		Tarleton St. (11/17/2024)
	104		Sam Houston (11/12/2024)
	99		vs St. John's (NY) (N) (11/21/2024)
	91		New Orleans (11/27/2024)
	88		Abilene Christian (12/09/2024)
FIELD GOALS MADE	41		Sam Houston (11/12/2024)
	35		Abilene Christian (12/09/2024)
	35		New Orleans (11/27/2024)
	35		vs St. John's (NY) (N) (11/21/2024)
FIELD GOAL ATTEMPTS	83		vs St. John's (NY) (N) (11/21/2024)
	72		New Orleans (11/27/2024)
FIELD GOAL PERCENTAGE	.593	(35-59)	Abilene Christian (12/09/2024)
	.586	(41-70)	Sam Houston (11/12/2024)
3 PT FG MADE	15	(41 /0)	New Orleans (11/27/2024)
	15		vs St. John's (NY) (N) (11/21/2024)
	15		Tarleton St. $(11/17/2024)$
3 PT FG ATTEMPTS	37		New Orleans (11/27/2024)
	37		Tarleton St. (11/17/2024)
	32		Sam Houston (11/1/2024)
3 PT FG PERCENTAGE	.517	(15.20)	vs St. John's (NY) (N) (11/21/2024)
S FI FO PERCENTAGE	.469		
		(15-52)	Tarleton St. (11/17/2024)
FREE THROWS MADE	27		Tarleton St. (11/17/2024)
	14		vs St. John's (NY) (N) (11/21/2024)
	14		at Gonzaga (11/04/2024)
FREE THROW ATTEMPTS	36		Tarleton St. (11/17/2024)
	23	(6.7)	vs St. John's (NY) (N) (11/21/2024)
FREE THROW PERCENTAGE	.857	(6-7)	New Orleans (11/27/2024)
	.750	(27-36)	Tarleton St. (11/17/2024)
	.750	(6-8)	vs Tennessee (N) (11/22/2024)
REBOUNDS	42		Sam Houston (11/12/2024)
	41		vs St. John's (NY) (N) (11/21/2024)
	41		Tarleton St. (11/17/2024)
ASSISTS	30		Sam Houston (11/12/2024)
	22		vs St. John's (NY) (N) (11/21/2024)
	22		Tarleton St. (11/17/2024)
STEALS	15		Tarleton St. (11/17/2024)
	11		vs St. John's (NY) (N) (11/21/2024)
BLOCKED SHOTS	7		Tarleton St. (11/17/2024)
	5		New Orleans (11/27/2024)
	5		vs St. John's (NY) (N) (11/21/2024)
TURNOVERS	15		vs St. John's (NY) (N) (11/21/2024)
	15		Sam Houston (11/12/2024)
FOULS	25		at UConn (12/04/2024)
	18		vs St. John's (NY) (N) (11/21/2024)





2024-25 Baylor Men's Basketball Team High/Low Analysis All games

Page 3/4 as of Dec 10, 2024

Baylor - Game Lows			
POINTS	62		vs Tennessee (N) (11/22/2024)
	63		at Gonzaga (11/04/2024)
	72		at UConn (12/04/2024)
	72		vs Arkansas (N) (11/09/2024)
	88		Abilene Christian (12/09/2024)
FIELD GOALS MADE	23		at Gonzaga (11/04/2024)
	25		vs Tennessee (N) (11/22/2024)
FIELD GOAL ATTEMPTS	55		at UConn (12/04/2024)
	58		vs Arkansas (N) (11/09/2024)
FIELD GOAL PERCENTAGE	.371	(23-62)	at Gonzaga (11/04/2024)
	.422	(35-83)	vs St. John's (NY) (N) (11/21/2024)
3 PT FG MADE	3		at Gonzaga (11/04/2024)
	6		at UConn (12/04/2024)
	6		vs Tennessee (N) (11/22/2024)
3 PT FG ATTEMPTS	17		at UConn (12/04/2024)
	18		Abilene Christian (12/09/2024)
3 PT FG PERCENTAGE	.143	(3-21)	at Gonzaga (11/04/2024)
	.273	(6-22)	vs Tennessee (N) (11/22/2024)
FREE THROWS MADE	6		New Orleans (11/27/2024)
	6		vs Tennessee (N) (11/22/2024)
FREE THROW ATTEMPTS	7		New Orleans (11/27/2024)
	8		vs Tennessee (N) (11/22/2024)
FREE THROW PERCENTAGE	.609	(14-23)	vs St. John's (NY) (N) (11/21/2024)
	.625	(10-16)	Abilene Christian (12/09/2024)
REBOUNDS	29		vs Tennessee (N) (11/22/2024)
	30		at UConn (12/04/2024)
ASSISTS	9		at UConn (12/04/2024)
	11		at Gonzaga (11/04/2024)
STEALS	3		at UConn (12/04/2024)
	4		vs Tennessee (N) (11/22/2024)
BLOCKED SHOTS	1		Abilene Christian (12/09/2024)
	1		vs Tennessee (N) (11/22/2024)
	1		vs Arkansas (N) (11/09/2024)
TURNOVERS	6		New Orleans (11/27/2024)
	8		vs Arkansas (N) (11/09/2024)
FOULS	10		Tarleton St. (11/17/2024)
	13		New Orleans (11/27/2024)



2024-25 OPPONENT SUPERLATIVES



2024-25 Baylor Men's Basketball Team High/Low Analysis All games

Page 2/4 as of Dec 10, 2024

Opponent - Game Highs			
POINTS	101		at Gonzaga (11/04/2024)
	98		vs St. John's (NY) (N) (11/21/2024)
	77		vs Tennessee (N) (11/22/2024)
	76		at UConn (12/04/2024)
	67		Sam Houston (11/12/2024)
	67		vs Arkansas (N) (11/09/2024)
FIELD GOALS MADE	40		at Gonzaga (11/04/2024)
	34		vs St. John's (NY) (N) (11/21/2024)
FIELD GOAL ATTEMPTS	71		at Gonzaga (11/04/2024)
	62		vs St. John's (NY) (N) (11/21/2024)
FIELD GOAL PERCENTAGE	.563	(40-71)	at Gonzaga (11/04/2024)
	.548	(34-62)	vs St. John's (NY) (N) (11/21/2024)
3 PT FG MADE	14		vs St. John's (NY) (N) (11/21/2024)
	13		at Gonzaga (11/04/2024)
3 PT FG ATTEMPTS	31		at Gonzaga (11/04/2024)
	28		Sam Houston (11/12/2024)
3 PT FG PERCENTAGE	.583	(14-24)	vs St. John's (NY) (N) (11/21/2024)
	.444	(12-27)	vs Tennessee (N) (11/22/2024)
FREE THROWS MADE	26		at UConn (12/04/2024)
	17		Abilene Christian (12/09/2024)
	17		vs Tennessee (N) (11/22/2024)
FREE THROW ATTEMPTS	33		at UConn (12/04/2024)
	28		vs St. John's (NY) (N) (11/21/2024)
FREE THROW PERCENTAGE	.824	(14-17)	vs Arkansas (N) (11/09/2024)
	.788	(26-33)	at UConn (12/04/2024)
REBOUNDS	46		at Gonzaga (11/04/2024)
	41		vs St. John's (NY) (N) (11/21/2024)
ASSISTS	24		at Gonzaga (11/04/2024)
	22		vs St. John's (NY) (N) (11/21/2024)
STEALS	9		vs St. John's (NY) (N) (11/21/2024)
	8		vs Tennessee (N) (11/22/2024)
	8		at Gonzaga (11/04/2024)
BLOCKED SHOTS	11		vs St. John's (NY) (N) (11/21/2024)
	8		at UConn (12/04/2024)
TURNOVERS	28		Tarleton St. (11/17/2024)
	18		vs St. John's (NY) (N) (11/21/2024)
FOULS	26		Tarleton St. (11/17/2024)
	19		at UConn (12/04/2024)
	19		vs Arkansas (N) (11/09/2024)



2024-25 OPPONENT SUPERLATIVES



2024-25 Baylor Men's Basketball Team High/Low Analysis All games

Page 4/4 as of Dec 10, 2024

INTS	41 57 60		Tarleton St. (11/17/2024) Abilene Christian (12/09/2024)
	60		Abilana Christian (12/00/2024)
			New Orleans (11/27/2024)
	67		Sam Houston (11/12/2024)
	67		vs Arkansas (N) (11/09/2024)
LD GOALS MADE	15		Tarleton St. (11/17/2024)
	19		Abilene Christian (12/09/2024)
LD GOAL ATTEMPTS	39		Tarleton St. (11/17/2024)
	46		at UConn (12/04/2024)
	46		vs Tennessee (N) (11/22/2024)
LD GOAL PERCENTAGE	.345	(19-55)	Abilene Christian (12/09/2024)
	.385	(20-52)	New Orleans (11/27/2024)
	.385	(15-39)	Tarleton St. (11/17/2024)
PT FG MADE	2		Abilene Christian (12/09/2024)
	5		Tarleton St. (11/17/2024)
	5		vs Arkansas (N) (11/09/2024)
PT FG ATTEMPTS	14		Abilene Christian (12/09/2024)
	14		Tarleton St. (11/17/2024)
PT FG PERCENTAGE	.143	(2-14)	Abilene Christian (12/09/2024)
	.250	(5-20)	vs Arkansas (N) (11/09/2024)
EE THROWS MADE	5		Sam Houston (11/12/2024)
	6		Tarleton St. (11/17/2024)
EE THROW ATTEMPTS	9		Sam Houston (11/12/2024)
	11		Tarleton St. (11/17/2024)
EE THROW PERCENTAGE	.545	(6-11)	Tarleton St. (11/17/2024)
	.556	(5-9)	Sam Houston (11/12/2024)
BOUNDS	18		Tarleton St. (11/17/2024)
	21		Sam Houston (11/12/2024)
SISTS	10		Abilene Christian (12/09/2024)
	11		New Orleans (11/27/2024)
	11		Tarleton St. (11/17/2024)
EALS	2		New Orleans (11/27/2024)
	3		at UConn (12/04/2024)
	3		Tarleton St. (11/17/2024)
OCKED SHOTS	2		New Orleans (11/27/2024)
	2		Sam Houston (11/12/2024)
RNOVERS	7		at UConn (12/04/2024)
	10		Abilene Christian (12/09/2024)
ULS	10		New Orleans (11/27/2024)
	14		vs Tennessee (N) (11/22/2024)



2024-25 BAYLOR INDIVIDUAL SUPERLATIVES



2024-25 Baylor Men's Basketball Player Highs Analysis All games

Page 1/2 as of Dec 10, 2024

Baylor - Individual Game Highs

POINTS 24 Norchad Omier vs St. John's (NY) (N) (11/21/2024) 23 jayden Nunn vs New Orleans (11/27/2024) 22 24 Robert Wright at UConn (12/04/2024) 22 25 Norchad Omier vs Tennessee (N) (11/22/2024) 22 20 V.J. Edgecombe vs Tennessee (N) (11/22/2024) 22 20 Jalen Celestine vs Tarleton St. (11/17/2024) 21 Robert Wright at UConn (12/04/2024) 20 Jalen Celestine vs Tarleton St. (11/17/2024) FIELD GOAL ATTEMPTS 18 18 Jeremy Roach vs St. John's (NY) (N) (11/21/2024) FIELD GOAL PERCENTAGE (min 5 made) 1.000 1000 (7-7) Norchad Omier vs St. John's (NY) (N) (11/21/2024) 3 PT FG MADE 7 Jayden Nunn vs New Orleans (11/27/2024) 3 PT FG ATTEMPTS 10 Jayden Nunn vs Sam Houston (11/12/2024) 3 PT FG PERCENTAGE (min 2 made) 1.000 (4-4) 100 Jayden Nunn vs New Orleans (11/27/2024) 3 PT FG PERCENTAGE (min 2 made) 1.000 (4-4) 1000 (4-4) Jayden Nunn vs Sam Houston (11/12/2024) 8 V.J.		· · · · ·		
22 Robert Wright at UConn (12/04/2024) 22 Norchad Omier vs Tennessee (N) (11/22/2024) 20 Ligremy Roach vs St. John's (NY) (N) (11/22/2024) 20 Jalen Celestine vs Tarleton St. (11/17/2024) 20 Jalen Celestine vs Tarleton St. (11/17/2024) 21 Norchad Omier vs St. John's (NY) (N) (11/22/2024) 22 Permy Roach vs St. John's (NY) (N) (11/22/2024) 23 Permy Roach vs St. John's (NY) (N) (11/22/2024) FIELD GOAL ATTEMPTS 18 24 Jeremy Roach vs St. John's (NY) (N) (11/22/2024) FIELD GOAL PERCENTAGE (min 5 made) 10 30 TC*Ad Omier vs St. John's (NY) (N) (11/22/2024) 3 PT FG MADE 7 3 PT FG MADE 7 3 PT FG ATTEMPTS 10 3 PT FG ATTEMPTS 10 3 PT FG PERCENTAGE (min 2 made) 1.000 3 PT FG PERCENTAGE (min 2 made) 1.000 4.45 Jayden Nunn vs New Orleans (11/27/2024) 8 Jeremy Roach vs Tarleton St. (11/17/2024) 9 Robert Wright vs St. John's (NY) (N) (11/21/2024) 10 Jayden Nunn vs Sam Houston (11/29/2024)	POINTS			Norchad Omier vs St. John's (NY) (N) (11/21/2024)
22Norchad Omier vs Tennessee (N) (11/22/2024)20V.J. Edgecombe vs Tennessee (N) (11/22/2024)20Jeremy Roach vs S. John's (NY) (N) (11/21/2024)20Jalen Celestine vs Tarleton St. (11/17/2024)20P20Norchad Omier vs St. John's (NY) (N) (11/21/2024)21P22Norchad Omier vs St. John's (NY) (N) (11/21/2024)23PiELD GOAL ATTEMPTS241825Jayden Nun vs New Orleans (11/27/2024)26Norchad Omier vs St. John's (NY) (N) (11/21/2024)27Norchad Omier vs St. John's (NY) (N) (11/21/2024)28Norchad Omier vs St. John's (NY) (N) (11/21/2024)39TFG MADE1.00039TFG MADE30(8-10)39PF GATTEMPTS30(4-5)39Jayden Nun vs New Orleans (11/27/2024)39BY FG PERCENTAGE (min 2 made)30(4-5)		23		Jayden Nunn vs New Orleans (11/27/2024)
20V.J. Edgecombe vs Tennessee (N) (11/22/2024) Jeremy Roach vs St. John's (NY) (N) (11/21/2024)FIELD GOALS MADE9Robert Wright at UConn (12/04/2024) Norchad Omier vs St. John's (NY) (N) (11/21/2024)FIELD GOAL ATTEMPTS18Jeremy Roach vs St. John's (NY) (N) (11/21/2024)FIELD GOAL PERCENTAGE (min S made)1.000(7-7)FIELD GOAL PERCENTAGE (min S made)1.000(7-7)SPT FG MADE7Jayden Nunn vs New Orleans (11/27/2024)3 PT FG MADE7Jayden Nunn vs New Orleans (11/27/2024)3 PT FG MADE7Jayden Nunn vs New Orleans (11/27/2024)3 PT FG MADE10Jayden Nunn vs New Orleans (11/27/2024)3 PT FG ATTEMPTS10Jayden Nunn vs New Orleans (11/27/2024)3 PT FG PERCENTAGE (min 2 made)1.000(4-4)3 PT FG PERCENTAGE (min 2 made)1.000(4-4)4Jayden Nunn vs New Orleans (11/27/2024)5Jalen Celestine vs 5t. John's (NY) (N) (11/21/2024)6Norchad Omier vs 5t. John's (NY) (N) (11/21/2024)7Jalen Celestine vs 5t. John's (NY) (N) (11/21/2024)7Norchad Omier vs 5t. John's (NY) (N) (11/21/2024)8Jalen Celestine vs 5t. John's (NY) (N) (11/21/2024)9(4-4)100(4-4)110VJ. Edgecombe vs Tarleton 5t. (11/17/2024)1111(4-4)1111(4-4) <th></th> <th>22</th> <th></th> <th>Robert Wright at UConn (12/04/2024)</th>		22		Robert Wright at UConn (12/04/2024)
20Jeremy Roach vs St. John's (NY) (N) (11/21/2024) Jalen Celestine vs Tarleton St. (11/17/2024)FIELD GOALS MADE9Robert Wright at UConn (12/04/2024)FIELD GOAL ATTEMPTS18Jeremy Roach vs New Orleans (11/27/2024)FIELD GOAL PERCENTAGE (min 5 made)1.000(7-7)Norchad Omier vs St. John's (NY) (N) (11/21/2024)FIELD GOAL PERCENTAGE (min 5 made)1.000(7-7)Norchad Omier vs St. John's (NY) (N) (11/21/2024)S PT FG MADE7Jayden Nunn vs New Orleans (11/27/2024)3 PT FG ATTEMPTS10Jayden Nunn vs Sam Houston (11/12/2024)3 PT FG PERCENTAGE (min 2 made)1.000(4-4)Jayden Nunn vs New Orleans (11/27/2024)3 PT FG PERCENTAGE (min 2 made)1.000(4-4)Jayden Nunn vs New Orleans (11/27/2024)3 PT FG PERCENTAGE (min 2 made)1.000(4-4)Jayden Nunn vs Sam Houston (11/12/2024)3 PT FG PERCENTAGE (min 2 made)1.000(4-4)Jayden Nunn vs Abilene Christian (12/09/2024)600(4-5)Robert Wright vs St. John's (NY) (N) (11/21/2024)71.000(4-4)Jayden Nunn vs Abilene Christian (12/09/2024)71.000(4-5)Robert Wright vs St. John's (NY) (N) (11/21/2024)71.000(4-4)Jayden Nun vs Abilene Christian (12/09/2024)71.000(4-5)Robert Wright vs St. John's (NY) (N) (11/21/2024)71.000(4-5)Robert Wright vs St. John's (NY) (N) (11/21/2024)71.000(4-6)Jabilene Christian (12/07/2024)71.000(4-6)Robe		22		Norchad Omier vs Tennessee (N) (11/22/2024)
120jalen Celestine vs Tarleton St. (11/17/2024)FIELD GOALS MADE9Robert Wright at U Conn (12/04/2024)FIELD GOAL ATTEMPTS18Jeremy Roach vs New Orleans (11/27/2024)FIELD GOAL PERCENTAGE (min 5 made)1.000(7-7)Norchad Omier vs St. John's (NY) (N) (11/21/2024)Norchad Omier vs St. John's (NY) (N) (11/21/2024)FIELD GOAL PERCENTAGE (min 5 made)1.000(7-7)Norchad Omier vs St. John's (NY) (N) (11/21/2024)Jayden Nunn vs New Orleans (11/27/2024)3 PT FG MADE7Jayden Nunn vs New Orleans (11/27/2024)3 PT FG ATTEMPTS10Jayden Nunn vs New Orleans (11/27/2024)3 PT FG PERCENTAGE (min 2 made)1.000(4-4)3 PT FG PERCENTAGE (min 2 made)1.000(4-4)3 PT FG PERCENTAGE (min 2 made)1.000(4-4)1000(4-4)Jayden Nunn vs Sam Houston (11/17/2024)FREE THROWS MADE8V.J.Cagecombe vs Tarleton St. (11/17/2024)FREE THROW ATTEMPTS10Norchad Omier vs St. John's (NY) (N) (11/21/2024)FREE THROW PERCENTAGE (min 3 made)1.000(6-6)1000(4-4)Jalen Celestine vs Tarleton St. (11/17/2024)FREE THROW PERCENTAGE (min 3 made)1.000(6-6)11V.J.Edgecombe vs Tarleton St. (11/17/2024)REBOUNDS14Jalen Celestine vs St. John's (NY) (N) (11/21/2024)REBOUNDS14Jalen Celestine vs Tarleton St. (11/17/2024)REBOUNDS14Jalen Celestine vs Tarleton St. (11/17/2024)REBOUNDS14Jalen Celestine vs Tarleton St. (11/17/		20		V.J. Edgecombe vs Tennessee (N) (11/22/2024)
FIELD GOALS MADE 9 Robert Wright at UConn (12/04/2024) FIELD GOAL ATTEMPTS 18 Jeremy Roach vs New Orleans (11/27/2024) FIELD GOAL PERCENTAGE (min 5 made) 1.000 (7-7) Norchad Omier vs St. John's (WY) (N) (11/21/2024) FIELD GOAL PERCENTAGE (min 5 made) 1.000 (7-7) Norchad Omier vs St. John's (WY) (N) (11/22/2024) 3 PT FG MADE 7 Jayden Nunn vs New Orleans (11/27/2024) Jayden Nunn vs New Orleans (11/27/2024) 3 PT FG ATTEMPTS 10 Jayden Nunn vs Sam Houston (11/12/2024) Jayden Nunn vs New Orleans (11/27/2024) 3 PT FG PERCENTAGE (min 2 made) 1.000 (4-4) Jayden Nunn vs Abilene Christian (12/09/2024) 3 PT FG PERCENTAGE (min 2 made) 1.000 (4-4) Jayden Nunn vs Abilene Christian (12/09/2024) 3 PT FG PERCENTAGE (min 2 made) 1.000 (4-4) Jayden Nunn vs Abilene Christian (12/09/2024) 8 USEGRECONS MADE 8 VJ. Edgeconbe vs Tarleton St. (11/17/2024) 9 Kobert Wright vs St. John's (NY) (N) (11/21/2024) Norchad Omier vs St. John's (NY) (N) (11/21/2024) 9 REE THROWS MADE 8 VJ. Edgeconbe vs Tarleton St. (11/17/2024) 9 Norch		20		Jeremy Roach vs St. John's (NY) (N) (11/21/2024)
9 Norchad Omier vs St. John's (NY) (N) (11/21/2024) FIELD GOAL ATTEMPTS 18 9 Norchad Omier vs St. John's (NY) (N) (11/21/2024) FIELD GOAL PERCENTAGE (min 5 made) 1.000 1 Norchad Omier vs St. John's (NY) (N) (N) (11/21/2024) 3 PT FG MADE 7 1 Jayden Nunn vs New Orleans (11/27/2024) 3 PT FG ATTEMPTS 10 1 Jayden Nunn vs New Orleans (11/27/2024) 3 PT FG PERCENTAGE (min 2 made) 10 1 Jayden Nunn vs Sam Houston (11/12/2024) 3 PT FG PERCENTAGE (min 2 made) 1.000 1 Jayden Nunn vs Sam Houston (11/12/2024) 3 PT FG PERCENTAGE (min 2 made) 1.000 1 Jayden Nunn vs Sam Houston (11/12/2024) 800 (4-5) 1 Jayden Nunn vs Sam Houston (11/12/2024) 800 (4-5) 800 (4-5) 800 (4-5) 800 (4-5) 800 (4-5) 800 (4-5) 800 (4-5) 800 (4-6) <tr< th=""><th></th><th>20</th><th></th><th>Jalen Celestine vs Tarleton St. (11/17/2024)</th></tr<>		20		Jalen Celestine vs Tarleton St. (11/17/2024)
FIELD GOAL ATTEMPTS 18 Jeremy Roach vs New Orleans (11/27/2024) FIELD GOAL PERCENTAGE (min 5 made) 1.000 (7-7) Norchad Omier vs St. John's (NY) (N) (11/21/2024) S PT FG MADE 7 Jayden Nunn vs New Orleans (11/27/2024) 3 PT FG MADE 7 Jayden Nunn vs New Orleans (11/27/2024) 3 PT FG ATTEMPTS 10 Jayden Nunn vs Sam Houston (11/12/2024) 3 PT FG PERCENTAGE (min 2 made) 1.000 (4-4) Jayden Nunn vs Sam Houston (11/12/2024) 3 PT FG PERCENTAGE (min 2 made) 1.000 (4-4) Jayden Nunn vs Sam Houston (11/12/2024) 800 (4-5) Jalen Celestine vs St. John's (NY) (N) (11/21/2024) (4-5) 800 (4-5) Robert Wright vs St. John's (NY) (N) (11/21/2024) 90 Robert Wright vs St. John's (NY) (N) (11/21/2024) (4-5) 91 VJ. Edgecombe vs Tarleton St. (11/17/2024) 92 Ret THROW ATTEMPTS 11 VJ. Edgecombe vs Tarleton St. (11/17/2024) 91 Norchad Omier vs St. John's (NY) (N) (11/21/2024) 10 91 Norchad Omier vs St. John's (NY) (N) (11/21/2024) 10 92 REBOUNDS 11 <	FIELD GOALS MADE	9		Robert Wright at UConn (12/04/2024)
18Norchad Omier vs St. John's (NY) (N) (11/21/2024)FIELD GOAL PERCENTAGE (min 5 made)1.000(7-7)Norchad Omier vs Abliene Christian (12/09/2024)3 PT FG MADE7Jayden Nunn vs New Orleans (11/27/2024)3 PT FG MADE7Jayden Nunn vs New Orleans (11/27/2024)3 PT FG ATTEMPTS10Jayden Nunn vs New Orleans (11/27/2024)3 PT FG PERCENTAGE (min 2 made)100(4-4)3 PT FG PERCENTAGE (min 2 made)1.000(4-4)3 PT FG PERCENTAGE (min 2 made)1.000(4-4)3 PT FG PERCENTAGE (min 2 made)1.000(4-4)3 PT FG PERCENTAGE (min 3 made)8V.J. Edgecombe vs Tarleton St. (11/17/2024)FREE THROW ATTEMPTS11V.J. Edgecombe vs Tarleton St. (11/17/2024)FREE THROW PERCENTAGE (min 3 made)1.000(6-6)1.000(4-4)Jalen Celstine vs Tarleton St. (11/17/2024)FREE THROW PERCENTAGE (min 3 made)1.000(6-6)1.000(4-4)Jalen Celstine vs Tarleton St. (11/17/2024)1.000(4-4)Jalen Celstine vs Tarleton St. (11/17/2024)FREE THROW PERCENTAGE (min 3 made)1.000(6-6)1.000(4-4)Jalen Celstine vs Tarleton St. (11/17/2024)1.000(4-4)Jalen Celstine vs Tarleton St. (11/17/2024) </th <th></th> <th>9</th> <th></th> <th>Norchad Omier vs St. John's (NY) (N) (11/21/2024)</th>		9		Norchad Omier vs St. John's (NY) (N) (11/21/2024)
18Norchad Omier vs St. John's (NY) (N) (11/21/2024)FIELD GOAL PERCENTAGE (min 5 made)1.000(7-7)Norchad Omier vs Abilene Christian (12/09/2024)3 PT FG MADE7Jayden Nunn vs New Orleans (11/27/2024)3 PT FG ATTEMPTS10Jayden Nunn vs New Orleans (11/27/2024)3 PT FG PERCENTAGE (min 2 made)10Jayden Nunn vs New Orleans (11/27/2024)3 PT FG PERCENTAGE (min 2 made)1.000(4-4)3 PT FG PERCENTAGE (min 3 made)1.000(4-4)6Jayden Nunn vs Abilene Christian (12/09/2024)78V.J. Edgecombe vs Tarleton St. (11/17/2024)79Robert Wright vs St. John's (NY) (N) (11/21/2024)7910Norchad Omier vs St. John's (NY) (N) (11/21/2024)791.000(6-6)91.000(4-4)101.000(4-4)101.000(4-4)10Norchad Omier vs St. John's (NY) (N) (11/21/2024)71.000(6-6)1000(4-4)1000(4-4)10001.0001000(4-4)10001.0001000(4-4)10001.0001000(4-4)10001.00010001.00010001.00010001.00010001.0001000<	FIELD GOAL ATTEMPTS	18		Jeremy Roach vs New Orleans (11/27/2024)
FIELD GOAL PERCENTAGE (min 5 made) 1.000 (7-7) Norchad Omier vs Abilene Christian (12/09/2024) 3 PT FG MADE 7 Jayden Nunn vs New Orleans (11/27/2024) 3 PT FG MADE 7 Jayden Nunn vs Sam Houston (11/12/2024) 3 PT FG ATTEMPTS 10 Jayden Nunn vs Sam Houston (11/12/2024) 3 PT FG PERCENTAGE (min 2 made) 1.000 (4-4) Jayden Nunn vs Sam Houston (11/12/2024) 3 PT FG PERCENTAGE (min 2 made) 1.000 (4-5) Jalen Celestine vs 5t. John's (NY) (N) (11/21/2024) REE THROWS MADE 8 V.J. Edgecombe vs Tarleton St. (11/17/2024) FREE THROW S MADE 8 V.J. Edgecombe vs Tarleton St. (11/17/2024) FREE THROW PERCENTAGE (min 3 made) 1.000 (6-6) Josh Ojianwuna vs Tarleton St. (11/17/2024) FREE THROW PERCENTAGE (min 3 made) 1.000 (6-4) Jalen Celestine vs Tarleton St. (11/17/2024) FREE THROW PERCENTAGE (min 3 made) 1.000 (6-4) Josh Ojianwuna vs Tarleton St. (11/17/2024) FREE THROW PERCENTAGE (min 3 made) 1.000 (6-4) Jalen Celestine vs Tarleton St. (11/17/2024) FREE THROW PERCENTAGE (min 3 made) 1.000 (6-4) Jalen Celestine vs Tarleton S		18		
.800 (8-10) Norchad Omier vs Tennessee (N) (11/22/2024) 3 PT FG MADE 7 jayden Nunn vs New Orleans (11/27/2024) 3 PT FG ATTEMPTS 10 jayden Nunn vs Sam Houston (11/12/2024) 3 PT FG PERCENTAGE (min 2 made) 10 jayden Nunn vs Sam Houston (11/12/2024) 3 PT FG PERCENTAGE (min 2 made) 1.000 (4-4) jayden Nunn vs Sam Houston (11/12/2024) 3 PT FG PERCENTAGE (min 2 made) 1.000 (4-4) jayden Nunn vs Sam Houston (11/12/2024) 6 Jayden Nunn vs Sam Houston (11/12/2024) 8 Jayden Nunn vs Sam Houston (11/12/2024) 7 8 Jayden Nunn vs Sam Houston (11/12/2024) 10/12/12/2024) 8 V.J. Edgecombe vs Tarleton St. (11/17/2024) 10/12/12/2024) 9 Reter THROW S MADE 8 V.J. Edgecombe vs Tarleton St. (11/17/2024) 9 Norchad Omier vs St. John's (NY) (N) (11/21/2024) 10/12/12/2024) 9 Norchad Omier vs St. John's (NY) (N) (11/21/2024) 10/12/12/2024) 10 (4-4) Jalen Celestine vs Tarleton St. (11/17/2024) 10 (4-4) Jalen Celestine vs Tarleton St. (11/17/2024) 10 (4-4)	FIELD GOAL PERCENTAGE (min 5 made)	1.000	(7-7)	
3 PT FG MADE 7 Jayden Nunn vs New Orleans (11/27/2024) 3 PT FG ATTEMPTS 10 Jayden Nunn vs Sam Houston (11/12/2024) 3 PT FG ATTEMPTS 10 Jayden Nunn vs New Orleans (11/27/2024) 3 PT FG PERCENTAGE (min 2 made) 1.000 (4-4) Jayden Nunn vs Abilene Christian (12/09/2024) 3 PT FG PERCENTAGE (min 2 made) 1.000 (4-4) Jayden Nunn vs Abilene Christian (12/09/2024) 3 PT FG PERCENTAGE (min 2 made) 1.000 (4-5) Jalen Celestine vs St. John's (NY) (N) (11/21/2024) Rete THROWS MADE 8 V.J. Edgecombe vs Tarleton St. (11/17/2024) FREE THROW ATTEMPTS 11 V.J. Edgecombe vs Tarleton St. (11/17/2024) FREE THROW PERCENTAGE (min 3 made) 1.000 (6-6) Josh Ojianvuna vs Tarleton St. (11/17/2024) FREE THROW PERCENTAGE (min 3 made) 1.000 (6-6) Josh Ojianvuna vs Tarleton St. (11/17/2024) I Jound (4-4) Jalen Celestine vs Numun vs New Orleans (11/27/2024) Jalen Celestine vs Tarleton St. (11/17/2024) FREE THROW PERCENTAGE (min 3 made) 1.000 (6-6) Josh Ojianvuna vs Tarleton St. (11/17/2024) I Jalen Celestine vs St. John's (NY) (N) (N) (N) (N) (N) (N) (N) (N) (N) (N				:
STEALSStateStateJayden Nunn vs Sam Houston (11/12/2024)3 PT FG ATTEMPTS10Jayden Nunn vs New Orleans (11/27/2024)3 PT FG PERCENTAGE (min 2 made)1.000(4-4)Jayden Nunn vs Sam Houston (11/12/2024)3 PT FG PERCENTAGE (min 2 made)1.000(4-4)Jayden Nunn vs Abilene Christian (12/09/2024)3 PT FG PERCENTAGE (min 2 made)1.000(4-5)Jalen Celestine vs St. John's (NY) (N) (11/21/2024)REE THROWS MADE8VJ. Edgecombe vs Tarleton St. (11/17/2024)FREE THROW ATTEMPTS8VJ. Edgecombe vs Tarleton St. (11/17/2024)FREE THROW PERCENTAGE (min 3 made)1.000(6-6)1.000(4-4)Jalen Celestine vs St. John's (NY) (N) (11/21/2024)FREE THROW PERCENTAGE (min 3 made)1.000(6-6)1.000(4-4)Jalen Celestine vs Tarleton St. (11/17/2024)REBOUNDS1.000(4-4)Jalen Celestine vs Tarleton St. (11/17/2024)REBOUNDS1.000(4-4)Jalen Celestine vs Tarleton St. (11/17/2024)REBOUNDS1.000(4-4)Jalen Celestine vs Tarleton St. (11/17/2024)ASSISTS9Robert Wright vs Tarleton St. (11/17/2024)ASSISTS9Robert Wright vs Tarleton St. (11/17/2024)ASSISTS9Robert Wright vs Tarleton St. (11/17/2024)ASSISTS9Jeremy Roach vs New Orleans (11/27/2024)ASSISTS9Jeremy Roach vs Sam Houston (11/2/2024)44VJ. Edgecombe vs Tarleton St. (11/17/2024)44VJ. Edgecombe vs Tarleton St. (11/17/2024) <td< th=""><th>3 PT EG MADE</th><th></th><th>(0 20)</th><th></th></td<>	3 PT EG MADE		(0 20)	
3 PT FG ATTEMPTS 10 Jayden Nunn vs New Orleans (11/27/2024) 3 PT FG PERCENTAGE (min 2 made) 1.000 (4-4) Jayden Nunn vs Sam Houston (11/12/2024) 3 PT FG PERCENTAGE (min 2 made) 1.000 (4-4) Jayden Nunn vs Abilene Christian (12/09/2024) 3 PT FG PERCENTAGE (min 2 made) 1.000 (4-4) Jayden Nunn vs Abilene Christian (12/09/2024) 3 Robert Wright vs St. John's (NY) (N) (11/21/2024) Robert Wright vs St. John's (NY) (N) (11/21/2024) FREE THROWS MADE 8 V.J. Edgecombe vs Tarleton St. (11/17/2024) FREE THROW ATTEMPTS 11 V.J. Edgecombe vs Tarleton St. (11/17/2024) FREE THROW PERCENTAGE (min 3 made) 1.000 (6-6) Josh Ojianwuna vs Tarleton St. (11/17/2024) FREE THROW PERCENTAGE (min 3 made) 1.000 (4-4) Jalen Celestine vs Tarleton St. (11/17/2024) FREE THROW PERCENTAGE (min 3 made) 1.000 (4-4) Jalen Celestine vs Tarleton St. (11/17/2024) FREE THROW PERCENTAGE (min 3 made) 1.000 (4-4) Jalen Celestine vs Tarleton St. (11/17/2024) FREE THROW PERCENTAGE (min 3 made) 1.000 (4-4) Jalen Celestine vs Tarleton St. (11/17/2024) FREE THROW PERCENTAGE (min 3 made) <				
8 jeremy Roach vs Tarleton St. (11/17/2024) 3 PT FG PERCENTAGE (min 2 made) 1.000 (4-4) Jayden Nunn vs Sam Houston (11/12/2024) 3 PT FG PERCENTAGE (min 2 made) 1.000 (4-5) Jalen Celestine vs St. John's (NY) (N) (11/21/2024) R000 (4-5) Robert Wright vs St. John's (NY) (N) (11/21/2024) Robert Wright vs St. John's (NY) (N) (11/21/2024) FREE THROWS MADE 8 V.J. Edgecombe vs Tarleton St. (11/17/2024) FREE THROW ATTEMPTS 111 Norchad Omier vs St. John's (NY) (N) (11/21/2024) FREE THROW PERCENTAGE (min 3 made) 1.000 (6-6) Josh Ojianwuna vs Tarleton St. (11/17/2024) FREE THROW PERCENTAGE (min 3 made) 1.000 (4-4) Jalen Celestine vs Tarleton St. (11/17/2024) FREE THROW PERCENTAGE (min 3 made) 1.000 (4-4) Josh Ojianwuna vs Tarleton St. (11/17/2024) FREE THROW PERCENTAGE (min 3 made) 1.000 (4-4) Jalen Celestine vs Tarleton St. (11/17/2024) FREE THROW PERCENTAGE (min 3 made) 1.000 (4-4) Jalen Celestine vs Tarleton St. (11/17/2024) FREBOUNDS 1.000 (4-4) Josh Ojianwuna vs Tarleton St. (11/17/2024) REBOUNDS 1 Josh O	3 DT EC ATTEMPTS			•••
8Jayden Nunn vs Sam Houston (11/12/2024)3 PT FG PERCENTAGE (min 2 made)1.000(4-4)Jayden Nunn vs Abilene Christian (12/09/2024).800(4-5)Jalen Celestine vs St. John's (NY) (N) (11/21/2024).800(4-5)Robert Wright vs St. John's (NY) (N) (11/21/2024)FREE THROWS MADE8V.J. Edgecombe vs Tarleton St. (11/17/2024)6Norchad Omier vs St. John's (NY) (N) (11/21/2024)6Josh Ojianwuna vs Tarleton St. (11/17/2024)711V.J. Edgecombe vs Tarleton St. (11/17/2024)710Norchad Omier vs St. John's (NY) (N) (11/21/2024)710Norchad Omier vs St. John's (NY) (N) (11/21/2024)710Norchad Omier vs St. John's (NY) (N) (11/21/2024)710(6-6)7Josh Ojianwuna vs Tarleton St. (11/17/2024)71.000(4-4)10Norchad Omier vs St. John's (NY) (N) (11/21/2024)71.000(4-4)10Norchad Omier vs St. John's (NY) (N) (11/21/2024)71.000(4-4)10Norchad Omier vs St. John's (NY) (N) (11/21/2024)71.000(4-4)10Independent vs Tarleton St. (11/17/2024)81.000(4-4)9Robert Wright vs Tarleton St. (11/17/2024)11Norchad Omier vs New Orleans (11/27/2024)8Jeremy Roach vs New Orleans (11/27/2024)8Jeremy Roach vs Sam Houston (11/12/2024)8Jeremy Roach vs Sam Houston (11/12/2024)9Robert Wright vs Tarleton St. (11/17/2024) <th></th> <th></th> <th></th> <th></th>				
3 PT FG PERCENTAGE (min 2 made) 1.000 (4-4) Jayden Nunn vs Abilene Christian (12/09/2024) .800 (4-5) Jalen Celestine vs St. John's (NY) (N) (11/21/2024) Robert Wright vs St. John's (NY) (N) (11/21/2024) FREE THROWS MADE 8 V.J. Edgecombe vs Tarleton St. (11/17/2024) 6 Norchad Omier vs St. John's (NY) (N) (11/21/2024) 6 Norchad Omier vs St. John's (NY) (N) (11/21/2024) 7 6 7 Josh Ojianwuna vs Tarleton St. (11/17/2024) 7 Norchad Omier vs St. John's (NY) (N) (11/21/2024) 7 Norchad Omier vs St. John's (NY) (N) (11/21/2024) 7 11 V.J. Edgecombe vs Tarleton St. (11/17/2024) 7 Norchad Omier vs St. John's (NY) (N) (11/21/2024) Norchad Omier vs St. John's (NY) (N) (11/21/2024) 7 11 V.J. Edgecombe vs Tarleton St. (11/17/2024) Norchad Omier vs St. John's (NY) (N) (11/21/2024) 7 10 Norchad Omier vs St. John's (NY) (N) (11/21/2024) Norchad Omier vs St. John's (NY) (N) (11/21/2024) 7 10.000 (6-6) Josh Ojianwuna vs Tarleton St. (11/17/2024) 7 10.000 (4-4) Jalen Celestine vs Tarleton St. (11/17/2024) </th <th></th> <th></th> <th></th> <th></th>				
8.800(4-5) .800Jalen Celestine vs St. John's (NY) (N) (11/21/2024) Robert Wright vs St. John's (NY) (N) (11/21/2024)FREE THROWS MADE8 .66V.J. Edgecombe vs Tarleton St. (11/17/2024) .0sh Ojianwuna vs Tarleton St. (11/17/2024) .1000FREE THROW PERCENTAGE (min 3 made)1.000 .000(6-6) .4-40Josh Ojianwuna vs Tarleton St. (11/17/2024) .1000FREE THROW PERCENTAGE (min 3 made)1.000 .000(4-4) .0sh Ojianwuna vs Tarleton St. (11/17/2024) .1000Josh Ojianwuna vs Tarleton St. (11/17/2024) .1000FREE THROW PERCENTAGE (min 3 made)1.000 .000(4-4) .0sh Ojianwuna vs Tarleton St. (11/17/2024) .1000Josh Ojianwuna vs Tarleton St. (11/17/2024) .1000FREE THROW PERCENTAGE (min 3 made)1.000 .000(4-4) .0sh Ojianwuna vs Tarleton St. (11/17/2024) .1000Josh Ojianwuna vs Tarleton St. (11/17/2024) .1000FREE THROW PERCENTAGE (min 3 made)1.000 .000(4-4) .0sh Ojianwuna vs Tarleton St. (11/17/2024) .1000Josh Ojianwuna vs Tarleton St. (11/17/2024) .1000FREE THROW PERCENTAGE (min 3 made)1.000 .000(4-4) .0sh Ojianwuna vs Tarleton St. (11/17/2024) .1000.0000 .0000.0000FREE THROW PERCENTAGE (min 3 made)1.000 .0000.0000.0000 .00	2 DT EC DEDCENTACE (min 2 made)		(4.4)	
.800(4-5)Robert Wright vs St. John's (NY) (N) (11/21/2024)FREE THROWS MADE8V.J. Edgecombe vs Tarleton St. (11/17/2024)66Norchad Omier vs St. John's (NY) (N) (11/21/2024)69Josh Ojianwuna vs Tarleton St. (11/17/2024)7REE THROW ATTEMPTS11V.J. Edgecombe vs Tarleton St. (11/17/2024)7REE THROW PERCENTAGE (min 3 made)1.000(6-6)10Josh Ojianwuna vs Tarleton St. (11/17/2024)7REE THROW PERCENTAGE (min 3 made)1.000(6-6)10Josh Ojianwuna vs Tarleton St. (11/17/2024)111.000(4-4)12Josh Ojianwuna vs Tarleton St. (11/17/2024)13Norchad Omier vs St. John's (NY) (N) (11/21/2024)14Josh Ojianwuna vs Tarleton St. (11/17/2024)151.000(4-4)16Josh Ojianwuna vs Tarleton St. (11/17/2024)171.000(4-4)18Josh Ojianwuna at UConn (12/04/2024)19Norchad Omier vs New Orleans (11/27/2024)1013Norchad Omier vs New Orleans (11/27/2024)138Jeremy Roach vs New Orleans (11/27/2024)14Jeremy Roach vs New Orleans (11/27/2024)1518Jeremy Roach vs Sam Houston (11/12/2024)1619Y.J. Edgecombe vs Abilene Christian (12/09/2024)174V.J. Edgecombe vs Abilene Christian (12/09/2024)184V.J. Edgecombe vs Abilene Christian (12/09/2024)194V.J. Edgecombe vs Tarleton St. (11/17/2024)	3 PT FG PERCENTAGE (min 2 made)			
FREE THROWS MADE 8 V.J. Edgecombe vs Tarleton St. (11/17/2024) 6 Norchad Omier vs St. John's (NY) (N) (11/21/2024) Josh Ojianwuna vs Tarleton St. (11/17/2024) FREE THROW ATTEMPTS 11 V.J. Edgecombe vs Tarleton St. (11/17/2024) FREE THROW PERCENTAGE (min 3 made) 1.000 (6-6) Josh Ojianwuna vs Tarleton St. (11/17/2024) Norchad Omier vs St. John's (NY) (N) (11/21/2024) FREE THROW PERCENTAGE (min 3 made) 1.000 (6-6) Josh Ojianwuna vs Tarleton St. (11/17/2024) Josh Ojianwuna vs Tarleton St. (11/17/2024) Jalen Celestine vs Tarleton St. (11/17/2024) Josh Ojianwuna vs Tarleton St. (11/17/2024) REBOUNDS 14 Josh Ojianwuna at UConn (12/04/2024) Norchad Omier vs New Orleans (11/27/2024) Josh Ojianwuna at UConn (12/04/2024) ASSISTS 9 Robert Wright vs Tarleton St. (11/17/2024) Beremy Roach vs New Orleans (11/27/2024) Beremy Roach vs New Orleans (11/27/2024) Beremy Roach vs New Orleans (11/27/2024) Beremy Roach vs New Orleans (11/27/2024) STEALS 4 V.J. Edgecombe vs Abilene Christian (12/09/2024) V.J. Edgecombe vs Tarleton St. (11/17/2024) V.J. Edgecombe vs Tarleton St. (11/17/2024)				
6Norchad Omier vs St. John's (NY) (N) (11/21/2024)6Josh Ojianwuna vs Tarleton St. (11/17/2024)FREE THROW ATTEMPTS11V.J. Edgecombe vs Tarleton St. (11/17/2024)10Norchad Omier vs St. John's (NY) (N) (11/21/2024)FREE THROW PERCENTAGE (min 3 made)1.000(6-6)10Josh Ojianwuna vs Tarleton St. (11/17/2024)10(6-6)Josh Ojianwuna vs Tarleton St. (11/17/2024)100(4-4)Jalen Celestine vs Tarleton St. (11/17/2024)100(4-4)Jalen Celestine vs Tarleton St. (11/17/2024)100(4-4)Josh Ojianwuna at UConn (12/04/2024)1000(4-4)Josh Ojianwuna at UConn (12/04/2024)REBOUNDS14Josh Ojianwuna at UConn (12/04/2024)ASSISTS9Robert Wright vs Tarleton St. (11/17/2024)8Jeremy Roach vs New Orleans (11/27/2024)8Jeremy Roach vs Sam Houston (11/12/2024)8Jeremy Roach vs Sam Houston (11/12/2024)9STEALS44V.J. Edgecombe vs Tarleton St. (11/17/2024)			(4-5)	
Image: state in the state in	FREE THROWS MADE			
FREE THROW ATTEMPTS11V.J. Edgecombe vs Tarleton St. (11/17/2024) Norchad Omier vs St. John's (NY) (N) (11/21/2024)FREE THROW PERCENTAGE (min 3 made)1.000(6-6)Josh Ojianwuna vs Tarleton St. (11/17/2024) Jalen Celestine vs Tarleton St. (11/17/2024) I.000FREE THROW PERCENTAGE (min 3 made)1.000(6-6)Josh Ojianwuna vs Tarleton St. (11/17/2024) Jalen Celestine vs Tarleton St. (11/17/2024) I.000REBOUNDS14Josh Ojianwuna at UConn (12/04/2024) Norchad Omier vs New Orleans (11/27/2024) Jeremy Roach at Gonzaga (11/04/2024)ASSISTS9Robert Wright vs Tarleton St. (11/17/2024) Jeremy Roach vs New Orleans (11/27/2024) Jeremy Roach vs New Orleans (11/27/2024) Jeremy Roach vs Sam Houston (11/12/2024)STEALS4V.J. Edgecombe vs Tarleton St. (11/17/2024) V.J. Edgecombe vs Tarleton St. (11/17/2024) V.J. Edgecombe vs Tarleton St. (11/17/2024)				:
10Norchad Omier vs St. John's (NY) (N) (11/21/2024)FREE THROW PERCENTAGE (min 3 made)1.000(6-6)Josh Ojianwuna vs Tarleton St. (11/17/2024)1.000(4-4)Jalen Celestine vs Tarleton St. (11/17/2024)1.0001.000(4-4)Bobert Wright vs Tarleton St. (11/17/2024)1.0001.000(4-4)Jeremy Roach at Gonzaga (11/04/2024)1.000REBOUNDS14Josh Ojianwuna at UConn (12/04/2024)ASSISTS9Robert Wright vs Tarleton St. (11/17/2024)8Jeremy Roach vs New Orleans (11/27/2024)8Jeremy Roach vs New Orleans (11/27/2024)8Jeremy Roach vs New Orleans (11/27/2024)8Jeremy Roach vs Sam Houston (11/12/2024)9STEALS44V.J. Edgecombe vs Abilene Christian (12/09/2024)4V.J. Edgecombe vs Tarleton St. (11/17/2024)				
FREE THROW PERCENTAGE (min 3 made)1.000(6-6)Josh Ojianwuna vs Tarleton St. (11/17/2024)1.000(4-4)Jalen Celestine vs Tarleton St. (11/17/2024)1.000(4-4)Robert Wright vs Tarleton St. (11/17/2024)1.000(4-4)Jeremy Roach at Gonzaga (11/04/2024)REBOUNDS14Josh Ojianwuna at UConn (12/04/2024)ASSISTS9Robert Wright vs Tarleton St. (11/17/2024)8Jeremy Roach vs New Orleans (11/27/2024)8Jeremy Roach vs New Orleans (11/27/2024)8Jeremy Roach vs New Orleans (11/27/2024)8Jeremy Roach vs Sam Houston (11/12/2024)9STEALS44V.J. Edgecombe vs Abilene Christian (12/09/2024)4V.J. Edgecombe vs Tarleton St. (11/17/2024)	FREE THROW ATTEMPTS			
1.000(4-4)Jalen Celestine vs Tarleton St. (11/17/2024)1.000(4-4)Robert Wright vs Tarleton St. (11/17/2024)1.000(4-4)Jeremy Roach at Gonzaga (11/04/2024)REBOUNDS14Josh Ojianwuna at UConn (12/04/2024)13Norchad Omier vs New Orleans (11/27/2024)ASSISTS9Robert Wright vs Tarleton St. (11/17/2024)8Jeremy Roach vs New Orleans (11/27/2024)8Jeremy Roach vs New Orleans (11/27/2024)8Jeremy Roach vs New Orleans (11/27/2024)989Jeremy Roach vs New Orleans (11/27/2024)989Jeremy Roach vs New Orleans (11/27/2024)999100091000100010001000100010001000100010001100100011001000110010001100100011001000110010001100100011001000111010001110100011101000111010001110100011101000111010001110100011101000111010001110100011101000111010001110100011101000111010001110100011101000 <th></th> <th></th> <th></th> <th></th>				
1.000(4-4)Robert Wright vs Tarleton St. (11/17/2024)REBOUNDS14(4-4)Jeremy Roach at Gonzaga (11/04/2024)REBOUNDS14Josh Ojianwuna at UConn (12/04/2024)ASSISTS9Robert Wright vs Tarleton St. (11/17/2024)ASSISTS9Robert Wright vs Tarleton St. (11/17/2024)B9Peremy Roach vs New Orleans (11/27/2024)B9Jeremy Roach vs New Orleans (11/27/2024)B9Jeremy Roach vs New Orleans (11/27/2024)B9Jeremy Roach vs Sam Houston (11/12/2024)B9V.J. Edgecombe vs Abilene Christian (12/09/2024)V.J. Edgecombe vs Tarleton St. (11/17/2024)V.J. Edgecombe vs Tarleton St. (11/17/2024)	FREE THROW PERCENTAGE (min 3 made)			
1.000(4-4)Jeremy Roach at Gonzaga (11/04/2024)REBOUNDS14Josh Ojianwuna at UConn (12/04/2024)ASSISTS9Robert Wright vs Tarleton St. (11/17/2024)ASSISTS9Robert Wright vs Tarleton St. (11/17/2024)B9Jeremy Roach vs New Orleans (11/27/2024)B9Jeremy Roach vs New Orleans (11/27/2024)B9Jeremy Roach vs New Orleans (11/27/2024)B9Jeremy Roach vs Sam Houston (11/12/2024)B9V.J. Edgecombe vs Abilene Christian (12/09/2024)V.J. Edgecombe vs Tarleton St. (11/17/2024)V.J. Edgecombe vs Tarleton St. (11/17/2024)				
REBOUNDS14Josh Ojianwuna at UConn (12/04/2024) Norchad Omier vs New Orleans (11/27/2024)ASSISTS9Robert Wright vs Tarleton St. (11/17/2024) BASSISTS9Robert Wright vs Tarleton St. (11/17/2024) Jeremy Roach vs New Orleans (11/27/2024) Jeremy Roach vs Sam Houston (11/12/2024)STEALS4V.J. Edgecombe vs Abilene Christian (12/09/2024) V.J. Edgecombe vs Tarleton St. (11/17/2024)				
13Norchad Omier vs New Orleans (11/27/2024)ASSISTS9Robert Wright vs Tarleton St. (11/17/2024)8Jeremy Roach vs New Orleans (11/27/2024)9Jeremy Roach vs New Orleans (11/27/2024)9Jeremy Roach vs Sam Houston (11/12/2024)949V.J. Edgecombe vs Abilene Christian (12/09/2024)949V.J. Edgecombe vs Tarleton St. (11/17/2024)			(4-4)	
ASSISTS9Robert Wright vs Tarleton St. (11/17/2024)89Jeremy Roach vs New Orleans (11/27/2024)99Jeremy Roach vs New Orleans (11/27/2024)99 <t< th=""><th>REBOUNDS</th><th>14</th><th></th><th>Josh Ojianwuna at UConn (12/04/2024)</th></t<>	REBOUNDS	14		Josh Ojianwuna at UConn (12/04/2024)
8Jeremy Roach vs New Orleans (11/27/2024)8Jeremy Roach vs Sam Houston (11/12/2024)STEALS4V.J. Edgecombe vs Abilene Christian (12/09/2024)44V.J. Edgecombe vs Tarleton St. (11/17/2024)		13		Norchad Omier vs New Orleans (11/27/2024)
8 Jeremy Roach vs Sam Houston (11/12/2024) STEALS 4 V.J. Edgecombe vs Abilene Christian (12/09/2024) 4 V.J. Edgecombe vs Tarleton St. (11/17/2024)	ASSISTS	9		Robert Wright vs Tarleton St. (11/17/2024)
STEALS 4 V.J. Edgecombe vs Abilene Christian (12/09/2024) 4 V.J. Edgecombe vs Tarleton St. (11/17/2024)		8		Jeremy Roach vs New Orleans (11/27/2024)
4 V.J. Edgecombe vs Tarleton St. (11/17/2024)		8		Jeremy Roach vs Sam Houston (11/12/2024)
	STEALS	4		V.J. Edgecombe vs Abilene Christian (12/09/2024)
BLOCKED SHOTS 3 VI Edgecombe vs Tarleton St. (11/17/2024)		4		V.J. Edgecombe vs Tarleton St. (11/17/2024)
	BLOCKED SHOTS	3		V.J. Edgecombe vs Tarleton St. (11/17/2024)
2 Norchad Omier at UConn (12/04/2024)		2		Norchad Omier at UConn (12/04/2024)
2 Jalen Celestine vs New Orleans (11/27/2024)		2		Jalen Celestine vs New Orleans (11/27/2024)
2 V.J. Edgecombe vs St. John's (NY) (N) (11/21/2024)		2		V.J. Edgecombe vs St. John's (NY) (N) (11/21/2024)
2 Jalen Celestine vs Tarleton St. (11/17/2024)		2		Jalen Celestine vs Tarleton St. (11/17/2024)
2 V.J. Edgecombe at Gonzaga (11/04/2024)		2		V.J. Edgecombe at Gonzaga (11/04/2024)
TURNOVERS 5 Norchad Omier vs Sam Houston (11/12/2024)	TURNOVERS	5		Norchad Omier vs Sam Houston (11/12/2024)
4 V.J. Edgecombe vs St. John's (NY) (N) (11/21/2024)		4		V.J. Edgecombe vs St. John's (NY) (N) (11/21/2024)
4 V.J. Edgecombe vs Tarleton St. (11/17/2024)		4		
4 Jeremy Roach vs Sam Houston (11/12/2024)				
FOULS 5 Norchad Omier at UConn (12/04/2024)	FOULS			
5 Jalen Celestine at UConn (12/04/2024)				
5 Jalen Celestine vs St. John's (NY) (N) (11/21/2024)				
		5		Josh Ojianwuna vs Sam Houston (11/12/2024)



2024-25 BAYLOR OPPONENT INDIVIDUAL SUPERLATIVES



2024-25 Baylor Men's Basketball Player Highs Analysis All games

Page 2/2 as of Dec 10, 2024

Opponent - Individual Game Highs			
POINTS	25		Chaz Lanier vs Tennessee (N) (11/22/2024)
	24		Adou Thiero vs Arkansas (N) (11/09/2024)
	22		Zuby Ejiofor vs St. John's (NY) (N) (11/21/2024)
	20		Aaron Scott vs St. John's (NY) (N) (11/21/2024)
	19		Lamar Wilkerson vs Sam Houston (11/12/2024)
FIELD GOALS MADE	10		Adou Thiero vs Arkansas (N) (11/09/2024)
	9		Chaz Lanier vs Tennessee (N) (11/22/2024)
FIELD GOAL ATTEMPTS	16		Chaz Lanier vs Tennessee (N) (11/22/2024)
	15		Lamar Wilkerson vs Sam Houston (11/12/2024)
	15		Adou Thiero vs Arkansas (N) (11/09/2024)
FIELD GOAL PERCENTAGE (min 5 made)	.800	(8-10)	Zuby Ejiofor vs St. John's (NY) (N) (11/21/2024)
	.750	(6-8)	Aaron Scott vs St. John's (NY) (N) (11/21/2024)
3 PT FG MADE	7		Chaz Lanier vs Tennessee (N) (11/22/2024)
	6		Dae Dae Hunter vs New Orleans (11/27/2024)
3 PT FG ATTEMPTS	12		Lamar Wilkerson vs Sam Houston (11/12/2024)
	10		Dae Dae Hunter vs New Orleans (11/27/2024)
	10		Chaz Lanier vs Tennessee (N) (11/22/2024)
3 PT FG PERCENTAGE (min 2 made)	.833	(5-6)	Aaron Scott vs St. John's (NY) (N) (11/21/2024)
	.750	(3-4)	Aidan Mahaney at UConn (12/04/2024)
	.750	(3-4)	Joseph Martinez vs Tarleton St. (11/17/2024)
FREE THROWS MADE	7		Hassan Diarra at UConn (12/04/2024)
	7		Jordan Gainey vs Tennessee (N) (11/22/2024)
FREE THROW ATTEMPTS	12		Zuby Ejiofor vs St. John's (NY) (N) (11/21/2024)
	10		Hassan Diarra at UConn (12/04/2024)
FREE THROW PERCENTAGE (min 3 made)	1.000	(5-5)	Liam McNeeley at UConn (12/04/2024)
	1.000	(4-4)	Quion Williams vs Abilene Christian (12/09/2024)
	1.000	(4-4)	Johnell Davis vs Arkansas (N) (11/09/2024)
	1.000	(4-4)	Boogie Fland vs Arkansas (N) (11/09/2024)
REBOUNDS	10		Zuby Ejiofor vs St. John's (NY) (N) (11/21/2024)
	8		Liam McNeeley at UConn (12/04/2024)
	8		Graham Ike at Gonzaga (11/04/2024)
	8		Michael Ajayi at Gonzaga (11/04/2024)
ASSISTS	11		Ryan Nembhard at Gonzaga (11/04/2024)
	9		Zakai Zeigler vs Tennessee (N) (11/22/2024)
STEALS	3		Zakai Zeigler vs Tennessee (N) (11/22/2024)
	2		Joseph Venzant vs Abilene Christian (12/09/2024)
	2		Chaz Lanier vs Tennessee (N) (11/22/2024)
	2		Kadary Richmond vs St. John's (NY) (N) (11/21/2024)
	2		RJ Luis Jr. vs St. John's (NY) (N) (11/21/2024)
	2		Simeon Wilcher vs St. John's (NY) (N) (11/21/2024)
	2		Nolan Hickman at Gonzaga (11/04/2024)
BLOCKED SHOTS	5		Zuby Ejiofor vs St. John's (NY) (N) (11/21/2024)
	3		Liam McNeeley at UConn (12/04/2024)
TURNOVERS	6		Nick Krass vs Tarleton St. (11/17/2024)
	6		Bubu Benjamin vs Tarleton St. (11/17/2024)
FOULS	5		Samson Johnson at UConn (12/04/2024)
	5		Ronnie Harrison Jr. vs Tarleton St. (11/17/2024)
	5		Chris Mpaka vs Tarleton St. (11/17/2024)
	5		Kalifa Sakho vs Sam Houston (11/12/2024)



		R	obe	rt V	Vrig	iht					G•6-1	• 180 •	Fr. • Wi	lmington, Del
ਈ 1		SEA B12 Car	PTS 12.6 — 12.6	REB 1.9 — 1.9	AST 4.6 – 4.6	FG% .494 .494	3FG% .458 .458	FT% .727 .727	MIN 26.9 26.9	 Upped his career- Helped Montverde Gatorade Player 	uard from Wil the Drew Era high in points i to a 33-0 reco of the Year in	mington, Del. with 10+ points in three of the lasi rd and a Chipotle N the Pennsylvania	and 6+ assi tive games ationals Title (in 2023	sts in debut (11/4/24) Formerly GEICO Nationals
2024-25 6-3 BIG 12			PTS 8	L REB 2	AST GA AST 4			MIN 30:57		Was named the 2 PTS 22		3 Class 4A Playe CAREER HIGHS AST 9	r of the Year i STL 2	in Pennsylvania BLK —
0-0 AP			hve	en	Nur	n	AY-den)				6 • 6	.4 • 190 •	Sr • F	lint, Michigar
		SEA	PTS 12.9	REB 3.3	AST 2.1	FG% .466	3FG % .529		MIN 30.1	 Senior guard wit Third in the Big 1 	h 110 career (games played wit		
25th NET 28th		B12 BUCAR CAR*	_ 11.0 9.8	 2.8 2.6	2.0 2.0 1.8	.400 458 .435	.467 .422	.698 .713	 29.0 28.8	 Scored in double 	figures in 11	of his last 19 gan		7.7 points at home) d Newcomer of the
		- Include	es VCU (20. PTS 18		AST GA AST 4	ME vs. STL O		MIN 33:14		PTS 31*	CARI REB 8	EER HIGHS (*-at AST 5	VCU) STL 5	BLK 3*
GAME 10 er Pavilion	Statistic.				Doo	ah		Presea	son Big 12	co-Newcomer of the Year	0	0.0 - 100		
DR Fost		Jt	PTS	II Y REB	Roa AST	FG%	3FG%		eseason Ali MIN	<i>II-Big 12 Second Team</i> • Fifth-Year transf				Leesburg, Va Duke
	1001	SEA B12	12.8 —	1.9 —	4.1	.442	.378 —	.706 —	31.4 _	 One of eight active A two-time team 	ve players wit	h 1,500 pts and	400 assists	
5 B	10	BUCAR Car*	12.8 11.4	1.9 2.4	4.1 3.2	.442 .439	.378 .357	.706 .783	31.4 30.9	• 1.72 career assis	st-turnover rat	io ranks 27th in I	ICAA among	active players 7 Tournament title (202
sv/2 aco,			es Duke (20	020-24) LA	ST GAN	AE at UC	CONN			PTS		ER HIGHS (*-at AST		BLK
. No. R 24 (W/			PTS 9	REB 1	AST 0	STL 0	BLK O	MIN 23:03		23*	8*	11*	5*	2*
Norfolk State vs. No. RV/25 BAYLOR GAME 10 Dec. 11, 2024 (Waco, Texas) / Foster Pavilion		Ja	aso	n A	sen	nota	Ι (ΔΗ.s	uh-moat	.uh)		F	● 6-8 ● 20	5 ● Fr	• Lynn, Mass
k St ec. 1			PTS	REB	AST	FG%	3FG%	FT%	MIN	• Freshman from L	ynn, Mass., b	y way of Hillcrest	Prep in Phoe	, ,
		SEA B12 Car	2.3 — 2.3	1.2 - 1.2	0.0 — 0.0	.500 — .500	.333 — .333	.333 — .333	5.2 — 5.2		ward was rate year, the vers	d as the 29th-bes atile wing compe	st player in th ted on the Ov	e 2024 class by ESPN ertime Elite circuit wit 1.2 steals
			PTS	L. REB	AST GA AST			MIN		PTS		CAREER HIGHS	STL	BLK
			2	2	0	0	0	5:16		8	3	0	2	0
		V.	J Ec	lge	con	<u>ıbe</u>	(EDGE-	comb) _	reseason B	Big 12 Freshman of the Year	G • 6-4	• 190 •	Fr. • Bir	nini, Bahama
7	Sel	SEA	PTS 11.4	кев 5.5	вік 1.5	FG% .400	3FG% .242	F1% .652	MIN 27.8		4 prospect in	the 2025 NBA D	raft by ESPN	entering the season
		B12 Car	_ 11.4	_ 5.5	_ 1.5	.400	.242	652	27.8	• He averaged 16.	5 pts, 3.8 assi Player of the Y	ts and 2 steals in (r. in NY, 1 of 3 fo	four games ir	qualifying tournament 1 quest for the Olympic le Players of the year o
6			PTS 14	REB 6	AST GA AST 3	ME vs. I STL 4		MIN 29:57		PTS 20	REB 10	CAREER HIGHS AST 7	STL 4	BLK 3
<u>e</u>		Ka	alet	ן ז	acks	son					G ● 6-	2•174•	Fr. • L	ake Forest, II
		SEA	PTS	REB	AST	FG%	3FG%	FT%	MIN	 Freshman walk-o Averaged 18.0 m 	n from Lake F	orest, III.		el Catholic in 2023-24
N 11	T PLE	B12	_	_	_	_	_	_	_	Named All-State	Honorable Mer	ntion in 2024, 2-ti		all-conference selection
		CAR	-	-	-	-	-	-	-		-		en route to a	3A Regional Champion
ast Not			PTS	REB		SAME N STL		MIN		ship in 2022 PTS	REB	CAREER HIGHS	STL	BLK
			_	-	-	_	-	_						
	The second se	La		Stoi REB	n Lo ast	FG%	3FG%	FT%	2 Honorable MIN	 Suffered a left ar 	nkle injury tha			al City, Texa
1C.	JAN S		PTS		4 *		.316	1.000	23.9	last 13 games last				
1C.	1	SEA B12 CAR	6.6 - 8.3	2.6 2.5	1.0 — 1.0	.371 _ .443	.413	.744	 20.7	 Averaged 11.5 pr which was most in Averaging 13.0 pr 	oints per game 1 conf. among	players with 0 st	arts	his injury last year,
roadca 13		SEA B12	6.6	2.6 — 2.5	_	_ .443	_ .413	_	-	 Averaged 11.5 per which was most in 	oints per game 1 conf. among 1oints per gam	players with 0 st	arts	his injury last year, BLK

B	15		SEA B12 BU CA CAR	PTS 15.6 — AR 15.6 15.2	REB 9.6 — 9.6 10.9	Om AST 2.0 - 2.0 1.2	FG% .615 .615 .579	(NOR-c 3FG% .154 - .154 .311	had)	All-Big 12 Sect MIN 28.1 – 28.1 28.1 28.8	 The only NCAA's A 1 of 4 ac 1st BU Plate 	player in t Active Care tive player ayer with 5	he ACC to ave eer-Leader in F 's w/ 1,500 pc dbl-dbls in 1st	rage at least 1 Rebounds (1,40 bints and 1,300 7 games at Bay	5 points and ni)1) and double-o	lack (1999)
2024-25 6-3		S	*- (Includ	PTS 15		and Mian ST GAN AST AST	/IE vs. A		MIN 16:28			ртз 5**	AREER HIGH REB 26**	S (*-at Miami AST 4*	i, **-at Ark. Si STL 5**	^{L.)} BLK 6**
BIG 12 0-0 RV COACHES 25th NET 28th	17		JO SEA B12 CAR	PTS 6.3 - 4.8 PTS 13	Dji REB 6.2 3.8	BIK 0.3 - 0.3 ST GAM AST 2	FG% .750 .678			uh) MIN 23.2 — 15.5	 6-foot-10 Put on 25 Appeared Four gam Attended I 	junior forv 5 pounds s 1 in 46-stra es scoring	F • 6-10 ward from Asa ince last seasu aight games in dbl-figures my Africa in 20) • 255 (ba, Nigeria, wh on the season, ha	• Jr. • A no played at the Id 5 in previous sitioning to NBA	saba, Nigeria NBA Global Academy
10 lion			Da			n Hu	-		20.20						-	harlotte, N.C.
l GAME 10 ster Pavilion	21		SEA B12 BU CA		REB 0.6 — 0.6	BLK 0.2 0.2	FG% .400 .400	3FG% .000 .000	_ _ _	MIN 2.4 2.4 2.4	 Helped the 	e Tigers to NABC Se	a 31-3 record a	nd a berth in the	Division III Natio	Hampden-Sydney College nal title game last season All-American by
BAYLOR exas) / Fc		S	CAR *- (Includ	12.3 les Hampl PTS N	-	0.6 <i>y 2020-24</i> IST GAN AST O	/IE vs. A		.751 MIN 2:48	25.1	F			Division III leve HS (* · at Ham AST 4*	npden-Sydney) STL 4*	BLK 4*
V/25 aco, T			Μ	ari	no I	Jub	rav	icic		A-vuh-chich)			F ● 6 -′	10 • 228	3 ● Fr. ●	Split, Croatia
Norfolk State vs. No. RV/25 BAYLOR GAME 10 Dec. 11, 2024 (Waco, Texas) / Foster Pavilion	22		SEA B12 CAR	PTS 1.3 - 1.3	REB 1.0 — 1.0	BLK 0.0 0.0	FG% 1.000 1.000	3FG% _	FT% .750 — .750	MIN 2.6 2.6	 Played in 3.9 rebound 	the FIBA ds across : water mar	seven games f	i Championship ior Croatia		iging 6.7 points and I performance against
folk Stat Dec. 11				PTS 2	LAST G REB 1	AME vs. AST O		IRLEAN BLK O	S Min 1:50		Р	TS 3	REB 2	AREER HIGHS AST —	STL –	BLK
Nor			Or	nar	Ad	egb	ola	(Ah-DI	EG-bow	l-uh)						uston, Texas
Se	25		SEA B12 Car	PTS 2.0 - 2.0	REB 0.6 — 0.6	AST 0.2 - 0.2	FG% .500 — .500	3FG% .333 .333	FT% 1.000 — 1.000	MIN 2.0 2.0	 Averaged Eclipsed th Led Mont 	24.6 poin ne 30-point verde's Ce	ts per game a mark eight tim enter for Bask amed the tour	s a senior at M es, including a s etball Developn	nent to the 202 valuable playe	emy gainst Palm Beach Prep ?1-22 SIAA champion-
					REB	ST GAM AST 0	STL	BLK	MIN 2:48			TS 6	REB 2	AST 1	STL –	BLK
0/			Ja	aler		lest			LESS-st							Ajax, Ontario
roadcast A	32		SEA B12 BUCAR CAR*	PTS 7.8 — 7.8 6.7 des Cal 20	REB 2.4 2.4 2.7 020.24	BLK 0.4 - 0.4 0.2	FG% .411 .411 .427	3FG% .409 .409 .409 .400	FT% 1.000 - 1.000 .779	MIN 24.0 24.0 22.4	 Second o Shot 44% Missed the second of the se	in the tean from 3-pt he entierty	n averaging 2. range last year of the 2022- I Lutheran, the	O three-pointer at Cal, which lee 23 season with same high schoo	d all players with h a knee injury ol as freshman t	studies at least 100 attempts eammate, VJ Edgecombe
Gâ			- (1112102	PTS 8		ST GAN AST 1		BLK	MIN 26:16			PTS 21*	CARE REB 9*	ER HIGHS (*-) AST 4*	at Cal) STL 5*	BLK 2
D		-	_ Ya			ljon	<u> </u>	YAWN-	iss JOH	-						le, Cameroon
r0â	41		SEA B12 CAR	PTS 	REB 	BLK _ _ _	FG% _	3FG% _	FT% _	MIN — — —	 Played his points, 8.3 r Cousin of 	freshman ebounds ar Philadelp	season at New 1d 1.2 blocks in hia 76ers star	Mexico Military 26 games for t Joel Embiid	y Institute, when he Broncos.	d the 2023-24 season e he averaged 13.5 oint attempts (.417%)
8				PTS _	REB	LAST G AST —	AME n/a STL	BLK	MIN _			the FIBA A TS —		s Clubs Road to AREER HIGHS AST —		BLK
Scott Drew Head Coach 22nd season at BU	Jared Nuness Assisitant Coach 15th season at BU	Assistant Coach A	Bill Armstron ssistant Co	oach i	Her Assista	eve Ison ht Coacl	h Ass	Melvi Hunt istant C	Coach		d f Ops nat BU Fou		Av ager Director		Charlie Melton Strength Coa 20th season at	