





ABILENE CHRISTIAN (6-3, 0-0 WAC) vs. No. 15/16 BAYLOR (5-3, 0-0 Big 12)

Dec. 9, 2024 • 7:00 pm CT • Watch: CBS Sports Network and The CBS Sports App • Listen: Baylor Sports Media Network via ESPN Central Texas Waco, Texas • Foster Pavilion (7,500) • Social Media: @BaylorMBB | #SicEm | #CultureofJOY

MEDIA INFORMATION

TV: CBS Sports Network and the CBS Sports App Talent: Carter Blackburn (pxp), Avery Johnson (analyst) BU Radio: Baylor Sports Media Network via ESPN Central Texas 1660 AM & 92.3 FM

Talent: Pat Nunley (pxp), David Kaye (analyst) Satellite Radio: Sirius 84, or on the <u>SXM App</u> Social Media: @BaylorMBB | #SicEm | #CultureofJOY

| All-Time Series | Baylor leads 3-1 |
|-----------------|--------------------------------|
| Drew Era | Never Met |
| Waco | Baylor leads 2-1 |
| Abilene | Baylor leads 1-0 |
| Neutral | Never Met |
| Last Meeting | BU won 72-69 in Waco (12/5/72) |

2024-25 SCHEDULE & RESULTS

| DATE | BU | OPP | OPPONENT | | IME/SCORE | | |
|-------|-------|-------|----------------------------|---------|-------------------------|--|--|
| N4 | 8/8 | 6/7 | at Gonzaga ¹ | ESPN2 | L, 63-101 | | |
| N9 | 8/8 | 16/16 | Arkansas ² | ESPNU | W, 62-67 | | |
| N12 | 12/14 | - - | SAM HOUSTON | ESPN+ | W, 104-67 | | |
| N17 | 12/14 | -j- | TARLETON | ESPN+ | W, 104-41 | | |
| N21 | | 22/21 | vs. St. Johns ² | CBSSN | W, 99-98 ²⁰⁷ | | |
| N22 | 13/14 | 11/9 | vs. Tennessee ² | CBSSN | L, 62-77 | | |
| N27 | 17/18 | | NEW ORLEANS | ESPN+ | W, 91-60 | | |
| | | · | | | | | |
| D4 | 15/16 | 25/rv | vs. UCONN ³ | FS1 | L, 76-72 | | |
| D9 | - - | - - | ACU | CBSSN | 7pm | | |
| D11 | - - | - - | NORFOLK STATE | ESPN + | 11am | | |
| D27 | - - | - - | ARLINGTON BAPTIST | ESPN+ | 6pm | | |
| D31 | - - | - - | UTAH | ESPN+ | 1pm | | |
| | | | | | | | |
| J4 | - - | - - | at lowa State | CBS | 1pm | | |
| J7 | - - | - - | CINCINNATI | ESPN + | 7pm | | |
| J11 | - - | - - | at Arizona State | ESPN+ | 8:30pm | | |
| J14 | - - | - - | at Arizona | ESPN | 10:30pm | | |
| J19 | - - | - - | TCU | ESPN/2 | TBD | | |
| J22 | - - | - - | KANSAS STATE | ESPN2/U | 8pm | | |
| J25 | - - | - - | at Utah | ESPN + | 3:30pm | | |
| J28 | - - | - - | at BYU | ESPN/2 | 8pm | | |
| | | | | | - | | |
| F1 | - - | - - | KANSAS | ESPN | 3pm | | |
| F4 | - - | - - | at Texas Tech | ESPN/2 | 8pm | | |
| F8 | - - | - - | UCF | ESPN+ | 1pm | | |
| F10 | - - | - - | at Houston | ESPN | 8pm | | |
| F15 | - - | - - | WEST VIRGINIA | ESPN/2 | 1_pm | | |
| F17 | - - | - - | ARIZONA | ESPN | 9pm | | |
| F22 | - - | - - | at Colorado | ESPN | 3pm | | |
| F25 | - - | - - | at Cincinnati | ESPN2 | 6pm | | |
| | , | , | 011-1 | FORM | 7 | | |
| M1 | - - | - - | Oklahoma State | ESPN+ | 7pm | | |
| M4 | - - | - - | at TCU | ESPN+ | 7pm | | |
| M8 | - - | - - | HOUSTON | ESPN/2 | 8pm | | |
| M11-M | /115 | | Big 12 Championship | TBD/TBD | | | |
| | | | | | | | |

SCHEDULE KEY

1 – Veterans Memorial Arena; Spokane, Wash

- 2 American Airlines Center; Dallas, Texas
 3 Continental Tire Baha Mar Championship; Nassasu, Bahamas
- 4 Big 12-Big East Battle; Storrs, Conn. (Gampel Pavilion)
- 5 Big 12 Championship; Kansas City, Mo. (T-Mobile Center)

Rankings: AP/Coaches at time of game; All times Central

BAYLOR ATHLETICS COMMUNICATIONS MATT ROBERTS Director of Athletic Communications

254-227-2280 • WM Roberts@baylor.edu

STORY LINES

- No. 15/16 Baylor puts its five-game home winning streak on the line against ACU in a 7 p.m. Monday tip against the ACU Wildcats on CBS Sports Network
- The Bears are averaging 99.7 points per game in three home tilts this year while giving up an average of just 56.
 - The Bears and Wildcats have met four times, with BU holding a 3-1 series advantage in the first meeting between the two schools since Dec. 5, 1972
 - Jayden Nunn is averaging a team-leading 17.7 points per game in three home games this season
 - Scott Drew is seeking his 450th career win at Baylor
 - **Drew** is one of six active coaches who have won a national title, and will see four of the five other coaches as a part of its regular season schedule. **Drew** has wins against John Calipari & Rick Pitino, with his only loss coming to Dan Hurley on Wednesday.
 - Hailing from basketball families, the Drews are the second winningest father-son combination in NCAA history, compiling 1,373 wins between Scott, Bryce and Homer, trailing only the Iba family (1,624) for the most by a family in NCAA history.
 - The Bears are 5-0 against the WAC in the Drew Era
 - Baylor is 25-5 all time against current WAC teams
 - Baylor is 86-25 against in-state opponents since the start of the 2011-12 season
 - Over the last six seasons the Bears are 133-38, the second-best record among power-conference teams for the duration of that span
 - Baylor is one of five programs to be ranked inside the top-10 in each of the last six seasons
 - The Bears have played five ranked teams in its first eight games of the season, entering the weekend with the ninth-hardest schedule in the country (3rd-toughest among power-five teams)
 - Entering this week the Bears are one of just five power-conference teams with a top-20 strength of schedule according to KenPom
 - Baylor was ranked 22nd in the initial NET rankings release last week, the sixth-straight year they have been a top-25 team in the initial NET
 - The Bears are led by Miami transfer, Norchad Omier, The NCAA's active leader in career rebounds
 - (1,395), double-doubles (73) and rebound average (10.9), while sitting 11th in career points (1,934)

• The senior is 52 points and 105 rebounds from becoming the 14th player in NCAA history with 2,000 points and 1,500 rebounds

- Omier and Duke transfer Jeremy Roach, each bring Final Four experience to a Baylor roster that is replacing nine lettermen and four of its five starters from a season ago.
- Roach ranks third on the team in points per game (12.8), and second in assists per game (4.1)
- the senior is one of just nine active players with 1,500 career points and 400 career assists
- Against St. John's, Roach hit a buzzer-beating three-pointer, which was the first by a Baylor Bear since Lester Medford beat Texas Tech at the gun in 2016

• Freshman **Robert Wright** is coming off a career-high 22 points at UCONN, the BU freshman ranks third in the Big 12 in scoring among freshmen (13.3)

• Fellow freshman, VJ Edgecombe is fourth in the league in scoring among frosh (11.0), giving BU two of the top-4 in the conference

| TEAM INFORMATION | | | | BAYLOR 2 | 024· | ·25 S | STAT | S | |
|------------------|-------------------------------------|----|------|------------------|------|-------|------|----------|------|
| BAYLOR (5-3, 0 | 1.0 Big 12) | # | Р | NAME | YR | PPG | RPG | APG | MPG |
| Ranking | 15 – AP, 16 – Coaches | 15 | F | Norchad Omier | 5th | 15.6 | 10.0 | 0.9* | 29.6 |
| Head Coach | Scott Drew (Butler, 1993) | 1 | G | Robert Wright | Fr. | 13.1 | 1.9 | 4.6 | 26.3 |
| Career Record | 469-258 (23rd season) | 3 | G | Jeremy Roach | 5th | 12.8 | 1.9 | 4.1 | 31.4 |
| BU Record | 449-247 (22nd season) | 2 | G | Jayden Nunn | Sr. | 12.3 | 3.3 | 1.9 | 29.7 |
| vs. ACU | 0-0 | 7 | G | VJ Edgecombe | Fr. | 11.0 | 5.4 | 3.0 | 27.5 |
| | | 32 | F | Jalen Celestine | Gr. | 7.8 | 2.1 | 0.8 | 23.7 |
| ACU (6-3, 0-0 W) | AC) | 13 | G | Langston Love | RJr. | 5.8 | 3.0 | 1.3 | 24.2 |
| Ranking | NR – AP, NR – Coaches | 17 | F | Josh Ojianwuna | Jr. | 5.5 | 6.0 | 0.4* | 22.5 |
| Head Coach | Brette Turner (Emporia State, 1996) | 5 | F | Jason Asemota | Fr. | 2.4 | 1.0 | 0.0 | 5.2 |
| ACU Record | 60-49 (Fourth season) | 25 | G | Omar Adegbola | RFr. | 2.5 | 0.5 | 0.3 | 2.3 |
| Career Record | 60-49 (Fourth season) | 22 | F | Marino Dubravcic | Fr. | 1.3 | 1.0 | 0.5* | 2.6 |
| vs. Baylor | 0-0 | 21 | G | Davidson Hubbard | Gr. | 1.0 | 0.8 | 0.0 | 2.3 |
| SID | Evan Nemec— emn24a@acu.edu | *- | bloc | ks per game | | | | | |

GAME 9 – ACU

| PRONUNCIATIONS | |
|------------------|-----------------------------|
| Omar ADEGBOLA | AH-deg-bowl-uh |
| Jason ASEMOTA | AH-su-MOAT-uh |
| Jalen CELESTINE | Cell-LESS-steen |
| MARINO DUBRAVCIC | Muh-REEN-o Do-BRA-vuh-chich |
| VJ EDGECOMBE | EDGE-comb |
| YANIS NDJONGA | YAW-ness JOHN-go |
| Josh OJIANWUNA | Oh-JON-wuh-nuh |
| NORCHAD OMIER | NOR-chad OH-meer |
| | |

BAYLOR IN THE RANKINGS

| WEEK | W/L | AP | COACHES |
|-----------|-----|-------------|------------|
| Preseason | 0-0 | 8th (1,109) | 8th (545) |
| Nov. 11 | 1-1 | 12th (806) | 14th (328) |
| Nov. 18 | 3-1 | 13th (765) | 14th (370) |
| Nov. 25 | 4-2 | 17th (482) | 18th (244) |
| Dec. 2 | 5-2 | 15th (567) | 16th (262) |
| Dec. 9 | 5-3 | | |

ACTIVE STREAKS

- CONSECUTIVE STARTS
- 98 Jayden Nunn (43 at BU)24 Jeremy Roach (8 at BU)
- 24 Jeremy Roach (8 at BU) 22 Norchad Omier (8 at BU)
- 8 Josh Oiianwuna

CONSECUTIVE GAMES PLAYED

- 98 Jayden Nunn (43 at BU)
- 45 Josh Ojianwuna
- 32 Jalen Celestine (8 at BU) 26 Jeremy Roach (8 at BU)
- 20 Jerenny Roach (8 at BU) 22 Norchad Omier (8 at BU)
- 8 Robert Wright
- 4 Langston Love

CONSECUTIVE GAMES WITH 3-POINTER

- 7 Jayden Nunn
- 2 Langston Love
- 2 Jeremy Roach

CONSECUTIVE GAMES WITH 10+ POINTS

- 4 Norchad Omier
- 2 Robert Wright

QUICK HITS

- Baylor is the only team in the country to be a top-3 seed in each of the last four NCAA Tournaments
- BU joins Gonzaga, Kansas and Houston as one of four teams to win a game in each of the last five NCAA Tournaments.
- The Bears are the only team in the Big 12 with 11+ conference wins in a Power-5 conference in five-straight seasons.
- The Bears have now been ranked in the top-10 for a sixth-straight year, one of just five programs (Duke, Gonzaga, Kentucky and Kansas) to accomplish that feat.
- Selected 19th overall by the New Orleans Pelicans in June's NBA Draft, **Ja'Kobe Walter** gave BU four-straight top-19 picks for the first time in program history, the only school in the country to claim that distinction (**Keyonte George** 16th overall to Utah, **Jeremy Sochan** 9th overall to San Antonio in 2022 **Davion Mitchell** 9th overall to Sacramento in 2021).
- The Bears have had 13 picks in the last 12 drafts, which is the most in the state of Texas and second-most in the Big 12 since 2012
- Baylor is on a school-record streak of 12-consecutive postseason appearances, the nations fifth-longest active streak
- The Bears have gone to 10 NCAA Tournaments and two National Invitation Tournaments since 2012.
- BU is 72-8 in home games over the last six seasons.
- Baylor will play its first full season in the brand-new state of the art Foster Pavilion
- Baylor has reached the 25-win milestone in three of the last five seasons and in 7 of the last 15 years. Prior to that, BU reached 25 wins just once in the program's first 103 years (25-5 in 1945-46).
- Baylor is 34-18 against ranked teams over the last four seasons, including a 18-15 mark away from home.
- Baylor's 65-25 Big 12 record over the last five seasons is the second best record of any Power-5 team in that span.
- Head coach Scott Drew is in his 22nd season at Baylor with a school-record 449 career victories.
- Drew is tied for the eighth longest-tenured head coach in Division I men's college basketball.
- Drew is a part of the second-winningest college basketball family. Entering the 2024-25 season, Scott, his brother Bryce (GCU) and their Dad Homer combined for 1,373 wins, 251 wins behind the Iba Family for most wins among father/son combinations in division I college basketball.
- Baylor is playing its 697th game of the 22-year Drew era more than half (388) have been as a ranked team.
- Over the last six seasons, Baylor is 102-12 when leading at the half and 126-19 when taking a 2nd-half lead.
- The Bears have been ranked in the AP Poll for 35-straight weeks, the fourth-longest active streak in the Big 12 Conference. BU spent a school-record 54-straight weeks ranked in the top-10 of the AP Poll, from Dec. 16, 2019-Dec 5, 2022.
- BU set a school-record streak of 65-straight weeks ranked in the AP Top 25 from Nov. 5, 2019 to Jan 9, 2023 (1,161 Days). In total, the Bears have been ranked in the AP Poll for 99 of the last 100 weeks
- Baylor has been ranked in all 25 spots in the AP Top 25 at some point in the last 8 years.
- Baylor has been No. 1 ranked in 4 of the last 9 seasons (Gonzaga, Duke and Kansas are only others).
- Baylor and Kansas are the only Power-5 schools to win 18+ games every year since 2008.
- BU has built double digit leads in 121 of 159 games over the last five seasons (114-7).
- Baylor has won 90% of its games when leading at the half since 2011-12 (251-29).
- Entering 2024-25, Baylor is averaging 24.5 wins per season since 2011-12.
- Baylor's 324 wins since 2011-12 are second-most in the Big 12 behind only Kansas (362).
- Baylor is 415-178 since 2007-08, the first year Drew's staff had a full allotment of scholarships.
- Thirteen of Baylor's 14 starting point guards under Drew have earned All-Big recognition (17 of last 18 seasons).
- Baylor is 133-38 over the last six seasons, the nation's 2nd best winning percentage among Power-5 teams in that span (.780%)

2024-25 BAYLOR BASKETBALL ROSTER

| l | 20 | 24 25 BATEON BAO | | | | | | |
|---|-----|-------------------|------|------|-----|------|------|--|
| | NO. | NAME | POS. | HT. | WT. | CL. | EXP. | HOMETOWN/HIGH SCHOOL (PREVIOUS COLLEGE) |
| | 1 | Robert Wright III | G | 6-1 | 183 | F | | Wilmington Delaware/Montverde Academy |
| | 2 | Jayden Nunn | G | 6-4 | 190 | S | | Flint, Mich./Dream City Academy/ VCU |
| | 3 | Jeremy Roach | G | 6-2 | 180 | 5th | | Leesburg, Va./St. Paul VI/Duke |
| | 5 | Jason Asemota | F | 6-8 | 200 | F | | Lynn, Mass./Hillcrest Prep |
| | 7 | VJ Edgecombe | G | 6-5 | 180 | F | | Bimini Bahamas/Long Island Lutheran HS |
| | 11 | Kaleb Jackson | G | 6-2 | 175 | F | | Lake Forest, Illinois/Carmel Catholic HS/ |
| | 13 | Langston Love | G | 6-5 | 210 | R-Jr | | Universal City, Texas/ Montverde Academy |
| | 15 | Norchad Omier | F | 6-7 | 244 | 5th | | Bluefields Nicaragua/Miami Prep (Fla.)/ Arkansas State/ Miami |
| | 17 | Josh Ojianwuna | F | 6-10 | 230 | Jr | | Asaba, Nigeria/NBA Global Academy |
| | 21 | Davidson Hubbard | G | 6-5 | 215 | GS | | Charlotee, N.C./Ardrey Kell/Hampden-Sydney |
| | 22 | Marino Dubravcic | F | 6-10 | 228 | F | | Split, Croatia/Obrtna tehnicka |
| | 25 | Omar Adegbola | G | 6-4 | 205 | R-Fr | | Houston, Texas/Montverde Academy |
| | 32 | Jalen Celestine | G | 6-7 | 215 | GS | | Ajax, Ontario/Long Island Lutheran HS/ California |
| | 41 | Yanis Ndjonga | F | 6-7 | 210 | R-So | | Yaounde, Cameroon/College Francois-Xavier Vogt/New Mexico Military Institute |
| | | | | | | | | |

COACHING STAFF

Head Coach: Scott Drew (Butler, 1993), 22nd season at Baylor (23rd season as a Division 1 Head Coach) Assistant Coach: Jared Nuness (Valparaiso, 2001), 15th season at Baylor Assistant Coach: Tweety Carter (Baylor, 2010) Third season at Baylor Assistant Coach: Bill Armstrong (Link Academy, 2024) First season at Baylor Assistant Coach: Steve Henson (Kansas State, 1990) First season at Baylor Assistant Coach: Melvin Hunt (Baylor, 1987) First season at Baylor Director of Basketball Operations: Ty Beard (Baylor, 2009), Eighth season at Baylor General Manager: Jason Smith (Baylor, 2007), Fourth season at Baylor Director of Video Operation: Gabe Awbrey (Manhattan Christian College, 2022), First Season at Baylor

Director of Athletics Performance: Charlie Melton (Baylor, 2005), 22nd season at Baylor

Assistant AD of Athletic Medicine: Dave Snyder (Baylor 2017), Seventh year at Baylor

Assistant Director of Operations: Matt Rodgers (Baylor 2003), 1st season at Baylor

ONE OF THE GREATEST REBUILDS IN NCAA HISTORY

- Scott Drew became Baylor's head coach in 2003, starting of one of the greatest rebuilds in NCAA history.
- Drew is one of eight active men's Division I coaches with at least 400 wins at their current school.
- Drew is one of 2 active coaches to have won an NCAA Title and an NIT Title. He is the only active coach to have won both at the same school (John Calipari NCAA: Kentucky, NIT: Memphis).
- Drew was named 2020 NBC Sports National Coach of the Year and 2017 Basketball Times National COY.
- Drew is now in his 22nd season at Baylor and is the school's all-time wins leader (449).

• Baylor has a .701 winning percentage (415-178) since Drew's first year with no scholarship restrictions in 2007-08 and a .714 winning percentage (324-131) over the last 12 seasons since 2011-12.

- Drew (54) is the second-youngest active collegiate head coach to win a National Championship.
- In Drew's first 21 seasons at Baylor, 58 players have gone on to professional careers.
- Was announced as a member of the Texas Sports Hall of Fame Class of 2023.
- He is the 23rd BU player or coach to be inducted into the Texas Sports Hall of Fame

NATION'S BEST 34-18 VS. RANKED TEAMS OVER LAST FIVE SEASONS

- Baylor is 34-18 against AP Top-25 ranked teams since 2019-2020, the second-best mark in the nation.
- BU is 16-4 at home vs. ranked teams in the last five seasons wins vs. #12 Arizona (Dec. 2019), #18 Butler (Dec. 2019), #14 West Virginia (Feb. 2020), #9 Kansas (Jan. 2021), #17 Oklahoma State (March 2021), #18 Texas Tech (March 2021), #6 Villanova (Dec. 2021), #20 Texas (Feb. 2022), #5 Kansas (Feb. 2022), #9 Kansas (Feb. 2023), #8 Texas (Feb. 2023), #18 BYU (Jan. 2024), #12 Iowa State (Feb. 2024), #23 Texas Tech, #25 Oklahoma, and No. 7 Kansas (March 2024), and Iosses by 3 points to #3 Kansas (Feb. 2020) and #19 Texas Tech (Jan. 2022).
- The record includes 18-14 away from home, with neutral wins vs. #17 Villanova (Nov. 2019), vs. #5 Illinois (Nov. 2020), vs. #18 Villanova (March 2021), vs. #10 Arkansas (March 2021), vs. #6 Houston (April 2021), #1 Gonzaga (April 2021), #8 UCLA and #14 Gonzaga, with road wins at #22 Texas Tech (Jan. 2020), at #4 Kansas (Jan. 2020), at #15 Texas Tech (Jan. 2021), at #6 Texas (Feb. 2021), at #6 West Virginia (March 2021), at #8 Iowa State (January 2022), at #21 Texas (Feb. 2022), at #17 TCU (Feb. 2023) and vs. Arkansas (Nov. 2024)

KEY CITY COMES TO THE HEART OF TEXAS

- ACU and Baylor are meeting for the first time since December 1972, with the Bears holding a 3-1 advantage in the series.
- This will nbe the first meeting between the two squads as Division I foes, as the Wildcats transitioned to the highest level of college athletics in 2017.
- Baylor is 5-0 against the WAC in the Drew Era

• BU is 25-5 all time against current WAC opponents (3-1 vs. ACU, 0-1 vs. Seattle, 1-0 against Southern Utah, 7-2 against Tarleton 9-2 and 13-1 against UT-Arlington)

UP NEXT

• The Bears will continue their four-game homestand with Norfolk State in an 11 a.m. tip on Wednesday, Dec. 11, in a rematch of the 2022 NCAA opening round matchup between the two

• After a 14-day break for Christmas, the Bears will return to Foster Pavilion for a 6 p.m. tip against the ARlington Baptist Patriots on Dec. 27

• BU will embark on it's 20-game conference schedule with a New Years Eve matinee against Utah on Dec. 31

MILESTONE WATCH

- With 477 points, Langston Love is just 23 away from 500 for his career
- Jayden Nunn eclipsed the 1,000-point mark for his career against Sam Houston (1,056) and 6 assists away from 200
- Norchad Omier is 52 points and 105 rebounds from becoming the 14th player in NCAA History with 2,000 points and 1,500 rebounds
- Omier has 1,948 points, 52 from 2,000 for his career
- Jeremy Roach has 435 career assists, 65 away from 500 for his career
- Roach eclipsed the 1,500-point mark with 12 points against Sam Houston (1,571)
- Jalen Celestine surpassed 100 career threes against St. John's (106)
- Davidson Hubbard has played in 96 career games and is 10 made three-pointers away from 100 for his career

NOTABLE STREAKS

- BU is 100-2 in its last 102 games when shooting a higher percentage than its opponent (losses @ BYU and @ UCONN)
- Baylor has won 61-straight games when shooting 50% or higher (last loss March 18, 2018 vs. Mississippi State).
- BU has appeared in 36-straight AP Polls, the 8th-longest active streak in the nation, the fourth-longest in the Big 12 and the second-longest in program history.



THE DREW FILE

PERSONAL Birthdate: Oct. 23, 1970 Birthplace: Kansas City, Mo. Family: Wife, Kelly; daughter Mackenzie, sons Peyton and Brody

EDUCATION

College: Butler, 1993; Valparaiso, 1994 (Master's)

COACHING EXPERIENCE

| 1993-01 | Valparaiso (assistant coach) |
|---------|-----------------------------------|
| 2001-02 | Valparaiso (associate head coach) |
| 2002 03 | Valnaraiso (boad coach) |

2002-05 Valparaiso (nead coach)

THE DREW WORKSHEET

| YEAR | SCHOOL | OVERALL | CONF. |
|----------|---------------------|---------|---------|
| 2002-03 | Valparaiso | 20-11 | 12-2 |
| 2003-04 | Baylor | 8-21 | 3-13 |
| 2004-05 | Baylor | 9-19 | 1-15 |
| 2005-06‡ | Baylor | 4-13 | 4-12 |
| 2006-07 | Baylor | 15-16 | 4-12 |
| 2007-08 | Baylor ¹ | 21-11 | 9-7 |
| 2008-09 | Baylor ² | 24-15 | 5-11 |
| 2009-10 | Baylor ¹ | 28-8 | 11-5 |
| 2010-11 | Baylor | 18-13 | 7-9 |
| 2011-12 | Baylor ¹ | 30-8 | 12-6 |
| 2012-13* | Baylor ² | 23-14 | 9-9 |
| 2013-14 | Baylor ¹ | 26-12 | 9-9 |
| 2014-15 | Baylor ¹ | 24-10 | 11-7 |
| 2015-16 | Baylor ¹ | 22-12 | 10-8 |
| 2016-17 | Baylor ¹ | 27-8 | 12-6 |
| 2017-18 | Baylor ² | 19-15 | 8-10 |
| 2018-19 | Baylor ¹ | 20-14 | 10-8 |
| 2019-20 | Baylor ³ | 26-4 | 15-3 |
| 2020-21 | Baylor ¹ | 28-2 | 13-1 |
| 2021-22 | Baylor ¹ | 27-7 | 14-4 |
| 2022-23 | Baylor ¹ | 23-11 | 11-7 |
| 2023-24 | Baylor ¹ | 24-11 | 11-7 |
| 2024-25 | Baylor | 5-3 | 0-0 |
| TOTAL | 23rd season | 469-258 | 199-171 |
| BAYLOR | 22nd season | 449-247 | 187-169 |

Baylor played no non-conference schedule due to NCAA sanctions.

* Two of Baylor's wins were credited to interim head coach Jerome Tang. ¹ NCAA Tournament Appearances | ² NIT Appearances | ³ COVID-19 pandemic

DREW VS. 2024-25 OPPONENTS

| OPPONENT | CAREER |
|--------------------|---------|
| Abilene Christian | 0-0 |
| Arizona | 2-0 |
| Arizona State | 5-0 |
| Arkansas | |
| Arlington Baptist | 0-0 |
| BYU | |
| Cincinnati | 2-1 |
| Colorado | |
| Gonzaga | 2-5 |
| Houston | |
| Iowa State | |
| Kansas | |
| Kansas State | |
| New Orleans | |
| Norfolk State | |
| Northwestern State | |
| Oklahoma State | |
| Sam Houston | |
| St. Johns | |
| Tarleton | |
| TCU | |
| Tennessee | |
| Texas Tech | |
| UCF | |
| UCONN | |
| Utah | |
| West Virginia | |
| CAREER W-L TOTAL | 469-258 |

GAME 9 – ACU

MISCELLANEOUS STATISTICS

| Current Streak | Lost 1 |
|--------------------------|--|
| Current Home Streak | Won 5 |
| Current Neutral Streak | Lost 1 |
| Current Road Streak | Lost 3 |
| Last WinNov | <i>i</i> . 27 vs. New Orleans (90-61) |
| Last Home WinNov | <i>i</i> . 27 vs. New Orleans (90-61) |
| Last Neutral WinNov | v. 21 vs. St. John's (99-98 ²⁰⁷) |
| Last Road Win | Feb. 26 vs. TCU (62-54) |
| Last LossDe | c. 4, 2024 at UCONN (72-76) |
| Last Home Loss Feb. 24 | 4 vs. No. 2 Houston (76-82 ^{or}) |
| Last Neutral LossNov. 22 | , 2024 vs. Tennessee (62-77) |
| Last Road LossDe | c. 4, 2024 at UCONN (72-76) |
| | |

2024-25 RECORD BY STARTING LINEUP

Roach (g), Nunn (g), Edgecombe (g), Omier (f), Ojianwuna (f)......5-2 Roach (g), Nunn (g), Love (g), Omier (f), Ojianwuna (f)......0-1

RECORD WHEN...

| | 2024 | 1-25 | DREW |
|--|------------|------------|-----------------|
| | ALL | B12 | ERA |
| Leading or tied at halftime | 4-1 | 0-0 | 363-59 |
| Trailing at halftime | 1-2 | 0-0 | 87-188 |
| Shoot 50 percent or higher | 2-0 | 0-0 | 203-12 |
| Shoot lower than 50 percent | 3-3 | 0-0 | 247-236 |
| Shoot higher pct than opponent | 4-1 | 0-0 | 377-31 |
| Shoot lower percentage than opp | 1-2 | 0-0 | 74-216 |
| Opp. shoot lower than 50 percent | 4-1 | 0-0 | 415-133 |
| Opp. shoot 50 percent or higher | 1-2 | 0-0 | 36-114 |
| Score fewer than 60 points | 0-0 | 0-0 | 18-54 |
| Score 60-plus points | 5-3 | 0-0 | 433-194 |
| Score 70-plus points | 5-1 | 0-0 | 373-85 |
| Score 80-plus points | 4-0 | 0-0 | 197-16 |
| Score 90-plus points | 4-0 | 0-0 | 86-5 |
| Score 100-plus points | 2-0 | 0-0 | 31-1 |
| Opp. score fewer than 50 points | 1-0 | - | 47-1 |
| Opp. score fewer than 60 points | 1-0 | 0-0 | 160-9 |
| Opp. score fewer than 70 points | 4-0 | 0-0 | 318-59 |
| Opp. score fewer than 80 points | 4-2 | 0-0 | 421-163 |
| Opp. score 80-plus points | 1-1 | 0-0 | 26-84 |
| Opp. score 90-plus points | 1-1 | 0-0 | 5-24 |
| More rebounds than opponent | 3-2 | 0-0 | 333-98 |
| Equal/fewer rebounds than opp. | 2-1 | 0-0 | 118-149 |
| Fewer turnovers than opp. | 5-1 | 0-0 | 248-82 |
| Equal/more turnovers than opp. | 0-2 | 0-0 | 203-165 |
| Games decided by 5 or fewer pts | 1-1 | 0-0 | 88-73 |
| OT games | 1-0 | 0-0 | 23-10 |
| Games as a ranked team | 5-3 | 0-0 | 284-104 |
| Games vs. AP ranked opponents | 2-3 | 0-0 | 75-118 |
| Games following a win | 3-2 | 0-0 | 316-141 |
| Games following a loss | 2-1 | 0-0 | 134-106 |
| More points in paint than opp. | 5-2 | 0-0 | 306-100 |
| Equal/fewer pts in paint than opp. | 0-1 | 0-0 | 145-147 |
| More points off TO than opp. | 3-1 | 0-0 | 287-83 |
| Equal/fewer pts off TO than opp. | 2-2 | 0-0 | 164-165 |
| More bench points than opp. | 5-1 | 0-0 | 269-119 |
| Equal/fewer bench points than opp. | 0-2 | 0-0 | 182-128 |
| More 2nd-chance points than opp. | 5-1 | 0-0 | 280-132 |
| Equal/fewer 2nd-ch. pts than opp. | 0-2 | 0-0 | 171-115 |
| | 5-2 | | 103-20 |
| Playing in November Playing in December | 5-2 0-1 | _ | 98-23 |
| Playing in January | 0-1 0-0 | 0-0 | 98-23 102-72 |
| | 0-0 0-0 | 0-0 0-0 | |
| Playing in February Playing in March | 0-0 0-0 | 0-0 0-0 | 87-77 59-54 |
| Playing in April | 0-0 | 0-0 | 59-54 4-1 |
| r aying in April | - | _ | 4-1 |

SHORT-HANDED BEARS COME UP JUST SHORT IN STORRS

- Without the services of freshman **VJ Edgecombe**, The Bears dropped a four-point contest in a tough road envirnoment at UCONN it's fifth ranked opponent in eight games to start the season
- The Bears dropped to lost just its second game in six seasons when shooting a higher percentage than its opponent (99-2)
- Robert Wright led the team in scoring for the first time in his career-pouring in a career-high 22 points
- Josh Ojianwuna became just the second player since 2021 to have 14 rebounds in a game (Yves Missi, last yr vs. Oregon St.)

BEARS BLOW OUT NEW ORLEANS IN PRE-THANKSGIVING MATINEE

- Baylor improved its home win streak to five at Foster Pavilion including 11 of the last 13 games
- The Bears had just six turnovers, its fewest since only committing five against Oklahoma last season (2/13/24)
- Jayden Nunn finished with a game-high 23 points, his 8th-career 20-point game and his fourth at BU
- Going 6-for-7 from three to start the game, **Nunn** was the first player with six threes in a half since King McClure was 6-of-7 in the first half against Oklahoma State (1/14/19)
- Nunn was also the first player with 20 points in a half since McClure had 20 on that January day against Ok. State

ANOTHER SLOW START DOOMS THE BEARS

- Down 15-2 at the first media timeout, BU trailed by 27 at the half it's largest halftime deficit since trailing by 28 at Michigan State Dec. 16, 2023.
- Baylor outscored the Vols 42-30 in the second half, but the hole was too deep to dig out of as BU dropped its second game of the season
- Norchad Omier recorded his fourth double-double in six games this season, the first Bear since Epke Udoh to accomplish that feat in their first six games at Baylor
- VJ Edgecombe established a career high in points with 20, the fifth time in the first six games he netted a careerhigh on points

A BATTLE AT BAHA MAR GOES TO THE BEARS

- Down five points with 8 seconds to play, BU won a double-overtime thriller against No. 22 St. John's
- A 14-point halftime deficit is the largest deficit overcome in a win since the Bears came back from down 15 at the half against Louisville in the 2016 Battle 4 Atlantis Championship
- BU improves to 6-1 in double overtime games in the Drew Era
- Jeremy Roach is the first Baylor player to hit a game-winning shot at the buzzer since Lester Medford beat Texas Tech at the gun on Jan. 16, 2016
- Norchad Omier had a game-high in points (24) and rebounds (10) giving him 71 double-doubles for his career, building on his lead as the NCAA's active career-leader in that stat

GETTING IT DONE ON BOTH ENDS AGAINST TARLETON

- Baylor's 63-point win was its largest since a 64-point victory over Mississippi Valley in the season opener of the 2022-23 season (11/7/22), and just it's fourth 60 + point margin of victory since 1980.
- BU scored 100 points in back-to-back games for the first time since 1989 when The Bears scored 100 against Texas State and then Mercer in back-to-back games
- Tarleton's 13 first-half points were the second-fewest first-half points allowed by Baylor in the Big 12 era. Arkansas Pine Bluff scored 12 against the Bears on 12/21/2020
- VJ Edgecombe established a career high in points for the fourth-straight game with 17 points
- Jalen Celestine scored 20 points on 6-of-9 shooting, one off his career-high of 21 points

A FUN ONE FOR THE HOME FANS

- Baylor eclipsed the 100-point mark for the 31st time in the Drew Era with a 104-67 win over Sam Houston
- BU had seven players score in double figures for the first time since 2013 against Long Beach State
- Baylor's 30 assists were its most since it had 30 against McNeese Nov. 23, 2022
- The Bears shot .586 from the field, it's best clip since shooting .672 against Mississippi Valley State in the final game at the Ferrell Center (12/22/23)
- Norchad Omier and VJ Edgecombe recorded double-doubles, the second Baylor duo in the last six games to accomplish that feat

BACK ON TRACK

- Baylor picked up its first win of the season with a 72-67 win over the Arkansas Razorbacks in the 4PT Dallas Duel, never trailing in the game
- Saturday was the first time since Jan. 1, 2022 (No. 8 Iowa State) Baylor never trailed in a game against a ranked opponent
- Norchad Omier scored 15 points and pulled down 12 rebounds, for his career-first double-double at Baylor and the 69th of his career
- VJ Edgecombe established a new career high in points (11), rebounds (8) and assists (5)

A TOUGH NIGHT IN THE PNW

- BU dropped its season opener against No. 6 Gonzaga 101-63, the largest loss for BU since a 91-51 setback against Oklahoma in 2007.
- The loss marked just the fourth time in the Drew Era the Bears have allowed 100 point in regulation, and the 38-point loss was Baylor's worst since a 91-51 setback against Oklahoma in January of 2007
- Norchad Omier led the way for BU scoring 15 points and grabbing nine rebounds, the first Baylor player with at least 15 pts and 9 rebs. in their debut since MaCio Teague has 18 pts and 10 rebs against UCA in 2019 season
- With his 12 pts and 6 assist on Monday, Robert Wright became the first freshman in the Drew era with 10+ points and 6+ assists in their debut, and the first Baylor player since Manu Lecomte in 2016 with those numbers in a Baylor debut.

TWELVE CONSECUTIVE POSTSEASON BERTHS

- Baylor is on a school-record streak of 12-consecutive postseason berths and has appeared in 15 of the last 16 postseasons. BU made seven postseason appearances in the program's 97 seasons prior to the **Scott Drew** era.
- Baylor is 1 of 7 teams to appear in every postseason since 2012, joining Gonzaga, Kansas, Michigan State, Oregon, Saint Mary's and Virginia.
- BU earned NCAA bids in 2012, 2014, 2015, 2016, 2017, 2019, 2021, 2022, 2023 and 2024 and NIT bids in 2013 and 2018.
- Baylor has appeared in 14 of 15 postseasons since 2008. Prior to that, Baylor's only postseason berths were in 1946 (NCAA), 1948 (NCAA), 1950 (NCAA), 1987 (NIT), 1988 (NCAA), 1990 (NIT) and 2001 (NIT).

FOUR-STRAIGHT TOP-THREE SEEDS

- Baylor earned its third-straight top-three seed for a fourth-straight NCAA Tournament becoming the only team to accomplish that.
- 2024 marks the fifth time BU has earned a No. 3 seed after also doing it in 2010, 2012, 2015, 2017 and 2023.
- Baylor has earned a top-3 seed in 8 of the last 14 NCAA Tournaments.
- BU is 17-7 in NCAAT games as the higher seed, but 2021 was the first time as a higher seed after the Sweet 16.
- BU is 3-5 in NCAAT games as the lower/same seed, though four of those five losses were to top-2 seeds.

A TOP-25 STAPLE

- BU has now been ranked in 100 of the last 101 AP Polls.
- Ranked in the AP Top-25 for 34-straight weeks, Baylor has the eighth-longest active streak in the country and the fourth-longest in the Big 12 Conference. (Houston 89, Kansas 68).
- Ranked No. 8 to start the, The Bears have now been ranked in the top-10 for a sixth-straight year, one of just four programs (Duke, Gonzaga and Kansas) to accomplish that feat.
- BU spent a school-record 54 weeks in the AP Top-10 from Dec. 16, 2019-Dec. 5, 2022.
- Baylor set a school-record streak of 65-straight weeks ranked in the AP Top 25 (previous record was 25). The streak lasted from Nov. 5, 2019 to Jan 9, 2023 (1,161 Days).

THE BIG 12'S MOST WINS IN CONFERENCE CHALLENGES

• Baylor is 14-5 in conference challenges – 8-2 in Big 12/SEC Challenge, 3-1 in Big 12/Pac-12, 3-2 in Big 12/Big East. • Baylor's 14-5 record in conference challenges (Big 12-Big East, Big 12/SEC, Big 12/Pac-12) is best in the Big 12, followed by Kansas at 12-8, OSU at 11-8, Iowa State at 11-8, Texas Tech at 11-9, OU at 10-9, Texas at 8-9, TCU at 8-7, K-State at 7-11 and WVU at 5-10.

SUCCESS IN TOURNAMENTS

- Baylor is 43-14 in regular-season tournaments during the Drew era, including titles in 4 of the last 6 tournaments.
- BU is 30-6 in its 11 regular-season tournaments since 2013-14, going 3-1, 3-1, 3-1, 4-0, 4-0, 3-1, 3-0, 3-0, 1-1, 2-0 and 1-1
- BU advanced to championship games in the 2007 Paradise Jam (won), 2008 76 Classic (lost), 2011 Las Vegas Classic (won), 2013 Maui Invitational (lost), 2014 Las Vegas Invitational (lost), 2016 Battle 4 Atlantis (won), 2017 Hall of Fame Classic (won), 2019 Myrtle Beach Invitational (won), 2021 Battle 4 Atlantis (won), the 2023 Preseason NIT (won) and the Baha Mar Bahamas Championship (Lost)
- Baylor has won seven regular-season tournament titles under Drew 2023 NIT Season Tip-Off, 2021 Battle 4 Atlantis, 2019 Myrtle Beach Invitational, 2017 Hall of Fame Classic, 2016 Battle 4 Atlantis, 2011 Las Vegas Classic and 2007 Paradise Jam.

2024-25 HONORS

VJ EDGECOMBE

Preseason Big 12 Freshman of the Year Jerry West Award Watch List Naismith Trophy Watch List Wooden Award Preseason Top-50 Sporting News All-America Third Team Lute Olson Award Early Season Watch List

NORCHAD OMIER

Preseason All-Big 12 Second Team NABC Player of the Year Watch List Naismith Trophy Player of the Year Watch List Karl Malone Award Watch List Wooden Award Preseason Top-50 Lute Olson Award Early Season Watch List Big 12 Player of the Week (11/25)

JEREMY ROACH

Big 12 co-Newcomer of the Year Preseason All-Big 12 Second Team Bob Cousy Award Watch list Naismith Trophy Award Watch List Wooden Award Preseason Top-50 Lute Olson Award Early Season Watch List

ADJ. POINTS PER POSSESSION

| GAME | BAYLOR | OPPONENT |
|-------------------|--------|----------|
| at Gonzaga | 0.90 | 1.44 |
| vs. Arkansas | 1.11 | 1.03 |
| SAM HOUSTON STATE | 1.42 | 0.92 |
| TARLETON | 1.46 | 0.58 |
| vs. St. Johns | 1.10 | 1.09 |
| vs. Tennessee | 1.02 | 1.26 |
| NEW ORLEANS | 1.42 | 0.94 |
| at UConn | 1.20 | 1.27 |
| ACU | _ | _ |
| NORFOLK STATE | _ | _ |
| ARLINGTON BAPTIST | _ | _ |
| UTAH | _ | _ |
| at Iowa State | - | - |
| CINCINNATI | - | - |
| at Arizona State | - | - |
| at Arizona | - | - |
| TCU | - | - |
| KANSAS STATE | - | - |
| at Utah | - | - |
| at BYU | - | - |
| KANSAS | - | - |
| at Texas Tech | - | - |
| UCF | - | - |
| at Houston | - | - |
| WEST VIRGINIA | - | - |
| ARIZONA | _ | - |
| at Colorado | _ | - |
| at Cincinnati | - | - |
| OKLAHOMA STATE | _ | - |
| at TCU | - | - |
| HOUSTON | - | - |

| KENPOM RANKIN | GS (2024-25 SE | ASON) |
|-----------------------------|-----------------------|---------------|
| CATEGORY | NATIONAL | BIG 12 |
| Team Rankings — +20.76 | 23rd | 6th |
| Adj. Offensive Eff. — 120.9 | 7th | 2nd |
| Adj. Defensive Eff. — 100.1 | 86th | 15th |

| GAME 9 – ACU | |
|--------------|--|
|--------------|--|

| GAIVIE 5 - AC | | | | | |
|---------------------|----------|-------|-------|---------|---------|
| LARGEST | LEADS | 5 & I | DEFIC | CITS | |
| - | W/L | HAL | FTIME | LARGEST | LARGEST |
| | SCORE | MA | RGIN | LEAD | DEFICIT |
| at No. 6 Gonzaga | L,63-101 | -19 | 30-49 | + 1 | -38 |
| vs. No. 16 Arkansas | W,72-67 | +9 | 42-33 | +11 | _ |
| SAM HOUSTON | W,104-67 | +17 | 54-37 | +40 | _ |
| TARLETON | W,104-41 | +43 | 56-13 | +63 | _ |
| vs. St. John's | W, 99-98 | -14 | 30-44 | + 5 | -18 |
| | | | | | |
| vs. Tennessee | L, 62-77 | -27 | 20-47 | _ | -28 |
| NEW ORLEANS | W, 90-61 | +27 | 50-23 | +41 | _ |
| at UCONN | L, 72-76 | +1 | 37-36 | +11 | -7 |
| ACU | _ | _ | _ | _ | _ |
| NORFOLK ST. | _ | _ | _ | _ | _ |
| | | | | | |
| ARLINGTON BAPTIST | - 1 | _ | _ | - | - |
| UTAH | - | _ | _ | - | - |
| at lowa State | - | _ | _ | - | - |
| CINCINNATI | - | _ | _ | - | - |
| at Arizona St. | - | _ | _ | - | - |
| | | | | | |
| at Arizona | - | _ | _ | - | - |
| TCU | _ | - | _ | - | - |
| KANSAS STATE | - | _ | _ | - | - |
| at Utah | _ | - | _ | - | - |
| at BYU | _ | - | _ | - | - |
| | | | | | |
| KANSAS | - | _ | _ | - | - |
| at Texas Tech | _ | - | _ | - | - |
| UCF | - | _ | _ | - | - |
| at Houston | - | _ | _ | - | - |
| WEST VIRGINIA | - | _ | _ | - | - |
| | | | | | |
| ARIZONA | _ | _ | _ | _ | _ |
| at Colorado | _ | _ | _ | _ | _ |
| at Cincinnati | _ | _ | _ | _ | _ |
| OKLAHOMA ST. | _ | _ | _ | _ | _ |
| at TCU | _ | _ | _ | _ | _ |
| | | | | | |
| HOUSTON | _ | _ | _ | _ | _ |
| | | | | | |

GAME TRENDS

| | W/L | TIME | TIME | TIME |
|------------------------|-----------|-------------------|-------------------|-----------------|
| | SCORE | LEADING | TRAILING | TIED |
| at Gonzaga | L, 63-101 | 0:53 | 38:07 | 1:00 |
| vs. Arkansas | W, 72-67 | 38:07 | 0:00 | 1:52 |
| SAM HOUSTON | W, 104-67 | 39:50 | 0:00 | 0:10 |
| TARLETON | W, 104-41 | 38:57 | 0:00 | 1:03 |
| vs. St. John's | W, 99-98 | 5:59 | 40:40 | 3:22 |
| vs. Tennessee | L, 62-77 | 0:00 | 39:51 | 0:09 |
| NEW ORLEANS | W, 91-60 | 39:35 | 0:00 | 0:25 |
| at UCONN | L, 72-76 | 17:46 | 18:42 | 3:32 |
| ACU | _ | _ | _ | _ |
| NORFOLK St. | - | - | - | - |
| ARLINGTON BAPTIS | т – т | _ | _ | _ |
| UTAH | _ | _ | - | - |
| at Iowa State | - | _ | - | - |
| CINCINNATI | - | - | - | - |
| at Arizona St. | - | - | - | - |
| at Arizona | _ | _ | _ | - |
| TCU | _ | _ | - | - |
| KANSAS ST. | - | _ | - | - |
| at Utah | _ | _ | - | - |
| at BYU | _ | _ | - | - |
| KANSAS | - | - | - | - |
| at Texas Tech | - | _ | - | - |
| UCF | - | _ | - | - |
| at Houston | - | _ | _ | - |
| WEST VIRGINIA | _ | _ | - | - |
| ARIZONA | - | - | - | - |
| at Colorado | - | _ | - | - |
| at Cincinnati | - | _ | - | - |
| OKLAHOMA ST. at TCU | _ | _ | _ | - |
| | _ | _ | _ | - |
| HOUSTON | - | - | - | - |
| TOTAL | | 179:07 (54.3%) | 137:20 (41.6%) | 11:33 (3.5%) |

RANKED IN EVERY AP TOP 25 SPOT IN LAST SEVEN YEARS

• Baylor has been ranked in every AP Top 25 spot at some point in the last seven years (since March 2, 2015).

• The Bears were ranked in every AP Top 10 spot at some point over the last three seasons (since Dec. 6, 2021).

| RANK · LAST TIME | RANK - LAST TIME |
|------------------------|-------------------------|
| No. 1 – Jan. 10, 2022 | No. 14 – March 18, 2024 |
| No. 2 – Dec. 6, 2021 | No. 15 – Dec. 2, 2024 |
| No. 3 – March 7, 2022 | No. 16 – Oct. 21, 2019 |
| No. 4 – March 14, 2022 | No. 17 – Nov. 25, 2024 |
| No. 5 – Nov. 14, 2022 | No. 18 – Jan. 19, 2024 |
| No. 6 – Dec. 11, 2023 | No. 19 – Nov. 29, 2019 |
| No. 7 – Feb. 27, 2023 | No. 20 – Oct. 16, 2023 |
| No. 8 – Oct. 14, 2024 | No. 21 – Jan. 16, 2023 |
| No. 9 – Jan. 15, 2024 | No. 22 – Nov. 20, 2017 |
| No. 10 – Dec. 19, 2023 | No. 23 – Dec. 4, 2017 |
| No. 11 – March 4, 2024 | No. 24 – Nov. 18, 2019 |
| No. 12 – Feb. 12, 2024 | No. 25 – Nov. 13, 2017 |
| No. 13 – Nov. 19, 2024 | |

SCOTT DREW COACHING TREE

- Five current Division I head coaches took their first DI head coaching jobs after stints on Scott Drew's BU staff.
- Jerome Tang is in his third year as head coach at Kansas State. He was a member of Drew's original Baylor staff in 2003-04 and spent 19 years with Drew.
- Grant McCasland is in his second season as head coach at Texas Tech. He spent five years as a Baylor assistant before taking over as Arkansas State head coach for one season in 2016-17.
- Matthew Driscoll is in his 16th season as head coach at North Florida after six seasons as a Baylor assistant.
- Paul Mills is in his second season as head coach at Wichita State. He was a member of Drew's original Baylor staff in 2003-04 and spent 14 years with Drew, the final eight as an assistant coach.
- John Jakus is set to begin his first season at Florida Atlantic after seven seasons on the Baylor bench as an
 assistant, also sereving as a graduate assistant for Drew from 2012-14.
- All four former assistants have led their teams to NCAA Tournaments Driscoll led UNF to the 2015 NCAA
- Tournament, while McCasland took UNT to the 2021 Second Round and Mills took ORU to the 2021 Sweet 16.
- Additionally, McCasland led North Texas to the NIT Championship in 2023, prior to leaving for Texas Tech.
- Drew is 1-4 all time when facing a former assistant as a head coach.

PROTECTING HALFTIME LEADS

- Baylor is 133-16 when leading at halftime since the start of 2017-18.
- Baylor has won 90% of its games (250-29) when leading at the half in the last 14 seasons ... 4-1 in 2024-25, 19-2 in 2023-24, 19-5 in 2022-23 20-3 in 2021-22, 24-0 in 2020-21, 21-2 in 2019-20, 15-3 in 2018-19, 15-0 in 2017-18, 18-3 in 2016-17, 18-2 in 2015-16, 21-7 in 2014-15, 18-2 in 2013-14, 17-1 in 2012-13 and 26-1 in 2011-12.
- BU has won 42% of games in which it's been tied or trailing at the half since 2011-12, going 71-97 in those.

THIRD-MOST WINS AMONG BIG 12 TEAMS IN LAST 14 YEARS

- Baylor's 324-131 record since 2011-12 trails only Kansas (362-97) and Arizona (347-110) among Big 12 teams.
- Houston (320-126) is fourth, Cincinnati (310-135) is fifth, BYU (305-144) is sixth, Colorado (280-171) is seventh, lowa State (272-171) is eighth, West Virginia (258-186) is ninth, Kansas State (257-185) is 10th, Texas Tech (250-186) is 11th, Utah (239-190) is 12th, UCF (233-181) is 13th, Arizona State (234-194) is 14th, Oklahoma St. (233-198) is 15th and TCU (233-207) is 16th.
- Baylor has averaged 24.5 wins per season over the last 13 seasons since 2011-12.

NON-CONFERENCE HIGHLIGHTS

- Baylor is 15-4 against the Big East during the Drew era.
- The Bears are 21-12 against the SEC during the Drew era, including 16-8 since 2012-13.
- Drew is 6-6 against the ACC since BU's first year without scholarship restrictions in 2007-08.

POINT GUARDS THRIVE IN DREW'S SYSTEM

- Thirteen of Baylor's 14 starting point guards during the Scott Drew era have earned All-Big 12 recognition.
- Baylor's starting point guard has earned All-Big 12 recognition in 17 of 18 seasons since 2004-05.
- Adam Flagler (2023), James Akinjo (2022), Jared Butler (2019, 2020, 2021), Davion Mitchell (2020, 2021), Makai Mason (2019), Manu Lecomte (2017, 2018), Lester Medford (2016), Kenny Chery (2014, 2015), Pierre Jackson (2012, 2013), Tweety Carter (2010), Curtis Jerrells (2007, 2008, 2009) and Aaron Bruce (2005, 2006, 2007) have earned All-Big 12 recognition.

58 PRO PLAYERS IN DREW ERA

- In Scott Drew's 21 years at Baylor, 58 of his players have gone on to professional careers.
- Ten Bears are currently on NBA rosters (Including two-way contracts)– Jalen Bridges (Suns), Jared Butler (Wizards), Adam Flagler (Thunder), Keyonte George (Jazz), Yves Missi (Pelicans), Davion Mitchell (Raptors), Royce O'Neale (Suns), Taurean Prince (Bucks), Jeremy Sochan (Spurs) and Ja'Kobe Walter (Raptors).
- In addition to the ten current NBA players, ten more of Drew's former players have played in the NBA (most recent team) – Quincy Acy (Raptors), Kendall Brow (Pacers), Freddie Gillespie (Raptors), Pierre Jackson (Mavs), Cory Jefferson (Suns), Perry Jones III (Thunder), Quincy Miller (Kings), Johnathan Motley (Clippers), Ekpe Udoh (Jazz) and Ish Wainright (Portland)
- Sochan (2023 & 24) and George (2024) have each participated in the Rising Stars Challenge in each of the last two seasons, Baylor's first two All-Star Weekend participants.

BAYLOR BASKETBALL ON THE RADIO

• Baylor basketball is aired live via the Baylor Sports Media Network from Playfly on ESPN Central Texas and Flagship station 1660AM/92.3 FM ESPN Radio (KRZI) in Waco and worldwide on Sirius/XM Radio.

• Games are broadcast by the "Voice of the Bears" **John Morris**, who was named NSMA 2019 Texas co-Sportscaster of the Year on Jan. 13, 2020, and Baylor Hall of Famer **Pat Nunley**.

• In early November, Morris was awarded the 2024 Chris Schenkel Award by the National Football Foundation

• First presented in 1996, the award recognizes individuals who have had long, distinguished careers broadcasting college football with direct ties to a specific university or platform

• Morris is in his 41st year doing BU broadcasts (30th full-time), and Nunley is in his 44th season as analyst.

• A year after his Baylor Hall of Fame indiction, **Nunley** was honored by the Baylor Chamber of Commerce with the Frank Fallon Award prior to the season.

• The award, named for Nunley's longtime broadcast partner, Frank Fallon, is presented annually to someone who has made a significant impact on basketball in McLennan County.

- At 30 years together, Morris and Nunley rank in the top-5 of the longest radio duo's in men's college basketball
- All of Baylor's games can be heard live on the Internet at https://www.centexsportsfan.com.

OFFENSIVE REBOUNDING A BAYLOR STAPLE

• Baylor ranks 12th in the nation in offensive rebounding percentage (39.5%)

- BU has ranked top-13 nationally in offensive rebounding percentage in nine of the last 11 seasons since 2013-14, including six times ranked in the nation's top-5. The Bears only cracked the top-20 once in Drew's first 10 years.
- Baylor finished ranked No. 24 nationally in 2023-24, No. 22 nationally in 2022-23, No. 13 nationally in 2021-22, No. 5 nationally in 2020-21, No. 8 in 2019-20, No. 2 in 2018-19, No. 9 in 2017-18, No. 3 in 2016-17, No. 4 in 2015-16, No. 1 in 2014-15 and No. 3 in 2013-14. Prior to that streak, BU's best rank was No. 16 in 2011-12.

BREAKTHROUGH IN BIG 12

- BU is 171-111 in Big 12 play in 14 seasons since 2010 after going 59-149 in the league's first 13 seasons.
- BU is 188-131 in Big 12 play in 16 seasons since 2008 after going 45-131 in the league's first 11 seasons.
- Baylor is 64-52 in Big 12 road games since 2012, second-best in the league behind only Kansas (70-46).
- BU has won 8+ Big 12 games in 13-straight seasons after winning 8+ just 3 times in the league's first 15 years.
- BU has double-digit Big 12 wins in six-straight seasons, 8 of the last 9 years and 10 of the last 14 seasons. BU didn't reach double-digit Big 12 wins in any of its first 13 years in the league before reaching 10+ for the first time in 2010.

DREW IS THIRD BIG 12 COACH TO REACH 150 CONFERENCE WINS

• Scott Drew joined Rick Barnes and Bill Self as the only coaches to reach 150 Big 12 wins on March 4, 2021 vs. OSU.

• Drew needed 136 games over 2,940 days for his first 50 Big 12 wins (50-86), 88 games over 1,821 days for his next 50 Big 12 wins (50-38) and only 77 games over 1,493 days for his next 50 Big 12 wins (50-27).

IMPRESSIVE NON-CONFERENCE NUMBERS AT HOME

- Baylor is 91-4 in its last 94 non-conference home games dating back to Dec. 12, 2012.
- Baylor is 155-16 in non-conference home games in the Drew era, including 125-8 since 2007-08.
- Baylor is 72-8 in home games against unranked opponents (including Big 12 play) since 2016.

GRADUATING 91 PERCENT OF SENIORS

- Since **Scott Drew** took over the Baylor Basketball program in 2003, 40 of 44 scholarship players who have played their final years of collegiate eligibility under Drew have graduated from Baylor.
- Players recruited by Drew to graduate at Baylor: Tim Bush, Patrick Fields, Aaron Bruce, Mamadou Diene, Delbert Simpson, Curtis Jerrells, Henry Dugat, Kevin Rogers, Tweety Carter, Josh Lomers, Ekpe Udoh, Fred Ellis, Quincy Acy, Anthony Jones, J'mison Morgan, A.J. Walton, Cory Jefferson, Brady Heslip, Gary Franklin, Kenny Chery, Royce O'Neale, Lester Medford, Rico Gathers, Taurean Prince, Al Freeman, Johnathan Motley, Ishmail Wainright, Manu Lecomte, Jo Lual-Acuil Jr., Nuni Omot, Jake Lindsey, King McClure, Freddie Gillespie, Devonte Bandoo, MaCio Teague, Jared Butler, Mark Vital, Flo Thamba, Matthew Mayer and Adam Flagler.

GAME 9 – ACU

| DOUBLE-FIGU | RE GAM | ES |
|--------------------|--------|---------------|
| POINTS | 24-25 | CAREER |
| Norchad Omier | 7 | 105 (7 at BU) |
| Jeremy Roach | 5 | 80 (5 at BU) |
| Davidson Hubbard | 0 | 64 (0 at BU) |
| Jayden Nunn | 5 | 46 (21 at BU) |
| Langston Love | 1 | 25 |
| Jalen Celestine | 3 | 22 (3 at BU) |
| Josh Ojianwuna | 3 | 8 |
| Robert Wright | 7 | 7 |
| VJ Edgecombe | 5 | 5 |
| REBOUNDS | 24-25 | CAREER |
| Norchad Omier | 5 | 83 (5 at BU) |
| Davidson Hubbard | 0 | 24 (0 at BU) |
| Josh Ojianwuna | 1 | 3 |
| Langston Love | 0 | 1 |
| VJ Edgecombe | 1 | 1 |
| ASSISTS | 24-25 | CAREER |
| Jeremy Roach | 0 | 1 (0 at BU) |
| DOUBLE-DOUBLES | 24-25 | CAREER |
| Norchad Omier | 5 | 73 (5 at BU) |
| Davidson Hubbard | 0 | 21 (0 at BU) |
| Jeremy Roach | 0 | 1 (0 at BU) |
| Josh Ojianwuna | 0 | 1 |
| Langston Love | 0 | 1 |
| VJ Edgecombe | 1 | 1 |
| 20+ POINTS | 24-25 | CAREER |
| Norchad Omier | 2 | 32 (2 at BU) |
| Davidson Hubbard | 0 | 16 (O at BU) |
| Jeremy Roach | 1 | 13 (1 at BU) |
| Jayden Nunn | 1 | 8 (4 at BU) |
| Langston Love | 0 | 4 |
| Jalen Celestine | 1 | 3 (O at BU) |
| VJ Edgecombe | 1 | 1 |
| Robert Wright | 1 | 1 |
| | | |

PARTICIPATION

CAREER STARTS

- 125 Norchad Omier (8 at BU)
- 116 Jeremy Roach (8 at BU)
- 107 Jayden Nunn (43 at BU)
- 82 Davidson Hubbard (O at BU)
- 45 Jalen Celestine (O at BU)
- 9 Josh Ojianwuna
- 7 VJ Edgecombe
- 3 Langston Love

CAREER GAMES PLAYED (NCAA)

- 138 Jeremy Roach (8 at BU)
- 128 Norchad Omier (8 at BU)
- 109 Jayden Nunn (43 at BU)
- 96 Davidson Hubbard (4 at BU)
- **88** Jalen Celestine (8 at BU)
- 72 Josh Ojianwuna
- 58 Langston Love
- 8 Robert Wright
- 7 VJ Edgecombe
- 5 Jason Asemota
- 4 Omar Adegbola
- 4 Marino Dubravcic

GAME 9 - ACU SPECIALTY STATISTICS

| חח/ | Daint | DOT | Turnauan | 2-1 | Cooond | chancer | nn | Donah |
|-------|---------|-------|------------|--------|--------|---------|------|-------|
| /PP - | Pallit: | PUI · | Turnovers; | 2110 - | Secona | CHANCE: | BP - | Bench |
| | , | | | | | , | | |

| - , | | | , | Di Denen |
|------------------------|----------|-------|-------|----------|
| - | BAYLOR-C | | • | |
| OPPONENT | PP | POT | 2ND | BP |
| at Gonzaga | 36-48 | 9-17 | 8-17 | 19-42 |
| vs. Arkansas | 38-28 | 10-10 | 11-10 | 13-8 |
| SAM HOUSTON | 52-24 | 17-15 | 18-4 | 31-17 |
| TARLETON | 28-14 | 46-10 | 16-0 | 47-19 |
| vs. St. John's | 36-34 | 12-18 | 22-8 | 31-30 |
| vs. Tennessee | 34-24 | 20-13 | 12-15 | 7-30 |
| NEW ORLEANS | 36-20 | 22-6 | 14-11 | 35-17 |
| at UCONN | 40-24 | 12-21 | 14-11 | 22-20 |
| ACU | _ | - | - | _ |
| NORFOLK ST. | - | - | - | - |
| ARLINGTON BAPTIST | _ | _ | _ | _ |
| UTAH | _ | _ | _ | _ |
| at Iowa State | _ | _ | _ | _ |
| CINCINNATI | _ | _ | - | _ |
| at Arizona St. | - | - | - | - |
| at Arizona | _ | _ | _ | _ |
| TCU | _ | _ | _ | _ |
| KANSAS STATE | _ | _ | _ | _ |
| at Utah | _ | _ | _ | _ |
| at BYU | - | - | - | - |
| KANSAS | _ | _ | _ | _ |
| at Texas Tech | _ | _ | _ | _ |
| UCF | _ | _ | _ | _ |
| at Houston | _ | _ | _ | _ |
| WEST VIRGINIA | _ | _ | _ | _ |
| | | | | |
| ARIZONA at Colorado | - | - | _ | - |
| at Cincinnati | _ | _ | _ | _ |
| OKLAHOMA ST. | _ | _ | _ | _ |
| at TCU | _ | _ | _ | _ |
| HOUSTON | | | | |
| HUUSTUN | _ | - | - | - |
| BAYLOR TOTAL | 300 | 148 | 115 | 206 |
| Baylor Average | 37.5 | 18.5 | 14.4 | 25.8 |
| OPP TOTAL | 216 | 110 | 76 | 183 |
| Opp Average | 27.0 | 13.8 | 9.5 | 22.9 |
| | | | | |

RUN TRACKER BAYLOR OPPONENT GAME at Gonzaga 8-0 10-0 6-0 vs. Arkansas 9-0 Sam Houston State 9-0 5-0 Tarleton 19-0 7-0 vs. St. John's 6-0 8-0 5-0 vs. Tennessee 9-0 New Orleans 11.0 8-0 at UCONN 10-0 9-0 ACU Norfolk State _ Arlington Baptist Utah _ _ at Iowa State _ _ Cincinnati _ _ at Arizona St. _ _ _ at Arizona _ _ TCU _ _ Kansas State _ at Utah _ _ at **BYU** _ _ Kansas _ _ _ at Texas Tech _ _ UCF _ at Houston West Virginia Arizona at Colorado _ _ _ at Cincinnati _ Oklahoma St. _ _ at TCU _ Houston _ _

BEST IN TEXAS

• Baylor is 86-25 against in-state opponents since the start of the 2011-12 season, and the Bears have advanced deeper into postseason play than any of Texas' 23 Division I teams in five of the last ten seasons.

BU is a combined 100-29 against Lone Star State teams over the last 16 seasons after going 10-27 against in-state teams in Scott Drew's first six seasons at Baylor (2-0 in 2024-25, 3-3 in 2023-24, 5-2 in 2022-23, 5-2 in 2021-22, 6-0 in 2020-21, 6-1 in 2019-20, 4-5 in 2018-19, 6-3 in 2017-18, 7-1 in 2016-17, 9-3 in 2015-16, 10-1 in 2014-15, 6-3 in 2013-14, 7-1 in 2012-13, 10-0 in 2011-12, 5-3 in 2010-11 and 9-1 in 2009-10).
Additionally, 13 of the 36 NBA Draft picks from Texas colleges since 2012 have come from Baylor. Texas (seven),

 Additionally, 13 of the 36 NBA Draft picks from Texas colleges since 2012 have come from Baylor. Texas (seven), Houston (five), SMU (three), Texas Tech (three), Texas A&M (two), North Texas (one), TCU (one) and UT Arlington (one) have also had players selected in the last 13 NBA Drafts.

FEELING FINE AT FOSTER

- Baylor and the City of Waco have partnered on a \$700 million riverfront development project, headlined by the \$212 million Foster Pavilion, the home of Baylor's national champion basketball programs.
- The Allison Development Centers for both basketball programs are included in the 245k square foot Foster Pavilion
 project were completed in the summer of 2024.
- Foster Pavilion (capacity 7,500) is located along the Brazos River on the opposite side of I-35 from McLane Stadium.
- BU MBB beat Cornell 98-79 in the first game at Foster Pavilion, while the BU women's team beat TCU 71-50 the following night in their first game in the new building.

BIG 12 BOASTS SOME OF THE BEST

- The new-look Big 12 is first conference to have 5 of the top 10 teams in the preseason AP Poll. In total, six Big 12 teams were ranked in the preseason top 25, which is the most in conference history.
- The league has led the way with four-straight years leding all conferences in average Net Rating
- The Big 12 has also led the nation in Conference RPI in each of the last four seasons and 9 of the last 11 seasons
- The conference had a Big 12 record eight teams make the NCAA Tournament last season

DUNKS BAYLOR 23, OPPONENT 23 10 Josh Ojianwuna

- Josh Ojianwuna VJ Edgecombe Norchad Omier
- 8 4 1
- - Jason Asemota



5 – JASON ASEMOTA F • 6-8 • 205 • FR. • HS LYNN, MASS. (HILLCREST PREP)

SEASON/CAREER HIGHS

Points: — 8 vs. Tarleton (11/17/24) FG: — 3 vs. Tarleton (11/17/24) FGA: — 5 vs. Tarleton (11/17/24) 3FGA: — 5 vs. Tarleton (11/17/24) 3FGA: — 3 vs. Tarleton (11/17/24) FT: — 1 at Gonzaga (11/4/24), vs. Tarleton (11/17/24) FTA: — 4 vs. Tarleton (11/17/24) Rebounds: — 3 vs. Tarleton (11/17/24) Assists: — Turnovers: — Blocks: — Steals: — 2 vs. Tarleton (11/17/24) Minutes Played: —12 vs. Tarleton (11/17/24)

MISCELLANEOUS

| | 24-25 | BU RECORD |
|---------------------------|-------|-----------|
| Double-Figure Points: | 0 | 0-0 |
| 20+ Points: | 0 | 0-0 |
| 5+ Assists: | 0 | 0-0 |
| Led team in Points: | 0 | 0-0 |
| Led team in Rebounds: | 0 | 0-0 |
| Led team in Assists: | 0 | 0-0 |
| Led team in Blocks: | 0 | 0-0 |
| Led team in Bench Points: | 0 | _ |

ASEMOTA NOTEBOOK

- Freshman from Lynn, Mass., by way of Hillcrest Prep in Phoenix, Ariz.
- Last name pronounced Ah-SUH-moat-uh
- A Five-star prospect by Rivals and 247Sports
- The 6-foot-8 forward was rated as the 29th-best player in the 2024 class by ESPN
- During his junior year, the versatile wing competed on the Overtime Elite circuit with Hillcrest, averaging 15.7 points, 7.5
- rebounds, 2.1 assists and 1.2 steals

• Attended the NBPA Top 100 camp in 2022 and 2023

| 2024 25 CAME | | | | | | | | | | | | | _ |
|-------------------|-------|----|-----|-----|-----|-----|----------|----|---|---|---|---|-----|
| 2024-25 GAME | DATE | GS | MIN | FG | 3FG | FT | OR-DR-TR | PF | Α | Т | В | S | PTS |
| at Gonzaga | 11/4 | uJ | 6 | 0-0 | 0.0 | 1.2 | 1.0.1 | 1 | Ô | 0 | 0 | 0 | 1 |
| vs. Arkansas | 11/9 | | 2 | 0.1 | 0-0 | 0-0 | 0-0-0 | 0 | 0 | n | n | 0 | 0 |
| SAM HOUSTON STATE | 11/12 | | 6 | 1.2 | 1-2 | 0-0 | 1-0-1 | 0 | 0 | Ő | Ő | 1 | 3 |
| TARLETON | 11/17 | | 12 | 3-5 | 1-3 | 1-4 | 0-3-3 | 0 | 0 | 0 | 0 | 2 | 8 |
| vs. St. Johns | 11/21 | | 12 | 00 | 10 | 1 7 | DNP | 0 | 0 | 0 | 0 | 2 | 0 |
| vs. Tennnessee | 11/22 | | | | | | DNP | | | | | | |
| NEW ORLEANS | 11/27 | | | | | | DNP | | | | | | |
| at UCONN | 12/4 | | 0 | 0 | 0 | 0 | 0-0-0 | 0 | 0 | 0 | 0 | 0 | 0 |
| ABILENE CHRISTIAN | 12/9 | | _ | _ | _ | _ | _ | _ | _ | _ | _ | _ | _ |
| NORFOLK STATE | 12/11 | | _ | _ | _ | _ | _ | _ | _ | _ | _ | _ | _ |
| ARLINGTON BAPTIST | 12/27 | | _ | _ | _ | _ | _ | _ | _ | _ | _ | _ | _ |
| UTAH | 12/31 | | _ | _ | _ | _ | _ | _ | _ | _ | _ | _ | _ |
| at Iowa State | 1/4 | | _ | _ | _ | _ | _ | _ | _ | _ | _ | _ | _ |
| CINCINNATI | 1/7 | | _ | _ | _ | _ | _ | _ | _ | _ | _ | _ | _ |
| at Arizona St. | 1/11 | | _ | _ | _ | _ | _ | _ | _ | _ | _ | _ | _ |
| at Arizona | 1/14 | | _ | _ | - | _ | _ | _ | _ | _ | _ | _ | _ |
| TCU | 1/19 | | - | - | _ | - | - | - | _ | _ | _ | _ | _ |
| KANSAS STATE | 1/22 | | _ | _ | _ | - | _ | - | - | _ | - | _ | _ |
| at Utah | 1/25 | | - | - | - | - | _ | - | - | _ | _ | _ | - |
| at BYU | 1/28 | | - | - | - | - | _ | - | - | _ | _ | _ | - |
| KANSAS | 2/1 | | - | - | _ | - | - | - | - | _ | _ | _ | _ |
| at Texas Tech | 2/4 | | - | - | _ | - | - | - | - | _ | _ | _ | _ |
| UCF | 2/8 | | - | - | _ | - | - | - | - | _ | _ | _ | _ |
| at Houston | 2/10 | | - | - | - | - | _ | - | - | - | - | - | _ |
| WEST VIRGINIA | 2/15 | | - | - | - | - | _ | - | - | - | - | - | _ |
| ARIZONA | 2/17 | | - | - | - | - | _ | - | - | - | - | - | _ |
| at Colorado | 2/22 | | - | - | - | - | _ | - | - | - | - | - | _ |
| at Cincinnati | 2/25 | | - | - | - | - | _ | - | - | _ | _ | _ | - |
| OKLAHOMA STATE | 3/1 | | - | - | - | - | - | - | - | - | - | - | - |
| at TCU | 3/4 | | - | - | - | - | - | - | - | - | - | - | - |
| HOUSTON | 3/8 | | - | - | - | - | - | - | - | - | - | - | - |
| | | | | | | | | | | | | | |

| ASEMOT | r <mark>A, J</mark> as | son | | | | | | | | | | | | | | | | | | |
|---------|------------------------|-------|---------|---------|-------|----------|------|--------|------|-----|------|-------|-----|-------|---|----|-----|-----|-----|-------|
| | | | | Field G | ioals | 3-Poir | nt | F-Thr | ows | F | Rebo | ounds | 5 | | | | | | Sco | oring |
| SEASON | TEAM | GP-GS | MIN/AVG | FG-FGA | FG% | 3FG-3FGA | 3FG% | FT-FTA | FT% | OFF | DEF | тот | AVG | PF-FO | A | то | BLK | STL | PTS | AVG |
| 2024-25 | Baylor | 5-0 | 26/5.2 | 4-8 | .500 | 2-5 | .400 | 2-6 | .333 | 2 | 3 | 5 | 1.0 | 1-0 | 0 | 0 | 0 | 3 | 12 | 2.4 |
| тоти | AL | 5-0 | 26/5.2 | 4-8 | .500 | 2-5 | .400 | 2-6 | .333 | 2 | 3 | 5 | 1.0 | 1-0 | 0 | 0 | 0 | 3 | 12 | 2.4 |



32 – JALEN CELESTINE F • 6-7 • 216 • GR. • TR AJAX, ONTARIO (LONG ISLAND LUTHERAN / CALIFORNIA)

SEASON HIGHS

| Points: – 20 vs. Tarleton (11/17/24) |
|---|
| FG: – 6 vs. Tarleton (11/17/24) |
| FGA: – 9 vs. Tarleton (11/17/24) |
| 3FG: – 4 vs. Tarleton (11/17/24), vs. St. John's (11/21/24) |
| 3FGA: — 7 vs. Sam Houston (11/12/24), vs. Tarleton (11/17/24) |
| FT: – 4 vs. Tarleton (11/17/24) |
| FTA: – 4 vs. Tarleton (11/17/24) |
| Rebounds: – 5 vs. Arkansas (11/9/24) |
| Assists: 2 vs. Arkansas (11/9/24), vs. Sam Houston (11/12/24) |
| Turnovers: – 1 vs. Sam Houston (11/12/24) |
| Blocks: – 2 vs. New Orleans (11/27/24) |
| Steals: - 1; three times; last vs. Tennessee (11/22/24) |
| Minutes Played: - 31 vs. Arkansas (11/9/24) vs. St. John's (11/21/24) |

CAREER HIGHS

Points: - 21 vs. St. Thomas (Minn.) (11/6/23) FG: - 7; vs. Washington St. (2/5/22) and St. Thomas (Minn.) (11/6/23) FGA: - 12; at Arizona St. (3/3/23) and vs. Stanford (2/26/22) 3FG: - 4 Four times; last vs. St. John's (11/21/24) 3FGA: - 9 vs. UCLA (2/10/24), vs. Stanford (3/13/24) FT: - 4; four times; last vs. Tarleton (11/17/24) FTA: - 6 vs. St. Thomas (Minn.) 11/06/23 Rebounds: - 9 vs. Washington St. 01/20/24 Assists: - 4 at Arizona St. (1/28/21) Turnovers: -3, three times, last vs. USC (2/7/24) Blocks: - 2 three times; last vs. New Orleans (11/27/24) Steals: -5 at Colorado (2/28/24) Minutes Played: - 37 vs. USC (2/7/24)

MISCELLANEOUS

| | 24-25 | BU RECORD |
|---------------------------|-------|-----------|
| Double-Figure Points: | 2 | 2-0 |
| 20+ Points: | 1 | 1-0 |
| 5+ Assists: | 0 | 0-0 |
| Led team in Points: | 1 | 1-0 |
| Led team in Rebounds: | 0 | 0-0 |
| Led team in Assists: | 0 | 0-0 |
| Led team in Blocks: | 1 | 1-0 |
| Led team in Steals: | 0 | 0-0 |
| Led team in Bench Points: | 2 | 2-0 |

| CELEST | NE, Jal | en | | | | | | | | | | | | | | | | | | |
|----------|----------|-------|-----------|---------|------|----------|------|--------|-------|-----|------|-------|-----|-------|----|----|-----|-----|-----|------|
| | | | | Field G | oals | 3-Poi | nt | F-Th | rows | | Rebo | ounds | 5 | | | | | | Sco | ring |
| SEASON | TEAM | GP-GS | MIN/AVG | FG-FGA | FG% | 3FG-3FGA | 3FG% | FT-FTA | FT% | OFF | DEF | тот | AVG | PF-FO | Α | то | BLK | STL | PTS | AVG |
| 2020-21 | Cal | 22-6 | 282/12.8 | 21-51 | .412 | 12-29 | .414 | 8-10 | .800 | 13 | 25 | 38 | 1.7 | 33-1 | 13 | 14 | 3 | 6 | 62 | 2.8 |
| 2021-22 | Cal | 31-16 | 775/25.0 | 89-214 | .416 | 30-88 | .341 | 25-31 | .806 | 24 | 72 | 96 | 3.1 | 74-2 | 28 | 32 | 4 | 16 | 233 | 7.5 |
| 2023-24 | Cal | 27-23 | 725/26.9 | 79-175 | .451 | 48-109 | .440 | 28-39 | .718 | 12 | 75 | 87 | 3.2 | 66-1 | 23 | 21 | 6 | 20 | 234 | 8.7 |
| 2024-25 | Baylor | 8-0 | 190/23.7 | 20-52 | .385 | 16-41 | .390 | 6-6 | 1.000 | 8 | 9 | 17 | 2.1 | 24-2 | 6 | 3 | 4 | 4 | 62 | 7.8 |
| TOTAL FO | R Baylor | 8-0 | 190/23.7 | 20-52 | .385 | 16-41 | .390 | 6-6 | 1.000 | 8 | 9 | 17 | 2.1 | 24-2 | 6 | 3 | 4 | 4 | 62 | 7.8 |
| тот | AL | 88-45 | 1971/22.4 | 209-492 | .425 | 106-267 | .397 | 67-86 | .779 | 57 | 181 | 238 | 2.7 | 197-6 | 70 | 70 | 17 | 46 | 591 | 6.7 |

- Graduate Transfer from Cal, where he earned a degree in legal studies
- Shot 44% from three point range last year at Cal, which led all players with at least 100 attempts
- Became Baylor's first 20-point scorer this season with 20 on 6-of-9 shooting against Tarleton (11/17/24)
 - Made a career high four three pointers against UCLA (2/10/24) and Stanford (3/7/24)
 - Scored Cal's final eight points, including the game-winning 3-pointer with five seconds left in an 82-80 road win at Washington (2/17/24)
- Notched a career high 21-points on 7-of-10 shooting in the season-opener against St. Thomas (11/6/23), 607 days after recover-
- ing from a knee injury suffered in 2022.
- Missed the entierty of the 2022-23 season with a knee injury
- Attended Long Island Lutheran, the same high school as freshman teammate, VJ Edgecombe
- Named to the New York State Sportswriters Association All-State Team
- Played AAU ball with the NY Jayhawks and Nike UPlay Canada on the EYBL circuit, averaging 16 points, 6 rebounds and 3

assists in the summer of 2019

| 2024-25 GAME- | BY-G/ | ME | | | | | | | | | | | |
|-------------------|-------|----|-----|------|-----|-----|----------|----|---|---|---|---|-----|
| OPPONENT | DATE | GS | MIN | FG | 3FG | FT | OR-DR-TR | PF | Α | Т | В | S | PTS |
| at Gonzaga | 11/4 | | 23 | 2-5 | 2-5 | 0-0 | 1-0-1 | 4 | 0 | 0 | 0 | 0 | 6 |
| vs. Arkansas | 11/9 | | 31 | 1-6 | 1-5 | 0-0 | 2-3-5 | 2 | 2 | 0 | 0 | 1 | 3 |
| SAM HOUSTON STATE | 11/12 | | 20 | 4-11 | 2-7 | 0-0 | 2-2-4 | 2 | 2 | 1 | 0 | 0 | 10 |
| TARLETON | 11/17 | | 22 | 6-9 | 4-7 | 4-4 | 0-1-1 | 2 | 0 | 0 | 0 | 1 | 20 |
| vs. St. Johns | 11/21 | | 31 | 4-7 | 4-5 | 2-2 | 2-0-2 | 5 | 0 | 1 | 0 | 0 | 14 |
| vs. Tennessee | 11/22 | | 25 | 1-7 | 1-5 | 0-0 | 1-1-2 | 2 | 0 | 0 | 0 | 1 | 3 |
| NEW ORLEANS | 11/27 | | 22 | 2-4 | 2-4 | 0-0 | 0-1-1 | 2 | 0 | 0 | 2 | 0 | 6 |
| at UCONN | 12/4 | | 16 | 0-3 | 0-3 | 0-0 | 0-1-1 | 5 | 2 | 1 | 0 | 0 | 0 |
| ABILENE CHRISTIAN | 12/9 | | - | - | - | - | - | - | - | - | - | - | - |
| NORFOLK STATE | 12/11 | | - | - | - | - | - | - | - | - | - | - | - |
| ARLINGTON BAPTIST | 12/27 | | - | - | - | - | - | - | - | - | - | - | - |
| UTAH | 12/31 | | - | - | - | - | - | - | - | - | - | - | - |
| at Iowa State | 1/4 | | - | - | - | - | - | - | - | - | - | - | - |
| CINCINNATI | 1/7 | | - | - | - | - | - | - | - | - | - | - | - |
| at Arizona St. | 1/11 | | - | - | - | - | - | - | - | - | - | - | - |
| at Arizona | 1/14 | | - | - | - | - | - | - | - | - | - | - | - |
| TCU | 1/19 | | - | - | - | - | - | - | - | - | - | - | - |
| KANSAS STATE | 1/22 | | - | - | - | - | - | - | - | - | - | - | - |
| at Utah | 1/25 | | - | - | - | - | - | - | - | - | - | - | - |
| at BYU | 1/28 | | - | - | — | - | - | - | - | - | - | - | _ |
| KANSAS | 2/1 | | - | - | - | - | - | - | - | - | - | - | - |
| at Texas Tech | 2/4 | | - | - | - | - | - | - | - | - | - | - | - |
| UCF | 2/8 | | - | - | — | - | - | - | - | - | - | - | _ |
| at Houston | 2/10 | | - | - | — | - | - | - | - | - | - | - | _ |
| WEST VIRGINIA | 2/15 | | - | - | - | - | - | - | - | - | - | - | - |
| ARIZONA | 2/17 | | - | - | — | - | - | - | - | - | - | - | _ |
| at Colorado | 2/22 | | - | - | - | - | - | - | - | - | - | - | - |
| at Cincinnati | 2/25 | | - | - | — | - | - | - | - | - | - | - | _ |
| OKLAHOMA STATE | 3/1 | | - | - | - | - | - | - | - | - | - | - | - |
| at TCU | 3/4 | | - | - | - | - | - | - | - | - | - | - | - |
| HOUSTON | 3/8 | | - | - | - | - | - | - | - | - | - | - | - |



22 — MARINO DUBRAVCIC F • 6-10 • 228 • FR. • HS SPLIT, CROATIA (OBRTNA TECHNICKA)

SEASON/CAREER HIGHS

| Points: - 3 vs. Tarleton (11/17/24) |
|---|
| FG: – 1 vs. New Orleans (11/27/24) |
| FGA: – 1 vs. New Orleans (11/27/24) |
| 3FG: — |
| 3FGA: — |
| FT: – 3 vs. Tarleton (11/17/24) |
| FTA: – 4 vs. Tarleton (11/17/24) |
| Rebounds: – 2 vs. Tarleton (11/17/24) |
| Assists: – |
| Turnovers: – 2 vs. Sam Houston (11/12/24) |
| Blocks: – |
| Steals: - |
| Minutes Played: - 4 vs. Sam Houston (11/12/24), vs. Tarleton (11/17/24) |
| |

MISCELLANEOUS

| | 24-25 | BU RECORD |
|---------------------------|-------|-----------|
| Double-Figure Points: | _ | _ |
| Double-Figure Assists: | _ | _ |
| Double-Doubles: | _ | _ |
| 20+ Points: | _ | _ |
| 5+ Assists: | _ | _ |
| Led team in Points: | _ | _ |
| Led team in Rebounds: | _ | _ |
| Led team in Assists: | _ | _ |
| Led team in Blocks: | _ | _ |
| Led team in Bench Points: | _ | _ |
| | | |

DUBRAVCIC NOTEBOOK

• Freshman forward from Split, Croatia


• Scored his career first bucket in the final minutes of the game against New Orleans (11/27/24)

• Has international experience including a solid showing at the FIBA U18 European Championship in 2022 where he averaged 6.7 points and 3.9 rebounds across seven games for Croatia

• His high-water mark in the event was a 12-point, eight-rebound performance against North Macedonia

| 2024-25 GAME- | BY-G/ | ME | | | | | | | | | | | |
|-------------------|-------|----|-----|-----|-----|-----|----------|----|---|---|---|---|-----|
| OPPONENT | DATE | GS | MIN | FG | 3FG | FT | OR-DR-TR | PF | Α | Т | В | S | PTS |
| at Gonzaga | 11/4 | | 1 | 0-0 | 0-0 | 0-0 | 0-0-0 | 0 | 0 | 0 | 0 | 0 | 0 |
| vs. Arkansas | 11/9 | | - | - | - | - | DNP | - | - | _ | _ | _ | - |
| SAM HOUSTON STATE | 11/12 | | 4 | 0-0 | 0-0 | 0-0 | 0-1-1 | 0 | 0 | 2 | 0 | 0 | 0 |
| TARLETON | 11/17 | | 4 | 0-0 | 0-0 | 3-4 | 2-0-2 | 0 | 0 | 0 | 0 | 0 | 3 |
| vs. St. Johns | 11/21 | | | | | | DNP | | | | | | |
| vs. Tennessee | 11/22 | | | | | | DNP | | | | | | |
| NEW ORLEANS | 11/27 | | 2 | 1-1 | 0-0 | 0-0 | 1-0-1 | 0 | 0 | 0 | 0 | 0 | 2 |
| at UCONN | 12/4 | | | | | | DNP | | | | | | |
| ABILENE CHRISTIAN | 12/9 | | - | - | - | - | - | - | - | - | - | - | - |
| NORFOLK STATE | 12/11 | | - | - | - | - | - | - | - | - | - | - | - |
| ARLINGTON BAPTIST | 12/27 | | - | - | - | - | - | - | - | - | - | - | - |
| UTAH | 12/31 | | - | - | - | - | - | - | - | - | - | - | - |
| at lowa State | 1/4 | | - | - | - | - | - | - | - | - | - | - | - |
| CINCINNATI | 1/7 | | - | - | - | - | _ | - | - | _ | _ | - | - |
| at Arizona St. | 1/11 | | - | - | - | - | - | - | - | - | - | - | - |
| at Arizona | 1/14 | | - | - | - | - | _ | - | - | _ | _ | - | - |
| TCU | 1/19 | | - | - | - | - | _ | - | - | _ | _ | - | - |
| KANSAS STATE | 1/22 | | - | - | - | - | - | - | - | - | - | - | - |
| at Utah | 1/25 | | - | - | - | - | _ | - | - | _ | _ | - | - |
| at BYU | 1/28 | | - | - | - | - | _ | - | - | _ | _ | - | - |
| KANSAS | 2/1 | | - | - | - | - | _ | - | - | _ | _ | - | - |
| at Texas Tech | 2/4 | | - | - | - | - | _ | - | - | _ | _ | - | - |
| UCF | 2/8 | | - | - | - | - | - | - | - | - | - | - | - |
| at Houston | 2/10 | | - | - | - | - | - | - | - | - | - | - | - |
| WEST VIRGINIA | 2/15 | | - | - | - | - | _ | - | - | _ | _ | - | - |
| ARIZONA | 2/17 | | - | - | - | - | _ | - | - | - | - | - | - |
| at Colorado | 2/22 | | - | - | - | - | _ | - | - | _ | _ | - | - |
| at Cincinnati | 2/25 | | - | - | - | - | - | - | - | - | - | - | - |
| OKLAHOMA STATE | 3/1 | | - | - | - | - | - | - | - | - | - | - | - |
| at TCU | 3/4 | | - | - | - | - | - | - | - | - | - | - | - |
| HOUSTON | 3/8 | | - | - | - | - | - | - | - | - | - | - | |

| DUI | BRAV | /CIC, I | Marin | 0 | | | | | | | | | | | | | | | | | |
|-----|-------|---------|-------|---------|--------|-------|----------|------|--------|------|-----|------|------|-----|-------|---|----|-----|-----|-----|-------|
| | | | | | Field | Goals | 3-Poir | nt | F-Thr | ows | I | Rebo | unds | 5 | | | | | | Sco | oring |
| SEA | SON | TEAM | GP-GS | MIN/AVG | FG-FGA | FG% | 3FG-3FGA | 3FG% | FT-FTA | FT% | OFF | DEF | тот | AVG | PF-FO | A | то | BLK | STL | PTS | AVG |
| 202 | 24-25 | Baylor | 4-0 | 11/2.6 | 1-1 | 1.000 | 0-0 | .000 | 3-4 | .750 | 3 | 1 | 4 | 1.0 | 0-0 | 0 | 2 | 0 | 0 | 5 | 1.3 |
| | TOTA | AL | 4-0 | 11/2.6 | 1-1 | 1.000 | 0-0 | .000 | 3-4 | .750 | 3 | 1 | 4 | 1.0 | 0-0 | 0 | 2 | 0 | 0 | 5 | 1.3 |



7 – VJ EDGECOMBE

G • 6-4 • 190 • FR • HS Bimini, Bahamas (Long Island Lutheran)

SEASON/CAREER HIGHS

 $\label{eq:points} \begin{array}{l} \textbf{Points:} & -20 \ \text{vs. Tennessee} \ (11/21/24) \\ \textbf{FG:} & -8 \ \text{vs. Tennessee} \ (11/21/24) \\ \textbf{FGa:} & -16 \ \text{vs. Tennessee} \ (11/21/24) \\ \textbf{3FGa:} & -3 \ \text{vs. Tennessee} \ (11/21/24) \\ \textbf{3FGa:} & -7 \ \text{vs. Tanleton} \ (11/9/24) \\ \textbf{FT:} & -8 \ \text{vs. Tarleton} \ (11/17/24) \\ \textbf{FTa:} & -11 \ \text{vs. Tarleton} \ (11/17/24) \\ \textbf{Rebounds:} \ -10 \ \text{vs. Sam Houston} \ (11/12/24) \\ \textbf{Assists:} \ -7 \ \text{vs. Sam Houston} \ (11/17/24) \\ \textbf{Blocks:} \ -2 \ \text{at Gonzaga} \ (11/4/24) \\ \textbf{Steals:} \ -3 \ \text{vs. Sam Houston} \ (11/12/24), \\ \textbf{winutes Played:} \ -36 \ \text{vs. St. John's} \ (11/21/24) \\ \textbf{Minutes Played:} \ -36 \ \text{vs. St. John's} \ (11/21/24) \\ \end{array}$

MISCELLANEOUS

| | 24-25 | BU RECORD |
|---------------------------|-------|-----------|
| Double-Figure Points: | 4 | 4-1 |
| 20+ Points: | 1 | 0-1 |
| 5+ Assists: | 2 | 2-0 |
| Led team in Points: | 0 | 0-0 |
| Led team in Rebounds: | 1 | 1-0 |
| Led team in Assists: | 1 | 0-1 |
| Led team in Blocks: | 4 | 3-1 |
| Led team in Bench Points: | 0 | _ |

EDGECOMBE NOTEBOOK

- Freshman guard from Bimini, Bahamas
- Preseason Big 12 Freshman of the Year
- Seventh McDonald's All American in program history
- Impressed in his return to his home country, averaging 15.0 points and leading the team in steals and blocks against No. 22 St. John's and No. 11 Tennessee.
- Established a career-high in points for a fourth-straight game with 17 against Tarleton (11/17/24)

 Recorded his career-first double double with 13 points and 10 rebounds to go along with his 7 assists against Sam Houston, establishing career highs in all three categories for the second-straight game (11/12/24)

- Notching a double-double in just his third game with the Bears, Edgecombe is the fastest Baylor player to record their first double-double since Kendall Brown nothed one in his second game against Nicholls on 11/15/21.
- Notched career highs with 11 pts, 8 rebs and 5 assists, boasting a game high + 13 plus-minus rating in a 72-67 win over No. 16 Arkansas (11/9/24)
 Rated as the No. 4 prospect in the 2025 NBA Draft by ESPN
- Spent the summer playing for the Bahamian National Team in the FIBA Olympic qualifying tournament
- Playing alongside the likes of Buddy Hield and Deandre Ayton, Edgecombe impressed, averaging 16.5 points, 3.8 assists and 2.0 steals in four games
- . Coming off a stellar senior season at Long Island Lutheran, helping the Crusaders reach No. 2 in the ESPN High School basketball rankings
- Long Island reached the Chipotle National Finals (formerly GEICO Nationals), falling in the quarterfinals of the eight-team national tournament against Columbus

 That Columbus team that beat Edgecombe's Crusaders eventually bowed out in the semifinals against fellow Baylor signee Robert Wright and his Montverde Academy Eagles

• Gatorade Player of the Year in New York in 2022-23 and 2023-24, joining his classmate Wright, who was named the Gatorade Player of the Year in Pennsylvania in 2022-23

| 2024-25 GAME | -BY-G/ | ME | | | | | | | | | | | |
|-------------------|--------|----|-----|------|-----|------|----------------|----|---|---|---|---|-----|
| OPPONENT | DATE | GS | MIN | FG | 3FG | FT | OR·DR·TR | PF | Α | Т | В | S | PTS |
| at Gonzaga | 11/4 | * | 29 | 2-11 | 0-3 | 0-0 | 3-4-7 | 2 | 1 | 3 | 2 | 1 | 4 |
| vs. Arkansas | 11/9 | * | 35 | 3-12 | 1-7 | 4-6 | 2-6-8 | 2 | 5 | 1 | 1 | 1 | 11 |
| SAM HOUSTON STATE | 11/12 | * | 30 | 6-9 | 1-3 | 0-0 | 5-5-10 | 3 | 7 | 0 | 1 | 3 | 13 |
| TARLETON | 11/17 | * | 24 | 4-9 | 1-4 | 8-11 | 4-1-5 | 1 | 2 | 4 | 3 | 4 | 17 |
| vs. St. Johns | 11/21 | * | 36 | 4-15 | 2-5 | 0-0 | 1-3-4 | 2 | 3 | 4 | 2 | 3 | 10 |
| vs. Tennessee | 11/22 | * | 27 | 8-16 | 3-6 | 1-2 | 2-0-2 | 3 | 3 | 2 | 1 | 2 | 20 |
| NEW ORLEANS | 11/27 | * | 11 | 1-4 | 0-2 | 0-0 | 1-1-2 | 2 | 0 | 0 | 1 | 1 | 2 |
| at UCONN | 12/4 | | | | | [|)NP (Hamstring | J) | | | | | |
| ABILENE CHRISTIAN | 12/9 | | - | - | - | - | - | - | - | _ | _ | _ | - |
| NORFOLK STATE | 12/11 | | - | - | - | - | - | - | - | - | - | - | - |
| ARLINGTON BAPTIST | 12/27 | | - | - | - | - | - | - | - | - | - | - | - |
| UTAH | 12/31 | | - | - | - | - | - | - | - | - | - | - | - |
| at lowa State | 1/4 | | - | - | - | - | _ | - | - | - | - | _ | - |
| CINCINNATI | 1/7 | | - | - | - | - | - | - | - | - | - | - | - |
| at Arizona St. | 1/11 | | - | - | - | - | - | - | - | - | - | — | - |
| at Arizona | 1/14 | | - | - | - | - | - | - | - | - | - | — | - |
| TCU | 1/19 | | - | - | - | - | - | - | - | - | - | - | - |
| KANSAS STATE | 1/22 | | - | - | - | - | - | - | - | - | - | - | - |
| at Utah | 1/25 | | - | - | - | - | - | - | - | - | - | - | - |
| at BYU | 1/28 | | - | - | - | - | - | - | - | - | - | - | - |
| KANSAS | 2/1 | | - | - | - | - | - | - | - | - | - | - | - |
| at Texas Tech | 2/4 | | - | - | - | - | - | - | - | - | - | - | - |
| UCF | 2/8 | | - | - | - | - | _ | - | - | - | - | - | - |
| at Houston | 2/10 | | - | - | - | - | _ | - | - | - | - | - | - |
| WEST VIRGINIA | 2/15 | | - | - | - | - | - | - | - | - | - | - | - |
| ARIZONA | 2/17 | | - | - | - | - | _ | - | - | - | - | - | - |
| at Colorado | 2/22 | | - | - | - | - | _ | - | - | - | - | - | - |
| at Cincinnati | 2/25 | | - | - | - | - | - | - | - | - | - | - | - |
| OKLAHOMA STATE | 3/1 | | - | - | - | - | - | - | - | - | - | - | - |
| at TCU | 3/4 | | - | - | - | - | - | - | - | - | - | - | - |
| HOUSTON | 3/8 | | - | - | - | - | - | - | - | - | - | - | - |

| EDGECOMBE, V.j. | | | | | | | | | | | | | | | | | | | |
|-----------------|---------|----------|---------|-------|----------|------|--------|------|-----|------|-----|-----|-------|----|----|-----|-----|-----|-------|
| | | | Field G | ioals | 3-Poii | nt | F-Thr | ows | | Rebo | und | 5 | | | | | | Sco | oring |
| SEASON TEAM | I GP-GS | MIN/AVG | FG-FGA | FG% | 3FG-3FGA | 3FG% | FT-FTA | FT% | OFF | DEF | тот | AVG | PF-FO | Α | то | BLK | STL | PTS | AVG |
| 2024-25 Baylo | r 7-7 | 192/27.5 | 28-76 | .368 | 8-30 | .267 | 13-19 | .684 | 18 | 20 | 38 | 5.4 | 15-0 | 21 | 14 | 11 | 15 | 77 | 11.0 |
| TOTAL | 7-7 | 192/27.5 | 28-76 | .368 | 8-30 | .267 | 13-19 | .684 | 18 | 20 | 38 | 5.4 | 15-0 | 21 | 14 | 11 | 15 | 77 | 11.0 |

GAME 9 - ACU



21 — DAVIDSON HUBBARD G • 6-5 • 216 • GR • TR

CHARLOTTE, N.C (ARDREY KELL/HAMPDEN-SYDNEY)

SEASON HIGHS

 $\begin{array}{l} \mbox{Points:} -2 \mbox{vs. Sam Houston (11/12/24), vs. New Orleans (11/27/24)} \\ \mbox{FG.} -1 \mbox{vs. Sam Houston (11/12/24)} \\ \mbox{FG.} -2 \mbox{vs. Sam Houston (11/12/24)} \\ \mbox{3FG.} -0 \mbox{vs. Sam Houston (11/12/24)} \\ \mbox{3FG.} -0 \mbox{vs. Sam Houston (11/12/24)} \\ \mbox{3FG.} -1 \mbox{vs. Sam Houston (11/12/24)} \\ \mbox{FT.} - \\ \mbox{FTA:} - \\ \mbox{Rebounds:} -2 \mbox{vs. Sam Houston (11/12/24)} \\ \mbox{Assists:} - \\ \mbox{Turnovers:} -1 \mbox{at Gonzaga (11/4/24)} \\ \mbox{Blocks:} -1 \mbox{vs. Sam Houston (11/12/24)} \\ \mbox{Steals:} - \\ \mbox{Minutes Played:} -4 \mbox{vs. Tarleton (11/17/24)} \\ \end{array}$

CAREER HIGHS

Points: — 31 at John Carroll (12/19/23) FG: — 13 at Salisbury (1/21/23); at John Carroll (12/19/23) FGA: — 23 at John Carroll (12/19/23) 3FG: — 4; three times, last vs. Ferrum (2/22/24) 3FGA: — 10 at Washington and Lee (2/18/23) FT: — 6 vs. La Roche (3/1/24) FTA: — 6 seven times Rebounds: — 16; Washington & Lee (2/18/23) vs. Widener (11/17/23) Assists: — 4, Randolph-Macon (2/16/22), at Lynchburg (12/7/22), vs. Nebraska Wesleyan (3/9/24) Turnovers: — 5, at Salisbury (1/21/23) and Shenandoah (2/4/23) Blocks: — 4 vs. Guilford (1/25/23) vs. Washington & Lee (2/25/24) Steals: — 4 vs. Emory 3/3/23 Minutes Played: — 37 vs. Guilford (1/2/24)

MISCELLANEOUS


| | 24-25 | BU RECORD |
|---------------------------|-------|-----------|
| Double-Figure Points: | 0 | 0-0 |
| 20+ Points: | 0 | 0-0 |
| 5+ Assists: | 0 | 0-0 |
| Led team in Points: | 0 | 0-0 |
| Led team in Rebounds: | 0 | 0-0 |
| Led team in Assists: | 0 | 0-0 |
| Led team in Blocks: | 0 | 0-0 |
| Led team in Bench Points: | 0 | 0-0 |

HUBBARD NOTEBOOK

- Graduate transfer guard from Charlotte, N.C., by way of Division III Hampden-Sydney College
- Scored his career-first points in a BU win over Sam Houston (11/12/24).
- Helped the Tigers to a 31-3 record and a berth in the Division III National title game last season
 - 2023-24 NABC Second Team All-American and a Third Team All-American by D3Hoops.com
 - Shot .469% from the field, .318% from three-point range and .818% from the free-throw line while nabbing 31 steals and 14 blocks en route to a Division III title-game berth
 - Two-time First Team Old Dominion Athletic Conference honoree
 - 21 career double-doubles
 - Appeared in 92 games with 82 starts in four seasons with the Tigers
 - 2020 graduate of Ardrey Kell High School in Charlotte, North Carolina
- Named a team captain as a senior, earning All Conference honors, averaging 15.0 points and 7.5 rebounds
- Helped AKHS to three-straight Conference Championships (2018-20)

| 2024-25 GAME- | | ME | | | | | | | | | | | |
|-------------------|-------|----|-----|-----|-----|-----|----------|----|---|---|---|---|-----|
| 2024-25 GAIVIE- | DATE | GS | MIN | FG | 3FG | FT | OR-DR-TR | PF | Α | Т | В | S | PTS |
| at Gonzaga | 11/4 | | 1 | 0-0 | 0-0 | 0-0 | 0.0.0 | 0 | 0 | 1 | 0 | 0 | 0 |
| vs. Arkansas | 11/9 | | · | 00 | 00 | | DNP | Ũ | • | · | Ũ | • | Ū |
| SAM HOUSTON STATE | 11/12 | | 2 | 1-2 | 0-1 | 0-0 | 1.1.2 | 0 | 0 | 0 | 1 | 0 | 2 |
| TARLETON | 11/17 | | 4 | 0-1 | 0-1 | 0-0 | 0-1-1 | 0 | 0 | 0 | 0 | 0 | 0 |
| vs. St. Johns | 11/21 | | - | | • • | | DNP | - | | - | - | - | - |
| vs. Tennessee | 11/22 | | | | | | DNP | | | | | | |
| NEW ORLEANS | 11/27 | | 2 | 1-1 | 0-0 | 0-0 | 0-0-0 | 0 | 0 | 0 | 0 | 0 | 2 |
| at UCONN | 12/4 | | | | | | DNP | | | | | | |
| ABILENE CHRISTIAN | 12/9 | | _ | _ | _ | _ | _ | _ | _ | _ | _ | _ | _ |
| NORFOLK STATE | 12/11 | | _ | _ | _ | _ | _ | _ | _ | _ | _ | _ | _ |
| ARLINGTON BAPTIST | 12/27 | | _ | _ | _ | _ | _ | _ | _ | _ | _ | _ | _ |
| UTAH | 12/31 | | _ | _ | _ | _ | _ | _ | _ | _ | _ | _ | _ |
| at Iowa State | 1/4 | | - | _ | _ | - | _ | - | - | _ | - | - | _ |
| CINCINNATI | 1/7 | | - | _ | _ | - | _ | - | - | _ | - | - | _ |
| at Arizona St. | 1/11 | | - | - | - | - | _ | - | _ | _ | _ | _ | - |
| at Arizona | 1/14 | | - | - | - | - | _ | - | _ | _ | _ | _ | - |
| TCU | 1/19 | | - | - | - | - | _ | - | _ | _ | _ | _ | - |
| KANSAS STATE | 1/22 | | - | - | - | - | _ | - | - | - | - | - | - |
| at Utah | 1/25 | | - | - | - | - | _ | - | - | - | - | - | - |
| at BYU | 1/28 | | - | - | - | - | _ | - | - | - | - | - | - |
| KANSAS | 2/1 | | - | - | - | - | _ | - | - | - | - | - | - |
| at Texas Tech | 2/4 | | - | - | - | - | - | - | - | - | - | - | - |
| UCF | 2/8 | | - | - | - | - | - | - | - | - | - | - | - |
| at Houston | 2/10 | | - | - | - | - | - | - | - | - | - | - | - |
| WEST VIRGINIA | 2/15 | | - | - | - | - | _ | - | - | - | - | - | - |
| ARIZONA | 2/17 | | - | - | - | - | _ | - | - | - | - | - | - |
| at Colorado | 2/22 | | - | - | - | - | - | - | - | - | - | - | - |
| at Cincinnati | 2/25 | | - | - | - | - | _ | - | - | - | - | - | - |
| OKLAHOMA STATE | 3/1 | | - | - | - | - | - | - | - | - | - | - | - |
| at TCU | 3/4 | | - | - | - | - | - | - | - | - | - | - | - |
| HOUSTON | 3/8 | | - | - | - | - | - | - | - | - | - | - | - |

| HUBBARD, Davidson | | | | | | | | | | | | | | | | | | | | |
|-------------------|--------------------------|-------|-----------|---------|------|----------|------|---------|------|-----|------|------|-----|-------|----|-----|-----|-----|------|------|
| | | | | Field G | oals | 3-Poii | nt | F-Thro | ws | | Rebo | unds | | | | | | | Scor | ring |
| SEASON | TEAM | GP-GS | MIN/AVG | FG-FGA | FG% | 3FG-3FGA | 3FG% | FT-FTA | FT% | OFF | DEF | тот | AVG | PF-FO | Α | то | BLK | STL | PTS | AVG |
| 2020-21 | HSC | 6-0 | 74/12.3 | 12-22 | .545 | 0-5 | .000 | 4-7 | .571 | 5 | 9 | 14 | 2.3 | 5-0 | 4 | 2 | 0 | 1 | 28 | 4.7 |
| 2021-22 | HSC | 23-21 | 548/23.8 | 94-180 | .522 | 12-32 | .375 | 30-41 | .732 | 50 | 104 | 154 | 6.7 | 54-2 | 19 | 35 | 16 | 21 | 230 | 10.0 |
| 2022-23 | HSC | 29-28 | 819/28.2 | 166-314 | .529 | 30-68 | .441 | 60-83 | .723 | 79 | 182 | 261 | 9.0 | 73-1 | 38 | 61 | 28 | 20 | 422 | 14.6 |
| 2023-24 | HSC | 34-33 | 986/29.0 | 203-433 | .469 | 48-151 | .318 | 54-66 | .818 | 68 | 177 | 245 | 7.2 | 79-1 | 37 | 35 | 14 | 31 | 508 | 14.9 |
| 2024-25 | Baylor | 4-0 | 9/2.3 | 2-4 | .500 | 0-2 | .000 | 0-0 | .000 | 1 | 2 | 3 | 0.8 | 0-0 | 0 | 1 | 1 | 0 | 4 | 1.0 |
| TOTAL FO | TOTAL FOR Baylor 4-0 9/2 | | | 2-4 | .500 | 0-2 | .000 | 0-0 | .000 | 1 | 2 | 3 | 0.8 | 0-0 | 0 | 1 | 1 | 0 | 4 | 1.0 |
| тот | AL | 96-82 | 2436/25.4 | 477-953 | .501 | 90-258 | .349 | 148-197 | .751 | 203 | 474 | 677 | 7.1 | 211-4 | 98 | 134 | 59 | 73 | 1192 | 12.4 |



13 – LANGSTON LOVE

G • 6-5 • 215 • RJR. • 2L UNIVERSAL CITY, TEXAS (MONTVERDE ACADEMY)

SEASON HIGHS

Points: -- 16 at UCONN (12/4/24) FG: -- 6 at UCONN (12/4/24) FGA: -- 12 at UCONN (12/4/24) 3FGA: -- 12 at UCONN (12/4/24) 3FGA: -- 6 vs. New Orleans (11/27/24) FT: -- 1 at UCONN (12/4/24) FTA: -- 1 at UCONN (12/4/24) Rebounds: -- 4 vs. New Orleans (11/27/24) Assists: -- 4 vs. St. John's (11/21/24) Turnovers: -- 1 vs. St. John's (11/21/24), at UCONN (12/4/24) Blocks: --Steals: -- 1 at UCONN (12/4/24) Minutes Played: -- 36 at UCONN (12/4/24)

CAREER HIGHS

Points: 24 at UCF (1/31/24) FG: 8 vs. John Brown (11/9/23), vs. Nicholls (11/28/23) FGA: 15 vs. Tarleton (12/6/22) 3FG: 5 vs. Nicholls (11/28/23), at UCF (1/31/24) 3FGA: 7 vs. Nicholls (11/28/23), at UCF (1/31/24) FT. 7 vs. Gardner-Webb (11/12/23), at UCF (1/31/24) FTA: 8 vs. Gardner-Webb (11/12/23) Rebounds: 10 vs. TCU (1/27/24) Assists: 4 vs. four times; last vs. St. John's (11/21/24) Turnovers: 3 vs. Tarleton (12/6/22) vs. lowa State (12/31/22) Blocks: 1, three times Steals: 2, three times Minutes Played: 42 vs. TCU (1/27/24)

MISCELLANEOUS

| 2024-25B | U RECORD | BU CAREER |
|----------|--|----------------------------|
| 1 | 1 | 18-7 |
| - | 0 | 4-0 |
| - | 0 | _ |
| - | 0 | 3-1 |
| - | 0 | _ |
| 1 | 1-0 | 2-0 |
| - | 0 | 20-5 |
| | 2024-25B 1 - - 1 - 1 | - 0 - 0 - 0 1 1.0 |

LOVE NOTEBOOK

- Redshirt Junior guard from Universal City, Texas
- Netted a season-high 16 points on 6-of-12 shooting in 36 minutes at UCONN (12/4/24)
- Suffered a left ankle injury that against Texas Tech (2/6/24) that cost him 11 of the last 13 games last season
- In the mix for Big 12 Sixth-man of the Year before his injury, Love earned All-Big 12 Honorable Mention Honors in 2024
- Played his first game since March 9, 2024 (257 days) against St. John's, tying a career high with four assists (11/21/24)
- Set a new career-high with 24 points to go along with a game-high seven rebounds at UCF (1/31/24)
- Notched his career-first double-double with 11 points and 10 rebounds, his first double-digit rebounding performance of his career vs. TCU (1/27/24)
- Scored 11 first-half points en route to a team-high 14 against Cincinnati (1/13/24).
- Notched his second-straight game game of 15+ points with 15 against BYU in the conference home opener (1/9/24).
- Came up with 17 big points off the bench for the Bears in an overtime win at Oklahoma State (1/6/24)
- Enjoyed a career night with 23 points on 8-of-10 shooting (5-of-7 from three) as the Bears routed Nicholls (11/28/23)
- Finished with 16 points and a plus-minus rating of +18, helping Baylor win the NIT Season Tip-Off against Florida (11/25/23)
- Tallied 11 points on 4-of-7 shooting (.571) in a home win over No. 8 Texas (2/25/23)
- Scored 19 points on .778 shooting, including a pair of threes, helping the Bears beat Oklahoma (2/8/23)
 Led the team in bench points for a sixth time with 11 points to help lift BU to a win over Kansas (1/23/23)
- Led the team in bench points for a sixth time with 11 points to help int BU to a win over Kansas (1/23/23)
 Led a correct pickt in his first correct start, coories 20 points with 6 role. 2 coories and 2 starts to lift the about bonded Decitive View of the coordinate of the start coories 20 points with 6 role.
- Had a career night in his first career start, scoring 20 points with 6 rebs., 2 assists and 2 steals to lift the short-handed Bears past Tarleton (12/6)
 Notched his third-career game in double figures, scoring 10 points to help lift the Bears over No. 14 Gonzaga (12/2/22)
- Notched his third-career game in double ngures, scoring to points to help int the Bears over No. 14 Gonzaga (12/2/22)
 Scored 13 points against MVSU (11/7/22), which are the most in a BU debut since LJ Cryer had 17 against UL on 11/28/2020
- Became the first player with 10+ points and 8+ rebounds in his BU debut since MaCio Teague against Central Arkansas (11/5/19)
- Suffered a torn ACL in a private scrimmage prior to 2021-22 and missed the full season
- Four-star guard ranked No. 28 in 2021 recruiting class (ESPN100)
- Attended Montverde Academy in Florida, signed with Baylor in Nov. 2020 as part of highest-ranked recruiting class in program
 history (No. 4 by ESPN)
- Helped Montverde Academy to a 24-1 record and MaxPreps National Championship as a senior in 2020-21
- Participated in 2021 USA Basketball Men's U19 World Cup Team Training Camp
- Played in 2019 USA Basketball Men's Junior National Team minicamps
- Played first two high school seasons at Cibolo Steele High School before transferring to Montverde
- Averaged 23.1 points and 7.8 rebounds to help Steele to Class 6A state semifinals as a sophomore in 2018-19

| 2024-25 GAME | | M | | | | | | | | | | | |
|-------------------|-------|----|-----|------|-----|-----|-------------|----|---|---|---|---|-----|
| 2024-25 GAIVIE | DATE | GS | MIN | FG | 3FG | FT | OR-DR-TR | PF | Α | Т | В | S | PTS |
| at Gonzaga | 11/4 | 45 | | | 510 | ••• | DNP (ANKLE) | | ^ | | | 5 | 115 |
| vs. Arkansas | 11/9 | | | | | | DNP (ANKLE) | | | | | | |
| SAM HOUSTON STATE | 11/12 | | | | | | DNP (ANKLE) | | | | | | |
| TARLETON | 11/17 | | | | | | DNP (ANKLE) | | | | | | |
| vs. St. Johns | 11/21 | | 16 | 0-3 | 0-1 | 0-0 | 2-1-3 | 1 | 4 | 1 | 0 | 0 | 0 |
| vs. Tennessee | 11/22 | | 18 | 0-3 | 0-2 | 0-0 | 0-3-3 | 0 | 0 | 0 | Ő | Ő | Ő |
| NEW ORLEANS | 11/27 | | 27 | 3-8 | 1-6 | 0-0 | 0-4-4 | 2 | Ő | Ő | Ő | Ő | 7 |
| at UCONN | 12/4 | * | 36 | 6-12 | 3-5 | 1-1 | 1.1.2 | 4 | 1 | 1 | Ő | 1 | 16 |
| ABILENE CHRISTIAN | 12/9 | | _ | _ | _ | _ | _ | _ | _ | _ | _ | _ | _ |
| NORFOLK STATE | 12/11 | | _ | _ | _ | _ | _ | _ | _ | _ | _ | _ | _ |
| ARLINGTON BAPTIST | 12/27 | | _ | _ | _ | _ | _ | _ | _ | _ | _ | _ | _ |
| UTAH | 12/31 | | _ | _ | _ | _ | _ | _ | _ | _ | _ | _ | _ |
| at Iowa State | 1/4 | | _ | _ | _ | _ | _ | _ | _ | _ | _ | _ | _ |
| CINCINNATI | 1/7 | | _ | _ | _ | _ | _ | _ | _ | _ | _ | _ | _ |
| at Arizona St. | 1/11 | | _ | _ | _ | _ | _ | _ | _ | _ | _ | _ | _ |
| at Arizona | 1/14 | | - | _ | _ | _ | _ | _ | _ | _ | _ | _ | _ |
| TCU | 1/19 | | - | _ | _ | _ | _ | _ | _ | _ | _ | _ | _ |
| KANSAS STATE | 1/22 | | - | _ | _ | _ | _ | _ | _ | _ | _ | _ | _ |
| at Utah | 1/25 | | - | _ | _ | _ | _ | _ | _ | _ | _ | _ | _ |
| at BYU | 1/28 | | - | _ | _ | _ | _ | _ | _ | _ | _ | _ | _ |
| KANSAS | 2/1 | | _ | _ | _ | _ | _ | _ | _ | _ | _ | _ | _ |
| at Texas Tech | 2/4 | | _ | _ | _ | _ | _ | _ | _ | _ | _ | _ | _ |
| UCF | 2/8 | | _ | _ | _ | _ | _ | _ | _ | _ | _ | _ | _ |
| at Houston | 2/10 | | - | _ | _ | - | _ | _ | - | - | - | - | _ |
| WEST VIRGINIA | 2/15 | | - | _ | _ | - | _ | _ | - | - | - | - | _ |
| ARIZONA | 2/17 | | - | _ | _ | - | _ | _ | - | - | - | - | _ |
| at Colorado | 2/22 | | - | _ | _ | - | _ | _ | - | - | - | - | _ |
| at Cincinnati | 2/25 | | - | _ | _ | - | _ | _ | - | - | - | - | _ |
| OKLAHOMA STATE | 3/1 | | _ | - | - | _ | - | _ | _ | _ | _ | _ | - |
| at TCU | 3/4 | | - | _ | _ | _ | _ | - | - | - | - | - | - |
| HOUSTON | 3/8 | | - | - | - | - | _ | - | - | - | - | - | _ |

| LOVE, | LOVE, Langston | | | | | | | | | | | | | | | | | | | |
|--------|----------------|-------|-----------|---------|------|----------|------|--------|-------|-----|------|------|-----|-------|----|----|-----|-----|-----|------|
| | | | | Field G | oals | 3-Poir | nt | F-Thr | ows | | Rebo | unds | | | | | | | Sco | ring |
| SEASO | N TEAM | GP-GS | MIN/AVG | FG-FGA | FG% | 3FG-3FGA | 3FG% | FT-FTA | FT% | OFF | DEF | тот | AVG | PF-FO | Α | то | BLK | STL | PTS | AVG |
| 2022-2 | 3 Baylor | 30-2 | 501/16.7 | 64-148 | .432 | 24-66 | .364 | 38-55 | .691 | 27 | 39 | 66 | 2.2 | 46-0 | 24 | 21 | 4 | 12 | 190 | 6.3 |
| 2023-2 | 4 Baylor | 24-0 | 599/24.9 | 87-187 | .465 | 36-75 | .480 | 54-69 | .783 | 16 | 53 | 69 | 2.9 | 43-0 | 29 | 25 | 5 | 9 | 264 | 11.0 |
| 2024-2 | 5 Baylor | 4-1 | 97/24.2 | 9-26 | .346 | 4-14 | .286 | 1-1 | 1.000 | 3 | 9 | 12 | 3.0 | 10-0 | 5 | 2 | 0 | 1 | 23 | 5.8 |
| то | TAL | 58-3 | 1196/20.6 | 160-361 | .443 | 64-155 | .413 | 93-125 | .744 | 46 | 101 | 147 | 2.5 | 99-0 | 58 | 48 | 9 | 22 | 477 | 8.2 |



2 – JAYDEN NUNN

G • 6-4 • 190 • SR. • 1L Flint, Mich (Dream City Christian School/ VCU)

SEASON HIGHS

Points: 23 vs. New Orleans (11/27/24) FG: – 7 vs. New Orleans (11/27/24) FGA: – 13 vs. Arkansas (11/9/24), vs. New Orleans (11/27/24) 3FGA: – 10 vs. New Orleans (11/27/24) FFGA: – 10 vs. New Orleans (11/27/24) FT: – 2 vs. Sam Houston (11/12/24), vs. New Orleans (11/27/24) FTA: – 4 vs. St. John's (11/21/24) Rebounds: – 8 vs. St. John's (11/21/24) Assists: – 4; three times, last vs. New Orleans (11/27/24) Turnovers: – 2 vs. Sam Houston (11/12/24), at UCONN (12/4/24) Blocks: – 1 vs. St. John's (11/21/24) Steals: – 3 vs. Arkansas (11/9/24), vs. Sam Houston (11/12/24) Minutes Played: – 38 vs. St. John's (11/21/24)

CAREER HIGHS

Points: — 31 at Saint Joes (2/21/23) FG: — 12 at Saint Joes (2/21/23) FGA: — 14 vs. UCONN (11/26/21) 3FGA: — 10 vs. New Orleans (11/27/24), at Saint Joes (2/21/23) 3FGA: — 10 vs. New Orleans (11/27/24), Wake Forest (3/19/22) FT: — 8; twice, vs. Kennesaw St. (11/26/22), vs. Saint Louis (2/28/23) FTA: — 12 vs. Kennesaw St. (11/26/22) Rebounds: — 8 vs. UCONN (11/26/21), vs. St. John's (11/21/24) Assists: — 5; four times Turnovers: — 6 vs. Saint Peters (11/9/21), vs. Michigan State (12/16/23) Blocks: — 3 vs. Saint Louis (3/11/23) Steals: — 5 vs. Cincinnati (3/14/24) Minutes Played: — 43 vs. Houston (2/24/24)

MISCELLANEOUS

| | 2024-25 | BU RECORD | BU CAREER |
|---------------------------|---------|-----------|------------------|
| Double-Figure Points: | 5 | 5-0 | 18-3 |
| 20+ Points: | 1 | 1-0 | 4-0 |
| 5+ Assists: | _ | 0 | 0-1 |
| Led team in Points: | 3 | 3-0 | 5-0 |
| Led team in Rebounds: | _ | - | _ |
| Led team in Assists: | 1 | 1-0 | 2-1 |
| Led team in Steals: | 1 | 1-0 | 7-2 |
| Led team in Bench Points: | _ | _ | _ |

NUNN NOTEBOOK

- A 6-foot-4 190-pound senior transfer guard
- Brings the experience of 108 games and 106 starts (every game at BU) over the last three seasons between Baylor and VCU
 Finished with a game-high 23 points against UNO, his 8th-career 20-point game and his fourth at BU, where he wen't 6-of-7 from three, becoming the the first player with six threes in a half since King McClure was 6-of-7 in the first half against Oklahoma State in Jan. of 2019
- Eclipsed the 1,000-point mark with 11 points against Tarleton (11/17/24)
- Paced the team in scoring for the second-straight game with 19 points against Sam Houston State (11/12/24)
- Scored a team-high 16 points on 6-of-13 shooting against No. 16 Arkansas (11/9/24)
- Scored 15 points on 4-of-5 shooting from beyond the arc in the first round of the NCAA Tournament against Colgate (3/22/24).
- Averaged 11.6 points per game in the 11 games without Langston Love last year, with five games in double figures. Averaged 9.8 points per game before that.
- Went a perfect 4-for-4 in the second half en route to 18 points in a win over No. 7 Kansas (3/2/24)
- Averaged 23.5 points on 15-of-23 shooting (.652) en roue to becoming the first player in program history to sweep Big 12 Player and Newcomer of the week in the same week (2/19).
- Notched back-to-back 20-point games for the first time in his career, with 20 points in a road win at West Virginia (2/17/24).
- Recorded his best game at Baylor with 27 points on 8 of 12 shooting and a team high three steals against OU (2/13/24).
- Had his Big 12-best 16 points including the game-winning shot with 2.0 seconds left against ISU, the first BU player to hit a game-winning shot in the final 10 seconds since Jo Lual-Acuil in Feb. of 2018. (2/3/24)
- Had game-high three steals and hit a couple of big three-pointers in route to 11 points in a win over BYU (1/9/24).
- With VCU, he averaged 9.0 points and 1.7 assists while shooting 42% from the floor and 38.3% from long distance
- Finished fourth in the conference in three-point field goal percentage (.404), and ninth in steals per game (1.5) in 2022-23
- 2021-22 Atlantic 10 All-Rookie team, averaging 8.6 points, 2.5 rebounds and 1.8 assists in 29.1 minutes per game
- Became just the third true freshman since 2009 to start the season opener for the Rams

• Father, Tim, played basketball at Wisconsin-Green Bay after winning a Michigan State High School Championship alongside future NBA star Glen Rice and future NFL star Andre Rison

| 2024-25 GAME | ·BY·G/ | AME | | | | | | | | | | | |
|-------------------|--------|-----|-----|------|------|-----|----------|----|---|---|---|---|-----|
| OPPONENT | DATE | GS | MIN | FG | 3FG | FT | OR-DR-TR | PF | Α | Т | В | S | PTS |
| at Gonzaga | 11/4 | * | 27 | 3-8 | 0-5 | 0-0 | 1-3-4 | 1 | 0 | 0 | 0 | 0 | 6 |
| vs. Arkansas | 11/9 | * | 35 | 6-13 | 4-7 | 0-0 | 2-0-2 | 1 | 0 | 1 | 0 | 3 | 16 |
| SAM HOUSTON STATE | 11/12 | * | 30 | 6-9 | 5-8 | 2-2 | 0-2-2 | 0 | 4 | 2 | 0 | 3 | 19 |
| TARLETON | 11/17 | * | 24 | 4-7 | 3-5 | 0-1 | 1-3-4 | 1 | 3 | 1 | 0 | 2 | 11 |
| vs. St. Johns | 11/21 | * | 38 | 4-12 | 2-5 | 2-4 | 1-7-8 | 3 | 4 | 1 | 1 | 2 | 12 |
| vs. Tennessee | 11/22 | * | 25 | 1-7 | 1-5 | 0-0 | 1-1-2 | 2 | 0 | 1 | 0 | 0 | 3 |
| NEW ORLEANS | 11/27 | * | 28 | 7-13 | 7-10 | 2-2 | 1-2-3 | 0 | 4 | 0 | 0 | 2 | 23 |
| at UCONN | 12/4 | * | 31 | 3-7 | 1-2 | 1.1 | 1-0-1 | 3 | 0 | 2 | 0 | 0 | 8 |
| ABILENE CHRISTIAN | 12/9 | | - | - | - | - | _ | _ | - | _ | _ | _ | - |
| NORFOLK STATE | 12/11 | | - | - | - | - | _ | - | - | _ | - | - | _ |
| ARLINGTON BAPTIST | 12/27 | | - | - | - | - | _ | _ | - | _ | _ | _ | _ |
| UTAH | 12/31 | | - | - | - | - | _ | _ | - | _ | _ | _ | _ |
| at lowa State | 1/4 | | - | - | - | - | _ | - | - | _ | - | - | _ |
| CINCINNATI | 1/7 | | - | - | - | - | _ | - | - | _ | - | - | _ |
| at Arizona St. | 1/11 | | - | - | - | - | _ | - | - | _ | - | - | - |
| at Arizona | 1/14 | | - | - | - | - | _ | - | - | _ | - | - | - |
| TCU | 1/19 | | - | - | - | - | _ | - | - | _ | - | - | - |
| KANSAS STATE | 1/22 | | - | - | - | - | _ | - | - | _ | - | - | - |
| at Utah | 1/25 | | - | - | - | - | _ | - | - | _ | - | - | - |
| at BYU | 1/28 | | - | - | - | - | - | - | - | - | - | - | - |
| KANSAS | 2/1 | | - | - | - | - | _ | - | - | _ | - | - | - |
| at Texas Tech | 2/4 | | - | - | - | - | _ | _ | - | _ | _ | _ | - |
| UCF | 2/8 | | - | - | - | - | _ | - | - | _ | - | - | - |
| at Houston | 2/10 | | - | - | - | - | _ | - | - | _ | - | - | - |
| WEST VIRGINIA | 2/15 | | - | - | - | - | - | - | - | - | - | - | - |
| ARIZONA | 2/17 | | - | - | - | - | - | - | - | - | - | - | - |
| at Colorado | 2/22 | | - | - | - | - | _ | - | - | _ | - | - | - |
| at Cincinnati | 2/25 | | - | - | - | - | - | - | - | - | - | - | - |
| OKLAHOMA STATE | 3/1 | | - | - | - | - | - | - | - | - | - | _ | - |
| at TCU | 3/4 | | - | - | - | - | - | - | - | - | - | - | _ |
| HOUSTON | 3/8 | | - | - | - | - | - | - | - | - | - | - | - |

| NUNN, Jayden | | | | | | | | | | | | | | | | | | | | |
|--------------|----------|---------|-----------|---------|------|----------|------|---------|------|-----|------|------|-----|-------|-----|-----|-----|-----|------|------|
| | | | | Field G | oals | 3-Poir | nt | F-Thro | ws | | Rebo | unds | | | | | | | Scor | ing |
| SEASON | TEAM | GP-GS | MIN/AVG | FG-FGA | FG% | 3FG-3FGA | 3FG% | FT-FTA | FT% | OFF | DEF | тот | AVG | PF-FO | Α | то | BLK | STL | PTS | AVG |
| 2021-22 | VCU | 31-29 | 898/29.0 | 88-219 | .402 | 32-89 | .360 | 59-78 | .756 | 12 | 65 | 77 | 2.5 | 46-0 | 56 | 51 | 9 | 46 | 267 | 8.6 |
| 2022-23 | VCU | 35-35 | 996/28.4 | 107-247 | .433 | 40-99 | .404 | 70-100 | .700 | 13 | 75 | 88 | 2.5 | 75-1 | 53 | 41 | 19 | 51 | 324 | 9.3 |
| 2023-24 | Baylor | 35-35 | 1003/28.7 | 117-257 | .455 | 50-114 | .439 | 83-117 | .709 | 11 | 80 | 91 | 2.6 | 76-2 | 70 | 49 | 14 | 46 | 367 | 10.5 |
| 2024-25 | Baylor | 8-8 | 238/29.7 | 34-76 | .447 | 23-47 | .489 | 7-10 | .700 | 8 | 18 | 26 | 3.3 | 11-0 | 15 | 8 | 1 | 12 | 98 | 12.3 |
| TOTAL FO | R Baylor | 43-43 | 1241/28.9 | 151-333 | .453 | 73-161 | .453 | 90-127 | .709 | 19 | 98 | 117 | 2.7 | 87-2 | 85 | 57 | 15 | 58 | 465 | 10.8 |
| тот | AL | 109-107 | 3135/28.8 | 346-799 | .433 | 145-349 | .415 | 219-305 | .718 | 44 | 238 | 282 | 2.6 | 208-3 | 194 | 149 | 43 | 155 | 1056 | 9.7 |



15 – JOSH OJIANWUNA

F • 6-10 • 255 • JR. • 2L ASABA, NIGERIA (NBA GLOBAL ACADEMY)

SEASON HIGHS

Points: - 11 vs. Sam Houston State (11/12/24) FG: - 4 vs. Sam Houston State (11/12/24) FGA: -5 vs. Sam Houston State (11/12/24) 3FG: --3FGA: -FT: - 6 vs. Tarleton (11/17/24) FTA: - 6 vs. Tarleton (11/17/24) Rebounds: - 14 at UCONN (12/4/24) Assists: - 1 three times, last vs. St. John's (11/21/24) Turnovers: - 2 vs. Arkansas (11/9/24) Blocks: - 1 vs. Tarleton (11/17/24), vs. St. John's (11/21/24) Steals: - 3 at Gonzaga (11/4/24) Minutes Played: - 30 at UCONN (12/4/24)

CAREER HIGHS

Points: - 11 four times; last vs. Sam Houston (11/12/24) FG: 5 vs. West Virginia (2/17/24) FGA: 7 vs. Tarleton (12/6/22), vs. Nicholls (12/28/22) 3FG: -3FGA: 1 at TCU (2/26/24) FT: 6 vs. Tarleton (11/17/24) FTA: 7 at Gonzaga (11/4/24) Rebounds: 14 at UCONN (12/4/24) Assists: 2, three times Turnovers: 4 at Kansas (2/10/24) Blocks: 3 vs. Nicholls (12/28/22) Steals: 3 vs. West Virginia (2/17/24) at Gonzaga (11/4/24) Minutes Played: 30 at UCONN (12/4/24)

MISCELLANEOUS 24-25 BU RECORD BU CAREER Double-Figure Points: 3 2.1 **Double-Figure Rebounds:** 0-1 1 Double-Doubles

| Donnie-Donnies. | _ | _ | 1-0 |
|---------------------------|---|-----|------|
| 2+ Blocks: | _ | - | 2-0 |
| Led team in Points: | _ | _ | _ |
| Led team in Rebounds: | 1 | 0-1 | 8-1 |
| Led team in Blocks: | _ | - | 4-1 |
| Led team in Bench Points: | - | - | 21-2 |
| | | | |

8-1

2-1

1.0

OJIANWUNA NOTEBOOK

- 6-foot-10 junior from Asaba, Nigeria, who played at the NBA Global Academy
- Put on 25 pounds since last season
- Brings the experience of 72 games played, including all 35 a season ago
- Pulled down a career high 14 rebounds at UCONN (12/4/24)
- Recorded his third double-figure scoring game against Tarleton (11/17/24) after having five in his previous two seasons
- . Has scored in double-figures twice this season, entering the year with five-career double-figure games in his previous two seasons
- Matched a career-high with 11 points, highlighted by four dunks in a win over Sam Houston (11/12/24)
- Made his career first start last season in the final game at the Ferrell Center against Mississippi Valley State (12/22/24)
- Had a game-high seven rebounds in the opening round of the NCAA Tournament against Colgate (3/22/24)
- Gave the Bears big minutes off the bench with 10 points and seven rebounds on 5-for-5 shooting in a win at WVU (2/14/24).
- Tied a career high with 11 points including three rim-rocking dunks to help lead BU past Cincinnati (1/13/24).
- Matched his career high with 11 points off the bench against TCU (1/4/23)
- Recorded his career-first double-double with 11 points and 11 rebounds against Nicholls (12/28/22)
- Made his debut with the Bears as they represented Team USA in the inaugural GLOBL JAM in Toronto in July of 2021
- . He arrived just hours before BU's game against Team Canada, but played 14 minutes, scoring 6 points and grabbing 4 rebounds
- Attended NBA Academy Africa in 2017, before transitioning to NBA Global Academy in 2019
 - Participated in the NCAA's Next Generation Sunday event at the 2019 Men's Final Four
 - · Competed for The NBA Academy Africa at the 2019 NBA Academy Games in Atlanta
 - Participated in Basketball Without Borders Africa 2019 in Senegal
 - . Helped his team to a third-place finish in the 2018 NBA Academy Games for NBA Academy Africa

 Competed alongside top prospects from the league's academies in a series of exhibition games at the NBA G League Winter Showcase in Las Vegas in December of 2018

2024-25 GAME-BY-GAME

| OPPONENT | DATE | GS | MIN | FG | 3FG | FT | OR-DR-TR | PF | Α | Т | В | S | PTS |
|-------------------|-------|----|-----|-----|-----|-----|----------|----|---|---|---|---|-----|
| at Gonzaga | 11/4 | * | 24 | 3-3 | 0-0 | 4-7 | 4-2-6 | 2 | 1 | 1 | 0 | 3 | 10 |
| vs. Arkansas | 11/9 | * | 20 | 2-2 | 0-0 | 0-0 | 0-3-3 | 2 | 0 | 2 | 0 | 1 | 4 |
| SAM HOUSTON STATE | 11/12 | * | 24 | 4-5 | 0-0 | 3-6 | 1-3-4 | 5 | 1 | 0 | 0 | 1 | 11 |
| TARLETON | 11/17 | * | 26 | 2-4 | 0-0 | 6-6 | 4-4-8 | 1 | 0 | 0 | 1 | 2 | 10 |
| vs. St. Johns | 11/21 | * | 17 | 1-1 | 0-0 | 0-0 | 2-2-4 | 1 | 1 | 0 | 1 | 1 | 2 |
| vs. Tennessee | 11/22 | * | 16 | 1.1 | 0-0 | 0-0 | 3-1-4 | 0 | 0 | 1 | 0 | 1 | 2 |
| NEW ORLEANS | 11/27 | * | 22 | 1-1 | 0-0 | 0-0 | 3-2-5 | 3 | 0 | 0 | 1 | 2 | 2 |
| at UCONN | 12/4 | * | 30 | 1.3 | 0-0 | 1.3 | 4-10-14 | 4 | 0 | 1 | 0 | 0 | 3 |
| ABILENE CHRISTIAN | 12/9 | | - | - | - | - | - | - | - | - | - | - | - |
| NORFOLK STATE | 12/11 | | - | - | - | - | - | - | - | - | - | - | - |
| ARLINGTON BAPTIST | 12/27 | | - | - | - | - | - | - | - | _ | - | _ | - |
| UTAH | 12/31 | | - | - | - | - | - | - | - | - | - | - | - |
| at lowa State | 1/4 | | - | - | - | - | - | - | - | - | - | - | - |
| CINCINNATI | 1/7 | | - | - | - | - | - | - | - | - | - | - | - |
| at Arizona St. | 1/11 | | - | - | - | - | - | - | - | - | - | - | - |
| at Arizona | 1/14 | | - | - | - | - | - | - | - | _ | - | _ | - |
| TCU | 1/19 | | - | - | - | - | - | - | - | - | - | - | - |
| KANSAS STATE | 1/22 | | - | - | - | - | - | - | - | _ | - | _ | - |
| at Utah | 1/25 | | - | - | - | - | - | - | - | - | - | - | - |
| at BYU | 1/28 | | - | - | - | - | - | - | - | _ | - | _ | - |
| KANSAS | 2/1 | | - | - | - | - | - | - | - | _ | - | _ | - |
| at Texas Tech | 2/4 | | - | - | - | - | - | - | - | - | - | - | - |
| UCF | 2/8 | | - | - | - | - | - | - | - | _ | - | _ | - |
| at Houston | 2/10 | | - | - | - | - | - | - | - | - | - | - | - |
| WEST VIRGINIA | 2/15 | | - | - | - | - | - | - | - | _ | - | _ | - |
| ARIZONA | 2/17 | | - | - | - | - | - | - | - | _ | - | _ | - |
| at Colorado | 2/22 | | - | - | - | - | - | - | - | - | - | - | - |
| at Cincinnati | 2/25 | | - | - | - | - | - | - | - | _ | - | _ | - |
| OKLAHOMA STATE | 3/1 | | - | - | _ | - | - | - | - | _ | _ | - | _ |
| at TCU | 3/4 | | - | - | - | - | - | - | - | - | - | - | - |
| HOUSTON | 3/8 | | - | - | - | - | - | - | - | - | - | - | - |

| OJIANWUNA, Josh | | | | | | | | | | | | | | | | | | | | |
|-----------------|--------|-------|-----------|---------|------|----------|------|--------|------|-----|------|------|-----|-------|----|----|-----|-----|-----|------|
| | | | | Field G | oals | 3-Poir | nt | F-Thre | ows | | Rebo | unds | | | | | | | Sco | ring |
| SEASON | TEAM | GP-GS | MIN/AVG | FG-FGA | FG% | 3FG-3FGA | 3FG% | FT-FTA | FT% | OFF | DEF | тот | AVG | PF-FO | Α | то | BLK | STL | PTS | AVG |
| 2022-23 | Baylor | 29-0 | 381/13.1 | 46-78 | .590 | 0-0 | .000 | 29-44 | .659 | 46 | 55 | 101 | 3.5 | 55-0 | 7 | 19 | 11 | 11 | 121 | 4.2 |
| 2023-24 | Baylor | 35-1 | 542/15.5 | 72-98 | .735 | 0-1 | .000 | 29-46 | .630 | 53 | 65 | 118 | 3.4 | 81-0 | 10 | 34 | 4 | 17 | 173 | 4.9 |
| 2024-25 | Baylor | 8-8 | 180/22.5 | 15-20 | .750 | 0-0 | .000 | 14-22 | .636 | 21 | 27 | 48 | 6.0 | 18-1 | 3 | 5 | 3 | 11 | 44 | 5.5 |
| тот | AL | 72-9 | 1103/15.3 | 133-196 | .679 | 0-1 | .000 | 72-112 | .643 | 120 | 147 | 267 | 3.7 | 154-1 | 20 | 58 | 18 | 39 | 338 | 4.7 |



15 – NORCHAD OMIER

F • 6-7 • 244 • 5TH • TR **BLUEFIELDS, NICARAGUA** (MIAMI PREP / ARKANSAS STATE / MIAMI)

SEASON HIGHS

Points: - 24 vs. St. John's (11/21/24) FG: - 9 vs. St. John's (11/21/24) FGA: - 18 vs. St. John's (11/21/24) 3FG: - 1 vs. Sam Houston (11/12/24), vs. New Orleans (11/27/24) 3FGA: - 3 vs. St. John's (11/21/24) FT: - 6 vs. St. John's (11/21/24) FTA: - 10 vs. St. John's (11/21/24) Rebounds: - 12 vs. Arkansas (11/9/24) Assists: - 3 vs. Tarleton (11/17/24), vs. St. John's (11/21/24) Turnovers: - 5 vs. Sam Houston (11/12/24) Blocks: -2 at UCONN (12/4/24) Steals: - 3 vs. St. John's (11/21/24) Minutes Played: - 40 vs. St. John's (11/21/24)

CAREER HIGHS

| Points: - 35 vs. ULM (3/3/22) |
|--|
| FG: — 15 vs. Lyon (12/21/21) |
| FGA: - 21 vs. ULM (3/3/22) |
| 3FG: – 4 at North Carolina (2/26/24) |
| 3FGA: — 9 at North Carolina (2/26/24) |
| FT: - 9 vs. ULM (3/3/22), vs. Louisville (2/11/23 and vs. Kansas State |
| 11/19/23 |
| FTA: – 12 vs. Florida State (1/17/24) and vs. ULM (3/3/22) |
| Rebounds: - 26 vs. ULM (2/3/22) |
| Assists: - 4 vs. Florida State (1/24/23), vs. NJIT (11/6/23) and UNC |
| Greensboro (11/11/22) |
| Turnovers: – 6 vs. Georgia Southern (1/1/22) |
| Blocks: – 6 vs. Air Force (12/19/21) |
| Steals: – 5, vs. Coastal Carolina (2/23/22) |
| Minutes Played: – 42 at Wake Forest (1/6/24) |
| |

| MISCELLANEOUS | | |
|---------------------------|---------|-----------|
| | 2024-25 | BU RECORD |
| Double-Figure Points: | 7 | 5-2 |
| Double-Double | 5 | 4-1 |
| 20+ Points: | 2 | 1.1 |
| Led team in Points: | 4 | 2-2 |
| Led team in Rebounds: | 7 | 5-2 |
| Led team in Blocks: | 2 | 1.1 |
| Led team in Bench Points: | 0 | 0-0 |

OMIER NOTEBOOK

- ifth Year senior transfer from Miami after starting his collegiate career at Arkansas State
- 52 points and 105 rebounds from becoming the 14th player in NCAA History with 2,000 points and 1,500 rebounds
 - NCAA's active leader in career rebounds (1,395) and double-doubles (73), rebound average (10.9) and 11th in career points (1,948) · First player since Terry Black to have five double doubles in his first seven games at Baylor

 - · Capped off his trip to the Baha Mar Bahamas Championship with 20 points and 10 rebounds vs. Tennessee, securing all-tournament team honors (11/22/24)
 - Scored a game-high 24 points and pulled down 10 rebounds, his 3rd double-double of the season, in a thrilling double-overtime win over St. John's (11/21/24)
 - Recorded his second-straight double-double with 18 points and 10 rebounds in a win over Sam Houston (11/12/24)
 - With 15 points and 12 rebounds in a win over No. 16 Arkansas, Omier earned "4PT Dallas Duel" MVP honors (11/9/24)
 - The first player with at least 15 points and 9 rebounds in their Baylor debut since MaCio Teague had 18 pts and 10 rebs against UCA in 2019 (11/4/24)
 - Preseason All-Big 12 Second Team
 - · Named to the Naismith Trophy, NABC Player of the Year and Karl Malone Power Forward of the Year watch lists
 - The Bluefields, Nicaragua, native is the first person from Nicaragua to receive a Division I basketball scholarship
 - . Described by Scott Drew as a "walking double double", Omier has 68 career double doubles
 - Named to the 2024 ALL-ACC Second Team after averaging a career best 17.0 points and 10.0 rebounds per game
 - Honored with the Skip Prosser Award for men's basketball last season, given to the top scholar athlete in ACC men's basketball • Was the only player in the conference to average at least 15 points and nine rebounds last year
 - He was the first Hurricane since Rion Brown in 2013-14 to lead the team in points and rebounds and just the sixth to do so since 1985
 - Helped Miami to its first-ever Final Four Appearance in 2023
 - 2021-22 Sunbelt Player of the Year and Sunbelt Defensive Player of the Year, just the 3rd player in conference history to do that • 2020-21 Sunbelt Freshman of the Year
 - In 2020-21 he became the fourth DI freshman since 1992-93 to average at least 12.0 points and 12.0 rebounds per game,
 - joining Kansas State's Michael Beasley (2007-08), Louisiana Tech's Paul Millsap (2003-04) and Colgate's Adonal Foyle (1994-95)

 Played for the Nicaraguan National team in 2021, where he notched six games, including four wins, during FIBA World Cup 2023 Americas Pre-Qualifiers

2024-25 GAME-BY-GAME

| 2024-25 GAME- | BY-G/ | A IVI E | | | | | | | | | | | |
|-------------------|-------|---------|-----|------|-----|------|----------|----|---|---|---|---|-----|
| OPPONENT | DATE | GS | MIN | FG | 3FG | FT | OR·DR·TR | PF | Α | Т | В | S | PTS |
| at Gonzaga | 11/4 | * | 30 | 5-12 | 0-2 | 5-7 | 2-7-9 | 2 | 0 | 3 | 1 | 1 | 15 |
| vs. Arkansas | 11/9 | * | 29 | 7-10 | 0-1 | 1-2 | 3-9-12 | 4 | 1 | 0 | 0 | 0 | 15 |
| SAM HOUSTON STATE | 11/12 | * | 29 | 8-11 | 1-2 | 1-1 | 5-5-10 | 2 | 2 | 5 | 1 | 1 | 18 |
| TARLETON | 11/17 | * | 25 | 2-3 | 0-0 | 1-2 | 4-5-9 | 4 | 3 | 2 | 1 | 2 | 5 |
| vs. St. Johns | 11/21 | * | 40 | 9-18 | 0-3 | 6-10 | 4-6-10 | 4 | 3 | 2 | 1 | 3 | 24 |
| vs. Tennessee | 11/22 | * | 30 | 8-10 | 1-1 | 5-6 | 4-6-10 | 4 | 3 | 3 | 0 | 0 | 22 |
| NEW ORLEANS | 11/27 | * | 23 | 5-10 | 0-2 | 2-2 | 8-5-13 | 2 | 2 | 3 | 1 | 2 | 12 |
| at UCONN | 12/4 | * | 31 | 5-10 | 0-2 | 4-6 | 5-2-7 | 5 | 2 | 2 | 2 | 1 | 14 |
| ABILENE CHRISTIAN | 12/9 | | - | - | - | _ | - | - | - | _ | - | - | - |
| NORFOLK STATE | 12/11 | | _ | - | _ | - | _ | - | _ | _ | _ | _ | - |
| ARLINGTON BAPTIST | 12/27 | | - | - | - | _ | - | - | - | _ | - | - | - |
| UTAH | 12/31 | | - | - | - | _ | - | - | - | _ | - | - | - |
| at lowa State | 1/4 | | - | - | - | _ | - | - | - | _ | _ | _ | - |
| CINCINNATI | 1/7 | | - | - | - | _ | - | - | - | _ | - | - | - |
| at Arizona St. | 1/11 | | - | - | - | _ | - | - | - | _ | _ | _ | - |
| at Arizona | 1/14 | | - | - | - | _ | - | - | - | _ | - | - | - |
| TCU | 1/19 | | - | - | - | _ | - | - | - | _ | _ | _ | - |
| KANSAS STATE | 1/22 | | - | - | - | _ | - | - | - | _ | _ | _ | - |
| at Utah | 1/25 | | _ | - | _ | _ | _ | - | _ | _ | _ | _ | - |
| at BYU | 1/28 | | _ | _ | _ | _ | _ | _ | - | _ | _ | _ | - |
| KANSAS | 2/1 | | - | - | - | _ | - | - | - | _ | _ | _ | - |
| at Texas Tech | 2/4 | | - | - | - | _ | - | - | - | _ | _ | _ | - |
| UCF | 2/8 | | _ | _ | _ | _ | _ | _ | - | _ | _ | _ | - |
| at Houston | 2/10 | | _ | - | _ | _ | _ | - | _ | _ | _ | _ | - |
| WEST VIRGINIA | 2/15 | | - | - | - | _ | - | - | - | _ | _ | _ | - |
| ARIZONA | 2/17 | | _ | - | _ | _ | _ | - | _ | _ | _ | _ | - |
| at Colorado | 2/22 | | - | - | - | _ | - | - | - | _ | _ | _ | - |
| at Cincinnati | 2/25 | | _ | _ | _ | _ | _ | _ | - | _ | _ | _ | - |
| OKLAHOMA STATE | 3/1 | | _ | _ | _ | _ | _ | _ | - | _ | _ | _ | - |
| at TCU | 3/4 | | - | _ | - | - | - | _ | - | _ | _ | _ | - |
| HOUSTON | 3/8 | | - | _ | - | - | - | _ | - | _ | _ | _ | - |
| | | | | | | | | | | | | | |

| OMIER, | Norch | ad | | | | | | | | | | | | | | | | | | |
|----------|----------|---------|-----------|----------|------|----------|------|---------|------|-----|-----|-------|------|--------|-----|-----|-----|-----|------|------|
| | | | | Field Go | als | 3-Poi | nt | F-Thro | ws | | Reb | ounds | | | | | | | Scor | ring |
| SEASON | TEAM | GP-GS | MIN/AVG | FG-FGA | FG% | 3FG-3FGA | 3FG% | FT-FTA | FT% | OFF | DEF | тот | AVG | PF-FO | Α | то | BLK | STL | PTS | AVG |
| 2020-21 | ASU | 23-22 | 614/26.7 | 118-219 | .539 | 0-3 | .000 | 53-77 | .688 | 92 | 190 | 282 | 12.3 | 72-2 | 18 | 41 | 33 | 28 | 289 | 12.6 |
| 2021-22 | ASU | 29-28 | 839/28.9 | 203-321 | .632 | 1-3 | .333 | 113-155 | .729 | 116 | 237 | 353 | 12.2 | 97-7 | 34 | 78 | 57 | 46 | 520 | 17.9 |
| 2022-23 | UM | 37-36 | 1067/28.8 | 186-324 | .574 | 5-16 | .313 | 109-148 | .736 | 133 | 238 | 371 | 10.0 | 111-3 | 47 | 72 | 42 | 41 | 486 | 13.1 |
| 2023-24 | UM | 31-31 | 948/30.6 | 198-359 | .552 | 24-68 | .353 | 108-144 | .750 | 105 | 204 | 309 | 10.0 | 91-4 | 38 | 72 | 24 | 47 | 528 | 17.0 |
| 2024-25 | Baylor | 8-8 | 237/29.6 | 49-84 | .583 | 2-13 | .154 | 25-36 | .694 | 35 | 45 | 80 | 10.0 | 27-1 | 16 | 20 | 7 | 10 | 125 | 15.6 |
| TOTAL FO | R Baylor | 8-8 | 237/29.6 | 49-84 | .583 | 2-13 | .154 | 25-36 | .694 | 35 | 45 | 80 | 10.0 | 27-1 | 16 | 20 | 7 | 10 | 125 | 15.6 |
| тот | AL | 128-125 | 3705/28.9 | 754-1307 | .577 | 32-103 | .311 | 408-560 | .729 | 481 | 914 | 1395 | 10.9 | 398-17 | 153 | 283 | 163 | 172 | 1948 | 15.2 |



3 – JEREMY ROACH

G • 6-2 • 180 • 5TH • TR LEESBURG, VA (ST. PAUL IV VI / DUKE)

SEASON HIGHS

 $\begin{array}{l} \mbox{Points:} - 20 \ vs. \ St. \ John's (11/21/24), \ vs. \ New \ Orleans (1/27/24) \\ \mbox{FG} : - 7 \ vs. \ St. \ John's (11/21/24), \ vs. \ New \ Orleans (1/27/24) \\ \mbox{FG} : - 4 \ vs. \ Tarleton (11/12/24) \\ \mbox{FG} : - 8 \ vs. \ Tarleton (11/12/24) \\ \mbox{FT} : - 4 \ ta \ Gonzaga (11/4/24) \\ \mbox{FT} : - 4 \ ta \ Gonzaga (11/4/24) \\ \mbox{FT} : - 5 \ vs. \ St. \ John's (11/21/24) \\ \mbox{Rebounds:} - 3 \ vs. \ St. \ John's (11/21/24) \\ \mbox{Rebounds:} - 3 \ vs. \ St. \ John's (11/21/24) \\ \mbox{Rebounds:} - 4 \ vs. \ Sam \ Houston (11/12/24) \\ \mbox{Blocks:} - 1 \ at \ Gonzaga (11/4/24) \\ \mbox{Blocks:} - 1 \ four \ times; \ vs. \ St. \ John's (11/21/24) \\ \mbox{Minutes \ Played:} - 44 \ vs. \ St. \ John's (11/21/24) \\ \mbox{Minutes \ Played:} - 44 \ vs. \ St. \ John's (11/21/24) \\ \mbox{Minutes \ Played:} - 44 \ vs. \ St. \ John's (11/21/24) \\ \mbox{Minutes \ Played:} - 44 \ vs. \ St. \ John's (11/21/24) \\ \mbox{Minutes \ Played:} - 44 \ vs. \ St. \ John's (11/21/24) \\ \mbox{Minutes \ Played:} - 44 \ vs. \ St. \ John's (11/21/24) \\ \mbox{Minutes \ Played:} - 44 \ vs. \ St. \ John's (11/21/24) \\ \mbox{Minutes \ Played:} - 1 \ St. \ John's (11/21/24) \\ \mbox{Minutes \ Played:} - 1 \ St. \ John's (11/21/24) \\ \mbox{Minutes \ Played:} - 1 \ St. \ John's (11/21/24) \\ \mbox{Minutes \ Played:} - 1 \ St. \ John's (11/21/24) \\ \mbox{Minutes \ Played:} - 1 \ St. \ John's (11/21/24) \\ \mbox{Minutes \ Played:} - 1 \ St. \ John's (11/21/24) \\ \mbox{Minutes \ Played:} - 1 \ St. \ John's (11/21/24) \\ \mbox{Minutes \ Played:} - 1 \ St. \ John's (11/21/24) \\ \mbox{Minutes \ Played:} - 1 \ St. \ John's (11/21/24) \\ \mbox{Minutes \ Played:} - 1 \ St. \ John's (11/21/24) \\ \mbox{Minutes \ Played:} - 1 \ St. \ John's (11/21/24) \\ \mbox{Minutes \ Played:} - 1 \ St. \ John's (11/21/24) \\ \mbox{Minutes \ Played:} - 1 \ St. \ John's (11/21/24) \\ \mbox{Minutes \ Played:} - 1 \ St. \ John's (11/21/24) \\ \mbox{Minutes \ Played:} - 1 \ St. \ John's (11/21/24) \\ \mbox{Minutes \ Played:} - 1 \ St. \ John's (11/21/24) \\$

CAREER HIGHS

 $\begin{array}{l} \mbox{Points:} - 23 \mbox{ vs. Virginia (3/11/23) and Oral Roberts (3/16/23)} \\ \mbox{FG.} - 9; six times \\ \mbox{FGA:} - 20 \mbox{ vs. North Carolina (2/4/23)} \\ \mbox{3FG:} - 5 \mbox{ vs. Syracuse (3/10/22)} \\ \mbox{3FGA:} - 10 \mbox{ vs. Syracuse (3/10/22)} \\ \mbox{FT.} - 9 \mbox{ at Norte Dame (1/6/24)} \\ \mbox{FTA:} - 9; five times \\ \mbox{Rebounds:} - 8 \mbox{ at Georgia Tech (12/2/23)} \\ \mbox{Assists:} - 11 \mbox{ vs. Virginia Tech (2/25/23)} \\ \mbox{Turnovers:} - 5; five fimes \\ \mbox{Blocks:} - 2 \mbox{ vs. Elon (12/18/21)} \\ \mbox{Steals:} - 5 \mbox{ vs. South Carolina (2/23/22)} \\ \mbox{Minutes Played:} - 44 \mbox{ vs. St. John's (11/21/24)} \\ \end{array}$

MISCELLANEOUS

| | 24-25 | BU RECORD |
|---------------------------|-------|-----------|
| Double-Figure Points: | 5 | 5-0 |
| Double-Double | 0 | 0-0 |
| 20+ Points: | 1 | 1-0 |
| 5+ Assists: | 3 | 3-0 |
| Led team in Points: | 0 | 0-0 |
| Led team in Rebounds: | 0 | 0-0 |
| Led team in Assists: | 3 | 2-1 |
| Led team in Bench Points: | 0 | 0-0 |
| | | |

ROACH NOTEBOOK

- Fifth-Year transfer point guard from Leesburg, Va., by way of Duke University
- Big 12 Preseason Newcomer of the Year and Preseason All-Big 12 Second Team
- A two-time team captain for the Blue Devils in 2022-23 and 2023-24
- Scored 17 points with 8 assists against UNO, his 8-0 assist-turnover ratio was his best at BU and his best since recording 8
 assists and no turnovers against Hofstra last season at Duke (12/12/23)

• Hit a game-winning three-pointer as time expired to lift the Bears to a double-overtime win over No. 22 St. John's, the first game-winning


- shot by a Baylor player since 2016, earning a spot on the Baha Mar Bahamas Championship All-Tournament Team (11/21/24)
- Scored in double-figures and a season-high 14 points in a 63-point win over Tarleton (11/17/24)
- Contributed 12 points and a season-high 8 assists in a 37 point win over Sam Houston (11/12/24)
- Recorded his first double figure scoring effort in green and gold with 13 points against Arkansas (11/9/24).
- Four-year letterwinner for the Blue Devils, playing 130 career games with 108 starts, including 33 starts in 2023-24
 Eclipsed 1,000 career points in Duke's game versus Arizona (11/10/23) nd finished his senior season with 1,469 total points
- Eclipsed 1,000 career points in Duke's game versus Arizona (11/10/23) nd tinisned his senior season with 1,469 total
- Helped Duke to an ACC regular season title (2022), the Final Four (2022) and claimed the ACC Tournament title (2023)
 Selected as the team (a mast visited by the planer in 2003, 22, Passable Mastian selection
- Selected as the team's most valuable player in 2022-23, Roach was an All-ACC Honorable Mention selection and made the All-ACC Tournament Team as Duke's second-leading scorer at 13.6 points per game
- Selected to NCAA West Region All Tournament Team in a run to the 2022 Final Four
- Averaged 11.8 points, 2.8 boards and 3.0 dimes in five NCAA Tournament games in 2022
- A five star point guard, ranked No. 18 overall and the No. 4 point guard in ESPN 100's rankings for the class of 2020
- Averaged 19.1 points, 6.3 rebounds, 2.8 assists and 1.9 steals per game as a senior and guided St. Paul VI HS to the VISAA D-I
- State Championship
- Named to the Virginia All-State Boys Basketball First Team presented by Suddenlink
- The Virginia Gatorade Player of the Year as a senior
- 2020 McDonalds All-American

2024-25 GAME-BY-GAME

| OPPONENT | DATE | GS | MIN | FG | 3FG | FT | OR-DR-TR | PF | Α | Т | В | S | PTS |
|-------------------|-------|----|-----|------|-----|-----|----------|----|---|---|---|---|-----|
| at Gonzaga | 11/4 | * | 27 | 2-9 | 1-4 | 4-4 | 0-2-2 | 1 | 3 | 2 | 1 | 1 | 9 |
| vs. Arkansas | 11/9 | * | 31 | 5-10 | 1-5 | 2-4 | 0-1-1 | 2 | 2 | 2 | 0 | 0 | 13 |
| SAM HOUSTON STATE | 11/12 | * | 30 | 5-9 | 2-5 | 0-0 | 0-2-2 | 2 | 8 | 4 | 0 | 0 | 12 |
| TARLETON | 11/17 | * | 29 | 5-11 | 4-8 | 0-0 | 0-2-2 | 0 | 5 | 2 | 0 | 1 | 14 |
| vs. St. Johns | 11/21 | * | 44 | 7-14 | 3-5 | 3-5 | 1-2-3 | 2 | 4 | 3 | 0 | 1 | 20 |
| vs. Tennessee | 11/22 | * | 37 | 4-9 | 0-2 | 0-0 | 1-0-1 | 1 | 3 | 2 | 0 | 0 | 8 |
| NEW ORLEANS | 11/27 | * | 32 | 7-18 | 2-7 | 1-1 | 0-3-3 | 0 | 8 | 0 | 0 | 1 | 17 |
| at UCONN | 12/4 | * | 23 | 1-2 | 2-3 | 2-3 | 0-1-1 | 1 | 0 | 1 | 0 | 0 | 9 |
| ABILENE CHRISTIAN | 12/9 | | - | - | - | - | _ | - | - | _ | _ | _ | - |
| NORFOLK STATE | 12/11 | | - | - | - | - | _ | - | - | _ | _ | _ | - |
| ARLINGTON BAPTIST | 12/27 | | - | - | - | - | _ | - | - | _ | _ | _ | - |
| UTAH | 12/31 | | - | - | - | - | _ | - | - | _ | _ | _ | - |
| at Iowa State | 1/4 | | - | - | _ | - | - | - | - | - | - | - | - |
| CINCINNATI | 1/7 | | - | - | - | - | _ | - | - | _ | _ | _ | - |
| at Arizona St. | 1/11 | | - | - | - | - | _ | - | - | _ | _ | _ | - |
| at Arizona | 1/14 | | - | - | - | - | _ | - | - | _ | _ | _ | - |
| TCU | 1/19 | | - | - | - | - | _ | - | - | _ | _ | _ | - |
| KANSAS STATE | 1/22 | | - | - | _ | - | - | _ | - | _ | _ | _ | - |
| at Utah | 1/25 | | - | - | - | - | _ | - | - | _ | _ | _ | - |
| at BYU | 1/28 | | - | - | - | - | _ | - | - | _ | _ | _ | - |
| KANSAS | 2/1 | | - | - | - | - | _ | - | - | _ | _ | _ | - |
| at Texas Tech | 2/4 | | _ | - | _ | - | _ | - | - | _ | _ | _ | - |
| UCF | 2/8 | | - | - | _ | - | - | _ | - | _ | _ | _ | - |
| at Houston | 2/10 | | - | - | - | - | _ | - | - | _ | _ | _ | - |
| WEST VIRGINIA | 2/15 | | - | - | - | - | _ | - | - | _ | _ | _ | - |
| ARIZONA | 2/17 | | - | - | _ | - | - | _ | - | _ | _ | _ | - |
| at Colorado | 2/22 | | - | - | - | - | _ | - | - | _ | _ | _ | - |
| at Cincinnati | 2/25 | | - | - | _ | - | - | _ | - | _ | _ | _ | - |
| OKLAHOMA STATE | 3/1 | | _ | - | _ | - | _ | - | - | _ | _ | _ | - |
| at TCU | 3/4 | | - | - | _ | - | - | - | _ | _ | _ | - | - |
| HOUSTON | 3/8 | | - | - | - | - | _ | - | - | _ | _ | _ | - |

| ROACH, | Jerem | y | | | | | | | | | | | | | | | | | | |
|----------|----------|---------|-----------|----------|------|----------|------|---------|------|-----|------|------|-----|-------|-----|-----|-----|-----|------|------|
| | | | | Field Go | als | 3-Poir | nt | F-Thro | ws | | Rebo | unds | | | | | | | Scor | ring |
| SEASON | TEAM | GP-GS | MIN/AVG | FG-FGA | FG% | 3FG-3FGA | 3FG% | FT-FTA | FT% | OFF | DEF | тот | AVG | PF-FO | Α | то | BLK | STL | PTS | AVG |
| 2020-21 | DU | 24-18 | 657/27.4 | 78-172 | .453 | 26-84 | .310 | 27-40 | .675 | 14 | 38 | 52 | 2.2 | 65-2 | 66 | 47 | 1 | 18 | 209 | 8.7 |
| 2021-22 | DU | 39-27 | 1145/29.4 | 118-288 | .410 | 39-121 | .322 | 61-80 | .763 | 13 | 81 | 94 | 2.4 | 86-0 | 123 | 63 | 4 | 33 | 336 | 8.6 |
| 2022-23 | DU | 32-30 | 1062/33.2 | 159-373 | .426 | 46-134 | .343 | 71-91 | .780 | 21 | 58 | 79 | 2.5 | 58-1 | 99 | 71 | 0 | 28 | 435 | 13.6 |
| 2023-24 | DU | 35-33 | 1144/32.7 | 166-355 | .468 | 54-126 | .429 | 103-122 | .844 | 21 | 67 | 88 | 2.5 | 75-1 | 114 | 49 | 5 | 39 | 489 | 14.0 |
| 2024-25 | Baylor | 8-8 | 251/31.4 | 38-86 | .442 | 14-37 | .378 | 12-17 | .706 | 2 | 13 | 15 | 1.9 | 9-0 | 33 | 16 | 1 | 4 | 102 | 12.8 |
| TOTAL FO | R Baylor | 8-8 | 251/31.4 | 38-86 | .442 | 14-37 | .378 | 12-17 | .706 | 2 | 13 | 15 | 1.9 | 9-0 | 33 | 16 | 1 | 4 | 102 | 12.8 |
| тот | AL | 138-116 | 4260/30.9 | 559-1274 | .439 | 179-502 | .357 | 274-350 | .783 | 71 | 257 | 328 | 2.4 | 293-4 | 435 | 246 | 11 | 122 | 1571 | 11.4 |

GAME 9 – ACU



<u>1 – ROBERT WRIGHT</u>

G • 6-1 • 180 • FR. • HS WILMINGTON, DEL. (MONTVERDE ACADEMY)

SEASON/CAREER HIGHS

 $\begin{array}{l} \mbox{Points:} - 22 \mbox{ at UCONN (12/4/24)} \\ \mbox{FG:} - 9 \mbox{ at UCONN (12/4/24)} \\ \mbox{FG.} - 14 \mbox{ at Gonzaga (11/4/24)} \\ \mbox{FG.} - 4 \mbox{ vs. St. John's (11/21/24)} \\ \mbox{FG.} - 4 \mbox{ vs. St. John's (11/21/24)} \\ \mbox{FT.} - 4 \mbox{ vs. Arkansas (11/27/24)} \\ \mbox{FT.} - 4 \mbox{ vs. Arkansas (11/9/24), vs. Tarleton (11/17/24)} \\ \mbox{FT.} - 4 \mbox{ vs. Arkansas (11/9/24), at UCONN (12/4/24)} \\ \mbox{Rebounds:} - 3 \mbox{ vs. Sam Houston (11/12/24), vs. Tarleton (11/17/24)} \\ \mbox{Assists:} - 9 \mbox{ vs. Tarleton (11/17/24)} \\ \mbox{Turnovers:} - 3 \mbox{ foor times; last vs. New Orleans (11/27/24)} \\ \mbox{Blocks:} - 0 \mbox{ at Gonzaga (11/4/24)} \\ \mbox{Steals:} - 2 \mbox{ at Gonzaga (11/4/24)} \\ \mbox{Minutes Played:} - 33 \mbox{ at UCONN (12/4/24)} \\ \end{array}$

MISCELLANEOUS

| | 2024-25 | BU RECORD |
|---------------------------|---------|-----------|
| Double-Figure Points: | 7 | 5-2 |
| Double-Double | 0 | 0-0 |
| 20+ Points: | 1 | 0-1 |
| 5+ Assists: | 3 | 2-1 |
| Led team in Points: | 1 | 0-1 |
| Led team in Rebounds: | 0 | 0-0 |
| Led team in Assists: | 3 | 1-2 |
| Led team in Bench Points: | 7 | 4-3 |

WRIGHT NOTEBOOK

- Freshman point guard from Wilmington, Del.
- Notched a career-high 22 points in 33 minutes, while leading the team in assists (4) at UConn (12/4/24)
- Established a career high with 18 points against New Orleans, his sixth game leading the team in bench points (11/27/24)
- Recorded five-straight double-figure scoring efforts to start his career, the first freshman since Kendall Brown to accomplish that (8)
- Set a career high with four threes en route to a career-high 17 points off the bench in a double-overtime win against St. John's (11/21/24)
 Tied a season-high with 12 points and set a new season high with 9 assists against Tarleton, boasting a +55 plus-minus rating, the
- The a season nigh with 12 points and set a new season nigh with 9 assists against 1 areton, boasting a +55 plus-minus rahighest by any player since Keyonte George had a +56 against Mississippi Valley in the 2022-23 season opener (11/17/24).

With 12 points and six assists in the opener against Gonzaga, became the first Baylor freshman in the Drew Era and the first player since Manu LeComte (2016) to notch 10 + points and 6 + assists in his debut (11/4/24)

- Played his senior season at Montverde Academy after a stellar prep career at Neumann-Goretti High School in Pennsylvania
- Helped Montverde to a 33-0 record and a Chipotle Nationals Title (Formerly GEICO Nationals)
- Was a perfect 4-for-4 from the field with nine points, leading the Eagles to a 79-63 victory over Paul VI
- Named the Gatorade Player of the Year in the Keystone State in 2022-23
- As a junior, Wright led the Saints to a 22-3 record and a berth in the Class 4A state tournament
- He averaged 23.1 points, 4.6 rebounds and 4.9 assists, helping his team reach the state championship game
- En route to a state title in 2021-22, Wright averaged 22.2 points, 5.0 rebounds, 5.0 assists and 2.4 steals
- Was named the 2022 and 2023 Class 4A Player of the Year in Pennsylvania
- MVP of both the 2023 Iolani Classic in Hawaii and the Spalding Hoophall Classic in Massachusetts.

| 2024-25 GAME- | BY-G/ | ١ME | | | | | | | | | | | |
|-------------------|-------|-----|-----|------|-----|-----|----------|----|---|---|---|---|-----|
| OPPONENT | DATE | GS | MIN | FG | 3FG | FT | OR·DR·TR | PF | Α | Т | В | S | PTS |
| at Gonzaga | 11/4 | | 30 | 6-14 | 0-2 | 0-0 | 1-0-1 | 0 | 6 | 1 | 0 | 2 | 12 |
| vs. Arkansas | 11/9 | | 17 | 3-4 | 0-0 | 4-5 | 0-1-1 | 3 | 2 | 2 | 0 | 0 | 10 |
| SAM HOUSTON STATE | 11/12 | | 24 | 4-10 | 1-3 | 1-1 | 1-2-3 | 2 | 6 | 1 | 0 | 0 | 10 |
| TARLETON | 11/17 | | 27 | 3-6 | 2-3 | 4-4 | 1-2-3 | 1 | 9 | 3 | 0 | 1 | 12 |
| vs. St. Johns | 11/21 | | 27 | 6-13 | 4-5 | 1-2 | 0-1-1 | 0 | 3 | 3 | 0 | 1 | 17 |
| vs. Tennessee | 11/22 | | 22 | 2-6 | 0-1 | 0-0 | 2-1-3 | 0 | 3 | 3 | 0 | 0 | 4 |
| NEW ORLEANS | 11/27 | | 31 | 7-12 | 3-6 | 1-2 | 0-2-2 | 2 | 4 | 3 | 0 | 1 | 18 |
| at UCONN | 12/4 | | 33 | 9-14 | 1-3 | 3-5 | 0-1-1 | 3 | 4 | 0 | 0 | 1 | 22 |
| ABILENE CHRISTIAN | 12/9 | | - | - | - | - | _ | - | - | - | - | - | - |
| NORFOLK STATE | 12/11 | | - | - | - | - | _ | - | - | - | - | - | - |
| ARLINGTON BAPTIST | 12/27 | | - | - | - | - | _ | - | - | - | - | - | - |
| UTAH | 12/31 | | - | - | _ | - | _ | - | - | - | - | - | _ |
| at Iowa State | 1/4 | | - | - | - | - | _ | - | - | - | - | - | - |
| CINCINNATI | 1/7 | | - | - | - | - | _ | - | - | - | - | - | - |
| at Arizona St. | 1/11 | | - | - | - | - | _ | - | - | - | - | - | - |
| at Arizona | 1/14 | | - | - | - | - | _ | - | - | - | - | - | - |
| TCU | 1/19 | | - | - | _ | - | _ | - | - | - | - | - | _ |
| KANSAS STATE | 1/22 | | - | - | - | - | _ | - | - | - | - | - | - |
| at Utah | 1/25 | | - | - | - | - | - | - | - | - | - | - | - |
| at BYU | 1/28 | | - | - | - | - | _ | - | - | - | - | - | - |
| KANSAS | 2/1 | | - | - | _ | - | _ | - | - | - | - | - | _ |
| at Texas Tech | 2/4 | | - | - | _ | - | _ | - | - | - | - | - | _ |
| UCF | 2/8 | | - | - | - | - | _ | - | - | - | - | - | - |
| at Houston | 2/10 | | - | - | - | - | - | - | - | - | - | - | - |
| WEST VIRGINIA | 2/15 | | - | - | - | - | - | - | - | - | - | - | - |
| ARIZONA | 2/17 | | - | - | _ | - | _ | - | - | - | - | - | _ |
| at Colorado | 2/22 | | - | - | _ | - | _ | - | - | - | - | - | _ |
| at Cincinnati | 2/25 | | - | - | _ | - | _ | - | - | - | - | - | _ |
| OKLAHOMA STATE | 3/1 | | _ | _ | - | - | _ | - | _ | _ | _ | _ | _ |
| at TCU | 3/4 | | - | - | - | - | - | - | - | - | - | - | - |
| HOUSTON | 3/8 | | - | - | - | - | - | - | - | - | - | - | - |

| WRIGH | Γ, Rob | oert | | | | | | | | | | | | | | | | | | |
|---------|--------|-------|----------|---------|------|----------|------|--------|------|-----|------|------|-----|-------|----|-----|-----|-----|-----|------|
| | | | | Field G | oals | 3-Poi | nt | F-Thr | ows | I | Rebo | unds | 5 | | | | | | Sco | ring |
| SEASON | TEAM | GP-GS | MIN/AVG | FG-FGA | FG% | 3FG-3FGA | 3FG% | FT-FTA | FT% | OFF | DEF | тот | AVG | PF-FO | Α | τοι | BLK | STL | PTS | AVG |
| 2024-25 | Baylor | 8-0 | 211/26.3 | 40-79 | .506 | 11-23 | .478 | 14-19 | .737 | 5 | 10 | 15 | 1.9 | 11-0 | 37 | 16 | 0 | 6 | 105 | 13.1 |
| тоти | AL | 8-0 | 211/26.3 | 40-79 | .506 | 11-23 | .478 | 14-19 | .737 | 5 | 10 | 15 | 1.9 | 11-0 | 37 | 16 | 0 | 6 | 105 | 13.1 |

2024-25 SEASON STATISTICS



2024-25 Baylor Men's Basketball Combined Team Statistics All games

Page 1/1 as of Dec 05, 2024

| Game Records | | | | | Score by Periods | | | | |
|----------------|---------|------|------|---------|------------------|-----|-----|----|-----|
| Record | Overall | Home | Away | Neutral | Team | 1st | 2nd | ОТ | тот |
| ALL GAMES | 5-3 | 3-0 | 0-2 | 2-1 | Bavlor | 319 | 326 | 22 | 667 |
| CONFERENCE | 0-0 | 0-0 | 0-0 | 0-0 | Dayioi | | | 22 | |
| NON-CONFERENCE | 5-3 | 3-0 | 0-2 | 2-1 | Opponents | 282 | 284 | 21 | 587 |

Team Box Score

| | Diaman | | | | Tota | al | 3-Poi | nt | F-Thr | ow | | Rebo | ounds | | | | | | | | | |
|-----|-------------------|-------|--------|------|---------|-------|----------|------|---------|-------|-----|------|-------|------|-----|----|-----|-----|-----|-----|-----|------|
| NO. | Player | GP-GS | MIN | AVG | FG-FGA | FG% | 3FG-3FGA | 3FG% | FT-FTA | FT% | OFF | DEF | тот | AVG | PF | DQ | Α | то | BLK | STL | PTS | AVG |
| 15 | OMIER, Norchad | 8-8 | 236:44 | 29.6 | 49-84 | .583 | 2-13 | .154 | 25-36 | .694 | 35 | 45 | 80 | 10.0 | 27 | 1 | 16 | 20 | 7 | 10 | 125 | 15.6 |
| 1 | WRIGHT, Robert | 8-0 | 210:45 | 26.3 | 40-79 | .506 | 11-23 | .478 | 14-19 | .737 | 5 | 10 | 15 | 1.9 | 11 | 0 | 37 | 16 | 0 | 6 | 105 | 13.1 |
| 3 | ROACH, Jeremy | 8-8 | 251:28 | 31.4 | 38-86 | .442 | 14-37 | .378 | 12-17 | .706 | 2 | 13 | 15 | 1.9 | 9 | 0 | 33 | 16 | 1 | 4 | 102 | 12.8 |
| 2 | NUNN, Jayden | 8-8 | 237:58 | 29.7 | 34-76 | .447 | 23-47 | .489 | 7-10 | .700 | 8 | 18 | 26 | 3.3 | 11 | 0 | 15 | 8 | 1 | 12 | 98 | 12.3 |
| 7 | EDGECOMBE, V.J. | 7-7 | 192:17 | 27.5 | 28-76 | .368 | 8-30 | .267 | 13-19 | .684 | 18 | 20 | 38 | 5.4 | 15 | 0 | 21 | 14 | 11 | 15 | 77 | 11.0 |
| 32 | CELESTINE, Jalen | 8-0 | 189:34 | 23.7 | 20-52 | .385 | 16-41 | .390 | 6-6 | 1.000 | 8 | 9 | 17 | 2.1 | 24 | 2 | 6 | 3 | 4 | 4 | 62 | 7.8 |
| 13 | LOVE, Langston | 4-1 | 96:51 | 24.2 | 9-26 | .346 | 4-14 | .286 | 1-1 | 1.000 | 3 | 9 | 12 | 3.0 | 10 | 0 | 5 | 2 | 0 | 1 | 23 | 5.8 |
| 17 | OJIANWUNA, Josh | 8-8 | 179:40 | 22.5 | 15-20 | .750 | 0-0 | .000 | 14-22 | .636 | 21 | 27 | 48 | 6.0 | 18 | 1 | 3 | 5 | 3 | 11 | 44 | 5.5 |
| 25 | ADEGBOLA, Omar | 4-0 | 09:10 | 2.3 | 4-7 | .571 | 1-2 | .500 | 1-1 | 1.000 | 2 | 0 | 2 | 0.5 | 1 | 0 | 1 | 0 | 0 | 0 | 10 | 2.5 |
| 5 | ASEMOTA, Jason | 5-0 | 25:53 | 5.2 | 4-8 | .500 | 2-5 | .400 | 2-6 | .333 | 2 | 3 | 5 | 1.0 | 1 | 0 | 0 | 0 | 0 | 3 | 12 | 2.4 |
| 22 | DUBRAVCIC, Marino | 4-0 | 10:31 | 2.6 | 1-1 | 1.000 | 0-0 | .000 | 3-4 | .750 | 3 | 1 | 4 | 1.0 | 0 | 0 | 0 | 2 | 0 | 0 | 5 | 1.3 |
| 21 | HUBBARD, Davidson | 4-0 | 09:10 | 2.3 | 2-4 | .500 | 0-2 | .000 | 0-0 | .000 | 1 | 2 | 3 | 0.8 | 0 | 0 | 0 | 1 | 1 | 0 | 4 | 1.0 |
| Теа | m | | | | | | | | | | 9 | 10 | 19 | | | | | 3 | | | | |
| Tot | al | 8 | 1650 | | 244-519 | .470 | 81-214 | .379 | 98-141 | .695 | 117 | 167 | 284 | 35.5 | 127 | 4 | 137 | 90 | 28 | 66 | 667 | 83.4 |
| Op | ponents | 8 | 1650 | | 204-433 | .471 | 76-191 | .398 | 103-151 | .682 | 76 | 179 | 255 | 31.9 | 138 | 4 | 130 | 122 | 38 | 45 | 587 | 73.4 |

Team Statistics

| | BAYLOR | OPP |
|------------------------|---------|---------|
| Scoring | 667 | 587 |
| Points per game | 83.4 | 73.4 |
| Scoring margin | +10.0 | - |
| Field goals-att | 244-519 | 204-433 |
| Field goal pct | .470 | .471 |
| 3 point fg-att | 81-214 | 76-191 |
| 3-point FG pct | .379 | .398 |
| 3-pt FG made per game | 10.1 | 9.5 |
| Free throws-att | 98-141 | 103-151 |
| Free throw pct | .695 | .682 |
| F-Throws made per game | 12.3 | 12.9 |
| Rebounds | 284 | 255 |
| Rebounds per game | 35.5 | 31.9 |
| Rebounding margin | +3.6 | - |
| Assists | 137 | 130 |
| Assists per game | 17.1 | 16.3 |
| Turnovers | 90 | 122 |
| Turnovers per game | 11.3 | 15.3 |
| Turnover margin | +4.0 | - |
| Assist/turnover ratio | 1.5 | 1.1 |
| Steals | 66 | 45 |
| Steals per game | 8.3 | 5.6 |
| Blocks | 28 | 38 |
| Blocks per game | 3.5 | 4.8 |
| Winning streak | 0 | - |
| Home win streak | 3 | - |
| Attendance | 22500 | 22299 |
| Home games-Avg/Game | 3-7500 | 2-11150 |
| Neutral site-Avg/Game | | 3-4801 |

Team Results

| ream nesares | | | | |
|--------------|--------------------|------|--------|-------|
| Date | Opponent | | Score | Att. |
| 11/04/2024 | at Gonzaga | L | 63-101 | 12000 |
| 11/09/2024 | vs Arkansas | w | 72-67 | 10207 |
| 11/12/2024 | Sam Houston | W | 104-67 | 7500 |
| 11/17/2024 | Tarleton St. | W | 104-41 | 7500 |
| 11/21/2024 | vs St. John's (NY) | Wot2 | 99-98 | 2077 |
| 11/22/2024 | vs Tennessee | L | 62-77 | 2119 |
| 11/27/2024 | New Orleans | w | 91-60 | 7500 |
| 12/04/2024 | at UConn | L | 72-76 | 10299 |

GAME 9 – ACU 2024-25 BAYLOR GAME-BY-GAME STATISTICS



2024-25 Baylor Men's Basketball Team Game-by-Game All games

Page 1/1 as of Dec 05, 2024

| | | | | Tota | I | 3-Point | ers | Free th | rows | | Rebo | ounds | ; | | | | | | | |
|--------------------|------------|--------|------|---------|------|----------|------|---------|------|-----|------|-------|------|-----|-----|-----|-----|-----|-----|------|
| Opponent | Date | Score | | FG-FGA | РСТ | 3FG-3FGA | РСТ | FT-FTA | РСТ | OFF | DEF | тот | AVG | PF | Α | то | BLK | STL | PTS | AVG |
| at Gonzaga | 11/04/2024 | 63-101 | L | 23-62 | .371 | 3-21 | .143 | 14-20 | .700 | 14 | 18 | 32 | 32.0 | 14 | 11 | 12 | 4 | 8 | 63 | 63.0 |
| vs Arkansas | 11/09/2024 | 72-67 | W | 27-58 | .466 | 7-24 | .292 | 11-17 | .647 | 9 | 23 | 32 | 32.0 | 16 | 12 | 8 | 1 | 6 | 72 | 67.5 |
| Sam Houston | 11/12/2024 | 104-67 | W | 41-70 | .586 | 14-32 | .438 | 8-11 | .727 | 16 | 26 | 42 | 35.3 | 16 | 30 | 15 | 3 | 9 | 104 | 79.7 |
| Tarleton St. | 11/17/2024 | 104-41 | W | 31-60 | .517 | 15-32 | .469 | 27-36 | .750 | 18 | 23 | 41 | 36.8 | 10 | 22 | 12 | 7 | 15 | 104 | 85.8 |
| vs St. John's (NY) | 11/21/2024 | 99-98 | Wot2 | 35-83 | .422 | 15-29 | .517 | 14-23 | .609 | 16 | 25 | 41 | 37.6 | 18 | 22 | 15 | 5 | 11 | 99 | 88.4 |
| vs Tennessee | 11/22/2024 | 62-77 | L | 25-59 | .424 | 6-22 | .273 | 6-8 | .750 | 15 | 14 | 29 | 36.2 | 15 | 12 | 12 | 1 | 4 | 62 | 84.0 |
| New Orleans | 11/27/2024 | 91-60 | W | 35-72 | .486 | 15-37 | .405 | 6-7 | .857 | 16 | 21 | 37 | 36.3 | 13 | 19 | 6 | 5 | 10 | 91 | 85.0 |
| at UConn | 12/04/2024 | 72-76 | L | 27-55 | .491 | 6-17 | .353 | 12-19 | .632 | 13 | 17 | 30 | 35.5 | 25 | 9 | 10 | 2 | 3 | 72 | 83.4 |
| Total | | 667 | | 244-519 | .470 | 81-214 | .379 | 98-141 | .695 | 117 | 167 | 284 | 35.5 | 127 | 137 | 90 | 28 | 66 | 667 | 83.4 |
| Opponents | | 587 | | 204-433 | .471 | 76-191 | .398 | 103-151 | .682 | 76 | 179 | 255 | 31.9 | 138 | 130 | 122 | 38 | 45 | 587 | 73.4 |

Baylor Averages

| Games Played | Points/ game | FG Pct | 3FG Pct | FT Pct | Rebounds/ game | Assists/ game | Turnovers/ game | Assist/Turnover ratio | Steals/ game | Blocks/ game |
|-----------------|-----------------|--------|------------|--------|-------------------|------------------|--------------------|--------------------------|-----------------|-----------------|
| 8 | 83.4 | 47.0 | 37.9 | 69.5 | 35.5 | 17.1 | 11.3 | 1.5 | 8.3 | 3.5 |



2024-25 CATEGORY LEADERS



2024-25 Baylor Men's Basketball Category Leaders All games

Page 1/3 as of Dec 05, 2024

GAME 9 – ACU

| Poir | Points | | | | | | |
|------|-------------------|---|-----|-------|--|--|--|
| ## | Player | G | Pts | Pts/G | | | |
| 15 | Omier, Norchad | 8 | 125 | 15.6 | | | |
| 1 | Wright, Robert | 8 | 105 | 13.1 | | | |
| 3 | Roach, Jeremy | 8 | 102 | 12.8 | | | |
| 2 | Nunn, Jayden | 8 | 98 | 12.3 | | | |
| 7 | Edgecombe, V.J. | 7 | 77 | 11.0 | | | |
| 32 | Celestine, Jalen | 8 | 62 | 7.8 | | | |
| 17 | Ojianwuna, Josh | 8 | 44 | 5.5 | | | |
| 13 | Love, Langston | 4 | 23 | 5.8 | | | |
| 5 | Asemota, Jason | 5 | 12 | 2.4 | | | |
| 25 | Adegbola, Omar | 4 | 10 | 2.5 | | | |
| 22 | Dubravcic, Marino | 4 | 5 | 1.3 | | | |
| 21 | Hubbard, Davidson | 4 | 4 | 1.0 | | | |

Field Goal Percentage

| ## | Player | FG | Att | Pct |
|----|-------------------|----|-----|-------|
| 22 | Dubravcic, Marino | 1 | 1 | 1.000 |
| 17 | Ojianwuna, Josh | 15 | 20 | .750 |
| 15 | Omier, Norchad | 49 | 84 | .583 |
| 25 | Adegbola, Omar | 4 | 7 | .571 |
| 1 | Wright, Robert | 40 | 79 | .506 |
| 5 | Asemota, Jason | 4 | 8 | .500 |
| 21 | Hubbard, Davidson | 2 | 4 | .500 |
| 2 | Nunn, Jayden | 34 | 76 | .447 |
| 3 | Roach, Jeremy | 38 | 86 | .442 |
| 32 | Celestine, Jalen | 20 | 52 | .385 |
| 7 | Edgecombe, V.J. | 28 | 76 | .368 |
| 13 | Love, Langston | 9 | 26 | .346 |

3-Point FG Percentage

| ## | Player | 3FG | Att | Pct |
|----|------------------|-----|-----|------|
| 25 | Adegbola, Omar | 1 | 2 | .500 |
| 2 | Nunn, Jayden | 23 | 47 | .489 |
| 1 | Wright, Robert | 11 | 23 | .478 |
| 5 | Asemota, Jason | 2 | 5 | .400 |
| 32 | Celestine, Jalen | 16 | 41 | .390 |
| 3 | Roach, Jeremy | 14 | 37 | .378 |
| 13 | Love, Langston | 4 | 14 | .286 |
| 7 | Edgecombe, V.J. | 8 | 30 | .267 |
| 15 | Omier, Norchad | 2 | 13 | .154 |

| Sco | Scoring Average | | | | | | | |
|-----|-------------------|---|-----|-------|--|--|--|--|
| ## | Player | G | Pts | Pts/G | | | | |
| 15 | Omier, Norchad | 8 | 125 | 15.6 | | | | |
| 1 | Wright, Robert | 8 | 105 | 13.1 | | | | |
| 3 | Roach, Jeremy | 8 | 102 | 12.8 | | | | |
| 2 | Nunn, Jayden | 8 | 98 | 12.3 | | | | |
| 7 | Edgecombe, V.J. | 7 | 77 | 11.0 | | | | |
| 32 | Celestine, Jalen | 8 | 62 | 7.8 | | | | |
| 13 | Love, Langston | 4 | 23 | 5.8 | | | | |
| 17 | Ojianwuna, Josh | 8 | 44 | 5.5 | | | | |
| 25 | Adegbola, Omar | 4 | 10 | 2.5 | | | | |
| 5 | Asemota, Jason | 5 | 12 | 2.4 | | | | |
| 22 | Dubravcic, Marino | 4 | 5 | 1.3 | | | | |
| 21 | Hubbard, Davidson | 4 | 4 | 1.0 | | | | |

Field Goal Attempts

| ## | Player | G | Att | Att/G |
|----|-----------------|---|-----|-------|
| 3 | Roach, Jeremy | 8 | 86 | 10.8 |
| 15 | Omier, Norchad | 8 | 84 | 10.5 |
| 1 | Wright, Robert | 8 | 79 | 9.9 |
| 2 | Nunn, Jayden | 8 | 76 | 9.5 |
| 7 | Edgecombe, V.J. | 7 | 76 | 10.9 |

Field Goals Made

| ## | Player | G | Made | Made/G |
|----|-----------------|---|------|--------|
| 15 | Omier, Norchad | 8 | 49 | 6.1 |
| 1 | Wright, Robert | 8 | 40 | 5.0 |
| 3 | Roach, Jeremy | 8 | 38 | 4.8 |
| 2 | Nunn, Jayden | 8 | 34 | 4.3 |
| 7 | Edgecombe, V.J. | 7 | 28 | 4.0 |

3-Point FG Attempts

| ## | Player | G | Att | Att/G |
|----|------------------|---|-----|-------|
| 2 | Nunn, Jayden | 8 | 47 | 5.9 |
| 32 | Celestine, Jalen | 8 | 41 | 5.1 |
| 3 | Roach, Jeremy | 8 | 37 | 4.6 |
| 7 | Edgecombe, V.J. | 7 | 30 | 4.3 |
| 1 | Wright, Robert | 8 | 23 | 2.9 |

3-Point FG Made

| ## | Player | G | Made | Made/G |
|----|------------------|---|------|--------|
| 2 | Nunn, Jayden | 8 | 23 | 2.9 |
| 32 | Celestine, Jalen | 8 | 16 | 2.0 |
| 3 | Roach, Jeremy | 8 | 14 | 1.8 |
| 1 | Wright, Robert | 8 | 11 | 1.4 |
| 7 | Edgecombe, V.J. | 7 | 8 | 1.1 |

GAME 9 – ACU 2024-25 CATEGORY LEADERS



2024-25 Baylor Men's Basketball Category Leaders All games

Page 2/3 as of Dec 05, 2024

Free Throw Percentage

| ## | Player | Made | Att | Pct |
|----|-------------------|------|-----|-------|
| 32 | Celestine, Jalen | 6 | 6 | 1.000 |
| 13 | Love, Langston | 1 | 1 | 1.000 |
| 25 | Adegbola, Omar | 1 | 1 | 1.000 |
| 22 | Dubravcic, Marino | 3 | 4 | .750 |
| 1 | Wright, Robert | 14 | 19 | .737 |
| 3 | Roach, Jeremy | 12 | 17 | .706 |
| 2 | Nunn, Jayden | 7 | 10 | .700 |
| 15 | Omier, Norchad | 25 | 36 | .694 |
| 7 | Edgecombe, V.J. | 13 | 19 | .684 |
| 17 | Ojianwuna, Josh | 14 | 22 | .636 |
| 5 | Asemota, Jason | 2 | 6 | .333 |

Rebounds

| ILC N | ounus | | | |
|-------|------------------|---|-----|-------|
| ## | Player | G | Reb | Reb/G |
| 15 | Omier, Norchad | 8 | 80 | 10.0 |
| 17 | Ojianwuna, Josh | 8 | 48 | 6.0 |
| 7 | Edgecombe, V.J. | 7 | 38 | 5.4 |
| 2 | Nunn, Jayden | 8 | 26 | 3.3 |
| 32 | Celestine, Jalen | 8 | 17 | 2.1 |

Rebounds Average

| ## | Player | G | Reb | Reb/G |
|----|-----------------|---|-----|-------|
| 15 | Omier, Norchad | 8 | 80 | 10.0 |
| 17 | Ojianwuna, Josh | 8 | 48 | 6.0 |
| 7 | Edgecombe, V.J. | 7 | 38 | 5.4 |
| 2 | Nunn, Jayden | 8 | 26 | 3.3 |
| 13 | Love, Langston | 4 | 12 | 3.0 |

Offensive Rebounds

| ## | Player | G | OReb | OReb/G |
|----|------------------|---|------|--------|
| 15 | Omier, Norchad | 8 | 35 | 4.4 |
| 17 | Ojianwuna, Josh | 8 | 21 | 2.6 |
| 7 | Edgecombe, V.J. | 7 | 18 | 2.6 |
| 2 | Nunn, Jayden | 8 | 8 | 1.0 |
| 32 | Celestine, Jalen | 8 | 8 | 1.0 |

Defensive Rebounds

| ## | Player | G | DReb | DReb/G |
|----|-----------------|---|------|--------|
| 15 | Omier, Norchad | 8 | 45 | 5.6 |
| 17 | Ojianwuna, Josh | 8 | 27 | 3.4 |
| 7 | Edgecombe, V.J. | 7 | 20 | 2.9 |
| 2 | Nunn, Jayden | 8 | 18 | 2.3 |
| 3 | Roach, Jeremy | 8 | 13 | 1.6 |

Free Throw Attempts

| ## | Player | G | Att | Att/G |
|----|-----------------|---|-----|-------|
| 15 | Omier, Norchad | 8 | 36 | 4.5 |
| 17 | Ojianwuna, Josh | 8 | 22 | 2.8 |
| 1 | Wright, Robert | 8 | 19 | 2.4 |
| 7 | Edgecombe, V.J. | 7 | 19 | 2.7 |
| 3 | Roach, Jeremy | 8 | 17 | 2.1 |

Free Throws Made

| ## | Player | G | Made | Made/G |
|----|-----------------|---|------|--------|
| 15 | Omier, Norchad | 8 | 25 | 3.1 |
| 1 | Wright, Robert | 8 | 14 | 1.8 |
| 17 | Ojianwuna, Josh | 8 | 14 | 1.8 |
| 7 | Edgecombe, V.J. | 7 | 13 | 1.9 |
| 3 | Roach, Jeremy | 8 | 12 | 1.5 |

Assists

| A 331 | 565 | | | |
|--------------|-----------------|---|-----|-------|
| ## | Player | G | Ast | Ast/G |
| 1 | Wright, Robert | 8 | 37 | 4.6 |
| 3 | Roach, Jeremy | 8 | 33 | 4.1 |
| 7 | Edgecombe, V.J. | 7 | 21 | 3.0 |
| 15 | Omier, Norchad | 8 | 16 | 2.0 |
| 2 | Nunn, Jayden | 8 | 15 | 1.9 |

| Steals | | | | |
|--------|-----------------|---|-----|-------|
| ## | Player | G | Stl | Stl/G |
| 7 | Edgecombe, V.J. | 7 | 15 | 2.1 |
| 2 | Nunn, Jayden | 8 | 12 | 1.5 |
| 17 | Ojianwuna, Josh | 8 | 11 | 1.4 |
| 15 | Omier, Norchad | 8 | 10 | 1.3 |
| 1 | Wright, Robert | 8 | 6 | 0.8 |

Blocked Shots

| ## | Player | G | Blk | Blk/G |
|----|------------------|---|-----|-------|
| 7 | Edgecombe, V.J. | 7 | 11 | 1.6 |
| 15 | Omier, Norchad | 8 | 7 | 0.9 |
| 32 | Celestine, Jalen | 8 | 4 | 0.5 |
| 17 | Ojianwuna, Josh | 8 | 3 | 0.4 |
| 3 | Roach, Jeremy | 8 | 1 | 0.1 |

Minutes

| ## | Player | G | Min | Min/G |
|----|-----------------|---|-----|-------|
| 3 | Roach, Jeremy | 8 | 251 | 31:26 |
| 2 | Nunn, Jayden | 8 | 238 | 29:45 |
| 15 | Omier, Norchad | 8 | 237 | 29:35 |
| 1 | Wright, Robert | 8 | 211 | 26:21 |
| 7 | Edgecombe, V.J. | 7 | 192 | 27:28 |

THE LAST TIME ...

| THE LAST TIME A BATLUK TEAM | |
|--|---|
| Chot 65 pat from floor | |
| Shot 60 pct from floor | 67.2 (41-61) vs. MVSU (12/22/2 67.2 (411-61) vs. MVSU (12/22/2 |
| Shot less than 30 pct from floor | |
| Shot 65 pct from 3FG | |
| Shot 60 pct from 3FG | |
| Shot less than 15 pct from 3FG | |
| Shot less than 10 pct from 3FG | |
| Made 15 3-point field goals | |
| Failed to make a 3FG | |
| Shot 95 pct from FT line | |
| Shot 90 pct from FT line | |
| Shot less than 40 pct from FT line | |
| Had 60 Rebounds | |
| Had 55 Rebounds | |
| Had 50 Rebounds | |
| Had 25 Offensive Rebounds | |
| Had 20 Offensive Rebounds | |
| Had 40 Defensive Rebounds | |
| Had 30 Assists | |
| Had 25 Assists | |
| Had 25 Turnovers | |
| Had 20 Turnovers | |
| Had fewer than 7 Turnovers | |
| Had fewer than 6 Turnovers | |
| Had fewer than 4 Turnovers | |
| lad O Live-Ball Turnovers | vs. Wisconsin (3/21/2 |
| Had 17 Steals | |
| Had 15 Steals | |
| Had 12 Blocked Shots | |
| Had 10 Blocked Shots | |
| Had no Blocked Shots | vs. Mich. State (12/16/2 |
| Had two 20-point scorersNorchad Omier (| 22), VJ Edgecombe (20) vs. Tennessee (11/22/2 |
| lad two 25-point scorers Jo Lual-Acuil Jr. (31), N | Manu Lecomte (25) vs. Savannah State (12/17/1 |
| Had seven double-figure scorers | vs. Sam Houston (11/12/2 |
| ład six double·figure scorers | vs. St. John's (11/21/2 |
| Had all five starters score in double figures | vs. Sam Houston (11/12/2 |
| Had all five starters score 15+ points | vs. Central Arkansas (11/10/1 |
| Had three reserves score in double figures | |
| Had no players score in double figures | vs. Texas A&M (3/5/0 |
| Had no starters score in double figures | |
| Had four players score 15+ points | |
| Had five nlavers score 15⊥ noints | vs. Central Arkansas (11/10/1 |
| nuu nvo piuvois soore 15+ points | |
| Had four players score 18+ points | |
| Had four players score 18+ points Had four players with 5+ assists | vs. Savannah State (12/17/1 |
| Had four players score 18+ points Had four players with 5+ assists | vs. Savannah State (12/17/1 |
| Had four players score 18 + points Had four players with 5 + assistsNorchad Omier (18p/ Had two double doublesNorchad Omier (18p/ Had two double figure reboundersNorchad Omier (18p/ | vs. Savannah State (12/17/1 (10r), VJ Edgecombe (13p/10r) vs. SHSU (11/12/2 (10r), VJ Edgecombe (13p/10r) vs. SHSU (11/12/2 |
| Had four players score 18 + points Had four players with 5 + assistsNorchad Omier (18p/ Had two double doublesNorchad Omier (18p/ Had two double figure reboundersNorchad Omier (18p/ | vs. Savannah State (12/17/1 (10r), VJ Edgecombe (13p/10r) vs. SHSU (11/12/2 (10r), VJ Edgecombe (13p/10r) vs. SHSU (11/12/2 |
| Had four players score 18+ points Had four players with 5+ assistsNorchad Omier (18p) Had two double-figure reboundersNorchad Omier (18p) Scored 50-plus points in first half Scored 50-plus points in first half on road | vs. Savannah State (12/17/1 110r), VJ Edgecombe (13p/10r) vs. SHSU (11/12/2 110r), VJ Edgecombe (13p/10r) vs. SHSU (11/12/2 |
| Had four players score 18 + points Had four players with 5 + assists Had two double-doublesNorchad Omier (18p) Had two double-figure reboundersNorchad Omier (18p) Scored 50-plus points in first half on road Scored 50-plus points in second half | vs. Savannah State (12/17/1 110r), VJ Edgecombe (13p/10r) vs. SHSU (11/12/2 110r), VJ Edgecombe (13p/10r) vs. SHSU (11/12/2 |
| Had four players score 18 + points Had four players with 5 + assistsNorchad Omier (18p/ Had two double-figure reboundersNorchad Omier (18p/ Scored 50-plus points in first half Scored 50-plus points in first half on road Scored 50-plus points in second half Scored 50-plus points in both halves | vs. Savannah State (12/17/1 (10r), VJ Edgecombe (13p/10r) vs. SHSU (11/12/2 (10r), VJ Edgecombe (13p/10r) vs. SHSU (11/12/2 |
| Had four players score 18 + points Had four players with 5 + assistsNorchad Omier (18p/ Had two double-figure reboundersNorchad Omier (18p/ Scored 50-plus points in first half Scored 50-plus points in second half Scored 50-plus points in both halves Scored 60-plus points in first half | |
| Had four players score 18 + points Had four players with 5 + assistsNorchad Omier (18p/ Had two double-figure reboundersNorchad Omier (18p/ Scored 50-plus points in first half Scored 50-plus points in first half on road Scored 50-plus points in both halves Scored 60-plus points in first half Scored 60-plus points in second half | vs. Savannah State (12/17/1 (10r), VJ Edgecombe (13p/10r) vs. SHSU (11/12/2 (10r), VJ Edgecombe (13p/10r) vs. SHSU (11/12/2 |
| Had four players score 18 + points Had four players with 5 + assists Had two double-doubles | |
| Had four players score 18 + points | |
| Had four players score 18 + points | vs. Savannah State (12/17/1 110r), VJ Edgecombe (13p/10r) vs. SHSU (11/12/2 110r), VJ Edgecombe (13p/10r) vs. SHSU (11/12/2 |
| Had four players score 18 + points | vs. Savannah State (12/17/1 110r), VJ Edgecombe (13p/10r) vs. SHSU (11/12/2 110r), VJ Edgecombe (13p/10r) vs. SHSU (11/12/2 |
| Had four players score 18 + points | vs. Savannah State (12/17/1 (10r), VJ Edgecombe (13p/10r) vs. SHSU (11/12/2 (10r), VJ Edgecombe (13p/10r) vs. SHSU (11/12/2 |
| Had four players score 18 + points | |
| Had four players score 18 + points Had four players with 5 + assists Had two double-doubles Had two double-figure rebounders Scored 50-plus points in first half Scored 50-plus points in second half Scored 50-plus points in first half Scored 50-plus points in second half Scored 50-plus points in first half Scored 50-plus points in second half Scored 60-plus points in second half Scored 60-plus points in first half Scored 60-plus points in second half Scored fewer than 20 points in 1st half Scored fewer than 20 points in 2nd half Scored fewer than 20 points in 2nd half Scored a 20-point deficit to win Vercame a 15-pt deficit twith less than 10 min left to win Dvercame a 15-point deficit to win | |
| Had four players score 18 + points Had four players with 5 + assists Had two double-doubles Norchad Omier (18p) Had two double-figure rebounders Scored 50-plus points in first half Scored 50-plus points in first half Scored 50-plus points in second half Scored 50-plus points in first half Scored 50-plus points in second half Scored 60-plus points in first half Scored 60-plus points in second half Scored 60-plus points in second half Scored 60-plus points in first half Scored 60-plus points in second half Scored fewer than 20 points in 1st half Scored fewer than 20 points in 2nd half Scored fewer tan 20 point deficit Vercame a 10-point deficit to win Vercame a 15-point deficit to win Vercame a 15-point half Scored a 15-point half | |
| Had four players score 18 + points Had four players with 5 + assists Had two double-doubles Norchad Omier (18p) Had two double-figure rebounders Norchad Omier (18p) Scored 50-plus points in first half Scored 50-plus points in first half Scored 50-plus points in second half Scored 50-plus points in first half Scored 60-plus points in first half Scored 60-plus points in first half Scored 60-plus points in second half Scored 60-plus points in first half Scored 60-plus points in second half Scored for plus points in first half Scored 60-plus points in second half Scored for plus points in second half Scored fewer than 20 points in 1st half Scored fewer than 20 points in 2nd half Scored fewer than 20 point for its in 2nd half Norchae Scored a 15-pt deficit to win. V Dvercame a 15-point deficit to win. V Storecame a 15-point deficit to win. V Storecame a 15-point halftime deficit to win. V | |
| Had four players score 18 + points Had four players with 5 + assists Had two double-doubles Norchad Omier (18p) Had two double-figure rebounders Norchad Omier (18p) Scored 50-plus points in first half Scored 50-plus points in first half Scored 50-plus points in second half Scored 50-plus points in first half Scored 60-plus points in first half Scored 60-plus points in first half Scored 60-plus points in second half Scored 60-plus points in second half Scored 60-plus points in second half Scored fewer than 20 points in 1st half Scored fewer than 20 points in 2nd half Scored fewer than 20 points in 2nd half Vever trailed in a game Scored fect twith less than 10 min left to win Dyercame a 15-point deficit to win vs Overcame a 15-point halftime deficit to win vs Dyercame a 10-point halftime deficit to win vs Dyercame a 10-point halftime deficit to win vs Dyercame a 10-point halftime deficit to win vs | |
| Had four players score 18 + points | |
| Had four players score 18 + points | |
| Had four players score 18 + points | |
| Had four players score 18 + points | |
| Had four players score 18 + points | |
| Had four players score 18 + points | |
| Had four players score 18 + pointsNorchad Omier (18p) Had two double-doublesNorchad Omier (18p) Had two double-figure reboundersNorchad Omier (18p) Scored 50-plus points in first halfScored 50-plus points in first halfScored 50-plus points in second halfScored 50-plus points in second halfScored 60-plus points in second half | |
| Had four players score 18 + points. Had four players score 18 + points. Had four players score 18 + points. Had two double-doubles Norchad Omier (18p/ Had two double-figure rebounders. Norchad Omier (18p/ Scored 50-plus points in first half Scored 50-plus points in second half. Scored 50-plus points in second half Scored 50-plus points in second half. Scored 60-plus points in second half Scored 60-plus points in second half. Scored 60-plus points in second half Scored fewer than 20 points in 1st half Scored fewer than 20 points in 1st half Scored fewer than 20 points in 1st half Scored fewer than 20 points in 1st half Scored fewer than 20 points in 2nd half Never trailed in a game Scored fewer than 20-point deficit to win. vo Overcame a 15-point deficit to win. vs Sourcame a 15-point deficit to win. vs Overcame a 10-point 2nd half deficit to win at home Sourcame a 10-point 2nd half deficit to win on the road Sourcame a 10-point 2nd half deficit to win on the road Won a 0T game Lost a 20T game Sourcame a 30T game Sourcame a 30T game Lost a 30T game Mon a 40T game Mon a 40T game Mon a 40T game | |

THE LAST TIME AN OPPOSING PLAYER

| Scored 35 Points | Brandon Clarke (36) vs. Gonzaga (3/23/19) |
|---------------------|--|
| Scored 30 Points | Max Abmas (33) vs. Texas (3/4/24) |
| Had 20 Rebounds | Jamahl Mosley (20) vs. Colorado [Kansas City] (3/8/01) |
| Had 15 Rebounds | Armando Bacott (16) vs. North Carolina (3/19/22) |
| Had 10 Assists | Ryan Nembhard (11) at Gonzaga (11/4/24) |
| Had 8 Turnovers | Trae Young (8) vs. Oklahoma (2/27/18) |
| Had 7 Turnovers | Cam Carter (7) at Oklahoma (1/22/22) |
| Had 8 Blocked Shots | |
| Had 7 Blocked Shots | doka Azubuike (7) at Kansas (1/11/20) |
| Had 5 Steals | J'Wan Roberts (6) vs. Houston (2/24/24) |
| Had 6 Steals | J'Wan Roberts (6) vs. Houston (2/24/24) |
| @BAYLORMBB | |

THE LAST TIME A BAYLOR PLAYER...

| | Ekpe Udoh (18/17/10) vs. Morgan State (1/6/10) |
|--|---|
| Recorded a Double-Double Before Halftime . | King McClure (12p/10r) vs. George Mason (11/24/18) |
| Scored 40 Points | Makai Mason (40) vs. TCU (2/2/19) |
| | Jalen Bridges (32) vs. Texas (3/4/24) |
| Scored 30 Points in a Road Game | Keyonte George (32) at WVU (1/11/23) |
| | Jayden Nunn (20) vs. New Orleans (11/27/24) |
| Scored 20 Points in a 2nd Half | RayJ Dennis (22) vs. Florida (11/24/23) |
| Scored 30 Points off the Bench | Nuni Omot (30) at Kansas State (3/3/18) |
| Scored 25 Points off the Bench | Terry Maston (26) vs. Mississippi State (3/18/18) |
| | Langston Love (24) at UCF (1/31/24) |
| | Jayden Nunn (6-7) 1st half vs. New Orleans (11/27/24) |
| Made 6+ 3-pointers in a 1st Half | Jayden Nunn (6-7) 1st half vs. New Orleans (11/27/24)) |
| Made 5+ 3-pointers in a 2nd Half | Langston Love (5-6) vs. Nicholls (11/28/23) |
| Made 7+ 3-pointers in a 2nd Half | MaCio Teague (7-8) vs. Texas Tech (3/7/21) |
| Had 20 Rebounds | Jo Lual-Acuil Jr. (20) vs. Savannah State (12/17/17) |
| | Mark Vital (15) vs. Oklahoma State (3/12/21) |
| Had 8+ Offensive Rebounds | Norchad Omier (8) vs. New Orleans (11/27/24) |
| | Mark Vital (9) at Arizona (12/15/18) |
| Had 12 Rebounds in a Half | Johnathan Motley (14 in 2nd half) vs. Texas (1/17/17) |
| | Josh Ojianwuna (10 in 2nd half) at UCONN (12/4/24) |
| Had 13+ Assists | Jared Butler (13) at Kansas State (12/19/20) |
| Had 12+ Assists | Dale Bonner (12) vs. McNeese (11/23/22) |
| | Dale Bonner (12) vs. McNeese (11/23/22) |
| | dam Flagler (11 AST/0 TO) vs. Northwestern State (12/28/21) |
| Had 6 Blocked Shots | Freddie Gillespie (6) vs. TCU (2/1/20) |
| Had 7 Blocked Shots | Jo Lual-Acuil Jr. (7) vs. Oklahoma (2/21/17) |
| | RayJ Dennis (6) vs. John Brown (11/12/23) |
| Had 7 Steals | Lester Medford (7) vs. Savannah State (11/23/15) |
| | Jeremy Roach (44), Norchad Omier (40) (11/21/24) |
| | RayJ Dennis (50) vs. TCU (1/27/24) |
| | Jeremy Roach (3FG) vs. St. John's, 99-98 207 (11/21/24) |
| | ondsJayden Nunn vs. ISU, 70-68 (2/3/24) |
| | Jeremy Roach (3FG) vs. St. John's, 99-98 207 (11/21/24) |
| Made a Game-Winning FT in Final 10 Secon | ds Mario Kegler vs. Texas, 84-83 <i>0T</i> (2/29/19) |
| | |

THE LAST TIME A BAYLOR OPPONENT...

| Scored 100 Points | |
|---|-----------|
| Scored 90 Points | |
| Scored Fewer than 50 Points at Home | |
| Scored Fewer than 50 Points on the Road | |
| Scored Fewer than 40 Points | |
| Shot 65 pct from floor | |
| Shot 60 pct from floor | |
| Shot less than 25 pct from floor | |
| Shot 55 pct from 3FG | |
| Shot less than 15 pct from 3FG | |
| Made 15 3-point field goals | |
| Shot 95 pct from FT line (min. 10 FTs) | |
| Shot less than 40 pct from FT line | |
| Had 50 Rebounds | |
| Had fewer than 20 Rebounds | |
| Had 20 Offensive Rebounds | |
| Had 25 Assists | |
| Had 25 Turnovers | |
| Had fewer than 5 Turnovers | |
| Had 13 Steals | |
| Had 0 Steals | |
| Had 12+ Blocked Shots | |
| Had 10+ Blocked Shots Had no Blocked Shots | |
| | |
| Had two 20-point scorersHunter Dickinson (Had three 20-point scorers Abdel Nader (26), Georges Nian | |
| Had five double-figure scorers Addel Nadel (20), deorges Main | |
| Had four 15+ point scorers | 9 |
| Had no double-figure scorers | |
| Had two double-figure rebounders | |
| Scored 50-plus points in 1st half | |
| Scored 50-plus points in 2nd half | • • • • • |
| Scored 20 points or fewer in 1st half at home | |
| Scored 20 points or fewer in 1st half on road | |
| Scored 20 points or fewer in 2nd half | |
| Failed to make a 3FG | |
| | |

2024-25 TEAM SUPERLATIVES



2024-25 Baylor Men's Basketball Team High/Low Analysis All games

Page 1/4 as of Dec 05, 2024

| Baylor - Game Highs | | | |
|-----------------------|------|---------|-------------------------------------|
| POINTS | 104 | | Tarleton St. (11/17/2024) |
| | 104 | | Sam Houston (11/12/2024) |
| | 99 | | vs St. John's (NY) (N) (11/21/2024) |
| | 91 | | New Orleans (11/27/2024) |
| | 72 | | at UConn (12/04/2024) |
| | 72 | | vs Arkansas (N) (11/09/2024) |
| FIELD GOALS MADE | 41 | | Sam Houston (11/12/2024) |
| | 35 | | New Orleans (11/27/2024) |
| | 35 | | vs St. John's (NY) (N) (11/21/2024) |
| FIELD GOAL ATTEMPTS | 83 | | vs St. John's (NY) (N) (11/21/2024) |
| | 72 | | New Orleans (11/27/2024) |
| FIELD GOAL PERCENTAGE | .586 | (41-70) | Sam Houston (11/12/2024) |
| | .517 | (31-60) | Tarleton St. (11/17/2024) |
| 3 PT FG MADE | 15 | | New Orleans (11/27/2024) |
| | 15 | | vs St. John's (NY) (N) (11/21/2024) |
| | 15 | | Tarleton St. (11/17/2024) |
| 3 PT FG ATTEMPTS | 37 | | New Orleans (11/27/2024) |
| | 32 | | Tarleton St. (11/17/2024) |
| | 32 | | Sam Houston (11/12/2024) |
| 3 PT FG PERCENTAGE | .517 | (15-29) | vs St. John's (NY) (N) (11/21/2024) |
| | .469 | (15-32) | Tarleton St. (11/17/2024) |
| FREE THROWS MADE | 27 | | Tarleton St. (11/17/2024) |
| | 14 | | vs St. John's (NY) (N) (11/21/2024) |
| | 14 | | at Gonzaga (11/04/2024) |
| FREE THROW ATTEMPTS | 36 | | Tarleton St. (11/17/2024) |
| | 23 | | vs St. John's (NY) (N) (11/21/2024) |
| FREE THROW PERCENTAGE | .857 | (6-7) | New Orleans (11/27/2024) |
| | .750 | (27-36) | Tarleton St. (11/17/2024) |
| | .750 | (6-8) | vs Tennessee (N) (11/22/2024) |
| REBOUNDS | 42 | | Sam Houston (11/12/2024) |
| | 41 | | vs St. John's (NY) (N) (11/21/2024) |
| | 41 | | Tarleton St. (11/17/2024) |
| ASSISTS | 30 | | Sam Houston (11/12/2024) |
| | 22 | | vs St. John's (NY) (N) (11/21/2024) |
| | 22 | | Tarleton St. (11/17/2024) |
| STEALS | 15 | | Tarleton St. (11/17/2024) |
| | 11 | | vs St. John's (NY) (N) (11/21/2024) |
| BLOCKED SHOTS | 7 | | Tarleton St. (11/17/2024) |
| | 5 | | New Orleans (11/27/2024) |
| | 5 | | vs St. John's (NY) (N) (11/21/2024) |
| TURNOVERS | 15 | | vs St. John's (NY) (N) (11/21/2024) |
| | 15 | | Sam Houston (11/12/2024) |
| FOULS | 25 | | at UConn (12/04/2024) |
| | 18 | | vs St. John's (NY) (N) (11/21/2024) |



NCA

2024-25 Baylor Men's Basketball Team High/Low Analysis All games

Page 3/4 as of Dec 05, 2024

| Baylor - Game Lows | | | |
|-----------------------|------|---------|-------------------------------------|
| POINTS | 62 | | vs Tennessee (N) (11/22/2024) |
| | 63 | | at Gonzaga (11/04/2024) |
| | 72 | | at UConn (12/04/2024) |
| | 72 | | vs Arkansas (N) (11/09/2024) |
| | 91 | | New Orleans (11/27/2024) |
| FIELD GOALS MADE | 23 | | at Gonzaga (11/04/2024) |
| | 25 | | vs Tennessee (N) (11/22/2024) |
| FIELD GOAL ATTEMPTS | 55 | | at UConn (12/04/2024) |
| | 58 | | vs Arkansas (N) (11/09/2024) |
| FIELD GOAL PERCENTAGE | .371 | (23-62) | at Gonzaga (11/04/2024) |
| | .422 | (35-83) | vs St. John's (NY) (N) (11/21/2024) |
| 3 PT FG MADE | 3 | | at Gonzaga (11/04/2024) |
| | 6 | | at UConn (12/04/2024) |
| | 6 | | vs Tennessee (N) (11/22/2024) |
| 3 PT FG ATTEMPTS | 17 | | at UConn (12/04/2024) |
| | 21 | | at Gonzaga (11/04/2024) |
| 3 PT FG PERCENTAGE | .143 | (3-21) | at Gonzaga (11/04/2024) |
| | .273 | (6-22) | vs Tennessee (N) (11/22/2024) |
| FREE THROWS MADE | 6 | | New Orleans (11/27/2024) |
| | 6 | | vs Tennessee (N) (11/22/2024) |
| FREE THROW ATTEMPTS | 7 | | New Orleans (11/27/2024) |
| | 8 | | vs Tennessee (N) (11/22/2024) |
| FREE THROW PERCENTAGE | .609 | | |
| | .632 | (12-19) | at UConn (12/04/2024) |
| REBOUNDS | 29 | | vs Tennessee (N) (11/22/2024) |
| | 30 | | at UConn (12/04/2024) |
| ASSISTS | 9 | | at UConn (12/04/2024) |
| | 11 | | at Gonzaga (11/04/2024) |
| STEALS | 3 | | at UConn (12/04/2024) |
| | 4 | | vs Tennessee (N) (11/22/2024) |
| BLOCKED SHOTS | 1 | | vs Tennessee (N) (11/22/2024) |
| | 1 | | vs Arkansas (N) (11/09/2024) |
| TURNOVERS | 6 | | New Orleans (11/27/2024) |
| | 8 | | vs Arkansas (N) (11/09/2024) |
| FOULS | 10 | | Tarleton St. (11/17/2024) |
| | 13 | | New Orleans (11/27/2024) |



2024-25 OPPONENT SUPERLATIVES



2024-25 Baylor Men's Basketball Team High/Low Analysis All games

Page 2/4 as of Dec 05, 2024

| Opponent - Game Highs | | | |
|-----------------------|------|---------|-------------------------------------|
| POINTS | 101 | | at Gonzaga (11/04/2024) |
| | 98 | | vs St. John's (NY) (N) (11/21/2024) |
| | 77 | | vs Tennessee (N) (11/22/2024) |
| | 76 | | at UConn (12/04/2024) |
| | 67 | | Sam Houston (11/12/2024) |
| | 67 | | vs Arkansas (N) (11/09/2024) |
| FIELD GOALS MADE | 40 | | at Gonzaga (11/04/2024) |
| | 34 | | vs St. John's (NY) (N) (11/21/2024) |
| FIELD GOAL ATTEMPTS | 71 | | at Gonzaga (11/04/2024) |
| | 62 | | vs St. John's (NY) (N) (11/21/2024) |
| FIELD GOAL PERCENTAGE | .563 | (40-71) | at Gonzaga (11/04/2024) |
| | .548 | (34-62) | vs St. John's (NY) (N) (11/21/2024) |
| 3 PT FG MADE | 14 | | vs St. John's (NY) (N) (11/21/2024) |
| | 13 | | at Gonzaga (11/04/2024) |
| 3 PT FG ATTEMPTS | 31 | | at Gonzaga (11/04/2024) |
| | 28 | | Sam Houston (11/12/2024) |
| 3 PT FG PERCENTAGE | .583 | (14-24) | vs St. John's (NY) (N) (11/21/2024) |
| | .444 | (12-27) | vs Tennessee (N) (11/22/2024) |
| FREE THROWS MADE | 26 | | at UConn (12/04/2024) |
| | 17 | | vs Tennessee (N) (11/22/2024) |
| FREE THROW ATTEMPTS | 33 | | at UConn (12/04/2024) |
| | 28 | | vs St. John's (NY) (N) (11/21/2024) |
| FREE THROW PERCENTAGE | .824 | (14-17) | vs Arkansas (N) (11/09/2024) |
| | .788 | (26-33) | at UConn (12/04/2024) |
| REBOUNDS | 46 | | at Gonzaga (11/04/2024) |
| | 41 | | vs St. John's (NY) (N) (11/21/2024) |
| ASSISTS | 24 | | at Gonzaga (11/04/2024) |
| | 22 | | vs St. John's (NY) (N) (11/21/2024) |
| STEALS | 9 | | vs St. John's (NY) (N) (11/21/2024) |
| | 8 | | vs Tennessee (N) (11/22/2024) |
| | 8 | | at Gonzaga (11/04/2024) |
| BLOCKED SHOTS | 11 | | vs St. John's (NY) (N) (11/21/2024) |
| | 7 | | at UConn (12/04/2024) |
| TURNOVERS | 28 | | Tarleton St. (11/17/2024) |
| | 18 | | vs St. John's (NY) (N) (11/21/2024) |
| FOULS | 26 | | Tarleton St. (11/17/2024) |
| | 19 | | at UConn (12/04/2024) |
| | 19 | | vs Arkansas (N) (11/09/2024) |



2024-25 OPPONENT SUPERLATIVES



2024-25 Baylor Men's Basketball Team High/Low Analysis All games

Page 4/4 as of Dec 05, 2024

| Opponent - Game Lows | | | |
|-----------------------|------|---------|-------------------------------|
| POINTS | 41 | | Tarleton St. (11/17/2024) |
| | 60 | | New Orleans (11/27/2024) |
| | 67 | | Sam Houston (11/12/2024) |
| | 67 | | vs Arkansas (N) (11/09/2024) |
| | 76 | | at UConn (12/04/2024) |
| FIELD GOALS MADE | 15 | | Tarleton St. (11/17/2024) |
| | 20 | | New Orleans (11/27/2024) |
| FIELD GOAL ATTEMPTS | 39 | | Tarleton St. (11/17/2024) |
| | 46 | | at UConn (12/04/2024) |
| | 46 | | vs Tennessee (N) (11/22/2024) |
| FIELD GOAL PERCENTAGE | .385 | (20-52) | New Orleans (11/27/2024) |
| | .385 | (15-39) | Tarleton St. (11/17/2024) |
| 3 PT FG MADE | 5 | | Tarleton St. (11/17/2024) |
| | 5 | | vs Arkansas (N) (11/09/2024) |
| 3 PT FG ATTEMPTS | 14 | | Tarleton St. (11/17/2024) |
| | 20 | | vs Arkansas (N) (11/09/2024) |
| 3 PT FG PERCENTAGE | .250 | (5-20) | vs Arkansas (N) (11/09/2024) |
| | .320 | (8-25) | at UConn (12/04/2024) |
| FREE THROWS MADE | 5 | | Sam Houston (11/12/2024) |
| | 6 | | Tarleton St. (11/17/2024) |
| FREE THROW ATTEMPTS | 9 | | Sam Houston (11/12/2024) |
| | 11 | | Tarleton St. (11/17/2024) |
| FREE THROW PERCENTAGE | .545 | (6-11) | Tarleton St. (11/17/2024) |
| | .556 | (5-9) | Sam Houston (11/12/2024) |
| REBOUNDS | 18 | | Tarleton St. (11/17/2024) |
| | 21 | | Sam Houston (11/12/2024) |
| ASSISTS | 11 | | New Orleans (11/27/2024) |
| | 11 | | Tarleton St. (11/17/2024) |
| STEALS | 2 | | New Orleans (11/27/2024) |
| | 3 | | at UConn (12/04/2024) |
| | 3 | | Tarleton St. (11/17/2024) |
| BLOCKED SHOTS | 2 | | New Orleans (11/27/2024) |
| | 2 | | Sam Houston (11/12/2024) |
| TURNOVERS | 7 | | at UConn (12/04/2024) |
| | 11 | | vs Arkansas (N) (11/09/2024) |
| | 11 | | at Gonzaga (11/04/2024) |
| FOULS | 10 | | New Orleans (11/27/2024) |
| | 14 | | vs Tennessee (N) (11/22/2024) |



2024-25 BAYLOR INDIVIDUAL SUPERLATIVES



2024-25 Baylor Men's Basketball Player Highs Analysis All games

| Baylor - Individual Game Highs | | | |
|------------------------------------|----------|--------|---|
| POINTS | 24 | | Norchad Omier vs St. John's (NY) (N) (11/21/2024) |
| | 23 | | Jayden Nunn vs New Orleans (11/27/2024) |
| | 22 | | Robert Wright at UConn (12/04/2024) |
| | 22 | | Norchad Omier vs Tennessee (N) (11/22/2024) |
| | 20 | | V.J. Edgecombe vs Tennessee (N) (11/22/2024) |
| | 20 | | Jeremy Roach vs St. John's (NY) (N) (11/21/2024) |
| | 20 | | Jalen Celestine vs Tarleton St. (11/17/2024) |
| FIELD GOALS MADE | 9 | | Robert Wright at UConn (12/04/2024) |
| | 9 | | Norchad Omier vs St. John's (NY) (N) (11/21/2024) |
| FIELD GOAL ATTEMPTS | 18 | | Jeremy Roach vs New Orleans (11/27/2024) |
| | 18 | | Norchad Omier vs St. John's (NY) (N) (11/21/2024) |
| FIELD GOAL PERCENTAGE (min 5 made) | .800 | (8-10) | Norchad Omier vs Tennessee (N) (11/22/2024) |
| | .727 | (8-11) | Norchad Omier vs Sam Houston (11/12/2024) |
| 3 PT FG MADE | 7 | | Jayden Nunn vs New Orleans (11/27/2024) |
| | 5 | | Jayden Nunn vs Sam Houston (11/12/2024) |
| 3 PT FG ATTEMPTS | 10 | | Jayden Nunn vs New Orleans (11/27/2024) |
| | 8 | | Jeremy Roach vs Tarleton St. (11/17/2024) |
| | 8 | | Jayden Nunn vs Sam Houston (11/12/2024) |
| 3 PT FG PERCENTAGE (min 2 made) | .800 | (4-5) | Jalen Celestine vs St. John's (NY) (N) (11/21/2024) |
| | .800 | (4-5) | Robert Wright vs St. John's (NY) (N) (11/21/2024) |
| FREE THROWS MADE | 8 | | V.J. Edgecombe vs Tarleton St. (11/17/2024) |
| | 6 | | Norchad Omier vs St. John's (NY) (N) (11/21/2024) |
| | 6 | | Josh Ojianwuna vs Tarleton St. (11/17/2024) |
| FREE THROW ATTEMPTS | 11 | | V.J. Edgecombe vs Tarleton St. (11/17/2024) |
| | 10 | (2.2) | Norchad Omier vs St. John's (NY) (N) (11/21/2024) |
| FREE THROW PERCENTAGE (min 3 made) | 1.000 | (6-6) | Josh Ojianwuna vs Tarleton St. (11/17/2024) |
| | 1.000 | (4-4) | Jalen Celestine vs Tarleton St. (11/17/2024) |
| | 1.000 | (4-4) | Robert Wright vs Tarleton St. (11/17/2024) |
| PERQUNDS | 1.000 | (4-4) | Jeremy Roach at Gonzaga (11/04/2024) |
| REBOUNDS | 14 13 | | Josh Ojianwuna at UConn (12/04/2024) Norchad Omier vs New Orleans (11/27/2024) |
| ASSISTS | 9 | | Robert Wright vs Tarleton St. (11/17/2024) |
| | 8 | | Jeremy Roach vs New Orleans (11/27/2024) |
| | 8 | | Jeremy Roach vs Sam Houston (11/12/2024) |
| STEALS | 4 | | V.J. Edgecombe vs Tarleton St. (11/17/2024) |
| | 3 | | Norchad Omier vs St. John's (NY) (N) (11/21/2024) |
| | 3 | | V.J. Edgecombe vs St. John's (NY) (N) (11/21/2024) |
| | 3 | | Jayden Nunn vs Sam Houston (11/12/2024) |
| | 3 | | V.J. Edgecombe vs Sam Houston (11/12/2024) |
| | 3 | | Jayden Nunn vs Arkansas (N) (11/09/2024) |
| | 3 | | Josh Ojianwuna at Gonzaga (11/04/2024) |
| BLOCKED SHOTS | 3 | | V.J. Edgecombe vs Tarleton St. (11/17/2024) |
| | 2 | | Norchad Omier at UConn (12/04/2024) |
| | 2 | | Jalen Celestine vs New Orleans (11/27/2024) |
| | 2 | | V.J. Edgecombe vs St. John's (NY) (N) (11/21/2024) |
| | 2 | | Jalen Celestine vs Tarleton St. (11/17/2024) |
| | 2 | | V.J. Edgecombe at Gonzaga (11/04/2024) |
| TURNOVERS | 5 | | Norchad Omier vs Sam Houston (11/12/2024) |
| | 4 | | V.J. Edgecombe vs St. John's (NY) (N) (11/21/2024) |
| | 4 | | V.J. Edgecombe vs Tarleton St. (11/17/2024) |
| | 4 | | Jeremy Roach vs Sam Houston (11/12/2024) |
| FOULS | 5 | | Norchad Omier at UConn (12/04/2024) |
| | 5 | | Jalen Celestine at UConn (12/04/2024) |
| | 5 | | Jalen Celestine vs St. John's (NY) (N) (11/21/2024) |
| | 5 | | Josh Ojianwuna vs Sam Houston (11/12/2024) |



2024-25 BAYLOR OPPONENT INDIVIDUAL SUPERLATIVES



2024-25 Baylor Men's Basketball Player Highs Analysis All games

Page 3/3 as of Dec 05, 2024

| Opponent - Individual Game Highs | | | |
|------------------------------------|-------|--------|---|
| POINTS | 25 | | Chaz Lanier vs Tennessee (N) (11/22/2024) |
| | 24 | | Adou Thiero vs Arkansas (N) (11/09/2024) |
| | 22 | | Zuby Ejiofor vs St. John's (NY) (N) (11/21/2024) |
| | 20 | | Aaron Scott vs St. John's (NY) (N) (11/21/2024) |
| | 19 | | Lamar Wilkerson vs Sam Houston (11/12/2024) |
| FIELD GOALS MADE | 10 | | Adou Thiero vs Arkansas (N) (11/09/2024) |
| | 9 | | Chaz Lanier vs Tennessee (N) (11/22/2024) |
| FIELD GOAL ATTEMPTS | 16 | | Chaz Lanier vs Tennessee (N) (11/22/2024) |
| | 15 | | Lamar Wilkerson vs Sam Houston (11/12/2024) |
| | 15 | | Adou Thiero vs Arkansas (N) (11/09/2024) |
| FIELD GOAL PERCENTAGE (min 5 made) | .800 | (8-10) | Zuby Ejiofor vs St. John's (NY) (N) (11/21/2024) |
| | .750 | (6-8) | Aaron Scott vs St. John's (NY) (N) (11/21/2024) |
| 3 PT FG MADE | 7 | | Chaz Lanier vs Tennessee (N) (11/22/2024) |
| | 6 | | Dae Dae Hunter vs New Orleans (11/27/2024) |
| 3 PT FG ATTEMPTS | 12 | | Lamar Wilkerson vs Sam Houston (11/12/2024) |
| | 10 | | Dae Dae Hunter vs New Orleans (11/27/2024) |
| | 10 | | Chaz Lanier vs Tennessee (N) (11/22/2024) |
| 3 PT FG PERCENTAGE (min 2 made) | .833 | (5-6) | Aaron Scott vs St. John's (NY) (N) (11/21/2024) |
| | .750 | (3-4) | Aidan Mahaney at UConn (12/04/2024) |
| | .750 | (3-4) | Joseph Martinez vs Tarleton St. (11/17/2024) |
| FREE THROWS MADE | 7 | | Hassan Diarra at UConn (12/04/2024) |
| | 7 | | Jordan Gainey vs Tennessee (N) (11/22/2024) |
| FREE THROW ATTEMPTS | 12 | | Zuby Ejiofor vs St. John's (NY) (N) (11/21/2024) |
| | 10 | | Hassan Diarra at UConn (12/04/2024) |
| FREE THROW PERCENTAGE (min 3 made) | 1.000 | (5-5) | Liam McNeeley at UConn (12/04/2024) |
| | 1.000 | (4-4) | Johnell Davis vs Arkansas (N) (11/09/2024) |
| | 1.000 | (4-4) | Boogie Fland vs Arkansas (N) (11/09/2024) |
| REBOUNDS | 10 | | Zuby Ejiofor vs St. John's (NY) (N) (11/21/2024) |
| | 8 | | Liam McNeeley at UConn (12/04/2024) |
| | 8 | | Graham Ike at Gonzaga (11/04/2024) |
| | 8 | | Michael Ajayi at Gonzaga (11/04/2024) |
| ASSISTS | 11 | | Ryan Nembhard at Gonzaga (11/04/2024) |
| | 9 | | Zakai Zeigler vs Tennessee (N) (11/22/2024) |
| STEALS | 3 | | Zakai Zeigler vs Tennessee (N) (11/22/2024) |
| | 2 | | Chaz Lanier vs Tennessee (N) (11/22/2024) |
| | 2 | | Kadary Richmond vs St. John's (NY) (N) (11/21/2024) |
| | 2 | | RJ Luis Jr. vs St. John's (NY) (N) (11/21/2024) |
| | 2 | | Simeon Wilcher vs St. John's (NY) (N) (11/21/2024) |
| | 2 | | Nolan Hickman at Gonzaga (11/04/2024) |
| BLOCKED SHOTS | 5 | | Zuby Ejiofor vs St. John's (NY) (N) (11/21/2024) |
| | 3 | | Liam McNeeley at UConn (12/04/2024) |
| TURNOVERS | 6 | | Nick Krass vs Tarleton St. (11/17/2024) |
| | 6 | | Bubu Benjamin vs Tarleton St. (11/17/2024) |
| FOULS | 5 | | Samson Johnson at UConn (12/04/2024) |
| | 5 | | Ronnie Harrison Jr. vs Tarleton St. (11/17/2024) |
| | 5 | | Chris Mpaka vs Tarleton St. (11/17/2024) |
| | 5 | | Kalifa Sakho vs Sam Houston (11/12/2024) |



| | A Make | <u> </u> | <u>obe</u> | <u>rt \</u> | Nrig | <u>ght</u> | | | | | G • 6 -1 | • 180 • | Fr. • Wi | ilmington, D |
|------------------------------|---------------|--|--|---|--|---|---|---|---|--|---|---|--|--|
| | | SEA | PTS 13.1 | REB 1.9 | AST 4.6 | FG% .506 | 3FG% .478 | FT% .737 | MIN 26.3 | Freshman point g First freshman in | | 0 . | and 6+ acc | ists in debut (11/4/24 |
| 1 1 | 1331 | B12 | - | - | 4.0 | .506 | .470 | ./3/ | 20.3 | Upped his career- | | | | |
| | A SAM | CAR | 13.1 | 1.9 | 4.6 | .506 | .478 | .737 | 26.3 | Gatorade Player | of the Year in | the Pennsylvania | in 2023 | (Formerly GEICO Nation |
| 4-25 | | | | L | AST GAI | ME at UC | ONN | | | Was named the 2 | | 3 Class 4A Playe CAREER HIGHS | | in Pennsylvania |
| -3 | | | PTS 22 | REB 1 | AST 4 | STL 1 | BLK O | MIN 32:35 | | PTS | REB | AST | STL | BLK |
| i 12 •0 | | | 22 | | 4 | 1 | U | 32:33 | | 22 | 3 | 9 | 2 | - |
| P | | Já | ayd | en | Nur | 1n (J) | AY-den) | | | | G • 6 | -4 • 190 • | • Sr. • | Flint, Michig |
| CHES | 66 | SEA | PTS 12.3 | REB 3.3 | AST 1.9 | FG% .447 | 3FG% .489 | FT% .700 | MIN 29.7 | Senior guard with Averaged 11.6 p | | | 0 | t starts Igston Love last year, |
| | | B12 BUCAR | _ 10.9 | _ 2.7 | _ 2.0 | .453 | | .709 | 28.9 | with five games in | double figures | 3. | | |
| et L | | CAR* | | 2.6 | 1.8 | .433 | .403 | .718 | 28.8 | | figures in 10 | of his last 18 gan | nes (Avging 1 | l Newcomer of the We 17.7 points at home) |
| S | | | PTS | L/ REB | | ME at UC STL | ONN BLK | MIN | | PTS | | EER HIGHS (*-at AST | STL | BLK |
| Pavilio | | | 9 | 1 | 0 | 0 | Ő | 31:26 | | 31* | 8 | 5 | 5 | 3* |
| - GL | Sector Sector | L | . | ~~~ | Doc | ah | | Presea | son Big 12 c | o-Newcomer of the Year | 0 | 0.0 - 100 | о - Г и | |
| Fost | | J6 | PTS | REB | RO2 AST | | 3FG% | | | <i>Big 12 Second Team</i> • Fifth-Year transf | | | | • Leesburg, \ If Duke |
| | 1661 | SEA B12 | 12.8 | 1.9 | 4.1 | .442 | .378 | .706 | 31.4 | • One of eight acti | /e players wi | th 1,500 pts and | 400 assists | |
| exa | | B12 BUCAR | - 12.8 | 1.9 | - 4.1 | .442 | .378 | | _ 31.4 | A two-time team 1.72 career assis | | | | active players |
| | - Second | CAR* * - Include | 11.4 es Duke (20 | 2.4 (<i>120-24</i> | 3.2 | .439 | .357 | .783 | 30.9 | | n ACC title (20 | | 022) and AC | C Tournament title (20 |
| Vac | | | PTS | L/ REB | | ME at UC STL | | MIN | | PTS | REB | AST | STL | BLK |
| 24 (V | | | 9 | 1 | 0 | 0 | 0 | 23:03 | | 23* | 8* | 11* | 5* | 2* |
| 9, 2024 (Waco, Texas) / Fost | - | | | | | | | | | | | | | |
| Dec. 9 | | Ji | | | | nota | | | | - F | | | | • Lynn, Ma |
| | | SEA | PTS 2.4 | REB 1.0 | AST 0.0 | FG% .500 | 3FG% .400 | FT% .333 | MIN 5.2 | Freshman from L Rated as a Five-st | | | • | enix, Ariz. |
| h | | B12 Car | _ 2.4 | _ 1.0 | 0.0 | .500 | 400 | .333 | _ 5.2 | During his junior | year, the vers | atile wing compe | ted on the Ov | he 2024 class by ESI vertime Elite circuit v |
| | 1 | | | | | | | | | Hillcrest, averaging | | CAREER HIGHS | | |
| | | | DTC | | | ME at UC | JUNN | | | | | | | |
| | | | PTS | REB | | | BLK | MIN | | PTS | REB | AST | STL | BLK |
| | | | 0 | 0 | AST 0 | STL 0 | BLK O | MIN 0:06 | | PTS 8 | 3 | AST 0 | 2 | 0 |
| | | V. | 0 | 0 | Ō | 0 | 0 | 0:06 | reseason Big | 8 | 3 | 0 | 2 | 0 |
| _ | | | 0 JE(PTS | o dge Reb | O CON BLK | 0 n be FG% | 0 (EDGE-0 3FG% | 0:06 comb) <u>- P</u> FT% | MIN | 8 1 12 Freshman of the Year • Seventh McDona | 3 G ● 6-4 d's All-Ameri | 0 • 190 • can in program his | 2 Fr. • Bin story | 0 mini, Baham |
| 7 | | V. SEA B12 | o J Ec | ° dge | Ō | 0 | 0 | 0:06 | | 8 12 Freshman of the Year • Seventh McDona • Rated as the No. | 3 G • 6-4 d's All-Ameri 4 prospect in | 0 • 190 • can in program his the 2025 NBA D | 2 Fr. • Bin story raft by ESPN | 0 mini, Baham Ventering the season |
| 7 | | SEA | 0 JE(PTS | o dge Reb | O CON BLK | 0 n be FG% | 0 (EDGE-0 3FG% | 0:06 comb) <u>- P</u> FT% | MIN | 8 • Seventh McDona • Rated as the No. • Played for the Ba • He averaged 16.5 | 3 <u>G • 6-4</u> d's All-Ameri 4 prospect in hamian Natio i pts, 3.8 ass | 0 • 190 • can in program his the 2025 NBA D mal Team in the F ts and 2 steals in | 2 Fr. • Bin story raft by ESPN IBA Olympic four games i | 0 mini, Baham Ventering the seasor qualifying tourname in quest for the Olym |
| 7 | | SEA B12 | 0 JE(PTS 11.0 - 11.0 | 0 REB 5.4 - 5.4 | 0 BLK 1.6 - 1.6 | 0 nbe FG% .368 - .368 | 0 (EDGE-(3FG% .267 | 0:06 comb) <u>- P</u> FT% .684 - .684 | MIN 27.5 — | 8 • Seventh McDona • Rated as the No. • Played for the Ba • He averaged 16.5 | 3 G • 6-4 d's All-Ameri 4 prospect in hamian Natio i pts, 3.8 ass Player of the | 0 • 190 • can in program his the 2025 NBA D mal Team in the F ts and 2 steals in | 2 Fr. • Bin story raft by ESPN IBA Olympic four games i pormer Gatora | 0 mini, Baham Ventering the seasor qualifying tourname in quest for the Olym |
| 7 | | SEA B12 | 0 J E(PTS 11.0 - 11.0 PTS | 0 EXA 5.4 5.4 LAST REB | 0 BLK 1.6 1.6 GAME v AST | 0 FG% .368 - .368 s. New (STL | 0 (EDGE-(3FG% .267 .267 DRLEAN BLK | 0:06 comb) <u>-</u> FT% .684 - .684 S MIN | MIN 27.5 — | 8 • Seventh McDona • Rated as the No. • Played for the Ba • He averaged 16.5 • 2-time Gatorade this team (Wright, F PTS | 3 <u>G • 6-4</u> d's All-Ameri 4 prospect in hamian Natio ipts, 3.8 ass Player of the boach) REB | 0 • 190 • can in program his i the 2025 NBA D inal Team in the F is and 2 steals in tyr. in NY, 1 of 3 fr CAREER HIGHS AST | 2 Fr. • Bin story raft by ESPN IBA Olympic four games i former Gatora STL | O mini, Baham J entering the seasor qualifying tourname in quest for the Olym de Players of the year BLK |
| 7 | | SEA B12 | 0 JE(PTS 11.0 - 11.0 | 0 EXA 5.4 5.4 5.4 LAST | 0 BLK 1.6 - 1.6 GAME v | 0 FG% .368 - .368 s. NEW (| 0 (EDGE-(3FG% .267 - .267 DRLEAN | 0:06 <u>comb)</u> <u>-</u> FT% .684 - .684 S | MIN 27.5 — | 8 • Seventh McDona • Rated as the No. • Played for the Ba • He averaged 16.5 • 2.time Gatorade I this team (Wright, F | 3 <u>G • 6-4</u> d's All-Ameri 4 prospect in hamian Natio i pts, 3.8 ass Player of the ' loach) | 0 • 190 • can in program his the 2025 NBA D inal Team in the F ts and 2 steals in Yr. in NY, 1 of 3 fr CAREER HIGHS | 2 Fr. • Bin story raft by ESPN IBA Olympic four games i ormer Gatora | O mini, Baham J entering the season qualifying tourname in quest for the Olym de Players of the yea |
| 7 | | SEA B12 CAR | 0 J E(PTS 11.0 11.0 PTS 2 alel | 0 REB 5.4 - 5.4 LAST REB 2 0 Ja | о ВІК 1.6 - 1.6 GAME v AST 0 | 0 FG% .368 - .368 s. NEW (STL 1 SON | 0 (EDGE-(3FG% .267 .267 DRLEAN BLK 1 | 0:06 <u>FT%</u> .684 - .684 S MIN 10:34 | MIN 27.5 - 27.5 | 8 * 12 Freshman of the Year • Seventh McDona • Rated as the No. • Played for the Ba • He averaged 16. • 2-time Gatorade this team (Wright, F PTS 20 | 3 G • 6-4 d's All-Ameri 4 prospect in hamian Natio pts, 3.8 ass Player of the toach) REB 10 G • 6- | 0 can in program his the 2025 NBA D nal Team in the F ts and 2 steals in Yr. in NY, 1 of 3 fr CAREER HIGHS AST 7 2 • 174 • | 2 Fr. • Bil story raft by ESPN IBA Olympic four games i srmer Gatora STL 4 | 0 mini, Baham Ventering the season qualifying tournamer in quest for the Olym de Players of the yea BLK 3 |
| 7 | | SEA B12 CAR | 0 J E(PTS 11.0 - 11.0 PTS 2 | 0 REB 5.4 5.4 LAST REB 2 | о ВІК 1.6 - 1.6 GAME v AST 0 | 0 FG% .368 - .368 s. NEW (STL 1 SON | 0 (EDGE-(3FG% .267 .267 DRLEAN BLK | 0:06 comb) <u>-</u> FT% .684 - .684 S MIN | MIN 27.5 — | 8 a 12 Freshman of the Year • Seventh McDona • Rated as the No. • Played for the Ba • He averaged 16. • 2-time Gatorade I this team (Wright, F PTS 20 • Freshman walk-o | 3 G • 6-4 d's All-Ameri 4 prospect in hamian Natio ip ts, 3.8 ass layer of the ip ts, 3.8 ass layer of the toach) REB 10 G • 6- n from Lake F | 0 can in program his the 2025 NBA D nal Team in the F ts and 2 steals in fr. in NY, 1 of 3 fr CAREER HIGHS AST 7 2 • 174 • corest, III. | 2 Fr. • Bil story raft by ESPN IBA Olympic four games i sormer Gatora STL 4 Fr. • L | 0 mini, Baham Ventering the season qualifying tournamer in quest for the Olym de Players of the yea BLK 3 .ake Forest, |
| 7 | | SEA B12 CAR Ka SEA B12 | 0 J E(PTS 11.0 11.0 PTS 2 alel | 0 REB 5.4 - 5.4 LAST REB 2 0 Ja | о ВІК 1.6 - 1.6 GAME v AST 0 | 0 FG% .368 - .368 s. NEW (STL 1 SON | 0 (EDGE-(3FG% .267 .267 DRLEAN BLK 1 | 0:06 <u>FT%</u> .684 - .684 S MIN 10:34 | MIN 27.5 - 27.5 | 8 12 Freshman of the Year • Seventh McDona • Rated as the No. • Played for the Be • He averaged 16.9 • 2-time Gatorade this team (Wright, F PTS 20 • Freshman walk-o • Averaged 18.0 p • Named All-State | 3 G • 6-4 d's All-Ameri 4 prospect in hamian Natici ip ts, 3.8 ass Payer of the ' toach) REB 10 G • 6- n from Lake f pints, 4.0 reb tonorable Me | 0 • 190 • can in program hit the 2025 NBA D nal Team in the F ts and 2 steals in Yr. in NY, 1 of 3 ft CAREER HIGHS AST 7 • • • • • • • • • • • • • | 2 Fr. • Bil story raft by ESPN IBA Olympic four games i symer Gatora STL 4 Fr. • L | 0 mini, Baham Ventering the seasor qualifying tourname in quest for the Olym de Players of the yea BLK 3 .ake Forest, nel Catholic in 2023-3 |
| 7 300 11 | | SEA B12 CAR | 0 J E(PTS 11.0 11.0 PTS 2 alel | 0 REB 5.4 - 5.4 LAST REB 2 0 Ja | о ВІК 1.6 - 1.6 GAME v AST 0 | 0 FG% .368 - .368 s. NEW (STL 1 SON | 0 (EDGE-(3FG% .267 .267 DRLEAN BLK 1 | 0:06 <u>FT%</u> .684 - .684 S MIN 10:34 | MIN 27.5 - 27.5 | 8 • 12 Freshman of the Year • Seventh McDona • Rated as the No. • Played for the Be • He averaged 16.5 • 2-time Gatorade this team (Wright, F PTS 20 • Freshman walk-o • Averaged 18.0 p • Named All-State led his conference in | 3 G • 6-4 d's All-Ameri 4 prospect in hamian Natio ip ts, 3.8 ass Player of the toach) REB 10 G • 6- n from Lake F ints, 4.0 reb tonorable Me a scoring as a | 0 • 190 • can in program hit the 2025 NBA D mal Team in the F ts and 2 steals in Yr. in NY, 1 of 3 fo CAREER HIGHS AST 7 • 2 • 174 • • • • • • • • • • • • • • | 2 Fr. • Bil story raft by ESPN BA Olympic four games i ormer Gatora STL 4 • Fr. • L sists at Carm me all-area & | 0 mini, Baham Lentering the seasor qualifying tourname in quest for the Olym de Players of the year BLK 3 ake Forest, all-conference selec |
| 7 890 11 | | SEA B12 CAR Ka SEA B12 | 0 J E(PTS 11.0 11.0 PTS 2 alel | 0 REB 5.4 - 5.4 LAST REB 2 0 Ja | 0 BLK 1.6 - 1.6 GAME v AST 0 BCK AST - - - | 0 FG% .368 - .368 s. NEW (STL 1 SON FG% - - | 0 3FG% .267 .267 0RLEAN BLK 1 3FG% _ _ _ | 0:06 <u>FT%</u> .684 - .684 S MIN 10:34 | MIN 27.5 - 27.5 | 8 • Seventh McDona • Rated as the No. • Played for the Ba • He averaged 16.5 • 2-time Gatorade I this team (Wright, F PTS 20 • Freshman walk-o • Averaged 18.0 p • Named All-State I led his conference in • Helped the Carm ship in 2022 | 3 G • 6-4 d's All-Ameri 4 prospect in hamian Natio ip ts, 3.8 ass Player of the toach) REB 10 G • 6- In from Lake fi tions, 4.0 reb tionsrable Men scoring as a el Corsairs to | 0 can in program his the 2025 NBA D mal Team in the F ts and 2 steals in rr. in NY, 1 of 3 fr CAREER HIGHS AST 7 2 • 174 • orest, III. ounds and 3.0 ass ntion in 2024, 2-ti senior a 123-12 record of CAREER HIGHS | 2 Fr. • Bil story raft by ESPN IBA Olympic four games i sorrer Gatora STL 4 • Fr. • L sists at Carm me all-area & en route to a | O mini, Baham Ventering the seasor qualifying tourname in quest for the Olym de Players of the year BLK 3 cake Forest, all-conference selec 3A Regional Champ |
| 7 8001 15 | | SEA B12 CAR Ka SEA B12 | 0 J E(PTS 11.0 11.0 PTS 2 alel | 0 REB 5.4 - 5.4 LAST REB 2 0 Ja | 0 BLK 1.6 - 1.6 GAME v AST 0 AST 0 AST - - - - | 0 FG% .368 .368 s. NEW (STL 1 SON FG% | 0 3FG% .267 .267 0RLEAN BLK 1 3FG% _ _ _ | 0:06 <u>FT%</u> .684 - .684 S MIN 10:34 | MIN 27.5 - 27.5 | 8 12 Freshman of the Year • Seventh McDona • Rated as the No. • Played for the Ba • He averaged 16. • 2-time Gatorade this team (Wright, F PTS 20 • Freshman walk-o • Averaged 18.0 p • Named All-State I led his conference i • Helped the Carm | 3 G • 6-4 d's All-Ameri 4 prospect in hamian Natici ip ts, 3.8 ass Player of the toach) REB 10 G • 6- n from Lake F player of the toach be toach be t | 0 • 190 • can in program hit the 2025 NBA D mal Team in the F ts and 2 steals in Yr. in NY, 1 of 3 fu CAREER HIGHS AST 7 • • • • • • • • • • • • • | 2 Fr. • Bil story raft by ESPN BA Olympic four games i ormer Gatora STL 4 • Fr. • L sists at Carm me all-area & en route to a | 0 mini, Baham Lentering the seasor qualifying tourname in quest for the Olyn de Players of the yea BLK 3 |
| 7 800115 | | SEA B12 CAR Ka SEA B12 CAR | 0 PTS 11.0 | 0 REB 5.4 - 5.4 LAST REB - - - REB - - - - - - - - - - - - - | 0 BLK 1.6 - 1.6 GAME v v AST 0 BCK(3 AST - - - - - - - - - - - - - - - - - - - | 0 FG% .368 .368 s. NEW (STL 1 SON FG% | 0 (EDGE- 3FG% .267 .267 DRLEAN BLK - - - - - - - - - - - - - | 0:06 FT% .684 - .684 S MIN 10:34 FT% - - MIN - | MIN 27.5 - 27.5 MIN - - - | 8 12 Freshman of the Year • Seventh McDona • Rated as the No. • Played for the Ba • He averaged 16. • 2-time Gatorade I this team (Wright, F PTS 20 • Freshman walk-o • Averaged 18.0 p • Named All-State I led his conference in • Helped the Carmon ship in 2022 PTS — | 3 G • 6-4 d's All-Ameri 4 prospect in hamian Natio jots, 3.8 ass layer of the toach) REB 10 G • 6- n from Lake F pints, 4.0 reb donorable Men a scoring as a el Corsairs to REB — | 0 can in program his the 2025 NBA D nal Team in the F ts and 2 steals in fr. in NY, 1 of 3 fr CAREER HIGHS AST 7 2 • 174 • Forest, III. ounds and 3.0 ass ntion in 2024, 2-ti senior CAREER HIGHS AST - CAREER HIGHS AST - | 2 Fr. • Bil story raft by ESPN IBA Olympic four games i sormer Gatora STL 4 • Fr. • L sists at Carm me all-area & en route to a STL – | 0 mini, Baham Ventering the seasor qualifying tourname in quest for the Olym de Players of the year BLK 3 all-conference select 3A Regional Champ BLK — |
| 7 11 | | SEA B12 CAR Ka SEA B12 CAR | 0 PTS 11.0 - 11.0 PTS 2 PTS - - PTS - - - - - - - - - - - - - | 0 REB 5.4 - 5.4 LAST REB 2 2 0 Ja REB - - - - - - - - - - - - - | O BLK 1.6 - 1.6 GAME v AST - - - - - - - - - - - - - - - - - - - | 0 FG% .368 - .368 s. NEW (STL 1 FG% - - - GAME N STL - | 0 (EDGE-0 3FG% .267 - .267 DRLEAN BLK 1 3FG% - | 0:06 FT% .684 .684 .684 .684 S MIN 10:34 FT% MIN | MIN 27.5 27.5 MIN 27.5 | 8 12 Freshman of the Year • Seventh McDona • Rated as the No. • Played for the Ba • He averaged 16.5 • 2-time Gatorade I this team (Wright, F PTS 20 • Freshman walk-o • Averaged 18.0 p • Named All-State I led his conference in • Helpod the Carmus ship in 2022 PTS — Mention G • 6 | 3 G • 6-4 d's All-Ameri 4 prospect in hamian Natio jots, 3.8 ass layer of the toach) REB 10 G • 6- n from Lake f ints, 4.0 reb toorable Men is scoring as a al Corsairs to REB - - 5 • 211 | 0 can in program hid the 2025 NBA D mal Team in the F ts and 2 steals in rr. in NY, 1 of 3 fr CAREER HIGHS AST 7 2 • 174 • Forest, III. ounds and 3.0 ass ntion in 2024, 2-ti senior a 123-12 record - CAREER HIGHS AST - 5 • RJr. • | 2 Fr. • Bil story raft by ESPN IBA Olympic four games i strmer Gatora STL 4 • Fr. • L sists at Carm me all-area & en route to a STL — Univers | 0 mini, Baham Ventering the seasor qualifying tourname in quest for the Olym de Players of the yea BLK 3 eake Forest, is all-conference select 3A Regional Champ BLK — sal City, Tex |
| 7 11 | | SEA B12 CAR Ka SEA B12 CAR La SEA | 0 PTS 11.0 | 0 REB 5.4 - 5.4 LAST REB - - - REB - - - - - - - - - - - - - | 0 BLK 1.6 - 1.6 GAME v v AST 0 BCK(3 AST - - - - - - - - - - - - - - - - - - - | 0 FG% .368 .368 s. NEW (STL 1 SON FG% | 0 (EDGE- 3FG% .267 .267 DRLEAN BLK - - - - - - - - - - - - - | 0:06 FT% .684 - .684 S MIN 10:34 FT% - - MIN - | MIN 27.5 27.5 MIN - - - ? <i>Honorable</i> MIN 24.2 | 8 12 Freshman of the Year • Seventh McDona • Rated as the No. • Played for the Ba • He averaged 16. • 2-time Gatorade I this team (Wright, F PTS 20 • Freshman walk-o • Averaged 18.0 p • Named All-State I led his conference ii • Helped the Carmon ship in 2022 PTS — Mention G • G • Suffered a left an last 13 games last | 3 G • 6-4 d's All-Ameri 4 prospect in hamian Natio ip ts, 3.8 ass layer of the toach) REB 10 G • 6- n from Lake F ints, 4.0 reb tonorable Men a scoring as a el Corsairs to REB 5 • 211 kle injury tha season | 0 can in program his the 2025 NBA D nal Team in the F ts and 2 steals in fr. in NY, 1 of 3 fr CAREER HIGHS AST 7 2 • 174 • corest, III. ounds and 3.0 ass ntion in 2024, 2-ti senior CAREER HIGHS AST - 5 • RJr. • t against Texas T | 2 Fr. • Bil story raft by ESPN IBA Olympic four games i symer Gatora STL 4 • Fr. • L sists at Carm me all-area & en route to a STL – Univers rech (2/6/24) | 0 mini, Baham Ventering the season qualifying tournamer in quest for the Olym de Players of the yea BLK 3 all-conference select 3A Regional Champi BLK sal City, Tex that cost him 11 of |
| 7 11 12 | | SEA B12 CAR Ka SEA B12 CAR | 0 PTS 11.0 | 0 REB 5.4 - 5.4 LAST 1 REB 2 0 J. A REB - - - - - - - - - - - - - | 0 BLK 1.6 - 1.6 GAME v AST - - - - - - - - - - - - - - - - - - - | 0 FG% .368 - .368 s. NEW (SIL 1 T SON FG% - - - - - - - - - - - - - - - - - - - | 0 (EDGE- 3FG% _267 | 0:06 FT% .684 - .684 - .684 S MIN 10:34 FT% - MIN - - FT% - - - - - - - - - - - - - | MIN 27.5 - 27.5 MIN - - - ? ? Honorable MIN | 8 12 Freshman of the Year • Seventh McDona • Rated as the No. • Played for the Ba • He averaged 16. • 2-time Gatorade I this team (Wright, F PTS 20 • Freshman walk-o • Averaged 18.0 p • Named All-State I led his conference ii • Helped the Carmon ship in 2022 PTS — Mention G • G • Suffered a left an last 13 games last | 3 G • 6-4 d's All-Ameri 4 prospect in hamian Natic ip ts, 3.8 ass layer of the ' toach) REB 10 G • 6- n from Lake for ints, 4.0 reb toorable Me is coring as a el Corsairs to REB - - - - - - - - - - - - - | 0 - 190 • can in program his the 2025 NBA D nal Team in the F ts and 2 steals in Yr. in NY. 1 of 3 fr CAREER HIGHS AST 7 2 • 174 • correst, III. ounds and 3.0 ass niton in 2024, 2-ti senior a 123-12 record CAREER HIGHS AST - 5 • RJr. • tt against Texas T in Big 12 Play at th | 2 Fr. • Bil story raft by ESPN IBA Olympic four games i symer Gatora STL 4 • Fr. • L sists at Carm me all-area & en route to a STL – Univers rech (2/6/24) | 0 mini, Baham Ventering the season qualifying tournamer in quest for the Olym de Players of the yea BLK 3 cake Forest, a all-conference select 3A Regional Champi |
| 7 11 13 | | SEA B12 CAR Ka SEA B12 CAR La SEA B12 | 0 PTS 11.0 PTS 2 PTS 2 PTS - - PTS - - - - - - - - - - - - - | 0 REB 5.4 5.4 5.4 LAST REB 2 0 JC REB - - - - - - - - - - - - - | 0 BLK 1.6 - 1.6 GAME v AST - - - - - - - - - - - - - - - - - - - | 0 FG% .368 368 s. NEW (STL 1 SON FG% - - - - - - - - - - - - - - - - - - | 0 (EDGE-1 3FG% .267 - .267 0RLEAN BLK 1 - - - - - - - - - - - - - - - - - - | 0:06 FT% .684 | MIN 27.5 27.5 MIN - - - - 27.5 MIN 24.2 - | 8 12 Freshman of the Year • Seventh McDona • Rated as the No. • Played for the Be • He averaged 16.9 • 2-time Gatorade this team (Wright, F PTS 20 • Freshman walk-o • Averaged 18.0 p • Named All-State I led his conference i • Helped the Carms ship in 2022 PTS Mention • Suffered a left an last 13 games last • Averaged 11.5 po was most in conf. an | 3 G • 6-4 d's All-Ameri 4 prospect in hamian Natici ip ts, 3.8 ass layer of the' toach) REB 10 G • 6- n from Lake F ints, 4.0 reb lonorable Me is coring as a el Corsairs to REB - | 0 - 190 - can in program his the 2025 NBA D nal Team in the F ts and 2 steals in Yr. in NY, 1 of 3 fr CAREER HIGHS AST 7 2 • 174 • Forest, III. ounds and 3.0 ass ntion in 2024, 2-ti senior a 123-12 record of CAREER HIGHS AST - 5 • RJr. • it against Texas T in Big 12 Play at tl with 0 starts ays against St. Jol | 2 Fr. • Bil story raft by ESPN IBA Olympic four games i prmer Gatora STL 4 P. Fr. • L sists at Carm me all-area & en route to a STL - Univers ech (2/6/24) ne time of his nn's, has incr | 0 mini, Baham Ventering the season qualifying tournamen in quest for the Olym de Players of the yea BLK 3 A Regional Champi BLK - sal City, Tex that cost him 11 of injury last year, which |
| 7 11 13 | | SEA B12 CAR Ka SEA B12 CAR La SEA B12 | 0 PTS 11.0 PTS 2 PTS 2 PTS - - PTS - - - - - - - - - - - - - | 0 REB 5.4 - 5.4 LAST REB 2 D J C REB - - - - - - - - - - - - - | 0 BLK 1.6 - 1.6 AST - - - - - - - - - - - - - - - - - - - | 0 FG% .368 368 s. NEW (STL 1 SON FG% - - - - - - - - - - - - - - - - - - | 0 (EDGE-1 3FG% -267 267 DRLEAN BLK 1 - - - - - - - - - - - - - - - - - | 0:06 FT% .684 | MIN 27.5 27.5 MIN - - - - 27.5 MIN 24.2 - | 8 12 Freshman of the Year • Seventh McDona • Rated as the No. • Played for the Be • He averaged 16.9 • 2-time Gatorade this team (Wright, F PTS 20 • Freshman walk-o • Averaged 18.0 p • Named All-State I led his conference i • Helped the Carms ship in 2022 PTS Mention • Suffered a left an last 13 games last • Averaged 11.5 po was most in conf. an | 3 G • 6-4 d's All-Ameri 4 prospect in hamian Natici ip ts, 3.8 ass layer of the' toach) REB 10 G • 6- n from Lake F ints, 4.0 reb lonorable Me is coring as a el Corsairs to REB - | 0 - 190 • can in program his the 2025 NBA D nal Team in the F ts and 2 steals in Yr. in NY, 1 of 3 ft CAREER HIGHS AST 7 2 • 174 • corest, III. ounds and 3.0 ass ntion in 2024, 2-ti senior a 123-12 record CAREER HIGHS AST - 5 • RJr. • tt against Texas T in Big 12 Play at tt with 0 starts | 2 Fr. • Bil story raft by ESPN IBA Olympic four games i prmer Gatora STL 4 P. Fr. • L sists at Carm me all-area & en route to a STL - Univers ech (2/6/24) ne time of his nn's, has incr | 0 mini, Baham Ventering the season qualifying tournamer in quest for the Olym de Players of the yea BLK 3 all-conference select 3A Regional Champi BLK sal City, Tex that cost him 11 of |

| | | - Alle | . N(| orc | had | Om | ner | (NOB-c | had) | All-Diy 12 Jeci | ond Team F • | 6-7 ● 24 | 4 • 5th • | Bluefie | lds, Nicaragua |
|--|--|--|---|---|--|---|--|--|--|--|--|---|---|---|---|
| H. | 4 5 | | SEA | PTS 15.6 | REB 10.0 | AST 2.0 | FG% .583 | 3FG% .154 | FT% .694 | MIN 29.6 | The only player NCAA's Active | n the ACC to av Career-Leader in | verage at least 1 Rebounds (1,39 | 15 points and 1 95) and double | nine rebounds last yr |
| T | 1 h | 195 | | - AR 15.6 | | 2.0 | .583 | .154 | | 29.6 | 1 of 4 active pla 1st BU Player with The first person | h 5 dbl-dbls in 1s | t 7 games at Bay | lor since Terry | |
| 2024-25 | | | CAR *- (Includ | 15.2 des Ak. St | 10.9 <i>t. 2020-22</i> LAS | | .577 ni 2022-24 E at UCO | | .729 | 28.9 | | CAR <u>EER H</u> IG | HS (*-at <u>Mi</u> am | i, **·a <u>t Ar</u> k. \$ | St.) |
| 5-3 | | | | PTS 14 | | | STL 1 | BLK | MIN 31:08 | | PTS 35** | REB 26** | AST 4* | STL 5** | BLK 6** |
| BIG 12 0-0 | | | Jo | osh | - | | /una | | | | | | | | Asaba, Nigeria |
| AP 15th | 47 | 10.6 | SEA | PTS 5.5 | REB 6.0 | BLK 0.3 | FG% .750 | 3FG% _ | FT% .636 | MIN 22.5 | • Put on 25 pound | s since last sea | | io played at th | e NBA Global Academy |
| COACHES | | | B12 CAR | _ 4.7 | 3.7 | _ 0.3 | | _ .000 | 643 | _ 15.3 | Appeared in 45- Three games sci | oring in dbl-figur | | • | |
| 16th | | The second secon | 1) | | IAS. | T GAME | E at UCO | INN | | | | | CAREER HIGH | S | A Global Academy in 2019 |
| 30th | | | | PTS 2 | | | | BLK | MIN 22:13 | | PTS 11 | REB 14 | AST 2 | STL 3 | BLK 3 |
| AE 9 ilion | | | Da | avio | dsor | | ubba | ard | | | | | | | Charlotte, N.C. |
| GAME 9 r Pavilion | 94 | 60 | SEA | PTS 1.0 | REB 0.8 | BLK 0.3 | FG% .500 | 3FG% .000 | FT% | MIN 2.3 | Helped the Tigers | to a 31-3 record | and a berth in the | Division III Nati | l Hampden-Sydney College ional title game last season |
| JR oster | | | B12 BU CA CAR | – A R 1.0 12.4 | 0.8 7.1 | - 0.3 0.3 | .500 .501 | 000 .349 | - - .751 | 2.3 25.4 | 2023-24 NABC D3Hoops.com | | | | All-American by |
| aylq 3) / F | | | | des Hampo | den-Sydney | / 2020-24 | 4) | | | 23.4 | • 21 career doub | CAREER HI | GHS (* - at Han | npden-Sydne | |
| 6 B/ Геха: | | | | PTS 2 | REB 0 | AST 0 | | BLK O | MIN 1:50 | | PTS 31* | REB 16* | AST 4* | STL 4* | BLK 4* |
| 15/1 aco, ⁷ | | | Μ | ari | no D | Jub | ravi | icic | (Due-BR | A-vuh-chich) | | F • 6 | 10 • 228 | 3 • Fr. • | Split, Croatia |
| No. I (Wa | 99 | | SEA | PTS 1.3 | REB 1.0 | BLK 0.0 | FG% 1.000 | 3FG% _ | FT% .750 | MIN 2.6 | Freshman Forward Played in the Fl | | | o in 2022, ave | raging 6.7 points and |
| ACU vs. No. 15/16 BAYLOR GAME 9 Dec. 9, 2024 (Waco, Texas) / Foster Pavilion | LL | 14 P | B12 Car | _ 1.3 | _ 1.0 | _ 0.0 | _ 1.000 | _ _ | _ .750 | _ 2.6 | - | | | nt, eight-rebou | nd performance against |
| AC c. 9, | | Y | | | LAST G | AMF vs | NFW O | RIFANS | | | North Macedonia | (| CAREER HIGHS | 5 | |
| De | | | | PTS 2 | REB 1 | AST | | BLK | MIN 1:50 | | PTS 3 | REB 2 | AST | STL | BLK |
| | | | Or | mar | Ad | euh | دام | | C how | Luh) | | C • C / | 205 • 1 | | ouston, Texas |
| | | | | | | ugu | Ula | (Ah-DE | .a-now | run | | u • 0-4 | 205 - 1 | חרו. 🛡 חו | |
| | OF | 60 | SEA | PTS 2.5 | REB 0.5 | AST 0.3 | | 3FG% | FT% 1.000 | MIN 2.3 | • Redshirt Freshm • Averaged 24.6 p | an from Housto | n, who started l | his career as a | walk-on |
| | 25 | (25) | SEA B12 CAR | | REB | AST | FG% | 3FG% .500 — | FT% | MIN | Redshirt Freshm Averaged 24.6 p Eclipsed the 30-p | an from Housto ioints per game bint mark eight ti | n, who started I as a senior at N mes, including a s | his career as a Nontverde Aca season-high 38 | walk-on |
| Sá | 25 | | B12 | 2.5 — 2.5 | REB 0.5 — 0.5 | AST 0.3 - 0.3 | FG% .571 _ .571 | 3FG% .500 .500 | FT% 1.000 — 1.000 | MIN 2.3 — | Redshirt Freshm Averaged 24.6 p Eclipsed the 30-p | an from Housto ioints per game bint mark eight ti c Center for Bas s named the tou | n, who started l as a senior at N mes, including a s ketball Developi | his career as a Montverde Aca season-high 38 ment to the 20 t valuable play | walk-on demy against Palm Beach Prep 121-22 SIAA champion- |
| tes | 25 | | B12 | 2.5 - 2.5 PTS | REB 0.5 — | AST 0.3 - 0.3 ME vs. AST | FG% .571 .571 .571 NEW OF STL | 3FG% .500 .500 .500 | FT% 1.000 1.000 MIN | MIN 2.3 — | Redshirt Freshm Averaged 24.6 p Eclipsed the 30-p Led Montverde's | an from Housto ioints per game bint mark eight ti c Center for Bas s named the tou | n, who started I as a senior at N mes, including a s ketball Developi irnament's most | his career as a Montverde Aca season-high 38 ment to the 20 t valuable play | walk-on demy against Palm Beach Prep 121-22 SIAA champion- |
| lotes | 25 | | B12 CAR | 2.5 - 2.5 PTS 0 | REB 0.5 0.5 LAST GA REB 1 | AST 0.3 - 0.3 ME vs. AST 1 | FG% .571 .571 NEW OF STL O | 3FG% .500 .500 .500 RLEANS BLK 0 | FT% 1.000 - 1.000 MIN 1:50 | MIN 2.3 - 2.3 | Redshirt Freshm Averaged 24.6 p Eclipsed the 30-p Led Montverde's ship, where he wa PTS | an from Housto ioints per game bint mark eight ti c Center for Bas s named the tou REB 2 | n, who started I as a senior at N mes, including a s ketball Developi irnament's most CAREER HIGH AST 1 | his career as a Montverde Aca season-high 38 ment to the 20 t valuable play S STL — | walk-on demy against Palm Beach Prep 121-22 SIAA champion- er BLK |
| | 25 | | B12 CAR | 2.5 - 2.5 PTS 0 PTS | REB 0.5 - 0.5 LAST GA REB 1 N CC REB | AST 0.3 0.3 ME vs. AST 1 IEST BLK | FG% .571 .571 NEW OF STL 0 tine FG% | 3FG% .500 .500 RLEANS BLK 0 (Cell-L 3FG% | FT% 1.000 - 1.000 MIN 1:50 ESS-st FT% | MIN 2.3 - 2.3 een) MIN | Redshirt Freshm Averaged 24.6 p Eclipsed the 30-p Led Montverde's ship, where he wa PTS | an from Housto ioints per game bint mark eight ti center for Bas s named the tou REB 2 <u>F • (</u> fer from Cal, wh | n, who started I as a senior at N mes, including a s ketball Develops irrnament's most CAREER HIGH AST 1 6-7 • 216 here he earned a | his career as a Aontverde Aca season-high 38 ment to the 20 t valuable play S STL | walk-on demy against Palm Beach Prep 121-22 SIAA champion- er BLK — Ajax, Ontario |
| | 25 32 | | B12 CAR Ja SEA B12 | 2.5 – 2.5 PTS 0 PTS 7.8 – | REB 0.5 0.5 LAST GA REB 1 CC REB 2.1 | AST 0.3 0.3 ME vs. AST 1 I BLK 0.5 | FG% .571 .571 NEW OF STL 0 tine FG% .385 - | 3FG% .500 .500 RLEANS BLK 0 (Cell-1 3FG% .390 | FT% 1.000 1.000 MIN 1:50 ESS-st FT% 1.000 | MIN 2.3 - 2.3 een) MIN 23.7 - | Redshirt Freshm Averaged 24.6 p Eclipsed the 30-p Led Montverde's ship, where he wa PTS 6 Graduate Trans Averging 8.8 po Shot 44% from 3 | an from Housto ioints per game jint mark eight ti Center for Bas s named the tou REB 2 F • (fer from Cal, wh ints per game o -pt range last yea | n, who started I as a senior at N mes, including a s kethall Develop urnament's most CAREER HIGH AST 1 6-7 • 216 here he earned a ver his last five ar at Cal, which le | his career as a Aontverde Aca season-high 38 ment to the 2C t valuable play S STL | walk-on demy against Palm Beach Prep 121-22 SIAA champion- er BLK |
| | 25 32 | | B12 CAR Ja SEA B12 BUCAR CAR* | 2.5 2.5 PTS 0 PTS 7.8 7.8 | REB 0.5 0.5 LAST GA REB 1 CCC REB 2.1 - 2.1 2.7 | AST 0.3 0.3 ME vs. AST 1 IEST BLK | FG% .571 .571 NEW OF STL 0 tine FG% | 3FG% .500 .500 RLEANS BLK 0 (Cell-L 3FG% | FT% 1.000 - 1.000 MIN 1:50 ESS-st FT% | MIN 2.3 - 2.3 een) MIN 23.7 | Redshirt Freshm Averaged 24.6 p Eclipsed the 30-p Led Montverde's ship, where he wa PTS 6 G Graduate Trans Averging 8.8 po Shot 44% from 3 Missed the entii | an from Housto ioints per game int mark eight ti Center for Bas s named the tou REB 2 F • (fer from Cal, wh ints per game o •pt range last yea erty of the 2022 and Lutheran, th | n, who started I as a senior at N mes, including a s ketball Develop urnament's most CAREER HIGH AST 1 6-7 • 216 were he earned a ver his last five rr at Cal, which le 2-23 season wit e same high scho | his career as a Aontverde Aca season-high 38 ment to the 2C t valuable play S STL | walk-on demy against Palm Beach Prep 121-22 SIAA champion- er BLK |
| | 25 32 | | B12 CAR Ja SEA B12 BUCAR CAR* | 2.5 - 2.5 PTS 0 PTS 7.8 - 7.8 - 7.8 6.7 des Cal 20 PTS | REB 0.5 - 0.5 LAST GA REB 2.1 - 2.1 2.7 2.1 2.7 2.020-24 LAS REB | AST 0.3 | FG% .571 .571 NEW OF STL 0 FG% .385 .425 E at UCO STL | 3FG% .500 .500 RLEANS BLK 0 (Cell-1 3FG% .390 .390 .397 DNN BLK | FT% 1.000 1.000 MIN 1:50 ESS-st FT% 1.000 1.000 .779 MIN | MIN 2.3 - 2.3 eeen) MIN 23.7 - 23.7 | Redshirt Freshm Averaged 24.6 g Eclipsed the 30-p Led Montverde's ship, where he wa PTS 6 Graduate Trans Averging 8.8 po Shot 44% from 3 Missed the enti Attended Long Is PTS | an from Housto ioints per game int mark eight ti center for Bas s named the tou REB 2 F • (fer from Cal, wh ints per game o -pt range last yea trity of the 2022 and Lutheran, th CAR REB | n, who started I as a senior at N mes, including a s ketball Developp Irrnament's most CAREER HIGH AST 1 6-7 • 216 here he earned a ver his last five ir at Cal, which le 2:23 season wit e same high scho EER HIGHS (*- AST | his career as a Aontverde Aca season-high 38 ment to the 20 t valuable play S STL | walk-on demy against Palm Beach Prep 121-22 SIAA champion- er BLK |
| | 25 32 | | B12 CAR Ja SEA B12 BUCAR CAR* * (Include | 2.5 - 2.5 PTS 0 PTS 7.8 6.7 des Cal 20 PTS 0 PTS 0 | REB 0.5 - 0.5 LAST GA REB 2.1 - 2.1 2.7 2.1 2.7 020-24/ LAS REB 1 | AST 0.3 - 0.3 | FG% .571 .571 NEW OF STL 0 tine FG% .385 .385 .425 E at UCC STL 0 | 3FG% .500 .500 RLEANS BLK 0 (Cell-I 3FG% .390 .390 .397 DNN BLK 0 | FT% 1.000 - 1.000 MIN 1:50 ESS-si 1.000 - 1.000 .779 MIN 15:33 | MIN 2.3 - 2.3 een) MIN 23.7 - 23.7 22.4 | Redshirt Freshm Averaged 24.6 p Eclipsed the 30-p Led Montverde's ship, where he wa PTS 6 Graduate Trans Averging 8.8 po Shot 44% from 3 Missed the entit Attended Long Is PTS 21* | an from Housto ioints per game int mark eight ti Center for Bas s named the tou REB 2 F • (fer from Cal, wl ints per game o -pt range last yee rtry of the 2022 land Lutheran, th CAR REB 9* | n, who started I as a senior at N mes, including a s ketball Develops irrnament's most CAREER HIGH AST 1 5-7 • 216 here he earned a ver his last five ir at Cal, which le 2-23 season wit e same high scho EER HIGHS (*- AST 4 * | his career as a Aontverde Aca season-high 38 ment to the 2C t valuable play S STL | walk-on demy against Palm Beach Prep 121-22 SIAA champion- er BLK |
| | 25 32 | | B12 CAR SEA B12 BUCAR CAR* * (Includ | 2.5 - 2.5 PTS 0 PTS 7.8 6.7 des Cal 20 PTS 0 PTS 0 | REB 0.5 - 0.5 LAST GA REB 2.1 - 2.1 2.7 2.1 2.7 2.020-24 LAS REB | AST 0.3 - 0.3 | FG% .571 - .571 NEW OF STL 0 FG% .385 - .385 .425 E at UCO STL 0 Ga (* | 3FG% .500 .500 RLEANS BLK 0 (Cell-I 3FG% .390 .390 .397 DNN BLK 0 | FT% 1.000 - 1.000 MIN 1:50 ESS-si 1.000 - 1.000 .779 MIN 15:33 | MIN 2.3 - 2.3 een) MIN 23.7 - 23.7 22.4 | Redshirt Freshm Averaged 24.6 p Eclipsed the 30-p Led Montverde's ship, where he wa PTS 6 Graduate Trans Averging 8.8 po Shot 44% from 3 Missed the entit Attended Long Is PTS 21* F ● Suffered a torn A | an from Housto ioints per game int mark eight ti Center for Bas s named the tou REB 2 F • (fer from Cal, wl ints per game o -pt range last yee rtry of the 2022 land Lutheran, th CAR REB 9* 6-7 • 21 CL during practic | n, who started I as a senior at N mes, including a s ketball Develops irrnament's most CAREER HIGH AST 1 6-7 • 216 here he earned a ver his last five ir at Cal, which le 2-23 season wit e same high scho EER HIGHS (*- AST 4* 7 • RFr. e in the summer | his career as a fontverde Aca season-high 38 ment to the 2C t valuable play S STL | walk-on demy against Palm Beach Prep 121-22 SIAA champion- er BLK |
| | 25 32 1 | | B12 CAR SEA B12 BUCAR CAR* *-(Includ SEA B12 | 2.5 2.5 PTS 0 PTS 7.8 6.7 des Cal 20 PTS PTS PTS PTS PTS PTS PTS PTS | REB 0.5 - 0.5 LAST GA REB 1 CCC REB 2.1 - 2.1 2.7 020-24/ LAS REB 1 S Nd | AST 0.3 0.3 ME vs. AST 1 1 1 1 1 1 1 1 1 1 1 1 1 | FG% .571 - .571 NEW OF STL 0 FG% .385 - .385 .425 E at UCO STL 0 Ga (* | 3FG% .500 .500 RLEANS BLK 0 (Cell-1 3FG% .390 .397 .390 .397 NN BLK 0 YAWN: | FT% 1.000 1.000 MIN 1:50 ESS-st FT% 1.000 .779 MIN 15:33 SS JOH | MIN 2.3 - 2.3 een) MIN 23.7 - 23.7 22.4 N·go) | Redshirt Freshm Averaged 24.6 j Eclipsed the 30-p Led Montverde's ship, where he wa PTS 6 Graduate Trans Averging 8.8 po Shot 44% from 3 Missed the enti Attended Long Is PTS 21* F Suffered a torn A Played his freshm points, 8.3 rebound | an from Housto ioints per game int mark eight ti is center for Bas is named the tou REB 2 F • (fer from Cal, wh ints per game o -pt range last yea retry of the 2022 and Lutheran, th CAR REB 9* 6-7 • 21 CL during practic an season at Ne s and 1.2 blocks | n, who started I as a senior at N mes, including a s ketball Developy irrnament's most CAREER HIGH AST 1 6-7 • 216 here he earned a ver his last five ir at Ca, which le e same high scho EER HIGHS (*- AST 4* 7 • RFr. e in the summer the summer the summer the summer the summer | his career as a Antverde Aca season-high 38 ment to the 2C t valuable play S STL - S • Gr. • 1 degree in lega games wd all players wi h a knee injury ol as freshman at Cal) STL 5* • Yaoun of '23 and miss y Institute, whe | walk-on demy against Palm Beach Prep 121-22 SIAA champion- er BLK |
| roadcast Notes | 25 32 41 | | B12 CAR SEA B12 BUCAR CAR* *-(Inclua SEA | 2.5 2.5 PTS 0 PTS 7.8 6.7 des Cal 20 PTS PTS PTS PTS PTS PTS PTS PTS | REB 0.5 - 0.5 LAST GA REB 1 CCC REB 2.1 - 2.1 2.7 020-24/ LAS REB 1 S Nd | AST 0.3 0.3 ME vs. AST 1 1 1 1 1 1 1 1 1 1 1 1 1 | FG% .571 - .571 NEW OF STL 0 FG% .385 - .385 .425 E at UCO STL 0 Ga (* | 3FG% .500 .500 RLEANS BLK 0 (Cell-1 3FG% .390 .397 .390 .397 NN BLK 0 YAWN: | FT% 1.000 1.000 MIN 1:50 ESS-st FT% 1.000 .779 MIN 15:33 SS JOH | MIN 2.3 - 2.3 een) MIN 23.7 - 23.7 22.4 N·go) | Redshirt Freshm Averaged 24.6 p Eclipsed the 30-p Led Montverde's ship, where he wa PTS 6 Graduate Trans Averging 8.8 po Shot 44% from 3 Missed the entit Attended Long Is PTS 21* F • Suffered a torn A Played his freshm points, 8.3 rebound Cousin of Philad Cousin of Philad | an from Housto ioints per game int mark eight ti Center for Bas s named the tou REB 2 F • (fer from Cal, wl ints per game o -pt range last yee rtry of the 2022 land Lutheran, th CAR REB 9* 6-7 • 21 CL during practic ian season at Nes s and 1.2 blocks s and 1.2 blocks | n, who started I as a senior at N mes, including a s ketball Develops irrnament's most CAREER HIGH AST 1 6-7 • 216 here he earned a ver his last five ir at Cal, which le 2-23 season with e same high scho EER HIGHS (*- AST 4* 7 • RFr. e in the summer w Mexico Militar in 260 games for ir Joel Embiid st, he also made | his career as a fontverde Aca season-high 38 ment to the 2C t valuable play S STL | walk-on demy against Palm Beach Prep 121-22 SIAA champion- er BLK |
| | 25 32 41 | | B12 CAR SEA B12 BUCAR CAR* *-(Includ SEA B12 | 2.5 | REB 0.5 - 0.5 LAST GA REB 1 2.1 2.1 2.7 020-24 LAS REB 1 S Nd REB - - - | AST 0.3 | FG% 571 | 3FG% 500 | FT% 1.000 1.000 MIN 1:50 ESS-sti FT% 1.000 .779 MIN 15:33 SS JOH FT% - - - | MIN 2.3 - 2.3 een) MIN 23.7 - 23.7 22.4 N·go) | Redshirt Freshm Averaged 24.6 [Eclipsed the 30-p Led Montverde': ship, where he wa PTS 6 Graduate Trans Averging 8.8 po Shot 44% from 3 Missed the entii Attended Long Is PTS 21* F E Suffered a torn A Played his freshm points, 8.3 rebound Cousin of Philad | an from Housto ioints per game int mark eight ti Center for Bas s named the tou REB 2 F • (fer from Cal, wh ints per game o -pt range last yea rty of the 2022 land Lutheran, th CAR REB 9* 6-7 • 21 CL during practic ian season at Ne s and 1.2 blocks elphia 76ers sta | n, who started I as a senior at N mes, including a s ketball Develops irrnament's most CAREER HIGH AST 1 6-7 • 216 here he earned a ver his last five ir at Cal, which le 2-23 season with e same high scho EER HIGHS (*- AST 4* 7 • RFr. e in the summer w Mexico Militar in 260 games for ir Joel Embiid st, he also made | his career as a Antverde Aca season-high 38 ment to the 2C t valuable play S STL - - - - - - - - - - - - - | walk-on demy against Palm Beach Prep 121-22 SIAA champion- er BLK |
| | 25 32 41 | | B12 CAR SEA B12 BUCAR CAR* *-(Includ SEA B12 | 2.5 2.5 PTS 0 PTS 7.8 6.7 des Cal 20 PTS PTS PTS PTS PTS PTS PTS PTS | REB 0.5 - 0.5 LAST GA REB 1 D CCC REB 2.1 - 2.1 - 2.7 020-24/ LAS REB 1 S NCC REB 1 - - - | AST 0.3 - 0.3 ME vs. AST 1 ICS1 BLK 0.5 0.5 0.2 T GAME AST 2 JON BLK - - - | FG% .571 .571 NEW OF STL 0 tine FG% .385 .425 E at UCO STL 0 FG% - - | 3FG% .500 .500 RLEANS BLK 0 .390 .390 .397 .397 .397 .390 .397 .397 .397 .397 .397 .397 .397 .397 | FT% 1.000 1.000 MIN 1:50 ESS-st FT% 1.000 .779 MIN 15:33 SS JOH | MIN 2.3 - 2.3 een) MIN 23.7 - 23.7 22.4 N·go) | Redshirt Freshm Averaged 24.6 j Eclipsed the 30-p Led Montverde's ship, where he wa PTS 6 Graduate Trans Averging 8.8 po Shot 44% from 3 Missed the enti Attended Long Is PTS 21* F E Suffered a torn A Played his freshm points, 8.3 rebound Cousin of Philad In just under 11 r Played in the FIB | an from Housto ioints per game int mark eight ti center for Bas s named the tou REB 2 F • (fer from Cal, wh ints per game o -pt range last yea errty of the 2022 and Lutheran, th CAB REB 9* 6-7 • 21 CL during practic ian season at Ne s and 1.2 blocks elphia 76ers sta inutes per conte A Africa Champio | n, who started I as a senior at N mes, including a s ketball Develop irrnament's most CAREER HIGH AST 1 6-7 • 216 here he earned a ver his last five ir at Cal, which le 2-23 season wit e same high scho EER HIGHS (*- AST 4* 7 • RFr. e in the summer in 26 games for i ar Joel Embild st, he also made cAREER HIGHS | his career as a Anotverde Aca season-high 38 ment to the 20 t valuable play S STL | walk-on demy against Palm Beach Prep 121-22 SIAA champion- er BLK |
| | 25 32 41 | | B12 CAR SEA B12 BUCAR CAR* *-(Includ SEA B12 | 2.5 | REB 0.5 - 0.5 LAST GA REB 1 2.1 2.1 2.7 020-24 LAS REB 1 S Nd REB - - - | AST 0.3 | FG% 571 | 3FG% 500 | FT% 1.000 1.000 MIN 1:50 ESS-sti FT% 1.000 .779 MIN 15:33 SS JOH FT% - - - | MIN 2.3 - 2.3 een) MIN 23.7 - 23.7 22.4 N·go) | Redshirt Freshm Averaged 24.6 j Eclipsed the 30-p Led Montverde's ship, where he wa PTS 6 Graduate Trans Averging 8.8 po Shot 44% from 3 Missed the enti Attended Long Is PTS 21* F E Suffered a torn A Played his freshm points, 8.3 rebound Cousin of Philad In just under 11 r Played in the FIB | an from Housto ioints per game int mark eight ti center for Bas s named the tou REB 2 F • (fer from Cal, wh ints per game o -pt range last yea errty of the 2022 and Lutheran, th CAB REB 9* 6-7 • 21 CL during practic ian season at Ne s and 1.2 blocks elphia 76ers sta inutes per conte A Africa Champio | n, who started I as a senior at N mes, including a s ketball Develop irrnament's most CAREER HIGH AST 1 6-7 • 216 here he earned a ver his last five ir at Cal, which le 2-23 season wit e same high scho EER HIGHS (*- AST 4* 7 • RFr. e in the summer in 26 games for i ar Joel Embild st, he also made cAREER HIGHS | his career as a Anotverde Aca season-high 38 ment to the 20 t valuable play S STL | walk-on demy against Palm Beach Prep 121-22 SIAA champion- er BLK |
| | 253241 | | B12 CAR SEA B12 BUCAR CAR* *-(Includ SEA B12 | 2.5 | REB 0.5 - 0.5 LAST GA REB 1 2.1 2.1 2.7 020-24 LAS REB 1 S Nd REB - - - | AST 0.3 | FG% 571 | 3FG% 500 | FT% 1.000 1.000 MIN 1:50 ESS-sti FT% 1.000 .779 MIN 15:33 SS JOH FT% - - - | MIN 2.3 - 2.3 een) MIN 23.7 - 23.7 22.4 N·go) | Redshirt Freshm Averaged 24.6 j Eclipsed the 30-p Led Montverde's ship, where he wa PTS 6 Graduate Trans Averging 8.8 po Shot 44% from 3 Missed the enti Attended Long Is PTS 21* F E Suffered a torn A Played his freshm points, 8.3 rebound Cousin of Philad In just under 11 r Played in the FIB | an from Housto ioints per game int mark eight ti center for Bas s named the tou REB 2 F • (fer from Cal, wh ints per game o -pt range last yea errty of the 2022 and Lutheran, th CAB REB 9* 6-7 • 21 CL during practic ian season at Ne s and 1.2 blocks elphia 76ers sta inutes per conte A Africa Champio | n, who started I as a senior at N mes, including a s ketball Develop irrnament's most CAREER HIGH AST 1 6-7 • 216 here he earned a ver his last five ir at Cal, which le 2-23 season wit e same high scho EER HIGHS (*- AST 4* 7 • RFr. e in the summer in 26 games for i ar Joel Embild st, he also made cAREER HIGHS | his career as a Anotverde Aca season-high 38 ment to the 20 t valuable play S STL | walk-on demy against Palm Beach Prep 121-22 SIAA champion- er BLK |
| | 2532415 | | B12 CAR SEA B12 BUCAR CAR* *-(Includ SEA B12 | 2.5 | REB 0.5 - 0.5 LAST GA REB 1 2.1 2.1 2.7 020-24 LAS REB 1 S Nd REB - - - | AST 0.3 | FG% 571 | 3FG% 500 | FT% 1.000 1.000 MIN 1:50 ESS-sti FT% 1.000 .779 MIN 15:33 SS JOH FT% - - - | MIN 2.3 - 2.3 een) MIN 23.7 - 23.7 22.4 N·go) | Redshirt Freshm Averaged 24.6 j Eclipsed the 30-p Led Montverde's ship, where he wa PTS 6 Graduate Trans Averging 8.8 po Shot 44% from 3 Missed the enti Attended Long Is PTS 21* F E Suffered a torn A Played his freshm points, 8.3 rebound Cousin of Philad In just under 11 r Played in the FIB | an from Housto ioints per game int mark eight ti center for Bas s named the tou REB 2 F • (fer from Cal, wh ints per game o -pt range last yea errty of the 2022 and Lutheran, th CAB REB 9* 6-7 • 21 CL during practic ian season at Ne s and 1.2 blocks elphia 76ers sta inutes per conte A Africa Champio | n, who started I as a senior at N mes, including a s ketball Develop irrnament's most CAREER HIGH AST 1 6-7 • 216 here he earned a ver his last five ir at Cal, which le 2-23 season wit e same high scho EER HIGHS (*- AST 4* 7 • RFr. e in the summer in 26 games for i ar Joel Embild st, he also made cAREER HIGHS | his career as a Anotverde Aca season-high 38 ment to the 20 t valuable play S STL | walk-on demy against Palm Beach Prep 121-22 SIAA champion- er BLK |
| Broadcast N | 25 32 41 | | B12 CAR SEA B12 BUCAR CAR* *-(Includ SEA B12 | 2.5 | REB 0.5 0.5 1 1 1 1 1 1 1 1 1 1 1 1 1 | AST 0.3 0.3 0.3 ME vs. AST 1 1 1 1 1 1 1 1 1 1 1 1 1 | FG% 571 571 NEW OF STL 0 FG% 385 .425 E at UCCO STL 0 Gga (° FG% - - - - - - - | 3FG% .500 | FT% 1.000 - 1.000 MIN 1:50 ESS-sti FT% 1.000 | MIN 2.3 - 2.3 een) MIN 23.7 23.7 23.7 22.4 (N-go) MIN - - - - - - Ty | Redshirt Freshm Averaged 24.6 j Eclipsed the 30-p Led Montverde's ship, where he was PTS 6 • Graduate Trans Averging 8.8 po Shot 44% from 3 Missed the entii Attended Long Is PTS 21* F • Suffered a torn A Played his freshm points, 8.3 rebound Cousin of Philad In just under 11 r Played in the FIB. PTS | an from Housto ioints per game int mark eight ti ic center for Bas is named the tou REB 2 F • (fer from Cal, wh ints per game o -pt range last yea crity of the 2022 fand Lutheran, th CAR REB 9* 6-7 • 211 CL during practic ans season at Ne is an eason at Ne is an an 1.2 blocks elphia 76ers st. thritus per conte REB | n, who started I as a senior at M mes, including a s ketball Develop Irrnament's most CAREER HIGH AST 1 6-7 • 2116 mere he earned a ver his last five ir at Cal, which le er at Cal, which le er at Cal, which le e asame high scho EER HIGHS (*- AST 4* 7 • RFr. e in the summer as Clubs Road to CAREER HIGHS AST | his career as a Aontverde Aca season-high 38 ment to the 20 t valuable play S STL | walk-on demy against Palm Beach Prep)21-22 SIAA champion- er BLK — Ajax, Ontario al studies th at least 100 attempts teammate, VJ Edgecombe BLK 2 de, Cameroon re he averaged 13.5 point attempts (.417%) BLK — District (.417%) BLK — District (.417%) BLK — |
| Broadcast N | Nuness | Carter | B12 CAR SEA B12 BUCAR CAR* *-(Includ SEA B12 CAR | 2.5 2.5 PTS 0 PTS 7.8 7.8 7.8 7.8 7.8 7.8 7.8 6.7 7.8 PTS 0 PTS 0 | REB 0.5 0.5 1 1 1 1 1 1 1 1 1 1 1 1 1 | AST 0.3 0.3 0.3 ME vs. AST 1 1 1 1 1 1 1 1 1 1 1 1 1 | FG% .571 571 NEW OF STL 0 FG% 385 | 3FG% .500 | FT% 1.000 - 1.000 MIN 1:50 ESS-st 1.000 - 779 MIN 15:33 SS JOH FT% - - MIN - MIN - - MIN - - - - - - - - - - - - - | MIN 2.3 - 2.3 een) MIN 23.7 23.7 23.7 22.4 N.go) MIN - - - - | Redshirt Freshm Averaged 24.6 j Eclipsed the 30-p Led Montverde's ship, where he wa PTS 6 Graduate Trans Averging 8.8 po Shot 44% from 3 Missed the enti Attended Long Is PTS 21* F • Suffered a torn A Played his freshm points, 8.3 rebound Cousin of Philad In just under 11 r Played in the FIB. PTS _ _ J J J J J J J J J J J J J J J J J J Suff | an from Housto ioints per game int mark eight ti ic center for Bas is named the tou REB 2 F • (fer from Cal, wh ints per game o -pt range last yea crity of the 2022 fand Lutheran, th CAR REB 9* 6-7 • 211 CL during practic ans season at Ne is an eason at Ne is an an 1.2 blocks elphia 76ers st. thritus per conte REB | n, who started I as a senior at N mes, including a s ketball Develop irrnament's most CAREER HIGH AST 1 6-7 • 216 mere he earned a ver his last five rr at Cal, which le earne high scho EER HIGHS (*- AST 4* 7 • RFr. e in the summer in 26 games for 1 ar Joel Embild st, he also made ins Clubs Road to SAREER HIGHS AST - C Gabe wbrey | his career as a Aontverde Aca season-high 38 ment to the 20 t valuable play S STL | walk-on demy against Palm Beach Prep 121-22 SIAA champion- er BLK — Ajax, Ontario al studies th at least 100 attempts teammate, VJ Edgecombe BLK 2 de, Cameroon re he averaged 13.5 point attempts (.417%) BLK — Dave Snyder |