

## SAM HOUSTON MEN'S BASK

MBB CONTACT: Cody Stark // 0: 936-294-2692 // C: 979-229-3722 // Email: cstark@shsu.edu

5 CONFERENCE CHAMPIONSHIPS | 6 CONFERENCE PLAYERS OF THE YEAR | 74 SLC ALL-CONFERENCE SELECTIONS | 2 NCAA TOURNAMENT APPEARANCES | 2 NIT APPEARANCES

#### **SAM HOUSTON - AT - BAYLOR** (1-1) (1-1)



	2024-25 STAT COMPARISON	
83.0	POINTS PER GAME	67.5
45.0	FG%	41.7
47.1	3FG%	22.2
70.8	FT%	67.6
36.5	<b>REBOUNDS PG</b>	32.0
17.5	ASSISTS PG	11.5
4.0	BLOCKS PG	2.5
7.5	STEALS PG	7.0
76.5	SCORING DEFENSE	84.0
50.0	FG% DEFENSE	49.6
41.2	<b>3FG% DEFENSE</b>	35.3
+2.0	<b>REBOUND MARGIN</b>	-9.5
1.2	ASST/TO RATIO	1.2

	<b>GAME INFORM</b>	MATION		
DATE:	Tuesday, Nov. 12			
TIME:	7 p.m.			
LOCATION:	Waco	Waco		
VENUE:	Foster Pavilion			
SERIES:	The Bearkats are 2-7 against Baylor			
LAST MEETING:	The Kats lost to the Bears 84-6 on Dec. 4, 2017			
BROADCAST:	ESPN+			
LIVE STATS:	gobearkats.com			
FOLLOW:	@BearkatsMBB	GoBearkats.com		
	- <b></b>	<b>1</b>		

#### WHAT TO CALL US

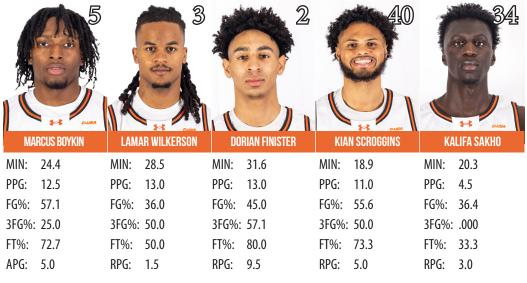
#### SAM HOUSTON

Although traditionally referred to as Sam Houston State, we ask that all media entities refer to our athletics teams as just **Sam Houston**. Please only use Sam Houston State University when referring to the University itself.

Please DO NOT use references such as Sam Houston St., Sam Hou St. or any other variations. Our teams, both male and female, are the Bearkats or just the Kats. Please do NOT capitalize the K unless using only Kats.

## SAM HOUSTON

#### PREVIOUS GAME STARTERS



2024-25 SCHEDULE				
NOVE	MBER			
4	at Nevada	L, 91-74		
9	at Tarleton	W, 91-62		
12	at Baylor	7 p.m.		
17	at Lamar	4 p.m.		
21	TRINITY	6:30 p.m.		
27	vs Appalachian State#	3 p.m.		
29	at UNCW!	3 p.m.		
30	vs Colgate!	11 a.m.		
DECEN	ABER			
3	at Indiana	6:30 p.m.		
7	<b>TEXAS SOUTHERN</b>	4:30 p.m.		
16	ST. THOMAS	6:30 p.m.		
21	at Pitt	12 p.m.		
28	DALLAS	2:30 p.m.		
JANUA	NRY			
2	at NM State*	TBD		
4	at UTEP*	TBD		
9	LIBERTY*	6:30 p.m.		
11	FIU*	2:30 p.m.		
16	at Kennesaw State*	6 p.m.		
18	at Jax State*	4 p.m.		
23	MIDDLE TENNESSEE*	6:30 p.m.		
25	WKU*	2:30 p.m.		
<b>FEBRU</b>				
1	at Louisiana Tech*	3 p.m.		
6	at FIU*	TBD		
8	at Liberty*	6 p.m.		
13	JAX STATE*	6:30 p.m.		
15	<b>KENNESAW STATE*</b>	2:30 p.m.		
20	at WKU*	TBD		
22	at Middle Tennessee*	2 p.m.		
MARC				
1	LOUISIANA TECH*	2:30 p.m.		
6	UTEP*	6:30 p.m.		
8	NM STATE*	2:30 p.m.		
11-15	CUSA Championships	TBD		

All times are Central and subject to change BOLD - Home game at Johnson Coliseum

# - Live Oak Bank Holiday Classic at Wilmington, N.C.

\* - CUSA game



## **2024-25 BEARKAT ROSTER**



<b>NO.</b>	NAME	POS.	HT.	WT.	CL.	HOMETOWN/PEVIOUS SCHOOL
0	Brennen Burns	G	5-10	180	R-Sr.	Bethany, Okla. / Southeastern Oklahoma
1	CJ Beaumont	G	6-8	210	So.	West Palm Beach, Fla. / Palm Beach Prep
2	Dorian Finister	G	6-5	185	Jr.	G.W. Carver Collegiate Academy / Kansas State
3	Lamar Wilkerson	G	6-5	205	Sr.	Ashdown, Ark. / Ashdown HS / Three Rivers CC
5	Marcus Boykin	G	6-1	190	Sr.	Clinton, N.C. / Trinity Christian School / Barton College
6	Jaxson Ford	F	6-7	215	Fr.	Prosper, Texas / Link Academy
10	Damon Nicholas Jr	. G	6-4	195	Sr.	Duncanville, Texas / Duncanville HS
11	Wade Neyland	G	6-2	200	Fr.	Centerville, Texas / Centerville HS
12	Erik Taylor	G	6-1	180	Fr.	Orlando, Fla. / Edgewater HS / The Rock School
22	Jackson Rogers	G	6-3	205	Fr.	Murphy, Texas / Wylie HS
23	Cheikh Ndiaye	F	6-10		Fr.	Louga, Senegal / Riviera Prep / Prestige Sports Academy
25	Cameron Huefner	F	6-7	210	Sr.	Adelaide, Australia / St. Peter's College / Pittsburg State
34	Kalifa Sakho	F	6-11	230	Sr.	Rouen, France / South Plains College / Utah State
40	Kian Scroggins	F	6-7	235	Sr.	Raymore, Mo. / Raymore-Peculiar HS
57	Josiah Hammons	G	6-2	185	R-Sr.	Chicago / Curie HS / Truman College / Incarnate Word

Head Coach: Chris Mudge, 2nd season Assistant Coach: Justin Bailey, 4th season Assistant Coach: Anthony Fobb, 2nd season Assistant Coach: Brendan Foley, 2nd season Assistant Coach: Jake White, 2nd season Pronunciation Guide 2 Dorian Finister (like Minister with an F) 25 Cameron Huefner — Who-fner 40 Kian Scroggins — KEY-in 11 Neyland — Nay-land 34 Kalifa Sakho — Ka-lee-fa Sack-ho 23 Cheikh Ndiaye — Check (like check yes or no) N-Jia (like guy with a J) POS.

G

G

G

G

F

G

F

F

G

G

G

F

F

G

G

HT.

6-8

6-1

5-10

6-5

6-7

6-2

6-7

6-10

6-2

6-4

6-3

6-11

6-7

6-1

6-4

CL.

210

190

180

215

215

185

210

215

200

190

205

230

235

180

205

NAME

CJ Beaumont

Marcus Boykin

**Brennen Burns** 

**Dorian Finister** 

Josiah Hammons

**Cameron Huefner** 

**Cheikh Ndiaye** 

Wade Neyland

Jackson Rogers

**Kian Scroggins** 

Lamar Wilkerson

Kalifa Sakho

**Erik Taylor** 

Damon Nicholas Jr.

Jaxson Ford

<u>NO.</u>

1

5

0

2

6

57

25

23

11

10

22

34

40

12

3

BEARKAT TRANSFERS				
NO.	NAME	PREVIOUS SCHOOL		
0	Brennen Burns	Southeastern Oklahoma		
2	Dorian Finister	Kansas State		
57	Josiah Hammons	Incarnate Word		
34	Kalifa Sakho	Utah State		

#### **BEARKATS BY CLASS**

#### **SENIORS (8)** Marcus Boykin

**Brennen Burns** 

Josiah Hammons

**Cameron Huefner** 

Damon Nicholas Jr.

Kalifa Sakho

**HOMETOWN / HS / PEVIOUS SCHOOL** 

West Palm Beach, Fla./Palm Beach Prep

Trinity Christian School/Barton College

Bethany, Okla./Southeastern Oklahoma

New Orleans, La./Kansas State

Prosper, Texas/Link Academy Chicago, III./Curie HS/Incarnate Word

Adelaide, Australia/Pittsburg State

Louga, Senegal/ Prestige Academy

Duncanville, Texas/Duncanville HS

Raymore, Mo./Raymore-Peculiar HS

3

Lamar Wilkerson, Sr., G

Centerville, Texas/Centerville HS

Murphy, Texas/Wylie HS

Rouen, France/Utah State

Orlando, Fla./Edgewater HS

Ashdown, Ark./Three Rivers CC

**SOPHOMORES (1) CJ Beaumont** 

Jaxson Ford

**Kian Scroggins** Lamar Wilkerson JUNIORS (1) **Dorian Finister** 

## **FRESHMEN (5)**

Cheikh Ndiaye Wade Neyland **Jackson Rogers Erik Taylor** 



Brennen Burns, R-Sr., G



Wade Neyland, Fr., G



Josiah Hammons, Sr., G



Erik Taylor, Fr., G



Chris Mudge



**2024-25 ALPHABETICAL ROSTER** 

EXP.

So.

Sr.

R-Sr.

Jr.

Fr.

R-Sr.

Sr.

Fr.

Fr.

Sr.

Fr.

Sr.

Sr.

Fr.

Sr.

Dorian Finister, Jr., G





Justin Bailey







Anthony Fobb



Kalifa Sakho, Sr., F



Damon Nicholas, Sr., G



Kian Scroggins, Sr., F



Jake White

Jackson Rogers, Fr., G





**Brendan Foley** 

Cameron Huefner, Sr., F

M HOUSTO

Marcus Boykin, Sr., G



#### 2024-25 CUSA PRESEASON POLL

- Louisiana Tech (3)......87 1. Western Kentucky (2) ......85 2. 3. 4. Middle Tennessee (1) .....69 T5. Liberty (1) ......62 T5.
- 7.
- 8. Florida International ......17 T8.
- Kennesaw State.....17 T8.

First-place votes in parentheses as selected by head coaches.

#### **BEARKAT HONOR ROLL**

#### Lamar Wilkerson

-First team All-CUSA, 2023-24 -Preseason All-CUSA, 2024-25

#### **Cameron Huefner**

-Honorable mention All-CUSA, 2023-24

#### **CUSA STANDINGS**

Team	CUSA	Pct.	Overall	Pct.	Gms Back
Liberty	0-0	.000	2-0	1.000	
Louisiana Tech	0-0	.000	2-0	1.000	
Middle Tennessee	0-0	.000	2-0	1.000	
New Mexico State	0-0	.000	2-0	1.000	
Jacksonville State	0-0	.000	1-1	.500	
Kennesaw State	0-0	.000	1-1	.500	
Sam Houston	0-0	.000	1-1	.500	
UTEP	0-0	.000	1-1	.500	
Florida International	0-0	.000	0-2	.000	
Western Kentucky	0-0	.000	0-2	.000	

#### **BEARKAT BYTES**

#### SAM HOUSTON GETS FIRST WIN OF SEASON

Sam Houston looked like a different team on the court at Wisdom Gym in Stephenville on Saturday night. The Bearkats punished Tarleton 91-62 to pick up their first win of the season. Junior Dorian Finister and senior Lamar Wilkerson led Sam Houston with 15 points each as four players scored in double figures including Kian Scroggins with 14 and Cameron Huefner chipped in 11.

The Bearkats started off sluggish again in the opening half much like the season opening 91-75 loss at Nevada on Monday that saw the Wolfpack jump out to a 15-2 lead. But this time, Sam Houston didn't let the deficit get that large. Backup point guard Brennen Burns, who scored seven, went on a 4-0 run with a jumper and a pair of free throws as the Bearkats came back to tie the game at 10. Guard Josiah Hammons later converted a three-point play to give Sam Houston its first lead at 13-12 midway through the first.

Scroggins in the meantime was putting together a career first half. He scored 11 points off the bench to lead the Bearkats on a run to grab a 47-34 lead at the break as Marcus Boykin and Burns also scored down the stretch.

The game started to get out of hand in a hurray in the second half as Sam Houston got off to a blistering pace, guickly extending the lead to 20 at 59-39 when Lamar Wilkerson lobbed an alley-oop to Kalifa Sakho for a two-hand dunk. Wilkerson and Dorian Finister hit back-to-back 3s and just like that it was a runaway with 11 of the 12 players who saw action getting in on the scoring.

#### LAST MEETING WITH THE BEARS

The No. 22 Baylor Bears went wire-to-wire, handing Sam Houston an 84-56 loss at the Ferrell Center in Waco on Dec. 4, 2017. Christopher Galbreath Jr. turned in his third straight double-double with 24 points and 10 rebounds for the Bearkats (5-4), but no other player was able to get into double figures against a Baylor (6-2) defense that held Sam Houston to just 34.9 shooting for the night. The Kats trailed by as much as 23 in the first half before an 8-0 run in the final minute made it just a 15-point game at the half; however, the Bears hit more than half their shots in the second half and nailed a dozen free throws while never leading by less than 13 the rest of the way.

#### **2 DECADES AND COUNTING**

It has been more than 20 years since Sam Houston last defeated Baylor on the court. The Bearkats won two straight meetings, their only two wins in the nine-game series with both in Waco, 82-79 on Nov. 24, 1995 and four seasons later 81-64 on Dec. 7, 1999.

#### **KATS VS POWER 4 OPPONENTS**

The Kats are 2-3 against Power 4 schools the past two seasons. Sam Houston upset Oklahoma 52-51 in the opener of the 2022-23 season in Norman, topped Utah 65-55 on Nov. 15, 2022 in Salt Lake City and lost 65-51 at Oklahoma State in Stillwater on Dec. 6, 2022. Last season, Sam Houston lost at Arizona State 78-61 and at Texas Tech 96-60.

#### **0-FER AGAINST TOP 25 TEAMS**

Sam Houston has never defeated a team ranked in the top 25 of the Associated Press poll. The last meeting against a ranked team came during the 2021-22 season when No. 7 Texas defeated the Bearkats 73-57 on Nov. 29, 2021 at Gregory Gymnasium

#### SEASON OPENING WINNING STREAK SNAPPED

Sam Houston had won three straight season openers before Monday's loss at Nevada. The Kats knocked off Pacific 64-57 in Stockton, California on Nov. 6, 2023, and Lamar Wilkerson hit the game-winning 3-pointer to stun Oklahoma 52-51 at the buzzer in Norman in 2022. Sam Houston easily defeate LeTourneau in 2021 but opened 2020 with a 30-point loss at SMU.

#### **KATS RELOAD WITH TRANSFERS**

Sam Houston lost eight players from last season including second-team All-CUSA selection Davon Barnes and starters Souleymayne Doumbia and backup point guard Jaden Ray. The Kats have brought in 6-11 forward Kalifa Sakho from Utah State, Dorian Finister from Kansas State, Josiah Hammons from UIW and Brennen Burns from Southeastern Oklahoma to add experience to the roster.

#### **BUILDING A YOUNG BASE**

The Bearkats looked deep into the future with this year's signning class, inking five true freshmen. Jaxon Ford, Erik Taylor, Jackson Rogers, Cheikh Ndiaye and Wade Neyland will be counted on to build a foundation Sam Houston can add to for the next four or five years.



#### SHSU QUICK FACTS

#### GENERAL INFORMATION

Location	Huntsville, Texas
Founded	
Enrollment	
Nickname	Bearkats
Colors	Orange, Black & White
Affiliation	NCAA Division I
Conference	Conference USA
President	Dr. Alisa White
Director of Athletics	Bobby Williams

#### **BERNARD G. JOHNSON COLISEUM**

Year Opened	
Capacity	
Record at Arena	
Longest Winning Streak	

#### **HISTORY**

First Year	
All-Time Record	1,439-1,222
(105 seasons)	
CUSA Record	
WAC Record	
Southland Record	
Conference Championships	
CUSA	
Southland	
Gulf Star	
Lone Star6	- 1981, 1973, 1971, 1948, 1937, 1934
TAIA	

#### COACHING STAFF

Head Coach Chris M	ludge (2nd season)
Alma Mater	Texas, 2006
School Record	22-13
Career Record	Same
Assistant CoachPatrick	Bailey (4th season)
Alma MaterUT Pe	ermian Basin, 2010
Assistant CoachBrendan	Foley (2nd season)
Alma Mater	Cincinnati
Assistant CoachAnthony	Fobb (2nd season)
Alma MaterSoutheaste	ern Louisiana, 2005
Assistant CoachJake	White (2nd season)
Alma Mater	UT Tyler, 2008

#### TEAM INFORMATION

2022-23 Overall Record	21-12
WAC Record/Finish	13-3/1st
Postseason	CUSA Tournament
Conference USA Titles	1, last 2023
Southland Conference Titles	4, last 2019
Southland Tournament Titles	2, last 2010
NCAA Tournament Appearances	2, last 2010
NIT Appearances	2, 2019 and 2023
Letterwinners Returning/Lost	6/8
Starters Returning/Lost	3/2
Newcomers	9

#### MEDIA RELATIONS

Assistant Director of Athletics Media (MBB Contact)	Cody Stark
Emailcsta	rk@shsu.edu
Office Phone	6) 294-2692
Cell Phone (97	9) 229-3722

### BEARKAT QUICK HITS

#### 2023-24 Season Tidbits

Sam Houston was the only team that went undefeated at home in Conference USA play last season at 8-0.
Lamar Wilkerson's 7 for 7 start from 3-point range at NM State on Feb. 22 tied former Bearkat Felton Freeman for the best start from long range in program history. Freeman was 7 for 7 for the game against TCU during the 2002-03 season, the first year Sam Houston qualified for the NCAA Tournament by winning the Southland Conference regular season and tournament championships.

• Wilkerson's seven 3s tied for the third most made in a game in program history. Corey Allmond made 11 against Kentucky at Rupp Arena in 2009-10, and three others have made eight.

• Sam Houston outrebounded opponents 23 times last season. The Bearkats went 19-3 when they won the rebound battle.

• The Bearkats made 10 or more 3-pointers for eight times last season. Sam Houston hit 10 four times, 13 3-pointers twice and 12 once.

#### Year 2 in CUSA

Sam Houston officially joined Conference USA along with New Mexico State, Liberty and Jacksonville State on July 1, 2023. The move was the second league transition in less than a year for Sam Houston which was a member of the Western Athletic Conference from 2021-23. Previously, Sam Houston had spent its first 34 years as a Division I program in the Southland Conference.

#### Home-court advantage

The Bearkats went 12-1 at Johnson Coliseum a year ago. Since the start of the 2016-17 season, the Kats are 87-13 (.871) at home.

#### One of the best in Texas

The Bearkats are the fourth-winningest program among the 23 Division I teams in Texas since the beginning of the 2013-14 season (only behind SFA, Baylor and Houston).

#### Kats tabbed third in preseason poll

Prior to the start of the 2024-25 season, the Sam Houston men's basketball team was picked to finish third overall in Conference USA. Louisiana Tech has been picked to win the league with three first-place votes for a total of 87 points following a runner-up finish last season. CUSA tournament champion Western Kentucky is second at 85 points with two first-place nods. The Bearkats, who were picked sixth last season and went on to win the regular season title, also received three first-place votes for 83 points followed by Middle Tennessee (69) and Liberty (62) and UTEP which are tied for fifth. The Blue Raiders and the Flames each received one first-place vote as well.

#### How the Kats have faired in postseason tournaments

Sam Houston is 5-7 all-time in postseason action, going 0-2 in the NCAA Tournament, 1-2 in the NIT and 4-4 in the CIT.

#### **Respecting his game**

Lamar Wilkerson was named preseason All-CUSA. The senior guard averaged a team-high 13.9 points and 3.6 rebounds per game and has been the focal point of the Kats offense. Wilkerson started conference play scoring 20 points four straight times and nailed seven straight 3-pointers in Sam Houston's win at New Mexico State last season.

#### Kats in conference tournaments

The Bearkats have made the conference postseason tournament in all 14 seasons (11 in Southland Conference, 2 in WAC, 1 CUSA) since new head coach Chris Mudge has been on staff. Last season marked the 21st straight season SHSU had qualified for a conference tournament including 19 straight in the SLC.



THE MUDO	E RECORD		
Year	School	Record	Postseason
2023-24	Sam Houston	21-12	
2024-25	Sam Houston	1-1	
<b>CAREER RI</b>	ECORD	22-13 (2nd sea	son)
SHSU RECO	)RD		Same

## Chris MUDGE Head Coach • 2nd Season • Texas, 2006

On April 4, 2023, Director of Athletics Bobby Williams has announced the promotion of Chris Mudge to be the the 20th head coach for the Sam Houston men's basketball program.

The Bearkats won 20 games in his rookie campaign and the Conference USA regular season championship in the first season competing in the league with a 13-3 record.

Mudge was the first hire to former head coach Jason Hooten's staff in 2010 and has been a big part of one of the most successful stretches in program history. Over a 13-year span, the Bearkats won 261 games, a conference championship and earned six postseason appearances. In June of 2021 he was promoted to associate head coach.

While directing the recruiting efforts for the last nine years, Mudge played an integral part in bringing in last year's WAC Player of the Year Qua Grant and first team WAC selection Savion Flagg in 2021-22, as well as 2019 Southland Player of the Year Cameron Delaney, SLC Newcomers of the Year, Jabari Peters (2014) and Kai Mitchell (2019) and 2015 SLC Defensive Player of the Year Michael Holyfield.

Prior to joining the Bearkat staff, Mudge served as the assistant coach at Midland College for two years, helping lead the Chaparrals to a 63-7 record and back-to-back National Junior College Athletic Association (NJCAA) national top-10 rankings.

He is a graduate of Stony Point High School in Round Rock where he was the starting point guard and led his team to a top-10 ranking in the state.

Mudge earned his bachelor's degree in marketing in 2006 at the University of Texas where he served under head coach Rick Barnes with the Longhorn basketball team as head manager, recruiting assistant, camp coordinator and assistant video coordinator. After receiving his bachelor's degree, Mudge was elevated to graduate assistant with the Longhorns, where he helped work with future NBA stars such as Kevin Durant, LaMarcus Aldridge and P.J. Tucker.

Mudge and his wife, Lindsey, are the parents of two daughters, Jordan and Taylor, and a son, Colton. Lindsey is an accounting professor at Sam Houston.

## 2024-25 OVERALL STATS

OVERALL: 1-1 | CUSA: 0-0 | HOME: 0-0 | AWAY: 1-1 | NEUTRAL: 0-0

Game Records					Score by Periods				
Record	Overall	Home	Away	Neutral	Team	1st	2nd	ОТ	тот
ALL GAMES	1-1	0-0	1-1	0-0	Care Haustan	01	85	0	100
CONFERENCE	0-0	0-0	0-0	0-0	Sam Houston	01		0	166
NON-CONFERENCE	1-1	0-0	1-1	0-0	Opponents	71	82	0	153

Геа	m Box Score																					
No	Player				Tota	al	3-Poi	nt	F-Th	row		Rebo	ound	s								
NO.	Flayer	GP-GS	MIN	AVG	FG-FGA	FG%	3FG-3FGA	3FG%	FT-FTA	FT%	OFF	DEF	тот	AVG	PF	DQ	Α	то	BLK	STL	PTS	AVG
3	WILKERSON, Lamar	2-2	56:59	28.5	9-25	.360	6-12	.500	2-4	.500	2	1	3	1.5	7	0	4	3	0	0	26	13.0
2	FINISTER, Dorian	2-2	63:15	31.6	9-20	.450	4-7	.571	4-5	.800	6	13	19	9.5	5	0	2	3	2	2	26	13.0
5	BOYKIN, Marcus	2-2	48:52	24.4	8-14	.571	1-4	.250	8-11	.727	1	2	3	1.5	4	0	10	6	0	5	25	12.5
40	SCROGGINS, Kian	2-0	37:48	18.9	5-9	.556	1-2	.500	11-15	.733	3	7	10	5.0	8	0	1	7	1	1	22	11.0
57	HAMMONS, Josiah	2-0	46:05	23.0	7-16	.438	5-14	.357	1-1	1.000	0	3	3	1.5	4	0	0	1	0	1	20	10.0
25	HUEFNER, Cameron	2-2	28:40	14.3	3-11	.273	2-5	.400	5-5	1.000	2	3	5	2.5	6	0	1	1	0	1	13	6.5
0	BURNS, Brennen	2-0	44:06	22.1	4-6	.667	2-2	1.000	2-2	1.000	1	3	4	2.0	3	0	13	2	0	1	12	6.0
12	TAYLOR, Erik	1-0	09:07	9.1	2-4	.500	1-3	.333	0-0	.000	0	1	1	1.0	0	0	1	1	0	0	5	5.0
34	SAKHO, Kalifa	2-2	40:30	20.3	4-11	.364	0-0	.000	1-3	.333	3	3	6	3.0	6	0	3	3	4	4	9	4.5
11	NEYLAND, Wade	1-0	03:03	3.1	1-1	1.000	1-1	1.000	0-0	.000	0	1	1	1.0	0	0	0	1	0	0	3	3.0
22	ROGERS, Jackson	1-0	03:03	3.1	1-1	1.000	1-1	1.000	0-0	.000	0	2	2	2.0	0	0	0	0	0	0	3	3.0
6	FORD, Jaxson	2-0	18:32	9.3	1-2	.500	0-0	.000	0-2	.000	3	4	7	3.5	6	1	0	2	1	0	2	1.0
Теа	am										7	2	9									
Tot	tal	2	400		54-120	.450	24-51	.471	34-48	.708	28	45	73	36.5	49	1	35	30	8	15	166	83.0
Op	ponents	2	400		55-110	.500	14-34	.412	29-50	.580	23	46	69	34.5	39	1	30	34	8	22	153	76.5

	SHSU	OPF
Scoring	166	153
Points per game	83.0	76.5
Scoring margin	+6.5	-
Field goals-att	54-120	55-110
Field goal pct	.450	.500
3 point fg-att	24-51	14-34
3-point FG pct	.471	.412
3-pt FG made per game	12.0	7.0
Free throws-att	34-48	29-50
Free throw pct	.708	.580
F-Throws made per game	17.0	14.5
Rebounds	73	69
Rebounds per game	36.5	34.5
Rebounding margin	+2.0	-
Assists	35	30
Assists per game	17.5	15.0
Turnovers	30	34
Turnovers per game	15.0	17.0
Turnover margin	+2.0	-
Assist/turnover ratio	1.2	0.9
Steals	15	22
Steals per game	7.5	11.0
Blocks	8	8
Blocks per game	4.0	4.0
Winning streak	1	-
Home win streak	0	-
Attendance	0	9510
Home games-Avg/Game	0-0	2-4755
Neutral site-Avg/Game		0-0

#### **Team Results**

Date	Opponent		Score	Att.
11/04/2024	at Nevada	L	75-91	8023
11/09/2024	at Tarleton St.	W	91-62	1487



## **2023-24 CONFERENCE STATS**

OVERALL: 1-1 | CUSA: 0-0 | HOME: 0-0 | AWAY: 1-1 | NEUTRAL: 0-0

Game Records					Score by Periods				
Record	Overall	Home	Away	Neutral	Team	1st	2nd	ОТ	тот
ALL GAMES	13-3	8-0	5-3	0-0			577	0	-
CONFERENCE	13-3	8-0	5-3	0-0	Sam Houston	586	577	0	1163
NON-CONFERENCE	0-0	0-0	0-0	0-0	Opponents	511	564	0	1075

					Tota	I	3-Poir	nt	F-Thr	ow		Rebo	ounds	;								
NO.	Player	GP-GS	MIN	AVG	FG-FGA	FG%	3FG-3FGA	3FG%	FT-FTA	FT%	OFF	DEF	тот	AVG	PF	DQ	Α	то	BLK	STL	PTS	AVG
3	WILKERSON, Lamar	16-16	488:22	30.5	88-197	.447	28-79	.354	31-36	.861	15	52	67	4.2	43	1	26	23	4	13	235	14.7
2	BARNES, Davon	16-16	519:44	32.5	77-166	.464	30-68	.441	23-31	.742	7	50	57	3.6	34	0	32	32	2	11	207	12.9
5	BOYKIN, Marcus	15-11	324:35	21.6	38-84	.452	11-25	.440	47-68	.691	3	35	38	2.5	27	0	40	36	3	13	134	8.9
25	HUEFNER, Cameron	15-1	294:08	19.6	41-102	.402	21-58	.362	27-32	.844	12	31	43	2.9	30	0	8	21	1	2	130	8.7
10	NICHOLAS JR., Damon	16-16	410:31	25.7	49-104	.471	14-36	.389	18-26	.692	33	53	86	5.4	31	0	17	15	2	20	130	8.1
31	DOUMBIA, Souleymane	16-15	308:50	19.3	44-85	.518	2-9	.222	19-25	.760	39	60	99	6.2	37	0	10	21	16	7	109	6.8
13	RAY, Jaden	12-5	313:56	26.2	30-71	.423	5-17	.294	13-18	.722	6	29	35	2.9	17	0	50	24	1	11	78	6.5
40	SCROGGINS, Kian	16-0	266:01	16.6	27-63	.429	0-3	.000	25-34	.735	35	57	92	5.8	34	1	7	14	2	13	79	4.9
0	MCGLASHAN, Owen	15-0	125:14	8.3	10-24	.417	8-16	.500	7-7	1.000	8	19	27	1.8	17	0	3	2	2	6	35	2.3
4	WRZESZCZ, Anthony	15-0	132:55	8.9	7-26	.269	6-12	.500	3-4	.750	0	6	6	0.4	14	0	5	3	1	6	23	1.5
21	ROWE, Lewis	4-0	11:35	2.9	1-4	.250	0-3	.000	1-2	.500	1	1	2	0.5	1	0	3	1	0	0	3	0.8
1	BEAUMONT, CJ	5-0	04:09	0.8	0-1	.000	0-1	.000	0-0	.000	0	1	1	0.2	0	0	0	0	0	0	0	0.0
Теа	im										26	33	59					9				
Tot	tal	16	3200		412-927	.444	125-327	.382	214-283	.756	185	427	612	38.3	285	2	201	201	34	102	1163	72.7
Op	ponents	16	3200		371-898	.413	119-363	.328	214-309	.693	154	365	519	32.4	275	5	175	194	64	105	1075	67.2

#### **Team Statistics**

	SHSU	OPP
Scoring	1163	1075
Points per game	72.7	67.2
Scoring margin	+5.5	-
Field goals-att	412-927	371-898
Field goal pct	.444	.413
3 point fg-att	125-327	119-363
3-point FG pct	.382	.328
3-pt FG made per game	7.8	7.4
Free throws-att	214-283	214-309
Free throw pct	.756	.693
F-Throws made per game	13.4	13.4
Rebounds	612	519
Rebounds per game	38.3	32.4
Rebounding margin	+5.8	-
Assists	201	175
Assists per game	12.6	10.9
Turnovers	201	194
Turnovers per game	12.6	12.1
Turnover margin	-0.4	-
Assist/turnover ratio	1.0	0.9
Steals	102	105
Steals per game	6.4	6.6
Blocks	34	64
Blocks per game	2.1	4.0
Winning streak	7	-
Home win streak	8	-
Attendance	14463	32783
Home games-Avg/Game	8-1808	8-4098
Neutral site-Avg/Game	-	0-0

#### Team Results

ream Results				
Date	Opponent		Score	Att.
01/06/2024	Louisiana Tech	W	81-77	1403
01/10/2024	Western Ky.	W	78-74	714
01/13/2024	at Middle Tenn.	W	60-51	3227
01/20/2024	at Liberty	L	66-82	4005
01/25/2024	New Mexico St.	W	79-67	2546
01/27/2024	UTEP	W	60-56	1993
02/01/2024	at Western Ky.	W	79-77	3757
02/03/2024	at FIU	L	61-68	1179
02/08/2024	at Jacksonville St.	L	68-79	2121
02/15/2024	FIU	W	70-56	1395
02/17/2024	Liberty	W	83-73	1547
02/22/2024	at New Mexico St.	W	79-58	10392
02/24/2024	at UTEP	W	65-54	5010
03/02/2024	Middle Tenn.	W	81-64	2423
03/07/2024	at Louisiana Tech	w	72-66	3092
03/09/2024	Jacksonville St.	W	81-73	2442

## **PREVIOUS GAME BOX**

SAM HOUSTON 91, TARLETON 62

Official Basketball Box Score - Final Sam Houston at Tarleton St.

11/09/24 Wisdom Gymnasium, Stephenville

2024-25 Men's Basketball

Game Time: 7:00 PM Game Duration: 2:17 Attendance: 1,487

Officials: Tommy Johnson, Brad Ferrie, Jake Hirz

Sam	Houston - 91		Re	cord: 1-	1														
				FG	3P	FT	Re	bou	Inds	Fo	uls	тр	10	то	ст	Blo	cks	+/-	
NO.	Name		Min	M-A	M-A	M-A	OR	DR	тот	PF	FD	15	AS	10	31	BS	BA	+/-	
25	Cameron Huefner	F	19:28	2-6	2-3	5-5	1	1	2	2	5	11	1	0	1	0	0	21	
34	Kalifa Sakho	F	19:17	2-6	0-0	0-0	2	1	3	2	0	4	0	2	3	3	0	10	
2	Dorian Finister	G	31:27	6-13	3-5	0-0	3	8	11	1	2	15	0	2	1	1	0	18	
3	Lamar Wilkerson	G	21:04	5-10	3-4	2-4	0	1	1	4	1	15	3	1	0	0	1	22	
5	Marcus Boykin	G	24:00	3-4	1-1	1-4	1	1	2	0	2	8	6	4	4	0	0	21	
0	Brennen Burns		24:54	2-4	1-1	2-2	0	2	2	2	1	7	9	2	1	0	1	18	
40	Kian Scroggins		19:01	4-6	0-1	6-9	3	5	8	4	4	14	0	4	0	0	1	20	
57	Josiah Hammons		13:49	2-7	1-6	1-1	0	1	1	2	2	6	0	0	1	0	0	12	
6	Jaxson Ford		11:47	0-1	0-0	0-2	3	3	6	5	2	0	0	2	0	1	0	4	
12	Erik Taylor		09:07	2-4	1-3	0-0	0	1	1	0	0	5	1	1	0	0	0	1	
11	Wade Neyland		03:03	1-1	1-1	0-0	0	1	1	0	0	3	0	1	0	0	0	-1	
22	Jackson Rogers		03:03	1-1	1-1	0-0	0	2	2	0	0	3	0	0	0	0	0	-1	
Tear	n						6	1	7			0		0					
Tota	ls			30-63	14-26	17-27	19	28	47	22	19	91	20	19	11	5	3	29	
				00 00			.0	_0	••				-	-		-	-	ONE	

Shooti	ng By Pe	eriod
1 <sup>st</sup> FG%	15-31	48.4%
3PT%	4-9	44.4%
FT%	13-23	56.5%
2 <sup>nd</sup> FG%	15-32	46.9%
3PT%	10-17	58.8%
FT%	4-4	100%
GM FG%	30-63	47.6%
3PT%	14-26	53.8%
FT%	17-27	63.0%
Dead	Ball Rebo	ounds: 5, 0

arlet	on St 62		Re	cord: 0-2											_			-
				FG	3P	FT	Re	bou	nds	Fo	uls	ΤР	AS	то	ет	Blo	cks	+/-
NO.	Name		Min	M-A	M-A	M-A	OR	DR	тот	PF	FD	11	A3	10	31	BS	BA	+/-
0	Izzy Miles	G	29:47	2-9	0-1	2-2	0	0	0	2	4	6	1	2	2	1	1	-21
4	Jordan Mizell	G	33:24	2-10	0-0	1-2	3	3	6	4	2	5	6	4	1	0	3	-23
8	Joseph Martinez	G	26:29	2-5	0-1	0-0	1	3	4	5	1	4	0	2	0	0	0	-22
11	Bubu Benjamin	G	36:36	7-10	2-4	1-4	3	7	10	3	6	17	3	6	2	0	0	-31
21	Nick Krass	G	15:35	1-4	0-2	1-2	0	0	0	0	3	3	0	4	2	0	1	-14
1	Matt Krass		25:38	4-8	2-4	0-0	0	1	1	2	1	10	1	1	2	0	0	-9
23	Chris Mpaka		22:04	6-9	0-0	3-9	4	3	7	2	5	15	1	1	2	2	0	-18
15	Caleb Evans		03:30	1-1	0-0	0-0	0	1	1	1	0	2	0	0	1	0	0	-3
24	Roy Marom		06:57	0-1	0-0	0-0	0	0	0	0	0	0	1	1	1	0	0	-4
Tear	n			•			1	1	2			0		1				
Tota	ls			25-57	4-12	8-19	12	19	31	20	22	62	13	22	13	3	5	-29

	Shooti	ng By Pe	eriod
1 <sup>st</sup>	FG%	14-28	50.0%
	3PT%	2-4	50.0%
	FT%	4-7	57.1%
2 <sup>nd</sup>	FG%	11-29	37.9%
	3PT%	2-8	25.0%
	FT%	4-12	33.3%
GM	FG%	25-57	43.9%
	3PT%	4-12	33.3%
	FT%	8-19	42.1%
	Dead	Ball Rebo	unds: 3, 0

SHU TAI Biggest lead 32 (2<sup>nd</sup> 0:47) 4 (1<sup>st</sup> 1 Best Scoring Run 8(1<sup>st</sup> 0:27) 5(1<sup>st</sup> 16 Lead Changes 6 Times Tied 4 Time with Lead 32:44 03:5

R							
	Points from	SHU	TAR	Period	Period by Period Scoring		
5:38)	Turnovers	21	17		1st	2nd	TOT
6:09)	Paint	24	30				
	Second Chance	17	14	SHU	47	44	91
	Fast Breaks	27	6	TAR	34	28	62
55	Bench	38	27	IAN	34	20	02

Technical Fouls:Coach 1st9:28



## **2023-24 CUSA LEADERS** OVERALL: 21-12 | CUSA: 13-3 | HOME: 12-2 | AWAY: 7-9 | NEUTRAL: 2-1

To be ranked, a player must appear in at least 75.0% of their team's games.

Sco	oring							Re	bounding
	Player	G	FG	3FG	FT	Pts	AVG		Player
1.	Tandy, KyKy - JSU	32	190	84	107	571	17.84	1.	Batcho, Dani
2.	Crawford, Isaiah - LATech	32	182	41	118	523	16.34	2.	Coleman-Jon
3.	Batcho, Daniel - LATech	28	161	0	103	425	15.18	3.	Odukale, Fer
4.	McHenry, Don - WestKy	34	194	47	79	514	15.12	4.	Ezeagu, Kao
5.	Hardy, Tae - UTEP	34	177	68	88	510	15.00	5.	Cleveland, Z
6.	Rode, Kyle - Lib	32	155	100	44	454	14.19	6.	Venzant, Jos
7.	Chavez, Tahlik - LATech	31	129	80	94	432	13.94	7.	Crawford, Isa
8.	Porter, Jestin - MTSU	33	164	61	69	458	13.88	8.	Doumbia, So
9.	Wilkerson, Lamar - SHSU	31	151	52	74	428	13.81	9.	Scroggins, K
10.	Barnes, Davon - SHSU	33	149	59	87	444	13.45	10.	Perdue, Juwa
11.	Metheny, Kaden - Lib	32	152	87	39	430	13.44	11.	Faye, Babaca
12.	Dean, Arturo - FIU	31	166	27	56	415	13.39	12.	Nicholas Jr.,
13.	Hawkins, Javaunte - FIU	33	147	88	58	440	13.33	13.	Nicholson, M
14.	King, Elias - MTSU	33	144	66	55	409	12.39	14.	Newman, Bra
15.	Cleveland, Zach - Lib	32	150	1	78	379	11.84	15.	Dean, Arturo
16.	Cook, Christian - NMSU	32	123	59	57	362	11.31	16.	Powell, Zid -
17.	Powell, Zid - UTEP	34	121	22	118	382	11.24	17.	Rode, Kyle -
18.	Coleman-Jones, Jared - MTSU	33	127	19	91	364	11.03	18.	Howard, Rod
19.	Peebles, Brody - Lib	32	128	45	42	343	10.72	19.	Frazier III, Ot
20.	Odukale, Femi - NMSU	26	98	13	68	277	10.65	20.	Kalambay, E

	Player	G	Off	Def	Total	AVG
1.	Batcho, Daniel - LATech	28	108	167	275	9.82
2.	Coleman-Jones, Jared - MTSU	33	59	192	251	7.61
3.	Odukale, Femi - NMSU	26	48	119	167	6.42
4.	Ezeagu, Kaosi - NMSU	32	75	128	203	6.34
5.	Cleveland, Zach - Lib	32	53	147	200	6.25
6.	Venzant, Joseph - Lib	31	59	133	192	6.19
7.	Crawford, Isaiah - LATech	32	60	138	198	6.19
8.	Doumbia, Souleymane - SHSU	30	67	111	178	5.93
9.	Scroggins, Kian - SHSU	32	67	121	188	5.88
10.	Perdue, Juwan - JSU	32	41	141	182	5.69
11.	Faye, Babacar - WestKy	34	73	117	190	5.59
12.	Nicholas Jr., Damon - SHSU	33	70	108	178	5.39
13.	Nicholson, Mason - JSU	32	74	98	172	5.38
14.	Newman, Brandon - WestKy	34	22	159	181	5.32
15.	Dean, Arturo - FIU	31	32	127	159	5.13
16.	Powell, Zid - UTEP	34	43	127	170	5.00
17.	Rode, Kyle - Lib	32	33	124	157	4.91
18.	Howard, Rodney - WestKy	33	64	95	159	4.82
19.	Frazier III, Otis - UTEP	34	58	101	159	4.68
20.	Kalambay, Enoch - WestKy	34	38	119	157	4.62

#### Field Goal Percentage (Minimum 5 FGM/G average)

	Player	G	FGM	FGA	Pct.
1.	Batcho, Daniel - LATech	28	161	273	.590
2.	Crawford, Isaiah - LATech	32	182	375	.485
3.	McHenry, Don - WestKy	34	194	421	.461
4.	Tandy, KyKy - JSU	32	190	454	.419
5.	Dean, Arturo - FIU	31	166	397	.418
6.	Hardy, Tae - UTEP	34	177	428	.414

#### Assists

A33	01515			
	Player	G	No.	AVG
1.	Newman Jr., Sean - LATech	28	146	5.21
2.	Ray, Jaden - SHSU	29	121	4.17
3.	Cleveland, Zach - Lib	32	129	4.03
4.	Dean, Arturo - FIU	31	124	4.00
5.	Porter, Colin - Lib	32	125	3.91
6.	Rawls, Jordan - NMSU	31	110	3.55
7.	Powell, Zid - UTEP	34	106	3.12
8.	Clark, Quincy - JSU	32	97	3.03
9.	Odukale, Femi - NMSU	26	77	2.96
10.	Metheny, Kaden - Lib	32	87	2.72
11.	Jackson-Posey, Jaylin - NMSU	24	63	2.63
12.	Hardy, Tae - UTEP	34	85	2.50
	Boykin, Marcus - SHSU	32	80	2.50
14.	Rode, Kyle - Lib	32	79	2.47
15.	McHenry, Don - WestKy	34	81	2.38



## 2023-24 CUSA LEADERS

OVERALL: 0-1 | CUSA: 0-0 | HOME: 0-0 | AWAY: 0-1 | NEUTRAL: 0-0



#### 2023-24 CUSA Men's Basketball Individual Statistics All games

Page 2/4 as of Nov 06, 2024

	Player	G	FTM	FTA	Pct.
1.	Tandy, KyKy - JSU	32	107	121	.884
2.	Barnes, Davon - SHSU	33	87	104	.837
3.	Chavez, Tahlik - LATech	31	94	121	.777
4.	Coleman-Jones, Jared - MTSU	33	91	118	.771
5.	Powell, Zid - UTEP	34	118	161	.733
6.	Crawford, Isaiah - LATech	32	118	162	.728
7.	Hardy, Tae - UTEP	34	88	124	.710
8.	Batcho, Daniel - LATech	28	103	154	.669
9.	Frazier III, Otis - UTEP	34	91	139	.655
10.	Odukale, Femi - NMSU	26	68	137	.496

Ste	Steals									
	Player	G	No.	AVG						
1.	Dean, Arturo - FIU	31	104	3.35						
2.	Frazier III, Otis - UTEP	34	75	2.21						
3.	Crawford, Isaiah - LATech	32	68	2.13						
4.	Powell, Zid - UTEP	34	60	1.76						
5.	Hardy, Tae - UTEP	34	58	1.71						
6.	Solomon, Calvin - UTEP	34	50	1.47						
	Marshall, Tyrone - WestKy	34	50	1.47						
8.	Nicholas Jr., Damon - SHSU	33	46	1.39						
9.	Newman, Brandon - WestKy	34	44	1.29						
	Terrell Jr., David - UTEP	34	44	1.29						
11.	Camper Jr., Corey - UTEP	34	43	1.26						
12.	Hawkins, Javaunte - FIU	33	40	1.21						
13.	Tandy, KyKy - JSU	32	36	1.13						
14.	Odukale, Femi - NMSU	26	29	1.12						
15.	Newman Jr., Sean - LATech	28	30	1.07						

3-F	3-Point FG Percentage (Minimum 2.5 3FG/G average)								
	Player	G	3FG	3FGA	Pct.				
1.	Metheny, Kaden - Lib	32	87	211	.412				
2.	Chavez, Tahlik - LATech	31	80	198	.404				
3.	Tandy, KyKy - JSU	32	84	216	.389				
4.	Rode, Kyle - Lib	32	100	258	.388				
5.	Hawkins, Javaunte - FIU	33	88	229	.384				

#### **3-Point FG Made**

	Player	G	3FG	Avg
1.	Rode, Kyle - Lib	32	100	3.13
2.	Metheny, Kaden - Lib	32	87	2.72
3.	Hawkins, Javaunte - FIU	33	88	2.67
4.	Tandy, KyKy - JSU	32	84	2.63
5.	Chavez, Tahlik - LATech	31	80	2.58
6.	Hardy, Tae - UTEP	34	68	2.00
	King, Elias - MTSU	33	66	2.00
8.	Porter, Jestin - MTSU	33	61	1.85
9.	Cook, Christian - NMSU	32	59	1.84
10.	Barnes, Davon - SHSU	33	59	1.79
11.	Allen, Dontaie - WestKy	33	56	1.70
12.	Wilkerson, Lamar - SHSU	31	52	1.68
13.	Lipscomb, Jaidon - FIU	29	46	1.59
14.	Newman, Brandon - WestKy	34	51	1.50
15.	Peebles, Brody - Lib	32	45	1.41
	Porter, Colin - Lib	32	45	1.41

## 2023-24 CUSA LEADERS

OVERALL: 0-1 | CUSA: 0-0 | HOME: 0-0 | AWAY: 0-1 | NEUTRAL: 0-0



#### 2023-24 CUSA Men's Basketball Individual Statistics All games

Page 3/4 as of Nov 06, 2024

#### **Blocked Shots**

	Player	G	No.	AVG
1.	Batcho, Daniel - LATech	28	67	2.39
2.	Pinkney, Seth - FIU	33	57	1.73
3.	Crawford, Isaiah - LATech	32	55	1.72
4.	Nicholson, Mason - JSU	32	43	1.34
5.	Cleveland, Zach - Lib	32	38	1.19
6.	Coleman-Jones, Jared - MTSU	33	35	1.06
7.	Marshall, Tyrone - WestKy	34	36	1.06
8.	Doumbia, Souleymane - SHSU	30	31	1.03
9.	Odukale, Femi - NMSU	26	25	0.96
10.	Loofe, Chris - MTSU	31	28	0.90
11.	Burney, Andres - JSU	28	23	0.82
12.	Bufford, Justin - MTSU	33	24	0.73
13.	Kanyanga, Jonathan - NMSU	30	20	0.67
14.	Ezeagu, Kaosi - NMSU	32	21	0.66
15.	Okeke, Okechukwu - FIU	25	16	0.64


	Player	G	Ast.	T/O	Ratio
1.	Porter, Colin - Lib	32	125	41	3.05
2.	Newman Jr., Sean - LATech	28	146	66	2.21
3.	Rawls, Jordan - NMSU	31	110	63	1.75
4.	Ray, Jaden - SHSU	29	121	75	1.61
5.	Cleveland, Zach - Lib	32	129	90	1.43
6.	Clark, Quincy - JSU	32	97	70	1.39
7.	Powell, Zid - UTEP	34	106	95	1.12
8.	Dean, Arturo - FIU	31	124	114	1.09

#### **Offensive Rebounds**

υπ	ensive Rebounds				Dei	rensive Rebounds			
	Player	G	No.	AVG		Player	G	No.	AVG
1.	Batcho, Daniel - LATech	28	108	3.86	1.	Batcho, Daniel - LATech	28	167	5.96
2.	Ezeagu, Kaosi - NMSU	32	75	2.34	2.	Coleman-Jones, Jared - MTSU	33	192	5.82
3.	Nicholson, Mason - JSU	32	74	2.31	3.	Newman, Brandon - WestKy	34	159	4.68
4.	Doumbia, Souleymane - SHSU	30	67	2.23	4.	Cleveland, Zach - Lib	32	147	4.59
5.	Faye, Babacar - WestKy	34	73	2.15	5.	Odukale, Femi - NMSU	26	119	4.58
6.	Nicholas Jr., Damon - SHSU	33	70	2.12	6.	Perdue, Juwan - JSU	32	141	4.41
7.	Scroggins, Kian - SHSU	32	67	2.09	7.	Crawford, Isaiah - LATech	32	138	4.31
8.	Howard, Rodney - WestKy	33	64	1.94	8.	Venzant, Joseph - Lib	31	133	4.29
9.	Venzant, Joseph - Lib	31	59	1.90	9.	Dean, Arturo - FIU	31	127	4.10
10.	Crawford, Isaiah - LATech	32	60	1.88	10.	Ezeagu, Kaosi - NMSU	32	128	4.00
11.	Odukale, Femi - NMSU	26	48	1.85	11.	Rode, Kyle - Lib	32	124	3.88
12.	Coleman-Jones, Jared - MTSU	33	59	1.79	12.	Scroggins, Kian - SHSU	32	121	3.78
13.	Frazier III, Otis - UTEP	34	58	1.71	13.	Powell, Zid - UTEP	34	127	3.74
14.	Cleveland, Zach - Lib	32	53	1.66	14.	Doumbia, Souleymane - SHSU	30	111	3.70
15.	Kalu, Kevin - UTEP	34	55	1.62	15.	Marshall, Tyrone - WestKy	34	125	3.68

#### Defensive Rehounds

## 13 • Sam Houston -at- Baylor



#### Southeastern Oklahoma

Averaged 16.4 points per game and 6.9 assists, which ranked second in the country, in the Great American Conference ... earned first-team All-Great American Conference honors last season ... ranked fifth in the league in shooting percentage at 56.8. Brennen BURNS G • 5-10 • 180 lbs • R-Sr. • Benthany, Okla. (Southeastern Oklahoma)

### **GAME-BY-GAME STATISTICS**

#### #0 BURNS, Brennen

				Tot	al	3-Point	ers	Free th	nrows	1	Rebo	und	5							
Opponent	Date	GS	MIN	FG-FGA	PCT	3FG-3FGA	PCT	FT-FTA	PCT	OFF	DEF	тот	AVG	PF	Α	то	BLK	STL	PTS	AVG
at Nevada	11/04/2024		19:12	2-2	1.000	1-1	1.000	0-0	.000	1	1	2	2.0	1	4	0	0	0	5	5.0
at Tarleton St.	11/09/2024		24:54	2-4	.500	1-1	1.000	2-2	1.000	0	2	2	2.0	2	9	2	0	1	7	6.0
Totals		0	44:06	4-6	.667	2-2	1.000	2-2	1.000	1	3	4	2.0	3	13	2	0	1	12	6.0

#### **Player Averages**

Games Played	Minutes/ game	Points/ game	FG Pct	3FG Pct	FT Pct	Rebounds/ game	Assists/ game	Turnovers/ game	Assist/Turnover ratio	Steals/ game	Blocks/ game
2	22.1	6.0	66.7	100.0	100.0	2.0	6.5	1.0	6.5	0.5	0.0

#### SAM HOUSTON/SOUTHEASTERN OKLAHOMA CAREER STATISTICS

#### BURNS, Brennen

				Field G	oals	3-Poi	nt	F-Thre	ows		Rebo	unds							Scor	ring
SEASON	TEAM	GP-GS	MIN/AVG	FG-FGA	FG%	3FG-3FGA	3FG%	FT-FTA	FT%	OFF	DEF	тот	AVG	PF-FO	Α	то	BLK	STL	PTS	AVG
2020-21	ECU	19-3	332/17.5	40-81	.494	9-18	.500	24-34	.706	3	43	46	2.4	23-0	41	28	4	12	113	5.9
2021-22	ECU	29-27	793/27.4	105-208	.505	13-33	.394	59-81	.728	11	86	97	3.3	50-1	85	56	5	41	282	9.7
2022-23	SE	28-19	846/30.2	168-318	.528	19-46	.413	80-99	.808	13	82	95	3.4	61-1	134	50	3	48	435	15.5
2023-24	SE	32-32	1052/32.9	201-361	.557	17-46	.370	118-148	.797	24	98	122	3.8	66-1	219	89	4	49	537	16.8
2024-25	SHSU	2-0	44/22.1	4-6	.667	2-2	1.000	2-2	1.000	1	3	4	2.0	3-0	13	2	0	1	12	6.0
TOTAL FO	R SHSU	2-0	44/22.1	4-6	.667	2-2	1.000	2-2	1.000	1	3	4	2.0	3-0	13	2	0	1	12	6.0
тоти	AL .	110-81	3068/27.9	518-974	.532	60-145	.414	283-364	.777	52	312	364	3.3	203-3	492	225	16	151	1379	12.5

Statistic	Value	
Points	33	vs ArkMonticello 01/13/24
Rebounds	10	at Southwestern Okla. 01/21/23
Assists	19	vs Harding 02/03/24
Steals	5	at ArkMonticello 02/08/24
Blocks	1	16 times
FG Made	12	vs ArkMonticello 01/13/24
FG Attempts	20	vs ArkMonticello 01/13/24
3FG Made	3	vs ArkMonticello 01/13/24
3FG Attempts	6	vs ArkMonticello 01/13/24
FT Made	13	vs Northwestern Okla. 03/02/24
FT Attempts	15	vs Northwestern Okla. 03/02/24





#### 2023-24 Season

Played in 15 games as a true freshman last season ... averaged four minutes and 1.1 points per game ... had 14 rebounds including 13 on the defensive glass ... scored a career-high 7 points in a 93-53 win over the University of Dallas (1/02/24) ... had a career-high 5 rebounds in a 78-61 win over Paul Quinn (11/25/23).

#### SAM HOUSTON STATISTICS

#### **BEAUMONT, Cj**

				Field G	ioals	3-Poi	nt	F-Thr	ows		Rebo	unds	5						Sco	ring
SEASON	TEAM	GP-GS	MIN/AVG	FG-FGA	FG%	3FG-3FGA	3FG%	FT-FTA	FT%	OFF	DEF	тот	AVG	PF-FO	Α	то	BLK	STL	PTS	AVG
2023-24	SHSU	15-0	60/4.0	6-19	.316	4-15	.267	1-2	.500	1	13	14	0.9	7-0	1	5	1	0	17	1.1
тот	AL	15-0	60/4.0	6-19	.316	4-15	.267	1-2	.500	1	13	14	0.9	7-0	1	5	1	0	17	1.1

#### **Single Game Highs**

Statistic	Value	
Points	7	vs Dallas 01/02/24
Rebounds	5	vs Paul Quinn 11/25/23
Assists	1	vs Dallas 01/02/24
Blocks	1	vs Dallas 01/02/24
FG Made	3	vs Dallas 01/02/24
FG Attempts	6	vs Dallas 01/02/24
3FG Made	2	vs Lamar University 12/03/23
3FG Attempts	4	vs Dallas 01/02/24
FT Made	1	vs Paul Quinn 11/25/23
FT Attempts	2	vs Paul Quinn 11/25/23

CJ BEAUMONT

Guard • 6-8 • 210 lbs • SO. • West Palm Beach, Fla. (Palm Beach Prep)

**GAME-BY-GAME STATISTICS** 

### 15 • Sam Houston -at- Baylor



#### FINISTER

#### Kansas State

Finister, a former 3-star recruit, played in 25 career games at Kansas State from 2022-24, including a redshirt season in 2022-23 ... saw action in 19 games last season, averaging 12.7 minutes per game ... scored 2.8 points per game on 39.6 percent (21-of-53) shooting, including 13.3 percent (2-of-15) from 3-point range, to go with 2.3 rebounds and 0.9 assists per game ... scored a season-high six points against Central Arkansas, Central Florida and at West Virginia

## SAM HOUSTON/KANSAS STATE CAREER STATISTICS

FINISTE	R, Doria	an																		
				Field G	ioals	3-Poi	nt	F-Thr	ows		Rebo	unds	5						Sco	oring
SEASON	TEAM	GP-GS	MIN/AVG	FG-FGA	FG%	3FG-3FGA	3FG%	FT-FTA	FT%	OFF	DEF	тот	AVG	PF-FO	Α	то	BLK	STL	PTS	AVG
2022-23	KState	6-0	52/8.6	5-10	.500	2-2	1.000	0-0	.000	2	12	14	2.3	1-0	7	2	0	2	12	2.0
2023-24	KState	19-0	241/12.7	21-53	.396	2-15	.133	9-14	.643	13	31	44	2.3	24-0	18	19	1	6	53	2.8
2024-25	SHSU	2-2	63/31.6	9-20	.450	4-7	.571	4-5	.800	6	13	19	9.5	5-0	2	3	2	2	26	13.0
TOTAL FO	R SHSU	2-2	63/31.6	9-20	.450	4-7	.571	4-5	.800	6	13	19	9.5	5-0	2	3	2	2	26	13.0
тот	AL	27-2	356/13.2	35-83	.422	8-24	.333	13-19	.684	21	56	77	2.9	30-0	27	24	3	10	91	3.4

#### **Single Game Highs**

	N/ 1	
Statistic	Value	
Points	15	at Tarleton St. 11/09/24
Rebounds	11	at Tarleton St. 11/09/24
Assists	4	vs UIW 12/11/22
Steals	2	vs TCU 02/17/24
Blocks	1	at Nevada 11/04/24, at Tarleton St. 11/09/24, at BYU 02/10/24
FG Made	6	at Tarleton St. 11/09/24
FG Attempts	13	at Tarleton St. 11/09/24
3FG Made	3	at Tarleton St. 11/09/24
3FG Attempts	5	at Tarleton St. 11/09/24
FT Made	4	vs Oklahoma 01/30/24, at Nevada 11/04/24
FT Attempts	5	at Nevada 11/04/24

Dorian **FINISTER** <u>Guard • 6-5 • 185 lbs • Jr. • New Orleans, La. (G.W. Carver Collegiate Academy/Kansas St.)</u>

#### **GAME-BY-GAME STATISTICS**

#### #2 FINISTER, Dorian

				Tota	al	3-Point	ers	Free th	rows	I	Rebo	unds	5						
Opponent	Date	GS	MIN	FG-FGA	РСТ	3FG-3FGA	PCT	FT-FTA	РСТ	OFF	DEF	тот	AVG	PF	A T	O BL	K ST	L PTS	AVG
at Nevada	11/04/2024	*	31:48	3-7	.429	1-2	.500	4-5	.800	3	5	8	8.0	4	2	1	1	1 11	11.0
at Tarleton St.	11/09/2024	*	31:27	6-13	.462	3-5	.600	0-0	.000	3	8	11	9.5	1	0	2	1	1 15	13.0
Totals		2	63:15	9-20	.450	4-7	.571	4-5	.800	6	13	19	9.5	5	2	3	2	2 26	13.0

#### Player Averages

Games Played	Minutes/ game	Points/ game	FG Pct	3FG Pct	FT Pct	Rebounds/ game	Assists/ game	Turnovers/ game	Assist/Turnover ratio	Steals/ game	Blocks/ game
2	31.6	13.0	45.0	57.1	80.0	9.5	1.0	1.5	0.7	1.0	1.0

#3 WILKERSON, Lamar

at Nevada 11/04/2024 \* 35:55 4-15 .267 at Tarleton St. 11/09/2024 \* 21:04 5-10 .500

game

Opponent

Totals

Player Averages Games Played

Minutes/

game



#### **WILKERSON**

#### 2023-24

Lamar

WILKERSON

0 0 26 13.0

Blocks/

game

0.0

Steals/

game

0.0

Guard • 6-4 • 205 lbs • Sr. • Ashdown, Ark. (Ashdown HS / Three Rivers CC)

Free throws

.500

Turnovers/

game

Date GS MIN FG-FGA PCT 3FG-3FGA PCT FT-FTA PCT OFF DEF TOT AVG PF A TO BLK STL PTS AVG

Rebounds

 2
 0
 2
 2.0
 3
 1
 2
 0
 0
 11
 11.0

 0
 1
 1
 1.5
 4
 3
 1
 0
 0
 15
 13.0

3 1.5 7 4 3

Assist/Turnover

ratio

**GAME-BY-GAME STATISTICS** 

.375 0-0 .000

.500 2-4 .500 2 1

.750 2-4

Assists/

20

ga

3-Pointers

3-8

3-4

6-12

Rebounds/

game

Total

50.0 50.0

2 56:59 9-25 .360

Points/ game FG Pct 3FG Pct FT Pct

13.0 36.0

Was named first-team All-Conference USA after leading the team in scoring at 13.8 and made 52 3-point baskets (52 for 150, 34.7 percent) ... scored a career-high 27 points in a win at Middle Tennessee (1/13/24) ... finished with 23 double-digit scoring games ... was named the CUSA Player of the Week during the week of Nov. 20-25.

#### SAM HOUSTON CAREER STATISTICS

#### SCROGGINS. Kian

		/	-																	
				Field G	oals	3-Poi	nt	F-Thro	ws		Rebo	unds							Sco	ring
SEASON	TEAM	GP-GS	MIN/AVG	FG-FGA	FG%	3FG-3FGA	3FG%	FT-FTA	FT%	OFF	DEF	тот	AVG	PF-FO	Α	то	BLK	STL	PTS	AVG
2020-21	SHSU	18-0	135/7.5	24-38	.632	0-0	.000	6-11	.545	19	36	55	3.1	25-0	10	7	4	7	54	3.0
2021-22	SHSU	28-1	273/9.8	33-66	.500	0-1	.000	20-28	.714	31	42	73	2.6	68-3	5	21	2	4	86	3.1
2022-23	SHSU	34-1	488/14.4	58-104	.558	0-0	.000	37-53	.698	47	53	100	2.9	66-1	20	35	2	22	153	4.5
2023-24	SHSU	32-5	561/17.5	75-139	.540	1-5	.200	40-68	.588	67	121	188	5.9	69-3	16	27	4	16	191	6.0
2024-25	SHSU	2-0	38/18.9	5-9	.556	1-2	.500	11-15	.733	3	7	10	5.0	8-0	1	7	1	1	22	11.0
тот	AL	114-7	1495/13.1	195-356	.548	2-8	.250	114-175	.651	167	259	426	3.7	236-7	52	97	13	50	506	4.4

Statistic	Value	
Points	19	vs Grambling 11/22/23
Rebounds	13	vs FIU 03/13/24
Assists	3	vs Dallas Christian 12/04/20, vs Abilene Christian 03/03/23
Steals	3	vs Western Ky. 01/10/24, at Louisiana Tech 03/07/24, vs Arlington Baptist 12/20/22
Blocks	2	vs Schreiner 12/02/21, vs Southeastern La. 02/10/21
FG Made	8	vs Grambling 11/22/23
FG Attempts	9	vs Grambling 11/22/23
3FG Made	1	at Oklahoma St. 11/12/23, at Nevada 11/04/24
3FG Attempts	1	8 times
FT Made	7	at Oklahoma St. 12/06/22
		<b>C</b>

## 17 • Sam Houston -at- Baylor



#### 2023-24

Played in 32 games, making 11 starts as a transfer last season ... averaged 18.6 minutes per game while splitting time as the starting point guard ... was fifth on the team with 7. 3 points per game and was second on the team with 80 rebounds ... scored career-highs with 17 points in a win over Western Kentucky (1/10/24) and Middle Tennessee (3/2/24)

## Marcus BOYKIN Guard • 6-1 • 190 lbs • Jr. • Clinton, N.C. (Trinity Christian School / Barton College)

## GAME-BY-GAME STATISTICS

### #5 BOYKIN, Marcus

				Tota	al	3-Point	ers	Free t	hrows	F	lebo	und	s							
Opponent	Date	GS	MIN	FG-FGA	РСТ	3FG-3FGA	РСТ	FT-FTA	PCT	OFF	DEF	тот	AVG	PF	Α	то	BLK	STL	PTS	AVG
at Nevada	11/04/2024	*	24:52	5-10	.500	0-3	.000	7-7	1.000	0	1	1	1.0	4	4	2	0	1	17	17.0
at Tarleton St.	11/09/2024	*	24:00	3-4	.750	1-1	1.000	1-4	.250	1	1	2	1.5	0	6	4	0	4	8	12.5
Totals		2	48:52	8-14	.571	1-4	.250	8-11	.727	1	2	3	1.5	4	10	6	0	5	25	12.5

#### **Player Averages**

Games Played	Minutes/ game	Points/ game	FG Pct	3FG Pct	FT Pct	Rebounds/ game	Assists/ game	Turnovers/ game	Assist/Turnover ratio	Steals/ game	Blocks/ game
2	24.4	12.5	57.1	25.0	72.7	1.5	5.0	3.0	1.7	2.5	0.0

#### SAM HOUSTON CAREER STATISTICS

BOYKIN	l, Marc	cus																		
				Field Go	als	3-Poir	nt	F-Thro	ws		Rebo	unds							Scol	ring
SEASON	TEAM	GP-GS	MIN/AVG	FG-FGA	FG%	3FG-3FGA	3FG%	FT-FTA	FT%	OFF	DEF	тот	AVG	PF-FO	Α	то	BLK	STL	PTS	AVG
2020-21	Barton	12-8	298/24.8	50-105	.476	1-6	.167	40-57	.702	33	41	74	6.2	30-1	29	24	5	9	141	11.8
2021-22	Barton	30-29	940/31.3	152-353	.431	20-56	.357	115-170	.676	64	140	204	6.8	69-1	110	72	15	47	439	14.6
2022-23	Barton	28-25	909/32.5	201-423	.475	23-71	.324	179-219	.817	55	133	188	6.7	59-0	87	72	24	49	604	21.6
2023-24	SHSU	32-11	595/18.6	68-159	.428	17-45	.378	79-119	.664	5	55	60	1.9	65-1	80	63	6	20	232	7.3
2024-25	SHSU	2-2	49/24.4	8-14	.571	1-4	.250	8-11	.727	1	2	3	1.5	4-0	10	6	0	5	25	12.5
TOTAL FO	R SHSU	34-13	644/18.9	76-173	.439	18-49	.367	87-130	.669	6	57	63	1.9	69-1	90	69	6	25	257	7.6
TOTAL FOR SHSU TOTAL		104-75	2790/26.8	479-1054	.454	62-182	.341	421-576	.731	158	371	529	5.1	227-3	316	237	50	130	1441	13.9

Statistic	Value	
Points	42	at Emmanuel (GA) 01/04/23
Rebounds	17	vs Erskine 01/24/22
Assists	10	vs Southern Wesleyan 11/22/22
Steals	4	4 times
Blocks	3	vs Francis Marion 02/15/23, at Francis Marion 01/24/23
FG Made	15	at Emmanuel (GA) 01/04/23
FG Attempts	23	vs Converse 03/03/23
3FG Made	6	at Lees-McRae 02/24/22, at North Greenville 12/03/22
3FG Attempts	8	at North Greenville 12/03/22
FT Made	15	vs UNC Pembroke 01/18/23
FT Attempts	17	vs Virginia St. 11/20/21, vs UNC Pembroke 01/18/23

#6 FORD, Jaxson

Player Averages Games Played

at Tarleton St. 11/09/2024

Minutes/ game

93

Date 11/04/2024

Opponent

at Nevada

Totals



Jaxson

FORD

High School

Ford was a three-time academic all-district selection, three-time first-team All District 5-6A honoree and in the 22-23 season, Ford was named Star Local Media Defensive Player of the Year while recording 23 double-doubles ... starred in AAU for Nike EYBL Team Griffin and Max Level Elite for the PR016 circuit where he finished in the top 10 in rebounds per game and garnered honorable mention for PR016

#### SAM HOUSTON CAREER STATISTICS

Forward • 6-7 • 215 lbs • Fr. • Propser, Texas (Prosper HS/Link Academy)

Free throws

GS MIN FG-FGA PCT 3FG-3FGA PCT FT-FTA PCT OFF DEF TOT AVG PF A TO BLK STL PTS AVG

.000 3

Turnovers/

game

Rebounds

4

3

1 0

 1
 1
 1.0
 1
 0
 0
 0
 0
 2
 2.0

 3
 6
 3.5
 5
 0
 2
 1
 0
 0
 1.0

0 2 1.0

Blocks/

game

0.5

1

Steals/

game

0.0

7 3.5 6 0 2

Assist/Turnover

ratio

**GAME-BY-GAME STATISTICS** 

.000 0-0 .000 0

.000 0-2 .000

.000 0-2

Assists/

game

3-Pointers

0-0

0-0

0-0

Rebounds/

Total

1-1

1-2

3FG Pct FT Pct

1.000

.000

.500

06:45

11:47 0-1

FG Pct

0 18:32

Points/

game

1.0 50.0 0.0 0.0

#### FORD, Jaxson

				Field G	ioals	3-Poir	nt	F-Thr	ows	F	Rebo	unds	5						Sco	oring
SEASON	TEAM	GP-GS	MIN/AVG	FG-FGA	FG%	3FG-3FGA	3FG%	FT-FTA	FT%	OFF	DEF	тот	AVG	PF-FO	Α	то	BLK	STL	PTS	AVG
2024-25	SHSU	2-0	19/9.3	1-2	.500	0-0	.000	0-2	.000	3	4	7	3.5	6-1	0	2	1	0	2	1.0
тот	4L	2-0	19/9.3	1-2	.500	0-0	.000	0-2	.000	3	4	7	3.5	6-1	0	2	1	0	2	1.0

Statistic	Value	
Points	2	at Nevada 11/04/24
Rebounds	6	at Tarleton St. 11/09/24
Blocks	1	at Tarleton St. 11/09/24
FG Made	1	at Nevada 11/04/24
FG Attempts	1	at Tarleton St. 11/09/24, at Nevada 11/04/24
FT Attempts	2	at Tarleton St. 11/09/24



#### 2023-24

Had a breakout season as a junior, playing in 33 games with 28 starts . . . became a starter due to injuries and stepped in to average 8.1 points per game, third best on the team, along with 3.6 rebounds . . . shot 43 percent from the field and 83 percent from the free throw line . . . scored a career-high 20 points in a win over Dallas

#### SAM HOUSTON CAREER STATISTICS

NETLAND, V	laue																
			Field (	Goals	3-Poi	nt	F-Thr	ows	Reb	ound	5						Scoring
SEASON TEAM	GP-GS	MIN/AVG	FG-FGA	FG%	3FG-3FGA	3FG%	FT-FTA	FT%	OFF DEF	тот	AVG	PF-FO	A	то	BLK	STL	PTS AVG
2024-25 SHSU	1-0	3/3.1	1-1	1.000	1-1	1.000	0-0	.000	0 1	1	1.0	0-0	0	1	0	0	3 3.0
TOTAL	1-0	3/3.1	1-1	1.000	1-1	1.000	0-0	.000	0 1	1	1.0	0-0	0	1	0	0	3 3.0

#### NEYLAND, Wade

#### **Single Game Highs**

Statistic	Value	
Points	3	at Tarleton St. 11/09/24
Rebounds	1	at Tarleton St. 11/09/24
FG Made	1	at Tarleton St. 11/09/24
FG Attempts	1	at Tarleton St. 11/09/24
3FG Made	1	at Tarleton St. 11/09/24
3FG Attempts	1	at Tarleton St. 11/09/24

#### **NICHOLAS JR., Damon**

				Field G	oals	3-Poir	nt	F-Thre	ows		Rebo	unds							Sco	ring
SEASON	I TEAM	GP-GS	MIN/AVG	FG-FGA	FG%	3FG-3FGA	3FG%	FT-FTA	FT%	OFF	DEF	тот	AVG	PF-FO	Α	то	BLK	STL	PTS	AVG
2021-22	SHSU	27-1	298/11.0	24-77	.312	4-14	.286	17-24	.708	31	41	72	2.7	35-0	13	18	0	19	69	2.6
2022-23	SHSU	31-0	419/13.5	55-111	.495	9-33	.273	20-27	.741	35	55	90	2.9	28-0	16	18	5	16	139	4.5
2023-24	SHSU	33-28	827/25.1	99-235	.421	28-76	.368	40-61	.656	70	108	178	5.4	64-0	37	30	8	46	266	8.1
тот	AL	91-29	1544/17.0	178-423	.421	41-123	.333	77-112	.688	136	204	340	3.7	127-0	66	66	13	81	474	5.2

## NICHOLAS JR.

Guard • 6-4 • 195 lbs • Sr. • Duncanville, Texas (Duncanville HS)

**GAME-BY-GAME STATISTICS** 





## Wade **NEYLAND** Guard • 6-2 • 200 lbs • Fr. • Centerville, Texas (Centerville HS)

### GAME-BY-GAME STATISTICS

#### #11 NEYLAND, Wade

				Tot	al	3-Point	ers	Free th	rows	F	Rebo	und	5							
Opponent	Date	GS	MIN	FG-FGA	PCT	3FG-3FGA	PCT	FT-FTA	РСТ	OFF	DEF	тот	AVG	PF	A	то	BLK	STL	PTS	AVG
at Tarleton St.	11/09/2024		03:03	1-1	1.000	1-1	1.000	0-0	.000	0	1	1	1.0	0	0	1	0	0	3	3.0
Totals		0	03:03	1-1	1.000	1-1	1.000	0-0	.000	0	1	1	1.0	0	0	1	0	0	3	3.0

#### Player Averages

	Games Played	Minutes/ game	Points/ game	FG Pct	3FG Pct	FT Pct	Rebounds/ game	Assists/ game	Turnovers/ game	Assist/Turnover ratio	Steals/ game	Blocks/ game
[	1	3.1	3.0	100.0	100.0	0.0	1.0	0.0	1.0	0.0	0.0	0.0

#### SAM HOUSTON CAREER STATISTICS

#### NEYLAND, Wade

				Field (	Goals	3-Poi	nt	F-Thr	ows	F	Rebo	unds						Scor	ing
SEASON	TEAM	GP-GS	MIN/AVG	FG-FGA	FG%	3FG-3FGA	3FG%	FT-FTA	FT%	OFF	DEF	TOT AV	PF-FO	A	то	BLK	STL	PTS /	٩VG
2024-25	SHSU	1-0	3/3.1	1-1	1.000	1-1	1.000	0-0	.000	0	1	1 1.0	0-0	0	1	0	0	3	3.0
тот	AL	1-0	3/3.1	1-1	1.000	1-1	1.000	0-0	.000	0	1	1 1.0	0-0	0	1	0	0	3	3.0

Statistic	Value	
Points	3	at Tarleton St. 11/09/24
Rebounds	1	at Tarleton St. 11/09/24
FG Made	1	at Tarleton St. 11/09/24
FG Attempts	1	at Tarleton St. 11/09/24
3FG Made	1	at Tarleton St. 11/09/24
3FG Attempts	1	at Tarleton St. 11/09/24



## High School

While at Edgewater, Taylor was a three time All-District 6-6A selection and two time All-Metro Team honoree. During the 22-23 season, he earned a second-team Orlando Sentinel selection which crowns the best high school players in the greater Orlando area. This past summer, Taylor starred for Judah Nation, one of the top teams in PRO16 Circuit.

## 

Guard • 6-1 • 180 lbs • Fr. • Orlando, Fla. (Edgewater HS/The Rock School)

### **GAME-BY-GAME STATISTICS**

#12 TAYLOF	R, Erik																			
				Tota	al	3-Point	ers	Free th	rows		Rebo	ound	s							
Opponent	Date	GS	MIN	FG-FGA	PCT	3FG-3FGA	РСТ	FT-FTA	PCT	OFF	DEF	тот	AVG	PF	Α	то	BLK	STL	PTS	AVG
at Tarleton St.	11/09/2024		09:07	2-4	.500	1-3	.333	0-0	.000	0	1	1	1.0	0	1	1	0	0	5	5.0
Totals		0	09:07	2-4	.500	1-3	.333	0-0	.000	0	1	1	1.0	0	1	1	0	0	5	5.0

Player A	Averages										
Games Played	Minutes/ game	Points/ game	FG Pct	3FG Pct	FT Pct	Rebounds/ game	Assists/ game	Turnovers/ game	Assist/Turnover ratio	Steals/ game	Blocks/ game
1	9.1	5.0	50.0	33.3	0.0	1.0	1.0	1.0	1.0	0.0	0.0

### SAM HOUSTON CAREER STATISTICS

#### **TAYLOR, Erik**

				Field G	ioals	3-Poiı	nt	F-Thr	ows	F	Rebo	unds	5						Sco	oring
SEASON	TEAM	GP-GS	MIN/AVG	FG-FGA	FG%	3FG-3FGA	3FG%	FT-FTA	FT%	OFF	DEF	тот	AVG	PF-FO	A	то	BLK	STL	PTS	AVG
2024-25	SHSU	1-0	9/9.1	2-4	.500	1-3	.333	0-0	.000	0	1	1	1.0	0-0	1	1	0	0	5	5.0
тот	AL	1-0	9/9.1	2-4	.500	1-3	.333	0-0	.000	0	1	1	1.0	0-0	1	1	0	0	5	5.0

Statistic	Value	
Points	5	at Tarleton St. 11/09/24
Rebounds	1	at Tarleton St. 11/09/24
Assists	1	at Tarleton St. 11/09/24
FG Made	2	at Tarleton St. 11/09/24
FG Attempts	4	at Tarleton St. 11/09/24
3FG Made	1	at Tarleton St. 11/09/24
3FG Attempts	3	at Tarleton St. 11/09/24

## 22 • Sam Houston -at- Baylor



Jackson **ROGERS** Guard • 6-3 • 205 lbs • Fr. • Murphy, Texas (Wylie HS)

### **GAME-BY-GAME STATISTICS**

#### #22 ROGERS, Jackson

	arleton St. 11/09/2024 (				al	3-Point	ers	Free th	rows		Rebo	unds	5							
Opponent	Date	GS	MIN	FG-FGA	PCT	3FG-3FGA	PCT	FT-FTA	PCT	OFF	DEF	тот	AVG	PF	A	то	BLK	STL F	PTS	AVG
at Tarleton St.	11/09/2024		03:03	1-1	1.000	1-1	1.000	0-0	.000	0	2	2	2.0	0	0	0	0	0	3	3.0
Totals		0	03:03	1-1	1.000	1-1	1.000	0-0	.000	0	2	2	2.0	0	0	0	0	0	3	3.0

Player Averages
-----------------

Games Played	Minutes/ game	Points/ game	FG Pct	3FG Pct	FT Pct	Rebounds/ game	Assists/ game	Turnovers/ game	Assist/Turnover ratio	Steals/ game	Blocks/ game
1	3.1	3.0	100.0	100.0	0.0	2.0	0.0	0.0	0.0	0.0	0.0

### SAM HOUSTON CAREER STATISTICS

#### **ROGERS**, Jackson

				Field	Goals	3-Poi	nt	F-Thr	ows		Rebo	unds						Sco	ring
SEASON	TEAM	GP-GS	MIN/AVG	FG-FGA	FG%	3FG-3FGA	3FG%	FT-FTA	FT%	OFF	DEF	TOT AV	FF-FO	Α	TO I	BLK	STL	PTS	AVG
2024-25	SHSU	1-0	3/3.1	1-1	1.000	1-1	1.000	0-0	.000	0	2	2 2.0	0-0	0	0	0	0	3	3.0
TOTA	۹L	1-0	3/3.1	1-1	1.000	1-1	1.000	0-0	.000	0	2	2 2.0	0-0	0	0	0	0	3	3.0

Statistic	Value	
Points	3	at Tarleton St. 11/09/24
Rebounds	2	at Tarleton St. 11/09/24
FG Made	1	at Tarleton St. 11/09/24
FG Attempts	1	at Tarleton St. 11/09/24
3FG Made	1	at Tarleton St. 11/09/24
3FG Attempts	1	at Tarleton St. 11/09/24

Cheikh

DIAYE

N

Forward • 6-10 • 215 lbs • Fr. • Louga, Senegal (Riviera Prep/Prestige Sports Academy) GAME-BY-GAME STATISTICS

## High School

The ESPN three-star recruit for the class of 2023 had offers from FIU, Jacksonville State and Tarleton ... played at Riviera Prep in Miami where he won a state championship and can score inside and out. After injuring his knee his senior year, he went to the Prestige Sports Academy in Fort Lauderdale, Florida.

SAM HOUSTON CAREER STATISTICS



#### 2023-24

Preseason All-Conference selection ... limited to 26 games due to injury, making seven starts ... was fourth on the team in scoring at 7.8 points per game to go along with 3.1 rebounds ... shot 40 percent from the floor and 78 percent from the free throw line ... scored in double figures eight times including a season-high 18 points in a win at Western Kentucky (2/1/24).

## Cameron HUEFNER

Forward • 6-8 • 230 lbs • Sr. • Adelaide, Australia (St. Peter's College/Pittsburg State)

#### **GAME-BY-GAME STATISTICS**

#### #25 HUEFNER, Cameron

				Tota	al	3-Pointe	ers	Free t	hrows	R	lebo	unds	5							
Opponent	Date	GS	MIN	FG-FGA	РСТ	3FG-3FGA	РСТ	FT-FTA	PCT	OFF	DEF	тот	AVG	PF	Α	то	BLK	STL	PTS	AVG
at Nevada	11/04/2024	*	09:12	1-5	.200	0-2	.000	0-0	.000	1	2	3	3.0	4	0	1	0	0	2	2.0
at Tarleton St.	11/09/2024	*	19:28	2-6	.333	2-3	.667	5-5	1.000	1	1	2	2.5	2	1	0	0	1	11	6.5
Totals		2	28:40	3-11	.273	2-5	.400	5-5	1.000	2	3	5	2.5	6	1	1	0	1	13	6.5

#### Player Averages

Gan Play		Minutes/ game	Points/ game	FG Pct	3FG Pct	FT Pct	Rebounds/ game	Assists/ game	Turnovers/ game	Assist/Turnover ratio	Steals/ game	Blocks/ game
	2	14.3	6.5	27.3	40.0	100.0	2.5	0.5	0.5	1.0	0.5	0.0

#### SAM HOUSTON CAREER STATISTICS

HUEFN	ER, C	Camer	on																	
				Field G	oals	3-Poir	nt	F-Thre	ows		Rebo	unds							Scol	ring
SEASON	TEAM	GP-GS	MIN/AVG	FG-FGA	FG%	3FG-3FGA	3FG%	FT-FTA	FT%	OFF	DEF	тот	AVG	PF-FO	Α	то	BLK	STL	PTS	AVG
2022-23	SHSU	33-25	694/21.0	107-254	.421	48-115	.417	62-77	.805	31	68	99	3.0	84-1	24	61	9	24	324	9.8
2023-24	SHSU	26-7	502/19.3	67-167	.401	30-91	.330	39-50	.780	21	59	80	3.1	55-1	15	41	1	9	203	7.8
2024-25	SHSU	2-2	29/14.3	3-11	.273	2-5	.400	5-5	1.000	2	3	5	2.5	6-0	1	1	0	1	13	6.5
тот	AL	61-34	1224/20.1	177-432	.410	80-211	.379	106-132	.803	54	130	184	3.0	145-2	40	103	10	34	540	8.9

Statistic	Value	
Points	22	vs South Dakota 11/23/22
Rebounds	7	4 times
Assists	3	vs UTRGV 01/21/23, at UT Arlington 02/04/23
Steals	3	vs UTRGV 01/21/23, vs California Baptist 02/23/23
Blocks	2	vs LeTourneau 11/14/22, at Santa Clara 03/15/23
FG Made	9	vs South Dakota 11/23/22
FG Attempts	14	at Tarleton St. 02/18/23
3FG Made	5	at Tarleton St. 02/18/23
3FG Attempts	9	at Tarleton St. 02/18/23, at Western Ky. 02/01/24
FT Made	9	vs UTRGV 01/21/23
FT Attempts	10	vs UTRGV 01/21/23

#34 SAKHO, Kalifa

Player Averages Games Minutes/ Played game

Opponent at Nevada

Totals

Date

at Tarleton St. 11/09/2024 \* 19:17

20

11/04/2024 \*

Points/


game

45

21:13

36.4

2 40:30



#### SAKHO

#### Utah State

Kalifa

SAKHO

Sakho appeared in 33 games last season for Utah State, which won the Mountain West Conference ... was also previously a Top 100 junior college recruit and was regarded as one of the top junior college forward prospects in the 2023 class ... in the 33 games he appeared in last season, Sakho scored 89 points and grabbed 56 rebounds.

#### SAM HOUSTON CAREER STATISTICS

Forward • 6-11 • 230 lbs • Sr. • Rouen, France (South Plains College/Utah State)

Free throws

1-3

Assists/

game

1 5

GS MIN FG-FGA PCT 3FG-3FGA PCT FT-FTA PCT OFF DEF TOT AVG PF A TO BLK STL PTS AVG

.333

Turnovers/

game

1

Rebounds

3.0 4 3 1

Assist/Turnover

ratio

3 3.0 2 0 2

6 3.0 6 3 3

1 1 5 5.0

3 3 4 4.5

4 4 9 4.5

Steals/

game

2.0

Blocks/

game

2.0

3

**GAME-BY-GAME STATISTICS** 

.000

.000 0-0 .000

.000 1-3 .333 3 3

3-Pointers

0-0

0-0

0-0

Rebounds/

game

Total

4-11 .364

2-5

2-6 .333

FG Pct 3FG Pct FT Pct

0.0 33.3

.400

#### SAKHO, Kalifa

				Field G	ioals	3-Poi	nt	F-Thr	ows	F	Rebo	unds	5						Sco	ring
SEASON	TEAM	GP-GS	MIN/AVG	FG-FGA	FG%	3FG-3FGA	3FG%	FT-FTA	FT%	OFF	DEF	тот	AVG	PF-FO	Α	то	BLK	STL	PTS	AVG
2023-24	USU	33-0	335/10.2	35-53	.660	0-0	.000	19-33	.576	24	32	56	1.7	53-0	5	12	15	6	89	2.7
2024-25	SHSU	2-2	41/20.3	4-11	.364	0-0	.000	1-3	.333	3	3	6	3.0	6-0	3	3	4	4	9	4.5
TOTAL FO	R SHSU	2-2	41/20.3	4-11	.364	0-0	.000	1-3	.333	3	3	6	3.0	6-0	3	3	4	4	9	4.5
тоти	4L	35-2	376/10.7	39-64	.609	0-0	.000	20-36	.556	27	35	62	1.8	59-0	8	15	19	10	98	2.8

Statistic	Value	
Points	8	vs San Diego 12/06/23
Rebounds	5	vs South Dakota Mines 11/06/23, at UNLV 01/13/24
Assists	3	at Nevada 11/04/24
Steals	3	at Tarleton St. 11/09/24
Blocks	3	vs South Dakota Mines 11/06/23, at Tarleton St. 11/09/24
FG Made	4	vs San Diego 12/06/23
FG Attempts	6	at Tarleton St. 11/09/24
FT Made	2	7 times
FT Attempts	4	4 times

## 26 • Sam Houston -at- Baylor



#### 2023-24

Became a key contributor for the Bearkats as a junior, appearing in 32 games and making five starts ... averaged a career-high with 6.0 points and 5.9 rebounds per game, which was second on the team ... shot 54 percent from the field ... scored a career-high 19 points in a win over Grambling (11/22/23) ... grabbed a career-high 13 boards in a win over FIU (3/13/24) in the CUSA Tournament in Hutsville, Ala.

## **SCROGGINS**

Forward • 6-7 • 235 lbs • So. • Raymore, Mo. (Raymore-Peculiar HS)

### **GAME-BY-GAME STATISTICS**

#### #40 SCROGGINS, Kian

				Tota	al	3-Point	ers	Free th	rows	R	ebo	unds	5							
Opponent	Date	GS	MIN	FG-FGA	РСТ	3FG-3FGA	PCT	FT-FTA	PCT	OFF [	DEF	тот	AVG	PF	A	то	BLK	STL	PTS	AVG
at Nevada	11/04/2024		18:47	1-3	.333	1-1	1.000	5-6	.833	0	2	2	2.0	4	1	3	1	1	8	8.0
at Tarleton St.	11/09/2024		19:01	4-6	.667	0-1	.000	6-9	.667	3	5	8	5.0	4	0	4	0	0	14	11.0
Totals		0	37:48	5-9	.556	1-2	.500	11-15	.733	3	7	10	5.0	8	1	7	1	1	22	11.0

#### **Player Averages**

Games Played	Minutes/ game	Points/ game	FG Pct	3FG Pct	FT Pct	Rebounds/ game	Assists/ game	Turnovers/ game	Assist/Turnover ratio	Steals/ game	Blocks/ game
2	18.9	11.0	55.6	50.0	73.3	5.0	0.5	3.5	0.1	0.5	0.5

#### SAM HOUSTON/TCU CAREER STATISTICS

SCROG	GINS	, Kian	1																	
				Field G	oals	3-Poi	nt	F-Thro	ws		Rebo	unds							Sco	ring
SEASON	TEAM	GP-GS	MIN/AVG	FG-FGA	FG%	3FG-3FGA	3FG%	FT-FTA	FT%	OFF	DEF	тот	AVG	PF-FO	Α	то	BLK	STL	PTS	AVG
2020-21	SHSU	18-0	135/7.5	24-38	.632	0-0	.000	6-11	.545	19	36	55	3.1	25-0	10	7	4	7	54	3.0
2021-22	SHSU	28-1	273/9.8	33-66	.500	0-1	.000	20-28	.714	31	42	73	2.6	68-3	5	21	2	4	86	3.1
2022-23	SHSU	34-1	488/14.4	58-104	.558	0-0	.000	37-53	.698	47	53	100	2.9	66-1	20	35	2	22	153	4.5
2023-24	SHSU	32-5	561/17.5	75-139	.540	1-5	.200	40-68	.588	67	121	188	5.9	69-3	16	27	4	16	191	6.0
2024-25	SHSU	2-0	38/18.9	5-9	.556	1-2	.500	11-15	.733	3	7	10	5.0	8-0	1	7	1	1	22	11.0
тот	AL	114-7	1495/13.1	195-356	.548	2-8	.250	114-175	.651	167	259	426	3.7	236-7	52	97	13	50	506	4.4

Statistic	Value	
Points	19	vs Grambling 11/22/23
Rebounds	13	vs FIU 03/13/24
Assists	3	vs Dallas Christian 12/04/20, vs Abilene Christian 03/03/23
Steals	3	vs Western Ky. 01/10/24, at Louisiana Tech 03/07/24, vs Arlington Baptist 12/20/22
Blocks	2	vs Schreiner 12/02/21, vs Southeastern La. 02/10/21
FG Made	8	vs Grambling 11/22/23
FG Attempts	9	vs Grambling 11/22/23
3FG Made	1	at Oklahoma St. 11/12/23, at Nevada 11/04/24
3FG Attempts	1	8 times
FT Made	7	at Oklahoma St. 12/06/22
FT Attempts	9	at Tarleton St. 11/09/24


Josiah **HAMMONS** Guard • 6-2 • 185 lbs • Sr. • Chicago (Curie HS/Truman College/Incarnate Word)

#### **GAME-BY-GAME STATISTICS**

#57 HAMM0	ONS, Josia	h																		
				Tota	al	3-Pointe	ers	Free t	nrows		Rebo	und	5							
Opponent	Date	GS	MIN	FG-FGA	РСТ	3FG-3FGA	РСТ	FT-FTA	PCT	OFF	DEF	тот	AVG	PF	A	то	BLK	STL	PTS	AVG
at Nevada	11/04/2024		32:16	5-9	.556	4-8	.500	0-0	.000	0	2	2	2.0	2	0	1	0	0	14	14.0
at Tarleton St.	11/09/2024		13:49	2-7	.286	1-6	.167	1-1	1.000	0	1	1	1.5	2	0	0	0	1	6	10.0
Totals		0	46:05	7-16	.438	5-14	.357	1-1	1.000	0	3	3	1.5	4	0	1	0	1	20	10.0

#### **Player Averages**

Games Played	Minutes/ game	Points/ game	FG Pct	3FG Pct	FT Pct	Rebounds/ game	Assists/ game	Turnovers/ game	Assist/Turnover ratio	Steals/ game	Blocks/ game
2	23.0	10.0	43.8	35.7	100.0	1.5	0.0	0.5	0.0	0.5	0.0



#### HAMMONS

#### Incarnate Word

Hammons was second on the team in scoring at 12.5 points per game ... led the Cardinals in 3-pointers made with 81 ... ranked near the top of the Southland Conference in multiple statistical categories during league play, finishing fifth in 3-point percentage (36 percent) and second in 3-pointers made per game (2.7).

#### SAM HOUSTON CAREER STATISTICS

#### HAMMONS, Josiah

	,																			
				Field G	oals	3-Poir	nt	F-Th	rows		Rebo	ounds							Sco	ring
SEASON	TEAM	GP-GS	MIN/AVG	FG-FGA	FG%	3FG-3FGA	3FG%	FT-FTA	FT%	OFF	DEF	тот	AVG	PF-FO	Α	то	BLK	STL	PTS	AVG
2023-24	UIW	30-23	885/29.5	108-290	.372	81-228	.355	77-93	.828	11	88	99	3.3	65-0	36	42	5	24	374	12.5
2024-25	SHSU	2-0	46/23.0	7-16	.438	5-14	.357	1-1	1.000	0	3	3	1.5	4-0	0	1	0	1	20	10.0
TOTAL FO	R SHSU	2-0	46/23.0	7-16	.438	5-14	.357	1-1	1.000	0	3	3	1.5	4-0	0	1	0	1	20	10.0
тоти	AL	32-23	931/29.1	115-306	.376	86-242	.355	78-94	.830	11	91	102	3.2	69-0	36	43	5	25	394	12.3

Statistic	Value	
Points	26	vs McNeese 01/20/24
Rebounds	8	at New Orleans 02/03/24
Assists	5	at New Orleans 02/03/24
Steals	3	vs Jacksonville St. 11/22/23, vs McNeese 01/20/24, at A&M-Corpus Christi 03/06/24
Blocks	1	5 times
FG Made	8	vs McNeese 01/20/24
FG Attempts	16	at Tulsa 11/11/23, vs New Orleans 03/02/24
3FG Made	7	vs McNeese 01/20/24
3FG Attempts	13	at UTSA 11/25/23, vs Houston Christian 01/27/24
FT Made	7	4 times
FT Attempts	10	vs New Orleans 03/02/24

#### NEVADA 91, SAM HOUSTON 75

Game	Time:	7:00	PN
Game	Durati	00.	2-15

N	ТАА					S	am	H0 24 Lan	etball usto wor Ev 25 Men	n a	t Ne Cente	vad r, Rer	la				Offic	als: Na	te Harris	s. Josh	Attend	iration: 2:12 lance: 8,023 etta Graham
Sam	Houston - 75			Record: (	)-1																	
				FG	3P	FT	Re	bou	nds	Fo	uls	TP	AS	то	ST	Blo	cks	+/-	S	Shooti	ng By Pe	eriod
NO	Name		Mir		M-A	M-A	OR	DR	тот	PF	FD		-	10	31	BS	BA		1 <sup>st</sup> F	G%	12-31	38.7%
25	Cameron Hue	fner	F 09:1		0-2	0-0	1	2	3	4	1	2	0	1	0	0	1	-13	3	PT%	5-14	35.7%
34	Kalifa Sakho		F 21:1		0-0	1-3	1	2	з	4	2	5	3	1	1	1	0	-11	F	<b>T%</b>	5-6	83.3%
2	Dorian Finister		G 31:4		1-2	4-5	3	5	8	4	5	11	2	1	1	1	1	-15	2 <sup>nd</sup> F	G%	12-26	46.2%
з	Lamar Wilkers	on	G 35:5	5 4-15	3-8	0-0	2	0	2	3	1	11	1	2	0	0	2	-19	3	PT%	5-11	45.5%
5	Marcus Boyki	n	G 24:5	2 5-10	0-3	7-7	0	1	1	4	5	17	4	2	1	0	1	-10	F	т%	12-15	80%
40	Kian Scroggins	5	18:4	7 1-3	1-1	5-6	0	2	2	4	4	8	1	3	1	1	0	-5	GM F	G%	24-57	42.1%
0	Brennen Burns	3	19:1	2 2-2	1-1	0-0	1	1	2	1	0	5	4	0	0	0	0	-6	3	PT%	10-25	40.0%
57	Josiah Hamm	ons	32:1	6 5-9	4-8	0-0	0	2	2	2	1	14	0	1	0	0	0	0	F	T%	17-21	81.0%
6	Jaxson Ford		06:4	5 1-1	0-0	0-0	0	1	1	1	1	2	0	0	0	0	0	-1	-	Dead	Ball Rebo	ounds: 1.0
Tea	m						1	1	2			0		0								
Tota	ale			24-57	10-25	17-21	9	17	26	27	20	75	15	11	4	3	5	-16				
											т	echr	nical	FOL	lis:s	akh	o 1 <sup>st.</sup>	1:09				
Veva	da - 91			Record:		ET	B	hai	mdo	E		echr	nical	FOL	JIS:S			1:09		haati	ng Pu D	ariad
				FG	3P	FT			Inds		ouls	echr TP	AS		1	Blo	ocks	1:09			ng By Pe	
NO	Name		Mir	FG M-A	3P M-A	M-A	OR	DR	тот	PF	ouls FD	TP	AS	то	ST	Blo	BA	+/-	1 <sup>st</sup> F	G%	12-31	38.7%
<b>NO</b> 4	Name Tre Coleman		Mir F 32:3	FG M-A 3 3-10	3P M-A 2-6	M-A 5-6	оя 1	DR 2	тот 3	PF 2	FD 4	<b>TP</b>	<b>AS</b> 8	<b>TO</b>	<b>ST</b> 3	Blc BS 0	BA 1	*/- 27	1 <sup>st</sup> F 3	G% PT%	12-31 5-15	38.7% 33.3%
NO 4 7	Name Tre Coleman Brandon Love		Min F 32:3 F 21:2	FG M-A 3 3-10 0 3-4	3P M-A 2-6 0-0	M-A 5-6 0-2	0R 1 3	DR 2 2	тот 3 5	PF 2 2	FD 4 2	<b>TP</b> 13 6	<b>AS</b> 8	<b>TO</b> 1	<b>ST</b> 3	Blc BS 0 2	BA 1 0	+/- 27 21	1 <sup>st</sup> F 3 F	G% PT% T%	12-31 5-15 8-13	38.7% 33.3% 61.5%
NO 4 7 11	Name Tre Coleman Brandon Love Nick Davidsor		Min F 32:3 F 21:2 F 37:5	FG M-A 3 3-10 0 3-4 4 8-10	3P M-A 2-6 0-0 3-5	M-A 5-6 0-2 7-9	0R 1 3 2	DR 2 2 8	тот 3 5 10	PF 2 2 2	FD 4 2 8	<b>TP</b> 13 6 26	AS 8 0 3	<b>TO</b> 1 1 3	ST 3 1 2	Blc BS 0 2 2	BA 1 0 0	+/- 27 21 21	1 <sup>st</sup> F 3 F 2 <sup>nd</sup> F	=G% IPT% =T% =G%	12-31 5-15 8-13 18-22	38.7% 33.3% 61.5% 81.8%
NO 4 7 11 8	Name Tre Coleman Brandon Love Nick Davidsor Kobe Sanders		Min F 32:3 F 21:2 F 37:5 G 33:5	FG M-A 3 3-10 0 3-4 4 8-10 2 9-14	3P M-A 2-6 0-0 3-5 2-3	M-A 5-6 0-2 7-9 7-8	0R 1 3 2 0	DR 2 2 8 6	тот 3 5 10 6	PF 2 2 2 3	FD 4 2 8 8	TP 13 6 26 27	AS 8 0 3 4	1 1 3 3	<b>ST</b> 3 1 2 1	Blc BS 0 2 2 1	00000000000000000000000000000000000000	+/- 27 21 21 19	1 <sup>st</sup> F 3 F 2 <sup>nd</sup> F 3	G% PT% T% G% PT%	12-31 5-15 8-13 18-22 5-7	38.7% 33.3% 61.5% 81.8% 71.4%
NO 4 7 11 8 53	Name Tre Coleman Brandon Love Nick Davidsor Kobe Sanders Xavier DuSell		Min F 32:3 F 21:2 F 37:5 G 33:5 G 25:4	FG M-A 3 3-10 0 3-4 4 8-10 2 9-14 9 2-5	3P M-A 2-6 0-0 3-5 2-3 2-3	M-A 5-6 0-2 7-9 7-8 1-4	OR 1 3 2 0 2	DR 2 2 8 6 0	тот 3 5 10 6 2	PF 2 2 2 3 0	FD 4 2 8 8 1	TP 13 6 26 27 7	AS 8 0 3 4 0	1 1 3 3 0	ST 3 1 2 1 0	Blc BS 0 2 2 1 0	0 BA 1 0 0 1 0	+/- 27 21 21 19 9	1 <sup>st</sup> F 3 F 2 <sup>nd</sup> F 3 F	G% PT% T% G% PT% PT%	12-31 5-15 8-13 18-22 5-7 13-18	38.7% 33.3% 61.5% 81.8% 71.4% 72.2%
NO 4 7 11 8 53 20	Name Tre Coleman Brandon Love Nick Davidsor Kobe Sanders Xavier DuSell Daniel Foster		Min F 32:3 F 21:2 F 37:5 G 33:5 G 25:4 05:4	FG M-A 3 3-10 0 3-4 4 8-10 2 9-14 9 2-5 0 1-1	3P M-A 2-6 0-0 3-5 2-3 2-3 2-3 0-0	M-A 5-6 0-2 7-9 7-8 1-4 0-0	0R 1 3 2 0 2 0	DR 2 2 8 6 0 1	тот 3 5 10 6 2 1	PF 2 2 2 3 0 3	FD 4 2 8 8 1 1	TP 13 6 26 27 7 2	AS 8 0 3 4 0 1	TO 1 3 3 0 1	ST 3 1 2 1 0 0	Blc BS 0 2 2 1 0 0	BA 1 0 0 1 0 0	+/- 27 21 21 19 9 -3	1 <sup>st</sup> F 3 F 2 <sup>nd</sup> F 3 F GM F	-G% PT% -T% -G% PT% -T% -G%	12-31 5-15 8-13 18-22 5-7 13-18 30-53	38.7% 33.3% 61.5% 81.8% 71.4% 72.2% 56.6%
NO 4 7 11 8 53 20 42	Name Tre Coleman Brandon Love Nick Davidsor Kobe Sanders Xavier DuSell Daniel Foster K.J. Hymes		Min F 32:3 F 21:2 F 37:5 G 33:5 G 25:4 05:4 09:1	FG M-A 3 3-10 0 3-4 4 8-10 2 9-14 9 2-5 0 1-1 9 0-0	3P M-A 2-6 0-0 3-5 2-3 2-3 0-0 0-0 0-0	M-A 5-6 0-2 7-9 7-8 1-4 0-0 0-0	0R 1 3 2 0 2 0 1	DR 2 2 8 6 0 1 1	тот 3 5 10 6 2 1 2	PF 2 2 2 3 0 3 3 3	FD 4 2 8 8 1 1 0	TP 13 6 26 27 7 2 0	AS 8 0 3 4 0 1 0	TO 1 3 3 0 1 2	ST 3 1 2 1 0 0 0	Blc BS 0 2 2 1 0 0 0	0 BA 1 0 0 1 0 0 0 0 0	+/- 27 21 21 19 9 -3 -7	1 <sup>st</sup> F 3 F 2 <sup>nd</sup> F 3 F GM F 3	G% PT% G% PT% FT% G% PT%	12-31 5-15 8-13 18-22 5-7 13-18 30-53 10-22	38.7% 33.3% 61.5% 81.8% 71.4% 72.2% 56.6% 45.5%
NO 4 7 11 8 53 20 42 3	Name Tre Coleman Brandon Love Nick Davidsor Kobe Sanders Xavier DuSell Daniel Foster K.J. Hymes Tyler Rolison		Min F 32:3 F 21:2 F 37:5 G 33:5 G 25:4 05:4 09:1 15:5	FG M-A 3 3-10 0 3-4 4 8-10 2 9-14 9 2-5 0 1-1 9 0-0 3 2-5	3P M-A 2-6 0-0 3-5 2-3 2-3 2-3 0-0 0-0 0-0 1-3	M-A 5-6 0-2 7-9 7-8 1-4 0-0 0-0 1-2	0R 1 3 2 0 2 0 1 0	DR 2 2 8 6 0 1 1 1	TOT 3 5 10 6 2 1 2 1 2 1	PF 2 2 2 3 0 3 3 2	FD 4 2 8 1 1 0 1	TP 13 6 26 27 7 2 0 6	AS 8 0 3 4 0 1 0 0	TO 1 3 0 1 2 1	ST 3 1 2 1 0 0 0 1	Blc BS 0 2 2 1 0 0 0 0	0 BA 1 0 0 1 0 0 0 1 1 1 0 1 1 1 1 1 1 1 1 1 1 1 1 1	+/- 27 21 21 19 9 -3 -7 -3	1 <sup>st</sup> F 3 F 2 <sup>nd</sup> F 3 F GM F 3	G% PT% G% PT% PT% G% PT% T%	12-31 5-15 8-13 18-22 5-7 13-18 30-53 10-22 21-31	38.7% 33.3% 61.5% 81.8% 71.4% 72.2% 56.6% 45.5% 67.7%
NO 4 7 11 8 53 20 42 3 21	Name Tre Coleman Brandon Love Nick Davidsor Kobe Sanders Xavier DuSell Daniel Foster K.J. Hymes Tyler Rolison Justin McBridd	9	Min F 32:3 F 21:2 F 37:5 G 33:5 G 25:4 05:4 09:1 15:5 11:0	FG M-A 3 3-10 0 3-4 4 8-10 2 9-14 9 2-5 0 1-1 9 0-0 3 2-5 1 1-1	3P M-A 2-6 0-0 3-5 2-3 2-3 2-3 0-0 0-0 1-3 0-0	M-A 5-6 0-2 7-9 7-8 1-4 0-0 0-0 1-2 0-0	0R 1 3 2 0 2 0 1 0 1 0 1	DR 2 2 8 6 0 1 1 1 3	TOT 3 5 10 6 2 1 2 1 2 1 4	PF 2 2 2 3 0 3 3 2 3	<b>PUIS</b> FD 4 2 8 8 1 1 0 1 1	TP 13 6 26 27 7 2 0 6 2	AS 8 0 3 4 0 1 0 0 1	TO 1 3 0 1 2 1 0	ST 3 1 2 1 0 0 0 1 1	Blc BS 0 2 2 1 0 0 0 0 0 0	BA 1 0 0 1 0 0 0 0 1 0 0	+/- 27 21 21 19 9 -3 -7 -3 -2	1 <sup>st</sup> F 3 F 2 <sup>nd</sup> F 3 F GM F 3	G% PT% G% PT% PT% G% PT% T%	12-31 5-15 8-13 18-22 5-7 13-18 30-53 10-22 21-31	38.7% 33.3% 61.5% 81.8% 71.4% 72.2% 56.6% 45.5%
NO 4 7 11 8 53 20 42 3 21 0	Name Tre Coleman Brandon Love Nick Davidsor Kobe Sanders Xavier DuSell Daniel Foster K.J. Hymes Tyler Rolison Justin McBridd Chuck Bailey	9	Min F 32:3 F 21:2 F 37:5 G 33:5 G 25:4 05:4 09:1 15:5	FG M-A 3 3-10 0 3-4 4 8-10 2 9-14 9 2-5 0 1-1 9 0-0 3 2-5 1 1-1	3P M-A 2-6 0-0 3-5 2-3 2-3 2-3 0-0 0-0 0-0 1-3	M-A 5-6 0-2 7-9 7-8 1-4 0-0 0-0 1-2	0R 1 3 2 0 2 0 1 0	DR 2 2 8 6 0 1 1 1 3 0	TOT 3 5 10 6 2 1 2 1 4 0	PF 2 2 2 3 0 3 3 2	FD 4 2 8 1 1 0 1	TP 13 6 26 27 7 2 0 6 2 2 2	AS 8 0 3 4 0 1 0 0	TO 1 1 3 0 1 2 1 0 0 0	ST 3 1 2 1 0 0 0 1	Blc BS 0 2 2 1 0 0 0 0	0 BA 1 0 0 1 0 0 0 1 1 1 0 1 1 1 1 1 1 1 1 1 1 1 1 1	+/- 27 21 21 19 9 -3 -7 -3	1 <sup>st</sup> F 3 F 2 <sup>nd</sup> F 3 F GM F 3	G% PT% G% PT% PT% G% PT% T%	12-31 5-15 8-13 18-22 5-7 13-18 30-53 10-22 21-31	38.7% 33.3% 61.5% 81.8% 71.4% 72.2% 56.6% 45.5% 67.7%
NO 4 7 11 8 53 20 42 3 21 0 Tea	Name Tre Coleman Brandon Love Nick Davidsor Kobe Sanders Xavier DuSell Daniel Foster K.J. Hymes Tyler Rolison Justin McBride Chuck Bailey I m	9	Min F 32:3 F 21:2 F 37:5 G 33:5 G 25:4 05:4 09:1 15:5 11:0	FG M-A 3 3-10 0 3-4 4 8-10 2 9-14 9 2-5 0 1-1 9 0-0 3 2-5 1 1-1 9 1-3	3P M-A 2-6 0-0 3-5 2-3 2-3 2-3 2-3 0-0 0-0 1-3 0-0 0-2	M-A 5-6 0-2 7-9 7-8 1-4 0-0 0-0 1-2 0-0 0-0	08 1 3 2 0 2 0 1 0 1 0 1 0 1 0	DR 2 2 8 6 0 1 1 1 3 0 3	TOT 3 5 10 6 2 1 2 1 2 1 4 0 4	PF 2 2 3 0 3 3 2 3 0 2 3 0	<b>FD</b> 4 2 8 8 1 1 0 1 1 0	TP 13 6 26 27 7 2 0 6 2 2 0 6 2 2 0	AS 8 0 3 4 0 1 0 1 0 1 0	TO 1 1 3 0 1 2 1 0 0 0 0	ST 3 1 2 1 0 0 0 0 1 1 1 0	Blc BS 0 2 2 1 0 0 0 0 0 0 0 0 0	BA BA 1 0 0 1 0 0 0 1 0 0 1 0 0 0	+/- 27 21 21 19 9 -3 -7 -3 -7 -3 -2 -2	1 <sup>st</sup> F 3 F 2 <sup>nd</sup> F 3 F GM F 3	G% PT% G% PT% PT% G% PT% T%	12-31 5-15 8-13 18-22 5-7 13-18 30-53 10-22 21-31	38.7% 33.3% 61.5% 81.8% 71.4% 72.2% 56.6% 45.5% 67.7%
NO 4 7 11 8 53 20 42 3 21 0	Name Tre Coleman Brandon Love Nick Davidsor Kobe Sanders Xavier DuSell Daniel Foster K.J. Hymes Tyler Rolison Justin McBride Chuck Bailey I m	9	Min F 32:3 F 21:2 F 37:5 G 33:5 G 25:4 05:4 09:1 15:5 11:0	FG M-A 3 3-10 0 3-4 4 8-10 2 9-14 9 2-5 0 1-1 9 0-0 3 2-5 1 1-1	3P M-A 2-6 0-0 3-5 2-3 2-3 2-3 2-3 0-0 0-0 1-3 0-0 0-2	M-A 5-6 0-2 7-9 7-8 1-4 0-0 0-0 1-2 0-0 0-0	0R 1 3 2 0 2 0 1 0 1 0 1 0	DR 2 2 8 6 0 1 1 1 3 0	TOT 3 5 10 6 2 1 2 1 4 0	PF 2 2 2 3 0 3 3 2 3	<b>FD</b> 4 2 8 8 1 1 0 1 1 0	TP 13 6 26 27 7 2 0 6 2 2 2	AS 8 0 3 4 0 1 0 1 0 1 0 17	TO 1 1 3 0 1 2 1 0 0 0 12	ST 3 1 2 1 0 0 0 0 1 1 1 0 9	Blc BS 0 2 2 1 0 0 0 0 0 0 0 0 5	BA 1 0 0 1 0 0 0 1 0 0 0 1 0 0 3	+/- 27 21 19 9 -3 -7 -3 -7 -3 -2 -2 16	1 <sup>st</sup> F 3 F 2 <sup>nd</sup> F 3 F GM F 3	G% PT% G% PT% PT% G% PT% T%	12-31 5-15 8-13 18-22 5-7 13-18 30-53 10-22 21-31	38.7% 33.3% 61.5% 81.8% 71.4% 72.2% 56.6% 45.5% 67.7%
NO 4 7 11 8 53 20 42 3 21 0 Tea	Name Tre Coleman Brandon Love Nick Davidsor Kobe Sanders Xavier DuSell Daniel Foster K.J. Hymes Tyler Rolison Justin McBride Chuck Bailey I m	9	Min F 32:3 F 21:2 F 37:5 G 33:5 G 25:4 05:4 09:1 15:5 11:0 06:3	FG M-A 3 3-10 0 3-4 4 8-100 2 9-14 9 2-5 0 1-1 9 0-0 3 2-5 1 1-1 9 1-3 30-55	3P M-A 2-6 0-0 3-5 2-3 2-3 2-3 2-3 0-0 0-0 1-3 0-0 0-2	M-A 5-6 0-2 7-9 7-8 1-4 0-0 0-0 1-2 0-0 0-0	08 1 3 2 0 2 0 1 0 1 0 1 0 1 0	DR 2 2 8 6 0 1 1 1 3 0 3	TOT 3 5 10 6 2 1 2 1 2 1 4 0 4	PF 2 2 3 0 3 3 2 3 0 2 3 0	<b>FD</b> 4 2 8 8 1 1 0 1 1 0	TP 13 6 26 27 7 2 0 6 2 2 0 6 2 2 0	AS 8 0 3 4 0 1 0 1 0 1 0 17	TO 1 1 3 0 1 2 1 0 0 0 12	ST 3 1 2 1 0 0 0 0 1 1 1 0 9	Blc BS 0 2 2 1 0 0 0 0 0 0 0 0 5	BA BA 1 0 0 1 0 0 0 1 0 0 1 0 0 0	+/- 27 21 19 9 -3 -7 -3 -7 -3 -2 -2 16	1 <sup>st</sup> F 3 F 2 <sup>nd</sup> F 3 F GM F 3	G% PT% G% PT% PT% G% PT% T%	12-31 5-15 8-13 18-22 5-7 13-18 30-53 10-22 21-31	38.7% 33.3% 61.5% 81.8% 71.4% 72.2% 56.6% 45.5% 67.7%
NO 4 7 11 8 53 20 42 3 21 0 Tea Tota	Name Tre Coleman Brandon Love Nick Davidsor Kobe Sanders Xavier DuSell Daniel Foster K.J. Hymes Tyler Rolison Justin McBridd Chuck Bailey I m als	e III SHSU	Mii F 32:3 F 21:2 F 37:5 G 33:5 G 25:4 05:4 09:1 15:5 11:0 06:3	FG M-A 3 3-10 0 3-4 4 8-10 2 9-14 9 2-5 0 1-1 9 0-0 3 2-5 1 1-1 9 1-3 30-5 2 30-5	3P M-A 2-6 0-0 3-5 2-3 2-3 2-3 2-3 0-0 0-0 1-3 0-0 0-2	M-A 5-6 0-2 7-9 7-8 1-4 0-0 0-0 1-2 0-0 0-0 21-31	0R 1 3 2 0 2 0 1 0 1 0 1 1 1 1	DR 2 2 8 6 0 1 1 1 3 0 3	TOT 3 5 10 6 2 1 2 1 4 0 4 38	PF 2 2 3 0 3 3 2 3 0 2 3 0	PDUIS FD 4 2 8 8 1 1 0 1 1 0 26	TP 13 6 26 27 7 2 0 6 2 0 91	AS 8 0 3 4 0 1 0 1 0 1 1 7 Te	TO 1 1 3 3 0 1 2 1 0 0 0 12 chn	ST 3 1 2 1 0 0 0 1 1 0 9 ical	Blc BS 0 2 2 1 0 0 0 0 0 0 0 5 Foul	bocks BA 1 0 0 1 0 0 0 1 0 0 0 1 0 0 3 (s::N	+/- 27 21 19 9 -3 -7 -3 -7 -3 -2 -2 16	1 <sup>st</sup> F 3 F 2 <sup>nd</sup> F 3 F GM F 3	G% PT% G% PT% PT% G% PT% T%	12-31 5-15 8-13 18-22 5-7 13-18 30-53 10-22 21-31	38.7% 33.3% 61.5% 81.8% 71.4% 72.2% 56.6% 45.5% 67.7%
NO 4 7 11 8 53 20 42 3 21 0 Tea Tota Big	Name Tre Coleman Brandon Love Nick Davidsor Kobe Sanders Xavier DuSell Daniel Foster K.J. Hymes K.J. Hymes K.J. Hymes McBridd Chuck Bailey m als	9 III SHSU 2 (1 <sup>st</sup> 19:38)	Min F 32:3 F 21:2 F 37:5 G 33:5 G 25:4 05:4 09:1 15:5 11:0 06:3 N 16 (2 <sup>r</sup>	FG M-A 3 3-10 0 3-4 4 8-10 2 9-14 9 2-5 0 1-1 9 0-0 3 2-5 1 1-1 9 1-3 30-5 5 4 1:16)	3P M-A 2-6 0-0 3-5 2-3 2-3 2-3 0-0 0-0 1-3 0-0 0-2 8 10-22	M-A 5-6 0-2 7-9 7-8 1-4 0-0 0-0 1-2 0-0 0-0 21-31	0R 1 3 2 0 2 0 1 0 1 0 1 1 1 1	DR 2 2 8 6 0 1 1 1 3 0 3 27	TOT 3 5 10 6 2 1 2 1 4 0 4 38 U N	PF 2 2 2 3 0 3 3 2 3 0 20 20	PDUIS FD 4 2 8 8 1 1 0 1 1 0 26	TP 13 6 26 27 7 2 0 6 2 0 91	AS 8 0 3 4 0 1 0 1 0 1 0 1 1 7 Te	TO 1 1 3 0 1 2 1 0 0 0 12 chn	ST 3 1 2 1 0 0 0 1 1 0 9 9	Blc BS 0 2 2 1 0 0 0 0 0 0 0 5 Foul	bocks BA 1 0 0 1 0 0 1 0 0 1 0 0 1 0 0 1 0 0 1 0 0 1 0 0 1 0 0 1 0 0 1 0 0 1 0 0 0 1 0 0 0 1 0 0 0 0 0 0 1 0 0 0 0 0 0 0 0 0 0 0 0 0	+/- 27 21 19 9 -3 -7 -3 -7 -3 -2 -2 16	1 <sup>st</sup> F 3 F 2 <sup>nd</sup> F 3 F GM F 3	G% PT% G% PT% PT% G% PT% T%	12-31 5-15 8-13 18-22 5-7 13-18 30-53 10-22 21-31	38.7% 33.3% 61.5% 81.8% 71.4% 72.2% 56.6% 45.5% 67.7%
NO 4 7 11 8 53 20 42 3 21 0 Tea Tota Big	Name Tre Coleman Brandon Love Nick Davidsor Kobe Sanders Xavier DuSell Daniel Foster K.J. Hymes K.J. Hymes K.J. Hymes McBridd Chuck Bailey m als	e III SHSU	Min F 32:3 F 21:2 F 37:5 G 33:5 G 25:4 05:4 09:1 15:5 11:0 06:3 N 16 (2 <sup>r</sup>	FG M-A 3 3-10 0 3-4 4 8-10 2 9-14 9 2-5 0 1-1 9 0-0 3 2-5 1 1-1 9 1-3 30-5 5 4 1:16)	3P M-A 2-6 0-0 3-5 2-3 2-3 2-3 0-0 0-0 1-3 0-0 0-2 8 10-22 Points	M-A 5-6 0-2 7-9 7-8 1-4 0-0 0-0 1-2 0-0 0-0 21-31	0R 1 3 2 0 2 0 1 0 1 0 1 1 1 1	DR 2 2 8 6 0 1 1 1 3 0 3 27 SHS	TOT 3 5 10 6 2 1 2 1 4 0 4 38 U N 1	PF 2 2 2 3 0 3 3 2 3 0 20 EV	Pee	TP 13 6 26 27 7 2 0 6 2 2 0 91	AS 8 0 3 4 0 1 0 1 0 17 Te by	TO 1 1 3 3 0 1 2 1 0 0 0 12 chn Periodic St	ST 3 1 2 1 0 0 0 1 1 1 0 9 ical od S 2nd	Blc BS 0 2 2 1 0 0 0 0 0 0 0 0 5 Foul TC	BA 1 0 1 0 0 1 0 0 1 0 0 1 0 0 1 0 0 1 0 0 1 0 0 1 0 0 1 0 0 1 0 0 0 1 0 0 0 1 0 0 0 0 0 0 0 0 0 0 0 0 0	+/- 27 21 19 9 -3 -7 -3 -7 -3 -2 -2 16	1 <sup>st</sup> F 3 F 2 <sup>nd</sup> F 3 F GM F 3	G% PT% G% PT% PT% G% PT% T%	12-31 5-15 8-13 18-22 5-7 13-18 30-53 10-22 21-31	38.7% 33.3% 61.5% 81.8% 71.4% 72.2% 56.6% 45.5% 67.7%
NO 4 7 111 8 53 20 42 3 21 0 Tea Tota Bigg Bess Lea	Name Tre Coleman Tre Coleman Brandon Love Nick Davidsor Kobe Sanders Vavier DuSell Daniel Foster K.J. Hymes Jyter Rolison Jyter Rolison Justim McBridic Chuck Balley m Is Sest lead Is Conng Run I Changes	9 III SHSU 2 (1 <sup>st</sup> 19:38)	Min F 32:3 F 21:2 F 37:5 G 33:5 G 25:4 05:4 09:1 15:5 11:0 06:3 N 16 (2 <sup>r</sup>	FG M-A 3 3-10 0 3-4 4 8-10 2 9-14 9 2-5 0 1-1 9 0-0 3 2-5 1 1-1 9 1-3 30-5 5 4 1:16)	3P M-A 2-6 0-0 3-5 2-3 2-3 2-3 2-3 0-0 0-0 1-3 0-0 0-2 0-2 8 10-22 8 10-22 8	M-A 5-6 0-2 7-9 7-8 1-4 0-0 0-0 1-2 0-0 0-0 21-31	OR 1 3 2 0 2 0 1 0 1 0 1 1 1 1 1 1 1 1 1 1 1 1 1	DR 2 2 8 6 0 1 1 1 1 3 0 3 27 SHS	TOT 3 5 10 6 2 1 2 1 4 0 4 38 U N 1 3 3 5 10 6 2 1 1 2 1 1 3 5 10 6 2 1 1 2 1 1 1 1 1 1 1 1 1 1 1 1 1	PF 2 2 2 3 0 3 3 2 3 0 20 20 EV 5	Pee	TP 13 6 26 27 7 2 0 6 2 0 91	AS 8 0 3 4 0 1 0 1 0 17 Te by	TO 1 1 3 3 0 1 2 1 0 0 0 12 chn Periodic St	ST 3 1 2 1 0 0 0 1 1 1 0 9 9 ical	Bic BS 0 2 2 1 0 0 0 0 0 0 5 Foul	BA 1 0 1 0 0 1 0 0 1 0 0 1 0 0 1 0 0 1 0 0 1 0 0 1 0 0 1 0 0 1 0 0 0 1 0 0 0 1 0 0 0 0 0 0 0 0 0 0 0 0 0	+/- 27 21 19 9 -3 -7 -3 -7 -3 -2 -2 16	1 <sup>st</sup> F 3 F 2 <sup>nd</sup> F 3 F GM F 3	G% PT% G% PT% PT% G% PT% T%	12-31 5-15 8-13 18-22 5-7 13-18 30-53 10-22 21-31	38.7% 33.3% 61.5% 81.8% 71.4% 72.2% 56.6% 45.5% 67.7%
NO 4 7 11 8 53 20 42 3 21 0 Tea Tota Bigg Bess Lea	Name Tre Coleman Brandon Love Nick Davidsor Kobe Sanders Xavier DuSell Daniel Foster K.J. Hymes Tyler Rolison Justin McBridd Chuck Bailey I m als gest lead Scoring Run	9 III SHSU 2 (1 <sup>st</sup> 19:38)	Mili F 32:3 F 21:2 F 37:5 G 33:5 G 25:4 09:1 15:5 11:0 06:3 N 16 (2 <sup>r</sup> 15(1 <sup>st</sup> )	FG M-A 3 3-10 0 3-4 4 8-10 2 9-14 9 2-5 0 1-1 9 0-0 3 2-5 1 1-1 9 1-3 30-5 5 4 1:16)	3P M-A 2-6 0-0 3-5 2-3 2-3 2-3 2-3 0-0 0-0 1-3 0-0 0-2 0-2 8 10-22 8 10-22 8	M-A 5-6 0-2 7-9 7-8 1-4 0-0 0-0 1-2 0-0 1-2 0-0 0-0 21-31 21-31	OR 1 3 2 0 2 0 1 0 1 0 1 1 1 1 1 1 1 1 1 1 1 1 1	DR 2 2 8 6 0 1 1 1 1 3 0 3 27 5HS 5HS	TOT 3 5 10 6 2 1 2 1 4 0 4 38 U N 1 3 3 1 1 1 1 1 1 1 1 1 1 1 1 1	PF 2 2 2 3 0 3 3 2 3 0 20 EV 5 4	Pee S	TP 13 6 26 27 7 2 0 6 2 2 0 91	AS 8 0 3 4 0 1 0 1 1 1 1 1 1 1 3 1 1 1 1 1 1 1 1 1 1 1 1 1	TO 1 1 3 3 0 1 2 1 0 0 0 12 12 12 12 12 12 12 12 12 12	ST 3 1 2 1 0 0 0 1 1 1 0 9 ical od S 2nd	Blc BS 0 2 2 1 0 0 0 0 0 0 0 0 5 Foul TC	BA 1 0 0 1 0 0 1 0 0 1 0 0 1 0 0 1 0 0 1 0 0 1 0 0 1 0 0 1 0 0 1 0 0 1 0 0 1 0 0 0 1 0 0 0 1 0 0 0 0 0 0 0 0 0 0 0 0 0	+/- 27 21 19 9 -3 -7 -3 -7 -3 -2 -2 16	1 <sup>st</sup> F 3 F 2 <sup>nd</sup> F 3 F GM F 3	G% PT% G% PT% PT% G% PT% T%	12-31 5-15 8-13 18-22 5-7 13-18 30-53 10-22 21-31	38.7% 33.3% 61.5% 81.8% 71.4% 72.2% 56.6% 45.5% 67.7%

SAM HOUSTON

BY SENIOR SPORTS

# SAM HOUSTON SAM HOUSTON

SH