





# SAM HOUSTON (1-1, 0-0 CUSA) vs. No. 12/14 BAYLOR (1-1, 0-0 Big 12)

Nov. 12, 2024 • 7:00 pm CT • Watch: ESPN+ and ESPN App • Listen: Baylor Sports Media Network via ESPN Central Texas Waco, Texas • Foster Pavilion (7,500) • Social Media: @BaylorMBB | #SicEm | #CultureofJOY

#### MEDIA INFORMATION

TV: ESPN+ and the ESPN App

Talent: John Morris (pxp), Pat Nunley (analyst)
BU Radio: Baylor Sports Media Network via ESPN
Central Texas 1660 AM & 92.3 FM

Talent: Pete Sousa (pxp), David Kaye (analyst)
Satellite Radio: Sirius 200, or on the SXM App
Social Media: @BaylorMBB | #SicEm | #CultureofJOY

All-Time Series Baylor is 9-3 Drew Era Baylor is 3-0

Waco Baylor is 7-3 Huntsville Baylor is 1-0 Neutral Baylor is 1-0

#### 2024.25 SCHEDIII F & RESIII TS

| 2024-20 OFLEDOFE & REORFIO |       |       |                                |          |           |  |  |
|----------------------------|-------|-------|--------------------------------|----------|-----------|--|--|
| DATE                       | BU    | OPP   | OPPONENT                       | TV TI    | ME/SCORE  |  |  |
| N4                         | 8/8   | 6/7   | at Gonzaga <sup>1</sup>        | ESPN2    | L, 63-101 |  |  |
| N9                         | 8/8   | 16/16 | Arkansas <sup>2</sup>          | ESPNU    | W, 72-67  |  |  |
| N12                        | 12/14 | - -   | SAM HOUSTON                    | ESPN+    | 7pm       |  |  |
| N17                        | 12/14 | - -   | TARLETON                       | ESPN+    | 7pm       |  |  |
| N21                        | - -   | - -   | vs. St. Johns <sup>2</sup>     | CBSSN    | 6pm       |  |  |
| N22                        | - -   | - -   | vs. Tennessee/UVA <sup>2</sup> | CBSSN    | 6/8:30 pm |  |  |
| N27                        | - -   | - -   | NEW ORLEANS                    | ESPN +   | 1pm       |  |  |
| D4                         | - -   | - -   | vs. UCONN <sup>3</sup>         | FS1      | 5:30pm    |  |  |
| D9                         | - -   | - -   | ACU                            | CBSSN    | 7pm       |  |  |
| D11                        | - -   | - -   | NORFOLK STATE                  | ESPN+    | 11am      |  |  |
| D27                        | -]-   | -]-   | ARLINGTON BAPTIST              | ESPN+    | 6pm       |  |  |
| D31                        | - -   | - -   | UTAH                           | ESPN+    | 1pm       |  |  |
| J4                         | - -   | - -   | at Iowa State                  | CBS      | 1pm       |  |  |
| J7                         | - -   | - -   | CINCINNATI                     | ESPN+    | 7pm       |  |  |
| J11                        | - -   | - -   | at Arizona State               | ESPN+    | 8:30pm    |  |  |
| J14                        | - -   | - -   | at Arizona                     | ESPN     | 10:30pm   |  |  |
| J19                        | - -   | - -   | TCU                            | ESPN/2/U | TBD       |  |  |
| J22                        | - -   | - -   | KANSAS STATE                   | ESPN2/U  | 8pm       |  |  |
| J25                        | - -   | - -   | at Utah                        | ESPN+    | 3:30pm    |  |  |
| J28                        | - -   | - -   | at BYU                         | ESPN/2   | 8pm       |  |  |
| F1                         | - -   | - -   | KANSAS                         | ESPN     | 3pm       |  |  |
| F4                         | -j-   | -j-   | at Texas Tech                  | ESPN/2   | 8pm       |  |  |
| F8                         | -j-   | -j-   | UCF                            | ESPN+    | 1pm       |  |  |
| F10                        | -]-   | -]-   | at Houston                     | ESPN     | 8pm       |  |  |
| F15                        | -j-   | -j-   | WEST VIRGINIA                  | ESPN/2   | 1 pm      |  |  |
| F17                        | -j-   | -j-   | ARIZONA                        | ESPN     | 9pm       |  |  |
| F22                        | -j-   | -j-   | at Colorado                    | ESPN     | 3pm       |  |  |
| F25                        | - -   | - -   | at Cincinnati                  | ESPN2    | 6pm       |  |  |
| M1                         | - -   | - -   | Oklahoma State                 | ESPN+    | 7pm       |  |  |
| M4                         | ·j-   | -j-   | at TCU                         | ESPN+    | 7pm       |  |  |
| M8                         | -j-   | -j-   | HOUSTON                        | ESPN/2   | 8pm       |  |  |
| M11-N                      | И15   | -     | Big 12 Championship            | TBD/TBD  |           |  |  |
|                            |       |       |                                | ,        |           |  |  |

#### **SCHEDULE KEY**

- 1 Veterans Memorial Arena; Spokane, Wash
- 2 American Airlines Center; Dallas, Texas
- 3 Continental Tire Baha Mar Championship; Nassasu, Bahamas 4 — Big 12-Big East Battle: Storrs. Conn. (Gampel Pavilion)
- 5 Big 12 Championship; Kansas City, Mo. (T-Mobile Center)

Rankings: AP/Coaches at time of game; All times Central

# BAYLOR ATHLETICS COMMUNICATIONS

MATT ROBERTS Director

Director of Athletic Communications

254-227-2280 • WM Roberts@baylor.edu

#### STORY LINES

- No. 8 Baylor is set for its home-opener on Tuesday night against Sam Houston, with John Morris and Pat Nunley calling the action on ESPN+
- The Bears have won five-straight home openers and are 19-2 in home lid lifters under Scott Drew
- Baylor beat Sam Houston in the opening round of the 2010 NCAA Tournament, giving Drew his first NCAA tournament win at Baylor and the Bears' first NCAA Tournament win in 60 years
- Tuesday's game theme is "Foster After Dark" where fans are encouraged to wear black or anthracite
- Baylor will honor the late Carroll Dawson on Tuesday night. An all-conference selection at Baylor in 1960, Dawson later coached at BU as an assistant in 1963, taking over as the head coach in 1973
- Dawson went on to a 27-year career as an assistant coach and general manager in the NBA with the Houston Rockets, helping Houston to back-to-back NBA Titles in 1994-95
- BU is coming off its first win of the season, a 72-67 win over No. 16 Arkansas where the Bears never trailed
- Saturday was the first time since Jan. 1, 2022 (No. 8 lowa State) Baylor never trailed in a game against a ranked opponent
- The win over the 16th-ranked Arkansas was Baylor's earliest win over a ranked opponent in program history. The previous best was Nov. 15, 2016, when BU beat No. 4 Oregon 66-49, en route to the program's first-ever No. 1 ranking two months later.
- With the win, **Drew** improved to 3-1 all time against Arkansas head coach, John Calipari
- The Bears are now 21-11 against the SEC during the **Drew** era, including 16-7 since 2012-13
- Norchad Omier has led the way for Baylor in its first two games of the season, averaging 15 points and 10.5 rebounds in two games against ranked opponents last week
- The NCAA's active leader in career double-doubles, Omier added one more to his illustrious career (69) with 15 points and 12 rebounds in a win over No. 16 Arkansas, earning "4PT Dallas Duel" MVP honors
- Omier is the NCAA's active leader in career rebounds (1,336) and double-doubles (69), while ranking 10th in career points (1,848)
- With his 12 pts and 6 assist on Monday, **Robert Wright** became the first freshman in the **Drew** era with 10+ points and 6+ assists in their debut, and the first Baylor player since **Manu Lecomte** in 2016 with those numbers in a Baylor debut.
- Baylor is one of just four teams to win at least one NCAA Tournament game in each of the last five tournaments.
- The Bears are one of four programs to be ranked inside the top-10 in each of the last six seasons
- The Bears are the only team in the country with a top-19 pick in each of the last four NBA Draft, and one of just two programs with a top-20 pick in fourth-straight drafts (Duke)
- Baylor welcomes nine new faces to the 2024-25 squad, aiming to replace four of their five starters off
  of last year's team, including a pair of first-round draft picks in Ja'Kobe Walter and Yves Missi
- Additionally the Bears brought in experienced transfers Jalen Celestine (Cal), Omier (Ark. St. and Miami) and Jeremy Roach (Duke) to help replace 71.4% of the scoring, 68.3% of the rebounding and 78.8% of the assists.
- Roach and Omier bring Final Four experience, as Roach helped his Duke team to the 2022 Final Four, while Omier led Miami to it's first-ever Final Four in 2023.

| TEAI                  | TEAM INFORMATION            |     |      | BAYLOR 2024-25 STATS    |      |      |      |      |      |
|-----------------------|-----------------------------|-----|------|-------------------------|------|------|------|------|------|
| <b>BAYLOR</b> (1-1, 0 | -0 Bin 12)                  | #   | P    | NAME                    | YR   | PPG  | RPG  | APG  | MPG  |
| Ranking               | 12 – AP, 14 – Coaches       | 15  | F    | Norchad Omier           | 5th  | 11.0 | 10.5 | 0.5* | 29.6 |
| Head Coach            | Scott Drew (Butler, 1993)   | 3   | G    | Jeremy Roach            | 5th  | 11.0 | 1.5  | 2.5  | 28.8 |
| Career Record         | 465-256 (23rd season)       | 2   | G    | Jayden Nunn             | Sr.  | 11.0 | 3.0  | 0.0  | 30.8 |
| BU Record             | 445-245 (22nd season)       | 1   | G    | Robert Wright           | Fr.  | 11.0 | 1.0  | 4.0  | 23.4 |
| vs. Sam Houston       | 3-0                         | 7   | G    | VJ Edgecombe            | Fr.  | 7.5  | 7.5  | 3.0  | 32.2 |
| елм попето            | <b>IN</b> (1-1, 0-0 C-USA)  | 17  | F    | Josh Ojianwuna          | Jr.  | 10.0 | 6.0  | 0.0* | 24.3 |
| Ranking               | NR — AP, NR — Coaches       | 32  | F    | Jalen Celestine         | Gr.  | 4.5  | 3.0  | 1.0  | 27.1 |
| Head Coach            | Chris Mudge (Texas, 2006)   | 5   | F    | Jason Asemota           | Fr.  | 0.5  | 0.5  | 0.0  | 4.2  |
| Arkansas Record       | 22-13 (Second season)       | 21  | G    | <b>Davidson Hubbard</b> | Gr.  | 0.0  | 0.0  | 0.0  | 1.2  |
| Career Record         | 22-13 (Second season)       | 25  | G    | Omar Adegbola           | RFr. | 0.0  | 0.0  | 0.0  | 1.2  |
| vs. Baylor            | 0-0                         | 22  | F    | Marino Dubravcic        | Fr.  | 0.0  | 0.0  | 0.0* | 1.2  |
| SID                   | Cody Stark— cstark@shsu.edu | * - | bloc | ks per game             |      |      |      |      |      |

#### **PRONUNCIATIONS**

Omar ADEGBOLA
Jason ASEMOTA
AH-su-MOAT-uh
Jalen CELESTINE
Cell-LESS-steen

MARINO DUBRAVACIC Muh-REEN-o Do-BRA-vuh-chich

VJ **EDGECOMBE** EDGE-comb

YANIS NDJONGA
Josh OJIANWUNA
NORCHAD OMIER
YAW-ness JOHN-go
Oh-JON-wuh-nuh
NOR-chad OH-meer

#### BAYLOR IN THE RANKINGS

| WEEK      | W/L | AP          | COACHES    |
|-----------|-----|-------------|------------|
| Preseason | 0-0 | 8th (1,109) | 8th (545)  |
| Nov. 11   | 1-1 | 12th (806)  | 14th (328) |

#### **ACTIVE STREAKS**

#### **CONSECUTIVE STARTS**

- 92 Jayden Nunn (37 at BU) 18 Jeremy Roach (2 at BU) 16 Norchad Omier (2 at BU)
- 2 VJ Edgecombe
- 2 Josh Ojianwuna

#### **CONSECUTIVE GAMES PLAYED**

- 92 Jayden Nunn (37 at BU) 39 Josh Ojianwuna
- Jalen Celestine (2 at BU)Jeremy Roach (2 at BU)
- 16 Norchad Omier (2 at BU)

#### **CONSECUTIVE GAMES WITH 3-POINTER**

4 Jalen Celestine (2 at BU)

#### **CONSECUTIVE GAMES WITH 10+ POINTS**

6 Norchad Omier 2 Robert Wright

#### **QUICK HITS**

- Baylor is the only team in the country to be a top-3 seed in each of the last four NCAA Tournaments
- BU joins Gonzaga, Kansas and Houston as one of four teams to win a game in each of the last five NCAA Tournaments.
- The Bears are the only team in the Big 12 with 11+ conference wins in a Power-5 conference in five-straight seasons.
- The Bears have now been ranked in the top-10 for a sixth-straight year, one of just five programs (Duke, Gonzaga, Kentucky and Kansas) to accomplish that feat.
- Selected 19th overall by the New Orleans Pelicans in June's NBA Draft, Ja'Kobe Walter gave BU four-straight
  top-19 picks for the first time in program history, the only school in the country to claim that distinction (Keyonte
  George 16th overall to Utah, Jeremy Sochan 9th overall to San Antonio in 2022 Davion Mitchell 9th overall to
  Sacramento in 2021).
- The Bears have had 13 picks in the last 12 drafts, which is the most in the state of Texas and second-most in the Big 12 since 2012
- Baylor is on a school-record streak of 12-consecutive postseason appearances, the nations fifth-longest active streak
- The Bears have gone to 10 NCAA Tournaments and two National Invitation Tournaments since 2012.
- BU is 69-8 in home games over the last five + seasons.
- Baylor will play its first full season in the brand-new state of the art Foster Pavilion
- Baylor has reached the 25-win milestone in three of the last five seasons and in 7 of the last 15 years. Prior to that, BU reached 25 wins just once in the program's first 103 years (25-5 in 1945-46).
- Baylor is 32-17 against ranked teams over the last four seasons, including a 16-8 mark away from home.
- Baylor's 65-25 Big 12 record over the last five seasons is the second best record of any Power-5 team in that span.
- Head coach Scott Drew is in his 22nd season at Baylor with a school-record 444 career victories.
- Drew is tied for the eighth longest-tenured head coach in Division I men's college basketball.
- Drew is a part of the second-winningest college basketball family. Entering the 2024-25 season, Scott, his brother Bryce (GCU) and their Dad Homer combined for 1,340 wins, 293 wins behind the Iba Family for most wins among father/son combinations in division I college basketball.
- Baylor is playing its 721st game of the 21-year Drew era more than half (385) have been as a ranked team.
- Over the last six seasons, Baylor is 99-11 when leading at the half and 123-18 when taking a 2nd-half lead.
- The Bears have been ranked in the AP Poll for 32-straight weeks, the fourth-longest active streak in the Big 12 Conference.
   BU spent a school-record 54-straight weeks ranked in the top-10 of the AP Poll, from Dec. 16, 2019-Dec 5, 2022.
- BU set a school-record streak of 65-straight weeks ranked in the AP Top 25 from Nov. 5, 2019 to Jan 9, 2023 (1,161 Days). In total, the Bears have been ranked in the AP Poll for 97 of the last 98 weeks
- Baylor has been ranked in all 25 spots in the AP Top 25 at some point in the last 8 years.
- Baylor has been No. 1 ranked in 4 of the last 9 seasons (Gonzaga, Duke and Kansas are only others).
- Baylor and Kansas are the only Power-5 schools to win 18+ games every year since 2008.
- BU has built double-digit leads in 117 of 154 games over the last five seasons (110-6).
- Baylor has won 90% of its games when leading at the half since 2011-12 (248-28).
- Entering 2024-25, Baylor is averaging 24.5 wins per season since 2011-12.
- Baylor's 320 wins since 2011-12 are second-most in the Big 12 behind only Kansas (356).
- Baylor is 411-176 since 2007-08, the first year Drew's staff had a full allotment of scholarships.
- Thirteen of Baylor's 14 starting point guards under Drew have earned All-Big recognition (17 of last 18 seasons).
- Baylor is 129-36 over the last six seasons, the nation's 2nd best winning percentage among Power-5 teams in that span (.781%)

#### 2024-25 BAYLOR BASKETBALL ROSTER NO. NAME POS. HT. WT. CL. HOMETOWN/HIGH SCHOOL (PREVIOUS COLLEGE) 1 Robert Wright III G 6-1 183 F Wilmington Delaware/Montverde Academy G 6-4 190 S Flint, Mich./Dream City Academy/ VCU 2 Javden Nunn 3 Jeremy Roach G 6-2 180 5th Leesburg, Va./St. Paul VI/Duke 5 Jason Asemota F 6-8 200 F Lynn, Mass./Hillcrest Pren 7 VJ Edgecombe G 6-5 Bimini Bahamas/Long Island Lutheran HS 180 11 G F Lake Forest, Illinois/Carmel Catholic HS/ Kaleh Jackson 6-2 175 13 Langston Love G 6-5 210 R-Jr Universal City, Texas/ Montverde Academy 15 Norchad Omier F 6-7 5th Bluefields Nicaragua/Miami Prep (Fla.)/ Arkansas State/ Miami 17 Josh Ojianwuna F 6-10 230 Jr Asaba, Nigeria/NBA Global Academy Charlotee, N.C./Ardrey Kell/Hampden-Sydney 21 Davidson Hubbard G 6-5 215 GS 22 Marino Dubravcic F 6-10 228 F Split. Croatia/Obrtna tehnicka 25 Omar Adegbola G 6-4 205 R-Fr Houston, Texas/Montverde Academy 6-7 Ajax, Ontario/Long Island Lutheran HS/ California 32 Jalen Celestine G GS 215 41 Yanis Ndjonga Yaounde, Cameroon/College Francois-Xavier Vogt/New Mexico Military Institute

#### COACHING STAFF

Head Coach: Scott Drew (Butler, 1993), 22nd season at Baylor (23rd season as a Division 1 Head Coach)

Assistant Coach: Jared Nuness (Valparaiso, 2001), 15th season at Baylor

Assistant Coach: Tweety Carter (Baylor, 2010) Third season at Baylor Assistant Coach: Bill Armstrong (Link Academy, 2024) First season at Baylor

Assistant Coach: Steve Henson (UTSA, 2024) First season at Baylor Assistant Coach: Melvin Hunt (Baylor, 1987) First season at Baylor

Director of Basketball Operations: Ty Beard (Baylor, 2009), Eighth season at Baylor

General Manager: Jason Smith (Baylor, 2007), Fourth season at Baylor

Director of Video Operation: Gabe Awbrey (Manhattan Christian College, 2022), First Season at Baylor

Director of Athletics Performance: Charlie Melton (Baylor, 2005), 22nd season at Baylor Assistant AD of Athletic Medicine: Dave Snyder (Baylor 2017), Seventh year at Baylor Assistant Director of Operations: Matt Rodgers (Baylor 2003), 1st season at Baylor

#### ONE OF THE GREATEST REBUILDS IN NCAA HISTORY

- Scott Drew became Baylor's head coach in 2003, starting of one of the greatest rebuilds in NCAA history.
- Drew is one of eight active men's Division I coaches with at least 400 wins at their current school.
- Drew is one of 2 active coaches to have won an NCAA Title and an NIT Title. He is the only active coach to have won both at the same school (John Calipari NCAA: Kentucky, NIT: Memphis).
- Drew was named 2020 NBC Sports National Coach of the Year and 2017 Basketball Times National COY.
- Drew is now in his 22nd season at Baylor and is the school's all-time wins leader (445).
- Baylor has a .701 winning percentage (411-176) since Drew's first year with no scholarship restrictions in 2007-08 and a .714 winning percentage (320-129) over the last 12 seasons since 2011-12.
- Drew (53) is the second-youngest active collegiate head coach to win a National Championship.
- In Drew's first 21 seasons at Baylor, 58 players have gone on to professional careers.
- Was announced as a member of the Texas Sports Hall of Fame Class of 2023.
- He is the 23rd BU player or coach to be inducted into the Texas Sports Hall of Fame

#### NATION'S-BEST 32-16 VS. RANKED TEAMS OVER LAST FIVE SEASONS

- Baylor is 33-17 against AP Top-25 ranked teams since 2019-2020, the second-best mark in the nation.
- BU is 16-4 at home vs. ranked teams in the last five seasons wins vs. #12 Arizona (Dec. 2019), #18 Butler (Dec. 2019), #14 West Virginia (Feb. 2020), #9 Kansas (Jan. 2021), #17 Oklahoma State (March 2021), #18 Texas Tech (March 2021), #6 Villanova (Dec. 2021), #20 Texas (Feb. 2022), #5 Kansas (Feb. 2022), #9 Kansas (Feb. 2023), #8 Texas (Feb. 2023), #18 BYU (Jan. 2024), #12 Iowa State (Feb.2024), #23 Texas Tech, #25 Oklahoma, and No. 7 Kansas (March 2024), and Iosses by 3 points to #3 Kansas (Feb. 2020) and #19 Texas Tech (Jan. 2022).
- The record includes 16-13 away from home, with neutral wins vs. #17 Villanova (Nov. 2019), vs. #5 Illinois (Nov. 2020), vs. #18 Villanova (March 2021), vs. #10 Arkansas (March 2021), vs. #6 Houston (April 2021), #1 Gonzaga (April 2021), #8 UCLA and #14 Gonzaga, with road wins at #22 Texas Tech (Jan. 2020), at #4 Kansas (Jan. 2020), at #15 Texas Tech (Jan. 2021), at #6 Texas (Feb. 2021), at #6 West Virginia (March 2021), at #8 Iowa State (January 2022), at #21 Texas (Feb. 2022), at #17 TCU (Feb. 2023) and vs. Arkansas (Nov. 2024)

#### **BRAZOS VALLEY BATTLE**

- The Bears and Bearkats are meeting for the 13th time, with BU holding a 9-3 series advantage, including each of the previous three meetings (all in the Drew Era)
- Sam Houston is one of nine opponents on Baylor's regular-season schedule the Bears have seen previously in the NCAA Tournament
- Baylor beat Sam Houston in the opening round of the 2010 NCAA Tournament, giving Scott Drew his first NCAA tournament win at Baylor and the Bears' first NCAA Tournament win in 60 years
- Baylor Hall-of-Famer Epke Udoh led the way with 20 points and 13 rebounds, spurring BU to its first Sweet Sixteen in program history

#### **FEELING FINE AT FOSTER**

- Baylor and the City of Waco have partnered on a \$700 million riverfront development project, headlined by the \$212 million Foster Pavilion, the home of Baylor's national champion basketball programs.
- The Allison Development Centers for both basketball programs are included in the 245k square foot Foster Pavilion project were completed in the summer of 2024.
- Foster Pavilion (capacity 7,500) is located along the Brazos River on the opposite side of I-35 from McLane Stadium.
- BU MBB beat Cornell 98-79 in the first game at Foster Pavilion, while the BU women's team beat TCU 71-50 the following night in their first game in the new building.

#### **MILESTONE WATCH**

- With 454 points, Langston Love is just 46 away from 500 for his career
- Jayden Nunn is just 20 points away from 1,000 for his career and 21 assists away from 200
- Norchad Omier is 164 rebounds away from 1,500 for his career
- Omier has 1,853 points, 147 from 2,000 for his career
- Jeremy Roach has 407 career assists, 93 away from 500 for his career
- Roach is 9 points from 1,491 for his career
- Jalen Celestine is 7 made three-pointers away from 100 for his career
- Davidson Hubbard has played in 93 career games and is 10 made three-pointers away from 100 for his career

#### **NOTABLE STREAKS**

- BU is 97-1 in its last 98 games when shooting a higher percentage than its opponent (only loss Feb. 20, 2024 at BYU).
- Baylor has won 59-straight games when shooting 50% or higher (last loss March 18, 2018 vs. Mississippi State).
- BU has appeared in 32-straight AP Polls, the 8th-longest active streak in the nation, the fourth-longest in the Big 12 and the second-longest in program history.



# SCOTT DREW HEAD COACH 22ND SEASON AT BAYLOR

#### THE DREW FILE

#### **PERSONAL**

Birthdate: Oct. 23, 1970 Birthplace: Kansas City, Mo.

Family: Wife, Kelly; daughter Mackenzie, sons Peyton and Brody

#### **EDUCATION**

College: Butler, 1993; Valparaiso, 1994 (Master's)

#### **COACHING EXPERIENCE**

1993-01 Valparaiso (assistant coach)
2001-02 Valparaiso (associate head coach)
2002-03 Valparaiso (head coach)
2003-pres. Baylor (head coach)

#### THE DREW WORKSHEET

| YEAR     | SCHOOL              | OVERALL | CONF.   |
|----------|---------------------|---------|---------|
| 2002-03  | Valparaiso          | 20-11   | 12-2    |
| 2003-04  | Baylor              | 8-21    | 3-13    |
| 2004-05  | Baylor              | 9-19    | 1-15    |
| 2005-06‡ | Baylor              | 4-13    | 4-12    |
| 2006-07  | Baylor              | 15-16   | 4-12    |
| 2007-08  | Baylor <sup>1</sup> | 21-11   | 9-7     |
| 2008-09  | Baylor <sup>2</sup> | 24-15   | 5-11    |
| 2009-10  | Baylor <sup>1</sup> | 28-8    | 11-5    |
| 2010-11  | Baylor              | 18-13   | 7-9     |
| 2011-12  | Baylor <sup>1</sup> | 30-8    | 12-6    |
| 2012-13* | Baylor <sup>2</sup> | 23-14   | 9-9     |
| 2013-14  | Baylor <sup>1</sup> | 26-12   | 9-9     |
| 2014-15  | Baylor <sup>1</sup> | 24-10   | 11-7    |
| 2015-16  | Baylor <sup>1</sup> | 22-12   | 10-8    |
| 2016-17  | Baylor <sup>1</sup> | 27-8    | 12-6    |
| 2017-18  | Baylor <sup>2</sup> | 19-15   | 8-10    |
| 2018-19  | Baylor <sup>1</sup> | 20-14   | 10-8    |
| 2019-20  | Baylor <sup>3</sup> | 26-4    | 15-3    |
| 2020-21  | Baylor <sup>1</sup> | 28-2    | 13-1    |
| 2021-22  | Baylor <sup>1</sup> | 27-7    | 14-4    |
| 2022-23  | Baylor <sup>1</sup> | 23-11   | 11-7    |
| 2023-24  | Baylor <sup>1</sup> | 24-11   | 11-7    |
| 2024-25  | Baylor              | 1-1     | 0-0     |
| TOTAL    | 23rd season         | 465-256 | 199-171 |
| BAYLOR   | 22nd season         | 445-245 | 187-169 |

‡ Baylor played no non-conference schedule due to NCAA sanctions.

#### DREW VS 2024.25 OPPONENTS

| DREW VS. 2024-25 UPPUNENTS |         |
|----------------------------|---------|
| OPPONENT                   | CAREER  |
| Abilene Christian          | 0-0     |
| Arizona                    | 2-0     |
| Arizona State              | 5-0     |
| Arkansas                   |         |
| Arlington Baptist          | 0-0     |
| BYU                        | 4-1     |
| Cincinnati                 | 2-1     |
| Colorado                   | 7-6     |
| Gonzaga                    | 2-5     |
| Houston                    | 1-1     |
| Iowa State                 | 21-16   |
| Kansas                     |         |
| Kansas State               | 18-19   |
| New Orleans                |         |
| Norfolk State              |         |
| Northwestern State         |         |
| Oklahoma State             | 26-18   |
| Sam Houston                |         |
| St. Johns                  |         |
| Tarleton                   |         |
| TCU                        |         |
| Texas Tech                 |         |
| UCF                        |         |
| UCONN                      |         |
| Utah                       |         |
| West Virginia              | 17-8    |
| CAREER W-L TOTAL           | 465-256 |
|                            |         |

<sup>\*</sup> Two of Baylor's wins were credited to interim head coach Jerome Tang. ! NCAA Tournament Appearances | 2 NIT Appearances | 3 COVID-19 pandemic

| MISCELLANEOUS STATISTICS                             |
|--|
| Current Streak                                       |
| Current Home Streak                                  |
| Current Neutral StreakWon 1                          |
| Current Road StreakLost 2                            |
| Last Win Nov. 9 vs. Arkansas (72-67)                 |
| Last Home WinNov. 9 vs. Arkansas (72-67)             |
| Last Neutral WinMarch 22 vs. Colgate (92-67)         |
| Last Road WinFeb. 26 vs. TCU (62-54)                 |
| Last LossNov. 4, 2024 vs. Gonzaga (63-101)           |
| Last Home Loss Feb. 24 vs. No. 2 Houston (76-82 07)  |
| Last Neutral Loss March 24, 2024 vs. Clemson (64-72) |
| Last Road LossNov. 4, 2024 at Gonzaga (63-101)       |

#### 2024-25 RECORD BY STARTING LINEUP

Roach (g), Nunn (g), Edgecombe (g), Omier (f), Ojianwuna (f)......1-1

| RECORD WHEN   |                   |                   |                    |
|---|-------------------|-------------------|--------------------|
|   |                   | 4-25              | DREW               |
| Leading or tied at halftime   | <b>ALL</b><br>1-0 | <b>B12</b><br>0-0 | ERA<br>360-58      |
| Trailing at halftime  | 0-1               | 0-0               | 86-187             |
| Shoot 50 percent or higher  | 0-0               | 0-0               | 201-12             |
| Shoot lower than 50 percent   | 1-1               | 0-0               | 245-234            |
| Shoot higher pct than opponent<br>Shoot lower percentage than opp     | 1-0<br>0-1        | 0-0<br>0-0        | 374-30<br>73-215   |
| Opp. shoot lower than 50 percent                                      | 1-0               | 0-0               | 412-132            |
| Opp. shoot 50 percent or higher                                       | 0-1               | 0-0               | 35-113             |
| Score fewer than 60 points  | 0-0               | 0-0               | 18-54              |
| Score 60-plus points  | 1-1               | 0-0               | 429-192            |
| Score 70-plus points  | 1-0               | 0-0               | 369-84             |
| Score 80-plus points  | 0-0               | 0-0               | 193-16             |
| Score 90-plus points  | 0-0               | 0-0               | 82-5               |
| Score 100-plus points   | 0-0               | 0-0               | 29-1               |
| Opp. score fewer than 50 points                                       | 0-0               | _                 | 46-1               |
| Opp. score fewer than 60 points Opp. score fewer than 70 points       | 0-0<br>1-0        | 0-0<br>0-0        | 159-9<br>315-59    |
| Opp. score fewer than 80 points                                       | 1-0               | 0-0               | 418-161            |
| Opp. score 80-plus points   | 0-1               | 0-0               | 25-84              |
| Opp. score 90-plus points   | 0-1               | 0-0               | 4-24               |
| More rebounds than opponent   | 0-0               | 0-0               | 330-96             |
| Equal/fewer rebounds than opp.  | 1-1               | 0-0               | 117-149            |
| Fewer turnovers than opp.   | 1-0               | 0-0               | 244-81             |
| Equal/more turnovers than opp.  | 0-1               | 0-0               | 203-164            |
| Games decided by 5 or fewer pts                                       | 0-0               | 0-0               | 87-72              |
| OT games  | 0-0               | 0-0               | 22-10              |
| Games as a ranked team  | 1-1               | 0-0               | 281-99             |
| Games vs. AP ranked opponents   | 1-1               | 0-0               | 74-116             |
| Games following a win Games following a loss                          | 0-0<br>1-1        | 0-0<br>0-0        | 313-139<br>133-106 |
| •   |                   |                   |                    |
| More points in paint than opp.  Equal/fewer pts in paint than opp.    | 1-0<br>0-1        | 0-0<br>0-0        | 302-98<br>145-147  |
|   |                   |                   |                    |
| More points off TO than opp.  | 0-0<br>1-1        | 0-0<br>0-0        | 284-82<br>163-164  |
| Equal/fewer pts off TO than opp.                                      |                   |                   |                    |
| More bench points than opp.   | 1-0<br>0-1        | 0-0<br>0-0        | 265-118<br>182-127 |
| Equal/fewer bench points than opp.                                    |                   |                   |                    |
| More 2nd-chance points than opp.<br>Equal/fewer 2nd-ch. pts than opp. | 1-0<br>0-1        | 0-0<br>0-0        | 276-131<br>171-114 |
| Playing in November   | 1-1               | _                 | 99-19              |
| Playing in December   | 0-0               | _                 | 98-22              |
| Playing in January  | 0-0               | 0-0               | 102-72             |
| Playing in February   | 0-0               | 0-0               | 87-77              |
| Playing in March  | 0-0               | 0-0               | 59-54              |
| Playing in April  | _                 | _                 | 4-1                |

#### **BACK ON TRACK**

- Baylor picked up its first win of the season with a 72-67 win over the Arkansas Razorbacks in the 4PT Dallas Duel, never trailing in the game
- Saturday was the first time since Jan. 1, 2022 (No. 8 lowa State) Baylor never trailed in a game against a ranked opponent
- Norchad Omier scored 15 points and pulled down 12 rebounds, for his career-first double-double at Baylor and the 69th of his career
- VJ Edgecombe established a new career high in points (11), rebounds (8) and assists (5)

#### A TOUGH NIGHT IN THE PNW

- BU dropped its season opener against No. 6 Gonzaga 101-63, the largest loss for BU since a 91-51 setback
  against Oklahoma in 2007.
- The loss marked just the fourth time in the Drew Era the Bears have allowed 100 point in regulation, and the 38-point loss was Baylor's worst since a 91-51 setback against Oklahoma in January of 2007
- Norchad Omier led the way for BU scoring 15 points and grabbing nine rebounds, the first Baylor player with at least 15 pts and 9 rebs. in their debut since MaCio Teague has 18 pts and 10 rebs against UCA in 2019 season
- With his 12 pts and 6 assist on Monday, Robert Wright became the first freshman in the Drew era with 10+
  points and 6+ assists in their debut, and the first Baylor player since Manu Lecomte in 2016 with those numbers
  in a Baylor debut.

#### TWELVE CONSECUTIVE POSTSEASON BERTHS

- Baylor is on a school-record streak of 12-consecutive postseason berths and has appeared in 15 of the last 16
  postseasons. BU made seven postseason appearances in the program's 97 seasons prior to the Scott Drew era.
- Baylor is 1 of 7 teams to appear in every postseason since 2012, joining Gonzaga, Kansas, Michigan State, Oregon, Saint Mary's and Virginia.
- BU earned NCAA bids in 2012, 2014, 2015, 2016, 2017, 2019, 2021, 2022, 2023 and 2024 and NIT bids in 2013 and 2018.
- Baylor has appeared in 14 of 15 postseasons since 2008. Prior to that, Baylor's only postseason berths were in 1946 (NCAA), 1948 (NCAA), 1950 (NCAA), 1987 (NIT), 1988 (NCAA), 1990 (NIT) and 2001 (NIT).

#### FOUR-STRAIGHT TOP-THREE SEEDS

- Baylor earned its third-straight top-three seed for a fourth-straight NCAA Tournament becoming the only team to
  accomplish that.
- 2024 marks the fifth time BU has earned a No. 3 seed after also doing it in 2010, 2012, 2015, 2017 and 2023.
- Baylor has earned a top-3 seed in 8 of the last 14 NCAA Tournaments.
- BU is 17-7 in NCAAT games as the higher seed, but 2021 was the first time as a higher seed after the Sweet 16.
- BU is 3-5 in NCAAT games as the lower/same seed, though four of those five losses were to top-2 seeds.

#### A TOP-25 STAPLE

- BU has now been ranked in 96 of the last 97 AP Polls.
- Ranked in the AP Top-25 for 31-straight weeks, Baylor has the eighth-longest active streak in the country and the fourth-longest in the Big 12 Conference. (Houston 86, Kansas 65).
- Ranked No. 8 to start the, The Bears have now been ranked in the top-10 for a sixth-straight year, one of just four programs (Duke, Gonzaga and Kansas) to accomplish that feat.
- BU spent a school-record 54 weeks in the AP Top-10 from Dec. 16, 2019-Dec. 5, 2022.
- Baylor set a school-record streak of 65-straight weeks ranked in the AP Top 25 (previous record was 25). The streak lasted from Nov. 5, 2019 to Jan 9, 2023 (1,161 Days).

#### THE BIG 12'S MOST WINS IN CONFERENCE CHALLENGES

- Baylor is 14-4 in conference challenges 8-2 in Big 12/SEC Challenge, 3-1 in Big 12/Pac-12, 3-1 in Big 12/Big East.
- Baylor's 14-4 record in conference challenges (Big 12-Big East, Big 12/SEC, Big 12/Pac-12) is best in the Big 12, followed by Kansas at 12-7, OSU at 11-8, Iowa State at 10-8, Texas Tech at 10-9, OU at 10-9, Texas at 8-9, TCU at 7-7, K-State at 7-11 and WVU at 5-10.

#### **SUCCESS IN TOURNAMENTS**

- Baylor is 42-13 in regular-season tournaments during the Drew era, including titles in 4 of the last 5 tournaments.
- BU is 29-5 in its eight regular-season tournaments since 2013-14, going 3-1, 3-1, 3-1, 4-0, 4-0, 3-1, 3-0, 3-0, 1-1 and 2-0.
- BU advanced to championship games in the 2007 Paradise Jam (won), 2008 76 Classic (lost), 2011 Las Vegas
   Classic (won), 2013 Maui Invitational (lost), 2014 Las Vegas Invitational (lost), 2016 Battle 4 Atlantis (won), 2017
   Hall of Fame Classic (won), 2019 Myrtle Beach Invitational (won) and 2021 Battle 4 Atlantis (won).
- Baylor has won seven regular season tournament titles under Drew 2023 NIT Season Tip-Off, 2021 Battle 4
  Atlantis, 2019 Myrtle Beach Invitational, 2017 Hall of Fame Classic, 2016 Battle 4 Atlantis, 2011 Las Vegas
  Classic and 2007 Paradise Jam.

#### RANKED IN EVERY AP TOP 25 SPOT IN LAST SEVEN YEARS

- . Baylor has been ranked in every AP Top 25 spot at some point in the last seven years (since March 2, 2015).
- The Bears were ranked in every AP Top 10 spot at some point over the last three seasons (since Dec. 6, 2021).

| RANK - LAST TIME       | RANK - LAST TIME        |
|------------------------|-------------------------|
| No. 1 – Jan. 10, 2022  | No. 14 – March 18, 2024 |
| No. 2 - Dec. 6, 2021   | No. 15 – Feb. 26, 2024  |
| No. 3 – March 7, 2022  | No. 16 – Oct. 21, 2019  |
| No. 4 – March 14, 2022 | No. 17 – Dec. 25, 2023  |
| No. 5 – Nov. 14, 2022  | No. 18 – Jan. 29, 2024  |
| No. 6 – Dec. 11, 2023  | No. 19 – Nov. 29, 2019  |
| No. 7 – Feb. 27, 2023  | No. 20 – Oct. 16, 2023  |
| No. 8 – Oct. 14, 2024  | No. 21 – Jan. 16, 2023  |
| No. 9 – Jan. 15, 2024  | No. 22 – Nov. 20, 2017  |
| No. 10 - Dec. 19, 2023 | No. 23 – Dec. 4, 2017   |
| No. 11 – March 4, 2024 | No. 24 – Nov. 18, 2019  |
| No. 12 - Feb. 12, 2024 | No. 25 – Nov. 13, 2017  |
| No. 13 - Feb. 5. 2024  |                         |

#### **SCOTT DREW COACHING TREE**

- Four current Division I head coaches took their first DI head coaching jobs after stints on Scott Drew's BU staff.
- Jerome Tang is in his third year as head coach at Kansas State. He was a member of Drew's original Baylor staff
  in 2003-04 and spent 19 years with Drew.
- Grant McCasland is in his second season as head coach at Texas Tech. He spent five years as a Baylor assistant before taking over as Arkansas State head coach for one season in 2016-17.
- Matthew Driscoll is in his 16th season as head coach at North Florida after six seasons as a Baylor assistant.
- Paul Mills is in his second season as head coach at Wichita State. He was a member of Drew's original Baylor staff in 2003-04 and spent 14 years with Drew, the final eight as an assistant coach.
- **John Jakus** is set to begin his first season at Florida Atlantic after seven seasons on the Baylor bench as an assistant, also sereving as a graduate assistant for **Drew** from 2012-14.
- All four former assistants have led their teams to NCAA Tournaments Driscoll led UNF to the 2015 NCAA
  Tournament, while McCasland took UNT to the 2021 Second Round and Mills took ORU to the 2021 Sweet 16.
- Additionally, McCasland led North Texas to the NIT Championship in 2023, prior to leaving for Texas Tech.
- Drew is 1-4 all time when facing a former assistant as a head coach.

#### PROTECTING HALFTIME LEADS

- Baylor is 131-15 when leading at halftime since the start of 2017-18.
- Baylor has won 90% of its games (248-28) when leading at the half in the last 11 seasons ... 1-0 in 2024-25, 19-2 in 2023-24, 19-5 in 2022-23 20-3 in 2021-22, 24-0 in 2020-21, 21-2 in 2019-20, 15-3 in 2018-19, 15-0 in 2017-18, 18-3 in 2016-17, 18-2 in 2015-16, 21-7 in 2014-15, 18-2 in 2013-14, 17-1 in 2012-13 and 26-1 in 2011-12.
- BU has won 42% of games in which it's been tied or trailing at the half since 2011-12, going 70-96 in those.

#### THIRD-MOST WINS AMONG BIG 12 TEAMS IN LAST 14 YEARS

- Baylor's 320-120 record since 2011-12 trails only Kansas (357-97) and Arizona (346-106) among Big 12 teams.
- Houston (317-124) is fourth, Cincinnati (306-134) is fifth, BYU (301-142) is sixth, Colorado (276-169) is seventh, lowa State (267-170) is eighth, West Virginia (255-184) is ninth, Kansas State (253-183) is 10th, Texas Tech (245-185) is 11th, Utah (235-189) is 12th, Oklahoma St. (231-196) is 13th, TCU (230-204) is 14th, UCF (229-179) is 15th and Arizona State (228-194).
- Baylor has averaged 24.5 wins per season over the last 13 seasons since 2011-12.

#### **NON-CONFERENCE HIGHLIGHTS**

- Baylor is 14-3 against the Big East during the Drew era.
- The Bears are 21-11 against the SEC during the Drew era, including 16-7 since 2012-13.
- Baylor is 5-0 against Big Ten teams since 2016 with two wins over Michigan State and Wisconsin, along with a win over Illinois.
- Drew is 6-6 against the ACC since BU's first year without scholarship restrictions in 2007-08.

#### POINT GUARDS THRIVE IN DREW'S SYSTEM

- Thirteen of Baylor's 14 starting point guards during the **Scott Drew** era have earned All-Big 12 recognition.
- Baylor's starting point guard has earned All-Big 12 recognition in 17 of 18 seasons since 2004-05.
- Adam Flagler (2023), James Akinjo (2022), Jared Butler (2019, 2020, 2021), Davion Mitchell (2020, 2021),
   Makai Mason (2019), Manu Lecomte (2017, 2018), Lester Medford (2016), Kenny Chery (2014, 2015), Pierre Jackson (2012, 2013), Tweety Carter (2010), Curtis Jerrells (2007, 2008, 2009) and Aaron Bruce (2005, 2006, 2007) have earned All-Big 12 recognition.

# 2024-25 HONORS

#### **VJ EDGECOMBE**

Preseason Big 12 Freshman of the Year Jerry West Award Watch List Naismith Trophy Watch List Wooden Award Preseason Top-50 Sporting News All-America Third Team

#### **NORCHAD OMIER**

Preseason All-Big 12 Second Team NABC Player of the Year Watch List Naismith Trophy Player of the Year Watch List Karl Malone Award Watch List Wooden Award Preseason Top-50

#### **JEREMY ROACH**

Big 12 co-Newcomer of the Year Preseason All-Big 12 Second Team Bob Cousy Award Watch list Naismith Trophy Award Watch List Wooden Award Preseason Top-50

| ADJ. POINTS PER   | DUGGEG | NOIS     |
|-------------------|--------|----------|
| GAME              | BAYLOR | OPPONENT |
| at Gonzaga        | 0.90   | 1.44     |
| vs. Arkansas      | 1.11   | 1.03     |
| SAM HOUSTON STATE | _      | _        |
| TARLETON          | _      | _        |
| vs. St. Johns     | _      | _        |
| vs. Tennessee/UVA | _      | _        |
| NEW ORLEANS       | _      | _        |
| UCONN             | _      | _        |
| ACU               | _      | _        |
| NORFOLK STATE     | _      | _        |
| ARLINGTON BAPTIST | _      | _        |
| UTAH              | _      | _        |
| at Iowa State     | _      | _        |
| CINCINNATI        | _      | _        |
| at Arizona State  | _      | _        |
| at Arizona        | _      | _        |
| TCU               | _      | _        |
| KANSAS STATE      | _      | _        |
| at Utah           | _      | _        |
| at BYU            | _      | _        |
| KANSAS            | _      | _        |
| at Texas Tech     | _      | _        |
| UCF               | _      | _        |
| at Houston        | _      | _        |
| WEST VIRGINIA     | _      | _        |
| ARIZONA           | _      | _        |
| at Colorado       | _      | _        |
| at Cincinnati     | _      | _        |
| OKLAHOMA STATE    | _      | _        |
| at TCU            | _      | _        |
| HOUSTON           | _      | _        |

| KENPOM RANKINGS (2024-25 SEASON) |          |               |  |  |  |  |  |
|----------------------------------|----------|---------------|--|--|--|--|--|
| CATEGORY                         | NATIONAL | <b>BIG 12</b> |  |  |  |  |  |
| Team Rankings — +19.36           | 24th     | 7th           |  |  |  |  |  |
| Adj. Offensive Eff. — 117.3      | 12th     | 4th           |  |  |  |  |  |
| Adj. Defensive Eff. — 97.9       | 54th     | 12th          |  |  |  |  |  |

| LARGEST                      | LEVDG    | & I | DEFIC | HTC     |         |
|------------------------------|----------|-----|-------|---------|---------|
| LANGEST                      |          |     |       |         | LABOROT |
|                              | W/L      |     | FTIME | LARGEST |         |
|                              | SCORE    |     | RGIN  | LEAD    | DEFICIT |
| at Gonzaga                   | L,63-101 | -19 | 30-49 | +1      | -38     |
| vs. Arkansas                 | W,72-67  | +9  | 42-33 | +11     | _       |
| SAM HOUSTON ST.              | _        | -   | _     | _       | _       |
| TARLETON                     | -        | -   | _     | _       | _       |
| vs. St. John's               | -        | -   | _     | _       | _       |
|                              |          |     |       |         |         |
| vs. Tenn./UVA                | _        | _   | _     | _       | _       |
| NEW ORLEANS                  | _        | _   | _     | _       | _       |
| at UCONN                     | _        | _   | _     | _       | _       |
| ACU                          | _        | _   | _     | _       | _       |
| NORFOLK ST.                  | _        | _   | _     | _       | _       |
|                              |          |     |       |         |         |
| ARLINGTON BAPTIST            | _        | _   | _     | _       | _       |
| UTAH                         | _        | _   | _     | _       | _       |
| at Iowa State                | _        | _   | _     | _       | _       |
| CINCINNATI                   | _        | _   | _     | _       | _       |
| at Arizona St.               | _        | _   | _     | _       | _       |
|                              |          |     |       |         |         |
| at Arizona                   | _        | _   | _     | _       | _       |
| TCU                          | _        | _   | _     | _       | _       |
| KANSAS STATE                 | _        | _   | _     | _       | _       |
| at Utah                      | _        | _   | _     | _       | _       |
| at BYU                       | _        | _   | _     | _       | _       |
|                              |          |     |       |         |         |
| KANSAS                       | _        | _   | _     | _       | _       |
| at Texas Tech                | _        | _   | _     | _       | _       |
| UCF                          | _        | _   | _     | _       | _       |
| at Houston                   | _        | _   |       | _       |         |
| WEST VIRGINIA                |          |     |       |         |         |
| WEST VIIIGINIA               |          |     |       |         |         |
| ARIZONA                      |          |     |       |         |         |
| at Colorado                  | _        | _   | _     | _       | _       |
| at Colorado<br>at Cincinnati | _        | _   | _     | _       | _       |
|                              | _        | _   | _     | _       | _       |
| OKLAHOMA ST.                 | _        | _   | _     | -       | _       |
| at TCU                       | _        | _   | _     | _       | _       |
|                              |          |     |       |         |         |
| HOUSTON                      | _        | -   | _     | _       | _       |

| GAME TRENDS      |           |                  |                  |                |  |  |  |
|------------------|-----------|------------------|------------------|----------------|--|--|--|
|                  | W/L       | TIME             | TIME             | TIME           |  |  |  |
|                  | SCORE     | LEADING          | TRAILING         | TIFD           |  |  |  |
| at Gonzaga       | L. 63-101 | 0:53             | 38:07            | 1:00           |  |  |  |
| vs. Arkansas     | W, 72-67  | 38:07            | 0:00             | 1:52           |  |  |  |
| SAM HOUSTON      | _         | _                | _                | _              |  |  |  |
| TARLETON         | _         | _                | _                | _              |  |  |  |
| vs. St. John's   | _         | _                | -                | _              |  |  |  |
| vs. Tennessee/UV | A –       | _                | _                | _              |  |  |  |
| NEW ORLEANS      | _         | _                | _                | _              |  |  |  |
| at UCONN         | _         | _                | _                | _              |  |  |  |
| ACU              | _         | _                | -                | _              |  |  |  |
| NORFOLK St.      | _         | _                | _                | _              |  |  |  |
| ARLINGTON BAPTIS | Г –       | _                | _                | _              |  |  |  |
| UTAH             | _         | _                | _                | _              |  |  |  |
| at Iowa State    | _         | _                | _                | _              |  |  |  |
| CINCINNATI       | _         | _                | _                | _              |  |  |  |
| at Arizona St.   | _         | _                | _                | _              |  |  |  |
| at Arizona       | _         | _                | _                | _              |  |  |  |
| TCU              | _         | _                | _                | _              |  |  |  |
| KANSAS ST.       | _         | _                | _                | _              |  |  |  |
| at Utah          | _         | _                | _                | _              |  |  |  |
| at BYU           | _         | _                | _                | _              |  |  |  |
| KANSAS           | _         | _                | _                | _              |  |  |  |
| at Texas Tech    | _         | _                | _                | _              |  |  |  |
| UCF              | -         | -                | -                | _              |  |  |  |
| at Houston       | _         | _                | _                | _              |  |  |  |
| WEST VIRGINIA    | _         | _                | _                | _              |  |  |  |
| ARIZONA          | _         | _                | _                | _              |  |  |  |
| at Colorado      | -         | -                | -                | _              |  |  |  |
| at Cincinnati    | _         | _                | _                | _              |  |  |  |
| OKLAHOMA ST.     | _         | _                | -                | _              |  |  |  |
| at TCU           | _         | _                | _                | _              |  |  |  |
| HOUSTON          | -         | -                | -                | -              |  |  |  |
| TOTAL            |           | 39:00<br>(48.8%) | 38:07<br>(47.7%) | 2:52<br>(3.6%) |  |  |  |

#### **58 PRO PLAYERS IN DREW ERA**

- In Scott Drew's 21 years at Baylor, 58 of his players have gone on to professional careers.
- Ten Bears are currently on NBA rosters (Including two-way contracts)

   Jalen Bridges (Suns), Jared Butler (Wizards), Adam Flagler (Thunder), Keyonte George (Jazz), Yves Missi (Pelicans), Davion Mitchell (Raptors), Royce O'Neale (Suns), Taurean Prince (Bucks), Jeremy Sochan (Spurs) and Ja'Kobe Walter (Raptors).
- In addition to the ten current NBA players, ten more of Drew's former players have played in the NBA (most recent team) — Quincy Acy (Raptors), Kendall Brow (Pacers), Freddie Gillespie (Raptors), Pierre Jackson (Mavs), Cory Jefferson (Suns), Perry Jones III (Thunder), Quincy Miller (Kings), Johnathan Motley (Clippers), Ekpe Udoh (Jazz) and Ish Wainright (Portland)
- Sochan (2023 & 24) and George (2024) have each participated in the Rising Stars Challenge in each of the last two seasons, Baylor's first two All-Star Weekend participants.

#### **BAYLOR BASKETBALL ON THE RADIO**

- Baylor basketball is aired live via the Baylor Sports Media Network from Playfly on ESPN Central Texas and Flagship station 1660AM/92.3 FM ESPN Radio (KRZI) in Waco and worldwide on Sirius/XM Radio.
- Games are broadcast by the "Voice of the Bears" **John Morris**, who was named NSMA 2019 Texas co-Sportscaster of the Year on Jan. 13, 2020, and Baylor Hall of Famer **Pat Nunley**.
- In early November, Morris was awarded the 2024 Chris Schenkel Award by the National Football Foundation
- First presented in 1996, the award recognizes individuals who have had long, distinguished careers broadcasting college football with direct ties to a specific university or platform
- Morris is in his 41st year doing BU broadcasts (30th full-time), and Nunley is in his 44th season as analyst.
- A year after his Baylor Hall of Fame indiction, **Nunley** was honored by the Baylor Chamber of Commerce with the Frank Fallon Award prior to the season.
- The award, named for Nunley's longtime broadcast partner, Frank Fallon, is presented annually to someone who has made a significant impact on basketball in McLennan County.
- At 30 years together, Morris and Nunley rank in the top-5 of the longest radio duo's in men's college basketball
- All of Baylor's games can be heard live on the Internet at https://www.centexsportsfan.com.

#### **OFFENSIVE REBOUNDING A BAYLOR STAPLE**

- Baylor has ranked top-13 nationally in offensive rebounding percentage in nine of the last 11 seasons since 2013-14, including six times ranked in the nation's top-5. The Bears only cracked the top-20 once in Drew's first 10 years.
- Baylor finished ranked No. 24 nationally in 2023-24, No. 22 nationally in 2022-23, No. 13 nationally in 2021-22, No. 5 nationally in 2020-21, No. 8 in 2019-20, No. 2 in 2018-19, No. 9 in 2017-18, No. 3 in 2016-17, No. 4 in 2015-16, No. 1 in 2014-15 and No. 3 in 2013-14. Prior to that streak, BU's best rank was No. 16 in 2011-12.

#### **BREAKTHROUGH IN BIG 12**

- BU is 171-111 in Big 12 play in 14 seasons since 2010 after going 59-149 in the league's first 13 seasons.
- BU is 188-131 in Big 12 play in 16 seasons since 2008 after going 45-131 in the league's first 11 seasons.
- Baylor is 64-52 in Big 12 road games since 2012, second-best in the league behind only Kansas (70-46).
- BU has won 8+ Big 12 games in 13-straight seasons after winning 8+ just 3 times in the league's first 15 years.
- BU has double-digit Big 12 wins in six-straight seasons, 8 of the last 9 years and 10 of the last 14 seasons. BU
  didn't reach double-digit Big 12 wins in any of its first 13 years in the league before reaching 10+ for the first
  time in 2010.

#### DREW IS THIRD BIG 12 COACH TO REACH 150 CONFERENCE WINS

- Scott Drew joined Rick Barnes and Bill Self as the only coaches to reach 150 Big 12 wins on March 4, 2021 vs. OSU.
- Drew needed 136 games over 2,940 days for his first 50 Big 12 wins (50-86), 88 games over 1,821 days for his next 50 Big 12 wins (50-38) and only 77 games over 1,493 days for his next 50 Big 12 wins (50-27).

#### **IMPRESSIVE NON-CONFERENCE NUMBERS AT HOME**

- Baylor is 88-4 in its last 92 non-conference home games dating back to Dec. 12, 2012.
- Baylor is 152-16 in non-conference home games in the **Drew era**, including 123-8 since 2007-08.
- Baylor is 67-8 in home games against unranked opponents (including Big 12 play) since 2016.

#### **GRADUATING 91 PERCENT OF SENIORS**

- Since Scott Drew took over the Baylor Basketball program in 2003, 40 of 44 scholarship players who have
  played their final years of collegiate eligibility under Drew have graduated from Baylor.
- Players recruited by Drew to graduate at Baylor: Tim Bush, Patrick Fields, Aaron Bruce, Mamadou Diene, Delbert Simpson, Curtis Jerrells, Henry Dugat, Kevin Rogers, Tweety Carter, Josh Lomers, Ekpe Udoh, Fred Ellis, Quincy Acy, Anthony Jones, J'mison Morgan, A.J. Walton, Cory Jefferson, Brady Heslip, Gary Franklin, Kenny Chery, Royce O'Neale, Lester Medford, Rico Gathers, Taurean Prince, Al Freeman, Johnathan Motley, Ishmail Wainright, Manu Lecomte, Jo Lual-Acuil Jr., Nuni Omot, Jake Lindsey, King McClure, Freddie Gillespie, Devonte Bandoo, MaCio Teague, Jared Butler, Mark Vital, Flo Thamba, Matthew Mayer and Adam Flagler.

#### **BEST IN TEXAS**

- Baylor is 84-25 against in-state opponents since the start of the 2011-12 season, and the Bears have advanced deeper into postseason play than any of Texas' 23 Division I teams in five of the last ten seasons.
- BU is a combined 94-27 against Lone Star State teams over the last 14 seasons after going 10-27 against in-state teams in Scott Drew's first six seasons at Baylor (3-3 in 2023-24, 5-2 in 2022-23, 5-2 in 2021-22, 6-0 in 2020-21, 6-1 in 2019-20, 4-5 in 2018-19, 6-3 in 2017-18, 7-1 in 2016-17, 9-3 in 2015-16, 10-1 in 2014-15, 6-3 in 2013-14, 7-1 in 2012-13, 10-0 in 2011-12, 5-3 in 2010-11 and 9-1 in 2009-10).
- Additionally, 10 of the 30 NBA Draft picks from Texas colleges since 2012 have come from Baylor. Texas (seven), SMU (three), Texas Tech (three), Texas A&M (two), Houston (two), North Texas (one), TCU (one) and UT Arlington (one) have also had players selected in the last 10 NBA Drafts.

#### **BIG 12 BOASTS SOME OF THE BEST**

- The new-look Big 12 is first conference to have 5 of the top 10 teams in the preseason AP Poll. In total, six Big 12 teams were ranked in the preseason top 25, which is the most in conference history.
- The league has led the way with four-straight years leding all conferences in average Net Rating
- The Big 12 has also led the nation in Conference RPI in each of the last four seasons and 9 of the last 11 seasons
- The conference had a Big 12 record eight teams make the NCAA Tournament last season
- The Big 12 went 29-3 in week one, with all three losses coming away-from-home to teams ranked No. 11-or-hetter
- The Big 12 has three wins against AP Top 25 teams, the only conference with more than one ranked win. With six ranked opportunities, the Big 12 is the only conference whose programs scheduled more than four ranked opponents in the first week, and the only power conference to schedule more than two.

|                  |        | 3 - SAIVI HUUSTUN |
|------------------|--------|-------------------|
| DOUBLE-FIGUE     | RE GAM | ES                |
| POINTS           | 24-25  | CAREER            |
| Norchad Omier    | 2      | 99 (2 at BU)      |
| Jeremy Roach     | 1      | 76 (1 at BU)      |
| Davidson Hubbard | 0      | 64 (0 at BU)      |
| Jayden Nunn      | 1      | 42 (17 at BU)     |
| Langston Love    | 0      | 24                |
| Jalen Celestine  | 0      | 19 (0 at BU)      |
| Josh Ojianwuna   | 0      | 7                 |
| Robert Wright    | 2      | 2                 |
| VJ Edgecombe     | 1      | 1                 |
| REBOUNDS         | 24-25  | CAREER            |
| Norchad Omier    | 1      | 79 (1 at BU)      |
| Davidson Hubbard | 0      | 24 (0 at BU)      |
| Josh Ojianwuna   | 0      | 2                 |
| Langston Love    | 0      | 1                 |
| ASSISTS          | 24-25  | CAREER            |
| Jeremy Roach     | 0      | 1 (O at BU)       |
| DOUBLE-DOUBLES   | 24-25  | CAREER            |
| Norchad Omier    | 1      | 69 (1 at BU)      |
| Davidson Hubbard | 0      | 21 (0 at BU)      |
| Jeremy Roach     | 0      | 1 (0 at BU)       |
| Josh Ojianwuna   | 0      | 1                 |
| Langston Love    | 0      | 1                 |
| 20+ POINTS       | 24-25  | CAREER            |
| Norchad Omier    | 0      | 30 (0 at BU)      |
| Davidson Hubbard | 0      | 16 (0 at BU)      |
| Jeremy Roach     | 0      | 12 (0 at BU)      |
| Jayden Nunn      | 0      | 7 (3 at BU)       |
| Langston Love    | 0      | 4                 |
| Jalen Celestine  | 0      | 2 (0 at BU)       |
|                  |        |                   |

#### **PARTICIPATION**

| CA  | RFFR | CTA | DTC   |
|-----|------|-----|-------|
| Ι.Δ | KFFK | 217 | R 1 2 |

- 119 Norchad Omier (2 at BU)
- 110 Jeremy Roach (2 at BU)
- 101 Jayden Nunn (37 at BU)
- 82 Davidson Hubbard (0 at BU)
- 45 Jalen Celestine (0 at BU)
- 2 Langston Love
- 3 Josh Ojianwuna
- 2 VJ Edgecombe

#### **CAREER GAMES PLAYED (NCAA)**

- 132 Jeremy Roach (2 at BU)
- 122 Norchad Omier (2 at BU)
- 103 Jayden Nunn (37 at BU)
- 93 Davidson Hubbard (1 at BU)
- 32 Jalen Celestine (2 at BU)
- 66 Josh Ojianwuna
- 54 Langston Love
- 2 Jason Asemota
- 2 VJ Edgecombe
- 2 Robert Wright
- 1 Omar Adegbola
- 1 Marino Dubravcic

**SPECIALTY STATISTICS**[PP - Paint; POT - Turnovers; 2nd - Second chance; BP - Bench]

| - 1 |    |     | ,, , | חר |    | DI | 20  | RIF | BI | TI |
|-----|----|-----|------|----|----|----|-----|-----|----|----|
| - 1 | K/ | 4 Y |      | ΗК | 91 | М  | 711 | NE  | IN |    |
|     |    |     |      |    |    |    |     |     |    |    |

| [BAYLOR-OPPONENT] |       |       |       |       |  |  |  |  |  |  |  |  |
|-------------------|-------|-------|-------|-------|--|--|--|--|--|--|--|--|
| OPPONENT          | PP    | POT   | 2ND   | BP    |  |  |  |  |  |  |  |  |
| at Gonzaga        | 36-48 | 9-17  | 8-17  | 19-42 |  |  |  |  |  |  |  |  |
| vs. Arkansas      | 38-28 | 10-10 | 11-10 | 13-8  |  |  |  |  |  |  |  |  |
| SAM HOUSTON       | _     | _     | _     | _     |  |  |  |  |  |  |  |  |
| TARLETON          | _     | _     | _     | _     |  |  |  |  |  |  |  |  |
| vs. St. John's    | -     | _     | _     | _     |  |  |  |  |  |  |  |  |
| vs. Tenn/UVA      | _     | _     | _     | _     |  |  |  |  |  |  |  |  |
| NEW ORLEANS       | _     | _     | -     | _     |  |  |  |  |  |  |  |  |
| at UCONN          | _     | _     | _     | _     |  |  |  |  |  |  |  |  |
| ACU               | _     | _     | _     | _     |  |  |  |  |  |  |  |  |
| NORFOLK ST.       | _     | _     | _     | _     |  |  |  |  |  |  |  |  |
| ARLINGTON BAPTIST | _     | _     | _     | _     |  |  |  |  |  |  |  |  |
| UTAH              | _     | _     | _     | _     |  |  |  |  |  |  |  |  |
| at Iowa State     | _     | _     | _     | _     |  |  |  |  |  |  |  |  |
| CINCINNATI        | _     | -     | _     | _     |  |  |  |  |  |  |  |  |
| at Arizona St.    | _     | _     | _     | _     |  |  |  |  |  |  |  |  |
| at Arizona        | -     | _     | -     | _     |  |  |  |  |  |  |  |  |
| TCU               | -     | _     | _     | _     |  |  |  |  |  |  |  |  |
| KANSAS STATE      | _     | _     | _     | _     |  |  |  |  |  |  |  |  |
| at Utah           | _     | _     | _     | _     |  |  |  |  |  |  |  |  |
| at BYU            | _     | _     | _     | _     |  |  |  |  |  |  |  |  |
| KANSAS            | _     | _     | _     | _     |  |  |  |  |  |  |  |  |
| at Texas Tech     | _     | _     | _     | _     |  |  |  |  |  |  |  |  |
| UCF               | _     | _     | _     | _     |  |  |  |  |  |  |  |  |
| at Houston        | _     | _     | _     | _     |  |  |  |  |  |  |  |  |
| WEST VIRGINIA     | -     | _     | _     | _     |  |  |  |  |  |  |  |  |
| ARIZONA           | _     | _     | _     | _     |  |  |  |  |  |  |  |  |
| at Colorado       | _     | _     | _     | _     |  |  |  |  |  |  |  |  |
| at Cincinnati     | _     | _     | _     | _     |  |  |  |  |  |  |  |  |
| OKLAHOMA ST.      | _     | _     | _     | _     |  |  |  |  |  |  |  |  |
| at TCU            | -     | _     | _     | _     |  |  |  |  |  |  |  |  |
| HOUSTON           | _     | -     | -     | -     |  |  |  |  |  |  |  |  |
| BAYLOR TOTAL      | 74    | 19    | 19    | 32    |  |  |  |  |  |  |  |  |
| Baylor Average    | 37.0  | 9.5   | 9.5   | 16.0  |  |  |  |  |  |  |  |  |
| OPP TOTAL         | 76    | 27    | 27    | 50    |  |  |  |  |  |  |  |  |
| Opp Average       | 38.0  | 13.5  | 13.5  | 25.0  |  |  |  |  |  |  |  |  |
|                   |       |       |       |       |  |  |  |  |  |  |  |  |

| <b>RUN TRACKER</b> |        |          |
|--------------------|--------|----------|
| GAME               | BAYLOR | OPPONENT |
| at Gonzaga         | 8-0    | 10-0     |
| vs. Arkansas       | 6-0    | 9-0      |
| Sam Houston State  | _      | _        |
| Tarleton           | _      | _        |
| vs. St. John's     | _      | _        |
| vs. Tenn/UVA       | _      | _        |
| New Orleans        | _      | _        |
| at UCONN           | _      | _        |
| ACU                | _      | _        |
| Norfolk State      | _      | -        |
| Arlington Baptist  | _      | _        |
| Utah               | _      | -        |
| at Iowa State      | _      | -        |
| Cincinnati         | _      | _        |
| at Arizona St.     | _      | -        |
| at Arizona         | _      | _        |
| TCU                | _      | _        |
| Kansas State       | _      | _        |
| at Utah            | _      | _        |
| at BYU             | -      | _        |
| Kansas             | _      | _        |
| at Texas Tech      | _      | _        |
| UCF                | _      | _        |
| at Houston         | _      | _        |
| West Virginia      | _      | -        |
| Arizona            | _      | _        |
| at Colorado        | _      | _        |
| at Cincinnati      | _      | _        |
| Oklahoma St.       | _      | _        |
| at TCU             | -      | _        |
| Houston            | _      | -        |

# DUNKS BAYLOR 5, OPPONENT 6 3 Josh Ojianwuna 2 VJ Edgecombe



5 - JASON ASEMOTA

F • 6-8 • 205 • FR. • HS LYNN, MASS. (HILLCREST PREP)

#### SEASON/CAREER HIGHS

**Points:** — 1 at Gonzaga (11/4/24)

FG: -

FGA: -

3FG: – 3FGA: –

FT: - 1 at Gonzaga (11/4/24)

FTA: - 2 at Gonzaga (11/4/24)

Rebounds: - 1 at Gonzaga (11/4/24)

Assists: -

Turnovers: – Blocks: –

Steals: -

Minutes Played: - 6 at Gonzaga ( 11/4/24)

| MISCELLANEOUS             |       |           |
|---------------------------|-------|-----------|
|                           | 24-25 | BU RECORD |
| Double-Figure Points:     | 0     | 0-0       |
| 20+ Points:               | 0     | 0-0       |
| 5+ Assists:               | 0     | 0-0       |
| Led team in Points:       | 0     | 0-0       |
| Led team in Rebounds:     | 0     | 0-0       |
| Led team in Assists:      | 0     | 0-0       |
| Led team in Blocks:       | 0     | 0-0       |
| Led team in Bench Points: | 0     | _         |

## **ASEMOTA NOTEBOOK**

- Freshman from Lynn, Mass., by way of Hillcrest Prep in Phoenix, Ariz.
- Last name pronounced Ah-SUH-moat-uh
- A Five-star prospect by Rivals and 247Sports
- The 6-foot-8 forward was rated as the 29th-best player in the 2024 class by ESPN
- During his junior year, the versatile wing competed on the Overtime Elite circuit with Hillcrest, averaging 15.7 points, 7.5 rebounds, 2.1 assists and 1.2 steals
- Attended the NBPA Top-100 camp in 2022 and 2023

| 2024-25 GAME      | -BY-G <i>I</i> | MI |     |     |     |     |          |    |   |   |   |   |     |
|-------------------|----------------|----|-----|-----|-----|-----|----------|----|---|---|---|---|-----|
| OPPONENT          | DATE           | GS | MIN | FG  | 3FG | FT  | OR-DR-TR | PF | Α | T | В | S | PTS |
| at Gonzaga        | 11/4           |    | 6   | 0-0 | 0-0 | 1-2 | 1-0-1    | 1  | 0 | 0 | 0 | 0 | 1   |
| vs. Arkansas      | 11/9           |    | 2   | 0-1 | 0-0 | 0-0 | 0-0-0    | 0  | 0 | 0 | 0 | 0 | 0   |
| SAM HOUSTON STATE | 11/12          |    | _   | _   | _   | _   | _        | _  | _ | _ | _ | _ | _   |
| TARLETON          | 11/17          |    | _   | _   | _   | _   | _        | _  | _ | _ | _ | _ | _   |
| vs. St. Johns     | 11/21          |    | _   | _   | _   | _   | _        | _  | _ | _ | _ | _ | _   |
| vs. Tenn./UVA     | 11/22          |    | _   | -   | _   | -   | _        | -  | _ | _ | _ | _ | _   |
| NEW ORLEANS       | 11/27          |    | _   | _   | _   | _   | _        | _  | _ | _ | _ | _ | _   |
| at UCONN          | 12/4           |    | _   | _   | _   | _   | _        | _  | _ | _ | _ | _ | _   |
| ABILENE CHRISTIAN | 12/9           |    | _   | _   | _   | _   | _        | _  | _ | _ | _ | _ | _   |
| NORFOLK STATE     | 12/11          |    | _   | _   | _   | _   | _        | _  | _ | _ | _ | _ | _   |
| ARLINGTON BAPTIST | 12/27          |    | _   | _   | _   | _   | _        | _  | _ | _ | _ | _ | _   |
| UTAH              | 12/31          |    | _   | _   | _   | _   | _        | _  | _ | _ | _ | _ | _   |
| at Iowa State     | 1/4            |    | _   | _   | _   | _   | _        | _  | _ | _ | _ | _ | _   |
| CINCINNATI        | 1/7            |    | _   | _   | _   | _   | _        | _  | _ | _ | _ | _ | _   |
| at Arizona St.    | 1/11           |    | _   | _   | _   | _   | _        | _  | _ | _ | _ | _ | _   |
| at Arizona        | 1/14           |    | _   | -   | _   | -   | _        | -  | _ | _ | _ | _ | _   |
| TCU               | 1/19           |    | _   | -   | _   | -   | _        | -  | _ | _ | _ | _ | _   |
| KANSAS STATE      | 1/22           |    | _   | _   | _   | _   | _        | _  | _ | _ | _ | _ | _   |
| at Utah           | 1/25           |    | _   | -   | _   | -   | _        | -  | _ | _ | _ | _ | _   |
| at BYU            | 1/28           |    | _   | _   | _   | _   | _        | _  | _ | _ | _ | _ | _   |
| KANSAS            | 2/1            |    | _   | -   | _   | -   | _        | -  | _ | _ | _ | _ | _   |
| at Texas Tech     | 2/4            |    | _   | _   | _   | _   | _        | _  | _ | _ | _ | _ | _   |
| UCF               | 2/8            |    | _   | _   | _   | _   | _        | _  | _ | _ | _ | _ | _   |
| at Houston        | 2/10           |    | _   | _   | _   | _   | _        | _  | _ | _ | _ | _ | _   |
| WEST VIRGINIA     | 2/15           |    | _   | _   | _   | _   | _        | _  | _ | _ | _ | _ | _   |
| ARIZONA           | 2/17           |    | _   | _   | _   | _   | _        | _  | _ | _ | _ | _ | _   |
| at Colorado       | 2/22           |    | _   | _   | _   | _   | _        | _  | _ | _ | _ | _ | _   |
| at Cincinnati     | 2/25           |    | _   | _   | _   | _   | _        | _  | _ | _ | _ | _ | _   |
| OKLAHOMA STATE    | 3/1            |    | _   | _   | _   | _   | _        | _  | _ | _ | _ | _ | _   |
| at TCU            | 3/4            |    | _   | _   | _   | _   | _        | _  | _ | _ | _ | _ | _   |
| HOUSTON           | 3/8            |    | _   | _   | _   | _   | _        | _  | _ | _ | _ | _ | _   |

| ASEMOTA, Jason |        |       |         |         |       |          |      |        |      |       |     |      |     |       |   |    |     |     |     |      |
|----------------|--------|-------|---------|---------|-------|----------|------|--------|------|-------|-----|------|-----|-------|---|----|-----|-----|-----|------|
|                |        |       |         | Field G | ioals | 3-Poi    | nt   | F-Thr  | ows  | R     | ebo | unds | 5   |       |   |    |     |     | Sco | ring |
| SEASON         | TEAM   | GP-GS | MIN/AVG | FG-FGA  | FG%   | 3FG-3FGA | 3FG% | FT-FTA | FT%  | OFF [ | DEF | тот  | AVG | PF-FO | Α | то | BLK | STL | PTS | AVG  |
| 2024-25        | Baylor | 2-0   | 8/4.2   | 0-1     | .000  | 0-0      | .000 | 1-2    | .500 | 1     | 0   | 1    | 0.5 | 1-0   | 0 | 0  | 0   | 0   | 1   | 0.5  |
| ТОТ            | AL     | 2-0   | 8/4.2   | 0-1     | .000  | 0-0      | .000 | 1-2    | .500 | 1     | 0   | 1    | 0.5 | 1-0   | 0 | 0  | 0   | 0   | 1   | 0.5  |



# 32 — JALEN CELESTINE

F • 6-7 • 216 • GR. • TR AJAX, ONTARIO (LONG ISLAND LUTHERAN / CALIFORNIA)

#### SEASON HIGHS

**Points:** — 6 at Gonzaga (11/4/24) FG: - 2 at Gonzaga (11/4/24)

FGA: - 6 vs. Arkansas (11/9/24) **3FG:** — 2 at Gonzaga (11/4/24)

3FGA: - 5 at Gonzaga (11/4/24), vs. Arkansas (11/9/24)

FT: -FTA: -

**Rebounds:** - 5 vs. Arkansas (11/9/24)

Assists: 2 vs. Arkansas (11/9/24)

Turnovers: -

Blocks: -Steals: - 1 vs. Arkansas (11/9/24)

Minutes Played: - 31 vs. Arkansas (11/9/24)

#### **CAREER HIGHS**

**Points:** - 21 vs. St. Thomas (Minn.) (11/6/23)

FG: - 7; vs. Washington St. (2/5/22) and St. Thomas (Minn.) (11/6/23)

FGA: - 12; at Arizona St. (3/3/23) and vs. Stanford (2/26/22)

3FG: - 4 vs. UCLA (2/10/24), vs. Stanford (3/13/24)

3FGA: - 9 vs. UCLA (2/10/24), vs. Stanford (3/13/24)

 ${\it FT:}-4$  vs. Colorado (3/13/21), vs. St. Thomas (11/6/23), vs. Stanford (1/26/24)

FTA: - 6 vs. St. Thomas (Minn.) 11/06/23

Rebounds: - 9 vs. Washington St. 01/20/24**Assists:** — 4 at Arizona St. (1/28/21)

Turnovers: - 3, three times, last vs. USC (2/7/24)

**Blocks:** - 2 vs. Stanford (2/26/22), vs. Arizona State (12/31/23)

Steals: -5 at Colorado (2/28/24)

Minutes Played: - 37 vs. USC (2/7/24)


#### CELESTINE NOTEBOOK

- Graduate Transfer from Cal, where he earned a degree in legal studies • Shot 44% from three-point range last year at Cal, which led all players with at least 100 attempts
- Made a career-high four three pointers against UCLA (2/10/24) and Stanford (3/7/24)
- Scored Cal's final eight points, including the game-winning 3-pointer with five seconds left in an 82-80 road win at Washington (2/17/24)
- Notched a career high 21-points on 7-of-10 shooting in the season-opener against St. Thomas (11/6/23), 607 days after recovering from a knee injury suffered in 2022.
- . Missed the entierty of the 2022-23 season with a knee injury
- Attended Long Island Lutheran, the same high school as freshman teammate, VJ Edgecombe
- Named to the New York State Sportswriters Association All-State Team
- Played AAU ball with the NY Jayhawks and Nike UPlay Canada on the EYBL circuit, averaging 16 points, 6 rebounds and 3 assists in the summer of 2019

| 2024-25 GAME      | -BY-G/ | AMI: |     |     |     |     |          |    |   |   |   |   |     |
|-------------------|--------|------|-----|-----|-----|-----|----------|----|---|---|---|---|-----|
| OPPONENT          | DATE   | GS   | MIN | FG  | 3FG | FT  | OR-DR-TR | PF | Α | T | В | S | PTS |
| at Gonzaga        | 11/4   |      | 23  | 2-5 | 2-5 | 0-0 | 1-0-1    | 4  | 0 | 0 | 0 | 0 | 6   |
| vs. Arkansas      | 11/9   |      | 31  | 1-6 | 1-5 | 0-0 | 2-3-5    | 2  | 2 | 0 | 0 | 1 | 3   |
| SAM HOUSTON STATE | 11/12  |      | _   | _   | _   | _   | _        | _  | _ | _ | _ | _ | _   |
| TARLETON          | 11/17  |      | _   | _   | _   | _   | _        | _  | _ | _ | _ | _ | _   |
| vs. St. Johns     | 11/21  |      | _   | _   | _   | _   | _        | _  | _ | _ | _ | _ | _   |
| vs. Tenn./UVA     | 11/22  |      | _   | _   | _   | _   | _        | _  | _ | _ | _ | _ | _   |
| NEW ORLEANS       | 11/27  |      | _   | _   | _   | _   | _        | _  | _ | _ | _ | _ | _   |
| at UCONN          | 12/4   |      | _   | _   | _   | _   | _        | _  | _ | _ | _ | _ | _   |
| ABILENE CHRISTIAN | 12/9   |      | _   | _   | _   | _   | _        | _  | _ | _ | _ | _ | _   |
| NORFOLK STATE     | 12/11  |      | _   | _   | _   | _   | _        | _  | _ | _ | _ | _ | _   |
| ARLINGTON BAPTIST | 12/27  |      | -   | _   | _   | -   | _        | -  | - | _ | _ | _ | -   |
| UTAH              | 12/31  |      | _   | _   | _   | _   | _        | _  | _ | _ | _ | _ | _   |
| at Iowa State     | 1/4    |      | _   | _   | _   | _   | _        | _  | _ | _ | _ | _ | _   |
| CINCINNATI        | 1/7    |      | -   | _   | _   | -   | _        | -  | - | _ | _ | _ | -   |
| at Arizona St.    | 1/11   |      | -   | _   | _   | -   | _        | -  | - | _ | _ | _ | -   |
| at Arizona        | 1/14   |      | -   | _   | _   | _   | _        | _  | _ | _ | _ | _ | _   |
| TCU               | 1/19   |      | -   | _   | _   | -   | _        | -  | - | _ | _ | _ | -   |
| KANSAS STATE      | 1/22   |      | -   | _   | _   | -   | _        | -  | - | _ | _ | _ | -   |
| at Utah           | 1/25   |      | _   | _   | _   | _   | _        | -  | _ | _ | _ | _ | _   |
| at BYU            | 1/28   |      | -   | _   | _   | -   | _        | -  | - | _ | _ | _ | -   |
| KANSAS            | 2/1    |      | -   | _   | _   | _   | _        | _  | _ | _ | _ | _ | _   |
| at Texas Tech     | 2/4    |      | _   | _   | _   | _   | _        | -  | _ | _ | _ | _ | _   |
| UCF               | 2/8    |      | -   | _   | _   | -   | _        | -  | - | _ | _ | _ | -   |
| at Houston        | 2/10   |      | -   | _   | _   | _   | _        | _  | _ | _ | _ | _ | _   |
| WEST VIRGINIA     | 2/15   |      | -   | _   | _   | -   | _        | -  | - | _ | _ | _ | -   |
| ARIZONA           | 2/17   |      | -   | -   | _   | _   | _        | _  | _ | _ | _ | _ | _   |
| at Colorado       | 2/22   |      | -   | -   | _   | _   | _        | _  | _ | _ | _ | _ | _   |
| at Cincinnati     | 2/25   |      | -   | -   | _   | _   | _        | _  | _ | _ | _ | _ | _   |
| OKLAHOMA STATE    | 3/1    |      | -   | -   | _   | _   | _        | _  | _ | _ | _ | _ | _   |
| at TCU            | 3/4    |      | -   | -   | _   | _   | _        | _  | _ | _ | _ | _ | _   |
| HOUSTON           | 3/8    |      | -   | -   | _   | _   | _        | _  | _ | _ | _ | _ | _   |

| MISCELLANEOUS             |       |           |
|---------------------------|-------|-----------|
|                           | 24-25 | BU RECORD |
| Double-Figure Points:     | 0     | 0-0       |
| 20+ Points:               | 0     | 0-0       |
| 5+ Assists:               | 0     | 0-0       |
| Led team in Points:       | 0     | 0-0       |
| Led team in Rebounds:     | 0     | 0-0       |
| Led team in Assists:      | 0     | 0-0       |
| Led team in Blocks:       | 0     | 0-0       |
| Led team in Steals:       | 0     | 0-0       |
| Led team in Bench Points: | 0     | 0-0       |

| CELESTI  | CELESTINE, Jalen |       |           |         |      |          |      |        |      |     |      |      |     |       |    |    |     |         |     |     |
|----------|------------------|-------|-----------|---------|------|----------|------|--------|------|-----|------|------|-----|-------|----|----|-----|---------|-----|-----|
|          |                  |       |           | Field G | oals | 3-Poi    | nt   | F-Thr  | ows  |     | Rebo | unds | ;   |       |    |    |     | Scoring |     |     |
| SEASON   | TEAM             | GP-GS | MIN/AVG   | FG-FGA  | FG%  | 3FG-3FGA | 3FG% | FT-FTA | FT%  | OFF | DEF  | TOT  | AVG | PF-FO | Α  | ΤO | BLK | STL     | PTS | AVG |
| 2020-21  | Cal              | 22-6  | 282/12.8  | 21-51   | .412 | 12-29    | .414 | 8-10   | .800 | 13  | 25   | 38   | 1.7 | 33-1  | 13 | 14 | 3   | 6       | 62  | 2.8 |
| 2021-22  | Cal              | 31-16 | 775/25.0  | 89-214  | .416 | 30-88    | .341 | 25-31  | .806 | 24  | 72   | 96   | 3.1 | 74-2  | 28 | 32 | 4   | 16      | 233 | 7.5 |
| 2023-24  | Cal              | 27-23 | 725/26.9  | 79-175  | .451 | 48-109   | .440 | 28-39  | .718 | 12  | 75   | 87   | 3.2 | 66-1  | 23 | 21 | 6   | 20      | 234 | 8.7 |
| 2024-25  | Baylor           | 2-0   | 54/27.1   | 3-11    | .273 | 3-10     | .300 | 0-0    | .000 | 3   | 3    | 6    | 3.0 | 6-0   | 2  | 0  | 0   | 1       | 9   | 4.5 |
| TOTAL FO | R Baylor         | 2-0   | 54/27.1   | 3-11    | .273 | 3-10     | .300 | 0-0    | .000 | 3   | 3    | 6    | 3.0 | 6-0   | 2  | 0  | 0   | 1       | 9   | 4.5 |
| ТОТ      | AL               | 82-45 | 1836/22.4 | 192-451 | .426 | 93-236   | .394 | 61-80  | .763 | 52  | 175  | 227  | 2.8 | 179-4 | 66 | 67 | 13  | 43      | 538 | 6.6 |



22 — MARINO DUBRAVCIC F • 6-10 • 228 • FR. • HS SPLIT, CROATIA (OBRTNA TECHNICKA)

# SEASON/CAREER HIGHS Points: — FG: — FGA: — 3FGA: — FT: — FTA: — Rebounds: — Assists: — Turnovers: — Blocks: — Steals: — Minutes Played: — 1 at Gonzaga (11/4/24)

| MISCELLANEOUS             |       |           |
|---------------------------|-------|-----------|
|                           | 24-25 | BU RECORD |
| Double-Figure Points:     | _     | _         |
| Double-Figure Assists:    | _     | _         |
| Double-Doubles:           | _     | _         |
| 20+ Points:               | _     | _         |
| 5+ Assists:               | _     | _         |
| Led team in Points:       | _     | _         |
| Led team in Rebounds:     | _     | _         |
| Led team in Assists:      | _     | _         |
| Led team in Blocks:       | _     | _         |
| Led team in Bench Points: | _     | _         |
|                           |       |           |

#### DUBRAVCIC NOTEBOOK

- Freshman forward from Split, Croatia
- Has international experience including a solid showing at the FIBA U18 European Championship in 2022 where he averaged 6.7 points and 3.9 rebounds across seven games for Croatia
- His high-water mark in the event was a 12-point, eight-rebound performance against North Macedonia

| 2024-25 GAME      | -BY-G/ | AM: |     |     |     |     |          |    |   |   |   |   |     |
|-------------------|--------|-----|-----|-----|-----|-----|----------|----|---|---|---|---|-----|
| OPPONENT          | DATE   | GS  | MIN | FG  | 3FG | FT  | OR-DR-TR | PF | Α | T | В | S | PTS |
| at Gonzaga        | 11/4   |     | 1   | 0-0 | 0-0 | 0-0 | 0-0-0    | 0  | 0 | 0 | 0 | 0 | 0   |
| vs. Arkansas      | 11/9   |     | _   | _   | _   | -   | DNP      | _  | _ | _ | _ | _ | _   |
| SAM HOUSTON STATE | 11/12  |     | _   | _   | _   | _   | _        | _  | _ | _ | _ | _ | _   |
| TARLETON          | 11/17  |     | _   | _   | _   | _   | _        | _  | _ | _ | _ | _ | _   |
| vs. St. Johns     | 11/21  |     | _   | _   | _   | _   | _        | _  | _ | _ | _ | _ | _   |
| vs. Tenn./UVA     | 11/22  |     | _   | _   | _   | _   | _        | _  | _ | _ | _ | _ | _   |
| NEW ORLEANS       | 11/27  |     | _   | -   | _   | -   | _        | _  | - | _ | _ | _ | _   |
| at UCONN          | 12/4   |     | _   | _   | _   | -   | _        | _  | _ | _ | _ | _ | _   |
| ABILENE CHRISTIAN | 12/9   |     | _   | _   | _   | _   | _        | _  | _ | _ | _ | _ | _   |
| NORFOLK STATE     | 12/11  |     | _   | _   | _   | -   | _        | _  | _ | _ | _ | _ | _   |
| ARLINGTON BAPTIST | 12/27  |     | _   | _   | _   | _   | _        | _  | _ | _ | _ | _ | _   |
| UTAH              | 12/31  |     | _   | -   | _   | -   | _        | _  | - | _ | _ | _ | _   |
| at Iowa State     | 1/4    |     | _   | _   | _   | -   | _        | _  | _ | _ | _ | _ | _   |
| CINCINNATI        | 1/7    |     | _   | _   | _   | _   | _        | _  | _ | _ | _ | _ | _   |
| at Arizona St.    | 1/11   |     | _   | -   | _   | -   | _        | _  | - | _ | _ | _ | _   |
| at Arizona        | 1/14   |     | _   | _   | _   | -   | _        | _  | _ | _ | _ | _ | _   |
| TCU               | 1/19   |     | _   | -   | _   | -   | _        | _  | - | _ | _ | _ | _   |
| KANSAS STATE      | 1/22   |     | _   | -   | _   | -   | _        | _  | - | _ | _ | _ | _   |
| at Utah           | 1/25   |     | _   | _   | _   | -   | _        | _  | _ | _ | _ | _ | _   |
| at BYU            | 1/28   |     | _   | -   | _   | -   | _        | _  | - | _ | _ | _ | _   |
| KANSAS            | 2/1    |     | _   | _   | _   | -   | _        | _  | _ | _ | _ | _ | _   |
| at Texas Tech     | 2/4    |     | _   | _   | _   | -   | _        | -  | _ | _ | _ | _ | -   |
| UCF               | 2/8    |     | _   | _   | _   | -   | _        | _  | _ | _ | _ | _ | _   |
| at Houston        | 2/10   |     | _   | _   | _   | -   | _        | _  | _ | _ | _ | _ | _   |
| WEST VIRGINIA     | 2/15   |     | _   | -   | _   | -   | _        | _  | - | _ | _ | _ | _   |
| ARIZONA           | 2/17   |     | _   | _   | _   | -   | _        | _  | _ | _ | _ | _ | _   |
| at Colorado       | 2/22   |     | _   | _   | _   | -   | _        | _  | _ | _ | _ | _ | _   |
| at Cincinnati     | 2/25   |     | _   | _   | _   | -   | _        | _  | _ | _ | _ | _ | _   |
| OKLAHOMA STATE    | 3/1    |     | _   | _   | _   | _   | _        | _  | _ | _ | _ | _ | _   |
| at TCU            | 3/4    |     | _   | _   | _   | -   | _        | _  | _ | _ | _ | _ | _   |
| HOUSTON           | 3/8    |     | _   | _   | _   | _   | _        | _  | _ | _ | _ | _ |     |
|                   |        |     |     |     |     |     |          |    |   |   |   |   |     |

| DUE | BRAV | CIC, I | Marin | 0       |         |      |          |      |        |      |     |      |      |     |       |   |    |     |     |     |      |
|-----|------|--------|-------|---------|---------|------|----------|------|--------|------|-----|------|------|-----|-------|---|----|-----|-----|-----|------|
|     |      |        |       |         | Field G | oals | 3-Poi    | nt   | F-Thr  | ows  | F   | Rebo | unds | 5   |       |   |    |     |     | Sco | ring |
| SEA | SON  | TEAM   | GP-GS | MIN/AVG | FG-FGA  | FG%  | 3FG-3FGA | 3FG% | FT-FTA | FT%  | OFF | DEF  | тот  | AVG | PF-FO | Α | то | BLK | STL | PTS | AVG  |
| 202 | 4-25 | Baylor | 1-0   | 1/1.2   | 0-0     | .000 | 0-0      | .000 | 0-0    | .000 | 0   | 0    | 0    | 0.0 | 0-0   | 0 | 0  | 0   | 0   | 0   | 0.0  |
|     | TOTA | \L     | 1-0   | 1/1.2   | 0-0     | .000 | 0-0      | .000 | 0-0    | .000 | 0   | 0    | 0    | 0.0 | 0-0   | 0 | 0  | 0   | 0   | 0   | 0.0  |



#### 7 – VJ EDGECOMBE

G • 6.4 • 190 • FR • HS BIMINI, BAHAMAS (LONG ISLAND LUTHERAN)

#### SEASON/CAREER HIGHS

Points: — 11 vs. Arkansas (11/9/24) FG: — 3 vs. Arkansas (11/9/24) FGA: — 12 vs. Arkansas (11/9/24) 3FG: — 1 vs. Arkansas (11/9/24) 3FGA: — 7 vs. Arkansas (11/9/24) FT: — 4 vs. Arkansas (11/9/24) FTA: — 7 vs. Arkansas (11/9/24) Rebounds: — 8 vs. Arkansas (11/9/24)

Assists: -5 vs. Arkansas (11/9/24) Turnovers: -3 at Gonzaga (11/4/24) Blocks: -2 at Gonzaga (11/4/24)

Steals: — 1 at Gonzaga (11/4/24), vs. Arkansas (11/9/24)

 $\textbf{Minutes Played:} -35 \ vs. \ Arkansas \ (11/9/24)$ 

| MISCELLANEOUS             |       |           |
|---------------------------|-------|-----------|
|                           | 24-25 | BU RECORD |
| Double-Figure Points:     | 1     | 1-0       |
| 20+ Points:               | 0     | 0-0       |
| 5+ Assists:               | 1     | 1-0       |
| Led team in Points:       | 0     | 0-0       |
| Led team in Rebounds:     | 0     | 0-0       |
| Led team in Assists:      | 0     | 0-0       |
| Led team in Blocks:       | 0     | 0-0       |
| Led team in Bench Points: | 0     | _         |

#### EDGECOMBE NOTEBOOK

- Freshman guard from Bimini, Bahamas
- Preseason Big 12 Freshman of the Year
- Seventh McDonald's All-American in program history
- Notched career highs with 11 pts, 8 rebs and 5 assists, boasting a game-high + 13 plus-minus rating in a 72-67 win over No. 16 Arkansas (11/9/24)
- Rated as the No. 4 prospect in the 2025 NBA Draft by ESPN
- Spent the summer playing for the Bahamian National Team in the FIBA Olympic qualifying tournament
- Playing alongside the likes of Buddy Hield and Deandre Ayton, Edgecombe impressed, averaging 16.5 points, 3.8 assists and 2.0 steals in four games
- Coming off a stellar senior season at Long Island Lutheran, helping the Crusaders reach No. 2 in the ESPN High School basketball rankings
- Long Island reached the Chipotle National Finals (formerly GEICO Nationals), falling in the quarterfinals of the eight-team national tournament against Columbus
- That Columbus team that beat Edgecombe's Crusaders eventually bowed out in the semifinals against fellow Baylor signee Robert Wright and his Montverde Academy Eagles
- Gatorade Player of the Year in New York in 2022-23 and 2023-24, joining his classmate Wright, who was named the Gatorade Player of the Year in Pennsylvania in 2022-23

| 2024-25 GAME      | ·BY-G/ | AMI: |     |      |     |     |          |    |   |   |   |   |     |
|-------------------|--------|------|-----|------|-----|-----|----------|----|---|---|---|---|-----|
| OPPONENT          | DATE   | GS   | MIN | FG   | 3FG | FT  | OR-DR-TR | PF | Α | T | В | S | PTS |
| at Gonzaga        | 11/4   | *    | 29  | 2-11 | 0-3 | 0-0 | 3-4-7    | 2  | 1 | 3 | 2 | 1 | 4   |
| vs. Arkansas      | 11/9   | *    | 31  | 3-12 | 1-7 | 4-6 | 2-6-8    | 2  | 5 | 1 | 1 | 1 | 11  |
| SAM HOUSTON STATE | 11/12  |      | _   | _    | _   | -   | _        | _  | _ | _ | _ | _ | _   |
| TARLETON          | 11/17  |      | _   | _    | _   | -   | _        | _  | _ | _ | _ | _ | _   |
| vs. St. Johns     | 11/21  |      | _   | _    | _   | _   | _        | _  | _ | _ | _ | _ | _   |
| vs. Tenn./UVA     | 11/22  |      | _   | _    | _   | _   | _        | _  | _ | _ | _ | _ | _   |
| NEW ORLEANS       | 11/27  |      | _   | _    | _   | _   | _        | _  | _ | _ | _ | _ | _   |
| at UCONN          | 12/4   |      | _   | _    | _   | _   | _        | _  | _ | _ | _ | _ | _   |
| ABILENE CHRISTIAN | 12/9   |      | _   | _    | _   | _   | _        | _  | _ | _ | _ | _ | _   |
| NORFOLK STATE     | 12/11  |      | _   | _    | _   | -   | _        | -  | _ | _ | _ | _ | _   |
| ARLINGTON BAPTIST | 12/27  |      | _   | _    | _   | _   | _        | _  | _ | _ | _ | _ | _   |
| UTAH              | 12/31  |      | _   | _    | _   | _   | _        | _  | _ | _ | _ | _ | _   |
| at Iowa State     | 1/4    |      | _   | _    | _   | -   | _        | -  | _ | _ | _ | _ | _   |
| CINCINNATI        | 1/7    |      | _   | _    | _   | -   | _        | -  | - | _ | _ | _ | _   |
| at Arizona St.    | 1/11   |      | _   | _    | _   | -   | _        | -  | _ | _ | _ | _ | _   |
| at Arizona        | 1/14   |      | _   | _    | _   | -   | _        | -  | - | _ | _ | _ | _   |
| TCU               | 1/19   |      | _   | _    | _   | _   | _        | _  | _ | _ | _ | _ | _   |
| KANSAS STATE      | 1/22   |      | _   | _    | _   | -   | _        | -  | _ | _ | _ | _ | _   |
| at Utah           | 1/25   |      | _   | _    | _   | -   | _        | -  | - | _ | _ | _ | _   |
| at BYU            | 1/28   |      | _   | _    | _   | -   | _        | -  | _ | _ | _ | _ | _   |
| KANSAS            | 2/1    |      | _   | _    | _   | -   | _        | -  | _ | _ | _ | _ | _   |
| at Texas Tech     | 2/4    |      | _   | _    | _   | _   | _        | _  | _ | _ | _ | _ | _   |
| UCF               | 2/8    |      | _   | _    | _   | -   | _        | -  | _ | _ | _ | _ | _   |
| at Houston        | 2/10   |      | _   | _    | _   | -   | _        | -  | _ | _ | _ | _ | _   |
| WEST VIRGINIA     | 2/15   |      | _   | _    | _   | -   | _        | -  | _ | _ | _ | _ | _   |
| ARIZONA           | 2/17   |      | _   | _    | _   | -   | _        | -  | _ | _ | _ | _ | _   |
| at Colorado       | 2/22   |      | _   | _    | _   | -   | _        | -  | - | _ | _ | _ | _   |
| at Cincinnati     | 2/25   |      | _   | _    | _   | _   | -        | _  | _ | _ | _ | _ | _   |
| OKLAHOMA STATE    | 3/1    |      | -   | _    | -   | -   | -        | -  | - | - | - | - | _   |
| at TCU            | 3/4    |      | _   | _    | _   | -   | -        | _  | _ | - | - | - | -   |
| HOUSTON           | 3/8    |      | _   | _    | _   | -   | -        | _  | _ | - | - | - | -   |

| EDGEC   | OMBE,  | V.j.  |         |         |       |          |      |        |      |     |      |     |     |       |   |    |     |     |     |      |
|---------|--------|-------|---------|---------|-------|----------|------|--------|------|-----|------|-----|-----|-------|---|----|-----|-----|-----|------|
|         |        |       |         | Field G | ioals | 3-Poii   | nt   | F-Thr  | ows  | l   | Rebo | und | 5   |       |   |    |     |     | Sco | ring |
| SEASON  | TEAM   | GP-GS | MIN/AVG | FG-FGA  | FG%   | 3FG-3FGA | 3FG% | FT-FTA | FT%  | OFF | DEF  | TOT | AVG | PF-FO | Α | то | BLK | STL | PTS | AVG  |
| 2024-25 | Baylor | 2-2   | 64/32.2 | 5-23    | .217  | 1-10     | .100 | 4-6    | .667 | 5   | 10   | 15  | 7.5 | 4-0   | 6 | 4  | 3   | 2   | 15  | 7.5  |
| тот     | AL     | 2-2   | 64/32.2 | 5-23    | .217  | 1-10     | .100 | 4-6    | .667 | 5   | 10   | 15  | 7.5 | 4-0   | 6 | 4  | 3   | 2   | 15  | 7.5  |



# 21 - DAVIDSON HUBBARD

G • 6-5 • 216 • GR • TR CHARLOTTE, N.C (ARDREY KELL/HAMPDEN-SYDNEY)

#### **SEASON HIGHS**

Points: -

FGA: -

3FG: -3FGA: -

FT: -

FTA: -

Rebounds: -

Assists: -

Turnovers: - 1 at Gonzaga (11/4/24) Blocks: -

Steals: -

Minutes Played: - 1 at Gonzaga (11/4/24)

#### CAREER HIGHS

Points: - 31 at John Carroll (12/19/23)

FG: - 13 at Salisbury (1/21/23); at John Carroll (12/19/23)

FGA: - 23 at John Carroll (12/19/23)

**3FG:** — 4; three times, last vs. Ferrum (2/22/24)

3FGA: - 10 at Washington and Lee (2/18/23)

FT: - 6 vs. La Roche (3/1/24)

FTA: - 6 seven times

Rebounds: - 16; Washington & Lee (2/18/23) vs. Widener (11/17/23) Assists: -4, Randolph-Macon (2/16/22), at Lynchburg (12/7/22), vs.

Nebraska Weslevan (3/9/24)

Turnovers: -5, at Salisbury (1/21/23) and Shenandoah (2/4/23)

Blocks: -4 vs. Guilford (1/25/23) vs. Washington & Lee (2/25/24)

Steals: -4 vs. Emory 3/3/23

Minutes Played: - 37 vs. Guilford (12/2/24)

#### **HUBBARD NOTEBOOK**

- Graduate transfer guard from Charlotte, N.C., by way of Division III Hampden-Sydney College
- Helped the Tigers to a 31-3 record and a berth in the Division III National title game last season
- 2023-24 NABC Second Team All-American and a Third Team All-American by D3Hoops.com
- Shot .469% from the field, .318% from three-point range and .818% from the free-throw line while nabbing 31 steals and 14 blocks en route to a Division III title-game berth
- Two-time First Team Old Dominion Athletic Conference honoree
- 21 career double-doubles
- · Appeared in 92 games with 82 starts in four seasons with the Tigers
- 2020 graduate of Ardrey Kell High School in Charlotte, North Carolina
- Named a team captain as a senior, earning All-Conference honors, averaging 15.0 points and 7.5 rebounds
- Helped AKHS to three-straight Conference Championships (2018-20)

| 2024-25 GAME      | -BY-G/ | AME |     |     |     |     |          |    |   |   |   |   |     |
|-------------------|--------|-----|-----|-----|-----|-----|----------|----|---|---|---|---|-----|
| OPPONENT          | DATE   | GS  | MIN | FG  | 3FG | FT  | OR-DR-TR | PF | Α | T | В | S | PTS |
| at Gonzaga        | 11/4   |     | 1   | 0-0 | 0-0 | 0-0 | 0-0-0    | 0  | 0 | 1 | 0 | 0 | 0   |
| vs. Arkansas      | 11/9   |     | _   | _   | _   | _   | DNP      | _  | _ | _ | _ | _ | _   |
| SAM HOUSTON STATE | 11/12  |     | _   | _   | _   | _   | _        | _  | _ | _ | _ | _ | _   |
| TARLETON          | 11/17  |     | _   | _   | _   | _   | _        | _  | _ | _ | _ | _ | _   |
| vs. St. Johns     | 11/21  |     | _   | -   | _   | -   | _        | -  | _ | _ | _ | _ | _   |
| vs. Tenn./UVA     | 11/22  |     | _   | _   | _   | _   | _        | _  | _ | _ | _ | _ | _   |
| NEW ORLEANS       | 11/27  |     | _   | _   | _   | _   | _        | _  | _ | _ | _ | _ | _   |
| at UCONN          | 12/4   |     | _   | _   | _   | _   | _        | _  | _ | _ | _ | _ | _   |
| ABILENE CHRISTIAN | 12/9   |     | _   | _   | _   | _   | _        | _  | _ | _ | _ | _ | _   |
| NORFOLK STATE     | 12/11  |     | _   | _   | _   | _   | _        | _  | _ | _ | _ | _ | _   |
| ARLINGTON BAPTIST | 12/27  |     | _   | _   | _   | _   | _        | _  | _ | _ | _ | _ | _   |
| UTAH              | 12/31  |     | _   | _   | _   | _   | _        | _  | _ | _ | _ | _ | _   |
| at Iowa State     | 1/4    |     | _   | _   | _   | _   | _        | _  | _ | _ | _ | _ | _   |
| CINCINNATI        | 1/7    |     | _   | _   | _   | _   | _        | _  | _ | _ | _ | _ | _   |
| at Arizona St.    | 1/11   |     | _   | _   | _   | _   | _        | _  | _ | _ | _ | _ | _   |
| at Arizona        | 1/14   |     | _   | _   | _   | _   | _        | _  | _ | _ | _ | _ | _   |
| TCU               | 1/19   |     | _   | _   | _   | _   | _        | _  | _ | _ | _ | _ | _   |
| KANSAS STATE      | 1/22   |     | _   | _   | _   | _   | _        | _  | _ | _ | _ | _ | _   |
| at Utah           | 1/25   |     | _   | _   | _   | _   | _        | _  | _ | _ | _ | _ | _   |
| at BYU            | 1/28   |     | _   | _   | _   | _   | _        | _  | _ | _ | _ | _ | _   |
| KANSAS            | 2/1    |     | _   | _   | _   | _   | _        | _  | _ | _ | _ | _ | _   |
| at Texas Tech     | 2/4    |     | _   | _   | _   | _   | _        | _  | _ | _ | _ | _ | _   |
| UCF               | 2/8    |     | _   | _   | _   | _   | _        | _  | _ | _ | _ | _ | _   |
| at Houston        | 2/10   |     | _   | _   | _   | _   | _        | _  | _ | _ | _ | _ | _   |
| WEST VIRGINIA     | 2/15   |     | _   | _   | _   | _   | _        | _  | _ | _ | _ | _ | _   |
| ARIZONA           | 2/17   |     | _   | _   | _   | _   | _        | _  | _ | _ | _ | _ | _   |
| at Colorado       | 2/22   |     | _   | _   | _   | _   | _        | _  | _ | _ | _ | _ | _   |
| at Cincinnati     | 2/25   |     | _   | _   | _   | _   | _        | _  | _ | _ | _ | _ | _   |
| OKLAHOMA STATE    | 3/1    |     | _   | _   | _   | _   | _        | _  | _ | _ | _ | _ | _   |
| at TCU            | 3/4    |     | _   | _   | _   | _   | _        | _  | _ | _ | _ | _ | _   |
| HOUSTON           | 3/8    |     | _   | _   | _   | _   | _        | _  | _ | _ | _ | _ | _   |

| MISCELLANEOUS             |       |           |
|---------------------------|-------|-----------|
|                           | 24-25 | BU RECORD |
| Double-Figure Points:     | 0     | 0-0       |
| 20+ Points:               | 0     | 0-0       |
| 5+ Assists:               | 0     | 0-0       |
| Led team in Points:       | 0     | 0-0       |
| Led team in Rebounds:     | 0     | 0-0       |
| Led team in Assists:      | 0     | 0-0       |
| Led team in Blocks:       | 0     | 0-0       |
| Led team in Bench Points: | 0     | 0-0       |

| D, Dav | /idsor               | า  |   |   |   |  |   |   |  |   |  |  |  |  |   |  |  |  |   |
|--------|----------------------|--|---|---|---|--|---|---|--|---|--|--|--|--|---|--|--|--|---|
|        |                      |  | Field G   | oals  | 3-Poi   | nt   | F-Thro  | ws  |  | Rebo  | unds   |  |  |  |   |  |  | Sco  | ring  |
| TEAM   | GP-GS                | MIN/AVG  | FG-FGA  | FG%   | 3FG-3FGA  | 3FG%   | FT-FTA  | FT%   | OFF  | DEF   | TOT  | AVG  | PF-FO  | Α  | то  | BLK  | STL  | PTS  | AVG   |
| HSC    | 6-0                  | 74/12.3  | 12-22   | .545  | 0-5   | .000   | 4-7   | .571  | 5  | 9   | 14   | 2.3  | 5-0  | 4  | 2   | 0  | 1  | 28   | 4.7   |
| HSC    | 23-21                | 548/23.8   | 94-180  | .522  | 12-32   | .375   | 30-41   | .732  | 50   | 104   | 154  | 6.7  | 54-2   | 19   | 35  | 16   | 21   | 230  | 10.0  |
| HSC    | 29-28                | 819/28.2   | 166-314   | .529  | 30-68   | .441   | 60-83   | .723  | 79   | 182   | 261  | 9.0  | 73-1   | 38   | 61  | 28   | 20   | 422  | 14.6  |
| HSC    | 34-33                | 986/29.0   | 203-433   | .469  | 48-151  | .318   | 54-66   | .818  | 68   | 177   | 245  | 7.2  | 79-1   | 37   | 35  | 14   | 31   | 508  | 14.9  |
| Baylor | 1-0                  | 1/1.2  | 0-0   | .000  | 0-0   | .000   | 0-0   | .000  | 0  | 0   | 0  | 0.0  | 0-0  | 0  | 1   | 0  | 0  | 0  | 0.0   |
| Baylor | 1-0                  | 1/1.2  | 0-0   | .000  | 0-0   | .000   | 0-0   | .000  | 0  | 0   | 0  | 0.0  | 0-0  | 0  | 1   | 0  | 0  | 0  | 0.0   |
| \L     | 93-82                | 2428/26.1  | 475-949   | .501  | 90-256  | .352   | 148-197   | .751  | 202  | 472   | 674  | 7.2  | 211-4  | 98   | 134   | 58   | 73   | 1188   | 12.8  |
|        | TEAM HSC HSC HSC HSC | TEAM         GP-GS           HSC         6-0           HSC         23-21           HSC         29-28           HSC         34-33           Baylor         1-0           8 Baylor         1-0 | HSC 6-0 74/12.3<br>HSC 23-21 548/23.8<br>HSC 29-28 819/28.2<br>HSC 34-33 986/29.0<br>Baylor 1-0 1/1.2<br>8 Baylor 1-0 1/1.2 | Field G           TEAM         GP-GS         MIN/AVG         FG-FGA           HSC         6-0         74/12.3         12-22           HSC         23-21         548/23.8         94-180           HSC         29-28         819/28.2         166-314           HSC         34-33         986/29.0         203-433           Baylor         1-0         1/1.2         0-0           8 Baylor         1-0         1/1.2         0-0 | Field Goals           TEAM         GP-GS         MIN/AVG         FG-FGA         FG%           HSC         6-0         74/12.3         12-22         .545           HSC         23-21         548/23.8         94-180         .522           HSC         29-28         819/28.2         166-314         .529           HSC         34-33         986/29.0         203-433         .469           Baylor         1-0         1/1.2         0-0         .000           8 Baylor         1-0         1/1.2         0-0         .000 | Field Goals         3-Poil           TEAM         GP-GS         MIN/AVG         FG-FGA         FG%         3FG-3FGA           HSC         6-0         74/12.3         12-22         .545         0-5           HSC         23-21         548/23.8         94-180         .522         12-32           HSC         29-28         819/28.2         166-314         .529         30-68           HSC         34-33         986/29.0         203-433         .469         48-151           Baylor         1-0         1/1.2         0-0         .000         0-0           8 Baylor         1-0         1/1.2         0-0         .000         0-0 | Field Gols         3-Point           TEAM         GP-GS         MIN/AVG         FG-FGA         FG%         3FG-3FGA         3FG%           HSC         6-0         74/12.3         12-22         .545         0-5         .000           HSC         23-21         548/23.8         94-180         .522         12-32         .375           HSC         29-28         819/28.2         166-314         .529         30-68         .441           HSC         34-33         986/29.0         203-433         .469         48-151         .318           Baylor         1-0         1/1.2         0-0         .000         0-0         .000           8 Baylor         1-0         1/1.2         0-0         .000         0-0         .000 | Field Goals         3-Point         F-Throw           TEAM         GP-GS         MIN/AVG         FG-FGA         FG%         3FG-3FGA         3FG%         FT-FTA           HSC         6-0         74/12.3         12-22         .545         0-5         .000         4-7           HSC         23-21         548/23.8         94-180         .522         12-32         .375         30-41           HSC         29-28         819/28.2         166-314         .529         30-68         .441         60-83           HSC         34-33         986/29.0         203-433         .469         48-151         .318         54-66           Baylor         1-0         1/1.2         0-0         .000         0-0         .000         0-0           8 Baylor         1-0         1/1.2         0-0         .000         0-0         .000         0-0 | Field Goals         3-Point         F-Throws           TEAM         GP-GS         MIN/AVG         FG-FGA         FG%         3FG-3FGA         3FG%         FT-FTA         FT%           HSC         6-0         74/12.3         12-22         .545         0-5         .000         4-7         .571           HSC         23-21         548/23.8         94-180         .522         12-32         .375         30-41         .732           HSC         29-28         819/28.2         166-314         .529         30-68         .441         60-83         .723           HSC         34-33         986/29.0         203-433         .469         48-151         .318         54-66         .818           Baylor         1-0         1/1.2         0-0         .000         0-0         .000         0-0         .000           8 Baylor         1-0         1/1.2         0-0         .000         0-0         .000         0-0         .000 | Field Goals         3-Point         F-Throws           TEAM         GP-GS         MIN/AVG         FG-FGA         FG%         3FG-3FGA         3FG%         FT-FTA         FT%         OFF           HSC         6-0         74/12.3         12-22         .545         0-5         .000         4-7         .571         5           HSC         23-21         548/23.8         94-180         .522         12-32         .375         30-41         .732         50           HSC         29-28         819/28.2         166-314         .529         30-68         .441         60-83         .723         79           HSC         34-33         986/29.0         203-433         .469         48-151         .318         54-66         .818         68           Baylor         1-0         1/1.2         0-0         .000         0-0         .000         0-0         .000         0           8 Baylor         1-0         1/1.2         0-0         .000         0-0         .000         0-0         .000         0 | Field Gobs         3-Point         F-Throws         Rebot           TEAM         GP-GS         MIN/AVG         FG-FGA         FG%         3FG-3FGA         3FG%         FT-FTA         FT%         OFF         DEF           HSC         6-0         74/12.3         12-22         .545         0-5         .000         4-7         .571         5         9           HSC         23-21         548/23.8         94-180         .522         12-32         .375         30-41         .732         50         104           HSC         29-28         819/28.2         166-314         .529         30-68         .441         60-83         .723         79         182           HSC         34-33         986/29.0         203-433         .469         48-151         .318         54-66         .818         68         177           Baylor         1-0         1/1.2         0-0         .000         0-0         .000         0-0         .000         0         0         0         0 | Field G→Is         3-Point         F-Throws         Rebounds           TEAM         GP-GS         MIN/AVG         FG-FGA         FG%         3FG-3FGA         3FG%         FT-FTA         FT%         OFF         DEF         TOT           HSC         6-0         74/12.3         12-22         .545         0-5         .000         4-7         .571         5         9         14           HSC         23-21         548/23.8         94-180         .522         12-32         .375         30-41         .732         50         104         154           HSC         29-28         819/28.2         166-314         .529         30-68         .441         60-83         .723         79         182         261           HSC         34-33         986/29.0         203-433         .469         48-151         .318         54-66         .818         68         177         245           Baylor         1-0         1/1.2         0-0         .000         0-0         .000         0-0         .000         0         0         0         0         0         0         0         0         0         0         0         0 | Field Gods         3-Point         F-Throws         Rebounds           TEAM         GP-GS         MIN/AVG         FG-FGA         FG%         3FG-3FGA         3FG%         FT-FTA         FT%         OFF         DEF         TOT         AVG           HSC         6-0         74/12.3         12-22         .545         0-5         .000         4-7         .571         5         9         14         2.3           HSC         23-21         548/23.8         94-180         .522         12-32         .375         30-41         .732         50         104         154         6.7           HSC         29-28         819/28.2         166-314         .529         30-68         .441         60-83         .723         79         182         261         9.0           HSC         34-33         986/29.0         203-433         .469         48-151         .318         54-66         .818         68         177         245         7.2           Baylor         1-0         1/1.2         0-0         .000         0-0         .000         0-0         .000         0         0         0         0         0         0         0 <td>Field Gods         3-Point         F-Throws         Rebounds         F-Throws         Rebounds         Prior         Rebounds         Septends         F-Throws         Rebounds         Septends         F-Throws         Rebounds         Septends         Prior         Note         Prior         NOT         AVG         PF-FO           HSC         23-21         548/23.8         94-180         .522         12-32         .375         30-41         .732         50         104         154         6.7         54-2           HSC         29-28         819/28.2         166-314         .529         30-68         .441         60-83         .723         79         182         261         9.0         73-1           HSC         34-33         986/29.0         203-433         .469         48-151         .318         54-66         .818         68         177         245         7.2         79-1           Baylor         1-0         1/1.2         0-0         .000         0-0         .000         0-0         .000         0         0         0&lt;</td> <td>Field Gols         3-Point         F-Throw         Rebounds           TEAM         GP-GS         MIN/AVG         FG-FGA         FG%         3FG-3FGA         3FG%         FT-FTA         FT%         OFF         DEF         TOT         AVG         PF-FO         A           HSC         6-0         74/12.3         12-22         .545         0-5         .000         4-7         .571         5         9         14         2.3         5-0         4           HSC         23-21         548/23.8         94-180         .522         12-32         .375         30-41         .732         50         104         154         6.7         54-2         19           HSC         29-28         819/28.2         166-314         .529         30-68         .441         60-83         .723         79         182         261         9.0         73-1         38           HSC         34-33         986/29.0         203-433         .469         48-151         .318         54-66         .818         68         177         245         7.2         79-1         37           Baylor         1-0         1/1.2         0-0         .000         <t< td=""><td>Field Gods         3-Point         F-Throws         Rebumbs         BRIVER           TEAM         GP-GS         MIN/AVG         FG-FGA         FG%         3FG-3FGA         3FG%         FT-FTA         FT%         OFF         DEF         TOT         AVG         PF-FO         A         TO           HSC         6-0         74/12.3         12-22         .545         0-5         .000         4-7         .571         5         9         14         2.3         5-0         4         2           HSC         23-21         548/23.8         94-180         .522         12-32         .375         30-41         .732         50         104         154         6.7         54-2         19         35           HSC         29-28         819/28.2         166-314         .529         30-68         .441         60-83         .723         79         182         261         9.0         73-1         38         61           HSC         34-33         986/29.0         203-433         .469         48-151         .318         54-66         .818         68         177         245         7.2         79-1         37         35     &lt;</td><td>Field G→Is         3-Point         F-Throws         Rebounds         Belounds           TEAM         GP-GS         MIN/AVG         FG-FGA         FG%         3FG-3FGA         3FG%         FT-FTA         FT%         OFF         DEF         TOT         AVG         PF-FO         A         TO         BLK           HSC         6-0         74/12.3         12-22         .545         0-5         .000         4-7         .571         5         9         14         2.3         5-0         4         2         0           HSC         23-21         548/23.8         94-180         .522         12-32         .375         30-41         .732         50         104         154         6.7         54-2         19         35         16           HSC         29-28         819/28.2         166-314         .529         30-68         .441         60-83         .723         79         182         261         9.0         73-1         38         61         28           HSC         34-33         986/29.0         203-433         .469         48-151         .318         54-66         .818         68         177         245</td><td>Field Goals         3-Point         F-Throws         Rebumds         Section 1         Bull of the field Goals         3-Point         F-Throws         Rebumds         Section 1         Section 1         Section 1         Section 1         Section 1         Tenhrows         Rebumds         Section 1         Section 1         Section 1         Section 1         Section 1         Section 1         Rebumds         Section 1         Section 1</td><td>Field Gods         3-Point         F-Throws         Rebounds         Scot           TEAM         GP-GS         MIN/AVG         FG-FGA         FG%         3FG-3FGA         3FG%         FT-FTA         FT%         OFF         DEF         TOT         AVG         PF-FO         A         TO         BLK         STL         PTS           HSC         6-0         74/12.3         12-22         .545         0-5         .000         4-7         .571         5         9         14         2.3         5-0         4         2         0         1         28           HSC         23-21         548/23.8         94-180         .522         12-32         .375         30-41         .732         50         104         154         6.7         54-2         19         35         16         21         230           HSC         29-28         819/28.2         166-314         .529         30-68         .441         60-83         .723         79         182         261         9.0         73-1         38         61         28         20         422           HSC         34-33         986/29.0         203-433         .469</td></t<></td> | Field Gods         3-Point         F-Throws         Rebounds         F-Throws         Rebounds         Prior         Rebounds         Septends         F-Throws         Rebounds         Septends         F-Throws         Rebounds         Septends         Prior         Note         Prior         NOT         AVG         PF-FO           HSC         23-21         548/23.8         94-180         .522         12-32         .375         30-41         .732         50         104         154         6.7         54-2           HSC         29-28         819/28.2         166-314         .529         30-68         .441         60-83         .723         79         182         261         9.0         73-1           HSC         34-33         986/29.0         203-433         .469         48-151         .318         54-66         .818         68         177         245         7.2         79-1           Baylor         1-0         1/1.2         0-0         .000         0-0         .000         0-0         .000         0         0         0< | Field Gols         3-Point         F-Throw         Rebounds           TEAM         GP-GS         MIN/AVG         FG-FGA         FG%         3FG-3FGA         3FG%         FT-FTA         FT%         OFF         DEF         TOT         AVG         PF-FO         A           HSC         6-0         74/12.3         12-22         .545         0-5         .000         4-7         .571         5         9         14         2.3         5-0         4           HSC         23-21         548/23.8         94-180         .522         12-32         .375         30-41         .732         50         104         154         6.7         54-2         19           HSC         29-28         819/28.2         166-314         .529         30-68         .441         60-83         .723         79         182         261         9.0         73-1         38           HSC         34-33         986/29.0         203-433         .469         48-151         .318         54-66         .818         68         177         245         7.2         79-1         37           Baylor         1-0         1/1.2         0-0         .000 <t< td=""><td>Field Gods         3-Point         F-Throws         Rebumbs         BRIVER           TEAM         GP-GS         MIN/AVG         FG-FGA         FG%         3FG-3FGA         3FG%         FT-FTA         FT%         OFF         DEF         TOT         AVG         PF-FO         A         TO           HSC         6-0         74/12.3         12-22         .545         0-5         .000         4-7         .571         5         9         14         2.3         5-0         4         2           HSC         23-21         548/23.8         94-180         .522         12-32         .375         30-41         .732         50         104         154         6.7         54-2         19         35           HSC         29-28         819/28.2         166-314         .529         30-68         .441         60-83         .723         79         182         261         9.0         73-1         38         61           HSC         34-33         986/29.0         203-433         .469         48-151         .318         54-66         .818         68         177         245         7.2         79-1         37         35     &lt;</td><td>Field G→Is         3-Point         F-Throws         Rebounds         Belounds           TEAM         GP-GS         MIN/AVG         FG-FGA         FG%         3FG-3FGA         3FG%         FT-FTA         FT%         OFF         DEF         TOT         AVG         PF-FO         A         TO         BLK           HSC         6-0         74/12.3         12-22         .545         0-5         .000         4-7         .571         5         9         14         2.3         5-0         4         2         0           HSC         23-21         548/23.8         94-180         .522         12-32         .375         30-41         .732         50         104         154         6.7         54-2         19         35         16           HSC         29-28         819/28.2         166-314         .529         30-68         .441         60-83         .723         79         182         261         9.0         73-1         38         61         28           HSC         34-33         986/29.0         203-433         .469         48-151         .318         54-66         .818         68         177         245</td><td>Field Goals         3-Point         F-Throws         Rebumds         Section 1         Bull of the field Goals         3-Point         F-Throws         Rebumds         Section 1         Section 1         Section 1         Section 1         Section 1         Tenhrows         Rebumds         Section 1         Section 1         Section 1         Section 1         Section 1         Section 1         Rebumds         Section 1         Section 1</td><td>Field Gods         3-Point         F-Throws         Rebounds         Scot           TEAM         GP-GS         MIN/AVG         FG-FGA         FG%         3FG-3FGA         3FG%         FT-FTA         FT%         OFF         DEF         TOT         AVG         PF-FO         A         TO         BLK         STL         PTS           HSC         6-0         74/12.3         12-22         .545         0-5         .000         4-7         .571         5         9         14         2.3         5-0         4         2         0         1         28           HSC         23-21         548/23.8         94-180         .522         12-32         .375         30-41         .732         50         104         154         6.7         54-2         19         35         16         21         230           HSC         29-28         819/28.2         166-314         .529         30-68         .441         60-83         .723         79         182         261         9.0         73-1         38         61         28         20         422           HSC         34-33         986/29.0         203-433         .469</td></t<> | Field Gods         3-Point         F-Throws         Rebumbs         BRIVER           TEAM         GP-GS         MIN/AVG         FG-FGA         FG%         3FG-3FGA         3FG%         FT-FTA         FT%         OFF         DEF         TOT         AVG         PF-FO         A         TO           HSC         6-0         74/12.3         12-22         .545         0-5         .000         4-7         .571         5         9         14         2.3         5-0         4         2           HSC         23-21         548/23.8         94-180         .522         12-32         .375         30-41         .732         50         104         154         6.7         54-2         19         35           HSC         29-28         819/28.2         166-314         .529         30-68         .441         60-83         .723         79         182         261         9.0         73-1         38         61           HSC         34-33         986/29.0         203-433         .469         48-151         .318         54-66         .818         68         177         245         7.2         79-1         37         35     < | Field G→Is         3-Point         F-Throws         Rebounds         Belounds           TEAM         GP-GS         MIN/AVG         FG-FGA         FG%         3FG-3FGA         3FG%         FT-FTA         FT%         OFF         DEF         TOT         AVG         PF-FO         A         TO         BLK           HSC         6-0         74/12.3         12-22         .545         0-5         .000         4-7         .571         5         9         14         2.3         5-0         4         2         0           HSC         23-21         548/23.8         94-180         .522         12-32         .375         30-41         .732         50         104         154         6.7         54-2         19         35         16           HSC         29-28         819/28.2         166-314         .529         30-68         .441         60-83         .723         79         182         261         9.0         73-1         38         61         28           HSC         34-33         986/29.0         203-433         .469         48-151         .318         54-66         .818         68         177         245 | Field Goals         3-Point         F-Throws         Rebumds         Section 1         Bull of the field Goals         3-Point         F-Throws         Rebumds         Section 1         Section 1         Section 1         Section 1         Section 1         Tenhrows         Rebumds         Section 1         Section 1         Section 1         Section 1         Section 1         Section 1         Rebumds         Section 1         Section 1 | Field Gods         3-Point         F-Throws         Rebounds         Scot           TEAM         GP-GS         MIN/AVG         FG-FGA         FG%         3FG-3FGA         3FG%         FT-FTA         FT%         OFF         DEF         TOT         AVG         PF-FO         A         TO         BLK         STL         PTS           HSC         6-0         74/12.3         12-22         .545         0-5         .000         4-7         .571         5         9         14         2.3         5-0         4         2         0         1         28           HSC         23-21         548/23.8         94-180         .522         12-32         .375         30-41         .732         50         104         154         6.7         54-2         19         35         16         21         230           HSC         29-28         819/28.2         166-314         .529         30-68         .441         60-83         .723         79         182         261         9.0         73-1         38         61         28         20         422           HSC         34-33         986/29.0         203-433         .469 |



#### 13 — LANGSTON LOVE

G • 6-5 • 215 • RJR. • 2L UNIVERSAL CITY, TEXAS (MONTVERDE ACADEMY)

#### SEASON HIGHS

Points:

FG: -

FGA: -

3FGA: -

FT: -

FTA: —

Rebounds: —

Turnovers: -

Blocks: -

Steals: –

Minutes Played: -

#### CAREER HIGHS

Points: 24 at UCF (1/31/24)

FG: 8 vs. John Brown (11/9/23), vs. Nicholls (11/28/23)

**FGA:** 15 vs. Tarleton (12/6/22)

**3FG:** 5 vs. Nicholls (11/28/23), at UCF (1/31/24)

**3FGA:** 7 vs. Nicholls (11/28/23), at Kansas State (1/16/24), at UCF (1/31/24)

FT: 7 vs. Gardner-Webb (11/12/23), at UCF (1/31/24) FTA: 8 vs. Gardner-Webb (11/12/23)

**Rebounds:** 10 vs. TCU (1/27/24)

Assists: 4 vs. Texas Tech (2/4/23), vs. WVU (2/13/23), vs. ISU (2/3/24)

**Turnovers:** 3 vs. Tarleton (12/6/22) vs. Iowa State (12/31/22)

Blocks: 1, three times Steals: 2, three times

Minutes Played: 42 vs. TCU (1/27/24)

#### MISCELLANEOUS


|                           | 2024-25BU | RECORD | <b>BU CAREER</b> |
|---------------------------|-----------|--------|------------------|
| Double-Figure Points:     | _         | 0      | 18-6             |
| 20+ Points:               | _         | 0      | 4-0              |
| 5+ Assists:               | _         | 0      | _                |
| Led team in Points:       | _         | 0      | 3-1              |
| Led team in Rebounds:     | _         | 0      | _                |
| Led team in Assists:      | -         | 0      | 1-0              |
| Led team in Bench Points: | _         | 0      | 20-5             |

#### LOVE NOTEBOOK

- Redshirt Junior guard from Universal City, Texas
- Suffered a left ankle injury that against Texas Tech (2/6/24) that cost him 11 of the last 13 games last season
- In the mix for Big 12 Sixth-man of the Year before his injury, Love earned All-Big 12 Honorable Mention Honors in 2024
- Set a new career-high with 24 points to go along with a game-high seven rebounds at UCF (1/31/24)
- Notched his career-first double-double with 11 points and 10 rebounds, his first double-digit rebounding performance of his career vs. TCU (1/27/24)
- Scored 11 first-half points en route to a team-high 14 against Cincinnati (1/13/24).
- Notched his second-straight game game of 15+ points with 15 against BYU in the conference home opener (1/9/24).
- Came up with 17 big points off the bench for the Bears in an overtime win at Oklahoma State (1/6/24)
- Enjoyed a career night with 23 points on 8-of-10 shooting (5-of-7 from three) as the Bears routed Nicholls (11/28/23)
- Finished with 16 points and a plus-minus rating of +18, helping Baylor win the NIT Season Tip-Off against Florida (11/25/23)
- Tallied 11 points on 4-of-7 shooting (.571) in a home win over No. 8 Texas (2/25/23)
- Scored 19 points on .778 shooting, including a pair of threes, helping the Bears beat Oklahoma (2/8/23)
- Led the team in bench points for a sixth time with 11 points to help lift BU to a win over Kansas (1/23/23)
- Had a career night in his first career start, scoring 20 points with 6 rebs., 2 assists and 2 steals to lift the short-handed Bears past Tarleton (12/6)
- Notched his third-career game in double figures, scoring 10 points to help lift the Bears over No. 14 Gonzaga (12/2/22)
- Scored 13 points against MVSU (11/7/22), which are the most in a BU debut since LJ Cryer had 17 against UL on 11/28/2020
- Became the first player with 10+ points and 8+ rebounds in his BU debut since MaCio Teague against Central Arkansas (11/5/19)
- Suffered a torn ACL in a private scrimmage prior to 2021-22 and missed the full season
- Four-star guard ranked No. 28 in 2021 recruiting class (ESPN100)
- Attended Montverde Academy in Florida, signed with Baylor in Nov. 2020 as part of highest-ranked recruiting class in program history (No. 4 by ESPN)
- Helped Montverde Academy to a 24-1 record and MaxPreps National Championship as a senior in 2020-21
- Participated in 2021 USA Basketball Men's U19 World Cup Team Training Camp
- Played in 2019 USA Basketball Men's Junior National Team minicamps
- Played first two high school seasons at Cibolo Steele High School before transferring to Montverde
- Averaged 23.1 points and 7.8 rebounds to help Steele to Class 6A state semifinals as a sophomore in 2018-19

| 2024-25 GAME      | -BY-G | AME |     |    |     |    |             |    |   |   |   |   |     |
|-------------------|-------|-----|-----|----|-----|----|-------------|----|---|---|---|---|-----|
| OPPONENT          | DATE  | GS  | MIN | FG | 3FG | FT | OR-DR-TR    | PF | Α | T | В | S | PTS |
| at Gonzaga        | 11/4  |     |     |    |     |    | DNP (ANKLE) |    |   |   |   |   |     |
| vs. Arkansas      | 11/9  |     |     |    |     |    | DNP (ANKLE) |    |   |   |   |   |     |
| SAM HOUSTON STATE | 11/12 |     | _   | _  | _   | _  | _           | _  | _ | _ | _ | _ | _   |
| TARLETON          | 11/17 |     | _   | _  | _   | _  | _           | _  | _ | _ | _ | _ | _   |
| vs. St. Johns     | 11/21 |     | _   | _  | _   | _  | _           | _  | _ | _ | _ | _ | _   |
| vs. Tenn./UVA     | 11/22 |     | _   | _  | _   | _  | _           | _  | _ | _ | _ | _ | _   |
| NEW ORLEANS       | 11/27 |     | _   | _  | _   | _  | _           | _  | _ | _ | _ | _ | _   |
| at UCONN          | 12/4  |     | _   | _  | _   | _  | _           | _  | _ | _ | _ | _ | _   |
| ABILENE CHRISTIAN | 12/9  |     | _   | _  | _   | _  | _           | _  | _ | _ | _ | _ | _   |
| NORFOLK STATE     | 12/11 |     | _   | _  | _   | _  | _           | _  | _ | _ | _ | _ | _   |
| ARLINGTON BAPTIST | 12/27 |     | _   | _  | _   | _  | _           | _  | _ | _ | _ | _ | _   |
| UTAH              | 12/31 |     | _   | _  | _   | _  | _           | _  | _ | _ | _ | _ | _   |
| at Iowa State     | 1/4   |     | -   | _  | _   | _  | _           | _  | - | _ | - | _ | _   |
| CINCINNATI        | 1/7   |     | _   | _  | _   | _  | _           | _  | _ | _ | _ | _ | _   |
| at Arizona St.    | 1/11  |     | _   | _  | _   | _  | _           | _  | _ | _ | _ | _ | _   |
| at Arizona        | 1/14  |     | _   | _  | _   | _  | _           | _  | _ | _ | _ | _ | _   |
| TCU               | 1/19  |     | _   | _  | _   | _  | _           | _  | _ | _ | _ | _ | _   |
| KANSAS STATE      | 1/22  |     | -   | _  | _   | _  | _           | _  | - | _ | - | _ | _   |
| at Utah           | 1/25  |     | _   | _  | _   | _  | _           | _  | _ | _ | _ | _ | _   |
| at BYU            | 1/28  |     | _   | _  | _   | _  | _           | _  | _ | _ | _ | _ | _   |
| KANSAS            | 2/1   |     | -   | _  | _   | _  | _           | _  | - | _ | - | _ | _   |
| at Texas Tech     | 2/4   |     | _   | _  | _   | _  | _           | _  | _ | _ | _ | _ | _   |
| UCF               | 2/8   |     | -   | _  | _   | _  | _           | _  | - | _ | - | _ | _   |
| at Houston        | 2/10  |     | _   | _  | _   | _  | _           | _  | _ | _ | _ | _ | _   |
| WEST VIRGINIA     | 2/15  |     | _   | _  | _   | _  | _           | _  | _ | _ | _ | _ | _   |
| ARIZONA           | 2/17  |     | _   | _  | _   | _  | _           | _  | _ | _ | _ | _ | _   |
| at Colorado       | 2/22  |     | _   | _  | _   | _  | _           | _  | _ | _ | _ | _ | _   |
| at Cincinnati     | 2/25  |     | _   | _  | _   | _  | _           | _  | _ | _ | _ | _ | _   |
| OKLAHOMA STATE    | 3/1   |     | _   | _  | _   | _  | _           | _  | _ | _ | _ | _ | _   |
| at TCU            | 3/4   |     | _   | _  | _   | _  | _           | _  | _ | _ | _ | _ | _   |
| HOUSTON           | 3/8   |     | _   | _  | _   | _  | _           | _  | _ | _ | _ | _ | _   |

| LOVE, I | Langs  | ton   |           |         |      |          |      |        |      |     |      |      |     |       |    |    |     |     |     |      |
|---------|--------|-------|-----------|---------|------|----------|------|--------|------|-----|------|------|-----|-------|----|----|-----|-----|-----|------|
|         |        |       |           | Field G | oals | 3-Poi    | nt   | F-Thro | ows  |     | Rebo | unds | 5   |       |    |    |     |     | Sco | ring |
| SEASON  | TEAM   | GP-GS | MIN/AVG   | FG-FGA  | FG%  | 3FG-3FGA | 3FG% | FT-FTA | FT%  | OFF | DEF  | TOT  | AVG | PF-FO | Α  | то | BLK | STL | PTS | AVG  |
| 2022-23 | Baylor | 30-2  | 501/16.7  | 64-148  | .432 | 24-66    | .364 | 38-55  | .691 | 27  | 39   | 66   | 2.2 | 46-0  | 24 | 21 | 4   | 12  | 190 | 6.3  |
| 2023-24 | Baylor | 24-0  | 599/24.9  | 87-187  | .465 | 36-75    | .480 | 54-69  | .783 | 16  | 53   | 69   | 2.9 | 43-0  | 29 | 25 | 5   | 9   | 264 | 11.0 |
| тот     | AL     | 54-2  | 1099/20.4 | 151-335 | .451 | 60-141   | .426 | 92-124 | .742 | 43  | 92   | 135  | 2.5 | 89-0  | 53 | 46 | 9   | 21  | 454 | 8.4  |



2 — JAYDEN NUNN G • 6-4 • 190 • SR. • 1L FLINT, MICH (DREAM CITY CHRISTIAN SCHOOL/ VCU)

#### SEASON HIGHS

Points: 16 vs. Arkansas (11/9/24) FG: - 6 vs. Arkansas (11/9/24) FGA: - 13 vs. Arkansas (11/9/24) 3FG: - 4 vs. Arkansas (11/9/24) 3FGA: - 7 vs. Arkansas (11/9/24) FT: -FTA: -

Rebounds: - 4 at Gonzaga (11/4/24) Assists: -

Turnovers: - 1 vs. Arkansas (11/9/24)

Blocks: -

Steals: - 3 vs. Arkansas (11/9/24)

Minutes Played: - 35 vs. Arkansas (11/9/24)

#### CAREER HIGHS

**Points:** - 31 at Saint Joes (2/21/23)

FG: - 12 at Saint Joes (2/21/23) FGA: - 14 vs. UCONN (11/26/21)

3FG: - 7 at Saint Joes (2/21/23)

3FGA: - 10 at Wake Forest (3/19/22)

FT: - 8; twice, vs. Kennesaw St. (11/26/22), vs. Saint Louis (2/28/23)

FTA: - 12 vs. Kennesaw St. (11/26/22) **Rebounds:** — 8 vs. UCONN (11/26/21)

**Assists:** -5; four times

Turnovers: - 6 vs. Saint Peters (11/9/21), vs. Michigan State (12/16/23)

Blocks: - 3 vs. Saint Louis (3/11/23) Steals: - 5 vs. Cincinnati (3/14/24) Minutes Played: - 43 vs. Houston (2/24/24)

# MISCELLANEOUS

|                           | 2024-25BU | RECORD | <b>BU CAREER</b> |
|---------------------------|-----------|--------|------------------|
| Double-Figure Points:     | 1         | 1-0    | 14-3             |
| 20 + Points:              | _         | 0      | 3-0              |
| 5+ Assists:               | _         | 0      | 0-1              |
| Led team in Points:       | 1         | 1-0    | 3-0              |
| Led team in Rebounds:     | _         | _      | _                |
| Led team in Assists:      | _         | 0      | 1-1              |
| Led team in Steals:       | _         | 0      | 6-2              |
| Led team in Bench Points: | _         | _      | _                |

#### NUNN NOTEBOOK

- A 6-foot-4 190-pound senior transfer guard
- . Brings the experience of 103 games and 101 starts (every game at BU) over the last three seasons between Baylor and VCU
- Scored a team-high 16 points on 6-of-13 shooting against No. 16 Arkansas (11/9/24)
- Scored 15 points on 4-of-5 shooting from beyond the arc in the first round of the NCAA Tournament against Colgate (3/22/24).
- Averaged 11.6 points per game in the 11 games without Langston Love last year, with five games in double figures. Averaged 9.8 points per game before that.
- Went a perfect 4-for-4 in the second half en route to 18 points in a win over No. 7 Kansas (3/2/24)
- Averaged 23.5 points on 15 of 23 shooting (.652) en roue to becoming the first player in program history to sweep Big 12 Player and Newcomer of the week in the same week (2/19).
- Notched back-to-back 20-point games for the first time in his career, with 20 points in a road win at West Virginia (2/17/24).
- Recorded his best game at Baylor with 27 points on 8 of 12 shooting and a team-high three steals against OU (2/13/24).
- · Had his Big 12-best 16 points including the game-winning shot with 2.0 seconds left against ISU, the first BU player to hit a game-winning shot in the final 10 seconds since Jo Lual-Acuil in Feb. of 2018. (2/3/24)
- Had game-high three steals and hit a couple of big three-pointers in route to 11 points in a win over BYU (1/9/24).
- With VCU, he averaged 9.0 points and 1.7 assists while shooting 42% from the floor and 38.3% from long distance
- Finished fourth in the conference in three-point field goal percentage (.404), and ninth in steals per game (1.5) in 2022-23
- 2021-22 Atlantic 10 All-Rookie team, averaging 8.6 points, 2.5 rebounds and 1.8 assists in 29.1 minutes per game
- Became just the third true freshman since 2009 to start the season opener for the Rams
- Father, Tim, played basketball at Wisconsin-Green Bay after winning a Michigan State High School Championship alongside future NBA star Glen Rice and future NFL star Andre Rison

| 2024-25 GAME      | -BY-G/ | AME |     |      |     |     |          |    |   |   |   |   |     |
|-------------------|--------|-----|-----|------|-----|-----|----------|----|---|---|---|---|-----|
| OPPONENT          | DATE   | GS  | MIN | FG   | 3FG | FT  | OR-DR-TR | PF | Α | T | В | S | PTS |
| at Gonzaga        | 11/4   | *   | 27  | 3-8  | 0-5 | 0-0 | 1-3-4    | 1  | 0 | 0 | 0 | 0 | 6   |
| vs. Arkansas      | 11/9   | *   | 35  | 6-13 | 4-7 | 0-0 | 2-0-2    | 1  | 0 | 1 | 0 | 3 | 16  |
| SAM HOUSTON STATE | 11/12  |     | _   | _    | _   | _   | _        | _  | _ | _ | _ | _ | _   |
| TARLETON          | 11/17  |     | _   | _    | _   | _   | _        | _  | _ | _ | _ | _ | _   |
| vs. St. Johns     | 11/21  |     | _   | _    | _   | _   | _        | _  | _ | _ | _ | _ | _   |
| vs. Tenn./UVA     | 11/22  |     | _   | _    | _   | _   | _        | _  | _ | _ | _ | _ | _   |
| NEW ORLEANS       | 11/27  |     | _   | _    | _   | -   | _        | _  | _ | _ | _ | _ | _   |
| at UCONN          | 12/4   |     | _   | _    | _   | _   | _        | _  | _ | _ | _ | _ | _   |
| ABILENE CHRISTIAN | 12/9   |     | _   | _    | _   | _   | _        | _  | _ | _ | _ | _ | _   |
| NORFOLK STATE     | 12/11  |     | _   | _    | _   | _   | _        | _  | _ | _ | _ | _ | _   |
| ARLINGTON BAPTIST | 12/27  |     | _   | _    | _   | _   | _        | _  | _ | _ | _ | _ | _   |
| UTAH              | 12/31  |     | -   | _    | _   | -   | _        | _  | - | _ | _ | _ | -   |
| at Iowa State     | 1/4    |     | _   | _    | _   | _   | _        | _  | _ | _ | _ | _ | _   |
| CINCINNATI        | 1/7    |     | -   | _    | _   | -   | _        | _  | - | _ | _ | _ | -   |
| at Arizona St.    | 1/11   |     | -   | _    | _   | -   | _        | _  | - | _ | _ | _ | -   |
| at Arizona        | 1/14   |     | _   | _    | _   | -   | _        | _  | _ | _ | _ | _ | _   |
| TCU               | 1/19   |     | -   | _    | _   | -   | _        | _  | - | _ | _ | _ | -   |
| KANSAS STATE      | 1/22   |     | -   | _    | _   | -   | _        | _  | - | _ | _ | _ | -   |
| at Utah           | 1/25   |     | _   | _    | _   | -   | _        | -  | _ | _ | _ | _ | _   |
| at BYU            | 1/28   |     | -   | _    | _   | -   | _        | _  | - | _ | _ | _ | -   |
| KANSAS            | 2/1    |     | _   | _    | _   | -   | _        | _  | _ | _ | _ | _ | _   |
| at Texas Tech     | 2/4    |     | -   | _    | _   | -   | _        | _  | - | _ | _ | _ | -   |
| UCF               | 2/8    |     | _   | _    | _   | -   | _        | _  | _ | _ | _ | _ | _   |
| at Houston        | 2/10   |     | -   | _    | _   | -   | _        | _  | - | _ | _ | _ | -   |
| WEST VIRGINIA     | 2/15   |     | -   | _    | _   | -   | _        | _  | - | _ | _ | _ | -   |
| ARIZONA           | 2/17   |     | _   | _    | _   | _   | _        | _  | _ | _ | _ | _ | _   |
| at Colorado       | 2/22   |     | _   | _    | _   | -   | _        | _  | _ | _ | _ | _ | _   |
| at Cincinnati     | 2/25   |     | _   | _    | _   | -   | _        | _  | _ | _ | _ | _ | _   |
| OKLAHOMA STATE    | 3/1    |     | _   | -    | -   | -   | _        | _  | - | - | - | _ | _   |
| at TCU            | 3/4    |     | _   | _    | _   | -   | _        | _  | _ | _ | _ | _ | _   |
| HOUSTON           | 3/8    |     | _   | _    | _   | _   | _        | _  | _ | _ | _ | _ | _   |

| NUNN, J  | ayden    |         |           |         |      |          |      |         |      |     |      |      |     |       |     |     |     |     |     |      |
|----------|----------|---------|-----------|---------|------|----------|------|---------|------|-----|------|------|-----|-------|-----|-----|-----|-----|-----|------|
|          |          |         |           | Field G | oals | 3-Poii   | nt   | F-Thro  | ws   |     | Rebo | unds |     |       |     |     |     |     | Sco | ring |
| SEASON   | TEAM     | GP-GS   | MIN/AVG   | FG-FGA  | FG%  | 3FG-3FGA | 3FG% | FT-FTA  | FT%  | OFF | DEF  | TOT  | AVG | PF-FO | Α   | то  | BLK | STL | PTS | AVG  |
| 2021-22  | VCU      | 31-29   | 898/29.0  | 88-219  | .402 | 32-89    | .360 | 59-78   | .756 | 12  | 65   | 77   | 2.5 | 46-0  | 56  | 51  | 9   | 46  | 267 | 8.6  |
| 2022-23  | VCU      | 35-35   | 996/28.4  | 107-247 | .433 | 40-99    | .404 | 70-100  | .700 | 13  | 75   | 88   | 2.5 | 75-1  | 53  | 41  | 19  | 51  | 324 | 9.3  |
| 2023-24  | Baylor   | 35-35   | 1003/28.7 | 117-257 | .455 | 50-114   | .439 | 83-117  | .709 | 11  | 80   | 91   | 2.6 | 76-2  | 70  | 49  | 14  | 46  | 367 | 10.5 |
| 2024-25  | Baylor   | 2-2     | 62/30.8   | 9-21    | .429 | 4-12     | .333 | 0-0     | .000 | 3   | 3    | 6    | 3.0 | 2-0   | 0   | 1   | 0   | 3   | 22  | 11.0 |
| TOTAL FO | R Baylor | 37-37   | 1065/28.8 | 126-278 | .453 | 54-126   | .429 | 83-117  | .709 | 14  | 83   | 97   | 2.6 | 78-2  | 70  | 50  | 14  | 49  | 389 | 10.5 |
| ТОТ      | AL       | 103-101 | 2959/28.7 | 321-744 | .431 | 126-314  | .401 | 212-295 | .719 | 39  | 223  | 262  | 2.5 | 199-3 | 179 | 142 | 42  | 146 | 980 | 9.5  |



#### 15 – JOSH OJIANWUNA

F • 6-10 • 255 • JR. • 2L ASABA, NIGERIA (NBA GLOBAL ACADEMY)

#### SEASON HIGHS

**Points:** — 10 at Gonzaga (11/4/24)

**FG:** — 3 at Gonzaga (11/4/24) **FGA:** — 3 at Gonzaga (11/4/24)

3FG: — 5 at Guilzaya (11/4/2

3FGA: -

**FT**: — 4 at Gonzaga (11/4/24)

FTA: - 7 at Gonzaga (11/4/24)

**Rebounds:** — 6 at Gonzaga (11/4/24 **Assists:** — 1 at Gonzaga (11/4/24)

Turnovers: — 2 vs. Arkansas (11/9/24)

Blocks: -

Steals: - 3 at Gonzaga (11/4/24)

Minutes Played: - 24 at Gonzaga (11/4/24)

#### CAREER HIGHS

Points: 11 vs. Nicholls (12/28/22), vs. TCU (1/4/23), vs. Cincinnati (1/13/24)

**FG:** 5 vs. West Virginia (2/17/24)

FGA: 7 vs. Tarleton (12/6/22), vs. Nicholls (12/28/22)

3FG: -

**3FGA**: 1 at TCU (2/26/24)

FT: 4, vs. BYU (1/9/24), at Gonzaga (11/4/24)

FTA: 7 at Gonzaga (11/4/24)

**Rebounds:** 11 vs. Nicholls (12/28/22)

Assists: 2, three times

**Turnovers:** 4 at Kansas (2/10/24) **Blocks:** 3 vs. Nicholls (12/28/22) **Steals:** 3 vs. West Virginia (2/17/24)

Minutes Played: 22 vs. Tarleton (12/6/22), at WVU (1/11/23)

#### MISCELLANEOUS

|                           | 24-25 | RO KECOKD | BU CAKEEK |
|---------------------------|-------|-----------|-----------|
| Double-Figure Points:     | 1     | 0-1       | 6-1       |
| Double-Figure Rebounds:   | _     | _         | 1-0       |
| Double-Doubles:           | _     | _         | 1-0       |
| 2+ Blocks:                | _     | _         | 2-0       |
| Led team in Points:       | _     | _         | _         |
| Led team in Rebounds:     | _     | _         | 8-0       |
| Led team in Blocks:       | _     | _         | 4-1       |
| Led team in Bench Points: | _     | _         | 21-2      |
|                           |       |           |           |

#### OJIANWUNA NOTEBOOK

- 6-foot-10 junior from Asaba, Nigeria, who played at the NBA Global Academy
- Put on 25 pounds since last season
- Brings the experience of 66 games played, including all 35 a season ago
- Made his career-first start last season in the final game at the Ferrell Center against Mississippi Valley State (12/22/24)
- Had a game-high seven rebounds in the opening round of the NCAA Tournament against Colgate (3/22/24).
- Gave the Bears big minutes off the bench with 10 points and seven rebounds on 5-for-5 shooting in a win at WVU (2/14/24).
- Tied a career high with 11 points including three rim-rocking dunks to help lead BU past Cincinnati (1/13/24).
- Matched his career high with 11 points off the bench against TCU (1/4/23)
- Recorded his career-first double-double with 11 points and 11 rebounds against Nicholls (12/28/22)
- Made his debut with the Bears as they represented Team USA in the inaugural GLOBL JAM in Toronto in July of 2021
- He arrived just hours before BU's game against Team Canada, but played 14 minutes, scoring 6 points and grabbing 4 rebounds
- Attended NBA Academy Africa in 2017, before transitioning to NBA Global Academy in 2019
- Participated in the NCAA's Next Generation Sunday event at the 2019 Men's Final Four
- Competed for The NBA Academy Africa at the 2019 NBA Academy Games in Atlanta
- Competed for the NBA Academy Africa at the 2019 NBA Academy Games in A
- Participated in Basketball Without Borders Africa 2019 in Senegal
- Helped his team to a third-place finish in the 2018 NBA Academy Games for NBA Academy Africa
- Competed alongside top prospects from the league's academies in a series of exhibition games at the NBA G League Winter Showcase in Las Vegas in December of 2018

| 2024-25 GAME      | -BY-G/ | AMI. |     |     |     |     |          |    |   |   |   |   |     |
|-------------------|--------|------|-----|-----|-----|-----|----------|----|---|---|---|---|-----|
| OPPONENT          | DATE   | GS   | MIN | FG  | 3FG | FT  | OR-DR-TR | PF | Α | T | В | S | PTS |
| at Gonzaga        | 11/4   | *    | 24  | 3-3 | 0-0 | 4-7 | 4-2-6    | 2  | 1 | 1 | 0 | 3 | 10  |
| vs. Arkansas      | 11/9   | *    | 20  | 2-2 | 0-0 | 0-0 | 0-3-3    | 2  | 0 | 2 | 0 | 1 | 4   |
| SAM HOUSTON STATE | 11/12  |      | _   | _   | _   | _   | _        | _  | _ | _ | _ | _ | _   |
| TARLETON          | 11/17  |      | _   | _   | _   | _   | _        | _  | _ | _ | _ | _ | _   |
| vs. St. Johns     | 11/21  |      | _   | _   | _   | _   | _        | _  | _ | _ | _ | _ | _   |
| vs. Tenn./UVA     | 11/22  |      | _   | _   | _   | _   | _        | _  | _ | _ | _ | _ | _   |
| NEW ORLEANS       | 11/27  |      | _   | _   | _   | _   | _        | _  | _ | _ | _ | _ | _   |
| at UCONN          | 12/4   |      | _   | _   | _   | _   | _        | _  | _ | _ | _ | _ | _   |
| ABILENE CHRISTIAN | 12/9   |      | _   | _   | _   | _   | _        | _  | _ | _ | _ | _ | _   |
| NORFOLK STATE     | 12/11  |      | _   | _   | _   | _   | _        | _  | _ | _ | _ | _ | _   |
| ARLINGTON BAPTIST | 12/27  |      | _   | _   | _   | _   | _        | _  | _ | _ | _ | _ | _   |
| UTAH              | 12/31  |      | _   | _   | _   | _   | _        | _  | _ | _ | _ | _ | _   |
| at Iowa State     | 1/4    |      | _   | _   | _   | _   | _        | _  | _ | _ | _ | _ | _   |
| CINCINNATI        | 1/7    |      | _   | _   | _   | _   | _        | _  | _ | _ | _ | _ | _   |
| at Arizona St.    | 1/11   |      | _   | _   | _   | _   | _        | _  | _ | _ | _ | _ | _   |
| at Arizona        | 1/14   |      | _   | _   | _   | _   | _        | _  | _ | _ | _ | _ | _   |
| TCU               | 1/19   |      | _   | _   | _   | _   | _        | _  | _ | _ | _ | _ | _   |
| KANSAS STATE      | 1/22   |      | _   | _   | _   | _   | _        | _  | _ | _ | _ | _ | _   |
| at Utah           | 1/25   |      | _   | _   | _   | _   | _        | _  | _ | _ | _ | _ | _   |
| at BYU            | 1/28   |      | _   | _   | _   | _   | _        | _  | _ | _ | _ | _ | _   |
| KANSAS            | 2/1    |      | _   | _   | _   | _   | _        | _  | _ | _ | _ | _ | _   |
| at Texas Tech     | 2/4    |      | _   | _   | _   | _   | _        | _  | _ | _ | _ | _ | _   |
| UCF               | 2/8    |      | _   | _   | _   | _   | _        | _  | _ | _ | _ | _ | _   |
| at Houston        | 2/10   |      | _   | _   | _   | _   | _        | _  | _ | _ | _ | _ | _   |
| WEST VIRGINIA     | 2/15   |      | _   | _   | _   | _   | _        | _  | _ | _ | _ | _ | _   |
| ARIZONA           | 2/17   |      | _   | _   | _   | _   | _        | _  | _ | _ | _ | _ | _   |
| at Colorado       | 2/22   |      | _   | _   | _   | _   | _        | _  | _ | _ | _ | _ | _   |
| at Cincinnati     | 2/25   |      | _   | _   | _   | _   | _        | _  | _ | _ | _ | _ | _   |
| OKLAHOMA STATE    | 3/1    |      | _   | _   | _   | _   | _        | _  | _ | _ | _ | _ | _   |
| at TCU            | 3/4    |      | _   | _   | _   | _   | _        | _  | _ | _ | _ | _ | _   |
| HOUSTON           | 3/8    |      | _   | _   | _   | _   | _        | _  | _ | _ | _ | _ | _   |
|                   |        |      |     |     |     |     |          |    |   |   |   |   |     |

| OJIANW  | /UNA,  | Josh  |          |         |       |          |      |        |      |     |      |      |     |       |    |    |     |     |      |      |
|---------|--------|-------|----------|---------|-------|----------|------|--------|------|-----|------|------|-----|-------|----|----|-----|-----|------|------|
|         |        |       |          | Field G | oals  | 3-Poii   | nt   | F-Thr  | ows  |     | Rebo | unds |     |       |    |    |     |     | Scor | ring |
| SEASON  | TEAM   | GP-GS | MIN/AVG  | FG-FGA  | FG%   | 3FG-3FGA | 3FG% | FT-FTA | FT%  | OFF | DEF  | TOT  | AVG | PF-FO | Α  | то | BLK | STL | PTS  | AVG  |
| 2022-23 | Baylor | 29-0  | 381/13.1 | 46-78   | .590  | 0-0      | .000 | 29-44  | .659 | 46  | 55   | 101  | 3.5 | 55-0  | 7  | 19 | 11  | 11  | 121  | 4.2  |
| 2023-24 | Baylor | 35-1  | 542/15.5 | 72-98   | .735  | 0-1      | .000 | 29-46  | .630 | 53  | 65   | 118  | 3.4 | 81-0  | 10 | 34 | 4   | 17  | 173  | 4.9  |
| 2024-25 | Baylor | 2-2   | 44/22.2  | 5-5     | 1.000 | 0-0      | .000 | 4-7    | .571 | 4   | 5    | 9    | 4.5 | 4-0   | 1  | 3  | 0   | 4   | 14   | 7.0  |
| TOT     | AL     | 66-3  | 967/14.7 | 123-181 | .680  | 0-1      | .000 | 62-97  | .639 | 103 | 125  | 228  | 3.5 | 140-0 | 18 | 56 | 15  | 32  | 308  | 4.7  |



#### 15 — NORCHAD OMIER

F • 6-7 • 244 • 5TH • TR **BLUEFIELDS, NICARAGUA** (MIAMI PREP / ARKANSAS STATE / MIAMI)

#### SEASON HIGHS

Points: - 15 at Gonzaga (11/4/24), vs. Arkansas (11/9/24)

FG: - 7 vs. Arkansas (11/9/24)

FGA: - 10 vs. Arkansas (11/9/24)

3FG: -

3FGA: - 2 at Gonzaga (11/4/24)

FT: - 5 at Gonzaga (11/4/24)

FTA: - 7 at Gonzaga (11/4/24

Rebounds: - 12 vs. Arkansas (11/9/24)

Assists: - 1 vs. Arkansas (11/9/24) Turnovers: - 3 at Gonzaga (11/4/24)

Blocks: - 1 at Gonzaga (11/4/24) Steals: - 1 at Gonzaga (11/4/24)

Minutes Played: - 30 at Gonzaga (11/4/24)

#### CAREER HIGHS

Points: - 35 vs. ULM (3/3/22)

FG: - 15 vs. Lyon (12/21/21) FGA: - 21 vs. ULM (3/3/22)

3FG: - 4 at North Carolina (2/26/24)

3FGA: - 9 at North Carolina (2/26/24)

FT: - 9 vs. ULM (3/3/22), vs. Louisville (2/11/23 and vs. Kansas State 11/19/23

FTA: - 12 vs. Florida State (1/17/24) and vs. ULM (3/3/22)

Rebounds: - 26 vs. ULM (2/3/22)

Assists: - 4 vs. Florida State (1/24/23), vs. NJIT (11/6/23) and UNC

Greensboro (11/11/22)

Turnovers: - 6 vs. Georgia Southern (1/1/22)

**Blocks:** - 6 vs. Air Force (12/19/21)

Steals: - 5, vs. Coastal Carolina (2/23/22)

Minutes Played: - 42 at Wake Forest (1/6/24)


#### MISCELLANEOUS 2024-25 BU RECORD Double-Figure Points: 1-1 Double-Double 1-0 n 20+ Points: N-N Led team in Points: N-1 Led team in Rebounds: 2 1-1 Led team in Blocks: 0 0-0 Led team in Bench Points: 0-0

#### OMIER NOTEBOOK

- Fifth-Year senior transfer from Miami after starting his collegiate career at Arkansas State
- NCAA's active leader in career rebounds (1,336), rebounds per game (11.0) and double-doubles (69), while ranking in the top-10 in career points (1,853)
- With 15 points and 12 rebounds in a win over No. 16 Arkansas, Omier earned "4PT Dallas Duel" MVP honors (11/9/24)
- The first player with at least 15 points and 9 rebounds in their Baylor debut since MaCio Teague had 18 pts and 10 rebs against UCA in 2019 (11/4/24)
- Preseason All-Big 12 Second Team
- Named to the Naismith Trophy, NABC Player of the Year and Karl Malone Power Forward of the Year watch lists
- The Bluefields, Nicaragua, native is the first person from Nicaragua to receive a Division I basketball scholarship
- Described by Scott Drew as a "walking double-double", Omier has 68 career double-doubles
- Named to the 2024 ALL-ACC Second Team after averaging a career-best 17.0 points and 10.0 rebounds per game
- . Honored with the Skip Prosser Award for men's basketball last season, given to the top scholar-athlete in ACC men's basketball
- Finished seventh in the ACC in scoring last year (17.0 ppg) and second in rebounding (10.0)
- Was the only player in the conference to average at least 15 points and nine rebounds
- He was the first Hurricane since Rion Brown in 2013-14 to lead the team in points and rebounds and just the sixth to do so since 1985 • Helped Miami to its first-ever Final Four Appearance in 2023
- 2021-22 Sunbelt Player of the Year and Sunbelt Defensive Player of the Year, just the 3rd player in conference history to do that
- 2020-21 Sunbelt Freshman of the Year
- In 2020-21 he became the fourth DI freshman since 1992-93 to average at least 12.0 points and 12.0 rebounds per game, joining Kansas State's Michael Beasley (2007-08), Louisiana Tech's Paul Millsap (2003-04) and Colgate's Adonal Foyle (1994-95)
- Played for the Nicaraguan National team in 2021, where he notched six games, including four wins, during FIBA World Cup 2023 Americas Pre-Qualifiers

| 2024-25 GAME      | -BY-G | AME |     |      |     |     |          |    |   |   |   |   |     |
|-------------------|-------|-----|-----|------|-----|-----|----------|----|---|---|---|---|-----|
| OPPONENT          | DATE  | GS  | MIN | FG   | 3FG | FT  | OR-DR-TR | PF | Α | T | В | S | PTS |
| at Gonzaga        | 11/4  | *   | 30  | 5-12 | 0-2 | 5-7 | 2-7-9    | 2  | 0 | 3 | 1 | 1 | 15  |
| vs. Arkansas      | 11/9  | *   | 29  | 7-10 | 0-1 | 1-2 | 3-9-12   | 4  | 1 | 0 | 0 | 0 | 15  |
| SAM HOUSTON STATE | 11/12 |     | _   | _    | _   | _   | _        | _  | _ | _ | _ | _ | _   |
| TARLETON          | 11/17 |     | _   | _    | _   | _   | _        | -  | - | _ | _ | _ | _   |
| vs. St. Johns     | 11/21 |     | _   | _    | _   | _   | _        | -  | - | _ | _ | _ | _   |
| vs. Tenn./UVA     | 11/22 |     | _   | _    | _   | _   | _        | -  | - | _ | _ | _ | _   |
| NEW ORLEANS       | 11/27 |     | _   | _    | _   | _   | _        | _  | _ | _ | _ | _ | _   |
| at UCONN          | 12/4  |     | _   | _    | _   | _   | _        | -  | - | _ | _ | _ | _   |
| ABILENE CHRISTIAN | 12/9  |     | _   | _    | _   | _   | _        | _  | _ | _ | _ | _ | _   |
| NORFOLK STATE     | 12/11 |     | _   | _    | _   | _   | _        | _  | _ | _ | _ | _ | _   |
| ARLINGTON BAPTIST | 12/27 |     | _   | _    | _   | _   | _        | _  | _ | _ | _ | _ | _   |
| UTAH              | 12/31 |     | _   | _    | _   | _   | _        | -  | _ | _ | _ | _ | _   |
| at Iowa State     | 1/4   |     | _   | _    | _   | _   | _        | _  | _ | _ | _ | _ | _   |
| CINCINNATI        | 1/7   |     | _   | _    | _   | _   | _        | -  | _ | _ | _ | _ | _   |
| at Arizona St.    | 1/11  |     | _   | _    | _   | _   | _        | -  | _ | _ | _ | _ | _   |
| at Arizona        | 1/14  |     | _   | _    | _   | _   | _        | -  | _ | _ | _ | _ | _   |
| TCU               | 1/19  |     | _   | _    | _   | -   | _        | -  | - | _ | _ | _ | _   |
| KANSAS STATE      | 1/22  |     | _   | _    | _   | _   | _        | -  | _ | _ | _ | _ | _   |
| at Utah           | 1/25  |     | _   | _    | _   | -   | _        | -  | - | _ | _ | _ | _   |
| at BYU            | 1/28  |     | _   | _    | _   | _   | _        | -  | _ | _ | _ | _ | _   |
| KANSAS            | 2/1   |     | _   | _    | _   | _   | _        | -  | _ | _ | _ | _ | _   |
| at Texas Tech     | 2/4   |     | _   | _    | _   | _   | _        | -  | _ | _ | _ | _ | _   |
| UCF               | 2/8   |     | _   | _    | _   | _   | _        | -  | _ | _ | _ | _ | _   |
| at Houston        | 2/10  |     | _   | _    | _   | _   | _        | -  | _ | _ | _ | _ | _   |
| WEST VIRGINIA     | 2/15  |     | _   | _    | _   | _   | _        | _  | _ | _ | _ | _ | _   |
| ARIZONA           | 2/17  |     | _   | _    | _   | _   | _        | _  | _ | _ | _ | _ | _   |
| at Colorado       | 2/22  |     | _   | _    | _   | _   | _        | _  | _ | _ | _ | _ | _   |
| at Cincinnati     | 2/25  |     | _   | _    | _   | _   | _        | _  | _ | _ | _ | _ | _   |
| OKLAHOMA STATE    | 3/1   |     | _   | _    | _   | _   | -        | _  | _ | _ | _ | _ | -   |
| at TCU            | 3/4   |     | _   | _    | _   | _   | -        | _  | _ | _ | _ | _ | -   |
| HOUSTON           | 3/8   |     | _   | -    | -   | -   | -        | -  | _ | - | - | - | -   |

|          |          |         |           | Field Go | als  | 3-Poir   | nt   | F-Thro  | ws   |     | Reb | ounds |      |        |     |     |     |     | Scor | ring |
|----------|----------|---------|-----------|----------|------|----------|------|---------|------|-----|-----|-------|------|--------|-----|-----|-----|-----|------|------|
| SEASON   | TEAM     | GP-GS   | MIN/AVG   | FG-FGA   | FG%  | 3FG-3FGA | 3FG% | FT-FTA  | FT%  | OFF | DEF | TOT   | AVG  | PF-FO  | Α   | то  | BLK | STL | PTS  | AVC  |
| 2020-21  | ASU      | 23-22   | 614/26.7  | 118-219  | .539 | 0-3      | .000 | 53-77   | .688 | 92  | 190 | 282   | 12.3 | 72-2   | 18  | 41  | 33  | 28  | 289  | 12.  |
| 2021-22  | ASU      | 29-28   | 839/28.9  | 203-321  | .632 | 1-3      | .333 | 113-155 | .729 | 116 | 237 | 353   | 12.2 | 97-7   | 34  | 78  | 57  | 46  | 520  | 17.  |
| 2022-23  | UM       | 37-36   | 1067/28.8 | 186-324  | .574 | 5-16     | .313 | 109-148 | .736 | 133 | 238 | 371   | 10.0 | 111-3  | 47  | 72  | 42  | 41  | 486  | 13.  |
| 2023-24  | UM       | 31-31   | 948/30.6  | 198-359  | .552 | 24-68    | .353 | 108-144 | .750 | 105 | 204 | 309   | 10.0 | 91-4   | 38  | 72  | 24  | 47  | 528  | 17.  |
| 2024-25  | Baylor   | 2-2     | 59/29.6   | 12-22    | .545 | 0-3      | .000 | 6-9     | .667 | 5   | 16  | 21    | 10.5 | 6-0    | 1   | 3   | 1   | 1   | 30   | 15.  |
| TOTAL FO | R Baylor | 2-2     | 59/29.6   | 12-22    | .545 | 0-3      | .000 | 6-9     | .667 | 5   | 16  | 21    | 10.5 | 6-0    | 1   | 3   | 1   | 1   | 30   | 15.0 |
| тот      | AL       | 122-119 | 3527/28.9 | 717-1245 | .576 | 30-93    | .323 | 389-533 | .730 | 451 | 885 | 1336  | 11.0 | 377-16 | 138 | 266 | 157 | 163 | 1853 | 15.  |



#### 3 — JEREMY ROACH

G • 6-2 • 180 • 5TH • TR LEESBURG, VA (ST. PAUL IV VI / DUKE)

#### SEASON HIGHS

Points: - 13 vs. Arkansas (11/9/24)

**FG**: - 5 vs. Arkansas (11/9/24)

FGA: - 10 vs. Arkansas (11/9/24)

3FG: -1 at Gonzaga (11/4/24), vs. Arkansas (11/9/24)

**3FGA:** — 5 vs. Arkansas (11/9/24) **FT:** — 4 at Gonzaga (11/4/24)

FTA: - 4 at Gonzaga (11/4/24), vs. Arkansas (11/9/24)

 $\label{eq:Rebounds: -2 at Gonzaga (11/4/24)} \begin{tabular}{ll} Assists: -3 at Gonzaga (11/4/24) \\ Turnovers: -2 at Gonzaga (11/4/24) \\ Blocks: -1 at Gonzaga (11/4/24) \\ Steals: -1 at Gonzaga (11/4/24) \\ \end{tabular}$ 

Minutes Played: - 31 vs. Arkansas (11/9/24)

#### **CAREER HIGHS**

**Points:** — 23 vs. Virginia (3/11/23) and Oral Roberts (3/16/23)

 $\textbf{FG:} - 9; \, \text{six times}$ 

FGA: - 20 vs. North Carolina (2/4/23)

**3FG:** — 5 vs. Syracuse (3/10/22)

**3FGA:** — 10 vs. Syracuse (3/10/22) **FT:** — 9 at Notre Dame (1/6/24)

FTA: — 9 at Notice Dainle (1)

**Rebounds:** — 8 at Georgia Tech (12/2/23)

Assists: — 11 vs. Virginia Tech (2/25/23)

Turnovers: - 5; five fimes

**Blocks:** — 2 vs. Elon (12/18/21)

MICOLLANGOUC

Steals: - 5 vs. South Carolina (2/23/22)

Minutes Played: — 40; 3 times; last at Georgia Tech (12/2/23)

| MISCELLANEUUS             |       |           |
|---------------------------|-------|-----------|
|                           | 24-25 | BU RECORD |
| Double-Figure Points:     | 1     | 1-0       |
| Double-Double             | 0     | 0-0       |
| 20+ Points:               | 0     | 0-0       |
| 5+ Assists:               | 0     | 0-0       |
| Led team in Points:       | 0     | 0-0       |
| Led team in Rebounds:     | 0     | 0-0       |
| Led team in Assists:      | 0     | 0-0       |
| Led team in Bench Points: | 0     | 0-0       |
|                           |       |           |

#### **ROACH NOTEBOOK**


- Fifth-Year transfer point guard from Leesburg, Va., by way of Duke University
- Big 12 Preseason Newcomer of the Year and Preseason All-Big 12 Second Team
- A two-time team captain for the Blue Devils in 2022-23 and 2023-24
- Recorded his first double-figure scoring effort in green and gold with 13 points against Arkansas (11/9/24).
- Four-year letterwinner for the Blue Devils, playing 130 career games with 108 starts, including 33 starts in 2023-24
- Eclipsed 1,000 career points in Duke's game versus Arizona (11/10/23) nd finished his senior season with 1,469 total points
- Helped Duke to an ACC regular season title (2022), the Final Four (2022) and claimed the ACC Tournament title (2023)
- Selected as the team's most valuable player in 2022-23, Roach was an All-ACC Honorable Mention selection and made the All-ACC Tournament Team as Duke's second-leading scorer at 13.6 points per game
- Selected to NCAA West Region All-Tournament Team in a run to the 2022 Final Four
- Averaged 11.8 points, 2.8 boards and 3.0 dimes in five NCAA Tournament games in 2022
- A five-star point guard, ranked No. 18 overall and the No. 4 point guard in ESPN 100's rankings for the class of 2020
- Averaged 19.1 points, 6.3 rebounds, 2.8 assists and 1.9 steals per game as a senior and guided St. Paul VI HS to the VISAA D-I State Championship
- · Named to the Virginia All-State Boys Basketball First Team presented by Suddenlink
- The Virginia Gatorade Player of the Year as a senior
- 2020 McDonalds All-American

HOUSTON

| OPPONENT          | DATE  | GS | MIN | FG   | 3FG | FT  | OR-DR-TR | PF | Α | Т | В | S | PTS |
|-------------------|-------|----|-----|------|-----|-----|----------|----|---|---|---|---|-----|
| at Gonzaga        | 11/4  | *  | 27  | 2-9  | 1-4 | 4-4 | 0-2-2    | 1  | 3 | 2 | 1 | 1 | 9   |
| vs. Arkansas      | 11/9  | *  | 31  | 5-10 | 1-5 | 2-4 | 0-1-1    | 2  | 2 | 2 | 0 | 0 | 13  |
| SAM HOUSTON STATE | 11/12 |    | _   | _    | _   | _   | _        | _  | _ | _ | _ | _ | _   |
| TARLETON          | 11/17 |    | -   | _    | _   | -   | _        | -  | _ | _ | _ | _ | -   |
| vs. St. Johns     | 11/21 |    | -   | _    | _   | -   | _        | -  | _ | _ | _ | _ | -   |
| vs. Tenn./UVA     | 11/22 |    | _   | _    | _   | _   | _        | _  | _ | _ | _ | _ | _   |
| NEW ORLEANS       | 11/27 |    | _   | _    | _   | _   | _        | _  | _ | _ | _ | _ | _   |
| at UCONN          | 12/4  |    | _   | _    | _   | _   | _        | _  | _ | _ | _ | _ | _   |
| ABILENE CHRISTIAN | 12/9  |    | _   | _    | _   | _   | _        | _  | _ | _ | _ | _ | _   |
| NORFOLK STATE     | 12/11 |    | _   | _    | _   | _   | _        | _  | _ | _ | _ | _ | _   |
| ARLINGTON BAPTIST | 12/27 |    | _   | _    | _   | _   | _        | _  | _ | _ | _ | _ | _   |
| UTAH              | 12/31 |    | _   | _    | _   | _   | _        | _  | _ | _ | _ | _ | _   |
| at Iowa State     | 1/4   |    | _   | _    | _   | _   | _        | _  | _ | _ | _ | _ | _   |
| CINCINNATI        | 1/7   |    | _   | _    | _   | _   | _        | _  | _ | _ | _ | _ | _   |
| at Arizona St.    | 1/11  |    | _   | _    | _   | _   | _        | _  | _ | _ | _ | _ | _   |
| at Arizona        | 1/14  |    | _   | _    | _   | _   | _        | _  | _ | _ | _ | _ | _   |
| TCU               | 1/19  |    | _   | _    | _   | _   | _        | _  | _ | _ | _ | _ | _   |
| KANSAS STATE      | 1/22  |    | _   | _    | _   | _   | _        | _  | _ | _ | _ | _ | _   |
| at Utah           | 1/25  |    | _   | _    | _   | _   | _        | _  | _ | _ | _ | _ | _   |
| at BYU            | 1/28  |    | _   | _    | _   | _   | _        | _  | _ | _ | _ | _ | _   |
| KANSAS            | 2/1   |    | _   | _    | _   | _   | _        | _  | _ | _ | _ | _ | _   |
| at Texas Tech     | 2/4   |    | _   | _    | _   | _   | _        | _  | _ | _ | _ | _ | _   |
| UCF               | 2/8   |    | _   | _    | _   | _   | _        | _  | _ | _ | _ | _ | _   |
| at Houston        | 2/10  |    | _   | _    | _   | _   | _        | _  | _ | _ | _ | _ | _   |
| WEST VIRGINIA     | 2/15  |    | _   | _    | _   | _   | _        | _  | _ | _ | _ | _ | _   |
| ARIZONA           | 2/17  |    | _   | _    | _   | _   | _        | _  | _ | _ | _ | _ | _   |
| at Colorado       | 2/22  |    | _   | _    | _   | _   | _        | _  | _ | _ | _ | _ | _   |
| at Cincinnati     | 2/25  |    | _   | _    | _   | _   | _        | _  | _ | _ | _ | _ | _   |
| OKLAHOMA STATE    | 3/1   |    | _   | _    | _   | _   | _        | _  | _ | _ | _ | _ | _   |
| at TCU            | 3/4   |    | _   | _    | _   | _   | _        | _  | _ | _ | _ | _ | _   |
|                   |       |    |     |      |     |     |          |    |   |   |   |   |     |

| ROACH,   | Jerem    | y       |           |          |      |          |      |         |      |     |      |      |     |       |     |     |     |     |      |      |
|----------|----------|---------|-----------|----------|------|----------|------|---------|------|-----|------|------|-----|-------|-----|-----|-----|-----|------|------|
|          |          |         |           | Field Go | als  | 3-Poi    | nt   | F-Thro  | ws   |     | Rebo | unds | ,   |       |     |     |     |     | Sco  | ring |
| SEASON   | TEAM     | GP-GS   | MIN/AVG   | FG-FGA   | FG%  | 3FG-3FGA | 3FG% | FT-FTA  | FT%  | OFF | DEF  | TOT  | AVG | PF-FO | Α   | то  | BLK | STL | PTS  | AVG  |
| 2020-21  | DU       | 24-18   | 657/27.4  | 78-172   | .453 | 26-84    | .310 | 27-40   | .675 | 14  | 38   | 52   | 2.2 | 65-2  | 66  | 47  | 1   | 18  | 209  | 8.7  |
| 2021-22  | DU       | 39-27   | 1145/29.4 | 118-288  | .410 | 39-121   | .322 | 61-80   | .763 | 13  | 81   | 94   | 2.4 | 86-0  | 123 | 63  | 4   | 33  | 336  | 8.6  |
| 2022-23  | DU       | 32-30   | 1062/33.2 | 159-373  | .426 | 46-134   | .343 | 71-91   | .780 | 21  | 58   | 79   | 2.5 | 58-1  | 99  | 71  | 0   | 28  | 435  | 13.6 |
| 2023-24  | DU       | 35-33   | 1144/32.7 | 166-355  | .468 | 54-126   | .429 | 103-122 | .844 | 21  | 67   | 88   | 2.5 | 75-1  | 114 | 49  | 5   | 39  | 489  | 14.0 |
| 2024-25  | Baylor   | 2-2     | 58/28.8   | 7-19     | .368 | 2-8      | .250 | 6-8     | .750 | 0   | 3    | 3    | 1.5 | 3-0   | 5   | 4   | 1   | 1   | 22   | 11.0 |
| TOTAL FO | R Baylor | 2-2     | 58/28.8   | 7-19     | .368 | 2-8      | .250 | 6-8     | .750 | 0   | 3    | 3    | 1.5 | 3-0   | 5   | 4   | 1   | 1   | 22   | 11.0 |
| тот      | AL       | 132-110 | 4066/30.8 | 528-1207 | .437 | 167-473  | .353 | 268-341 | .786 | 69  | 247  | 316  | 2.4 | 287-4 | 407 | 234 | 11  | 119 | 1491 | 11.3 |

3/8



# 1 — ROBERT WRIGHT

G • 6-1 • 180 • FR. • HS WILMINGTON, DEL. (MONTVERDE ACADEMY)

#### SEASON/CAREER HIGHS

**Points:** — 12 at Gonzaga (11/4/24)

FG: - 6 at Gonzaga (11/4/24)

FGA: - 14 at Gonzaga (11/4/24)

3FG: -

**3FGA**: — 2 at Gonzaga (11/4/24)

FT: - 4 vs. Arkansas (11/9/24)

**FTA:** — 5 vs. Arkansas (11/9/24)

Rebounds: - 1 at Gonzaga (11/4/24)

**Assists:** — 6 at Gonzaga (11/4/24)

Turnovers: — 1 at Gonzaga (11/4/24), vs. Arkansas (11/9/24)

**Blocks:** — 0 at Gonzaga (11/4/24) **Steals:** — 2 at Gonzaga (11/4/24)

Minutes Played: -30 at Gonzaga (11/4/24

| MISCELLANEOUS             |         |           |
|---------------------------|---------|-----------|
|                           | 2024-25 | BU RECORD |
| Double-Figure Points:     | 2       | 1-1       |
| Double-Double             | 0       | 0-0       |
| 20+ Points:               | 0       | 0-0       |
| 5+ Assists:               | 1       | 0-1       |
| Led team in Points:       | 0       | 0-0       |
| Led team in Rebounds:     | 0       | 0-0       |
| Led team in Assists:      | 1       | 0-1       |
| Led team in Bench Points: | 1       | 0-1       |

#### WRIGHT NOTEBOOK

- Freshman point guard from Wilmington, Del.
- With 12 points and six assists in the opener against Gonzaga, became the first Baylor freshman in the Drew Era and the first player since Manu LeComte (2016) to notch 10+points and 6+ assists in his debut (11/4/24)
- Played his senior season at Montverde Academy after a stellar prep career at Neumann-Goretti High School in Pennsylvania
- Helped Montverde to a 33-0 record and a Chipotle Nationals Title (Formerly GEICO Nationals)
- Was a perfect 4-for-4 from the field with nine points, leading the Eagles to a 79-63 victory over Paul VI
- Named the Gatorade Player of the Year in the Keystone State in 2022-23
- As a junior, Wright led the Saints to a 22-3 record and a berth in the Class 4A state tournament
- He averaged 23.1 points, 4.6 rebounds and 4.9 assists, helping his team reach the state championship game
- En route to a state title in 2021-22, Wright averaged 22.2 points, 5.0 rebounds, 5.0 assists and 2.4 steals
- . Was named the 2022 and 2023 Class 4A Player of the Year in Pennsylvania
- MVP of both the 2023 Iolani Classic in Hawaii and the Spalding Hoophall Classic in Massachusetts.

| 2024-25 GAME      | -BY-GA | ME |     |      |     |     |          |    |   |   |   |   |     |
|-------------------|--------|----|-----|------|-----|-----|----------|----|---|---|---|---|-----|
| OPPONENT          | DATE   | GS | MIN | FG   | 3FG | FT  | OR-DR-TR | PF | Α | T | В | S | PTS |
| at Gonzaga        | 11/4   |    | 30  | 6-14 | 0-2 | 0-0 | 1-0-1    | 0  | 6 | 1 | 0 | 2 | 12  |
| vs. Arkansas      | 11/9   |    | 17  | 3-4  | 0-0 | 4-5 | 0-1-1    | 3  | 2 | 2 | 0 | 0 | 10  |
| SAM HOUSTON STATE | 11/12  |    | -   | _    | _   | _   | _        | -  | - | _ | _ | _ | _   |
| TARLETON          | 11/17  |    | -   | _    | _   | _   | _        | -  | - | _ | _ | _ | _   |
| vs. St. Johns     | 11/21  |    | _   | _    | _   | _   | _        | _  | _ | _ | _ | _ | _   |
| vs. Tenn./UVA     | 11/22  |    | -   | _    | _   | -   | _        | -  | _ | _ | _ | _ | _   |
| NEW ORLEANS       | 11/27  |    | -   | _    | _   | _   | _        | -  | - | _ | _ | _ | _   |
| at UCONN          | 12/4   |    | -   | _    | _   | -   | _        | -  | _ | _ | _ | _ | _   |
| ABILENE CHRISTIAN | 12/9   |    | -   | _    | _   | _   | _        | -  | - | _ | _ | _ | _   |
| NORFOLK STATE     | 12/11  |    | -   | _    | _   | -   | _        | -  | _ | _ | _ | _ | _   |
| ARLINGTON BAPTIST | 12/27  |    | -   | _    | _   | _   | _        | -  | - | _ | _ | _ | _   |
| UTAH              | 12/31  |    | -   | _    | _   | _   | _        | -  | - | _ | _ | _ | _   |
| at Iowa State     | 1/4    |    | -   | _    | _   | _   | _        | -  | - | _ | _ | _ | _   |
| CINCINNATI        | 1/7    |    | -   | _    | _   | _   | _        | -  | - | _ | _ | _ | _   |
| at Arizona St.    | 1/11   |    | -   | _    | _   | -   | _        | -  | _ | _ | _ | _ | _   |
| at Arizona        | 1/14   |    | -   | _    | _   | _   | _        | -  | - | _ | _ | _ | _   |
| TCU               | 1/19   |    | -   | _    | _   | _   | _        | -  | - | _ | _ | _ | _   |
| KANSAS STATE      | 1/22   |    | -   | _    | _   | -   | _        | -  | _ | _ | _ | _ | _   |
| at Utah           | 1/25   |    | -   | _    | _   | _   | _        | -  | - | _ | _ | _ | _   |
| at BYU            | 1/28   |    | _   | _    | _   | _   | _        | _  | _ | _ | _ | _ | _   |
| KANSAS            | 2/1    |    | -   | _    | _   | _   | _        | -  | - | _ | _ | _ | _   |
| at Texas Tech     | 2/4    |    | -   | _    | _   | _   | _        | -  | - | _ | _ | _ | _   |
| UCF               | 2/8    |    | -   | _    | _   | _   | _        | -  | - | _ | _ | _ | _   |
| at Houston        | 2/10   |    | -   | _    | _   | _   | _        | -  | - | _ | _ | _ | _   |
| WEST VIRGINIA     | 2/15   |    | -   | _    | _   | -   | _        | -  | _ | _ | _ | _ | _   |
| ARIZONA           | 2/17   |    | _   | _    | _   | _   | _        | _  | _ | _ | _ | _ | _   |
| at Colorado       | 2/22   |    | _   | _    | _   | _   | _        | _  | _ | _ | _ | _ | _   |
| at Cincinnati     | 2/25   |    | _   | _    | _   | _   | -        | _  | _ | _ | _ | _ | _   |
| OKLAHOMA STATE    | 3/1    |    | _   | _    | _   | _   | _        | _  | _ | _ | _ | _ | _   |
| at TCU            | 3/4    |    | -   | -    | -   | _   | _        | -  | - | - | - | - | _   |
| HOUSTON           | 3/8    |    | _   | _    | _   | _   | _        | _  | _ | _ | _ | _ | -   |

| WRIGH   | WRIGHT, Robert |       |         |         |       |          |      |        |      |     |      |         |       |   |    |     |     |     |      |
|---------|----------------|-------|---------|---------|-------|----------|------|--------|------|-----|------|---------|-------|---|----|-----|-----|-----|------|
|         |                |       |         | Field G | ioals | 3-Poir   | nt   | F-Thr  | ows  | ı   | Rebo | unds    |       |   |    |     |     | Sco | ring |
| SEASON  | TEAM           | GP-GS | MIN/AVG | FG-FGA  | FG%   | 3FG-3FGA | 3FG% | FT-FTA | FT%  | OFF | DEF  | TOT AVG | PF-FO | Α | то | BLK | STL | PTS | AVG  |
| 2024-25 | Baylor         | 2-0   | 47/23.4 | 9-18    | .500  | 0-2      | .000 | 4-5    | .800 | 1   | 1    | 2 1.0   | 3-0   | 8 | 3  | 0   | 2   | 22  | 11.0 |
| ТОТ     | AL             | 2-0   | 47/23.4 | 9-18    | .500  | 0-2      | .000 | 4-5    | .800 | 1   | 1    | 2 1.0   | 3-0   | 8 | 3  | 0   | 2   | 22  | 11.0 |

# 2024-25 SEASON STATISTICS



# 2024-25 Baylor Men's Basketball Combined Team Statistics All games

Page 1/1 **as of Nov 10, 2024** 

**Game Records** 

| Record         | Overall | Home | Away | Neutral |
|----------------|---------|------|------|---------|
| ALL GAMES      | 1-1     | 0-0  | 0-1  | 1-0     |
| CONFERENCE     | 0-0     | 0-0  | 0-0  | 0-0     |
| NON-CONFERENCE | 1-1     | 0-0  | 0-1  | 1-0     |

Score by Periods

| Team      | 1st | 2nd | ОТ | тот |
|-----------|-----|-----|----|-----|
| Baylor    | 72  | 63  | 0  | 135 |
| Opponents | 82  | 86  | 0  | 168 |

#### **Team Box Score**

|     | DI                |       |       |      | Tota   | al    | 3-Poir   | nt   | F-Thr  | ow   |     | Rebo | ound | s    |    |    |    |    |     |     |     |      |
|-----|-------------------|-------|-------|------|--------|-------|----------|------|--------|------|-----|------|------|------|----|----|----|----|-----|-----|-----|------|
| NO. | Player            | GP-GS | MIN   | AVG  | FG-FGA | FG%   | 3FG-3FGA | 3FG% | FT-FTA | FT%  | OFF | DEF  | тот  | AVG  | PF | DQ | Α  | то | BLK | STL | PTS | AVG  |
| 15  | OMIER, Norchad    | 2-2   | 59:08 | 29.6 | 12-22  | .545  | 0-3      | .000 | 6-9    | .667 | 5   | 16   | 21   | 10.5 | 6  | 0  | 1  | 3  | 1   | 1   | 30  | 15.0 |
| 3   | ROACH, Jeremy     | 2-2   | 57:40 | 28.8 | 7-19   | .368  | 2-8      | .250 | 6-8    | .750 | 0   | 3    | 3    | 1.5  | 3  | 0  | 5  | 4  | 1   | 1   | 22  | 11.0 |
| 2   | NUNN, Jayden      | 2-2   | 61:37 | 30.8 | 9-21   | .429  | 4-12     | .333 | 0-0    | .000 | 3   | 3    | 6    | 3.0  | 2  | 0  | 0  | 1  | 0   | 3   | 22  | 11.0 |
| 1   | WRIGHT, Robert    | 2-0   | 46:47 | 23.4 | 9-18   | .500  | 0-2      | .000 | 4-5    | .800 | 1   | 1    | 2    | 1.0  | 3  | 0  | 8  | 3  | 0   | 2   | 22  | 11.0 |
| 7   | EDGECOMBE, V.J.   | 2-2   | 64:24 | 32.2 | 5-23   | .217  | 1-10     | .100 | 4-6    | .667 | 5   | 10   | 15   | 7.5  | 4  | 0  | 6  | 4  | 3   | 2   | 15  | 7.5  |
| 17  | OJIANWUNA, Josh   | 2-2   | 44:20 | 22.2 | 5-5    | 1.000 | 0-0      | .000 | 4-7    | .571 | 4   | 5    | 9    | 4.5  | 4  | 0  | 1  | 3  | 0   | 4   | 14  | 7.0  |
| 32  | CELESTINE, Jalen  | 2-0   | 54:06 | 27.1 | 3-11   | .273  | 3-10     | .300 | 0-0    | .000 | 3   | 3    | 6    | 3.0  | 6  | 0  | 2  | 0  | 0   | 1   | 9   | 4.5  |
| 5   | ASEMOTA, Jason    | 2-0   | 08:19 | 4.2  | 0-1    | .000  | 0-0      | .000 | 1-2    | .500 | 1   | 0    | 1    | 0.5  | 1  | 0  | 0  | 0  | 0   | 0   | 1   | 0.5  |
| 21  | HUBBARD, Davidson | 1-0   | 01:13 | 1.2  | 0-0    | .000  | 0-0      | .000 | 0-0    | .000 | 0   | 0    | 0    | 0.0  | 0  | 0  | 0  | 1  | 0   | 0   | 0   | 0.0  |
| 25  | ADEGBOLA, Omar    | 1-0   | 01:13 | 1.2  | 0-0    | .000  | 0-0      | .000 | 0-0    | .000 | 0   | 0    | 0    | 0.0  | 1  | 0  | 0  | 0  | 0   | 0   | 0   | 0.0  |
| 22  | DUBRAVCIC, Marino | 1-0   | 01:13 | 1.2  | 0-0    | .000  | 0-0      | .000 | 0-0    | .000 | 0   | 0    | 0    | 0.0  | 0  | 0  | 0  | 0  | 0   | 0   | 0   | 0.0  |
| Tea | m                 |       |       |      |        |       |          |      |        |      | 1   |      | 1    |      |    |    |    | 1  |     |     |     |      |
| Tot | al                | 2     | 400   |      | 50-120 | .417  | 10-45    | .222 | 25-37  | .676 | 23  | 41   | 64   | 32.0 | 30 | 0  | 23 | 20 | 5   | 14  | 135 | 67.5 |
| Op  | oonents           | 2     | 400   |      | 64-129 | .496  | 18-51    | .353 | 22-30  | .733 | 29  | 54   | 83   | 41.5 | 37 | 0  | 37 | 22 | 9   | 13  | 168 | 84.0 |

#### Team Statistics

|                        | BAYLOR | OPP     |
|------------------------|--------|---------|
| Scoring                | 135    | 168     |
| Points per game        | 67.5   | 84.0    |
| Scoring margin         | -16.5  | -       |
| Field goals-att        | 50-120 | 64-129  |
| Field goal pct         | .417   | .496    |
| 3 point fg-att         | 10-45  | 18-51   |
| 3-point FG pct         | .222   | .353    |
| 3-pt FG made per game  | 5.0    | 9.0     |
| Free throws-att        | 25-37  | 22-30   |
| Free throw pct         | .676   | .733    |
| F-Throws made per game | 12.5   | 11.0    |
| Rebounds               | 64     | 83      |
| Rebounds per game      | 32.0   | 41.5    |
| Rebounding margin      | -9.5   | -       |
| Assists                | 23     | 37      |
| Assists per game       | 11.5   | 18.5    |
| Turnovers              | 20     | 22      |
| Turnovers per game     | 10.0   | 11.0    |
| Turnover margin        | +1.0   | -       |
| Assist/turnover ratio  | 1.2    | 1.7     |
| Steals                 | 14     | 13      |
| Steals per game        | 7.0    | 6.5     |
| Blocks                 | 5      | 9       |
| Blocks per game        | 2.5    | 4.5     |
| Winning streak         | 1      | -       |
| Home win streak        | 0      | -       |
| Attendance             | 0      | 12000   |
| Home games-Avg/Game    | 0-0    | 1-12000 |
| Neutral site-Avg/Game  | -      | 1-10207 |

#### **Team Results**

| Date       | Opponent    |   | Score  | Att.  |
|------------|-------------|---|--------|-------|
| 11/04/2024 | at Gonzaga  | L | 63-101 | 12000 |
| 11/09/2024 | vs Arkansas | W | 72-67  | 10207 |

# 2024-25 BAYLOR GAME-BY-GAME STATISTICS



# 2024-25 Baylor Men's Basketball Team Game-by-Game All games

Page 1/1 as of Nov 10, 2024

|             |            |        |   | Tota   | ıl   | 3-Pointe | ers  | Free th | rows |     | Rebo | ound | s    |    |    |    |     |     |     |      |
|-------------|------------|--------|---|--------|------|----------|------|---------|------|-----|------|------|------|----|----|----|-----|-----|-----|------|
| Opponent    | Date       | Score  |   | FG-FGA | PCT  | 3FG-3FGA | PCT  | FT-FTA  | PCT  | OFF | DEF  | тот  | AVG  | PF | Α  | то | BLK | STL | PTS | AVG  |
| at Gonzaga  | 11/04/2024 | 63-101 | L | 23-62  | .371 | 3-21     | .143 | 14-20   | .700 | 14  | 18   | 32   | 32.0 | 14 | 11 | 12 | 4   | 8   | 63  | 63.0 |
| vs Arkansas | 11/09/2024 | 72-67  | W | 27-58  | .466 | 7-24     | .292 | 11-17   | .647 | 9   | 23   | 32   | 32.0 | 16 | 12 | 8  | 1   | 6   | 72  | 67.5 |
| Total       |            | 135    |   | 50-120 | .417 | 10-45    | .222 | 25-37   | .676 | 23  | 41   | 64   | 32.0 | 30 | 23 | 20 | 5   | 14  | 135 | 67.5 |
| Opponents   |            | 168    |   | 64-129 | .496 | 18-51    | .353 | 22-30   | .733 | 29  | 54   | 83   | 41.5 | 37 | 37 | 22 | 9   | 13  | 168 | 84.0 |

# **Baylor Averages**

| Games<br>Played | Points/<br>game | FG Pct | 3FG<br>Pct | FT Pct | Rebounds/<br>game | Assists/<br>game | Turnovers/<br>game | Assist/Turnover ratio | Steals/<br>game | Blocks/<br>game |
|-----------------|-----------------|--------|------------|--------|-------------------|------------------|--------------------|-----------------------|-----------------|-----------------|
| 2               | 67.5            | 41.7   | 22.2       | 67.6   | 32.0              | 11.5             | 10.0               | 1.2                   | 7.0             | 2.5             |



# 2024-25 CATEGORY LEADERS



# 2024-25 Baylor Men's Basketball Category Leaders All games

Page 1/3 as of Nov 10, 2024

**Points** 

| ## | Player           | G | Pts | Pts/G |
|----|------------------|---|-----|-------|
| 15 | Omier, Norchad   | 2 | 30  | 15.0  |
| 3  | Roach, Jeremy    | 2 | 22  | 11.0  |
| 2  | Nunn, Jayden     | 2 | 22  | 11.0  |
| 1  | Wright, Robert   | 2 | 22  | 11.0  |
| 7  | Edgecombe, V.J.  | 2 | 15  | 7.5   |
| 17 | Ojianwuna, Josh  | 2 | 14  | 7.0   |
| 32 | Celestine, Jalen | 2 | 9   | 4.5   |
| 5  | Asemota, Jason   | 2 | 1   | 0.5   |

Field Goal Percentage

| ## | Player           | FG | Att | Pct   |
|----|------------------|----|-----|-------|
| 17 | Ojianwuna, Josh  | 5  | 5   | 1.000 |
| 15 | Omier, Norchad   | 12 | 22  | .545  |
| 1  | Wright, Robert   | 9  | 18  | .500  |
| 2  | Nunn, Jayden     | 9  | 21  | .429  |
| 3  | Roach, Jeremy    | 7  | 19  | .368  |
| 32 | Celestine, Jalen | 3  | 11  | .273  |
| 7  | Edgecombe, V.J.  | 5  | 23  | .217  |

3-Point FG Percentage

| ## | Player           | 3FG | Att | Pct  |
|----|------------------|-----|-----|------|
| 2  | Nunn, Jayden     | 4   | 12  | .333 |
| 32 | Celestine, Jalen | 3   | 10  | .300 |
| 3  | Roach, Jeremy    | 2   | 8   | .250 |
| 7  | Edgecombe, V.J.  | 1   | 10  | .100 |

**Scoring Average** 

|    | 9                |   |     |       |
|----|------------------|---|-----|-------|
| ## | Player           | G | Pts | Pts/G |
| 15 | Omier, Norchad   | 2 | 30  | 15.0  |
| 3  | Roach, Jeremy    | 2 | 22  | 11.0  |
| 2  | Nunn, Jayden     | 2 | 22  | 11.0  |
| 1  | Wright, Robert   | 2 | 22  | 11.0  |
| 7  | Edgecombe, V.J.  | 2 | 15  | 7.5   |
| 17 | Ojianwuna, Josh  | 2 | 14  | 7.0   |
| 32 | Celestine, Jalen | 2 | 9   | 4.5   |
| 5  | Asemota, Jason   | 2 | 1   | 0.5   |

**Field Goal Attempts** 

| ## | Player          | G | Att | Att/G |
|----|-----------------|---|-----|-------|
| 7  | Edgecombe, V.J. | 2 | 23  | 11.5  |
| 15 | Omier, Norchad  | 2 | 22  | 11.0  |
| 2  | Nunn, Jayden    | 2 | 21  | 10.5  |
| 3  | Roach, Jeremy   | 2 | 19  | 9.5   |
| 1  | Wright, Robert  | 2 | 18  | 9.0   |

#### **Field Goals Made**

| ## | Player          | G | Made | Made/G |
|----|-----------------|---|------|--------|
| 15 | Omier, Norchad  | 2 | 12   | 6.0    |
| 2  | Nunn, Jayden    | 2 | 9    | 4.5    |
| 1  | Wright, Robert  | 2 | 9    | 4.5    |
| 3  | Roach, Jeremy   | 2 | 7    | 3.5    |
| 7  | Edgecombe, V.J. | 2 | 5    | 2.5    |

**3-Point FG Attempts** 

| ## | Player           | G | Att | Att/G |
|----|------------------|---|-----|-------|
| 2  | Nunn, Jayden     | 2 | 12  | 6.0   |
| 7  | Edgecombe, V.J.  | 2 | 10  | 5.0   |
| 32 | Celestine, Jalen | 2 | 10  | 5.0   |
| 3  | Roach, Jeremy    | 2 | 8   | 4.0   |
| 15 | Omier, Norchad   | 2 | 3   | 1.5   |

#### 3-Point FG Made

| 3-1 Office 1 of Made |                  |   |      |        |  |  |
|----------------------|------------------|---|------|--------|--|--|
| ##                   | Player           | G | Made | Made/G |  |  |
| 2                    | Nunn, Jayden     | 2 | 4    | 2.0    |  |  |
| 32                   | Celestine, Jalen | 2 | 3    | 1.5    |  |  |
| 3                    | Roach, Jeremy    | 2 | 2    | 1.0    |  |  |
| 7                    | Edgecombe, V.J.  | 2 | 1    | 0.5    |  |  |

# THE LAST TIME ...

| THE LACT TIME A DAVIOR TEAM   |   | THELACT                           |
|---|---|-----------------------------------|
| THE LAST TIME A BAYLOR TEAM Shot 65 pct from floor  | 67 2 (41-61) vs. MVSII (12/22/23)             | THE LAST                          |
| Shot 60 pct from floor  |   | Recorded a Tri                    |
| Shot less than 30 pct from floor  |   | Recorded a Do                     |
| Shot 65 pct from 3FG  |   | Scored 40 Poin                    |
| Shot 60 pct from 3FG  |   | Scored 30 Poil                    |
| Shot less than 10 pct from 3FG  |   | Scored 20 Poil                    |
| Made 15 3-point field goals   |   | Scored 20 Poin                    |
| Failed to make a 3FG  |   | Scored 30 Poin                    |
| Shot 95 pct from FT line  |   | Scored 25 Poil Scored 20 Poil     |
| Shot 90 pct from FT lineShot less than 40 pct from FT line                                  |   | Made 5+ 3-poi                     |
| Had 60 Rebounds   |   | Made 6+ 3-poi                     |
| Had 55 Rebounds   |   | Made 5+ 3-po                      |
| Had 50 Rebounds   |   | Made 7+ 3-poi                     |
| Had 25 Offensive ReboundsHad 20 Offensive Rebounds  |   | Had 20 Rebour<br>Had 15 Rebour    |
| Had 40 Defensive Rebounds   |   | Had 8+ Offens                     |
| Had 30 Assists  |   | Had 9+ Offens                     |
| Had 25 Assists  | 27 vs. MVSU (12/22/23)                        | Had 12 Rebour                     |
| Had 25 Turnovers  |   | Had 10 Rebour<br>Had 13+ Assis    |
| Had 20 TurnoversHad fewer than 7 Turnovers  |   | Had 12+ Assis                     |
| Had fewer than 6 Turnovers  |   | Had 11+ Assis                     |
| Had fewer than 4 Turnovers  |   | Had 10+ Assis                     |
| Had O Live-Ball Turnovers   |   | Had 6 Blocked                     |
| Had 17 Steals   |   | Had 7 Blocked<br>Had 6 Steals     |
| Had 15 StealsHad 12 Blocked Shots   |   | Had 7 Steals                      |
| Had 10 Blocked Shots  | •   | Played 40+ Min                    |
| Had no Blocked Shots  |   | Played 45+ M                      |
| Had two 20-point scorers RayJ Dennis (  |   | Made a Game-<br>Made a Game-      |
| Had two 25-point scorers Jo Lual-Acuil Jr. (31), Mar  |   | Made a Game-                      |
| Had seven double-figure scorersHad six double-figure scorers                                |   | Made a Game-                      |
| Had all five starters score in double figures   |   | THE LAST                          |
| Had all five starters score 15+ points  | vs. Central Arkansas (11/10/17)               | Scored 100 Po                     |
| Had three reserves score in double figures  |   | Scored 90 Poir                    |
| Had no players score in double figuresHad no starters score in double figures               |   | Scored Fewer                      |
| Had four players score 15+ points   |   | Scored Fewer Scored Fewer         |
| Had five players score 15+ points   |   | Shot 65 pct fro                   |
| Had four players score 18+ points   |   | Shot 60 pct fro                   |
| Had four players with 5+ assists  |   | Shot less than                    |
| Had two double-figure reboundersJalen Bridges   |   | Shot 55 pct fro<br>Shot less than |
| Scored 50-plus points in first half   |   | Made 15 3-poi                     |
| Scored 50-plus points in first half on road   |   | Shot 95 pct fro                   |
| Scored 50-plus points in second half<br>Scored 50-plus points in both halves                |   | Shot less than                    |
| Scored 60-plus points in first half   |   | Had 50 Rebour<br>Had fewer tha    |
| Scored 60-plus points in second half  |   | Had 20 Offens                     |
| Scored fewer than 20 points in 1st half   |   | Had 25 Assists                    |
| Scored fewer than 20 points in 2nd half   |   | Had 25 Turnov                     |
| Never trailed in a game   |   | Had fewer tha                     |
| Overcame a 20-point deficit to winvs.   |   | Had 13 Steals<br>Had 0 Steals     |
| Overcame a 15-pt deficit with less than 10 min left to win                                  |   | Had 12+ Block                     |
| Overcame a 15-point deficit to winvs. I   |   | Had 10+ Block                     |
| Overcame a 15-point halftime deficit to winvs.  Overcame a 10-point halftime deficit to win |   | Had no Blocke                     |
| Overcame a 10-point 2nd half deficit to win at home   |   | Had two 20-po<br>Had three 20-po  |
| Overcame a 10-point 2nd half deficit to win on the road                                     |   | Had five doubl                    |
| Won an OT game  |   | Had four 15+                      |
| Lost an OT game   |   | Had no double                     |
| Won a 20T game  |   | Had two doubl                     |
| Won a 30T game  |   | Scored 50-plus<br>Scored 50-plus  |
| Lost a 30T game   |   | Scored 20 poir                    |
| Won a 40T game  |   | Scored 20 poir                    |
| Won a 50T game THE LAST TIME AN OPPOSING PLAYER   | 116-110 at Texas A&M (1/23/08)                | Scored 20 poir<br>Failed to make  |
| Scored 35 Points  | Brandon Clarke (36) vs. Gonzaga (3/23/19)     |                                   |
| Scored 30 Points  |   |                                   |
| Had 20 Rebounds Jamahl I  |   |                                   |
| Had 10 Assists  |   |                                   |
| Had 10 AssistsHad 8 Turnovers   | · -   |                                   |
| Had 7 Turnovers   |   |                                   |
| Had 8 Blocked Shots   | Sagaba Konate (9) vs. West Virginia (2/20/18) |                                   |
| Had 7 Blocked Shots   |   |                                   |
| Had 5 Steals  |   |                                   |

 Had 5 Steals
 J'Wan Roberts (6) vs. Houston (2/24/24)

 Had 6 Steals
 J'Wan Roberts (6) vs. Houston (2/24/24)

|  |  | BAYLOR |  |
|--|--|--------|--|
|  |  |        |  |
|  |  |        |  |

| THE CAST THE A DATEON FLATEN                       | liii   |
|--|--|
| Recorded a Triple-Double (Pts/Reb/Ast)             | Kenny Chery (20/10/12) vs. Kansas State (2/15/14)                    |
| Recorded a Triple-Double (Pts/Reb/Blk)             | Ekpe Udoh (18/17/10) vs. Morgan State (1/6/10)                       |
| Recorded a Double-Double Before Halftime           | King McClure (12p/10r) vs. George Mason (11/24/18)                   |
| Scored 40 Points                                   | Makai Mason (40) vs. TCU (2/2/19)                                    |
| Scored 30 Points                                   | Jalen Bridges (32) vs. Texas (3/4/24)                                |
| Scored 30 Points in a Road Game                    | Keyonte George (32) at WVU (1/11/23)                                 |
| Scored 20 Points in a 1st Half                     | King McClure (20) at Oklahoma State (1/14/19)                        |
| Scored 20 Points in a 2nd Half                     | RayJ Dennis (22) vs. Florida (11/24/23)                              |
|  | Nuni Omot (30) at Kansas State (3/3/18)                              |
| Scored 25 Points off the Bench                     | Terry Maston (26) vs. Mississippi State (3/18/18)                    |
|  | Langston Love (24) at UCF (1/31/24)                                  |
| Made 5+ 3-pointers in a 1st Half                   | Jalen Bridges (5-5) vs. Texas (3/4/24)                               |
| Made 6+ 3-pointers in a 1st Half                   | King McClure (6-7) 1st half at Oklahoma State (1/14/19)              |
|  | Langston Love (5-6) vs. Nicholls (11/28/23)                          |
| Made 7+ 3-pointers in a 2nd Half                   | MaCio Teague (7-8) vs. Texas Tech (3/7/21)                           |
| Had 20 Rebounds                                    | Jo Lual-Acuil Jr. (20) vs. Savannah State (12/17/17)                 |
|  | Mark Vital (15) vs. Oklahoma State (3/12/21)                         |
|  | Mark Vital (8) vs. Gonzaga (4/5/21)                                  |
|  | Mark Vital (9) at Arizona (12/15/18)                                 |
|  | Johnathan Motley (14 in 2nd half) vs. Texas (1/17/17)                |
| Had 10 Rebounds in a Half                          | Mark Vital (11 in 2nd half) vs. Oklahoma State (3/12/21)             |
| Had 13+ Assists                                    | Jared Butler (13) at Kansas State (12/19/20)                         |
| Had 12+ Assists                                    | Dale Bonner (12) vs. McNeese (11/23/22)                              |
|  | Dale Bonner (12) vs. McNeese (11/23/22)                              |
| Had 10+ Assists and 0 Turnovers Ada                | am Flagler (11 AST/O TO) vs. Northwestern State (12/28/21)           |
| Had 6 Blocked Shots                                | Freddie Gillespie (6) vs. TCU (2/1/20)                               |
| Had 7 Blocked Shots                                | Jo Lual-Acuil Jr. (7) vs. Oklahoma (2/21/17)                         |
|  | RayJ Dennis (6) vs. John Brown (11/12/23)                            |
|  | Lester Medford (7) vs. Savannah State (11/23/15)                     |
| Played 40+ Minutes. Ja'Kobe Walter (44), RayJ Denr | nis (43), Jalen Bridges (43), Jayden Nunn (43) vs. Houston (2/24/24) |
| Played 45+ Minutes                                 |  |
|  | .James Akinjo (2FG) at Oklahoma State, 66-64 <i>OT</i> (2/21/22)     |
|  | ıdsJayden Nunn vs. ISU, 70-68 (2/3/24)                               |
|  | Lester Medford (3FG) at Texas Tech, 63-60 (1/16/16)                  |
| Made a Game-Winning FT in Final 10 Seconds         | s  |
|  |  |

#### THE LAST TIME A BAYLOR OPPONENT...

| THE LAST TIME A BAYLOR OPPONENT                           |                                    |
|---|------------------------------------|
| Scored 100 Points   | 101 at Gonzaga (11/4/24)           |
| Scored 90 Points  |                                    |
| Scored Fewer than 50 Points at Home                       | 49 at TCU (1/9/21)                 |
| Scored Fewer than 50 Points on the Road                   | 48 vs. MVSU (12/22/23)             |
| Scored Fewer than 40 Points                               |                                    |
| Shot 65 pct from floor                                    | 66.1 (39-59) at Oklahoma (2/26/05) |
| Shot 60 pct from floor                                    |                                    |
| Shot less than 25 pct from floor                          |                                    |
| Shot 55 pct from 3FG                                      |                                    |
| Shot less than 15 pct from 3FG                            |                                    |
| Made 15 3-point field goals                               |                                    |
| Shot 95 pct from FT line (min. 10 FTs)                    |                                    |
| Shot less than 40 pct from FT line                        |                                    |
| Had 50 Rebounds   |                                    |
| Had fewer than 20 Rebounds                                |                                    |
| Had 20 Offensive Rebounds                                 |                                    |
| Had 25 Assists  |                                    |
| Had 25 Turnovers  |                                    |
| Had fewer than 5 Turnovers                                |                                    |
| Had 13 Steals   |                                    |
| Had O Steals  |                                    |
| Had 12+ Blocked Shots                                     |                                    |
| Had 10+ Blocked Shots                                     |                                    |
| Had no Blocked Shots                                      |                                    |
| Had two 20-point scorersHunter Dickinson (                |                                    |
| Had three 20-point scorers Abdel Nader (26), Georges Nian |                                    |
| Had five double-figure scorers                            |                                    |
| Had four 15+ point scorers                                |                                    |
| Had no double-figure scorers                              |                                    |
| Had two double-figure rebounders David McCormack          |                                    |
| Scored 50-plus points in 1st half                         |                                    |
| Scored 50-plus points in 2nd half                         |                                    |
| Scored 20 points or fewer in 1st half at home             |                                    |
| Scored 20 points or fewer in 1st half on road             |                                    |
| Scored 20 points or fewer in 2nd half                     |                                    |
| Failed to make a 3FG                                      |                                    |
|   |                                    |

# 2024-25 TEAM SUPERLATIVES



## 2024-25 Baylor Men's Basketball Team High/Low Analysis All games

Page 1/4 as of Nov 10, 2024

| Baylor - ( | Game | Highs |
|------------|------|-------|
|------------|------|-------|

| Daylor - Game riigiis |      |         |                              |
|-----------------------|------|---------|------------------------------|
| POINTS                | 72   |         | vs Arkansas (N) (11/09/2024) |
|                       | 63   |         | at Gonzaga (11/04/2024)      |
| FIELD GOALS MADE      | 27   |         | vs Arkansas (N) (11/09/2024) |
|                       | 23   |         | at Gonzaga (11/04/2024)      |
| FIELD GOAL ATTEMPTS   | 62   |         | at Gonzaga (11/04/2024)      |
|                       | 58   |         | vs Arkansas (N) (11/09/2024) |
| FIELD GOAL PERCENTAGE | .466 | (27-58) | vs Arkansas (N) (11/09/2024) |
|                       | .371 | (23-62) | at Gonzaga (11/04/2024)      |
| 3 PT FG MADE          | 7    |         | vs Arkansas (N) (11/09/2024) |
|                       | 3    |         | at Gonzaga (11/04/2024)      |
| 3 PT FG ATTEMPTS      | 24   |         | vs Arkansas (N) (11/09/2024) |
|                       | 21   |         | at Gonzaga (11/04/2024)      |
| 3 PT FG PERCENTAGE    | .292 | (7-24)  | vs Arkansas (N) (11/09/2024) |
|                       | .143 | (3-21)  | at Gonzaga (11/04/2024)      |
| FREE THROWS MADE      | 14   |         | at Gonzaga (11/04/2024)      |
|                       | 11   |         | vs Arkansas (N) (11/09/2024) |
| FREE THROW ATTEMPTS   | 20   |         | at Gonzaga (11/04/2024)      |
|                       | 17   |         | vs Arkansas (N) (11/09/2024) |
| FREE THROW PERCENTAGE | .700 | (14-20) | at Gonzaga (11/04/2024)      |
|                       | .647 | (11-17) | vs Arkansas (N) (11/09/2024) |
| REBOUNDS              | 32   |         | vs Arkansas (N) (11/09/2024) |
|                       | 32   |         | at Gonzaga (11/04/2024)      |
| ASSISTS               | 12   |         | vs Arkansas (N) (11/09/2024) |
|                       | 11   |         | at Gonzaga (11/04/2024)      |
| STEALS                | 8    |         | at Gonzaga (11/04/2024)      |
|                       | 6    |         | vs Arkansas (N) (11/09/2024) |
| BLOCKED SHOTS         | 4    |         | at Gonzaga (11/04/2024)      |
|                       | 1    |         | vs Arkansas (N) (11/09/2024) |
| TURNOVERS             | 12   |         | at Gonzaga (11/04/2024)      |
|                       | 8    |         | vs Arkansas (N) (11/09/2024) |
| FOULS                 | 16   |         | vs Arkansas (N) (11/09/2024) |
|                       | 14   |         | at Gonzaga (11/04/2024)      |



# 2024-25 TEAM SUPERLATIVES



# 2024-25 Baylor Men's Basketball Team High/Low Analysis All games

Page 3/4 **as of Nov 10, 2024** 

#### **Baylor - Game Lows**

| Baylor - Game Lows    |      |         |                              |
|-----------------------|------|---------|------------------------------|
| POINTS                | 63   |         | at Gonzaga (11/04/2024)      |
|                       | 72   |         | vs Arkansas (N) (11/09/2024) |
| FIELD GOALS MADE      | 23   |         | at Gonzaga (11/04/2024)      |
|                       | 27   |         | vs Arkansas (N) (11/09/2024) |
| FIELD GOAL ATTEMPTS   | 58   |         | vs Arkansas (N) (11/09/2024) |
|                       | 62   |         | at Gonzaga (11/04/2024)      |
| FIELD GOAL PERCENTAGE | .371 | (23-62) | at Gonzaga (11/04/2024)      |
|                       | .466 | (27-58) | vs Arkansas (N) (11/09/2024) |
| 3 PT FG MADE          | 3    |         | at Gonzaga (11/04/2024)      |
|                       | 7    |         | vs Arkansas (N) (11/09/2024) |
| 3 PT FG ATTEMPTS      | 21   |         | at Gonzaga (11/04/2024)      |
|                       | 24   |         | vs Arkansas (N) (11/09/2024) |
| 3 PT FG PERCENTAGE    | .143 | (3-21)  | at Gonzaga (11/04/2024)      |
|                       | .292 | (7-24)  | vs Arkansas (N) (11/09/2024) |
| FREE THROWS MADE      | 11   |         | vs Arkansas (N) (11/09/2024) |
|                       | 14   |         | at Gonzaga (11/04/2024)      |
| FREE THROW ATTEMPTS   | 17   |         | vs Arkansas (N) (11/09/2024) |
|                       | 20   |         | at Gonzaga (11/04/2024)      |
| FREE THROW PERCENTAGE | .647 | (11-17) | vs Arkansas (N) (11/09/2024) |
|                       | .700 | (14-20) | at Gonzaga (11/04/2024)      |
| REBOUNDS              | 32   |         | vs Arkansas (N) (11/09/2024) |
|                       | 32   |         | at Gonzaga (11/04/2024)      |
| ASSISTS               | 11   |         | at Gonzaga (11/04/2024)      |
|                       | 12   |         | vs Arkansas (N) (11/09/2024) |
| STEALS                | 6    |         | vs Arkansas (N) (11/09/2024) |
|                       | 8    |         | at Gonzaga (11/04/2024)      |
| BLOCKED SHOTS         | 1    |         | vs Arkansas (N) (11/09/2024) |
|                       | 4    |         | at Gonzaga (11/04/2024)      |
| TURNOVERS             | 8    |         | vs Arkansas (N) (11/09/2024) |
|                       | 12   |         | at Gonzaga (11/04/2024)      |
| FOULS                 | 14   |         | at Gonzaga (11/04/2024)      |
|                       | 16   |         | vs Arkansas (N) (11/09/2024) |

# 2024-25 OPPONENT SUPERLATIVES



# 2024-25 Baylor Men's Basketball Team High/Low Analysis All games

Page 2/4 as of Nov 10, 2024

**Opponent - Game Highs** 

| Opponent - Game Highs |      |         |                              |
|-----------------------|------|---------|------------------------------|
| POINTS                | 101  |         | at Gonzaga (11/04/2024)      |
|                       | 67   |         | vs Arkansas (N) (11/09/2024) |
| FIELD GOALS MADE      | 40   |         | at Gonzaga (11/04/2024)      |
|                       | 24   |         | vs Arkansas (N) (11/09/2024) |
| FIELD GOAL ATTEMPTS   | 71   |         | at Gonzaga (11/04/2024)      |
|                       | 58   |         | vs Arkansas (N) (11/09/2024) |
| FIELD GOAL PERCENTAGE | .563 | (40-71) | at Gonzaga (11/04/2024)      |
|                       | .414 | (24-58) | vs Arkansas (N) (11/09/2024) |
| 3 PT FG MADE          | 13   |         | at Gonzaga (11/04/2024)      |
|                       | 5    |         | vs Arkansas (N) (11/09/2024) |
| 3 PT FG ATTEMPTS      | 31   |         | at Gonzaga (11/04/2024)      |
|                       | 20   |         | vs Arkansas (N) (11/09/2024) |
| 3 PT FG PERCENTAGE    | .419 | (13-31) | at Gonzaga (11/04/2024)      |
|                       | .250 | (5-20)  | vs Arkansas (N) (11/09/2024) |
| FREE THROWS MADE      | 14   |         | vs Arkansas (N) (11/09/2024) |
|                       | 8    |         | at Gonzaga (11/04/2024)      |
| FREE THROW ATTEMPTS   | 17   |         | vs Arkansas (N) (11/09/2024) |
|                       | 13   |         | at Gonzaga (11/04/2024)      |
| FREE THROW PERCENTAGE | .824 | (14-17) | vs Arkansas (N) (11/09/2024) |
|                       | .615 | (8-13)  | at Gonzaga (11/04/2024)      |
| REBOUNDS              | 46   |         | at Gonzaga (11/04/2024)      |
|                       | 37   |         | vs Arkansas (N) (11/09/2024) |
| ASSISTS               | 24   |         | at Gonzaga (11/04/2024)      |
|                       | 13   |         | vs Arkansas (N) (11/09/2024) |
| STEALS                | 8    |         | at Gonzaga (11/04/2024)      |
|                       | 5    |         | vs Arkansas (N) (11/09/2024) |
| BLOCKED SHOTS         | 6    |         | vs Arkansas (N) (11/09/2024) |
|                       | 3    |         | at Gonzaga (11/04/2024)      |
| TURNOVERS             | 11   |         | vs Arkansas (N) (11/09/2024) |
|                       | 11   |         | at Gonzaga (11/04/2024)      |
| FOULS                 | 19   |         | vs Arkansas (N) (11/09/2024) |
|                       | 18   |         | at Gonzaga (11/04/2024)      |

# 2024-25 OPPONENT SUPERLATIVES



# 2024-25 Baylor Men's Basketball Team High/Low Analysis All games

Page 4/4 as of Nov 10, 2024

**Opponent - Game Lows** 

| Opponent - dame Lows  |      |         |                              |
|-----------------------|------|---------|------------------------------|
| POINTS                | 67   |         | vs Arkansas (N) (11/09/2024) |
|                       | 101  |         | at Gonzaga (11/04/2024)      |
| FIELD GOALS MADE      | 24   |         | vs Arkansas (N) (11/09/2024) |
|                       | 40   |         | at Gonzaga (11/04/2024)      |
| FIELD GOAL ATTEMPTS   | 58   |         | vs Arkansas (N) (11/09/2024) |
|                       | 71   |         | at Gonzaga (11/04/2024)      |
| FIELD GOAL PERCENTAGE | .414 | (24-58) | vs Arkansas (N) (11/09/2024) |
|                       | .563 | (40-71) | at Gonzaga (11/04/2024)      |
| 3 PT FG MADE          | 5    |         | vs Arkansas (N) (11/09/2024) |
|                       | 13   |         | at Gonzaga (11/04/2024)      |
| 3 PT FG ATTEMPTS      | 20   |         | vs Arkansas (N) (11/09/2024) |
|                       | 31   |         | at Gonzaga (11/04/2024)      |
| 3 PT FG PERCENTAGE    | .250 | (5-20)  | vs Arkansas (N) (11/09/2024) |
|                       | .419 | (13-31) | at Gonzaga (11/04/2024)      |
| FREE THROWS MADE      | 8    |         | at Gonzaga (11/04/2024)      |
|                       | 14   |         | vs Arkansas (N) (11/09/2024) |
| FREE THROW ATTEMPTS   | 13   |         | at Gonzaga (11/04/2024)      |
|                       | 17   |         | vs Arkansas (N) (11/09/2024) |
| FREE THROW PERCENTAGE | .615 | (8-13)  | at Gonzaga (11/04/2024)      |
|                       | .824 | (14-17) | vs Arkansas (N) (11/09/2024) |
| REBOUNDS              | 37   |         | vs Arkansas (N) (11/09/2024) |
|                       | 46   |         | at Gonzaga (11/04/2024)      |
| ASSISTS               | 13   |         | vs Arkansas (N) (11/09/2024) |
|                       | 24   |         | at Gonzaga (11/04/2024)      |
| STEALS                | 5    |         | vs Arkansas (N) (11/09/2024) |
|                       | 8    |         | at Gonzaga (11/04/2024)      |
| BLOCKED SHOTS         | 3    |         | at Gonzaga (11/04/2024)      |
|                       | 6    |         | vs Arkansas (N) (11/09/2024) |
| TURNOVERS             | 11   |         | vs Arkansas (N) (11/09/2024) |
|                       | 11   |         | at Gonzaga (11/04/2024)      |
| FOULS                 | 18   |         | at Gonzaga (11/04/2024)      |
|                       | 19   |         | vs Arkansas (N) (11/09/2024) |
|                       |      |         |                              |



# **2024-25 BAYLOR INDIVIDUAL SUPERLATIVES**



#### 2024-25 Baylor Men's Basketball Player Highs Analysis All games

Page 1/2 as of Nov 10, 2024

**Baylor - Individual Game Highs** 

| Baylor - Individual Game Highs     |       |        |   |
|------------------------------------|-------|--------|---|
| POINTS                             | 16    |        | Jayden Nunn vs Arkansas (N) (11/09/2024)    |
|                                    | 15    |        | Norchad Omier vs Arkansas (N) (11/09/2024)  |
|                                    | 15    |        | Norchad Omier at Gonzaga (11/04/2024)       |
|                                    | 13    |        | Jeremy Roach vs Arkansas (N) (11/09/2024)   |
|                                    | 12    |        | Robert Wright at Gonzaga (11/04/2024)       |
| FIELD GOALS MADE                   | 7     |        | Norchad Omier vs Arkansas (N) (11/09/2024)  |
|                                    | 6     |        | Jayden Nunn vs Arkansas (N) (11/09/2024)    |
|                                    | 6     |        | Robert Wright at Gonzaga (11/04/2024)       |
| FIELD GOAL ATTEMPTS                | 14    |        | Robert Wright at Gonzaga (11/04/2024)       |
|                                    | 13    |        | Jayden Nunn vs Arkansas (N) (11/09/2024)    |
| FIELD GOAL PERCENTAGE (min 5 made) | .700  | (7-10) | Norchad Omier vs Arkansas (N) (11/09/2024)  |
|                                    | .500  | (5-10) | Jeremy Roach vs Arkansas (N) (11/09/2024)   |
| 3 PT FG MADE                       | 4     |        | Jayden Nunn vs Arkansas (N) (11/09/2024)    |
|                                    | 2     |        | Jalen Celestine at Gonzaga (11/04/2024)     |
| 3 PT FG ATTEMPTS                   | 7     |        | Jayden Nunn vs Arkansas (N) (11/09/2024)    |
|                                    | 7     |        | V.J. Edgecombe vs Arkansas (N) (11/09/2024) |
| 3 PT FG PERCENTAGE (min 2 made)    | .571  | (4-7)  | Jayden Nunn vs Arkansas (N) (11/09/2024)    |
|                                    | .400  | (2-5)  | Jalen Celestine at Gonzaga (11/04/2024)     |
| FREE THROWS MADE                   | 5     |        | Norchad Omier at Gonzaga (11/04/2024)       |
|                                    | 4     |        | V.J. Edgecombe vs Arkansas (N) (11/09/2024) |
|                                    | 4     |        | Robert Wright vs Arkansas (N) (11/09/2024)  |
|                                    | 4     |        | Jeremy Roach at Gonzaga (11/04/2024)        |
|                                    | 4     |        | Josh Ojianwuna at Gonzaga (11/04/2024)      |
| FREE THROW ATTEMPTS                | 7     |        | Norchad Omier at Gonzaga (11/04/2024)       |
|                                    | 7     |        | Josh Ojianwuna at Gonzaga (11/04/2024)      |
| FREE THROW PERCENTAGE (min 3 made) | 1.000 | (4-4)  | Jeremy Roach at Gonzaga (11/04/2024)        |
|                                    | .800  | (4-5)  | Robert Wright vs Arkansas (N) (11/09/2024)  |
| REBOUNDS                           | 12    |        | Norchad Omier vs Arkansas (N) (11/09/2024)  |
|                                    | 9     |        | Norchad Omier at Gonzaga (11/04/2024)       |
| ASSISTS                            | 6     |        | Robert Wright at Gonzaga (11/04/2024)       |
|                                    | 5     |        | V.J. Edgecombe vs Arkansas (N) (11/09/2024) |
| STEALS                             | 3     |        | Jayden Nunn vs Arkansas (N) (11/09/2024)    |
|                                    | 3     |        | Josh Ojianwuna at Gonzaga (11/04/2024)      |
| BLOCKED SHOTS                      | 2     |        | V.J. Edgecombe at Gonzaga (11/04/2024)      |
|                                    | 1     |        | V.J. Edgecombe vs Arkansas (N) (11/09/2024) |
|                                    | 1     |        | Norchad Omier at Gonzaga (11/04/2024)       |
|                                    | 1     |        | Jeremy Roach at Gonzaga (11/04/2024)        |
| TURNOVERS                          | 3     |        | Norchad Omier at Gonzaga (11/04/2024)       |
|                                    | 3     |        | V.J. Edgecombe at Gonzaga (11/04/2024)      |
| FOULS                              | 4     |        | Norchad Omier vs Arkansas (N) (11/09/2024)  |
|                                    | 4     |        | Jalen Celestine at Gonzaga (11/04/2024)     |

# 2024-25 BAYLOR OPPONENT INDIVIDUAL SUPERLATIVES



# 2024-25 Baylor Men's Basketball Player Highs Analysis All games

Page 2/2 as of Nov 10, 2024

| Opponent - Individual Game Highs        |   |         |   |
|---|---|---------|---|
| POINTS                                  | 24  |         | Adou Thiero vs Arkansas (N) (11/09/2024)  |
|   | 17  |         | Boogie Fland vs Arkansas (N) (11/09/2024)   |
|   | 17  |         | Nolan Hickman at Gonzaga (11/04/2024)   |
|   | 15  |         | Graham Ike at Gonzaga (11/04/2024)  |
|   | 14  |         | Braden Huff at Gonzaga (11/04/2024)   |
| FIELD GOALS MADE                        | 10  |         | Adou Thiero vs Arkansas (N) (11/09/2024)  |
|   | 7   |         | Nolan Hickman at Gonzaga (11/04/2024)   |
|   | 7   |         | Braden Huff at Gonzaga (11/04/2024)   |
| FIELD GOAL ATTEMPTS                     | 15  |         | Adou Thiero vs Arkansas (N) (11/09/2024)  |
| THE COAL ATTEM TO                       | 13  |         | Boogie Fland vs Arkansas (N) (11/09/2024)   |
| FIELD GOAL PERCENTAGE (min 5 made)      | .667  | (10-15) | Adou Thiero vs Arkansas (N) (11/09/2024)  |
| TILLD GOAL I ERCERTAGE (IIIII 3 IIIdde) | .636  | (7-11)  | Nolan Hickman at Gonzaga (11/04/2024)   |
|   | .636  | (7-11)  | Braden Huff at Gonzaga (11/04/2024)   |
| 3 PT FG MADE                            |   | (/-11)  |   |
| 3 PT FG MADE                            | 4   |         | Khalif Battle at Gonzaga (11/04/2024)   |
|   | 3   |         | Boogie Fland vs Arkansas (N) (11/09/2024)   |
|   | 3   |         | Nolan Hickman at Gonzaga (11/04/2024)   |
|   | 3   |         | Dusty Stromer at Gonzaga (11/04/2024)   |
| 3 PT FG ATTEMPTS                        | 8   |         | Khalif Battle at Gonzaga (11/04/2024)   |
|   | 6   |         | Nolan Hickman at Gonzaga (11/04/2024)   |
| 3 PT FG PERCENTAGE (min 2 made)         | .600  | (3-5)   | Boogie Fland vs Arkansas (N) (11/09/2024)   |
|   | .600  | (3-5)   | Dusty Stromer at Gonzaga (11/04/2024)   |
| FREE THROWS MADE                        | 4   |         | Johnell Davis vs Arkansas (N) (11/09/2024)  |
|   | 4   |         | Boogie Fland vs Arkansas (N) (11/09/2024)   |
| FREE THROW ATTEMPTS                     | 6   |         | Graham Ike at Gonzaga (11/04/2024)  |
|   | 5   |         | Ben Gregg at Gonzaga (11/04/2024)   |
| FREE THROW PERCENTAGE (min 3 made)      | 1.000   | (4-4)   | Johnell Davis vs Arkansas (N) (11/09/2024)  |
|   | 1.000   | (4-4)   | Boogie Fland vs Arkansas (N) (11/09/2024)   |
| REBOUNDS                                | 8   |         | Graham Ike at Gonzaga (11/04/2024)  |
|   | 8   |         | Michael Ajayi at Gonzaga (11/04/2024)   |
| ASSISTS                                 | 11  |         | Ryan Nembhard at Gonzaga (11/04/2024)   |
|   | 7   |         | Boogie Fland vs Arkansas (N) (11/09/2024)   |
| STEALS                                  | 2   |         | Nolan Hickman at Gonzaga (11/04/2024)   |
|   | 1   |         | Trevon Brazile vs Arkansas (N) (11/09/2024)   |
|   | 1   |         | Adou Thiero vs Arkansas (N) (11/09/2024)  |
|   | _   |         |   |
|   | 1   |         | D.J. Wagner vs Arkansas (N) (11/09/2024)  |
|   | 1   |         | D.J. Wagner vs Arkansas (N) (11/09/2024) Zvonimir Ivisic vs Arkansas (N) (11/09/2024)   |
|   | - 1   |         | Zvonimir Ivisic vs Arkansas (N) (11/09/2024)  |
|   | 1   |         | Zvonimir Ivisic vs Arkansas (N) (11/09/2024)<br>Boogie Fland vs Arkansas (N) (11/09/2024)   |
|   | 1 1   |         | Zvonimir Ivisic vs Arkansas (N) (11/09/2024)<br>Boogie Fland vs Arkansas (N) (11/09/2024)<br>Khalif Battle at Gonzaga (11/04/2024)  |
|   | 1<br>1<br>1<br>1  |         | Zvonimir Ivisic vs Arkansas (N) (11/09/2024)<br>Boogie Fland vs Arkansas (N) (11/09/2024)<br>Khalif Battle at Gonzaga (11/04/2024)<br>Graham Ike at Gonzaga (11/04/2024)  |
|   | 1<br>1<br>1   |         | Zvonimir Ivisic vs Arkansas (N) (11/09/2024)<br>Boogie Fland vs Arkansas (N) (11/09/2024)<br>Khalif Battle at Gonzaga (11/04/2024)<br>Graham Ike at Gonzaga (11/04/2024)<br>Ben Gregg at Gonzaga (11/04/2024)   |
|   | 1<br>1<br>1<br>1<br>1<br>1  |         | Zvonimir Ivisic vs Arkansas (N) (11/09/2024) Boogie Fland vs Arkansas (N) (11/09/2024) Khalif Battle at Gonzaga (11/04/2024) Graham Ike at Gonzaga (11/04/2024) Ben Gregg at Gonzaga (11/04/2024) Joe Few at Gonzaga (11/04/2024)   |
|   | 1<br>1<br>1<br>1<br>1<br>1  |         | Zvonimir Ivisic vs Arkansas (N) (11/09/2024) Boogie Fland vs Arkansas (N) (11/09/2024) Khalif Battle at Gonzaga (11/04/2024) Graham Ike at Gonzaga (11/04/2024) Ben Gregg at Gonzaga (11/04/2024) Joe Few at Gonzaga (11/04/2024) Ryan Nembhard at Gonzaga (11/04/2024)   |
| BLOCKED SHOTS                           | 1<br>1<br>1<br>1<br>1<br>1<br>1   |         | Zvonimir Ivisic vs Arkansas (N) (11/09/2024) Boogie Fland vs Arkansas (N) (11/09/2024) Khalif Battle at Gonzaga (11/04/2024) Graham Ike at Gonzaga (11/04/2024) Ben Gregg at Gonzaga (11/04/2024) Joe Few at Gonzaga (11/04/2024) Ryan Nembhard at Gonzaga (11/04/2024) Dusty Stromer at Gonzaga (11/04/2024)   |
| BLOCKED SHOTS                           | 1<br>1<br>1<br>1<br>1<br>1<br>1<br>1<br>2   |         | Zvonimir Ivisic vs Arkansas (N) (11/09/2024) Boogie Fland vs Arkansas (N) (11/09/2024) Khalif Battle at Gonzaga (11/04/2024) Graham Ike at Gonzaga (11/04/2024) Ben Gregg at Gonzaga (11/04/2024) Joe Few at Gonzaga (11/04/2024) Ryan Nembhard at Gonzaga (11/04/2024) Dusty Stromer at Gonzaga (11/04/2024) Adou Thiero vs Arkansas (N) (11/09/2024)  |
| BLOCKED SHOTS                           | 1<br>1<br>1<br>1<br>1<br>1<br>1<br>2<br>1   |         | Zvonimir Ivisic vs Arkansas (N) (11/09/2024) Boogie Fland vs Arkansas (N) (11/09/2024) Khalif Battle at Gonzaga (11/04/2024) Graham Ike at Gonzaga (11/04/2024) Ben Gregg at Gonzaga (11/04/2024) Joe Few at Gonzaga (11/04/2024) Ryan Nembhard at Gonzaga (11/04/2024) Dusty Stromer at Gonzaga (11/04/2024) Adou Thiero vs Arkansas (N) (11/09/2024) Trevon Brazile vs Arkansas (N) (11/09/2024)  |
| BLOCKED SHOTS                           | 1<br>1<br>1<br>1<br>1<br>1<br>1<br>1<br>2<br>1  |         | Zvonimir Ivisic vs Arkansas (N) (11/09/2024) Boogie Fland vs Arkansas (N) (11/09/2024) Khalif Battle at Gonzaga (11/04/2024) Graham Ike at Gonzaga (11/04/2024) Ben Gregg at Gonzaga (11/04/2024) Joe Few at Gonzaga (11/04/2024) Ryan Nembhard at Gonzaga (11/04/2024) Dusty Stromer at Gonzaga (11/04/2024) Adou Thiero vs Arkansas (N) (11/09/2024) Trevon Brazile vs Arkansas (N) (11/09/2024) D.J. Wagner vs Arkansas (N) (11/09/2024)   |
| BLOCKED SHOTS                           | 1<br>1<br>1<br>1<br>1<br>1<br>1<br>2<br>1<br>1  |         | Zvonimir Ivisic vs Arkansas (N) (11/09/2024) Boogie Fland vs Arkansas (N) (11/09/2024) Khalif Battle at Gonzaga (11/04/2024) Graham Ike at Gonzaga (11/04/2024) Ben Gregg at Gonzaga (11/04/2024) Joe Few at Gonzaga (11/04/2024) Ryan Nembhard at Gonzaga (11/04/2024) Dusty Stromer at Gonzaga (11/04/2024) Adou Thiero vs Arkansas (N) (11/09/2024) Trevon Brazile vs Arkansas (N) (11/09/2024) D.J. Wagner vs Arkansas (N) (11/09/2024) Zvonimir Ivisic vs Arkansas (N) (11/09/2024)  |
| BLOCKED SHOTS                           | 1<br>1<br>1<br>1<br>1<br>1<br>1<br>2<br>1<br>1<br>1<br>1                                    |         | Zvonimir Ivisic vs Arkansas (N) (11/09/2024) Boogie Fland vs Arkansas (N) (11/09/2024) Khalif Battle at Gonzaga (11/04/2024) Graham Ike at Gonzaga (11/04/2024) Ben Gregg at Gonzaga (11/04/2024) Joe Few at Gonzaga (11/04/2024) Ryan Nembhard at Gonzaga (11/04/2024) Dusty Stromer at Gonzaga (11/04/2024) Adou Thiero vs Arkansas (N) (11/09/2024) Trevon Brazile vs Arkansas (N) (11/09/2024) D.J. Wagner vs Arkansas (N) (11/09/2024) Zvonimir Ivisic vs Arkansas (N) (11/09/2024) Billy Richmond III vs Arkansas (N) (11/09/2024)  |
| BLOCKED SHOTS                           | 1<br>1<br>1<br>1<br>1<br>1<br>1<br>2<br>1<br>1<br>1<br>1<br>1                               |         | Zvonimir Ivisic vs Arkansas (N) (11/09/2024) Boogie Fland vs Arkansas (N) (11/09/2024) Khalif Battle at Gonzaga (11/04/2024) Graham Ike at Gonzaga (11/04/2024) Ben Gregg at Gonzaga (11/04/2024) Joe Few at Gonzaga (11/04/2024) Ryan Nembhard at Gonzaga (11/04/2024) Dusty Stromer at Gonzaga (11/04/2024) Adou Thiero vs Arkansas (N) (11/09/2024) Trevon Brazile vs Arkansas (N) (11/09/2024) D.J. Wagner vs Arkansas (N) (11/09/2024) Zvonimir Ivisic vs Arkansas (N) (11/09/2024) Billy Richmond III vs Arkansas (N) (11/09/2024) Khalif Battle at Gonzaga (11/04/2024)  |
| BLOCKED SHOTS                           | 1<br>1<br>1<br>1<br>1<br>1<br>1<br>2<br>1<br>1<br>1<br>1<br>1<br>1                          |         | Zvonimir Ivisic vs Arkansas (N) (11/09/2024) Boogie Fland vs Arkansas (N) (11/09/2024) Khalif Battle at Gonzaga (11/04/2024) Graham Ike at Gonzaga (11/04/2024) Ben Gregg at Gonzaga (11/04/2024) Joe Few at Gonzaga (11/04/2024) Ryan Nembhard at Gonzaga (11/04/2024) Dusty Stromer at Gonzaga (11/04/2024) Adou Thiero vs Arkansas (N) (11/09/2024) Trevon Brazile vs Arkansas (N) (11/09/2024) D.J. Wagner vs Arkansas (N) (11/09/2024) Zvonimir Ivisic vs Arkansas (N) (11/09/2024) Billy Richmond III vs Arkansas (N) (11/09/2024) Khalif Battle at Gonzaga (11/04/2024) Braden Huff at Gonzaga (11/04/2024)  |
|   | 1<br>1<br>1<br>1<br>1<br>1<br>1<br>2<br>1<br>1<br>1<br>1<br>1<br>1                          |         | Zvonimir Ivisic vs Arkansas (N) (11/09/2024) Boogie Fland vs Arkansas (N) (11/09/2024) Khalif Battle at Gonzaga (11/04/2024) Graham Ike at Gonzaga (11/04/2024) Ben Gregg at Gonzaga (11/04/2024) Joe Few at Gonzaga (11/04/2024) Ryan Nembhard at Gonzaga (11/04/2024) Dusty Stromer at Gonzaga (11/04/2024) Adou Thiero vs Arkansas (N) (11/09/2024) Trevon Brazile vs Arkansas (N) (11/09/2024) D.J. Wagner vs Arkansas (N) (11/09/2024) Zvonimir Ivisic vs Arkansas (N) (11/09/2024) Billy Richmond III vs Arkansas (N) (11/09/2024) Khalif Battle at Gonzaga (11/04/2024) Braden Huff at Gonzaga (11/04/2024) Michael Ajayi at Gonzaga (11/04/2024)  |
| BLOCKED SHOTS  TURNOVERS                | 1<br>1<br>1<br>1<br>1<br>1<br>1<br>2<br>1<br>1<br>1<br>1<br>1<br>1<br>1<br>1<br>1<br>4      |         | Zvonimir Ivisic vs Arkansas (N) (11/09/2024) Boogie Fland vs Arkansas (N) (11/09/2024) Khalif Battle at Gonzaga (11/04/2024) Graham Ike at Gonzaga (11/04/2024) Ben Gregg at Gonzaga (11/04/2024) Joe Few at Gonzaga (11/04/2024) Ryan Nembhard at Gonzaga (11/04/2024) Dusty Stromer at Gonzaga (11/04/2024) Adou Thiero vs Arkansas (N) (11/09/2024) Trevon Brazile vs Arkansas (N) (11/09/2024) D.J. Wagner vs Arkansas (N) (11/09/2024) Zvonimir Ivisic vs Arkansas (N) (11/09/2024) Billy Richmond III vs Arkansas (N) (11/09/2024) Khalif Battle at Gonzaga (11/04/2024) Braden Huff at Gonzaga (11/04/2024) Michael Ajayi at Gonzaga (11/04/2024) Dusty Stromer at Gonzaga (11/04/2024)    |
| TURNOVERS                               | 1<br>1<br>1<br>1<br>1<br>1<br>1<br>2<br>1<br>1<br>1<br>1<br>1<br>1<br>1<br>1<br>1<br>4<br>3 |         | Zvonimir Ivisic vs Arkansas (N) (11/09/2024) Boogie Fland vs Arkansas (N) (11/09/2024) Khalif Battle at Gonzaga (11/04/2024) Graham Ike at Gonzaga (11/04/2024) Ben Gregg at Gonzaga (11/04/2024) Joe Few at Gonzaga (11/04/2024) Ryan Nembhard at Gonzaga (11/04/2024) Dusty Stromer at Gonzaga (11/04/2024) Adou Thiero vs Arkansas (N) (11/09/2024) Trevon Brazile vs Arkansas (N) (11/09/2024) D.J. Wagner vs Arkansas (N) (11/09/2024) Zvonimir Ivisic vs Arkansas (N) (11/09/2024) Billy Richmond III vs Arkansas (N) (11/09/2024) Khalif Battle at Gonzaga (11/04/2024) Braden Huff at Gonzaga (11/04/2024) Michael Ajayi at Gonzaga (11/04/2024) D.J. Wagner vs Arkansas (N) (11/09/2024) |
|   | 1<br>1<br>1<br>1<br>1<br>1<br>1<br>2<br>1<br>1<br>1<br>1<br>1<br>1<br>1<br>1<br>1<br>4      |         | Zvonimir Ivisic vs Arkansas (N) (11/09/2024) Boogie Fland vs Arkansas (N) (11/09/2024) Khalif Battle at Gonzaga (11/04/2024) Graham Ike at Gonzaga (11/04/2024) Ben Gregg at Gonzaga (11/04/2024) Joe Few at Gonzaga (11/04/2024) Ryan Nembhard at Gonzaga (11/04/2024) Dusty Stromer at Gonzaga (11/04/2024) Adou Thiero vs Arkansas (N) (11/09/2024) Trevon Brazile vs Arkansas (N) (11/09/2024) D.J. Wagner vs Arkansas (N) (11/09/2024) Zvonimir Ivisic vs Arkansas (N) (11/09/2024) Billy Richmond III vs Arkansas (N) (11/09/2024) Khalif Battle at Gonzaga (11/04/2024) Braden Huff at Gonzaga (11/04/2024) Michael Ajayi at Gonzaga (11/04/2024) Dusty Stromer at Gonzaga (11/04/2024)    |





2024-25 1-1 **BIG 12** 0-0

AP

12th COACHES 14th NET N/A

> Pavilion Nov. 12, 2024 (Waco, Texas / Foster Sam Houston vs. No. 8/8 BAYLOR



Robert Wright

RFB AST FG% 3FG% FT% MIN 4.0 .500 .000 .800 23.4 B12 CAR 11.0 nnn 800 23.4 1.0 4 N 500

> LAST GAME vs. No. 16 ARKANSAS PTS REB AST STL BLK MIN 1 2 0 0

G • 6-1 • 180 • Fr. • Wilmington, Del.

• Freshman point guard from Wilmington, Del.

• First freshman in the Drew Era with 10+ points and 6+ assists in debut at Gonz (11/4)

. Helped Montverde to a 33-0 record and a Chipotle Nationals Title (Formerly GEICO Nationals)

• Gatorade Player of the Year in the Pennsylvania in 2023

• Was named the 2022 and 2023 Class 4A Player of the Year in Pennsylvania

CAREER HIGHS

**PTS REB AST** STL **BLK** 12 1 6



Javden Nunn (JAY-den)

REB 3FG% SEA 11.0 3.0 0.0 .429 .333 .000 30.8 **B12 BUCAR** 10.5 2.6 1.9 453 .429 709 28.8 CAR\* 9.5 2.5 1.7 .431 .401 .719 28.7 Includes VCU (2021-23)

LAST GAME vs. No. 16 ARKANSAS MIN **PTS** REB AST STL BLK 16 2 N n 34:55 G • 6-4 • 190 • Sr. • Flint, Michigan

• Senior guard with 103 career games played with 92-straight starts

 Averaged 11.6 points per game in the 11 games without Langston Love last year, with five games in double figures.

• The only player in program history to sweep Big 12 Player and Newcomer of the Week

• Has appeared in 92-straight games with 92-straight starts

CAREER HIGHS (\*-at VCU)

**PTS REB AST** STL **BLK** 31\* 8\* 5 5 3\*



Preseason Big 12 co-Newcomer of the Year Jeremy Roach PTS AST FG% 3FG% RFB FT% MIN SFA 11.0 1.5 2.5 .368 .250 .750 28.8 **B12 BUCAR** 11.0 1.5 2.5 .368 .250 .750 28.8 CAR\* 11.3 3.1 .437 .353 .786 Includes Duke (2020-24)

LAST GAME vs. No. 16 ARKANSAS PTS AST STL BLK MIN REB 1

G • 6-2 • 180 • 5th • Leesburg, Va. Preseason All-Big 12 Second Team • Fifth-Year transfer point guard from Leesburg, Va., by way of Duke

A two-time team captain at Duke in 2022-23 and 2023-24

• Four-year letterwinner for the Blue Devils, playing 130 career games with 108 starts

Helped Duke to an ACC title (2022), Final Four (2022) and ACC Tournament title (2023)

• One of two former McDonalds All-Americans on this team (Edgecombe)

CAREER HIGHS (\*-at Duke) REB STL PTS **AST BLK** 23\* 5\* 8\* 11\* 2\*



Jason Asemota (AH-suh-moat-uh)

PTS REB AST FG% 3FG% FT% MIN 0.5 0.5 .000 4.2 SEA 0.0 .000 .500 B12 CAR 0.5 0.5 0.0 .000 .000 .500 4.2

> LAST GAME vs. No. 16 ARKANSAS STL REB AST BLK

F • 6-8 • 205 • Fr. • Lynn, Mass.

• Freshman from Lynn, Mass., by way of Hillcrest Prep in Phoenix, Ariz. • Rated as a Five-star prospect by Rivals and 247Sports

• The 6-foot-8 forward was rated as the 29th-best player in the 2024 class by ESPN

• During his junior year, the versatile wing competed on the Overtime Elite circuit with Hillcrest, averaging 15.7 points, 7.5 rebounds, 2.1 assists and 1.2 steals

CAREER HIGHS

**PTS REB** STL **BLK** AST 1 1 0 0 0



**VJ Edgecombe** (EDGE-comb) Preseason Big 12 Freshman of the Year G ● 6-4 ● 190 ● Fr. ● Bimini, Bahamas

PTS RFR RIK FG% 3FG% FT% MIN SEA 7.5 7.5 1.5 .217 .100 32.2 B12 7.5 7.5 32.2 CAR 1.5 .217 .100

> LAST GAME vs. No. 16 ARKANSAS AST STL

• Seventh McDonald's All-American in program history

• Rated as the No. 4 prospect in the 2025 NBA Draft by ESPN entering the season

• Played for the Bahamian National Team in the FIBA Olympic qualifying tournament

• He averaged 16.5 pts, 3.8 assts and 2 steals in four games in quest for the Olympics 2-time Gatorade Player of the Yr. in NY. 1 of 3 former Gatorade Players of the year on

this team (Wright, Roach) **CAREER HIGHS** 

**PTS REB** STL **BLK AST** 11 8 5 2



Kaleb Jackson

PTS REB AST FG% 3FG% FT% MIN SEA **B12** CAR

> LAST GAME N/A PTS REB BLK MIN AST STL

 $G \bullet 6-2 \bullet 174 \bullet Fr. \bullet Lake Forest, III.$ 

• Freshman walk-on from Lake Forest, III.

• Averaged 18.0 points, 4.0 rebounds and 3.0 assists at Carmel Catholic in 2023-24

• Named All-State Honorable Mention in 2024, 2-time all-area & all-conference selection led his conference in scoring as a senior

• Helped the Carmel Corsairs to a 123-12 record en route to a 3A Regional Champion ship in 2022 CAREER HIGHS

**PTS REB AST** STL **BLK** 

Langston Love 2024 All-Big 12 Honorable Mention

G • 6-5 • 215 • RJr. • Universal City, Texas

PTS REB AST FG% 3FG% FT% MIN SEA B12 CAR 8.4 2.5 1.0 .451 .426 .742 20.4

**LAST GAME at TEXAS TECH** 

AST STL

U U 22:09

PTS REB MIN

BLK

• Suffered a left ankle injury that against Texas Tech (2/6/24) that cost him 11 of the last 13 games last season

• Averaged 11.5 points per game in Big 12 Play at the time of his injury last year, which was most in conf. among players with 0 starts

• Scored in double figures in 13 of his 24 games last season

CARFER HIGHS

**PTS REB** STL **BLK AST** 23 10 4 2 1





Scott Drew **Head Coach** 



Jared Tweety Nuness Carter



Bill Armstrong Assistant Coach Assistant Coach Assistant Coach Assistant Coach Assistant Coach Director of Ops General Manager Director of Video Ops Strength Coach 22nd season at BU 15th season at BU Third season at BU First season at











Beard



Smith





Awbrev





Charlie Melton Snyder Athletic Trainer 20th season at BU Eighth season at BU