

BAYLOR BIG 12 C



GAME 5

No. 15/13 BAYLOR (4-0, 0-0 Big 12) vs. OREGON STATE (3-1, 0-0 Pac 12)

Nov. 22, 2023 • 6:05 p.m. CT • Watch: ESPN2 and ESPN App • Listen: Baylor Sports Media Network via ESPN Central Texas Brooklyn, N.Y. • Barclays Center (19,000) • Social Media: @BaylorMBB | #SicEm | #CultureofJOY

MEDIA INFORMATION

TV: ESPN2 and ESPN App

Talent: Kevin Brown (pxp) Fran Fraschilla (analyst) **BU Radio:** Baylor Sports Media Network via ESPN Central Texas 1660 AM & 92.3 FM

Talent: John Morris (pxp), Pat Nunley (analyst) Satellite Radio: Sirius 84 and on the SXM App Social Media: @BaylorMBB | #SicEm | #CultureofJOY All-Time Series Series tied 1-1

AII. I IIIIC SCI ICS	
Drew Era	Never Met
Waco	Never Met
Corvallis	Baylor leads 1-0
Neutral	Oregon State leads 1-0
Last Meeting	Oregon State, 88-54, Dec. 28, 1972

2023-24 SCHEDULE & RESULTS

ZUZJZH JUHLDULL & HLJULIJ						
DATE	BU	OPP	OPPONENT	TV T	IME/SCORE	
N7	20/17	rv/rv	vs. Auburn ¹	ESPN	W, 88-82	
N9	20/17	_	JOHN BROWN	ESPN+	W, 96-70	
N12	20/17	_	GARDNER-WEBB	ESPN+	W, 77-62	
N14	15/13	_	KANSAS CITY	ESPN+	W, 99-61	
N22	13/12	_	vs. Oregon State ²	ESPN2	6 pm	
N24	13/12	_	vs. Florida/Pitt ²	ESPN/2	2 or 4:30 pm	
N28	_	_	NICHOLLS	ESPN+	7 pm	
D2	_	_	NORTHWESTERN STATE	ESPN+	5 pm	
D5	_	_	SETON HALL ³	ESPN2	8 pm	
D16		_	vs. Michigan State ⁴	FOX	8 pm	
D20	_	_	vs. Duke ⁵	ESPN	6 pm	
D22	_	_	MISSISSIPPI VALLEY	ESPN+	6 pm	
J2	_	_	CORNELL	ESPN+	7 pm	
J6	_	_	 at Oklahoma State 	ESPN+	2 pm	
J9	_	_	• BYU	ESPN+	8 pm	
J13	_	_	 CINCINNATI 	ESPN2	7 pm	
J16	_	_	 at Kansas State 	ESPN+	7 pm	
J20	_	_	 at Texas 	ESPN/2/U	TBD	
J27	_	_	• TCU	ESPN2	3 pm	
J31	_	_	 at UCF 	ESPN+	6 pm	
F3	_	_	 IOWA STATE 	ESPN2	7 pm	
F6	_	-	 TEXAS TECH 	ESPN2	8 pm	
F10	_	-	 at Kansas 	ESPN	5 pm	
F13	_	-	 OKLAHOMA 	ESPN2/U	8 pm	
F17	_	-	 at West Virginia 	ESPN2	5 pm	
F20	-	-	 at BYU 	ESPN2/U	8 pm	
F24	-	-	 HOUSTON 	CBS	11 am	
F26	-	-	• at TCU	ESPN	8 pm	
M2	_	_	• KANSAS	ESPN	11 am	
M4	_	_	• TEXAS	ESPN	8 pm	
M9	_	_	 at Texas Tech 	ESPN2	5 pm	
M13-1	6 —	_	Big 12 Championships ⁶	ESPN/2/U	TBD	
			5 · · · · · · · ·	=		

SCHEDULE KEY

- 1 Sioux Falls, S.D. (Sanford Pentagon)
- 2 NIT Season Tip-off (Brooklyn, N.Y.)
- 3 Big East-Big 12 Battle; Waco, Texas (Ferrell Center)
- 4 Continental Tire Motor City Invitational; Detroit, Mich. (Little Caesars Arena)
 5 The Garden Classic, New York, NY (Madison Square Garden)
- 6 Big 12 Championship; Kansas City, Kansas City, Mo.
- Rankings: AP/Coaches at time of game; All times Central

BAYLOR ATHLETICS COMMUNICATIONS MATT ROBERTS Associate Director 254-227-2280 • WM_Roberts@baylor.edu

STORY LINES

- No. 13/12 Hits the road for the second time this season for the NIT Season Tip-Off at Barclays Center in Brooklyn, N.Y.
- Baylor is 40-13 in regular-season tournaments during the Drew era, including titles in 4 of the last 5 tournaments.
- The Bears open the event against Oregon State, the second all-time meeting between the two, with the last coming 50 years ago, an 88-54 Beaver victory in Portland, Ore.
- BU has won 13 of its last 14 regular-season neutral-site contests.
- Baylor's stretch of four games in eight days to start a season are its most compressed start to a season since 2012-13.
- The Bears won four games in eight days to start a season for the first time since 1992-93.
- Wednesday's game marks the first of four regular-season games in an NBA Arena, the most in program history.
- Baylor is replacing four of its five starters and 68% of its scoring from a season ago.
- Only one returning player averaged more than 20-minutes per game last season (Jalen Bridges).
- Ja'Kobe Walter is averaging 18 points per game through his first four games of the season, earning Big 12 Player of the Week and NABC Player of the week honors.
- Walter is the first freshman in program history to collect Big 12 Player of the Week honors
- BU erased a nine-point halftime deficit in the season opener against Auburn to win 88-82 at the Sanford Pentagon in Sioux Falls, S.D.
- The nine-point halftime deficit matched BU's largest halftime deficit overcome in a win since coming back from 11 down to beat Texas in overtime on Feb. 27, 2019 in Waco.
- Five-star freshman **Walter** burst out of the gates against Auburn with 28-points, the most by a freshman in a debut in program history.
- Walter is one of four freshman in Big 12 history to score at least 28 points in his debut, and the only one to do it against a power conference opponent.
- Walter went a perfect 10-for-10 from the free throw line making him the ninth different player in program history to shoot 1.000 percent from the line [min. 10 attempts]
- Baylor is 81-13 vs. unranked teams over the last four seasons (.862%).
- BU is 82-20 over the last three-plus seasons, tied for the nation's best record by a Power-6 team in that span.
- Baylor has built leads of 10+ points in 54 of 76 games since the start of the 2021 NCAA Tournament (51-3 record).
- The Bears opened the season as a ranked team for the fifth-straight season, and 11 of the last 14 seasons since its first preseason ranking in 2010-11.
- BU is one of just five schools to be ranked No. 1 in the AP Poll in at least two of the last four seasons
- The Bears have been ranked in 75 of the last 76 AP Polls.
- BU is the only program with three-straight top-16 picks and only one of two with three-straight top-20 picks (Duke).
- Baylor is 108-24 over the last four-plus seasons, the nation's best winning percentage among Power-6 teams in that span.
- BU is playing its 351st game as a ranked team under Scott Drew Baylor was ranked in just two of 2,197 games over the program's 97 seasons prior to Drew.

TEA	M INFORMATION			BAYLOR 20	23	·24 S	TAT	S	
BAYLOR (4-0, 0	.0 Big 12)	#	Ρ	NAME	YR	PPG	RPG	APG	MPG
	15 – AP, 13 – Coaches	4	G G	Ja'Kobe Walter Jayden Nunn%	Fr. Jr.	18.0 14.8	4.5 2.5	0.3 2.8	29.2 25.4
Head Coach	Scott Drew (Butler, 1993)	10	-		Sr.	12.8	2.5 3.8	2.0 5.5	26.8
Career Record BU Record	444-244 (22nd season) 424-233 (21st season)	13	_		So.	11.8	2.5	0.8	23.3
vs. Oregon State		I	-	Yves Missi	Fr.	8.3	5.0	2.8*	19.6
, i i i i i i i i i i i i i i i i i i i	TE (3-1, 0-0 Pac 12)	11 15	-	Jalen Bridges Josh Ojianwuna	Jr. So.	7.8 5.0	4.8 6.0	1.3* 0.0*	23.6 14.7
Ranking	NR – AP, NR – Coaches	12	G G	Dantwan Grimes Miro Little	Jr. Fr.	4.0 3.8	2.5 1.5	1.8 0.3	9.6 7.4
Head Coach Career Record	Wayne Tinkle (Montana — 2005) 288-250 (18th season)	33	F	Caleb Lohner	Jr.	2.8	4.3	0.5	13.8
	d 130-160 (10th season)		-	Austin Sacks . Tchamwa Tchatchoua	Jr. Gr.	1.5 0.7	0.5 1.7	0.0 0.3*	1.9 7.6
vs. Baylor SID Trevor (0-0 Cramer — trevor.cramer@oregonstate.edu	* - t	bloc	ks per game, +- Transfer	from	Toledo,	%- Trar	nsfer fro	m VCU

PRONUNCIATION	IS
Omar ADEGBOLA	AH-deg-bowl-uh
RAYJ Dennis	RAY-jay
DANTWAN Grimes	DAN-twan
John JAKUS	JAYK-us
MIRO Little	MEER-oh
YVES MISSI	EVE MEE-see
YANIS NDJONGA	YAW-ness JOHN-go
Caleb LOHNER	LOH-ner
Josh OJIANWUNA	Oh-JON-wuh-nuh
Jonathan TCHAMW	/A TCHATCHOUA
	CHOM-wuh CHAA-chew-wuh
JA'KOBE Walter	Juh-COBY

JA'KOBE Walter

BAYLOR IN THE RANKINGS

WEEK	W/L	AP	COACHES
Preseason	0-0	20th (431)	17th (258)
Nov. 13	3-0	15th (578)	13th (344)
Nov. 20	4-0	13th (774)	12th (435)

ACTIVE STREAKS

- **CONSECUTIVE STARTS**
- 90 Jalen Bridges (38 at BU)
- 73 RayJ Dennis (4 at BU)
- Jayden Nunn (4 at BU) 66 4 Ja'Kobe Walter
- 2 Yves Missi

CONSECUTIVE GAMES PLAYED

- 133 RayJ Dennis (4 at BU)
- Jalen Bridges (38 at BU) 99
- 100 Caleb Lohner (38 at BU)
- Jayden Nunn (4 at BU) 59
- 6 Josh Ojianwuna Dantwan Grimes 4
- 4 Miro Little
- 4 Langston Love
- 4 Yves Missi
- 4 Ja'Kobe Walter

CONSECUTIVE GAMES WITH 3-POINTER

CONSECUTIVE GAMES WITH 10+ POINTS

- Jayden Nunn
- 2 Ja'Kobe Walter

QUICK HITS

- With back-to-back Big 12 titles in 2020-21 & 2021-22, BU became one of just three Big 12 teams to win back-toback conference titles
- Selected 16th overall by the Utah Jazz in June's NBA Draft, Keyonte George gave BU three-straight top-16 picks for the first time in program history (Jeremy Sochan 9th overall to San Antonio in 2022 Davion Mitchell 9th overall to Sacramento in 2021).
- The Bears have had 11 picks in the last 11 drafts, which is the most in the state of Texas and second-most in the Big 12 since 2012
- Baylor is one of two schools to have three-straight top-20 picks in the NBA Draft.
- Baylor is on a school-record streak of 11-consecutive postseason appearances, the nations fifth-longest active streak
- The Bears have gone to nine NCAA Tournaments and two National Invitation Tournaments since 2012.
- BU is 55-6 in home games over the last four seasons.
- Baylor will play its final games at the famed Ferrell Center this season, before opening up brand new Foster Pavilion in January.
- The Ferrell Center has been home to Baylor basketball since 1988-89
- Baylor holds 397-169 record with over 3.2 million men's basketball fans coming through the turnstyles in the building's 35-year history.
- Baylor has reached the 25-win milestone in three of the last four seasons and in 7 of the last 14 years. Prior to that, BU reached 25 wins just once in the program's first 103 years (25-5 in 1945-46).
- Baylor is 27-11 against ranked teams over the last four seasons, including a 16-5 mark away from home.
- Baylor's 54-14 Big 12 record over the last four seasons is the best record of any Power-5 team.
- Head coach Scott Drew is in his 21st season at Baylor with a school-record 424 career victories.
- Drew is tied for the eighth longest tenured head coach in Division I men's college basketball.
- Baylor is playing its 656th game of the 21-year Drew era more than half (351) have been as a ranked team.
- Over the last 4 seasons, Baylor is 84-10 when leading at the half and 105-13 when taking a 2nd-half lead.
- Baylor spent a school-record 54-straight weeks ranked in the top-10 of the AP Poll, from Dec. 16, 2019-Dec 5, 2022.
- BU set a school-record streak of 65-straight weeks ranked in the AP Top 25 (previous record was 25). The streak lasted from Nov. 5, 2019 to Jan 9, 2023 (1,161 Days).
- Baylor has been ranked in all 25 spots in the AP Top 25 at some point in the last 8 years.
- Baylor has been No. 1 ranked in 4 of the last 7 seasons (Gonzaga, Duke and Kansas are only others).
- Baylor and Kansas are the only Power 5 schools to win 18+ games every year since 2008.
- BU has built double-digit leads in 99 of 130 games over the last four seasons (94-5).
- Baylor has won 89% of its games when leading at the half since 2011-12 (234-28).
- Entering 2023-24, Baylor is 295-117 over the last 12 seasons, averaging 24.5 wins per season since 2011-12.
- Baylor's 299 wins since 2011-12 are second-most in the Big 12 behind only Kansas (335).
- Baylor is 389-164 since 2007-08, the first year Drew's staff had a full allotment of scholarships.
- Twelve of Baylor's 13 starting point guards under Drew have earned All-Big recognition (17 of last 18 seasons).
- BU got to .500 as a program on 2/15/2020 with a 70-59 win over West Virginia.
- Baylor is playing its 351st game as a ranked team under Scott Drew Baylor was ranked in just two of 2,197 games over the program's 97 seasons prior to Drew. Since January 2010, The Bears have been ranked in 332 of 471.

2023-24 BAYLOR BASKETBALL ROSTER

NO.	NAME	POS.	HT.	WT.	CL.	EXP.	HOMETOWN/HIGH SCHOOL (PREVIOUS COLLEGE)
1	Miro Little	G	6-4	185	Fr.	HS	Tampere, Finland/Sunrise Christian
2	Jayden Nunn	G	6-4	190	Jr.	TR	Flint, Mich./ Dream City Christian School (VCU)
4	Ja'Kobe Walter	G	6-5	195	Fr.	HS	McKinney, Texas/ Link Academy
10	RayJ Dennis	G	6-2	185	RSr.	TR	Plainfield, III./ Oswego East (Toledo)
11	Jalen Bridges	F	6-9	225	Sr.	1L	Fairmont, W.Va./Fairmont Senior HS (West Virginia)
12	Dantwan Grimes	G	6-2	190	RJr.#	RS	Ocala, Fla./PHS Academy (Kilgore)
13	Langston Love	G	6-5	210	RSo.^	1L	Universal City, Texas/Montverde Academy
15	Josh Ojianwuna	F	6-10	230	So.	1L	Asaba, Nigeria/NBA Global Academy
20	Austin Sacks	F	6-7	200	Sr.	SQ	Encino, Calif./Oakwood HS (Santa Clara)
21	Yves Missi	С	7-0	235	Fr.	HS	Yaounde, Cameroon/Prolific Prep
23	Jonathan Tchamwa Tchatchoua	εF	6-8	250	RSr.%	3L	Douala, Cameroon/NBA Global Academy - Australia (UNLV)
25	Omar Adegbola	G	6-4	205	Fr.	HS	Houston, Texas/Montverde Academy
33	Caleb Lohner	F	6-8	235	Sr.	TR	Flower Mound, Texas/Watsatch Academy (BYU)
41	Yanis Ndjonga	F	6-7	210	Jr.	TR	Yaounde, Cameroon/ College François-Xavier Vogt (New Mexico Military Institute)
% - :	sat out 2019-20 season as re	edshirt		^- sat	out 202	21-22 a:	s redshirt # - sat out 2022-23 as redshirt

COACHING STAFF

Head Coach: Scott Drew (Butler, 1993), 21st season at Baylor (22nd season as Division I head coach) Associate Head Coach: Alvin Brooks III (Idaho State, 2002), eighth season at Baylor Associate Head Coach: John Jakus (Trinity International, 1999), seventh season at Baylor Assistant Coach: Jared Nuness (Valparaiso, 2001), 14th season at Baylor Special Assistant to the Head Coach: Bill Peterson (Eckerd, 1979), seventh season at Baylor Director of Basketball Operations: Luke Simons (Purdue, 2000), second season at Baylor Director of Video Operations: Ty Beard (Baylor, 2009), seventh season at Baylor Director of Player Development: Tweety Carter (Baylor, 2010) second season Director of Recruiting Operations: Jason Smith (Baylor, 2011), third season at Baylor

ONE OF THE GREATEST REBUILDS IN NCAA HISTORY

- Scott Drew became Baylor's head coach in 2003, starting of one of the greatest rebuilds in NCAA history.
- Drew is one of 10 active men's Division I coaches with at least 400 wins at their current school.
- Drew is one of 2 active coaches to have won an NCAA Title and an NIT Title. He is the only active coach to have won both at the same school (John Calipari NCAA: Kentucky, NIT: Memphis).
- Drew was named 2020 NBC Sports National Coach of the Year and 2017 Basketball Times National COY.
- Drew is now in his 21st season at Baylor and is the school's all-time wins leader (423).

• Baylor has a .701 winning percentage (388-164) since Drew's first year with no scholarship restrictions in 2007-08 and a .716 winning percentage (297-117) over the last 12 seasons since 2011-12.

- Drew (52) is the second-youngest active collegiate head coach to win a National Championship.
- In Drew's first 20 seasons at Baylor, 54 players have gone on to professional careers.
- Was announced as a member of the Texas Sports Hall of Fame Class of 2023.
- He is the 23rd BU player or coach to be inducted into the Texas Sports Hall of Fame

NATION'S-BEST 27-11 VS. RANKED TEAMS OVER LAST FOUR SEASONS

- Baylor is a nation's-best 27-11 against AP Top-25 ranked teams since 2019-2020.
- BU is 11-3 at home vs. ranked teams in the last 3 seasons wins vs. #12 Arizona (Dec. 2019), #18 Butler (Dec. 2019), #14 West Virginia (Feb. 2020), #9 Kansas (Jan. 2021), #17 Oklahoma State (March 2021), #18 Texas Tech (March 2021), #6 Villanova (Dec. 2021), #20 Texas (Feb. 2022), #5 Kansas (Feb. 2022), #9 Kansas (Feb. 2023) and #8 Texas (Feb. 2023) and losses by 3 points to #3 Kansas (Feb. 2020) and #19 Texas Tech (Jan. 2022).
- The record includes 16-7 away from home, with neutral wins vs. #17 Villanova (Nov. 2019), vs. #5 Illinois (Nov. 2020), vs. #18 Villanova (March 2021), vs. #10 Arkansas (March 2021), vs. #6 Houston (April 2021), #1 Gonzaga (April 2021), #8 UCLA and #14 Gonzaga, with road wins at #22 Texas Tech (Jan. 2020), at #4 Kansas (Jan. 2020), at #15 Texas Tech (Jan. 2021), at #6 Texas (Feb. 2021), at #6 West Virginia (March 2021), at #8 Iowa State (January 2022), at #21 Texas (Feb. 2022) and at #17 TCU (Feb. 2023).

BEARS AND BEAVERS BATTLE IT OUT

- Baylor and Oregon State meet for the third time with the two teams splitting the first two meetings.
- The Beavers made a Cinderlla run to the Elite Eight as a 12-seed in the Midwest Region, before eventually falling the Houston Cougars. BU would eliminate the Cougars in the National Semi-Final in the next round.

FAREWELL TO FERRELL

- BU has played in the Ferrell Center since 1988, and holds a 397-169 record all-time.
- LaceDarius Dunn holds the individual scoring record at the Ferrell Center when he scored 43 against Morgan State on 1/4/2011.
- The team record is 118 points by BU against Savannah State on 12/17/2017. The Bears got within one point of that in a 117-52 win over MVSU in the season opener last season (11/7/22).
- Three of the top six crowds in Ferrell Center history have come in the last four seasons (10,628 vs. KU 2/26/22, 10,627 vs. Arkansas 1/28/23 and 10,627 vs. Kansas 2/22/20)

BAYLOR PARTNERS WITH CITY OF WACO ON \$700 MILLION RIVERFRONT PROJECT

- Baylor and the City of Waco have partnered on a \$700 million riverfront development project, headlined by the \$212 million Foster Pavilion, the future home for Baylor's national champion basketball programs.
- Foster Pavilion (capacity 7,500) will be located along the Brazos River on the opposite side of I-35 from McLane Stadium.
- BU is set to begin playing games in the new Pavilion beginning on Jan. 2, 2024, as the Bears welcome in Cornell.
- Development Centers for both basketball programs are included in the 245k square foot Foster Pavilion project and is expectd to be completed in the summer of 2024.

MILESTONE WATCH

- With 15 points against Auburn, **RayJ Dennis** eclipsed the 1,500 point mark for his career (1,537), and dished out his 500th career assist against Kansas City.
- Jalen Bridges has 469 rebounds in his career and is 177 points away from 1,000 for his career (823).
- Bridges enters Wednesday one game shy of 100 for his career (99).
- Caleb Lohner played in his 100th-career game against Kansas City.
- Jonathan Tchamwa Tchatchoua played in his 100th career game against Kansas City after making his careerfirst start at BU in the season-opener against Auburn.
- Tchatchoua is 42 points away from 500 in his Baylor career (458).



SCOTT DREW HEAD COACH 20TH SEASON AT BAYLOR

THE DREW FILE

PERSONAL Birthdate: Oct. 23, 1970 Birthplace: Kansas City, Mo. Family: Wife, Kelly; daughter Mackenzie, sons Peyton and Brody

EDUCATION

College: Butler, 1993; Valparaiso, 1994 (Master's)

COACHING EXPERIENCE

2003-pres.	Baylor (head coach)
2002-03	Valparaiso (head coach)
2001-02	Valparaiso (associate head coach)
1993-01	Valparaiso (assistant coach)

THE DREW WORKSHEET

SCHOOL	OVERALL	CONF.
Valparaiso	20-11	12-2
Baylor	8-21	3-13
Baylor	9-19	1-15
Baylor	4-13	4-12
Baylor	15-16	4-12
Baylor ¹	21-11	9-7
Baylor ²	24-15	5-11
Baylor ¹	28-8	11-5
Baylor	18-13	7-9
Baylor ¹	30-8	12-6
Baylor ²	23-14	9-9
Baylor ¹	26-12	9-9
Baylor ¹	24-10	11-7
Baylor ¹	22-12	10-8
Baylor ¹	27-8	12-6
Baylor ²	19-15	8-10
Baylor ¹	20-14	10-8
Baylor ³	26-4	15-3
Baylor ¹	28-2	13-1
Baylor ¹	27-7	14-4
Baylor ¹	23-11	11-7
Baylor ¹	4-0	0-0
22nd season	444-244	188-164
21st season	424-233	176-162
	SCHOOL Valparaiso Baylor Baylor Baylor Baylor ¹ Baylor ² Baylor ¹ Baylor ² Baylor ¹ Baylor ¹ Baylor ² Baylor ¹ Baylor ¹ Baylor ¹ Baylor ¹ Baylor ² Baylor ¹ Baylor ² Baylor ¹ Baylor ³ Baylor ¹ Baylor ¹	SCHOOL OVERALL Valparaiso 20-11 Baylor 8-21 Baylor 9-19 Baylor 15-16 Baylor ¹ 21-11 Baylor ² 24-15 Baylor ¹ 28-8 Baylor ¹ 28-8 Baylor ¹ 28-8 Baylor ¹ 26-12 Baylor ¹ 26-12 Baylor ¹ 27-8 Baylor ² 19-15 Baylor ³ 26-4 Baylor ¹ 27-7 Baylor ¹ 27-7 Baylor ¹ 27-7 Baylor ¹ 27-7 Baylor ¹ 23-11 Baylor ¹ 27-7 Baylor ¹ 23-11 Baylor ¹ 23-11 Baylor ¹ 27-7 Baylor ¹ 23-11 Baylor ¹ 23-11 Baylor ¹ 23-11

BAYLOR 21st season 424-233 176-16 # Baylor played no non-conference schedule due to NCAA sanctions.

- # Baylor played no non-conference schedule due to NCAA sanctions.
 * Two of Baylor's wins were credited to interim head coach Jerome Tang.
- ¹ NCAA Tournament Appearances | ² NIT Appearances | ³ COVID-19 pandemic

DREW VS. 2023-24 OPPONENTS

DILL 10. 2020 24 011 0112110	
OPPONENT	CAREER
Auburn	3-0
BYU	3-0
Cincinnati	0-1
Cornell	0-0
Duke	0-1
Gardner-Webb	
Houston	
lowa State	
John Brown	2-0
Kansas	8-28
Kansas City	
Kansas State	
Mississippi Valley	
Nicholls	3-0
Northwestern State	4-0
Oklahoma	
Oklahoma State	
Seton Hall	0-0
Texas	
TCU	17-5
Texas Tech	
UCF	0-0
West Virginia	
CAREER W-L TOTAL	

MISCELLANEOUS STATISTICS

Current Home Streak Won 3
Current Neutral Streak Won 1
Current Road Streak Won 1
Last WinNov. 14 vs. Kansas City (99-61)
Last Home WinNov. 14 vs. Kansas City (99-61)
Last Neutral Win Nov. 7 vs. Auburn (88-82)
Last Road WinFeb. 27 at Oklahoma State (74-68)
Last LossMarch 19 vs. Creighton (85-76)
Last Home Loss March 4 vs. Iowa State (58-73)
Last Neutral LossMarch 19 vs. Creighton (85-76)
Last Road Loss Feb. 21 at No. 14 Kansas State (65-75)

2023-24 RECORD BY STARTING LINEUP

RECORD WHEN			
	202	3-24	DREW
	ALL	B12	ERA
Leading or tied at halftime	3-0	0-0	344-56
Trailing at halftime	1-0	0-0	82-177
Shoot 50 percent or higher	2-0	0-0	190-12
Shoot lower than 50 percent	2-0	0-0	235-222
Shoot higher pct than opponent	3-0	0-0	358-29
Shoot lower percentage than opp	1-0	0-0	68-204
Opp. shoot lower than 50 percent	4-0	0-0	395-124
Opp. shoot 50 percent or higher	0-0	0-0	31-109
Score fewer than 60 points	0-0	0-0	18-54
Score 60-plus points	4-0	0-0	408-180
Score 70-plus points	4-0	0-0	351-79
Score 80-plus points	3-0	0-0	182-15
Score 90-plus points	2-0	0-0	74-4
Score 100-plus points	0-0	0-0	27-0
Opp. score fewer than 50 points	0-0	-	44-1
Opp. score fewer than 60 points	0-0	-	154-9
Opp. score fewer than 70 points	2-0	0-0	305-57
Opp. score fewer than 80 points	3-0	0-0	401-153
Opp. score 80-plus points	1-0	0-0	22-80
Opp. score 90-plus points	0-0	0-0	3-22
More rebounds than opponent	3-0	0-0	315-90
Equal/fewer rebounds than opp.	1-0	0-0	111-143
Fewer turnovers than opp.	1-0	0-0	233-78
Equal/more turnovers than opp.	3-0	0-0	193-155
Games decided by 5 or fewer pts	0-0	0-0	83-68
OT games	0-0	0-0	21-7
Games as a ranked team	4-0	0-0	260-87
Games vs. AP ranked opponents	0-0	0-0	68-110
Games following a win	3-0	0-0	299-132
Games following a loss	1-0	0-0	126-101
More points in paint than opp.	2-0	0-0	291-92
Equal/fewer pts in paint than opp.	2-0	0-0	135-141
More points off TO than opp.	3-0	0-0	273-80
Equal/fewer pts off TO than opp.	1-0	0-0	153-153
More bench points than opp.	3-0	0-0	256-116
Equal/fewer bench points than opp.	1-0	0-0	170-117
More 2nd-chance points than opp.	3-0	0-0	259-125
Equal/fewer 2nd-ch. pts than opp.	1-0	0-0	167-108
Playing in November	4-0	_	94-18
Playing in December	0-0	-	94-20
Playing in January	0-0	0-0	97-69
Playing in February	0-0	0-0	81-75
Playing in March	0-0	0-0	55-51
Playing in April	-	-	4-1

NOTABLE STREAKS

- Baylor has taken a lead in 156-consecutive games (last wire-to-wire loss Dec. 1, 2018 at Wichita State).
- BU has won 82-straight when shooting a higher percentage than its opponent (last loss March 2, 2019 at K-State).
- Baylor has won 46-straight games when shooting 50% or higher (last loss March 18, 2018 vs. Mississippi State).
- BU has appeared in 14-straight AP Polls, the 12th-longest active streak in the nation, and the fourth-longest in the Big 12.

WALKED THE WALK, NOW TALKING THE TALK

- Former BU Player Pat Nunley (1978-81) is entering his 43rd season as a radio analyst for Baylor men's basketball.
- Nunley was named to the Baylor Hall of Fame class of 2023, enshrined on Nov. 3, 2023.
- Playing alongside Southwest Conference Hall of Famer Terry Teagle and first-round pick Vinnie Johnson, Nunley averaged a career-best 12.3 points per game as a junior in 1979-80.
- Nunley started for four years with the Bears, and was named the Bill Henderson SWC Sportsman of the year in 1981.
- His fellow 2023 inductees include J.D. Walton (Football), Ken Quesenberry (football), Max Muncy (baseball), Denes Lukacs (tennis), Stan Curry (track and field), Sandy Forsythe Massey (track and field) and Tiffany Townsend (track and field).

CRUISING PAST THE 'ROOS

- Jayden Nunn scored 14-straight first-half points en route to a season-high 25 to lead the Bears past Kansas City
- Ja'Kobe Walter poured in 23 for his second 20-point game of the season.
- It marked the first game with two 20-point scorers for BU since Adam Flagler and Keyonte George did it at Kansas 2/18/23
- RayJ Dennis scored 11 points and dished out 8 assists to reach 500 career assists.
- Baylor improved to 4-0 for the fourth time in the last six seasons.

FINDING OTHER WAYS TO WIN

- Despite snapping a streak of 1,032 straight games with at least one 3-pointer, the Bears found a way to win a 77-62 contest against Gardner-Webb.
- Baylor also snapped a streak of 181-straight games of making 2-plus three-pointers.
- Ja'Kobe Walter had a team-high 14-points to lead the Bears for a second time in three games.
- Yves Missi established a career high in points (11), blocks (5) and rebounds (8).

HOLDING OFF JOHN BROWN

- BU improved to 19-2 in home openers under Scott Drew (five straight)
- Baylor shot .563 from the field it's highest shooting percentage, since it shot .567 from the field against McNeese last season (11/23/22).
- The Bears pulled down 21 offensive rebounds, the most since they secured 22 in the season opener against Mississippi Valley last season
- Langston Love matched a career high with 20 points on a career-high eight field goals.
- With 15 points, Jayden Nunn scored in double figures for the 26th time in his career and the first time at Baylor.

CAUGHT THE TIGERS BY THE TAIL

- Trailing by 9 at the half and 6 with 6-minutes to play, BU used a 13-2 run over the next five minutes to take control of the game and open the season with a win against a power conference opponent for the first time since Colorado in 2013.
- BU improved to 19-2 in season openers under **Scott Drew** (five-straight wins).
- Five-star freshman Ja'Kobe Walter burst out of the gates with 28-points, the most by a freshman in a debut in program history.
- Walter is one of four freshman in Big 12 history to score at least 28 points in his debut, and the only one to do it against a power conference opponent.
- Walter went a perfect 10-for-10 from the free throw line making him the ninth different player in program history to shoot 1.000 percent from the line [min. 10 attempts]

ELEVEN CONSECUTIVE POSTSEASON BERTHS

- Baylor is on a school-record streak of 11-consecutive postseason berths and has appeared in 14 of the last 15
 postseasons. BU made seven postseason appearances in the program's 97 seasons prior to the Scott Drew era.
- Baylor is 1 of 8 teams to appear in every postseason since 2012, joining Gonzaga, Iona, Kansas, Michigan State, Oregon, Saint Mary's and Virginia.
- BU earned NCAA bids in 2012, 2014, 2015, 2016, 2017, 2019, 2021, 2022, and 2023 and NIT bids in 2013 and 2018.
- Baylor has appeared in 13 of 14 postseasons since 2008. Prior to that, Baylor's only postseason berths were in 1946 (NCAA), 1948 (NCAA), 1950 (NCAA), 1987 (NIT), 1988 (NCAA), 1990 (NIT) and 2001 (NIT).

THREE-STRAIGHT TOP-THREE SEEDS

- Last season, Baylor earned its third-straight top-three seed for a third-straight NCAA Tournament joining Kansas, Gonzaga and Purdue as the only four teams to accomplish that.
- 2023 marked the fourth time BU has earned a No. 3 seed after also doing it in 2010, 2012, 2015 and 2017.
- Baylor has earned a top-3 seed in 7 of the last 13 NCAA Tournaments.
- BU is 17-6 in NCAAT games as the higher seed, but 2021 was the first time as a higher seed after the Sweet 16.
- BU is 3-5 in NCAAT games as the lower/same seed, though four of those five losses were to top-2 seeds.

A TOP-25 STAPLE

- BU has now been ranked in 75 of the last 76 AP Polls.
- BU spent a school-record 54 weeks in the AP Top-10 from Dec. 16, 2019-Dec. 5, 2022.
- Baylor set a school-record streak of 65-straight weeks ranked in the AP Top 25 (previous record was 25). The streak lasted from Nov. 5, 2019 to Jan 9, 2023 (1,161 Days).

THE BIG 12'S MOST WINS ON CONFERENCE CHALLENGES

Baylor is 13-4 in conference challenges – 8-2 in Big 12/SEC Challenge, 3-1 in Big 12/Pac-12, 2-1 in Big 12/Big East.
Baylor's 13-4 record in conference challenges (Big 12-Big East, Big 12/SEC, Big 12/Pac-12) is best in the Big 12, followed by Kansas at 11-7, OSU at 11-7, Texas Tech at 10-8, Iowa State at 9-8, Texas at 8-8, OU at 9-9, TCU at 6-7, K-State at 6-11 and WVU at 5-9.

SUCCESS IN TOURNAMENTS

- Baylor is 40-13 in regular-season tournaments during the Drew era, including titles in 4 of the last 5 tournaments.
- BU is 27-5 in its eight regular-season tournaments since 2013-14, going 3-1, 3-1, 3-1, 4-0, 4-0, 3-1, 3-0, 3-0 and 1-1.
 BU advanced to championship games in the 2007 Paradise Jam (won), 2008 76 Classic (lost), 2011 Las Vegas
- Classic (won), 2013 Maui Invitational (lost), 2014 Las Vegas Invitational (lost), 2016 Battle 4 Atlantis (won), 2017 Hall of Fame Classic (won), 2019 Myrtle Beach Invitational (won) and 2021 Battle 4 Atlantis (won).
- Baylor has won six regular-season tournament titles under Drew 2021 Battle 4 Atlantis, 2019 Myrtle Beach Invitational, 2017 Hall of Fame Classic, 2016 Battle 4 Atlantis, 2011 Las Vegas Classic and 2007 Paradise Jam.

RANKED IN EVERY AP TOP 25 SPOT IN LAST 8 YEARS

• Baylor has been ranked in every AP Top 25 spot at some point in the last 8 years (since March 2, 2015).

• The Bears were ranked in every AP Top 10 spot at some point over the last three seasons (since Dec. 6, 2021).

RANK - LAST TIME	RANK · LAST TIME
No. 1 – Jan. 10, 2022	No. 14 – Feb. 6, 2023
No. 2 – Dec. 6, 2021	No. 15 – Nov. 13, 2023
No. 3 – March 7, 2022	No. 16 – Oct. 21, 2019
No. 4 – March 14, 2022	No. 17 – Jan. 23, 2023
No. 5 – Nov. 14, 2022	No. 18 – Dec. 2, 2019
No. 6 – Nov. 28, 2022	No. 19 – Jan. 2, 2023
No. 7 – Feb. 27, 2023	No. 20 – Oct. 16, 2023
No. 8 – Jan. 31, 2022	No. 21 – Jan. 16, 2023
No. 9 – Feb. 20, 2023	No. 22 – Nov. 20, 2017
No. 10 – March 6, 2023	No. 23 – Dec. 4, 2017
No. 11 – March 13, 2023	No. 24 – Nov. 18, 2019
No. 12 – Dec. 26, 2022	No. 25 – Nov. 13, 2017
No. 13 – Jan. 18, 2016	

SCOTT DREW COACHING TREE

• Four current Division I head coaches took their first DI head coaching jobs after stints on Scott Drew's BU staff.

- Jerome Tang is in his second year as head coach at Kansas State. He was a member of Drew's original Baylor staff in 2003-04 and spent 19 years with Drew.
- Grant McCasland is in his first season as head coach at Texas Tech. He spent five years as a Baylor assistant before taking over as Arkansas State head coach for one season in 2016-17.
- Matthew Driscoll is in his 15th season as head coach at North Florida after six seasons as a Baylor assistant.
- Paul Mills is in his first season as head coach at Wichita State. He was a member of Drew's original Baylor staff
- in 2003-04 and spent 14 years with Drew, the final eight as an assistant coach.
- All four former assistants have led their teams to NCAA Tournaments Driscoll led UNF to the 2015 NCAA Tournament, while McCasland took UNT to the 2021 Second Round and Mills took ORU to the 2021 Sweet 16.
- Additionally, McCasland led North Texas to the NIT Championship in 2023, prior to leaving for Texas Tech.
- Drew is 0-2 all time when facing a former assistant as a head coach.

PROTECTING HALFTIME LEADS

- Baylor is 116-12 when leading at halftime since the start of 2017-18.
- Baylor has won 89% of its games (234-29) when leading at the half in the last 10+ seasons ... **3-0** in 2023-24, **19-5** in 2022-23 **20-3** in 2021-22, **24-0** in 2020-21, **21-2** in 2019-20, **15-3** in 2018-19, **15-0** in 2017-18, **18-3** in 2016-17, **18-2** in 2015-16, **21-7** in 2014-15, **18-2** in 2013-14, **17-1** in 2012-13 and **26-1** in 2011-12.
- BU has won 42% of games in which it's been tied or trailing at the half since 2011-12, going 63-86 in those.

2023-24 HONORS Jalen Bridges

Preseason All-Big 12 (Honorable Mention) Julius Erving Preseason Top-20

RAYJ DENNIS

Preseason All-Big 12 (Honorable Mention)

JA'KOBE WALTER

Wooden Award Preseason Top-50 NABC Player of the Week (11/14) Big 12 Player of the Week (11/13) Preseason Big 12 Freshman of the Year Jerry West Award Preseason Top-20

ADJ. POINTS PER POSSESSION

	UUULUU	
GAME	BAYLOR	OPPONENT
vs. Auburn	1.14	1.06
John Brown	1.33	0.97
Gardner-Webb	1.04	0.84
Kansas City	1.50	0.92
vs. Oregon State	_	_
vs. Florida/Pitt	-	-
Nicholls	-	-
Northwestern State	-	-
Seton Hall	-	-
vs. Michigan State	-	-
vs. Duke	-	-
Mississippi Valley State	-	-
Cornell	-	-
at Oklahoma State	-	-
BYU	-	-
Cincinnati		
at Kansas State	_	—
at Texas	_	-
TCU	_	-
at UCF	_	-
	_	_
lowa State	_	_
Texas Tech	_	_
at Kansas	_	_
Oklahoma	_	_
at West Virginia	_	_
at BYU	_	_
Houston	_	_
at TCU	_	_
Kansas	_	_
Texas	_	_
at Texas Tech	_	_

at Texas Tech

KENPOM RANKINGS (2023-24 SEASON)								
CATEGORY	NATIONAL	BIG 12						
Team Rankings — +23.88	10th	3rd						
Adj. Offensive Eff. — 116.9	5th	1st						
Adj. Defensive Eff. – 93.0	26th	9th						

LARGEST		S & DEFI		
	W/L	HALFTIME		LARGEST
	SCORE	MARGIN	LEAD	DEFICIT
vs. Auburn	W , 88-82	-9	6	-9
JOHN BROWN	W , 96-70	+13	31	-3
GARDNER-WEBB	W, 77-62	+6	16	-3
KANSAS CITY	W, 99-61	+18	39	-1
vs. Oregon State	-	-	-	-
vs. Florida or Pitt	_	-	-	-
NICHOLLS	-	-	-	-
NWST	-	-	-	-
SETON HALL	-	-	-	-
vs. Michigan St.	-	-	-	-
vs. Duke	_	-	_	_
MISS. VALLEY	-	-	-	-
CORNELL	-	-	-	-
at Ok. State	-	-	-	-
BYU	-	-	-	-
CINCINNATI	_	-	-	-
at Kansas State	-	-	-	-
at Texas	-	-	-	-
TCU	-	-	-	-
at UCF	-	-	-	-
IOWA STATE	_	_	_	_
TEXAS TECH	-	-	-	-
at Kansas	-	-	-	-
OKLAHOMA	-	-	-	-
at West Virginia	-	-	-	-
at BYU	_	_	_	_
HOUSTON	-	-	-	-
at TCU	-	-	-	-
KANSAS	-	-	-	-
TEXAS	-	-	-	-
at Texas Tech	_	_	_	_

GAME TRENDS

UAIVIE I N				
	W/L	TIME	TIME	TIME
	SCORE	LEADING	TRAILING	TIED
vs. Auburn	W, 88-82	11:08	25:20	3:32
JOHN BROWN	W, 96-70	37:09	2:40	0:11
GARDNER-WEBB	W, 77-62	32:31	5:34	1:55
KANSAS CITY	W, 99-61	39:31	0:09	0:20
vs. Oregon State	_	_	_	_
vs. Florida or Pitt	_	_	_	_
NICHOLLS	_	-	_	_
NWST	_	-	_	-
SETON HALL	-	-	-	-
vs. Michigan St.	_	-	_	-
vs. Duke	-	-	-	-
MISS. VALLEY Cornell	_	-	-	-
	_	_	-	-
at Oklahoma State BYU	; —	_	-	-
BIO	_	-	_	-
CINCINNATI	_	_	_	_
at Kansas State	_	_	_	_
at Texas	_	_	_	_
TCU	_	_	_	_
at UCF	_	_	_	_
IOWA STATE	-	-	-	-
TEXAS TECH	_	_	-	-
at Kansas	-	-	-	-
OKLAHOMA	_	_	_	-
at West Virginia	_	-	-	-
- (DVII				
at BYU HOUSTON	_	-	_	-
at TCU	_	_	_	-
KANSAS	_	_	_	-
TEXAS	—	_	_	-
TEXAS	-	-	-	-
at Texas Tech	_	_	_	_
TOTAL		120:19	32:43	5:58
		(75.2%)	(20.5%)	(3.2%)

SECOND-MOST WINS AMONG BIG 12 TEAMS IN LAST DECADE

- Baylor's 299-117 record since 2011-12 trails only Kansas (335-86) among Big 12 teams.
- Houston (290-118) is third, Cincinnati (286-119) is fourth, BYU (280-131) is fifth, West Virginia (246-162) is sixth, Texas (244-164) is seventh, Iowa State (241-162) is eighth, Oklahoma (233-161) is ninth, Kansas State (235-170) is 10th, UCF (212-164) is 11th, Texas Tech (223-174) is 12th, Oklahoma St. (218-178) is 13th and TCU (211-191) is 14th.
- Baylor has averaged 24.6 wins per season over the last 11 seasons since 2011-12.

NON-CONFERENCE HIGHLIGHTS

- Baylor is 13-2 against the Big East during the Drew era.
- The Bears are 19-11 against the SEC during the Drew era, including 14-7 since 2012-13.
- Baylor is 5-0 against Big Ten teams since 2016 with two wins over Michigan State and Wisconsin, along with a win over Illinois.
- The Bears are 11-1 against their last 12 Pac 12 opponents, with wins in each of their last 6 meetings against teams from out west.
- Drew is 6-6 against the ACC since BU's first year without scholarship restrictions in 2007-08.

POINT GUARDS THRIVE IN DREW'S SYSTEM

- Twelve of Baylor's 13 starting point guards during the Scott Drew era have earned All Big 12 recognition.
- Baylor's starting point guard has earned All-Big 12 recognition in 17 of 18 seasons since 2004-05.
- Adam Flagler (2023), James Akinjo (2022), Jared Butler (2019, 2020, 2021), Davion Mitchell (2020, 2021), Makai Mason (2019), Manu Lecomte (2017, 2018), Lester Medford (2016), Kenny Chery (2014, 2015), Pierre Jackson (2012, 2013), Tweety Carter (2010), Curtis Jerrells (2007, 2008, 2009) and Aaron Bruce (2005, 2006, 2007) have earned All-Big 12 recognition.

54 PRO PLAYERS IN DREW ERA

- In Scott Drew's 20 years at Baylor, 54 of his players have gone on to professional careers.
- Eight Bears are currently on NBA rosters Kendall Brown (Pacers), Jared Butler (Wizards), Keyonte George (Jazz), Davion Mitchell (Kings), Royce O'Neale (Nets), Taurean Prince (Lakers), Jeremy Sochan (Spurs) and Ishmail Wainright (Trail Blazers).
- In addition to the eight current NBA players, eight more of Drew's former players have played in the NBA (most recent team) Quincy Acy (Raptors), Freddie Gillespie (Raptors), Pierre Jackson (Mavs), Cory Jefferson (Suns), Perry Jones III (Thunder), Quincy Miller (Kings), Johnathan Motley (Clippers) and Ekpe Udoh (Jazz).
- With his selection to the rookie team in the Rising Stars Challenge in 2023, **Jeremy Sochan** became the first player in program history to be a participant in the NBA's All-Star Weekend.

HISTORY OF DEVELOPMENT WITH REDSHIRTS

- Baylor has a track record of success when redshirting players. Adam Flagler, Davion Mitchell, MaCio Teague, Freddie Gillespie, Mark Vital, Ekpe Udoh, Johnathan Motley, Cory Jefferson, Brady Heslip, Jo Lual-Acuil Jr., Manu Lecomte have all gone on to professional careers after redshirting.
- Jonathan Tchamwa Tchatchoua redshirted in 2019-20 while sitting out to satisfy NCAA transfer rules,
- Langston Love redshirted during the 2021-22 season and Dantwan Grimes elected to redshirt for 2022-23.
- Freshman Omar Adegbola has elected to use a redshirt year in 2023-24.

BAYLOR BASKETBALL ON THE RADIO

• Baylor basketball is aired live via the Baylor Sports Media Network from Playfly on ESPN Central Texas and Flagship station 1660AM/92.3 FM ESPN Radio (KRZI) in Waco and worldwide on Sirius/XM Radio.

- Games are broadcast by the "Voice of the Bears" John Morris, who was named NSMA 2019 Texas co-Sportscaster of the Year on Jan. 13, 2020, and Baylor Hall of Famer Pat Nunley.
- Morris is in his 40th year doing BU broadcasts (29th full time), and Nunley is in his 43rd season as analyst.
- All of Baylor's games can be heard live on the Internet at https://www.centexsportsfan.com.

OFFENSIVE REBOUNDING A BAYLOR STAPLE

- BU led the conference (2nd in the nation) in offensive rebound % (34.4%) according to KenPom in 2022-23.
- Baylor has ranked top-13 nationally in offensive rebounding percentage in nine of the last 10 seasons since 2013-14, including six times ranked in the nation's top-5. The Bears only cracked the top-20 once in Drew's first 10 years.
- Baylor finished ranked No. 13 nationally in 2021-22, No. 5 nationally in 2020-21, No. 8 in 2019-20, No. 2 in 2018-19, No. 9 in 2017-18, No. 3 in 2016-17, No. 4 in 2015-16, No. 1 in 2014-15 and No. 3 in 2013-14. Prior to that top-10 streak, BU's best rank was No. 16 in 2011-12.

BREAKTHROUGH IN BIG 12

- BU is 152-92 in Big 12 play in 14 seasons since 2010 after going 59-149 in the league's first 13 seasons.
- BU is 166-110 in Big 12 play in 16 seasons since 2008 after going 45-131 in the league's first 11 seasons.
- Baylor is 71-55 in Big 12 road games since 2012, second best in the league behind only Kansas (81-47).
- BU has won 8+ Big 12 games in 12-straight seasons after winning 8+ just 3 times in the league's first 15 years.
- BU has double-digit Big 12 wins in five-straight seasons, 8 of the last 9 years and 10 of the last 14 seasons. BU didn't reach double-digit Big 12 wins in any of its first 13 years in the league before reaching 10+ for the first time in 2010.

DREW IS THIRD BIG 12 COACH TO REACH 150 CONFERENCE WINS

- Scott Drew joined Rick Barnes and Bill Self as the only coaches to reach 150 Big 12 wins on March 4, 2021 vs. OSU.
- Drew needed 136 games over 2,940 days for his first 50 Big 12 wins (50-86), 88 games over 1,821 days for his next 50 Big 12 wins (50-38) and only 77 games over 1,493 days for his next 50 Big 12 wins (50-27).

IMPRESSIVE NON-CONFERENCE NUMBERS AT HOME

- Baylor is 84-4 in its last 86 non-conference home games dating back to Dec. 12, 2012.
- Baylor is 148-16 in non-conference home games in the Drew era, including 119-8 since 2007-08.
- Baylor is 64-8 in home games against unranked opponents (including Big 12 play) since 2016-17.

GRADUATING 91 PERCENT OF SENIORS

- Since Scott Drew took over the Baylor Basketball program in 2003, 40 of 44 scholarship players who have played their final years of collegiate eligibility under Drew have graduated from Baylor.
- Players recruited by Drew to graduate at Baylor: Tim Bush, Patrick Fields, Aaron Bruce, Mamadou Diene, Delbert Simpson, Curtis Jerrells, Henry Dugat, Kevin Rogers, Tweety Carter, Josh Lomers, Ekpe Udoh, Fred Ellis, Quincy Acy, Anthony Jones, J'mison Morgan, A.J. Walton, Cory Jefferson, Brady Heslip, Gary Franklin, Kenny Chery, Royce O'Neale, Lester Medford, Rico Gathers, Taurean Prince, Al Freeman, Johnathan Motley, Ishmail Wainright, Manu Lecomte, Jo Lual-Acuil Jr., Nuni Omot, Jake Lindsey, King McClure, Freddie Gillespie, Devonte Bandoo, MaCio Teague, Jared Butler, Mark Vital, Flo Thamba, Matthew Mayer and Adam Flagler.

BEST IN TEXAS

• Baylor is 81-22 against in-state opponents since the start of the 2011-12 season, and the Bears have advanced deeper into postseason play than any of Texas' 23 Division I teams in five of the last ten seasons.

 BU is a combined 93-26 against Lone Star State teams over the last 14 seasons after going 10-27 against in-state teams in Scott Drew's first six seasons at Baylor (5-2 in 2022-23, 5-2 in 2021-22, 6-0 in 2020-21, 6-1 in 2019-20, 4-5 in 2018-19, 6-3 in 2017-18, 7-1 in 2016-17, 9-3 in 2015-16, 10-1 in 2014-15, 6-3 in 2013-14, 7-1 in 2012-13, 10-0 in 2011-12, 5-3 in 2010-11 and 9-1 in 2009-10).

 Additionally, 10 of the 30 NBA Draft picks from Texas colleges since 2012 have come from Baylor. Texas (seven), SMU (three), Texas Tech (three), Texas A&M (two), Houston (two), North Texas (one), TCU (one) and UT Arlington (one) have also had players selected in the last 10 NBA Drafts.

BIG 12 BOASTS SOME OF THE BEST

- The Big 12 has won two of the last three NCAA men's basketball national championships, played in three of the last four national championship games and appeared in four of the last five Final Fours.
- It's the only conference to have a representative in the title game in three of the last four seasons.
- in 2021 and 2022, The Big 12 becamse the first conference to win back-to-back national championships since the ACC in 2009 and 2010.

• 57% percent of the current Big 12 institutions have advanced to the Final Four since 2002, the highest percentage among conferences.

• The Big 12 finished first in conference NET average last season and has led the nation in NET/RPI ratings six of the last nine seasons. The Big 12 also led all leagues in strength of schedule.

	GAME	5 – OREGON STATE
DOUBLE-FIGUR	E GAM	ES
POINTS	23-24	CAREER
RayJ Dennis	3	80 (3 at BU)
Jalen Bridges	2	36 (21 at BU)
Jayden Nunn	3	28 (3 at BU)
J. Tchamwa Tchatchoua	0	19 (18 at BU)
Caleb Lohner	0	18 (2 at BU)
Langston Love	3	13
Josh Ojianwuna	1	3
Yves Missi	3	3
Ja'Kobe Walter	3	3
REBOUNDS	23-24	CAREER
Caleb Lohner	0	11 (1 at BU)
J. Tchamwa Tchatchoua	0	11 (9 at BU)
Jalen Bridges	0	5 (1 at BU)
RayJ Dennis	0	4 (0 at BU)
Josh Ojianwuna	1	2
ASSISTS	23-24	CAREER
RayJ Dennis	0	2 (0 at BU)
DOUBLE-DOUBLES	23-24	CAREER
RayJ Dennis	0	5 (0 at BU)
J. Tchamwa Tchatchoua	0	5 (4 at BU)
Jalen Bridges	0	3 (1 at BU)
Caleb Lohner	0	2 (0 at BU)
Josh Ojianwuna	0	1

oosh ojianwana	0		
20+ POINTS	23-24	CAREER	
RayJ Dennis	-	21 (0 at BU)	
Jalen Bridges	1	5 (3 at BU)	
Jayden Nunn	-	4 (0 at BU)	
Langston Love	2	3	
Caleb Lohner	-	1 (0 at BU)	
J. Tchamwa Tchatchoua	_	1 (1 at BU)	
Ja'Kobe Walter	-	1	

PARTICIPATION

CAREER STARTS

- 113 RayJ Dennis (4 at BU)
- 90 Jalen Bridges (38 at BU)
- 68 Javden Nunn (4 at BU)
- 44 Caleb Lohner (0 at BU)
- 13 Jonathan Tchamwa Tchatchoua (2 at BU)
- 4 Ja'Kobe Walter
- 2 Yves Missi
- 2 Langston Love

CAREER GAMES PLAYED (NCAA)

- 133 RayJ Dennis (4 at BU)
- 100 Jonathan Tchamwa Tchatchoua (69 at BU)
- 100 Caleb Lohner (38 at BU)
- 99 Jalen Bridges (38 at BU)
- 70 Jayden Nunn (4 at BU)
- 34 Langston Love
- 33 Josh Ojianwuna
- 10 Austin Sacks
- 4 Dantwan Grimes
- 4 **Miro Little**
- 4 Yves Missi
- 4 Ja'Kobe Walter

SPECIALTY STATISTICS

BAYLOR

[PP - Paint; POT -				BP - Benc	h)
	[BAYLOR-O	PPONEN	T]		
OPPONENT	PP	POT	2ND	BP	
vs. Auburn	32-34	18-16	17-12	25-39	
John Brown	66-28	25-16	18-16	52-15	
Gardner-Webb	48-34	13-11	14-4	29-19	
Kansas City	30-36	14-19	7-11	26-20	
vs. Oregon State	-	-	-	-	
vs. Florida/Pitt	-	-	-	-	
Nicholls	_	-	-	-	
Northwestern State	_	-	-	-	
Seton Hall	_	-	-	-	
vs. Michigan State	-	-	-	-	
vs. Duke	-	-	-	-	
Mississippi Valley	_	-	-	-	
Cornell	-	-	-	-	
at Oklahoma State	-	-	-	-	
BYU	-	-	-	-	
Cincinnati	-	-	-	-	
at Kansas State	-	-	-	-	
at Texas	-	-	-	-	
TCU	-	-	-	-	
at UCF	-	-	-	-	
lowa State	-	-	-	-	
Texas Tech	_	-	-	-	
at Kansas	_	-	-	-	
Oklahoma	-	-	-	-	
at West Virginia	_	-	_	-	
at BYU	-	-	-	-	
Houston	-	-	-	-	
at TCU	_	-	-	-	
Kansas	-	-	-	-	
Texas	_	-	-	-	
at Texas Tech	-	-	-	-	
BAYLOR TOTAL	176	70	56	132	
Baylor Average	44.0	17.5	14.0	33.0	
	122	62	42		
OPP TOTAL	132	62 15 5	43	93	
Opp Average	33.0	15.5	10.8	23.3	

RUN TRACKER		
GAME	BAYLOR	OPPONEN
vs. Auburn	11.0	7-0
John Brown	13-0	6-0
Gardner-Webb	8-0	7-0
Kansas City	11-0	5-0
vs. Oregon State		
vs. Florida/Pitt Nicholls		
Northwestern State		
Seton Hall		
vs. Michigan State		
vs. Duke Mississippi Valley Cornell Oklahoma State		
BYU		
Cincinnati at Kansas State at Texas TCU at UCF		
lowa State Texas Tech		
at Kansas		
Oklahoma		
at West Virginia		
at BYU		
Houston		
at TCU		
Kansas		
Ndlisds		

Texas at Texas Tech

FERRELL CENTER RECORDS

INDIVIDUAL
Points, Game: 43 — LaceDarius Dunn vs. Morgan State, 1/4/11
Points, Half: 29 – LaceDarius Dunn vs. Morgan State, 1/4/11 [2nd half]
Field Goals Made: 14 – Makai Mason vs. TCU, 2/2/19 [20 attempts]
Field Goals Attempted: 27 – LaceDarius Dunn vs. Hartford, 11/15/09 [11 made]
Field Goal Percentage (minimum 10 made):
91.7 — Terry Black vs. North Texas, 12/21/99 [11-of-12]
3-Point Field Goals Made : 10 – LaceDarius Dunn vs. Morgan State, 1/4/11 [18 attempts];
MaCio Teague vs. Texas Tech, 3/7/21 [12 attempts]
3-Point Field Goals Attempted: 18, twice — Aundre Branch vs. Tulsa, 1/5/93 [8 made];
LaceDarius Dunn vs. Morgan State, 1/4/11 [10 made]
3-Point Field Goal Percentage (minimum 5 made):
1.000 – John Lucas III vs. Cal State Fullerton, 11/29/01 [5-of-5]
Free Throws Made: 17 – Pierre Jackson vs. Arizona State, 3/22/13 [21 attempts]
Free Throws Attempted: 21 – Pierre Jackson vs. Arizona State, 3/22/13 [17 made]
Free Throw Percentage (minimum 12 made):
1.000— David Wesley vs. Arkansas, 2/10/90 [12-of-12]
Rebounds: 28 – Rico Gathers vs. Huston Tillotson, 1/21/15
Assists: 19 – Nelson Haggerty vs. Oral Roberts, 3/27/93
Blocked Shots: 10, twice – Brian Skinner vs. Eastern Washington, 11/29/97;
Ekpe Udoh vs. Morgan State, 1/6/10
Steals: 8 – Joey Fatta vs. Iowa State, 12/5/90
Turnovers : 9, twice – Terry Black vs. North Texas, 12/21/99;
A.J. Walton vs. Oklahoma State, 1/22/11
TEAM
Points, Game: 118 – vs. Savannah State, 12/17/17
Points, Half: 64 – vs. Oral Roberts, 3/27/93 [1st half]

Points, Combined: 226 - vs. Oral Roberts, 3/27/93 Margin of Victory: 69 - vs. Hardin-Simmons, 1/19/13 [107-38] Margin of Defeat: 31 – vs. Texas Tech, 2/11/95 [91-122] Points in a Loss: 100 - vs. Texas, 1/23/95 [100-107, 0T] Field Goals Made: 46, twice - vs. Texas State, 11/28/89 [95 attempts]; vs. Oral Roberts, 2/27/93 [82 attempts] Field Goals Attempted: 95 - vs. Texas State, 11/28/89 [46 made] Field Goal Percentage: .661 – vs. Texas Southern, 12/14/17 [41-of-62] 3-Point Field Goals Made: 18 - vs. Central Arkansas, 11/5/19 [33 attempts] 3-Point Field Goals Attempted: 37 – vs. Northwestern State, 11/27/02 [9 made] 3-Point Field Goal Percentage (minimum 10 made): .706 - vs. Central Arkansas, 11/10/17 [12-of-17] Free Throws Made: 36 - vs. Texas, 1/5/13 [45 attempts] Free Throws Attempted: 49 - vs. Rice, 1/23/93 [33 made] Free Throw Percentage (minimum 10 made): 1.000 - vs. TCU, $1/11/14 [21 \cdot of \cdot 21]$ Rebounds: 69 - vs. North Texas, 12/17/88 Assists: 33 - vs. Oral Roberts, 3/27/93 Blocked Shots: 15 - vs. Morgan State, 1/6/10 Steals: 21 – vs. Iowa State, 12/5/90 Turnovers: 29 - vs. Alaska-Fairbanks, 11/30/99

FERRELL CENTER RECORDS

BAYLOR 20, OPPONENT 1

- 9 Yves Missi 3 RayJ Dennis
- 2 Caleb Lohner

1

1

1

1

DUNKS

- 2 Galeo Loni 1 Jalon Bridi
 - Jalen Bridges
 - Dantwan Grimes
- Miro Little
- Josh Ojianwuna
- Ja'Kobe Walter Dantwan Grimes

3-Point Field Goals Made: 9 – Daniel Gibson, Texas (1/21/06) [12 attempts] 3-Point Field Goals Attempted: 19 – Cory Carr, Texas Tech (2/15/97) [4 made]

3-Point Field Goal Percentage (minimum 5 made):

81.3 - Daniel Gibson, Texas (1/21/06) [13-of-16]

C.J. McCollum, Lehigh (11/9/12) [14 made]

Field Goal Percentage (minimum 10 made):

100.0, twice – Jeff Hawkins, Kansas (1/25/05) [5-of-5];

Points, Game: 44 - Michael Beasley, Kansas State (2/23/08)

Points, Half: 28 - Michael Beasley, Kansas State (2/23/08) [1st half]

Field Goals Made: 17 – Ray Thompson, Oral Roberts (2/27/93) [32 attempts] Field Goals Attempted: 32, twice – Ray Thompson, Oral Roberts (2/27/93) [17 made];

Darius Williams, Prairie View A&M (11/12/18) [5-of-5] Free Throws Made: 15 — Michael Beasley, Kansas State (2/23/08) [15 attempts] Free Throws Attempted: 19 — Damon Hancock, SMU (11/27/01) [12 made]

Free Throw Percentage (minimum 12 made):

1.000 – Michael Beasley, Kansas State (2/23/08) [15-of-15]

1.000 – Barry Brown, Kansas State (1/22/18) [12-of-12]

Rebounds: 23 — Tony Berg, UMKC (12/3/96) Assists: 12, twice – last by Andres Torres, Hartford (11/15/09) Blocked Shots: 9 — Sagaba Konate, West Virginia (2/20/18) Steals: 7, several times – last by Xavier Henry, Kansas (1/20/10) Turnovers: 9, four times – last by Brandon Riley, South Carolina State (11/22/11)

TEAM

OPPONENT

INDIVIDUAL

Points, Game: 122 - by Texas Tech, 2/11/95 Points, Half: 65 - by Texas Tech, 2/11/95 [2nd half] Points in a Loss: 102 - by TCU, 2/27/93 [124-102] Field Goals Made: 39 - by Oklahoma, 2/26/05 [59 attempts] Field Goals Attempted: 81 - by Texas Tech, 2/11/95 [37 made] Field Goal Percentage: .661 - by Oklahoma, 2/26/05 [39-of-59] 3-Point Field Goals Made: 20 - by Savannah State, 12/17/17 [51 att] 3-Point Field Goals Attempted: 51 - by Savannah State, 12/17/17 [20 made] 3-Point Field Goal Percentage (minimum 10 made): .625 - by Wichita State, 12/2/17 [10-of-16] Free Throws Made: 28 - by Arizona, 12/7/19 [34 attempts] Free Throws Attempted: 36 - by South Carolina, 11/12/13 [25 made] Free Throw Percentage (min. 10 made): .929 [13-of-14] - by Northwestern State, 12/8/15 **Rebounds:** 53 – by TCU, 12/7/02 Assists: 30 - by Texas Tech, 2/12/02 Blocked Shots: 13 - by West Virginia, 2/20/18 Steals: 18 - by Alaska-Fairbanks, 11/30/99

FERRELL CENTER

The Ferrell Center, home to Baylor's basketball and volleyball programs for more than 30 years, continues to undergo upgrades to maintain its standard as one of the region's finest facilities. The improvements have given the Bears the type of arena necessary to compete in the Big 12 Conference.

The most recent upgrade to the Ferrell Center was a new hardwood floor installed prior to the 2014-15 season. Baylor also added a state-ofthe-art, center-hung video board built by Mitsubishi in October 2010. The video board includes four LED screens, each measuring 8.53 feet by 16.01 feet. The lower LED ring is 2.93 feet by 15.96 feet and the upper LED ring is 2.13 feet by 25.82 feet. Weighing in at nearly 22,000 pounds, the total project cost \$3.2 million. In addition to the center-hung video board, Baylor also installed four upper corner boards that have video capability; those boards display in-game individual and team statistics. Four floorlevel boards were installed as well as 12 upper arena ribbon boards located at each of the arena entrances.

Another major upgrade was the construction of the Lt. Jack Whetsel Jr. Practice Facility. The 42,990 square-foot addition includes the Hawkins practice courts, the Getterman Office Suites for the coaching staffs, and Gray's Gym, named by R.T. Gray in memory of his son, R.B. Gray. Other improvements include the Hall of Honor entry, the Stone Reception Room VIP area, as well as upgrades to the training room, media room and visiting locker room. The \$8 million Whetsel Practice Facility was dedicated on September 8, 2006. Previous upgrades to the Ferrell Center have included: new state-of-the-art locker rooms in 2004.

Built in 1988 at a cost of \$12.5 million, the gold-domed Ferrell Center is located on a 14-acre tract on the corner of University Parks Drive and Texas Highway 6 (LaSalle Avenue).

Capacity for basketball events is 10,284 and 6,000 for volleyball matches, while conventions, concerts, graduation exercises and convocations can seat 12,000.

The Ferrell Center is named in memory of Charles Robert Ferrell, who

died in 1967 during his sophomore year at Baylor. The arena is named in honor of Paul J. Meyer Sr., of Waco.

A major portion of the construction cost was provided by the estate of the late Mr. and Mrs. Monroe Ferrell of Houston, in memory of their son. Monroe Ferrell, a 1938 graduate of Baylor, operated a concrete pipe business in Houston until his death in December 1981, seven years after the death of his wife.

Other significant contributions came from Paul J. Meyer Sr., Emil H. Meyerhoff and the late J.E. and L.E. Mabee Foundation of Tulsa, Okla. Meyer is founder and chairman of the board of Success Motivation International, Inc., and of the Eureka Corporation. The Meyerhoff estate, through the auspices of executor Bill Patterson of McAllen, provided the University with a large gift.


Groundbreaking for the Ferrell Center was held July 1, 1987, and a women's basketball game between Baylor and Texas State on Nov. 25, 1988, was the first sporting event held. The first men's basketball game was Nov. 29, 1988, a loss to San Diego State.

The height of the facility is 111 feet, and the dome covers three acres and weighs 175 tons. Lighting capacity on the floor is 150-foot candles. The arena is designed with 42-tiered levels of seats, including nine rows of retractable seats at courtside. Banquet accommodations can be arranged for 1,000 people on the main floor.

The lower level of the building houses some of the finest basketball locker rooms in the country. Customized wooden cabinet lockers have been built for both the men's and women's locker rooms. Also, on the lower level are visiting team locker rooms, coaches' and officials dressing rooms, a warming kitchen, media room, interview room and general storage.

The Ferrell Center has been the site of Dallas Mavericks exhibition games, and the facility has also hosted the Mavericks' and Phoenix Suns' training camps. Former President Ronald Reagan spoke to a Republican political rally in the first event held under the golden dome in 1988.

MI	SCELLANEO	DUS				YEAR-E	BY-YEAR	RATTENDANCE		
SEAS						YEARS	G	ATTENDANCE	AVG.	RECORD
						1988-89	15	49,297	3,287	4-11
	Games Played: 2					1989-90	15	59.968	3,998	9-6
Highe	st Attendance: 1	61,047 - 2022-23 [18	games]			1990-91	14	59,092	4,221	6-8
Highe	st Average Attan	dance: 9,473 - 2022-3	23 [161.047 in 18]	qamesl		1991-92	14	46,459	3,319	7-7
•	Wins: 16 – 2014			0		1992-93	14	81,983	5,856	11-3
		ce; 1988-89 [4-11] and	2002 04 [6 11]			1002 00	••	01,000	0,000	
						1993-94	14	67.693	4.835	11-3
		e; 1988-89 [4-11] and 2	2005-06 [4-4]			1994-95	15	52,654	3,510	7-8
Fewes	st Losses : 0 – 20	20-21 [11-0]				1995-96	14	50,586	3,613	7-7
						1996-97	17	72,860	4,286	14-3
TO						1997-98	14	73,290	5,235	10-4
		LL CENTER CR						-,	-,	
	ATTENDANCE	OPPONENT	DATE	W/L	SCORE	1998-99	15	40,338	2,689	5-10
1.	10,628	Kansas	2/26/22	W	80-70	1999-00	18	58,440	3,247	11.7
2.	10,627	Texas	3/5/11	L	54-60	2000-01	17	91,421	5,378	14-3
	10,627	Oklahoma State	1/7/17	W	61-57	2001-02	16	109,494	6,843	12-4
	10,627	Texas Tech	2/17/18	Ŵ	59-57	2002-03	16	108,292	6,768	10-6
	10,627	Kansas	2/22/20	ü	61-64					
	10,627	Arkansas	1/28/23	Ŵ	67-64	2003-04	17	82,474	4,851	6-11
7.	10,617	Missouri	1/21/12	L	88-89	2004-05	17	75,044	4,414	8-9
				-		2005-06	8	50,857	6,357	4-4
8.	10,596	Kansas	1/17/11	L	65-85	2006-07	18	109,174	6,065	13-5
9.	10,562	Texas	3/6/10	W	92-77	2007-08	16	116,015	7,251	12-4
10.	10,545	Texas A&M	3/5/08	L	57-71					
11.	10,521	Texas	2/16/08	L	77-82	2008-09	19	134,256	7,066	14-5
12.	10,499	Texas	2/25/23	W	81-72	2009-10	16	119,305	7,457	15-1
13.	10,496	Texas	1/26/02	L	63-69	2010-11	18	125,899	6,994	15-3
14.	10,475	Kansas	1/11/97	L	68-87	2011-12	17	134,541	7,914	14-3
15.	10,407	Texas A&M	2/14/09	W	72-68	2012-13	20	134,108	6,705	15-5
16.	10,393	Oklahoma	1/26/08	L	71-77					
17.	10,343	Texas Tech	2/4/23	W	89-62	2013-14	17	115,696	6,806	13-4
18.	10,334	Kansas	2/8/12	Ĺ	54-68	2014-15	18	119,691	6,650	16-2
19.	10.311	Texas	1/15/03	ī	71-82	2015-16	19	121,790	6,410	14-5
20.	10,305	West Virginia	2/15/20	Ŵ	70-59	2016-17	17	120,109	7,065	15-2
20.	10,299	Texas	1/28/12	Ŵ	76-71	2017-18	19	120,304	6,332	14-5
						0010 10	10	111.010	0.010	10.5
22.	10,287	Kansas State	2/18/12	L	56-57	2018-19	18	111,916	6,218	13-5
23.	10,284	Miss. Valley State	11/7/22	W	117-53	2019-20	15	122,664	8,178	14-1
	10,284	Villanova	12/12/21	W	57-36	2020-21*	11	25,850	2,350	11-0
	10,284	Texas	2/12/22	W	80-63	2021-22	17	143,457	8,438	15-2
26.	10,219	Kansas	1/23/23	W	75-69	2022-23	18	161,047	9,473	15-3
27.	10,206	Oklahoma	1/23/16	L	72-82					
28.	10,193	Washington State	11/30/07	L	64-67	2023-24	3	25,317	8,439	3-0
29.	10,183	Colorado	1/6/01	W	61-56	Totals	566	3,258,246	5,756	397-169 (.701)
30.	10,094	Texas A&M	2/24/10	W	70-66	* - max capa	city of 2,350	0 due to COVID-19 restrict	tions	



11 – JALEN BRIDGES

F • 6-9 • 225 • SR. • 1L FAIRMONT, W. VA. (FAIRMONT SENIOR HS / WEST VIRGINIA)

SEASON HIGHS

Points: 13 vs. Auburn (11/7/23) FG: 4 vs. Auburn (11/7/23) FGA: 10 vs. Auburn (11/7/23) 3FG2 vs. Auburn (11/7/23) 3FG4: 6 vs. Auburn (11/7/23) FT: 4 vs. Kansas City (11/14/23) FTA: 5 vs. Auburn (11/7/23) Rebounds: 8 vs. Auburn (11/7/23) Assists: 2 vs. Auburn (11/7/23) Blocks: 2 vs. John Brown (11/9/23) Blocks: 2 vs. John Brown (11/9/23) vs. John Brown (11/9/23) Steals: 2 vs. Auburn (11/7/23) vs. John Brown (11/9/23) Minutes Played: 31 vs. Auburn (11/7/23)

CAREER HIGHS

 $\begin{array}{l} \mbox{Points:} & -28 \ \mbox{s. lowa State (3/9/23)} \\ \mbox{FG:} & -10 \ \mbox{s. lowa State (3/9/23)} \\ \mbox{FG:} & -14 \ \mbox{s. lowa State (3/9/23)} \\ \mbox{FG:} & -17 \ \mbox{s. lowa State (3/9/23)} \\ \mbox{FG:} & -8 \ \mbox{s. Texas Tech (2/5/22), vs. lowa State (3/9/23)} \\ \mbox{FT:} & -10 \ \mbox{s. lowa State (1/11/22)} \\ \mbox{FT:} & -10 \ \mbox{s. oklahoma State (1/11/22)} \\ \mbox{FT:} & -10 \ \mbox{s. oklahoma State (1/11/22)} \\ \mbox{FT:} & -10 \ \mbox{s. oklahoma State (1/11/22)} \\ \mbox{Ft:} & -12 \ \mbox{s. TCU (3/4/21)} \\ \mbox{Assists:} & -4 \ \mbox{s. OLLA (11/20/22), at \ \mbox{KSU (2/21/23)} \\ \mbox{Turnovers:} & -3, \ \mbox{s. Syracus (3/21/21)} \\ \mbox{Blocks:} & -5 \ \mbox{s. Pittsburgh (11/12/21)} \\ \mbox{Steals:} & -3, \ \mbox{free times} \\ \mbox{Minutes Played:} & -48 \ \mbox{s. oklahoma (2/13/21)} \\ \end{array}$

MISCELLANEOUS

	23-24	BU RECO
Double-Figure Points:	2	17-3
20+ Points:	_	1-1
5+ Assists:	_	_
Led team in Points:	_	3-1
Led team in Rebounds:	1	10-4
Led team in Assists:	_	2-0
Led team in Blocks:	1	15-5
Led team in Bench Points:	_	_

BRIDGES NOTEBOOK

- Transfer from West Virginia, has started 86-straight games dating back to his time at West Virginia
- Had a team-high eight rebounds to go along with 13 points in season-opening win over Auburn (11/7/23)
- BU's lone returning starter from last year's team, and only returning player who averaged more than 20-minutes per game.
- Named to the Julius Erving Preseason Top-20
- Preseason All-Big 12 Honorable Mention
- One of two players to start all 34 games for the Bears in 2022-23 (Flo Thamba)
- Led the team in rebounds (192) and blocks (35) in 2022-23
- Averaged 9.5 points and 7.0 rebounds in two NCAA Tournament games at West Virginia.
- Set a career high with 28 points on 10 of 11 shooting setting a Big 12 Tournament Record for 3 pt FG % (7-8, .875)
- Notched a team high 18 points and pulled down 8 rebounds to lead BU past No. 8 Texas (2/25/23)
- Capped a nine-game double-figure scoring streak with a team-high 18 points against Texas Tech (2/4/23)
- Notched a double-double (10 points & 11 rebs) in return to WVU (1/11/23)
- Was BU's third-leading scorer in Canada Basketball's inaugural GLOBL JAM Tournament (9.8 PPG) in 2022
- Was the only player to start all 33 games for the Mountaineers in 2021-22
- Finished second on the team in rebounds per game (4.6) and fourth in points per game (8.4)
- Notched 11 double-figure scoring games with WVU in 2021-22
- Named to the 2020-21 All-Big 12 Freshman Team after averaging 5.9 points and 3.6 rebounds
- Shot 46.9 percent from the field and 40.9 percent from three-point range as a freshman
- Improved his free throw percentage from .714 in 2020-21 to .823 in 2021-22
- Scored 19 points and grabbed two steals in his first-career start at Oklahoma (1/2/21)
- Set career highs with 22 points and 12 rebounds in his first career double-double vs. TCU (3/4/21)
- Led Fairmont Senior High School to four-straight state championship games, winning two
- Captain of the Class AA Boys All-State Basketball First Team by the West Virginia Sports Writers Association
- Won the Bill Evans Award in 2019, given annually to the state player of the year in West Virginia

OPPONENT	DATE	GS	MIN	FG	3FG	FT	OR-DR-TR	PF	Α	Т	В	S	PTS
vs. Auburn	11/7	*	31	4/10	2/6	3/5	1-7-8	1	2	0	1	2	13
JOHN BROWN	11/9	*	22	2/4	0/2	0/0	2-0-2	1	2	2	1	2	4
GARDNER-WEBB	11/12	*	23	1/4	0/0	0/0	3-2-5	2	0	0	1	1	2
KANSAS CITY	11/14	*	18	3/6	2/3	4/4	2-24	2	1	0	2	0	12
vs. Oregon State	11/22												
vs. Pitt or Florida	11/24												
NICHOLLS	11/28												
NORTHWESTERN STATE	12/2												
SETON HALL	12/5												
vs. Michigan State	12/16												
vs. Duke	12/20												
MISSISSIPPI VALLEY	12/22												
CORNELL	1/2												
at Oklahoma State	1/6												
BYU	1/9												
CINCINNATI	1/13												
at Kansas State	1/16												
at Texas	1/20												
TCU	1/27												
at UCF	1/31												
IOWA STATE	2/3												
TEXAS TECH	2/6												
at Kansas	2/10												
OKLAHOMA	2/13												
at West Virginia	2/17												
at BYU	2/20												
HOUSTON	2/24												

				Field G	oals	3-Poi	nt	F-Thro	ws		Rebo	unds							Sco	ring
SEASON	TEAM	GP-GS	MIN/AVG	FG-FGA	FG%	3FG-3FGA	3FG%	FT-FTA	FT%	OFF	DEF	тот	AVG	PF-FO	Α	то	BLK	STL	PTS	AVG
2020-21	WVU	28-19	508/18.1	59-119	.496	27-66	.409	20-28	.714	49	52	101	3.6	46-0	9	14	12	14	165	5.9
2021-22	WVU	33-33	885/26.8	95-222	.428	37-114	.325	51-62	.823	66	91	157	4.8	65-1	26	24	22	32	278	8.4
2022-23	Baylor	34-34	927/27.3	125-247	.506	36-111	.324	63-81	.778	81	111	192	5.6	77-1	35	36	35	30	349	10.3
2023-24	Baylor	4-4	95/23.6	10-24	.417	4-11	.364	7-9	.778	8	11	19	4.8	6-0	5	2	5	5	31	7.8
TOTAL FO	R Baylor	38-38	1021/26.9	135-271	.498	40-122	.328	70-90	.778	89	122	211	5.6	83-1	40	38	40	35	380	10.0
тот	AL	99-90	2414/24.4	289-612	.472	104-302	.344	141-180	.783	204	265	469	4.7	194-2	75	76	74	81	823	8.3

2/26

3/2

3/4


3/9

at TCU

TEXAS

KANSAS

at Texas Tech



10 - RAYJ DENNIS

G • 6-2 • 185 • RSR. • TR Plainfield, ill. (OSWEGO EAST HS / TOLEDO)

SEASON HIGHS

Points: 16 vs. John Brown (11/9/23) FG: 8 vs. John Brown (11/9/23) FGA: 12 vs. John Brown (11/9/23) 3FGA: 1 vs. Auburn (11/7/23) 3FGA: 1 vs. John Brown (11/9/23) FT: 2 vs. Auburn (11/7/23) FT: 2 vs. Auburn (11/7/23) Rebounds: 5 vs. Gardner-Webb (11/12/23) Assists: 8 vs. John Brown (11/9/23) vs. Kansas City (11/14/23) Turnovers: 7 vs. Auburn (11/7/23) Blocks: – Steals: 6 vs. John Brown (11/9/23) Minutes Played: 29 vs. Auburn (11/7/23)

CAREER HIGHS

Points: — 32 at Ball State (3/3/23)
FG: — 10; Four Times
FGA: — 12 vs. Oakland (11/16/22)
3FG: — 4 vs. Utah State (1/18/20)
3FGA: — 10 vs. Kansas City (11/21/22)
FT: — 15 vs. Canisius (12/10/22)
FTA: — 20 vs. Canisius (12/10/22)
Rebounds: – 10; Four Times
Assists: – 12 vs. Oakland (11/16/22)
Turnovers: – 7, twice; vs. Ohio (2/8/22) and vs. Auburn (11/7/23)
Blocks: — 2 vs. Ohio (1/17/23)
Steals: — 6 vs. John Brown (11/9/23)
Minutes Played: — 39 vs. Central Michigan (3/10/22); vs. Michigan
(3/14/23)

MISCELLANEOUS

WIJGELLANEUUJ		
	23-24	BU RECORD
Double-Figure Points:	3	3-0
20+ Points:	_	_
5+ Assists:	2	2-0
Led team in Points:	-	-
Led team in Rebounds:	-	_
Led team in Assists:	3	3-0
Led team in Blocks:	_	_
Led team in Steals:	1	1-0
Led team in Bench Points:	-	-

DENNIS NOTEBOOK

- Redshirt senior transfer from Toldeo
- Preseason All-Big 12 Honorable Mention, tied for the eighth longest tenured acti ve player (131 career games)
- Scored in double figures in 52 of the last 53 games (3 at Baylor)
- Scored a BU-career high 16 poinst against and set a new career high with 6 steals against John Brown (11/9/23)
- Scored nine of his 15 points in the second half, including a big three-pointer to tie the game at 77, part of an 11-0 run vs. Auburn (11/7/23)
- Unanimous MAC Player of the year in 2022-23 (Avg. 19.5 points (2nd in the MAC), 5.8 Asst. & 1.5 steals per game)
- His 683 points in 2022-23 tied for the second-most in Toledo history
- 10th nationally in assist-turnover ratio in 2022-23 (3.0)
- Lute Olson Player of the Year and Lou Henson Mid-Major Player of the Year finalist in 2022-23
- MAC All-Tournament Team honoree in 2022-23
- Helped the Rockets tie a school record with 27 wins en route to a third-straight outright MAC Championship
- Has appeared in every possible game in four seasons with Boise State (2019-21) and Toledo (2021-23) (129-straight games)
- \bullet Ranked third in the MAC with a 1.83 assist-turnover ratio in 2021-22
- \bullet Led Boise State in steals (34) and assists per game (2.9) in 2020-21
- Started 15 of 34 games as a true freshman at Boise State in 2019-20
- Three-star recruit out of high school, McDonald's All-America nominee
- RayJ is an avid golfer
- His dad, Ray, played college baseball at TCU

2023-24 GAME-BY-GAME

	OPPONENT	DATE	GS	MIN	FG	3FG	FT	OR-DR-TR	PF	Α	Т	В	S	PTS
	vs. Auburn	11/7	*	29	6/10	1/1	2/2	0-4-4	4	2	7	2	2	15
	JOHN BROWN	11/9	*	25	8/12	0/2	0/0	0-3-3	1	8	4	0	6	16
	GARDNER-WEBB	11/12	*	29	4/12	0/2	1/2	1-4-5	2	4	4	0	0	9
	KANSAS CITY	11/14	*	24	5/7	1/3	0/0	0-3-3	2	8	2	0	0	11
	vs. Oregon State	11/22												
	vs. Pitt or Florida	11/24												
	NICHOLLS	11/28												
	NORTHWESTERN STATE	12/2												
	SETON HALL	12/5												
	vs. Michigan State	12/16												
	vs. Duke	12/20												
	MISSISSIPPI VALLEY	12/22												
	CORNELL	1/2												
	at Oklahoma State	1/6												
	BYU	1/9												
	CINCINNATI	1/13												
	at Kansas State	1/16												
	at Texas	1/20												
	TCU	1/27												
	at UCF	1/31												
	IOWA STATE	2/3												
	TEXAS TECH	2/6												
	at Kansas	2/10												
3)	OKLAHOMA	2/13												
	at West Virginia	2/17												
	at BYU	2/20												
igan	HOUSTON	2/24												
	at TCU	2/26												
	KANSAS	3/2												
	TEXAS	3/4												
CORD	at Texas Tech	3/9												
·0														
-														
·0														
_														

DENNIS Ravi

				Field Go	als	3-Poir	nt	F-Thro	ws		Rebo	unds							Scor	ring
SEASON	TEAM	GP-GS	MIN/AVG	FG-FGA	FG%	3FG-3FGA	3FG%	FT-FTA	FT%	OFF	DEF	тот	AVG	PF-FO	Α	то	BLK	STL	PTS	AVG
2019-20	Boise	32-15	559/17.5	42-117	.359	20-77	.260	28-35	.800	4	52	56	1.8	36-0	57	30	2	13	132	4.1
2020-21	Boise	28-25	762/27.2	92-208	.442	23-79	.291	33-48	.688	6	77	83	3.0	58-1	80	40	5	34	240	8.6
2021-22	UT	34-34	1145/33.7	173-344	.503	27-84	.321	58-81	.716	36	156	192	5.6	68-0	139	76	2	29	431	12.7
2022-23	UT	35-35	1184/33.8	265-547	.484	53-145	.366	100-130	.769	28	124	152	4.3	68-0	202	68	6	52	683	19.5
2023-24	Baylor	4-4	107/26.8	23-41	.561	2-8	.250	3-4	.750	1	14	15	3.8	9-0	22	17	0	8	51	12.8
TOTAL FO	R Baylor	4-4	107/26.8	23-41	.561	2-8	.250	3-4	.750	1	14	15	3.8	9-0	22	17	0	8	51	12.8
тот	AL	133-113	3757/28.2	595-1257	.473	125-393	.318	222-298	.745	75	423	498	3.7	239-1	500	231	15	136	1537	11.6



12 – DANTWAN GRIMES

G • 6·2 • 190 • RJR. • RS OCALA, FLA.

(PHS ACADEMY / KILGORE)

SEASON/CAREER HIGHS

 Points: 6 vs. John Brown (11/9/23) vs. Kansas City (11/14/23)

 FG: 2; three times

 FGA: 4 vs. John Brown (11/9/23)

 3FG: 0

 3FGA: 1 vs. John Brown (11/9/23) vs. Kansas City (11/14/23)

 FT: 2 vs. John Brown (11/9/23), vs. Kansas City (11/14/23)

 FTA: 2 vs. John Brown (11/9/23), vs. Kansas City (11/14/23)

 Rebounds: 4 vs. Kansas City (11/14/23)

 Assists: 2 vs. John Brown (11/9/23) vs. vs. Gardner-Webb (11/12)

 Turnovers: 0

 Blocks:

 Steals: 2 vs. John Brown (11/9/23)) vs. Kansas City (11/14/23)

 Minutes Played: 14 vs. John Brown (11/9/23)

 MISSCELLANEOUS


	2023-24	RO KECOKD
Double-Figure Points:	_	_
20+ Points:	_	_
5+ Assists:	_	_
Led team in Points:	_	_
Led team in Rebounds:	_	_
Led team in Assists:	-	_
Led team in Bench Points:	-	_

GRIMES NOTEBOOK

- Redshirt junior transfer guard from Kilgore College
- Came off the bench to play nine minutes against Gardner-Webb with a +8 rating to help the Bears secure a win against the Runnin' Bulldogs (11/12)
- Elected to take a redshirt year in 2022-23
- Played the third-most minutes at Canada Basketball's inagural GLOBL Jam tournament in July of 2022
- Scored 10 points in the semifinals against Canada and 11 points in the finals against Brazil
- His 4.2 assists in five games in Canada ranked second on the team
- Started 53 games in two seasons with the Rangers
- Second-Team NJCAA All American in 2021-22
- Led the team in points per game (14.1), assists per game (3.2), and was fourth on the team in rebounds per game (4.1)
- Helped the team to a 31-3 (17-2) record, finishing the year as the No. 3-ranked team in Division I
- Led the Rangers to the 2021-22 Region XIV regular-season and tournament championships
- Named 2022 Region XIV Tournament's Most Valuable Player, averaging 14.7 points, 4.7 steals and 1.7 assists
- Averaged 9.5 points, 5.0 rebounds and a team-leading 3.5 assists in two games at the National Tournament
- Started 19 of 23 games in a COVID-shortened season as a freshman at Ranger in 2021
- As a freshman in 2021, he helped the Rangers to a 17-6 record and a return to the National Tournament for the first time since 2013
- Averaged 16.6 points, 3.8 rebounds, 1.8 assists and 1.8 steals in 37 games for Vanguard High School in Ocala, Fla., in 2019.

2023-24 GAME-	BY-G/	١ME											
OPPONENT	DATE	GS	MIN	FG	3FG	FT	OR-DR-TR	PF	Α	Т	В	S	PTS
vs. Auburn	11/7		3	0/2	0/0	0/0	1-0-1	0	0	0	0	0	0
JOHN BROWN	11/9		14	2/4	0/1	2/2	0-2-2	1	2	0	0	2	6
GARDNER-WEBB	11/12		9	2/2	0/0	0/0	0-3-3	0	2	0	0	0	4
KANSAS CITY	11/14		12	2/3	0/1	2/2	0-4-4	1	3	0	0	2	6
vs. Oregon State	11/22												
vs. Pitt or Florida	11/24												
NICHOLLS	11/28												
NORTHWESTERN STATE	12/2												
SETON HALL	12/5												
vs. Michigan State	12/16												
vs. Duke	12/20												
MISSISSIPPI VALLEY	12/22												
CORNELL	1/2												
at Oklahoma State	1/6												
BYU	1/9												
CINCINNATI	1/13												
at Kansas State	1/16												
at Texas	1/20												
TCU	1/27												
at UCF	1/31												
IOWA STATE	2/3												
TEXAS TECH	2/6												
at Kansas	2/10												
OKLAHOMA	2/13												
at West Virginia	2/17												
at BYU	2/20												
HOUSTON	2/24												
at TCU	2/26												
KANSAS	3/2												
TEXAS	3/4												
at Texas Tech	3/9												

GRIMES	5, Dan	twan																		
				Field G	ioals	3-Poii	nt	F-Th	rows	I	Rebo	ounds	5						Sco	ring
SEASON	TEAM	GP-GS	MIN/AVG	FG-FGA	FG%	3FG-3FGA	3FG%	FT-FTA	FT%	OFF	DEF	тот	AVG	PF-FO	A	то	BLK	STL	PTS	AVG
2023-24	Baylor	4-0	38/9.6	6-11	.545	0-2	.000	4-4	1.000	1	9	10	2.5	2-0	7	0	0	4	16	4.0
тот	AL	4-0	38/9.6	6-11	.545	0-2	.000	4-4	1.000	1	9	10	2.5	2-0	7	0	0	4	16	4.0



1 – MIRO LITTLE

G • 6-4 • 185 • FR. • HS TAMPERE, FINLAND (SUNRISE CHRISTIAN ACADEMY)

SEASON/CAREER HIGHS

Points: 8 vs. Kansas City (11/14/23) FG: 2 vs. John Brown (11/9/23), vs. vs. Kansas City (11/14/23) FG: 3 vs. John Brown (11/9/23), vs. vs. Kansas City (11/14/23) 3FG: 1 vs. Kansas City (11/14/23) FF: 3 vs. Kansas City (11/14/23) FT: 4 vs. Kansas City (11/14/23) Rebounds: 3 vs. Kansas City (11/14/23) Assists: 2 vs. Auburn (11/7/23) Rurnovers: 2 vs. Auburn (11/7/23) vs. Kansas City (11/14/23) Blocks: – Steals: 0 Minutes Played: 15 vs. John Brown (11/9/23)

MISCELLANEOUS

	23-24	BU RECORD
Double-Figure Points:	_	_
Double-Figure Assists:	_	_
Double-Doubles:	_	_
20+ Points:	_	_
5+ Assists:	_	_
Led team in Points:	_	_
Led team in Rebounds:	_	_
Led team in Assists:	_	_
Led team in Blocks:	_	_
Led team in Bench Points:	1	1-0

LITTLE NOTEBOOK

• Freshman from Tampere, Finland

- Played five games with the Finnish National team at the 2023 FIBA World Cup
 - The youngest player to ever compete for the Finnish National Team
 - Averaged 5.0 points and 4.6 assists in 17.5 minutes per game
 - Tallied 9 assists in the classification round against Venezuela, and 10 points in the classification round against Cape Verde
 - Participated in the 2022 FIBA U18 European Championships, averaging 15.6 points, 4.0 assists and 9.4 rebounds
 - Played with the senior team in the 2022 FIBA EuroBasket Championships, helping them to a quarterfinal berth against Spain
 - Participated in the 2022 Adidas Next Generation Tournament in Patras, Greece, where he averaged 23 points, 8.3 rebounds and
- 4.3 assists in four games

at Texas Tech

- In 2021 at the U18 Nordic Championship, Little averaged 17.8 points, 7.3 rebounds and 4.8 assists.
- A four-star point guard, was one of the most highly regarded internmational prospects in his class

• The third player to sign with Baylor via Sunrise Christian in the last five years, joining Jordan Turner (2019) and 2021 Big 12 Preseason Freshman of the Year Kendall Brown (2021).

2023-24 GAME-	BY-G/	١ME											
OPPONENT	DATE	GS	MIN	FG	3FG	FT	OR-DR-TR	PF	Α	Т	В	S	PTS
vs. Auburn	11/7		2	1/1	0/0	0/0	0-1-1	2	0	2	0	0	2
JOHN BROWN	11/9		15	2/3	0/1	1/2	1-0-1	2	1	1	0	0	5
GARDNER-WEBB	11/12		4	0/1	0/1	0/0	0-1-1	0	0	0	0	0	0
KANSAS CITY	11/14		9	2/3	1/2	3/4	1-2-3	1	0	2	0	0	8
vs. Oregon State	11/22												
vs. Pitt or Florida	11/24												
NICHOLLS	11/28												
NORTHWESTERN STATE	12/2												
SETON HALL	12/5												
vs. Michigan State	12/16												
vs. Duke	12/20												
MISSISSIPPI VALLEY	12/22												
CORNELL	1/2												
at Oklahoma State	1/6												
BYU	1/9												
CINCINNATI	1/13												
at Kansas State	1/16												
at Texas	1/20												
TCU	1/27												
at UCF	1/31												
IOWA STATE	2/3												
TEXAS TECH	2/6												
at Kansas	2/10												
OKLAHOMA	2/13												
at West Virginia	2/17												
at BYU	2/20												
HOUSTON	2/24												
at TCU	2/26												
KANSAS	3/2												
TEXAS	3/4												

LITTL	E, Miro																			
				Field G	Goals	3-Poi	nt	F-Thr	ows		Rebo	unds	5						Sco	oring
SEASO	N TEAM	GP-GS	MIN/AVG	FG-FGA	FG%	3FG-3FGA	3FG%	FT-FTA	FT%	OFF	DEF	тот	AVG	PF-FO	A	то	BLK	STL	PTS	AVG
2023-2	4 Baylor	4-0	29/7.4	5-8	.625	1-4	.250	4-6	.667	2	4	6	1.5	5-0	1	5	0	0	15	3.8
т	TAL	4-0	29/7.4	5-8	.625	1-4	.250	4-6	.667	2	4	6	1.5	5-0	1	5	0	0	15	3.8

3/9



33 – CALEB LOHNER

F • 6-8 • 235 • SR. • 1L FLOWER MOUND, TEXAS (WASATCH ACADEMY / BYU)

SEASON HIGHS

Points: 4 vs. John Brown (11/9/23) FG: 2 vs. John Brown (11/9/23) FGA: 3 vs. John Brown (11/9/23) 3FG: -3FGA: -FT: 1 vs. Kansas City (11/14/23) FTA: 2 vs. Kansas City (11/14/23) Rebounds: 6 vs. Kansas City (11/14/23) Assists: 1 vs. Auburn (11/7/23) vs. John Brown (11/9/23) Turnovers: 1 vs. John Brown (11/9/23) Blocks: 1 vs. John Brown (11/9/23), vs. Kansas City (11/14/23) Steals: 1 vs. Gardner-Webb (11/12/23) Minutes Played: 16 vs. Kansas City (11/14/23)

CAREER HIGHS

Points: – 20 vs. Long Beach State (3/16/22)
FG: - 9 vs. Long Beach State (3/16/22)
FGA: — 12 vs. San Diego State (11/12/21)
3FG: - 5, at Pacific (2/18/21)
3FGA: — 6 at Pacific (2/18/21)
FT: - 4 at Pepperdine (1/27/21), at LMU (2/20/21), at Missouri St. (12/4/21)
FTA: - 7, at LMU (2/20/21)
Rebounds: – 14 vs. South Florida (12/22/21)
Assists: - 6 vs. Portland (1/21/22)
Turnovers: - 5 vs. Utah (12/12/20)
Blocks: – 2 vs. UNI (3/19/22)
Steals: - 4 vs. Westminster (UT) (11/25/20)
Minutes Played: - 35 at Pepperdine (2/12/22) vs. UCLA (3/20/21); vs.
Pepperdine (3/8/21)

MISCELLANEOUS		
	23-24	BU RECORD
Double-Figure Points:	-	1.1
2+ Blocks:	_	_
Led team in Points:	_	_
Led team in Rebounds:	_	1-0
Led team in Blocks:	_	1-0
Led team in Bench Points:	_	3-2

LOHNER NOTEBOOK

- 6-foot-8 athletic transfer forward from BYU; played in 62 games with 44 starts over two seasons in Provo.
- One of three Bears to appear in all 34 games last season
- Scored a season-high 13 points to help lead Baylor past UCSB in the opening round of the NCAA Tournament (3/17/23)
- Notched his first double digit scoring effort at BU with 11 points against No. 16 Virginia (11/18/22)
 - Set a Baylor career high with 10 rebounds against Northern Colorado (11/14/22)
 - Led the Bears with 6.6 rebounds per game in five games at Canada Basketball's GLOBL JAM in July of 2022
- Helped BYU to a 44-18 record during his two years
- Averaged 7.0 points and 6.7 rebounds in two seasons with the Cougars
- Played in 35 games with 31 starts in 2021-22, finishing second on the team with 6.4 rebounds and 7.0 points per game
- Recorded nine double-figure scoring efforts in 2021-22
- Had nine points and season highs in rebounds (11) and assists (5) in a 77-58 NIT quarterfinal loss to Washington State
- Scored a career high 20 against Long Beach State in the opening round of the NIT
- Led the team in rebounding 13 times in 2021-22, including six of his seven double-digit rebounding performances
- Pulled down a career high 14 rebounds against South Florida (12/22/21)
- Played in 27 games with 13 starts as a freshman in 2020-21
- Averaged 7.0 points, 7.1 rebounds and 1.2 blocks per game in 2020-21
- Shot a career-best 33 percent from three-point-range in 23.8 minutes per game
- Scored six points and grabbed a team leading 10 rebounds in the NCAA First Round against UCLA (3/20/21)
- Played at Wasatch Academy in Utah from 2018-20
- Helped lead the Tigers to a 27-2 record, averaging 14.5 points, 5.8 rebounds, 1.7 assists and 1.3 steals as a senior
- Helped Wasatch to a 26-3 record with a bid to the GEICO High School Nationals
- Played his freshman and sophomore seasons for Flower Mound High School in Flower Mound, Texas

OPPONENT	DATE	GS		FG	3FG	FT	OR-DR-TR	PF	Α	Т	В	S
vs. Auburn	11/7		12	0/0	0/0	0/0	1-1-2	0	1	0	0	0
JOHN BROWN	11/9		12	2/3	0/0	0/0	3-2-5	0	1	0	1	0
GARDNER-WEBB	11/12		14	1/2	0/0	2/2	2-2-4	0	0	0	0	1
KANSAS CITY	11/14		16	1/3	0/0	1/2	3-3-6	2	0	1	1	0
vs. Oregon State	11/22											
vs. Pitt or Florida	11/24											
NICHOLLS	11/28											
NORTHWESTERN STATE	12/2											
SETON HALL	12/5											
vs. Michigan State	12/16											
vs. Duke	12/20											
MISSISSIPPI VALLEY	12/22											
CORNELL	1/2											
at Oklahoma State	1/6											
BYU	1/9											
CINCINNATI	1/13											
at Kansas State	1/16											
at Texas	1/20											
TCU	1/27											
at UCF	1/31											
IOWA STATE	2/3											
TEXAS TECH	2/6											
at Kansas	2/10											
OKLAHOMA	2/13											
at West Virginia	2/17											
at BYU	2/20											
HOUSTON	2/24											
at TCU	2/26											
KANSAS	3/2											
TEXAS	3/4											
at Texas Tech	3/9											

LOHNER	, Caleb)																		
	Field Goals 3-Point F-Throws Rebounds								Scoring											
SEASON	TEAM	GP-GS	MIN/AVG	FG-FGA	FG%	3FG-3FGA	3FG%	FT-FTA	FT%	OFF	DEF	тот	AVG	PF-FO	Α	то	BLK	STL	PTS	AVG
2020-21	BYU	27-13	643/23.8	67-143	.469	19-57	.333	36-54	.667	49	144	193	7.1	69-4	32	43	2	19	189	7.0
2021-22	BYU	35-31	811/23.2	100-237	.422	13-61	.213	31-56	.554	64	159	223	6.4	98-2	39	59	7	15	244	7.0
2022-23	Baylor	34-0	416/12.2	41-75	.547	4-16	.250	23-36	.639	38	81	119	3.5	64-1	10	30	1	19	109	3.2
2023-24	Baylor	4-0	55/13.8	4-8	.500	0-0	.000	3-4	.750	9	8	17	4.3	2-0	2	1	2	1	11	2.8
TOTAL FO	R Baylor	38-0	471/12.4	45-83	.542	4-16	.250	26-40	.650	47	89	136	3.6	66-1	12	31	3	20	120	3.2
тот	AL	100-44	1926/19.3	212-463	.458	36-134	.269	93-150	.620	160	392	552	5.5	233-7	83	133	12	54	553	5.5



13 – LANGSTON LOVE

G • 6-5 • 210 • RSO. • 1L UNIVERSAL CITY, TEXAS (MONTVERDE ACADEMY)

SEASON HIGHS Points: 20 vs. John Brown (11/9/23) FG: 8 vs. John Brown (11/9/23) FG: 14 vs. John Brown (11/9/23) 3FG: 2 vs. Auburn (11/7/23), vs. John Brown (11/9/23) 3FG: 4 vs. Auburn (11/7/23), vs. John Brown (11/9/23) 3FG: 5 vs. Gardner-Webb (11/12/23) FT: 7 vs. Gardner-Webb (11/12/23) Rebounds: 3 vs. John Brown (11/9/23), vs. Kansas City (11/ Assists: 1, three times Turnovers: 2 vs. Auburn (11/7/23) vs. John Brown (11/9/23)

Steals: 1 vs. Auburn (11/7/23) vs. John Brown (11/9/23) Minutes Played: 28 vs. Gardner-Webb (11/12/23)

CAREER HIGHS

Blocks: -

Points: 20 vs. Tarleton (12/6/22) vs. John Brown (11/9/23) FG: 8 vs. John Brown (11/9/23) FGA: 15 vs. Tarleton (12/6/22) 3FG: 2, eight times, last vs. John Brown (11/9/23) 3FGA: 6 vs. Tarleton (12/6/22) FT: 7 vs. Gardner-Webb (11/12/23) FTA: 8 vs. Gardner-Webb (11/12/23) Rebounds: 8 vs. MVSU (11/7/22) Assists: 4 vs. Texas Tech (2/4/23), vs. WVU (2/13/23) Turnovers: 3 vs. Tarleton (12/6/22) vs. Iowa State (12/31/22) Blocks: 1, three times Steals: 2, three times Minutes Played: 35 vs. Tarleton (12/6/22)

MISCELLANEOUS


	2023-24	BU RECORD
Double-Figure Points:	2	10-2
20+ Points:	1	2-0
5+ Assists:	-	_
Led team in Points:	1	1-0
Led team in Rebounds:	_	_
Led team in Assists:	_	_
Led team in Bench Points:	3	10-1

LOVE NOTEBOOK

- Redshirt sophomore guard from Universal City, Texas
- Tallied double-figures in back-to-back games matching a career-higg with 20 points against John Brown (11/9/23)
 - Tallied 11 points on 4-of-7 shooting (.571) in a home win over No. 8 Texas
 - Scored 19 points on .778 shooting, including a pair of threes, helping the Bears beat Oklahoma (2/8/23)
 - Led the team in bench points for a sixth time with 11 points to help lift BU to a win over Kansas (1/23/23)
 - Went 5-of-6 with 17 points to help the short-handed Bears past Nicholls (12/28/22)
- Had a career night in his first career start, scoring 20 points with 6 rebs., 2 assists and 2 steals to lift the short-handed Bears past Tarleton (12/6)
- Notched his third-career game in double figures, scoring 10 points to help lift the Bears over No. 14 Gonzaga (12/2/22)
- Scored 13 points against MVSU (11/7/22), which are the most in a BU debut since LJ Cryer had 17 against UL on 11/28/2020
- Became the first player with 10+ points and 8+ rebounds in his BU debut since MaCio Teague against Central Arkansas (11/5/19)
- Suffered a torn ACL in a private scrimmage prior to 2021-22 and missed the full season
- Four-star guard ranked No. 28 in 2021 recruiting class (ESPN100)
- Attended Montverde Academy in Florida, signed with Baylor in Nov. 2020 as part of highest-ranked recruiting class in program history (No. 4 by ESPN)
- Helped Montverde Academy to a 24-1 record and MaxPreps National Championship as a senior in 2020-21
- Participated in 2021 USA Basketball Men's U19 World Cup Team Training Camp
- Played in 2019 USA Basketball Men's Junior National Team minicamps
- Played first two high school seasons at Cibolo Steele High School before transferring to Montverde
- Averaged 23.1 points and 7.8 rebounds to help Steele to Class 6A state semifinals as a sophomore in 2018-19

OPPONENT	DATE	GS	MIN	FG	3FG	FT	OR-DR-TR	PF	Α	Т	В	S
vs. Auburn	11/7		20	3/9	2/4	2/3	1-1-2	1	1	0	0	1
JOHN BROWN	11/9		20	8/14	2/4	2/2	2-1-3	0	1	2	0	1
GARDNER-WEBB	11/12		28	2/9	0/1	7/8	0-2-2	3	0	1	1	0
KANSAS CITY	11/14		25	2/6	0/2	2/2	0-3-3	3	1	1	0	0
vs. Oregon State	11/22											
vs. Pitt or Florida	11/24											
NICHOLLS	11/28											
NORTHWESTERN STATE	12/2											
SETON HALL	12/5											
vs. Michigan State	12/16											
vs. Duke	12/20											
MISSISSIPPI VALLEY	12/22											
CORNELL	1/2											
at Oklahoma State	1/6											
BYU	1/9											
CINCINNATI	1/13											
at Kansas State	1/16											
at Texas	1/20											
TCU	1/27											
at UCF	1/31											
IOWA STATE	2/3											
TEXAS TECH	2/6											
at Kansas	2/10											
OKLAHOMA	2/13											
at West Virginia	2/17											
at BYU	2/20											
HOUSTON	2/24											
at TCU	2/26											
KANSAS	3/2											
TEXAS	3/4											
at Texas Tech	3/9											

LOVE, L	angst	ton																		
				Field G	oals	3-Poi	nt	F-Thr	ows		Rebo	unds	5						Sco	ring
SEASON	TEAM	GP-GS	MIN/AVG	FG-FGA	FG%	3FG-3FGA	3FG%	FT-FTA	FT%	OFF	DEF	тот	AVG	PF-FO	Α	то	BLK	STL	PTS	AVG
2022-23	Baylor	30-2	501/16.7	64-148	.432	24-66	.364	38-55	.691	27	39	66	2.2	46-0	24	21	4	12	190	6.3
2023-24	Baylor	4-0	93/23.3	15-38	.395	4-11	.364	13-15	.867	3	7	10	2.5	7-0	3	4	1	2	47	11.8
тоти	۹L	34-2	594/17.5	79-186	.425	28-77	.364	51-70	.729	30	46	76	2.2	53-0	27	25	5	14	237	7.0



21 – YVES MISSI F • 7-0 • 235 • FR. • HS

YAOUNDE, CAMEROON (PROLIFIC PREP)

SEASON/CAREER HIGHS

Points: 11 vs. Gardner-Webb (11/12/23) FG: 5 vs. Gardner-Webb (11/12/23) FGA:8 vs. Gardner-Webb (11/12/23) 3FG: -3FGA: -FT: 4 vs. Auburn (11/7/23) FTA: 6 vs. Auburn (11/7/23) Rebounds: 8 vs. Gardner-Webb (11/12/23) Assists: 1 vs. Kansas City (11/14/23) Turnovers: 1 vs. Auburn (11/7/23) vs. Gardner-Webb (11/12/23) Blocks: 5 vs. Gardner-Webb (11/12/23) Steals: 2 vs. Auburn (11/7/23) vs. John Brown (11/9/23) Minutes Played: 23 vs. Gardner-Webb (11/12/23)

MISCELLANEOUS

	2023-24	BU RECORD
Double-Figure Points:	3	3-0
20+ Points:	_	_
5+ Assists:	_	_
Led team in Points:	_	_
Led team in Rebounds:	1	1-0
Led team in Assists:	_	_
Led team in Bench Points:	1	1-0

MISSI NOTEBOOK

at Texas Tech

- Athletic 7-foot center from Yaounde, Cameroon by way of Prolific Prep in California
- Established career highs in blocks (5), points (11) and rebounds (8) helping BU to a win over Gardner-Webb.
 - Tallied 10 points, 2 steals and 2 blocks in his collegiate debut against Auburn (11/7/23)
 - Averaged 9.3 points, 8.7 rebounds and 1.3 blocks per game at Prolific Prep
 - The No. 2 prospect in the state of California according to ESPN
 - Participated in the 2023 Nike Hoop Summit, where he played with fellow signee Miro Little on the World Select Team
 - Missi and Little played against Ja'Kobe Walter and Team USA, with Team USA getting the 90-84 win
 - Helped his team win The Grind Session World Championship, earning a spot in the GEICO High School Nationals tournament
 - In December, he also helped Prolific Prep win the 2022 John Wall Holiday Invitational

• His brother, Steve Moundou-Missi, was a three-time All-Ivy League selection at Harvard, in addition to being the 2015 Ivy League Defensive Player of the Year

2023-24 GAME-	BY-G/	ME											
OPPONENT	DATE		MIN	FG	3FG	FT	OR-DR-TR	PF	Α	Т	В	S	PTS
vs. Auburn	11/7		18	3/5	0/0	4/6	0-0-0	4	0	1	2	2	10
JOHN BROWN	11/9		21	4/6	0/0	2/4	4-2-6	1	0	0	3	2	10
GARDNER-WEBB	11/12	*	23	5/8	0/0	1/2	4-4-8	2	0	1	5	1	11
KANSAS CITY	11/14	*	17	1/4	0/0	0/5	3-2-5	2	1	0	1	1	2
vs. Oregon State	11/22												
vs. Pitt or Florida	11/24												
NICHOLLS	11/28												
NORTHWESTERN STATE	12/2												
SETON HALL	12/5												
vs. Michigan State	12/16												
vs. Duke	12/20												
MISSISSIPPI VALLEY	12/22												
CORNELL	1/2												
at Oklahoma State	1/6												
BYU	1/9												
CINCINNATI	1/13												
at Kansas State	1/16												
at Texas	1/20												
TCU	1/27												
at UCF	1/31												
IOWA STATE	2/3												
TEXAS TECH	2/6												
at Kansas	2/10												
OKLAHOMA	2/13												
at West Virginia	2/17												
at BYU	2/20												
HOUSTON	2/24												
at TCU	2/26												
KANSAS	3/2												
TEXAS	3/4												

MISSI, Yves	MISSI, Yves																		
			Field G	ioals	3-Poir	nt	F-Thr	ows		Rebo	unds	5						Sco	ring
SEASON TEAM	GP-GS	MIN/AVG	FG-FGA	FG%	3FG-3FGA	3FG%	FT-FTA	FT%	OFF	DEF	тот	AVG	PF-FO	Α	то	BLK	STL	PTS	AVG
2023-24 Baylor	4-2	78/19.6	13-23	.565	0-0	.000	7-17	.412	11	9	20	5.0	8-0	0	2	11	6	33	8.3
TOTAL	4-2	78/19.6	13-23	.565	0-0	.000	7-17	.412	11	9	20	5.0	8-0	0	2	11	6	33	8.3

3/9



2 – JAYDEN NUNN G • 6-4 • 190 • JR. • TR FLINT, MICH (DREAM CITY CHRISTIAN SCHOOL/ VCU)

SEASON HIGHS

Points: 25 vs. Kansas City (11/14/23)
FG: 8 vs. Kansas City (11/14/23)
FGA: 9 vs. Kansas City (11/14/23)
3FG: 4 vs. Kansas City (11/14/23)
3FGA: 5 vs. Kansas City (11/14/23)
FT: 5 vs. Auburn (11/7/23), vs. Kansas City (11/14/23)
FTA: 6 vs. Auburn (11/7/23)
Rebounds: 6 vs. Auburn (11/7/23)
Assists: 4 vs. Kansas City (11/14/23)
Turnovers: 4 vs. Gardner-Webb (11/12/23)
Blocks:
Steals: 4 vs. John Brown (11/9/23)
Minutes Played: 29 vs. Auburn (11/7/23)

CAREER HIGHS

Points: — 31 at Saint Joes (2/21/23)
FG: — 12 at Saint Joes (2/21/23)
FGA: - 14 vs. UCONN (11/26/21)
3FG: — 7 at Saint Joes (2/21/23)
3FGA: — 10 at Wake Forest (3/19/22)
FT: - 8; twice, vs. Kennesaw St. (11/26/22), vs. Saint Louis (2/28/23)
FTA: - 12 vs. Kennesaw St. (11/26/22)
Rebounds: - 8 vs. UCONN (11/26/21)
Assists: – 5; four times
Turnovers: - 6 vs. Saint Peters (11/9/21)
Blocks: – 3 vs. Saint Louis (3/11/23)
Steals: – 4; six times
Minutes Played: – 37; (three times)

MISCELLANEOUS

	2023-24	BU RECORD
Double-Figure Points:	3	3-0
20+ Points:	1	1-0
5+ Assists:	_	_
Led team in Points:	1	1-0
Led team in Rebounds:	_	_
Led team in Assists:	1	1-0
Led team in Steals:	1	1-0
Led team in Bench Points:	_	_

NUNN NOTEBOOK

- A 6-foot-4 190-pound transfer guard
- Notched a season-high 25 points including a 5-plus minute stretch in the first half where he scored 14-straight points against Kansas City (11/14/23).
- Scored a Baylor career high with 15 points and tied a career high with four Steals against John Brown (11/9/23)
- Brings the experience of 66 games and 64 starts over the last two seasons for the VCU Rams
- With VCU, he averaged 9.0 points and 1.7 assists while shooting 42% from the floor and 38.3% from long distance
- Finished fourth in the conference in three-point field goal percentage (.404), and ninth in steals per game (1.5) in 2022-23
- 2021-22 Atlantic 10 All-Rookie team, averaging 8.6 points, 2.5 rebounds and 1.8 assists in 29.1 minutes per game
- Became just the third true freshman since 2009 to start the season opener for the Rams

• Father, Tim, played basketball at Wisconsin Green Bay after winning a Michigan State High School Championship alongside future NBA star Glen Rice and future NFL star Andre Rison

2023-24 GAME-	BY-G/	M E											
OPPONENT	DATE	GS	MIN	FG	3FG	FT	OR-DR-TR	PF	Α	Т	В	S	PTS
vs. Auburn	11/7	*	29	1/8	0/1	5/6	2-4-6	3	3	0	0	3	7
JOHN BROWN	11/9	*	25	6/10	2/4	1/3	0-2-2	1	3	0	0	4	15
GARDNER-WEBB	11/12	*	21	3/5	0/1	1/2	0-1-1	4	1	4	0	0	11
KANSAS CITY	11/14	*	27	8/9	4/5	5/5	0-1-1	1	4	3	0	0	25
vs. Oregon State	11/22												
vs. Pitt or Florida	11/24												
NICHOLLS	11/28												
NORTHWESTERN STATE	12/2												
SETON HALL	12/5												
vs. Michigan State	12/16												
vs. Duke	12/20												
MISSISSIPPI VALLEY	12/22												
CORNELL	1/2												
at Oklahoma State	1/6												
BYU	1/9												
CINCINNATI	1/13												
at Kansas State	1/16												
at Texas	1/20												
TCU	1/27												
at UCF	1/31												
IOWA STATE	2/3												
TEXAS TECH	2/6												
at Kansas	2/10												
OKLAHOMA	2/13												
at West Virginia	2/17												
at BYU	2/20												
HOUSTON	2/24												
at TCU	2/26												
KANSAS	3/2												
TEXAS	3/4												
at Texas Tech	3/9												

NUNN, J	ayden																			
				Field G	oals	3-Poi	nt	F-Thro	ws		Rebo	ounds							Sco	ring
SEASON	TEAM	GP-GS	MIN/AVG	FG-FGA	FG%	3FG-3FGA	3FG%	FT-FTA	FT%	OFF	DEF	тот	AVG	PF-FO	Α	то	BLK	STL	PTS	AVG
2021-22	VCU	31-29	898/29.0	88-219	.402	32-89	.360	59-78	.756	12	65	77	2.5	46-0	56	51	9	46	267	8.6
2022-23	VCU	35-35	996/28.4	107-247	.433	40-99	.404	70-100	.700	13	75	88	2.5	75-1	53	41	19	51	324	9.3
2023-24	Baylor	4-4	102/25.4	18-32	.563	6-11	.545	17-21	.810	2	8	10	2.5	9-0	11	7	1	7	59	14.8
TOTAL FO	R Baylor	4-4	102/25.4	18-32	.563	6-11	.545	17-21	.810	2	8	10	2.5	9-0	11	7	1	7	59	14.8
тот	AL	70-68	1996/28.5	213-498	.428	78-199	.392	146-199	.734	27	148	175	2.5	130-1	120	99	29	104	650	9.3



15 – JOSH OJIANWUNA F • 6-10 • 230 • S0. • 1L

ASABA, NIGERIA (NBA GLOBAL ACADEMY)

SEASON HIGHS

Points: 10 vs. Gardner-Webb (11/12/23) FG: 4 vs. Gardner-Webb (11/12/23) FGA: 4 vs. John Brown (11/9/23), vs. Gardner-Webb (11/12/23) 3FG: -3FGA: -FT: 2 vs. Gardner-Webb (11/12/23) FTA: 3 vs. John Brown (11/9/23) Rebounds: 10 vs. John Brown (11/9/23) Assists: 1 vs. Auburn (11/7/23) Turnovers: 2 vs. Auburn (11/7/23) vs. John Brown (11/9/23) Blocks: 0 Steals: 1 vs. Gardner-Webb (11/12/23) Minutes Played: 17 vs. Gardner-Webb (11/12/23)

CAREER HIGHS

Points: 11 vs. Nicholls (12/28/22), vs. TCU (1/4/23) FG: 4, five times FGA: 7 vs. Tarleton (12/6/22), vs. Nicholls (12/28/22) 3FG: – 3FGA: – FT: 3, four times FTA: 6 vs. Norfolk State (11/11/22), at Oklahoma (1/21/23) Rebounds: 11 vs. Nicholls (12/28/22) Assists: 2 vs. Nicholls (12/28/22), at Texas Tech (1/17/23) Turnovers: 2, three times Blocks: 3 vs. Nicholls (12/28/22) Steals: 2 vs. Arkansas (1/28/22) Steals: 2 vs. Arkansas (1/28/23) Minutes Played: 22 vs. Tarleton (12/6/22), at WVU (1/11/23)

MISCELLANEOUS

	23-24	BU RECORD
Double-Figure Points:	1	3-0
Double-Figure Rebounds:	-	1-0
Double-Doubles:	_	1-0
2+ Blocks:	_	2-0
Led team in Points:	-	_
Led team in Rebounds:	2	6-0
Led team in Blocks:	_	3-0
Led team in Bench Points:	_	7-0

OJIANWUNA NOTEBOOK


- 6-foot-10 sophomore from Asaba, Nigeria, who played at the NBA Global Academy
- Notched a double figure scoring effort for the third time in his career with 10 against Gardner-Webb (11/12/23)
 - Tallied his second-career double-figure rebounding game with 10 boards against John Brown (11/9/23)
 - Matched his career high with 11 points off the bench against TCU (1/4/23)
 - Recorded his career-first double-double with 11 points and 11 rebounds against Nicholls (12/28/22)
 Made his debut with the Bears as they represented Team USA in the inaugural GLOBL JAM in Toronto in July of 2021
 - Hade his debut with the Bears as they represented real OSA in the madginal BLOBL SAW in room of July of 2021
 He arrived just hours before BU's game against Team Canada, but played 14 minutes, scoring 6 points and grabbing 4 rebounds
 - Finished second on the team with 5.5 rebounds per game in four contests
- Attended NBA Academy Africa in 2017, before transitioning to NBA Global Academy in 2019
- Participated in the NCAA's Next Generation Sunday event at the 2019 Men's Final Four
- Competed for The NBA Academy Africa at the 2019 NBA Academy Games in Atlanta
- Participated in Basketball Without Borders Africa 2019 in Senegal
- Helped his team to a third-place finish in the 2018 NBA Academy Games for NBA Academy Africa

 Competed alongside top prospects from the league's academies in a series of exhibition games at the NBA G League Winter Showcase in Las Vegas in December of 2018

2023-24 GAME-BY-GAME

ZUZJ·Z4 UAIVIE·				50	250	FT		DE		Ŧ	D	0	DTO
		GS	MIN 16	FG 1/2	3FG 0/0	FT	OR-DR-TR 3-2-5	PF	A 1	Т 2	B 0	S 0	PTS
vs. Auburn	11/7					1/2		4	1	2			3
JOHN BROWN	11/9		12	3/4	0/0	1/3	8-2-10	0	0		0	0	7
GARDNER-WEBB	11/12		17	4/4	0/0	2/2	3-5-8	3	0	1	0	1	10
KANSAS CITY	11/14		14	0/0	0/0	0/0	1-1-1	2	0	1	0	0	0
vs. Oregon State	11/22												
vs. Pitt or Florida	11/24												
NICHOLLS	11/28												
NORTHWESTERN STATE	12/2												
SETON HALL	12/5												
vs. Michigan State	12/16												
vs. Duke	12/20												
MISSISSIPPI VALLEY	12/22												
CORNELL	1/2												
at Oklahoma State	1/6												
BYU	1/9												
CINCINNATI	1/13												
at Kansas State	1/16												
at Texas	1/20												
TCU	1/27												
at UCF	1/31												
IOWA STATE	2/3												
TEXAS TECH	2/6												
at Kansas	2/10												
OKLAHOMA	2/13												
at West Virginia	2/17												
at BYU	2/20												
HOUSTON	2/24												
at TCU	2/26												
KANSAS	3/2												
TEXAS	3/4												
at Texas Tech	3/9												

OJIANW	UNA,	Josh																		
Field Goals			ioals	3-Point F-Throws			Rebounds									Scoring				
SEASON	TEAM	GP-GS	MIN/AVG	FG-FGA	FG%	3FG-3FGA	3FG%	FT-FTA	FT%	OFF	DEF	тот	AVG	PF-FO	A	то	BLK	STL	PTS	AVG
2022-23	Baylor	29-0	381/13.1	46-78	.590	0-0	.000	29-44	.659	46	55	101	3.5	55-0	7	19	11	11	121	4.2
2023-24	Baylor	4-0	59/14.7	8-10	.800	0-0	.000	4-7	.571	14	10	24	6.0	10-0	1	6	0	1	20	5.0
тот	AL	33-0	440/13.3	54-88	.614	0-0	.000	33-51	.647	60	65	125	3.8	65-0	8	25	11	12	141	4.3



23 – JONATHAN **TCHAMWA TCHATCHOUA**

F • 6-8 • 250 • SR. • 2L **DOUALA, CAMEROON** (NBA GLOBAL ACADEMY - AUSTRALIA / UNLV)

SEASON HIGHS

Points: 2 vs. John Brown (11/9/23)
FG: 1 vs. John Brown (11/9/23)
FGA: 2 vs. John Brown (11/9/23)
3FG: 0
3FGA: 1 vs. John Brown (11/9/23)
FT:
FTA: —
Rebounds: 3 vs. John Brown (11/9/23)
Assists: 1 vs. John Brown (11/9/23)
Turnovers: 1 vs. Kansas City (11/14/23)
Blocks: 1 vs. John Brown (11/9/23)
Steals: 0
Minutes Played: 9 vs. Kansas City (11/14/23)

CAREER HIGHS

Points: – 21 at Kansas State (2/9/22)
FG: — 9 at Kansas State (2/9/22)
FGA: – 10, three times
3FG: – 2, three times
3FGA: – 5 vs. Oklahoma (2/8/23)
FT: – 9 vs. Colorado State (1/2/19)
FTA: - 10 vs. Colorado State (1/2/19)
Rebounds: - 13 vs. UAPB (12/4/21)
Assists: – 2, six times
Turnovers: – 4, four times
Blocks: – 4 at Oklahoma State (1/23/21)
Steals: – 2, 12 times
Minutes Played: - 40 vs. BYU (12/15/18)

MISCELLANEOUS

	23-24	BU CAREER	BU RECORD	K
Double-Figure Points:	-	19	17-2	Т
Double-Figure Rebounds:	-	9	7-2	a
Double-Doubles:	_	4	3-1	
20+ Points:	-	1	1-0	
2+ Blocks:	_	5	5-0	
Led team in Points:	_	2	2-0	
Led team in Rebounds:	_	25	20-5	
Led team in Blocks:	_	16	13-3	
Led team in Bench Points:	_	21	17-4	

TCHAMWA TCHATCHOUA, Ionathan

_				Field G	nals	3-Poi	nt	F-Thro	ws		Rebo	unds							Sco	rina
SEASON	TEAM	GP-GS	MIN/AVG	FG-FGA		3FG-3FGA		-	-					PF-FO	Α	то	BLK	STL		
2018-19	UNLV	31-11	410/13.2	38-80	.475	0-3	.000	30-44	.682	57	50	107	3.5	68-0	6	25	21	7	106	3.4
2020-21	Baylor	29-0	556/19.2	76-132	.576	0-0	.000	34-44	.773	57	87	144	5.0	63-0	13	27	19	15	186	6.4
2021-22	Baylor	25-0	523/20.9	88-130	.677	6-13	.462	27-35	.771	54	116	170	6.8	57-2	17	29	9	17	209	8.4
2022-23	Baylor	12-0	222/18.5	22-46	.478	6-14	.429	11-13	.846	16	41	57	4.8	23-0	6	12	4	4	61	5.1
2023-24	Baylor	3-2	23/7.6	1-3	.333	0-1	.000	0-0	.000	1	4	5	1.7	1-0	1	1	1	0	2	0.7
TOTAL FO	R Baylor	69-2	1323/19.2	187-311	.601	12-28	.429	72-92	.783	128	248	376	5.4	144-2	37	69	33	36	458	6.6
тот	AL	100-13	1734/17.3	225-391	.575	12-31	.387	102-136	.750	185	298	483	4.8	212-2	43	94	54	43	564	5.6

TCHAMWA TCHATCHOUA NOTEBOOK

- Sixth year senior big man with tremendous athleticism, extremely coachable
- Made his career first start at Baylor against Auburn (11/7/23)
- Lost 20 pounds this offseason to improve mobility
- Recorded his first double double in over a year with 11 points and 12 rebounds at Kansas State (2/21/23)
- Scored in double-figures (11) for the first time since Feb. 9, 2022, against WVU (2/13/23).
- Made his return to the court 357 days after a devastating knee injury and scored 8 points on a career-high two threes vs. Tech (2/4/23)
- Suffered season-ending injury in win over Texas (2/12/22)
- Had a 4 1/2 hour surgery on 2/13 to repair multiple ligaments in left knee

- Had a second surgery to repair nerve damage in his knee on July 1st
- Honored as 2022 Big 12 Defensive Player of the Year and named to Big 12 All Defensive Team
- Coaches refer to him as "Everyday Jon," because they know he's going to be the same energy giving person every day
- Transferred to Baylor after playing one year at UNLV, sat out 2019-20 season and participated on BU practice squad
- Scored in double-figures off bench in 10 of final 20 games in 2021-22; did so in 7 of previous 65 collegiate games
- Has 19 career double figure scoring games (18 at BU; Bears are 17-1), 11 career double figure rebounding games (9 at BU)
- Had 11 points and 6 rebounds in 21 minutes of Final Four win vs. Houston (4/3/21), highest-scoring game since Dec. 29, 2020

- Played 31 games (11 starts) as freshman at UNLV, averaging 3.4 PPG, 3.5 RPG, 0.7 BPG in 13.3 MPG
- Recorded career-first double-double with 13 points and 12 rebounds in 16 minutes vs. Colorado State (1/2/19) while at UNLV
 - Played 40 minutes in overtime win in first collegiate start vs. BYU (12/15/18) while at UNLV
 - Born in Cameroon, moved to Australia and played at NBA Global Academy for final two high school seasons

2023-24 GAME-BY-GAME

OPPONENT	DATE	20	MIN	FG	3FG	FT	OR-DR-TR	PF	Α	Т	В	S	PTS
vs. Auburn	11/7	*	7	0/0	0/0	0/0	1.0.1	1	Ō	0	0	0	
JOHN BROWN	11/9	*	7	1/2	0/0	0/0	0-3-3	Ö	1	0	1	0	
GARDNER-WEBB	11/12		,	1/2	0/1	0,0	DNP	0		0		0	
KANSAS CITY	11/14	*	9	0/1	0/0	0/0	0-1-1	0	0	1	0	0	(
vs. Oregon State	11/22		5	0/1	0/0	0/0	0-1-1	0	0		0	0	
vs. Pitt or Florida	11/24												
NICHOLLS	11/28												
NORTHWESTERN ST													
SETON HALL	12/5												
vs. Michigan State	12/16												
vs. Duke	12/10												
MISSISSIPPI VALLEY	12/20												
CORNELL	1/2												
at Oklahoma State	1/2												
at okianoma state BYU	1/8												
CINCINNATI													
at Kansas State	1/13												
	1/16												
at Texas	1/20												
TCU	1/27												
at UCF	1/31												
IOWA STATE	2/3												
TEXAS TECH	2/6												
at Kansas	2/10												
OKLAHOMA	2/13												
at West Virginia	2/17												
at BYU	2/20												
HOUSTON	2/24												
at TCU	2/26												
KANSAS	3/2												
TEXAS	3/4												
at Texas Tech	3/9												



4 – JA'KOBE WALTER

G • 6-5 • 195 • FR. • HS **MCKINNEY, TEXAS** (LINK ACADEMY)

SEASON/CAREER HIGHS

Points: 28 vs. Auburn (11/7/23)
FG: 7 vs. Auburn (11/7/23)
FGA: 13 vs. Auburn (11/7/23)
3FG: 4 vs. Auburn (11/7/23)
3FGA: 6, three times
FT: 10 vs. Auburn (11/7/23)
FTA: 10 vs. Auburn (11/7/23)
Rebounds: 8 vs. Gardner Webb (11/12/23)
Assists: 1 vs. John Brown (11/9/23)
Turnovers: 2 vs. Auburn (11/7/23) vs. Gardner Webb (11/12/23)
Blocks: 0 vs. Auburn (11/7/23)
Steals: 2 vs. Gardner Webb (11/12/23)
Minutes Played: 33 vs. Auburn (11/7/23) vs. Gardner Webb (11/12/23)

Μ			
1.71	LСЦ		

	2023-24	BU RECORD
Double-Figure Points:	3	3-0
20+ Points:	2	2-0
5+ Assists:	_	_
Led team in Points:	2	2-0
Led team in Rebounds:	1	1-0
Led team in Assists:	-	-
Led team in Bench Points:	-	_

WALTER NOTEBOOK

- Highly-touted freshman from McKninney, Texas, by way of Link Academy in Branson, Mo.
- Named Big 12 Player of the Week on Nov. 13, becoming the first BU Freshman to win the award.
- scored a team-leading 14 points and pulled down a career-high 8 rebounds against Gardner-Webb (11/12/23)
- Set a program record for the most points by a freshman in his debut with 28, and became just the 4th freshman in Big 12 with at least 28 points in his debut, and the only one to do it against a power-conference opponent (11/7/23)
- Went 10-for-10 from the free throw line, making him the ninth different player in program history to shoot 1.000 percent from the line [minimum 10 attempts] (11/7/23)
- Sixth McDonald's All-American in program history
- Poured in 10 points of 4-of-6 shooting in 14 minutes for the West squad in the 2023 McDonald's All-American Game
- Baylor's third-straight Preseason Big 12 Freshman of the Year, following Keyonte George (2022) and Kendall Brown (2021)
- Preseason All-Big 12 Honorable Mention selection
- Jerry West Award (Top Shooting Guard) Preseason Top-20 selection
- ESPN's No. 17-rated player
- Led McKinney to its first-ever state championship game, where he scored a team-high 23 points against Duncanville
- 2021-22 Texas Association of Basketball Coaches All-State Team and the 6A All-State Tournament Team
 - Averaged 23.3 points and 7.6 rebounds en route to 5-6A Offensive Player of the Year honors

2023-24 GAME-	BY-G/	AME											
OPPONENT	DATE	GS	MIN	FG	3FG	FT	OR-DR-TR	PF	Α	Т	В	S	PTS
vs. Auburn	11/7	*	33	7/13	4/6	10/10	3-3-6	2	0	2	0	0	28
JOHN BROWN	11/9	*	24	3/9	1/6	0/0	0-1-1	0	1	1	0	1	7
GARDNER-WEBB	11/12	*	33	4/11	0/4	6/9	2-6-8	0	0	2	0	2	14
KANSAS CITY	11/14	*	26	6/11	4/6	7/7	3-1-4	0	0	1	0	0	23
vs. Oregon State	11/22												
vs. Pitt or Florida	11/24												
NICHOLLS	11/28												
NORTHWESTERN STATE	12/2												
SETON HALL	12/5												
vs. Michigan State	12/16												
vs. Duke	12/20												
MISSISSIPPI VALLEY	12/22												
CORNELL	1/2												
at Oklahoma State	1/6												
BYU	1/9												
CINCINNATI	1/13												
at Kansas State	1/16												
at Texas	1/20												
TCU	1/27												
at UCF	1/31												
IOWA STATE	2/3												
TEXAS TECH	2/6												
at Kansas	2/10												
OKLAHOMA	2/13												
at West Virginia	2/17												
at BYU	2/20												
HOUSTON	2/24												
at TCU	2/26												
KANSAS	3/2												
TEXAS	3/4												
at Texas Tech	3/9												

WALTE	VALTER, Ja'kobe																			
		Field G	Field Goals 3-Point I		F-Throws		F	Rebounds					Scoring							
SEASON	TEAM	GP-GS	MIN/AVG	FG-FGA	FG%	3FG-3FGA	3FG%	FT-FTA	FT%	OFF	DEF	тот	AVG	PF-FO	Α	то	BLK	STL	PTS	AVG
2023-24	Baylor	4-4	117/29.2	20-44	.455	9-23	.391	23-26	.885	8	10	18	4.5	2-0	1	6	0	3	72	18.0
тот	AL	4-4	117/29.2	20-44	.455	9-23	.391	23-26	.885	8	10	18	4.5	2-0	1	6	0	3	72	18.0

2023-24 SEASON STATISTICS



2023-24 Baylor Men's Basketball Combined Team Statistics All games

Page 1/1 as of Nov 15, 2023

Score

88-82

96-70

77-62

99-61

Att.

3028

9414

8037

7903

Game Records					Score by Periods				
Record	Overall	Home	Away	Neutral	Team	1st	2nd	ОТ	тот
ALL GAMES	4-0	3-0	0-0	1-0	Bavlor	172	188	0	360
CONFERENCE	0-0	0-0	0-0	0-0		1/2		0	
NON-CONFERENCE	4-0	3-0	0-0	1-0	Opponents	144	131	0	275

Team Box Score

No	Player				Tota	I	3-Poir	nt	F-Th	row		Rebe	ound	5								
NO.	Flayer	GP-GS	MIN	AVG	FG-FGA	FG%	3FG-3FGA	3FG%	FT-FTA	FT%	OFF	DEF	тот	AVG	PF	DQ	A	то	BLK	STL	PTS	AVG
4	WALTER, Ja'Kobe	4-4	116:49	29.2	20-44	.455	9-23	.391	23-26	.885	8	10	18	4.5	2	0	1	6	0	3	72	18.0
2	NUNN, Jayden	4-4	101:37	25.4	18-32	.563	6-11	.545	17-21	.810	2	8	10	2.5	9	0	11	7	1	7	59	14.8
10	DENNIS, RayJ	4-4	107:00	26.8	23-41	.561	2-8	.250	3-4	.750	1	14	15	3.8	9	0	22	17	0	8	51	12.8
13	LOVE, Langston	4-0	93:04	23.3	15-38	.395	4-11	.364	13-15	.867	3	7	10	2.5	7	0	3	4	1	2	47	11.8
21	MISSI, Yves	4-2	78:26	19.6	13-23	.565	0-0	.000	7-17	.412	11	9	20	5.0	8	0	0	2	11	6	33	8.3
11	BRIDGES, Jalen	4-4	94:35	23.6	10-24	.417	4-11	.364	7-9	.778	8	11	19	4.8	6	0	5	2	5	5	31	7.8
15	OJIANWUNA, Josh	4-0	58:45	14.7	8-10	.800	0-0	.000	4-7	.571	14	10	24	6.0	10	0	1	6	0	1	20	5.0
12	GRIMES, Dantwan	4-0	38:15	9.6	6-11	.545	0-2	.000	4-4	1.000	1	9	10	2.5	2	0	7	0	0	4	16	4.0
1	LITTLE, Miro	4-0	29:29	7.4	5-8	.625	1-4	.250	4-6	.667	2	4	6	1.5	5	0	1	5	0	0	15	3.8
33	LOHNER, Caleb	4-0	55:22	13.8	4-8	.500	0-0	.000	3-4	.750	9	8	17	4.3	2	0	2	1	2	1	11	2.8
20	SACKS, Austin	2-0	03:49	1.9	1-3	.333	1-3	.333	0-0	.000	1	0	1	0.5	0	0	0	2	0	0	3	1.5
23	TCHAMWA TCHATCHOUA, Jonathan	3-2	22:49	7.6	1-3	.333	0-1	.000	0-0	.000	1	4	5	1.7	1	0	1	1	1	0	2	0.7
Теа	m										3	7	10					2				
Tot	al	4	800		124-245	.506	27-74	.365	85-113	.752	64	101	165	41.3	61	0	54	55	21	37	360	90.0
Op	ponents	4	800		107-253	.423	25-85	.294	36-52	.692	49	70	119	29.8	97	2	53	60	20	26	275	68.8

Team Statistics	BAYLOR	OPP	Team Results	Opponent	
Scoring	360	275	11/07/2023	vs Auburn	W
Points per game	90.0	68.8	11/09/2023	John Brown	W
Scoring margin	+21.3	00.0	11/09/2023	Gardner-Webb	W
Field goals-att	124-245	107-253	11/12/2023	Kansas City	W
Field goal pct	.506	.423	11/14/2023		00
5 1	27-74	25-85			
3 point fg-att					
3-point FG pct	.365	.294			
3-pt FG made per game	6.8	6.3			
Free throws-att	85-113	36-52			
Free throw pct	.752	.692			
F-Throws made per game	21.3	9.0			
Rebounds	165	119			
Rebounds per game	41.3	29.8			
Rebounding margin	+11.5	-			
Assists	54	53			
Assists per game	13.5	13.3			
Turnovers	55	60			
Turnovers per game	13.8	15.0			
Turnover margin	+1.3	-			
Assist/turnover ratio	1.0	0.9			
Steals	37	26			
Steals per game	9.3	6.5			
Blocks	21	20			
Blocks per game	5.3	5.0			
Winning streak	4	-			
Home win streak	3	-			
Attendance	25354	0			
Home games-Avg/Game	3-8451	0-0			
Neutral site-Avg/Game	-	1-3028			

2023-24 CATEGORY LEADERS



2023-24 Baylor Men's Basketball Category Leaders All games

GAME 5 - OREGON STATE

Page 1/2 as of Nov 15, 2023

Poin	its			
##	Player	G	Pts	Pts/G
4	Walter, Ja'Kobe	4	72	18.0
2	Nunn, Jayden	4	59	14.8
10	Dennis, RayJ	4	51	12.8
13	Love, Langston	4	47	11.8
21	Missi, Yves	4	33	8.3
11	Bridges, Jalen	4	31	7.8
15	Ojianwuna, Josh	4	20	5.0
12	Grimes, Dantwan	4	16	4.0
1	Little, Miro	4	15	3.8
33	Lohner, Caleb	4	11	2.8
20	Sacks, Austin	2	3	1.5
23	Tchamwa Tchatchoua, Jonathan	3	2	0.7

Field Goal Percentage

##	Player	FG	Att	Pct
15	Ojianwuna, Josh	8	10	.800
1	Little, Miro	5	8	.625
21	Missi, Yves	13	23	.565
2	Nunn, Jayden	18	32	.563
10	Dennis, RayJ	23	41	.561
12	Grimes, Dantwan	6	11	.545
33	Lohner, Caleb	4	8	.500
4	Walter, Ja'Kobe	20	44	.455
11	Bridges, Jalen	10	24	.417
13	Love, Langston	15	38	.395
20	Sacks, Austin	1	3	.333
23	Tchamwa Tchatchoua, Jonathan	1	3	.333

3-Point FG Percentage

Free Throw Percentage

##	Player	3FG	Att	Pct
2	Nunn, Jayden	6	11	.545
4	Walter, Ja'Kobe	9	23	.391
13	Love, Langston	4	11	.364
11	Bridges, Jalen	4	11	.364
20	Sacks, Austin	1	3	.333
10	Dennis, RayJ	2	8	.250
1	Little, Miro	1	4	.250

##	Player	G	Pts	Pts/G
4	Walter, Ja'Kobe	4	72	18.0
2	Nunn, Jayden	4	59	14.8
10	Dennis, RayJ	4	51	12.8
13	Love, Langston	4	47	11.8
21	Missi, Yves	4	33	8.3
11	Bridges, Jalen	4	31	7.8
15	Ojianwuna, Josh	4	20	5.0
12	Grimes, Dantwan	4	16	4.0
1	Little, Miro	4	15	3.8
33	Lohner, Caleb	4	11	2.8
20	Sacks, Austin	2	3	1.5
23	Tchamwa Tchatchoua, Jonathan	3	2	0.7

Field Goal Attempts

##	Player	G	Att	Att/G
4	Walter, Ja'Kobe	4	44	11.0
10	Dennis, RayJ	4	41	10.3
13	Love, Langston	4	38	9.5
2	Nunn, Jayden	4	32	8.0
11	Bridges, Jalen	4	24	6.0

Field Goals Made

##	Player	G	Made	Made/G
10	Dennis, RayJ	4	23	5.8
4	Walter, Ja'Kobe	4	20	5.0
2	Nunn, Jayden	4	18	4.5
13	Love, Langston	4	15	3.8
21	Missi, Yves	4	13	3.3

3-Point FG Attempts

##	Player	G	Att	Att/G
4	Walter, Ja'Kobe	4	23	5.8
2	Nunn, Jayden	4	11	2.8
13	Love, Langston	4	11	2.8
11	Bridges, Jalen	4	11	2.8
10	Dennis, RayJ	4	8	2.0

3-Point FG Made

##	Player	G	Made	Made/G
4	Walter, Ja'Kobe	4	9	2.3
2	Nunn, Jayden	4	6	1.5
13	Love, Langston	4	4	1.0
11	Bridges, Jalen	4	4	1.0
10	Dennis, RayJ	4	2	0.5

##	Player	Made	Att	Pct
12	Grimes, Dantwan	4	4	1.000
4	Walter, Ja'Kobe	23	26	.885
13	Love, Langston	13	15	.867
2	Nunn, Jayden	17	21	.810
11	Bridges, Jalen	7	9	.778
10	Dennis, RayJ	3	4	.750
33	Lohner, Caleb	3	4	.750
1	Little, Miro	4	6	.667
15	Ojianwuna, Josh	4	7	.571
21	Missi, Yves	7	17	.412

Free Throw Attempts

##	Player	G	Att	Att/G
4	Walter, Ja'Kobe	4	26	6.5
2	Nunn, Jayden	4	21	5.3
21	Missi, Yves	4	17	4.3
13	Love, Langston	4	15	3.8
11	Bridges, Jalen	4	9	2.3

Free Throws Made

##	Player	G	Made	Made/G
4	Walter, Ja'Kobe	4	23	5.8
2	Nunn, Jayden	4	17	4.3
13	Love, Langston	4	13	3.3
21	Missi, Yves	4	7	1.8
11	Bridges, Jalen	4	7	1.8

${\rm GAME}\ 5-{\rm OREGON}\ {\rm STATE}$

THE LAST TIME ...

THE LAST TIME A BAYLOR TEAM

THE LAST TIME A BAYLOR TEAM Shot 65 pct from floor	
Shot 60 pct from floor Shot less than 30 pct from floor	
Shot 65 pct from 3FG	
Shot 60 pct from 3FG	
Shot less than 15 pct from 3FG	
Shot less than 10 pct from 3FG	
Nade 15 3-point field goals	
ailed to make a 3FG	
Shot 95 pct from FT line	
Shot 90 pct from FT line	
Shot less than 40 pct from FT line	
lad 60 Rebounds	
lad 55 Rebounds	
lad 50 Rebounds	
lad 25 Offensive Rebounds	
lad 20 Offensive Rebounds	
lad 40 Defensive Rebounds	
lad 30 Assists	
lad 25 Assists	
lad 25 Turnovers	
lad 20 Turnovers lad fewer than 7 Turnovers	
lad fewer than 7 Turnovers lad fewer than 6 Turnovers	
lad fewer than 6 Turnovers lad fewer than 4 Turnovers	
lad tewer than 4-1 urnovers lad 0 Live-Ball Turnovers	
lad 17 Steals	
lad 15 Steals	
lad 12 Blocked Shots	
lad 10 Blocked Shots	
lad no Blocked Shots	
lad two 20-point scorers	i), Ja'Kobe Walter (23) vs. Kansas City (11/14/2
lad two 25-point scorers Jo Lual-Acuil Jr. (31), N	Manu Lecomte (25) vs. Savannah State (12/17/1
lad seven double-figure scorers	vs. Long Beach State (3/20/1
lad six double-figure scorers	vs. No. 8 Texas (2/25/2
lad all five starters score in double figures	
lad all five starters score 15+ points	
lad three reserves score in double figures	
lad no players score in double figures	
lad no starters score in double figures	
ład four players score 15+ points ład five players score 15+ points	
Had four players score 18+ points	
lad four players with 5+ assists	
lad two double-doublesAdam Flagler (21p/1	
Had two double-figure rebounders	
Scored 50-plus points in first half	
Scored 50-plus points in first half on road	
Scored 50-plus points in second half	
Scored 50-plus points in both halves	vs. Mississippi Valley (11/7/2
Scored 60-plus points in first half	
cored 60-plus points in second half	
cored fewer than 20 points in 1st half	
cored fewer than 20 points in 2nd half	
ed wire-to-wire	
came back from a 20-point deficit vs. North Car	
Overcame a 20-point deficit to winv	
Overcame a 15-pt deficit with less than 10 min left to win	
Overcame a 15-point deficit to win vs	
lvercame a 15-point halftime deficit to win	
hunnessen a 10 maint halftime definit to min	
Overcame a 10-point 2nd half deficit to win at home	at TOIL trailed 56 / 6 mon 70 60 /0/11/0
Dvercame a 10-point 2nd half deficit to win at home Dvercame a 10-point 2nd half deficit to win on the road	
Dvercame a 10-point 2nd half deficit to win at home Dvercame a 10-point 2nd half deficit to win on the road Non an OT game	66-64 at Oklahoma State (2/21/2
Dvercame a 10-point 2nd half deficit to win at home Dvercame a 10-point 2nd half deficit to win on the road Non an OT game .ost an OT game	
Dvercame a 10-point halftime deficit to win Dvercame a 10-point 2nd half deficit to win at home Dvercame a 10-point 2nd half deficit to win on the road Non an OT game Ost an OT game Non a 2OT game ost a 2OT game	
Dvercame a 10-point 2nd half deficit to win at home Dvercame a 10-point 2nd half deficit to win on the road Non an OT game Non a 20T game ost a 20T game	
Dvercame a 10-point 2nd half deficit to win at home Dvercame a 10-point 2nd half deficit to win on the road Non an OT game Non a 20T game Non a 20T game Non a 30T game	
Dvercame a 10-point 2nd half deficit to win at home Dvercame a 10-point 2nd half deficit to win on the road Non an OT game Non a 20T game ost a 20T game	

THE LAST TIME AN OPPOSING PLAYER

Scored 35 Points	Brandon Clarke (36) vs. Gonzaga (3/23/19)
Scored 30 Points	
Had 20 Rebounds	Jamahl Mosley (20) vs. Colorado [Kansas City] (3/8/01)
Had 15 Rebounds	Armando Bacott (16) vs. North Carolina (3/19/22)
Had 10 Assists	Marquis Nowell (14) vs. K-State (1/7/23)
Had 8 Turnovers	Trae Young (8) vs. Oklahoma (2/27/18)
Had 7 Turnovers	Jordan Goldwire (7) at Oklahoma (1/22/22)
Had 8 Blocked Shots	
Had 7 Blocked Shots	doka Azubuike (7) at Kansas (1/11/20)
Had 5 Steals	
Had 6 Steals	Jevon Carter (6) vs. West Virginia (3/9/18)
	-

THE LAST TIME A BAYLOR PLAYER...

THE LAST TIME A DATLON FLAT	
Recorded a Triple-Double (Pts/Reb/Ast)	Kenny Chery (20/10/12) vs. Kansas State (2/15/14)
	Ekpe Udoh (18/17/10) vs. Morgan State (1/6/10)
Recorded a Double-Double Before Halftime	e King McClure (12p/10r) vs. George Mason (11/24/18)
	Makai Mason (40) vs. TCU (2/2/19)
	LJ Cryer (30) vs. Creighton (3/19/23)
Scored 30 Points in a Road Game	Keyonte George (32) at WVU (1/11/23)
Scored 20 Points in a 1st Half	King McClure (20) at Oklahoma State (1/14/19)
Scored 20 Points in a 2nd Half	Adam Flagler (20) at TCU (2/11/23)
	Nuni Omot (30) at Kansas State (3/3/18)
Scored 25 Points off the Bench	
	Langston Love (20) vs. John Brown (11/12/23)
Made 5+ 3-pointers in a 1st Half	LJ Cryer (5-7) vs. Kansas (1/23/23)
Made 6+ 3-pointers in a 1st Half	King McClure (6-7) 1st half at Oklahoma State (1/14/19)
Made 5+ 3-pointers in a 2nd Half	LJ Cryer (5-7) vs. WVU (1/13/23)
Made 7+ 3-pointers in a 2nd Half	MaCio Teague (7-8) vs. Texas Tech (3/7/21)
Had 20 Rebounds	Jo Lual-Acuil Jr. (20) vs. Savannah State (12/17/17)
	Mark Vital (15) vs. Oklahoma State (3/12/21)
Had 8+ Offensive Rebounds	Mark Vital (8) vs. Gonzaga (4/5/21)
	Mark Vital (9) at Arizona (12/15/18)
	Johnathan Motley (14 in 2nd half) vs. Texas (1/17/17)
Had 10 Rebounds in a Half	Mark Vital (11 in 2nd half) vs. Oklahoma State (3/12/21)
Had 13+ Assists	Jared Butler (13) at Kansas State (12/19/20)
Had 12+ Assists	Dale Bonner (12) vs. McNeese (11/23/22)
	Dale Bonner (12) vs. McNeese (11/23/22)
	Adam Flagler (11 AST/0 TO) vs. Northwestern State (12/28/21)
	Freddie Gillespie (6) vs. TCU (2/1/20)
Had 7 Blocked Shots	Jo Lual-Acuil Jr. (7) vs. Oklahoma (2/21/17)
	RayJ Dennis (6) vs. John Brown (11/12/23)
	Lester Medford (7) vs. Savannah State (11/23/15)
	Adam Flagler (41) vs. North Carolina (3/19/22)
	. Jo Lual-Acuil Jr. (48) & Manu Lecomte (46) at Texas (2/12/18)
	James Akinjo (2FG) at Oklahoma State, 66-64 OT (2/21/22)
Made a Game-Winning Shot in Final 10 Se	conds Jo Lual-Acuil Jr. (Dunk) at Texas, 74-73 207 (2/12/18)
	Lester Medford (3FG) at Texas Tech, 63-60 (1/16/16)
Made a Game-Winning FT in Final 10 Seco	nds Mario Kegler vs. Texas, 84-83 OT (2/29/19)

THE LAST TIME A BAYLOR OPPONENT...

Scored 100 Points	102 at Kansas (1/2/16)
Scored 90 Points	
Scored Fewer than 50 Points at Home	
Scored Fewer than 50 Points on the Road	
Scored Fewer than 40 Points	
Shot 65 pct from floor	
Shot 60 pct from floor	
Shot less than 25 pct from floor	
Shot 55 pct from 3FG	
Shot less than 15 pct from 3FG	11.1 (2·18) vs. Nicholls (12/28/22)
Made 15 3-point field goals	
Shot 95 pct from FT line (min. 10 FTs)	
Shot less than 40 pct from FT line	
Had 50 Rebounds	
Had fewer than 20 Rebounds	
Had 20 Offensive Rebounds	
Had 25 Assists	
Had 25 Turnovers	
Had fewer than 5 Turnovers	
Had 13 Steals	
Had O Steals	
Had 12+ Blocked Shots	
Had 10+ Blocked Shots	
Had no Blocked Shots	
Had two 20-point scorers Gradey Dick (
Had three 20-point scorers Abdel Nader (26), Georges Niang (24	
Had five double-figure scorers	
Had four 15+ point scorers	
Had no double-figure scorers	
Had two double-figure rebounders David McCormack (13	
Scored 50-plus points in 1st half	
Scored 50-plus points in 2nd half	
Scored 20 points or fewer in 1st half at home	
Scored 20 points or fewer in 1st half on road	
Scored 20 points or fewer in 2nd half	
Failed to make a 3FG	

2023-24 TEAM SUPERLATIVES



2023-24 Baylor Men's Basketball Team High/Low Analysis All games

Page 1/4 as of Nov 15, 2023

Baylor - Game Highs			
POINTS	99		Kansas City (11/14/2023)
	96		John Brown (11/09/2023)
	88		vs Auburn (N) (11/07/2023)
	77		Gardner-Webb (11/12/2023)
FIELD GOALS MADE	41		John Brown (11/09/2023)
	31		Kansas City (11/14/2023)
FIELD GOAL ATTEMPTS	73		John Brown (11/09/2023)
	60		vs Auburn (N) (11/07/2023)
FIELD GOAL PERCENTAGE	.574	(31-54)	Kansas City (11/14/2023)
	.562	(41-73)	John Brown (11/09/2023)
3 PT FG MADE	13		Kansas City (11/14/2023)
	9		vs Auburn (N) (11/07/2023)
3 PT FG ATTEMPTS	23		Kansas City (11/14/2023)
	23		John Brown (11/09/2023)
3 PT FG PERCENTAGE	.565	(13-23)	Kansas City (11/14/2023)
	.474	(9-19)	vs Auburn (N) (11/07/2023)
FREE THROWS MADE	27		vs Auburn (N) (11/07/2023)
	25		Gardner-Webb (11/12/2023)
FREE THROW ATTEMPTS	34		vs Auburn (N) (11/07/2023)
	32		Gardner-Webb (11/12/2023)
FREE THROW PERCENTAGE	.794	(27-34)	vs Auburn (N) (11/07/2023)
	.781	(25-32)	Gardner-Webb (11/12/2023)
REBOUNDS	47		Gardner-Webb (11/12/2023)
	43		John Brown (11/09/2023)
ASSISTS	20		John Brown (11/09/2023)
	17		Kansas City (11/14/2023)
STEALS	18		John Brown (11/09/2023)
	10		vs Auburn (N) (11/07/2023)
BLOCKED SHOTS	7		Gardner-Webb (11/12/2023)
	6		John Brown (11/09/2023)
TURNOVERS	15		vs Auburn (N) (11/07/2023)
	14		Gardner-Webb (11/12/2023)
FOULS	22		vs Auburn (N) (11/07/2023)
	16		Gardner-Webb (11/12/2023)



2023-24 TEAM SUPERLATIVES



2023-24 Baylor Men's Basketball Team High/Low Analysis All games

Page 3/4 as of Nov 15, 2023

POINTS	77 88		Gardner-Webb (11/12/2023)
	00		
	88		vs Auburn (N) (11/07/2023)
	96		John Brown (11/09/2023)
	99		Kansas City (11/14/2023)
FIELD GOALS MADE	26		Gardner-Webb (11/12/2023)
	26		vs Auburn (N) (11/07/2023)
FIELD GOAL ATTEMPTS	54		Kansas City (11/14/2023)
	58		Gardner-Webb (11/12/2023)
FIELD GOAL PERCENTAGE	.433	(26-60)	vs Auburn (N) (11/07/2023)
	.448	(26-58)	Gardner-Webb (11/12/2023)
3 PT FG MADE	0		Gardner-Webb (11/12/2023)
	5		John Brown (11/09/2023)
3 PT FG ATTEMPTS	9		Gardner-Webb (11/12/2023)
	19		vs Auburn (N) (11/07/2023)
3 PT FG PERCENTAGE	.000	(0-9)	Gardner-Webb (11/12/2023)
	.217	(5-23)	John Brown (11/09/2023)
FREE THROWS MADE	9		John Brown (11/09/2023)
	24		Kansas City (11/14/2023)
FREE THROW ATTEMPTS	16		John Brown (11/09/2023)
	31		Kansas City (11/14/2023)
FREE THROW PERCENTAGE	.563	(9-16)	John Brown (11/09/2023)
	.774	(24-31)	Kansas City (11/14/2023)
REBOUNDS	37		Kansas City (11/14/2023)
	38		vs Auburn (N) (11/07/2023)
ASSISTS	7		Gardner-Webb (11/12/2023)
	10		vs Auburn (N) (11/07/2023)
STEALS	3		Kansas City (11/14/2023)
	6		Gardner-Webb (11/12/2023)
BLOCKED SHOTS	4		Kansas City (11/14/2023)
	4		vs Auburn (N) (11/07/2023)
TURNOVERS	13		Kansas City (11/14/2023)
	13		John Brown (11/09/2023)
FOULS	8		John Brown (11/09/2023)
	15		Kansas City (11/14/2023)



2023-24 OPPONENT SUPERLATIVES



2023-24 Baylor Men's Basketball Team High/Low Analysis All games

Page 2/4 as of Nov 15, 2023

Opponent - Game Highs			
POINTS	82		vs Auburn (N) (11/07/2023)
	70		John Brown (11/09/2023)
	62		Gardner-Webb (11/12/2023)
	61		Kansas City (11/14/2023)
FIELD GOALS MADE	29		John Brown (11/09/2023)
	28		vs Auburn (N) (11/07/2023)
FIELD GOAL ATTEMPTS	67		Gardner-Webb (11/12/2023)
	63		vs Auburn (N) (11/07/2023)
FIELD GOAL PERCENTAGE	.468	(29-62)	John Brown (11/09/2023)
	.444	(28-63)	vs Auburn (N) (11/07/2023)
3 PT FG MADE	10		John Brown (11/09/2023)
	9		vs Auburn (N) (11/07/2023)
3 PT FG ATTEMPTS	26		John Brown (11/09/2023)
	23		Kansas City (11/14/2023)
3 PT FG PERCENTAGE	.474	(9-19)	vs Auburn (N) (11/07/2023)
	.385	(10-26)	John Brown (11/09/2023)
FREE THROWS MADE	17		vs Auburn (N) (11/07/2023)
	10		Gardner-Webb (11/12/2023)
FREE THROW ATTEMPTS	25		vs Auburn (N) (11/07/2023)
	15		Gardner-Webb (11/12/2023)
FREE THROW PERCENTAGE	1.000	(2-2)	John Brown (11/09/2023)
	.700	(7-10)	Kansas City (11/14/2023)
REBOUNDS	38		vs Auburn (N) (11/07/2023)
	29		Gardner-Webb (11/12/2023)
ASSISTS	18		vs Auburn (N) (11/07/2023)
	15		John Brown (11/09/2023)
STEALS	8		Kansas City (11/14/2023)
	7		John Brown (11/09/2023)
BLOCKED SHOTS	10		vs Auburn (N) (11/07/2023)
	4		Kansas City (11/14/2023)
TURNOVERS	20		John Brown (11/09/2023)
	15		vs Auburn (N) (11/07/2023)
FOULS	32		vs Auburn (N) (11/07/2023)
	25		Kansas City (11/14/2023)



2023-24 OPPONENT SUPERLATIVES



2023-24 Baylor Men's Basketball Team High/Low Analysis All games

Page 1/4 as of Nov 15, 2023

POINTS	99		Kansas City (11/14/2023)
	96		John Brown (11/09/2023)
	88		vs Auburn (N) (11/07/2023)
	77		Gardner-Webb (11/12/2023)
FIELD GOALS MADE	41		John Brown (11/09/2023)
	31		Kansas City (11/14/2023)
FIELD GOAL ATTEMPTS	73		John Brown (11/09/2023)
	60		vs Auburn (N) (11/07/2023)
FIELD GOAL PERCENTAGE	.574	(31-54)	Kansas City (11/14/2023)
	.562	(41-73)	John Brown (11/09/2023)
3 PT FG MADE	13		Kansas City (11/14/2023)
	9		vs Auburn (N) (11/07/2023)
3 PT FG ATTEMPTS	23		Kansas City (11/14/2023)
	23		John Brown (11/09/2023)
3 PT FG PERCENTAGE	.565	(13-23)	Kansas City (11/14/2023)
	.474	(9-19)	vs Auburn (N) (11/07/2023)
FREE THROWS MADE	27		vs Auburn (N) (11/07/2023)
	25		Gardner-Webb (11/12/2023)
FREE THROW ATTEMPTS	34		vs Auburn (N) (11/07/2023)
	32		Gardner-Webb (11/12/2023)
FREE THROW PERCENTAGE	.794	(27-34)	vs Auburn (N) (11/07/2023)
	.781	(25-32)	Gardner-Webb (11/12/2023)
REBOUNDS	47		Gardner-Webb (11/12/2023)
	43		John Brown (11/09/2023)
ASSISTS	20		John Brown (11/09/2023)
	17		Kansas City (11/14/2023)
STEALS	18		John Brown (11/09/2023)
	10		vs Auburn (N) (11/07/2023)
BLOCKED SHOTS	7		Gardner-Webb (11/12/2023)
	6		John Brown (11/09/2023)
TURNOVERS	15		vs Auburn (N) (11/07/2023)
	14		Gardner-Webb (11/12/2023)
FOULS	22		vs Auburn (N) (11/07/2023)
	16		Gardner-Webb (11/12/2023)



2023-24 BAYLOR INDIVIDUAL SUPERLATIVES



2023-24 Baylor Men's Basketball Player Highs Analysis All games

Page 1/2 as of Nov 15, 2023

Baylor - Individual Game Highs

Baylor - Individual Game Fighs			·
POINTS	28		Ja'Kobe Walter vs Auburn (N) (11/07/2023)
	25		Jayden Nunn vs Kansas City (11/14/2023)
	23		Ja'Kobe Walter vs Kansas City (11/14/2023)
	20		Langston Love vs John Brown (11/09/2023)
	16		RayJ Dennis vs John Brown (11/09/2023)
FIELD GOALS MADE	8		Jayden Nunn vs Kansas City (11/14/2023)
	8		Langston Love vs John Brown (11/09/2023)
	8		RayJ Dennis vs John Brown (11/09/2023)
FIELD GOAL ATTEMPTS	14		Langston Love vs John Brown (11/09/2023)
	13		Ja'Kobe Walter vs Auburn (N) (11/07/2023)
FIELD GOAL PERCENTAGE (min 5 made)	.889	(8-9)	Jayden Nunn vs Kansas City (11/14/2023)
	.714	(5-7)	RayJ Dennis vs Kansas City (11/14/2023)
3 PT FG MADE	4	. ,	Ja'Kobe Walter vs Kansas City (11/14/2023)
	4		Jayden Nunn vs Kansas City (11/14/2023)
	4		Ja'Kobe Walter vs Auburn (N) (11/07/2023)
3 PT FG ATTEMPTS	7		Ja'Kobe Walter vs Auburn (N) (11/07/2023)
	6		Ja'Kobe Walter vs Kansas City (11/14/2023)
	6		Ja'Kobe Walter vs John Brown (11/09/2023)
	6		Jalen Bridges vs Auburn (N) (11/07/2023)
3 PT FG PERCENTAGE (min 2 made)	.800	(4-5)	Jayden Nunn vs Kansas City (11/14/2023)
	.667	(4-5) (4-6)	Ja'Kobe Walter vs Kansas City (11/14/2023)
	.667	(2-3)	Jalen Bridges vs Kansas City (11/14/2023)
FREE THROWS MADE	10	(2-5)	Ja'Kobe Walter vs Auburn (N) (11/07/2023)
	7		Ja'Kobe Walter vs Kansas City (11/07/2023)
	7		Langston Love vs Gardner-Webb (11/12/2023)
FREE THROW ATTEMPTS	10		Ja'Kobe Walter vs Auburn (N) (11/07/2023)
	10		Ja Kobe Walter vs Auburn (N) (11/07/2023) Ja Kobe Walter vs Gardner-Webb (11/12/2023)
		(10.10)	
FREE THROW PERCENTAGE (min 3 made)	1.000	(10-10)	Ja'Kobe Walter vs Auburn (N) (11/07/2023)
	1.000	(7-7)	Ja'Kobe Walter vs Kansas City (11/14/2023)
	1.000	(5-5)	Jayden Nunn vs Kansas City (11/14/2023)
	1.000	(4-4)	Jalen Bridges vs Kansas City (11/14/2023)
REBOUNDS	10		Josh Ojianwuna vs John Brown (11/09/2023)
	8		Josh Ojianwuna vs Gardner-Webb (11/12/2023)
	8		Ja'Kobe Walter vs Gardner-Webb (11/12/2023)
	8		Yves Missi vs Gardner-Webb (11/12/2023)
	8		Jalen Bridges vs Auburn (N) (11/07/2023)
ASSISTS	8		RayJ Dennis vs Kansas City (11/14/2023)
	8		RayJ Dennis vs John Brown (11/09/2023)
STEALS	6		RayJ Dennis vs John Brown (11/09/2023)
	4		Jayden Nunn vs John Brown (11/09/2023)
BLOCKED SHOTS	5		Yves Missi vs Gardner-Webb (11/12/2023)
	3		Yves Missi vs John Brown (11/09/2023)
TURNOVERS	7		RayJ Dennis vs Auburn (N) (11/07/2023)
	4		Jayden Nunn vs Gardner-Webb (11/12/2023)
	4		RayJ Dennis vs Gardner-Webb (11/12/2023)
	4		RayJ Dennis vs John Brown (11/09/2023)
FOULS	4		Jayden Nunn vs Gardner-Webb (11/12/2023)
	4		Josh Ojianwuna vs Auburn (N) (11/07/2023)
	4		RayJ Dennis vs Auburn (N) (11/07/2023)
	4		Yves Missi vs Auburn (N) (11/07/2023)



2023-24 BAYLOR OPPONENT INDIVIDUAL SUPERLATIVES



2023-24 Baylor Men's Basketball Player Highs Analysis All games

Page 2/2 as of Nov 15, 2023

Opponent - Individual Game Highs			
POINTS	19		Drew Miller vs John Brown (11/09/2023)
	19		Aden Holloway vs Auburn (N) (11/07/2023)
	17		Malachi Reeves vs John Brown (11/09/2023)
	16		Julien Soumaoro vs Gardner-Webb (11/12/2023)
	16		Johni Broome vs Auburn (N) (11/07/2023)
FIELD GOALS MADE	7		Malachi Reeves vs John Brown (11/09/2023)
	7		Drew Miller vs John Brown (11/09/2023)
FIELD GOAL ATTEMPTS	15		Anderson Kopp vs Kansas City (11/14/2023)
	15		Aden Holloway vs Auburn (N) (11/07/2023)
FIELD GOAL PERCENTAGE (min 5 made)	1.000	(7-7)	Malachi Reeves vs John Brown (11/09/2023)
	.583	(7-12)	Drew Miller vs John Brown (11/09/2023)
3 PT FG MADE	5		Drew Miller vs John Brown (11/09/2023)
	4		Aden Holloway vs Auburn (N) (11/07/2023)
3 PT FG ATTEMPTS	10		Drew Miller vs John Brown (11/09/2023)
	8		Aden Holloway vs Auburn (N) (11/07/2023)
3 PT FG PERCENTAGE (min 2 made)	1.000	(2-2)	Malachi Reeves vs John Brown (11/09/2023)
	.667	(2-3)	Johni Broome vs Auburn (N) (11/07/2023)
FREE THROWS MADE	7		Julien Soumaoro vs Gardner-Webb (11/12/2023)
	6		Johni Broome vs Auburn (N) (11/07/2023)
FREE THROW ATTEMPTS	10		Johni Broome vs Auburn (N) (11/07/2023)
	8		Julien Soumaoro vs Gardner-Webb (11/12/2023)
FREE THROW PERCENTAGE (min 3 made)	1.000	(3-3)	Melvyn Ebonkoli vs Kansas City (11/14/2023)
	1.000	(3-3)	Chad Baker-Mazara vs Auburn (N) (11/07/2023)
REBOUNDS	11		Johni Broome vs Auburn (N) (11/07/2023)
	6		Jaylin Williams vs Auburn (N) (11/07/2023)
ASSISTS	6		Aden Holloway vs Auburn (N) (11/07/2023)
	4		Artese Stapleton vs Kansas City (11/14/2023)
	4		Ahlante Askew vs John Brown (11/09/2023)
	4		Dylan Cardwell vs Auburn (N) (11/07/2023)
STEALS	2		Jamar Brown vs Kansas City (11/14/2023)
	2		Anderson Kopp vs Kansas City (11/14/2023)
	2		Cheickna Sissoko vs Gardner-Webb (11/12/2023)
	2		Drew Miller vs John Brown (11/09/2023)
	2		Chad Baker-Mazara vs Auburn (N) (11/07/2023)
BLOCKED SHOTS	5		Dylan Cardwell vs Auburn (N) (11/07/2023)
	2		Boaz Camp vs John Brown (11/09/2023)
	2		Chris Moore vs Auburn (N) (11/07/2023)
TURNOVERS	5		Ahlante Askew vs John Brown (11/09/2023)
	4		Malachi Reeves vs John Brown (11/09/2023)
	4		Tyren Collins vs John Brown (11/09/2023)
	4		Tre Donaldson vs Auburn (N) (11/07/2023)
FOULS	6		Johni Broome vs Auburn (N) (11/07/2023)
	5		Ademide Badmus vs Gardner-Webb (11/12/2023)



Bits Little methods Cite Construction			A COMPANY	Μ	irn	Lift	tle (MEER.	hh)			ſ	• 6-4 ·	• 185 • F	r • Tar	npere, Finland
Visuality Participant					PTS		AST	FG%	3FG%			 Played five games 	with the Finn	ish National tea	m at the 202	3 FIBA World Cup
2023 24 Big 12 Big 1	Le la		100				0.3	.625		.667						
Large and the second of the s		_					0.3	.625		.667					umpionompo	, averaging 10.0 points,
Bit Product Product Stress Stress Back Product Stress Stress Back Product Stress Stress Back Bit Product Product Stress Stress Back Product Stress Stress Stress Back Product Stress St	2022 24											 Played with the set them to a quarterfin 	nior team in 1 al herth anain	the 2022 FIBA E st Snain	uroBasket C	hampionships, helping
International problem Internatindified problem International problem			1 Dr		ртс							DTC	RER (ÄREER HIGHS	стı	RIK
AP Car Queri Hullin Link Adell Car Queri Hullin Link Adell Car Queri Hullin Link Adell ColdArtes Dictor Car Queri Hullin Link Adell ColdArtes Dictor Car Queri Hullin Link Adell Net Hullin Link Adell Car Queri Hullin Hullin Link Adellink Hullin Hullin Hullin Hullin Hullin Hul														1	_	
$\frac{1}{100}$ $\frac{1}$					hve	en l	Nun	n	V don)				G • 6.	4 • 190 •	●.lr ●	Flint Michigan
$ \begin{array}{c} \label{eq:construction} eq:construction$					_					FT%	MIN	• Junior transfer gu			01	mit, wichgan
$ \begin{array}{ c c c c c c c c c c c c c c c c c c c$		7	1001													
Normalized by the start of			B & A	BUCAR	14.8	2.5	2.8	.563	.545	.810	25.4				neiu yoai pei	centage (.404), and minti
N3 PTS REF AST STL BLK 4 Winstein Jair Kobe Walter Current Ander Arbeit Str Str <t< th=""><th></th><th></th><th>X C</th><th></th><th></th><th></th><th></th><th></th><th>.392</th><th>./34</th><th>28.5</th><th> 2021-22 Atlantic 1 </th><th></th><th></th><th></th><th>& 1.8 assts in 29.1 mpg</th></t<>			X C						.392	./34	28.5	 2021-22 Atlantic 1 				& 1.8 assts in 29.1 mpg
	n/a				рте							PTS				BLK
Jailen Brüges Product Res Product Res <th>-<u>-</u>2</th> <th></th> <th>-</th> <th></th> <th></th> <th>-</th> <th></th>	- <u>-</u> 2											-			-	
Jailen Brüges Product Res Product Res <th>ME</th> <th></th> <th>4111</th> <th></th> <th>a'Kı</th> <th>nhe</th> <th>Wa</th> <th>lte</th> <th>r ,</th> <th>Coby)</th> <th>Preseason</th> <th>Big 12 Freshman of The Year</th> <th>G • 6.5</th> <th>5 • 195 •</th> <th>Fr • M</th> <th>cKinnov Tovas</th>	ME		4111		a'Kı	nhe	Wa	lte	r ,	Coby)	Preseason	Big 12 Freshman of The Year	G • 6.5	5 • 195 •	Fr • M	cKinnov Tovas
Jailen Bridges Drawman (1 + 0 + 0 + 0 + 0 + 0 + 0 + 0 + 0 + 0 +	GAI s Cf	_	ADDA NO													<i>P</i>
Jailen Brüges Product Res Product Res <th>e ilay:</th> <th></th> <th>1 BEAN</th> <th></th> <th></th> <th></th> <th>0.3</th> <th>.455</th> <th>.391</th> <th>.885</th> <th></th> <th> Just the fourth free </th> <th>shman in Big</th> <th>12 history to so</th> <th>ore 28 or mo</th> <th>ore in his debut.</th>	e ilay:		1 BEAN				0.3	.455	.391	.885		 Just the fourth free 	shman in Big	12 history to so	ore 28 or mo	ore in his debut.
Jailen Bridges Drawman (1 + 0 + 0 + 0 + 0 + 0 + 0 + 0 + 0 + 0 +	itat 3aro	4														Academy in Branson, Mo.
Jailen Bridges Drawman (1 + 0 + 0 + 0 + 0 + 0 + 0 + 0 + 0 + 0 +	on S) / E		T.									 Baylor's third-stra 				ar
Jailen Brüges Product Res Product Res <th>.Y.V</th> <th></th> <th></th> <th></th> <th>DTO</th> <th></th> <th></th> <th></th> <th></th> <th></th> <th></th> <th>PTS</th> <th></th> <th></th> <th></th> <th>BLK</th>	.Y.V				DTO							PTS				BLK
Jailen Brüges Product Res Product Res <th>. Or /n, l</th> <th></th> <th>8</th> <th>1</th> <th>2</th> <th>-</th>	. Or /n, l												8	1	2	-
Jailen Bridges Drawman (1 + 0 + 0 + 0 + 0 + 0 + 0 + 0 + 0 + 0 +	s vs okly			De	av I	Πο	nni	c		ŀ	reseason A	All-Big 12 Honorable Mention	6.6.2	• 10E •		Disinfield Ohio
Jailen Bridges Drawman (1 + 0 + 0 + 0 + 0 + 0 + 0 + 0 + 0 + 0 +	LOF (Bro				_				3EG%							
Jailen Bridges Create with get 1 Construction of the constrelevance of the consthelevance of the construction of the construc	AY 23 (40				3.8	5.5	.561	.250	.750	26.8	,			urmost games	piayea among active piayers
Jailen Bridges Create with get 1 Construction of the constrelevance of the consthelevance of the construction of the construc	2 B , 20		San D									-		-		
Jailen Bridges Create with get 1 Construction of the constrelevance of the consthelevance of the construction of the construc	3 1: 22,	IU	E	CAR*	11.6	3.7	3.8	.473	.318	.745						
Jailen Bridges Create with get 1 Construction of the constrelevance of the consthelevance of the construction of the construc	1: ber			" - INCIUA	es BSU (.											
Jailen Bridges Create with get 1 Construction of the constrelevance of the consthelevance of the construction of the construc	vem					REB	AST	STL	BLK	MIN				-	-	
$ \begin{array}{ c c c c c c c c c c c c c c c c c c c$	Nor			La			-	-	U	24.13	Processo					
$ \begin{array}{ c c c c c c c c c c c c c c c c c c c$									366%	FT%						
11 10 5.6 1.1 4.98 3.23 7.88 24.4 1 10 5.6 1.1 6.84 7.2 3.44 7.28 24.4 1 10 10.8 4.72 3.44 7.88 24.4 1.84		A A			7.8		1.3		.364	.788	23.6	 Named to the Juli 	is Erving Pres	eason Top-20 (N	lation's top s	small forward)
 Named to the 2020 21 Albig 12 Freshman Team B WU (5 g points and 3.8 rebundly LABEER MHKBS : - Xr WU (5 g points and 3.8 rebundly RABEER MHKBS : - Xr WU (5 g poi			A ST				1.1	.498				 One of two player 	s to start all 3	34 games last se	ason for BU	
PTS REB AST STI BLK 12 4 1 0 2 18:29 PTS REB AST STI BLK 12 4 1 0 2 18:29 PTS REB AST STI BLK 12 4 1 0 2 18:29 PTS REB AST STI BLK 12 0 2.5 1.8 5.45 0.00 1.000 9.6								.472	.344	.783	24.4				de nor namo	
III IIII IIII IIII IIII IIII IIIII IIIIIIIIIIIIIIIIIIIIIIIIIIIIIIIIIIII														2 Freshman Tear		9 points and 3.6 rebounds)
$ \begin{array}{c c c c c c c c c c c c c c c c c c c $					DTO								CARE	R HIGHS (* · A	n @ WVU (5.9 1 WVU)	
122 Image: Set of the set of th			0					STL	BLK	MIN		PTS	CAREI REB	R HIGHS (* · A	n @ WVU (5.9 r WVU) STL	BLK
122 Image: State of the					12	REB 4	AST 1	STL 0	BLK 2	MIN		PTS	CAREI REB 12*	ER HIGHS (* - AT AST 4	n @ WVU (5.9 1 WVU) STL 3	BLK 5*
$ \begin{array}{c c c c c c c c c c c c c c c c c c c $					12 12	^{кев} 4 ап	ast 1 Grii	stl 0 nes	BLK 2	MIN 18:29	MIN	PTS 28 • Elected to redshirt	CAREI REB 12* G • for the 2022-2	ER HIGHS (* - A AST 4 6-2 • 19 3 season	n @ WVU (5.8 STL 3 0 ● RJI	BLK 5* r. ● Ocala, Fla.
Pictor LAST GAME: vs. KANSAS CITY PTS PIS REB 4 AST STL BLK BLX 133 Image: Control of the start		10		Dan	12 Itw PTS	REB 4 an REB	AST 1 Grii AST	STL 0 Mes FG%	BLK 2 3FG%	MIN 18:29 FT%		PTS 28 • Elected to redshirt • Transfer guard from	CAREI REB 12* G • for the 2022-2 h Kilgore Colleg	ER HIGHS (* - A AST 4 6-2 • 19 3 season ge; started 53 ga	n @ WVU (5.8 STL 3 0 ● RJI	BLK 5* r. ● Ocala, Fla.
PTS REB AST STL BLK 0 6 3 2 2 0 133 0 12:23 0 12:23 6 6 3 2 2 0 133 0 13 0 12:23 0 12:23 6 6 6 3 2 2 0 133 0 13 0 13 2.5 0.7 395 364 .867 23.3 5.02610 - 0.018 (3.8 - 0.0046.10 (3.004 (3		12		Dan SEA B12	12 PTS 4.0	REB 4 A A A A A A A A A A	AST 1 Grin AST 1.8 -	STL 0 mes FG% .545 -	BLK 2 3FG% .000	MIN 18:29 FT% 1.000 -	9.6 —	PTS 28 • Elected to redshirt • Transfer guard fror • Second-Team NJC • Led Kilgore in poin	CAREL REB 12* G • for the 2022-2 h Kilgore Colle AA All-Ameri ts per game (AST 4 6-2 • 19 3 season ge; started 53 ga can in 2021-22 14.1), and assis	n @ WVU (5.8 TWVU) STL 3 O • RJ1 mes in 2 seas ts per game (BLK 5* r. • Ocala, Fla. ons with the Rangers 3.2) last season
 B12	S	12		Dan SEA B12	12 PTS 4.0	REB 4 A A A A A A A A A A	AST 1 Grin AST 1.8 -	STL 0 mes FG% .545 -	BLK 2 3FG% .000	MIN 18:29 FT% 1.000 -	9.6 —	PTS 28 • Elected to redshirt • Transfer guard from • Second-Team NJC • Led Kilgore in poin • 2022 Region XIV	CAREL REB 12* G • ior the 2022-2 h Kilgore Colley AA All-Amerin ts per game (Fournament N bad in for an i	ER HIGHS (* - A* AST 4 6-2 • 19 3 season ge; started 53 ga can in 2021-22 14.1), and assis VP averaging 1 njury-plauged ba	n @ WVU (5.(STL 3 0 • RJi mes in 2 seas ts per game (4.7 points, 4 ck court this	BLK 5* r. • Ocala, Fla. ons with the Rangers 3.2) last season 7 steals and 1.7 assists
 Last GAME vs. KANSAS CITY PTS REB BLK FG% 3FG% FT% MIN SAS CITY CARE HIGHS AST STL BLK MIN SAS CITY PTS REB BLK FG% 3FG% FT% MIN SAS CITY CARE HIGHS AST STL BLK MIN SAS CITY PTS REB BLK FG% 3FG% FT% MIN SAS CITY CARE HIGHS AST STL BLK AST GAME vs. KANSAS CITY PTS REB BLK FG% 3FG% FT% MIN SAS CITY PTS REB BLK FG% 3FG MEV SAN AS AS CITY PTS REB BLK FG% 3FG MEV SAN AS AS CITY PTS REB BLK FG% 3FG MEV SAN AS AS CITY PTS REB BLK FG% 3FG MEV SAN AS AS CITY PTS REB BLK FG% 3FG MEV SAN AS AS CITY PTS REB AST STL BLK MIN PT SAN AS AS CITY PTS REB AST STL BLK MIN PT SAN AS AS CITY PTS REB AST STL BLK MIN PT SAN AS AS CITY PTS REB AST STL BLK MIN PT SAN AS AS CITY PTS REB AST STL BLK MIN PT SAN AS AS CITY PTS REB AST STL BLK MIN PT SAN AS AS CITY PTS REB AST STL BLK MIN PT PT SAN AS AS CITY P	GS	12		Dan SEA B12	12 PTS 4.0 - 4.0	REB 4 A 2.5 - 2.5	AST 1 Grii 1.8 - 1.8 GAME: V	STL 0 Tes 545 .545 s. Kans	BLK 2 3FG% .000 .000 SAS CITY	MIN 18:29 FT% 1.000 - 1.000 Y	9.6 —	PTS 28 • Elected to redshirt • Transfer guard from • Second-Team NJC • Led Kilgore in poin • 2022 Region XIV • Helped carry the l	CAREL REB 12* G • for the 2022-2 h Kilgore Colley AA All-Americ ts per game (Fournament N bad in for an i	AST 4 6-2 • 19 3 season ge; started 53 ga can in 2021-22 14.1), and assis NVP averaging 1 CAREER HIGHS	n @ WVU (5.6 STL 3 O • RJI mes in 2 seas ts per game (4.7 points, 4 ck court this	BLK 5* r. • Ocala, Fla. ons with the Rangers 3.2) last season .7 steals and 1.7 assists summer at GLOBL Jam
 B12	tes	12		Dan SEA B12	12 PTS 4.0 - 4.0 PTS	REB 4 REB 2.5 - 2.5 LAST C REB	AST 1 AST 1.8 - 1.8 GAME: V AST	STL 0 Tes 545 .545 s. Kans STL	BLK 2 3FG% .000 .000 SAS CITY BLK	MIN 18:29 FT% 1.000 - 1.000 Y MIN	9.6 —	PTS 28 • Elected to redshirt • Transfer guard fror • Second-Team NJC • Led Kilgore in poir • 2022 Region XIV • Helped carry the la PTS	CAREL REB 12* G • ior the 2022-2 h Kilgore Colley AA All-Amerin ts per game (Fournament N haad in for an i REB	AST 4 6-2 • 19 3 season ge; started 53 ga can in 2021-22 14.1), and assis NVP averaging 1 intry-plauged ba CAREER HIGHS AST	n @ WVU (5.5 r WVU) STL 3 0 • RJI mes in 2 seas ts per game (4.7 points, 4 ck court this STL	BLK 5* r. • Ocala, Fla. ons with the Rangers 3.2) last season .7 steals and 1.7 assists summer at GLOBL Jam BLK
 Last GAME vs. KANSAS CITY PTS REB BLK FG% 3FG% FT% MIN SAS CITY CARE HIGHS AST STL BLK MIN SAS CITY PTS REB BLK FG% 3FG% FT% MIN SAS CITY CARE HIGHS AST STL BLK MIN SAS CITY PTS REB BLK FG% 3FG% FT% MIN SAS CITY CARE HIGHS AST STL BLK AST GAME vs. KANSAS CITY PTS REB BLK FG% 3FG% FT% MIN SAS CITY PTS REB BLK FG% 3FG MEV SAN AS AS CITY PTS REB BLK FG% 3FG MEV SAN AS AS CITY PTS REB BLK FG% 3FG MEV SAN AS AS CITY PTS REB BLK FG% 3FG MEV SAN AS AS CITY PTS REB BLK FG% 3FG MEV SAN AS AS CITY PTS REB AST STL BLK MIN PT SAN AS AS CITY PTS REB AST STL BLK MIN PT SAN AS AS CITY PTS REB AST STL BLK MIN PT SAN AS AS CITY PTS REB AST STL BLK MIN PT SAN AS AS CITY PTS REB AST STL BLK MIN PT SAN AS AS CITY PTS REB AST STL BLK MIN PT SAN AS AS CITY PTS REB AST STL BLK MIN PT PT SAN AS AS CITY P	otes	12		Dan SEA B12 CAR	12 PTS 4.0 - 4.0 PTS 6	REB 4 REB 2.5 - 2.5 LAST G REB 4	AST 1 Grii AST 1.8 - 1.8 - 1.8 - - - - - - - - - - - - - - - - - - -	STL 0 FG% .545 .545 rs. KANS STL 2	BLK 2 3FG% .000 .000 SAS CITY BLK	MIN 18:29 FT% 1.000 - 1.000 Y MIN	9.6 —	PTS 28 • Elected to redshirt • Transfer guard fror • Second-Team NJC • Led Kilgore in poin • 2022 Region XIV • Helped carry the la PTS 6	CAREL REB 12* G • for the 2022-2 h Kilgore Colleç AA All-Amerin ts per game (fournament M bad in for an i C REB 3	AST 4 6-2 • 19 3 season 9; started 53 ga can in 2021-22 14.1), and assis VP averaging 1 njury-plauged ba CAREER HIGHS AST 2	n @ WvU (5. WVU) STL 3 0 • RJI mes in 2 seas ts per game (4.7 points, 4 ck court this STL 2	BLK 5* r. • Ocala, Fla. ons with the Rangers 3.2) last season .7 steals and 1.7 assists summer at GLOBL Jam BLK O
Instruction CAR 7.0 2.2 0.8 .425 .364 .729 17.5 .4-star, attended Montverde (Fla.) Academy, where he won 2021 national championship • Ranked No. 28 in class of 2021 by ESPN; played first 2 HS seasons at Cibolo (TX) Steele HS Instruction CAR 7.0 2.2 0.8 .425 .364 .729 17.5 Instruction CAR 7.0 2.2 0.8 .425 .364 .729 17.5 Instruction Carrent of the team of	Votes	12		Dan SEA B12 CAR	12 PTS 4.0 - 4.0 PTS 6 PTS PTS	REB 4 REB 2.5 2.5 LAST C REB 4 Stol REB	AST 1 AST 1.8 - 1.8 - 1.8 - 5 AST 3 - AST 3 - AST - - - - - - - - - - - - -	STL 0 FG% .545 545 stl 2 STL 2 DVC FG%	BLK 2 3FG% .000 .000 SAS CITY BLK 0 3FG%	MIN 18:29 FT% 1.000 - 1.000 Y MIN 12:23 FT%	9.6 — 9.6 MIN	PTS 28 • Elected to redshirt • Transfer guard fror • Second-Team NJC • Led Kilgore in poin • 2022 Region XIV • Helped carry the la PTS 6 G • 6-5 • Redshirt Sophomo	CAŘEI REB 12* G ● for the 2022-2 t Kilgore Colle AA All-Ameri ts per game (fournament A nad in for an i REB 3 5 ● 210 re guard, over	AST 4 6-2 • 19 3 season ge, started 53 ga can in 2021-22 14.1), and assis NP averaging 1 njury-plauged ba CAREER HIGHS AST 2 • RSO. •	n @ Wvlu (5.6 Wvlu) STL 3 O • RJu mes in 2 seas is per game (4.7 points, 4 ck court this STL 2 Universi	BLK 5* r. • Ocala, Fla. ons with the Rangers 3.2) last season .7 steals and 1.7 assists summer at GLOBL Jam BLK 0 sal City, Texas ummer
Attended NBA Academy Africa in 2017, before transitioning to NBA Global Academy in 2019 CAREER HIGHS TS REB AST STL BLK MIN 11 11 2 2 3	Notes	12		Dan SEA B12 CAR	12 PTS 4.0 - 4.0 PTS 6 PTS PTS	REB 4 REB 2.5 2.5 LAST C REB 4 Stol REB 2.5	AST 1 AST 1.8 - 1.8 - 1.8 - 5 AST 3 - AST 3 - AST - - - - - - - - - - - - -	STL 0 FG% .545 545 stl 2 STL 2 DVC FG%	BLK 2 3FG% .000 .000 SAS CITY BLK 0 3FG%	MIN 18:29 FT% 1.000 - 1.000 Y MIN 12:23 FT% .867	9.6 - 9.6 MIN 23.3	PTS 28 • Elected to redshirt • Transfer guard fror • Second-Team NJC • Led Kilgore in poin • 2022 Region XIV • Helped carry the la PTS 6 <u>G</u> • 6-5 • Redshirt Sophoma • Scored 10+ point	CAŘEI REB 12* G ● for the 2022-2 K Kilgore Colle AA All-Ameri ts per game (fournament h oad in for an i REB 3 5 ● 210 re guard, over s in 3-straight	AST 4 6-2 • 19 3 season 9; started 53 ga can in 2021-22 14.1), and assis AVP averaging 1 njury-plauged ba CAREER HIGHS AST 2 • RSO. • rcame a pectora ; games for the f	n @ Wvlu (5.6 Wvlu) STL 3 O • RJI mes in 2 seas ts per game (4.7 points, 4 ck court this STL 2 Univers injury this s irst time in h	BLK 5* r. • Ocala, Fla. ons with the Rangers 3.2) last season .7 steals and 1.7 assists summer at GLOBL Jam BLK 0 sal City, Texas ummer is career
Attended NBA Academy Africa in 2017, before transitioning to NBA Global Academy in 2019 CAREER HIGHS TS REB AST STL BLK MIN 11 11 2 2 3		12 13		Dan SEA B12 CAR	12 PTS 4.0 - 4.0 PTS 6 PTS 11,8 -	REB 4 REB 2.5 2.5 LAST C REB 4 STOI REB 2.5 - -	AST 1 AST 1.8 - 1.8 - 1.8 - 3 - - - 1.8 - - - - - - - - - - - - -	STL 0 FG% .545 .545 st. 2 STL 2 DVC FG% .395 	BLK 2 3FG% .000 	MIN 18:29 FT% 1.000 - 1.000 Y MIN 12:23 FT% .867 -	9.6 - 9.6 MIN 23.3 -	PTS 28 • Elected to redshirt • Transfer guard fror • Second-Team NJC • Led Kilgore in poin • 2022 Region XIV • Helped carry the lu PTS 6 <u>G • 6-5</u> • Redshirt Sophomo • Scored 10 + point • Last year became 1st • 4-star, attended M	CAREL REB 12* G • for the 2022-2 Kilgore Colleg AA All-Americ ts per game (Fournament N aad in for an in REB 3 5 • 210 re guard, over is in 3-straight player with 10 ontverde (Fla.	AST 4 6-2 • 19 3 season ye; started 53 ga can in 2021-22 14.1), and assis N/P averaging 1 CAREER HIGHS AST 2 • RSO. • rcame a pectora : games for the 1 + points & 8 + rebu	n @ WvIu (5.: WVU) STL 3 0 • RJI mes in 2 seas ts per game (4.7 points, 4 ck court this STL 2 University injury this s irist time in h unds in BU del e he won 200	BLK 5* r. • Ocala, Fla. ons with the Rangers 3.2) last season .7 steals and 1.7 assists summer at GLOBL Jam BLK 0 sal City, Texas ummer is career zut since MaCio Teague in '19 21 national championship
Attended NBA Academy Africa in 2017, before transitioning to NBA Global Academy in 2019 LAST GAME vs. KANSAS CITY PTS REB AST STL BLK MIN 11 11 2 2 3		12 13		Dan SEA B12 CAR	12 PTS 4.0 - 4.0 PTS 6 PTS 11,8 -	REB 4 REB 2.5 2.5 LAST C REB 4 STOI REB 2.5 - -	AST 1 AST 1.8 - 1.8 - 1.8 - 3 - - - 1.8 - - - - - - - - - - - - -	STL 0 FG% .545 .545 st. 2 STL 2 DVC FG% .395 	BLK 2 3FG% .000 	MIN 18:29 FT% 1.000 - 1.000 Y MIN 12:23 FT% .867 -	9.6 - 9.6 MIN 23.3 -	PTS 28 • Elected to redshirt • Transfer guard fror • Second-Team NJC • Led Kilgore in poin • 2022 Region XIV • Helped carry the lu PTS 6 <u>G • 6-5</u> • Redshirt Sophomo • Scored 10 + point • Last year became 1st • 4-star, attended M	CAREL REB 12* G • For the 2022-2 Kilgore Colleg AA All-Amerit ts per game (Fournament N add in for an i Naad in for an i G • 210 Fe guard, over is in 3-straight player with 10- ontverde (Fla. sss of 2021 by	AST 4 6-2 • 19 3 season 9; started 53 ga can in 2021-22 14.1), and assis NP averaging 1 njury-plauged ba CAREER HIGHS AST 2 • RSO. • rcame a pectora ; games for the 1 + points & 8 + rebu) Academy, when ESPN; played fir:	n @ WvI (5. WVU) STL 3 0 • RJI mes in 2 seas ts per game (4.7 points, 4 ck court this STL 2 Univers tirst time in h unds in BU de e he won 20: st 2 HS season	BLK 5* r. • Ocala, Fla. ons with the Rangers 3.2) last season .7 steals and 1.7 assists summer at GLOBL Jam BLK 0 sal City, Texas ummer is career zut since MaCio Teague in '19 21 national championship
Attended NBA Academy Africa in 2017, before transitioning to NBA Global Academy in 2019 LAST GAME vs. KANSAS CITY PTS REB AST STL BLK MIN 11 11 2 2 3		12 13		Dan SEA B12 CAR	12 PTS 4.0 - 4.0 PTS 6 PTS 11,8 - 7.0	REB 4 A R 2.5 - 2.5 - 2.5 - LAST (C - S S - - 2.2 -	AST 1 Grii AST 1.8 - 1.8 - - .8 - .8 - .8 - .8 - .8 -	STL 0 FG% .545 .545 st. KANS STL 2 DVC FG% .395 - .425 s. KANS	BLK 2 3FG% .000 .000 SAS CITY BLK 0 3FG% .364 .364	MIN 18:29 FT% 1.000 7 Y MIN 12:23 FT% .867 729	9.6 - 9.6 MIN 23.3 -	PTS 28 • Elected to redshirt • Transfer guard fror • Second-Team NJC • Led Kilgore in poin • 2022 Region XIV • Helped carry the la PTS 6 <u>G • 6-5</u> • Redshirt Sophomo • Scored 10+ point • Last year became 1st • 4-star, attended M • Ranked No. 28 in cl	CAŘEI REB 12* G ● for the 2022-2 h Kilgore Colley AA All-Amerit ts per game (fournament h nad in for an i REB 3 5 ● 210 re guard, over is in 3-straight player with 10- ontverde (Fla. sss of 201 by	AST 4 6-2 • 19 3 season ge; started 53 ga can in 2021-22 14.1), and assis can in 2021-22 en Context AST 2 en Context assistant can be a sector a games for the 1 + points & 8 + rebu A cademy, where ESPN: played fir: CAREER HIGHS	n @ WvIu (5.: WVU) STL 3 0 • RJu mes in 2 seas ts per game (4.7 points, 4 ck court this STL 2 Univers injury this s irst time in h xunds in BU det e he won 20: tt 2 HS season	BLK 5* r. • Ocala, Fla. ons with the Rangers 3.2) last season .7 steals and 1.7 assists summer at GLOBL Jam BLK 0 sal City, Texas ummer is career put since MaCio Teague in '19 21 national championship ns at Cibolo (TX) Steele HS
Attended NBA Academy Africa in 2017, before transitioning to NBA Global Academy in 2019 LAST GAME vs. KANSAS CITY PTS REB AST STL BLK MIN 11 11 2 2 3		12 13		Dan SEA B12 CAR	12 PTS 4.0 - 4.0 PTS 6 PTS 11,8 - 7.0 PTS	REB 4 Ann REB 2.5 - 2.5 LAST (C BED - 2.5 - 2.5 - 2.5 - 2.5 - 2.5 - 2.5 - 2.5 - 2.5 - 2.5 - 2.2 - LAST (C REB 2.2 - LAST (C REB	AST 1 Grii AST 1.8 - 1.8 - - .8 - .8 - .8 - .8 - .8 -	STL 0 Mess FG% 545 - .545 - .545 STL 2 DVE FG% .395 - .425 StL .395 StL .395 StL .395 StL .395 StL .395 StL .395 StL .395 StL .395 StL .395 StL .395 StL .395 StL .395 StL .395 StL .395 StL .395 StL .395 StL .395 StL .395 StL .395 StL .395 StL .395 StL .395 StL .395 StL .395 StL .395 StL .395 StL .395 StL .395 StL .395 StL .395 StL .395 StL .395 StL .395 StL .395 StL .395 StL .395 StL .395 StL .395 StL .395 StL .395 StL .395 StL .395 StL .355 StL .355 StL .355 StL .355 StL .355 StL .355 StL .355 StL .355 StL .355 StL .355 StL .355 StL .355 StL .355 StL .355 StL .355 StL .355 StL .355 StL .355 StL .355 StL .355 StL .355 StL .355 StL .355 StL .355 StL .355 StL .355 StL .355 StL .355 StL .355 StL .355 StL .355 StL .355 StL .355 StL .355 StL .355 StL .355 StL .355 StL .355 StL .355 StL .355 StL .355 StL .355 StL .355 StL .355 StL .355 StL .355 StL .355 StL .355 StL .355 StL .355 StL .355 StL .355 StL .355 StL .355 StL .355 StL .355 StL .355 StL .355 StL .355 StL .355 StL .355 StL .355 StL .355 StL .355 StL .355 StL .355 StL .355 StL .355 StL .355 StL .355 StL .355 StL .355 StL .355 StL .355 StL .355 StL .355 StL .355 StL .355 StL .355 StL .355 StL .355 StL .355 StL .355 StL .355 StL .355 StL .355 StL .355 StL .355 StL .355 StL .355 StL .355 StL .355 StL .355 StL .355 StL .355 StL .355 StL .355 StL .355 StL .355 StL .355 StL .355 StL .355 StL .355 StL .355 StL .355 StL .355 StL .355 StL .355 StL .355 StL	BLK 2 3FG% .000 .000 SAS CITY BLK 0 3FG% .364 .364	MIN 18:29 FT% 1.000 - 1.000 Y MIN 12:23 FT% - .729 (MIN	9.6 - 9.6 MIN 23.3 -	PTS 28 • Elected to redshirt • Transfer guard fror • Second-Team NJC • Led Kilgore in poin • 2022 Region XIV • Helped carry the lu PTS 6 • G • G-5 • Redshirt Sophomo • Scored 10+ point • Last year became 1st • 4-star, attended M • Ranked No. 28 in cl	CAŘEI REB 12* G ● for the 2022-2 h Kilgore Colleç AA All-Amerit ts per game (fournament N add in for an i REB 3 5 ● 210 re guard, over is in 3-straight player with 10- ontverde (Fla. sss of 2021 by REB	AST 4 6-2 • 19 3 season ge; started 53 ga can in 2021-22 14.1), and assis car in 2021-22 14.1), and assis CAREER HIGHS AST 2 • RSO. • rcame a pectora games for the 1 + points & 8 + rebu Academy, wher - CSPNc played fir: CAREER HIGHS ACAT	n @ WvIu (5.: WVU) STL 3 0 • RJi mes in 2 seas is per game (4.7 points, 4 ck court this STL 2 Univers ingury this s irist time in h nunds in BU det e he won 20: st 2 HS season STL	BLK 5* r. • Ocala, Fla. ons with the Rangers 3.2) last season .7 steals and 1.7 assists summer at GLOBL Jam BLK 0 sal City, Texas ummer is career put since MaCio Teague in '19 21 national championship ns at Cibolo (TX) Steele HS BLK
Attended NBA Academy Africa in 2017, before transitioning to NBA Global Academy in 2019 LAST GAME vs. KANSAS CITY PTS REB AST STL BLK MIN 11 11 2 2 3		12 13		Dan SEA B12 CAR La SEA B12 CAR	12 PTS 4.0 - 4.0 PTS 6 PTS 11,8 - 7.0 PTS 6 0 0 0 0 0 0 0 0 0 0 0 0 0	REB 4 AN REB 2.5 - 2.5 - LAST (C REB 4 - StOI - 2.2 - LAST (C - 2.2 - LAST (REB - 3 -	AST 1 Grii 1.8 - 1.8 - 1.8 - SAME: v AST 3 - 0.8 - 0.7 - 0.8 - 0.8 - 0.7 - 0.8 - 0.7 - 0.8 - 0.7 - 0.8 - 0.7 - 0.8 - 0.7 - 0.8 - 0.7 - 0.8 - 0.7 - 0.8 - - 0.7 - 0.8 - - 0.8 - - 0.8 - - 0.8 - - 0.8 - - 0.7 - 0.8 - - 0.8 - - 0.8 - - 0.8 - - 0.8 - - 0.8 - - 0.8 - - 0.8 - - 0.8 - - 0.8 - - 0.8 - - 0.8 - - 0.8 - - 0.8 - - 0.8 - - 0.8 - - 0.8 - - - 0.8 - - - 0.8 - - - 0.8 - - - 0.8 - - - - - - 0.8 - - - - - - - - - - - - -	STL 0 THES FG% .545 - .545 STL 2 DVE FG% .395 - .425 S. KANS STL 0	BLK 2 3FG% .000 .000 SAS CITY BLK 0 3FG% .364 - .364 AS CITY BLK 0	MIN 18:29 FT% 1.000 - 1.000 Y MIN 12:23 FT% .867 - .729 Y MIN 24:56	9.6 – 9.6 MIN 23.3 – 17.5	PTS 28 • Elected to redshirt • Transfer guard fror • Second-Team NJC • Led Kilgore in poin • 2022 Region XIV • Helped carry the la PTS 6 <u>G • 6.5</u> • Redshirt Sophomo • Scored 10+ point • Last year became 1st • 4-star, attended M • Ranked No. 28 in cl PTS 20	CAŘEI REB 12* G ● for the 2022-2 Kilgore Colle AA All-Amerit ts per game (fournament h oad in for an i REB 3 5 ● 210 re guard, over s in 3-straight player with 10- ontverde (Fla. asso f 2021 by REB 8	Ast Ast Ast Ast Ast Ast Ast Ast	n @ WvU (5. WVU) STL 3 0 • RJI mes in 2 seas ts per game (4.7 points, 4 ck court this STL 2 Univers injury this s irst time in h unds in BU del e he won 20: st 2 HS season STL 2	BLK 5* r. • Ocala, Fla. ons with the Rangers 3.2) last season .7 steals and 1.7 assists summer at GLOBL Jam BLK 0 sal City, Texas ummer is career put since MaCio Teague in '19 21 national championship ns at Cibolo (TX) Steele HS BLK 1
Attended NBA Academy Africa in 2017, before transitioning to NBA Global Academy in 2019 LAST GAME vs. KANSAS CITY PTS REB AST STL BLK MIN 11 11 2 2 3		12 13		Dan SEA B12 CAR La SEA B12 CAR	12 PTS 4.0 PTS 6 PTS 6 PTS 11,8 7.0 PTS 6 Sh PTS	REB 4 AN REB 2.5 - 2.5 - 2.5 - 4 - 4 - 5 - 2.5 - 4 - 5 - 2.2 - LAST (- 2.2 - LAST (- 3 - 0jji REB	AST 1 Grii AST 1.8 - 1.8 - 1.8 - - 1.8 - - 1.8 - - 1.8 - - - 1.8 - - - - - - - - - - - - -	STL 0 MCS FG% .545 - .545 - .545 - .545 STL 2 DVC FG% STL 0 VUD FG%	BLK 2 3FG% .000 	MIN 18:29 FT% 1.000 - 1.000 Y MIN 12:23 FT% .867 - .729 (MIN 24:56 ION-WLHN FT%	9.6 — 9.6 MIN 23.3 — 17.5	PTS 28 • Elected to redshirt • Transfer guard fror • Second-Team NJC • Led Kilgore in poin • 2022 Region XIV • Helped carry the la PTS 6 <u>G • 6-5</u> • Redshirt Sophomo • Scored 10+ point • Last year became 1st • 4-star, attended M • Ranked No. 28 in cl PTS 20 • Appeared in 29 ga	CAREL REB 12* $G \bullet$ for the 2022-2 Kilgore Colle AA All-Amerit ts per game (fournament h oad in for an i REB 3 $5 \bullet 210$ re guard, over s in 3-straight player with 10- ontverde (Fla. asso f 2021 by REB 8 $F \bullet 6-111$ mes and finis	AST 4 6-2 • 19 3 season ge, started 53 ga can in 2021-22 14.1), and assis per started 53 ga can in 2021-22 14.1), and assis AVP averaging 1 njury-plauged ba care a pectora games for the factor care a pectora games for the factor care a pectora care a pectora games for the factor care a pectora care a pectora a parter HIGHS AST 4 0 • 230 •	n @ WvU (5.: WVU) STL 3 0 • RJI mes in 2 seas ts per game (4.7 points, 4 ck court this STL 2 Univers injury this s irst time in h unds in BU del e he won 20: st 2 HS season STL 2 SO. • team in blocl	BLK 5* r. • Ocala, Fla. ons with the Rangers 3.2) last season 7 steals and 1.7 assists summer at GLOBL Jam BLK 0 sal City, Texas ummer is career put since MaCio Teague in '19 21 national championship ns at Cibolo (TX) Steele HS BLK 1 Asaba, Nigeria ks in 2022-23
Attended NBA Academy Africa in 2017, before transitioning to NBA Global Academy in 2019 LAST GAME vs. KANSAS CITY PTS REB AST STL BLK MIN 11 11 2 2 3		12 13 15		Dan SEA B12 CAR La SEA B12 CAR SEA SEA	12 PTS 4.0 PTS 6 PTS 6 PTS 7.0 PTS 6 PTS 6 PTS 5.0	REB 4 AN REB 2.5 - 2.5 - 2.5 - 4 - 4 - 5 - 2.5 - 4 - 5 - 2.2 - LAST (- 2.2 - LAST (- 3 - 0jji REB	AST 1 Grii 1.8 - 1.8 - 1.8 - - 1.8 - - 1.8 - - 1.8 - - - 1.8 - - - - - - - - - - - - -	STL 0 MCS FG% .545 - .545 - .545 - .545 STL 2 DVC FG% STL 0 VUD FG%	BLK 2 3FG% .000 	MIN 18:29 FT% 1.000 - 1.000 Y MIN 12:23 FT% .867 - .729 (MIN 24:56 ION-WLHN FT%	9.6 – 9.6 MIN 23.3 – 17.5 sh) MIN 14.7	PTS 28 • Elected to redshirt : • Transfer guard from • Second-Team NJC • Led Kilgore in poin • 2022 Region XIV • Helped carry the la PTS 6 © 0.6.5 • Redshirt Sophome • Scored 10 + point • Last year became 1st • 4-star, attended M • Ranked No. 28 in cl PTS 20 • Appeared in 29 ga • 6-foot-10 Freshmat	CAREL REB 12* $G \bullet$ for the 2022-2 Kilgore Colle AA All-Amerit ts per game (fournament A add in for an i REB 3 $5 \bullet 210$ re guard, over s in 3-straight player with 10- ontverde (Fla. ass of 2021 by REB 8 $F \bullet 611$ mes and finisi in from Asaba	Ast Ast Ast Ast Ast Ast Ast Ast	n @ WvU (5.: WVU) STL 3 0 • RJI mes in 2 seas ts per game (4.7 points, 4 ck court this STL 2 Univers injury this s irst time in h unds in BU del e he won 20: st 2 HS seasou STL 2 SO. • team in blocl layed at the	BLK 5* r. • Ocala, Fla. ons with the Rangers 3.2) last season 7 steals and 1.7 assists summer at GLOBL Jam BLK 0 sal City, Texas ummer is career put since MaCio Teague in '19 21 national championship ns at Cibolo (TX) Steele HS BLK 1 Asaba, Nigeria ks in 2022-23 NBA Global Academy
LAST GAME vs. KANSAS CITY PTS REB AST STL BLK PTS REB AST STL BLK MIN 11 11 2 2 3		12 13 15		Dan SEA B12 CAR La SEA B12 CAR JC SEA B12	12 PTS 4.0 PTS 6 PTS 6 PTS 6 PTS 6 PTS 6 PTS 6 PTS 6 PTS 5.0 -	REB 4 Ann REB 2.5 - 2.5 - LAST (C REB 4 Stol 5 - 2.5 - 2.5 - LAST (C REB 3 - 0 - 0 -	AST 1 Grii 1.8 - 1.8 - 1.8 - - 1.8 - - 1.8 - - 1.8 - - 1.8 - - 1.8 - - - 1.8 - - - 1.8 - - - - - - - - - - - - -	STL 0 THESS FG% 545 - 545 - 545 - 545 - 545 - 545 - 545 - 545 - 545 - 545 - 545 - 545 - - 545 - - 545 - - - - - - - - - - - - -	BLK 2 3FG% .000 	MIN 18:29 FT% 1.000 - 1.000 Y MIN 12:23 FT% .867 - .729 K MIN 24:56 K MIN 24:56	9.6 – 9.6 MIN 23.3 – 17.5 Ih) MIN 14.7 –	PTS 28 ■ Elected to redshirt ■ Transfer guard from ■ Second-Team NJC ■ Led Kilgore in poin ■ 2022 Region XIV ■ Helped carry the la PTS 6 G ● 6-5 ■ Redshirt Sophomo ■ Scored 10 + point ■ Last year became 1st ■ Astra, attended M ■ Ranked No. 28 in cl PTS 20 ■ Appeared in 29 ga ■ 6-foot-10 Freshma ■ Notched 1 st caree ■ Finished 2nd on th	CAREL REB 12* $G \bullet$ for the 2022-2 the Kilgore Colleg AA All-Amerit ts per game (forurnament A ad in for an i REB 3 $5 \bullet 210$ re guard, over is in 3-straight player with 10- ontverde (Fla. ass of 2021 by REB 8 $F \bullet 6-11$ mes and finis in from Asabar r double-double	AST 4 6-2 • 19 3 season ge; started 53 ga can in 2021-22 3 season ge; started 53 ga can in 2021-22 3 season ge; started 53 ga can in 2021-22 6 RSO. • RSO. • CAREER HIGHS • ACADEMY, where • ESPN ; played fir: CAREER HIGHS • ACADEMY, where • ESPN ; played fir: CAREER HIGHS • ACADEMY, where • CAREER HIGHS • ACADEMY , where • CAREER HIGHS • ACADEMY • AC	n @ WvU (5. WVU) STL 3 0 • RJI mes in 2 seas is per game (4.7 points, 4 ck court this STL 2 Univers injury this s irst time in h nuds in BU del te A the won 20 st 2 HS seasou STL 2 SO. • team in bloc layed at the bes.l against	BLK 5* r. • Ocala, Fla. ons with the Rangers 3.2) last season 7 steals and 1.7 assists summer at GLOBL Jam BLK 0 sal City, Texas ummer is career out since MaCio Teague in '19 21 national championship ns at Cibolo (TX) Steele HS BLK 1 Assaba, Nigeria ks in 2022-23 NBA Global Academy Nicholls last season ur games at GLOBL Jam
PTS REB AST STL BLK MIN 11 11 2 2 3		12 13 15		Dan SEA B12 CAR La SEA B12 CAR JC SEA B12	12 PTS 4.0 PTS 6 PTS 6 PTS 6 PTS 6 PTS 6 PTS 6 PTS 6 PTS 5.0 -	REB 4 Ann REB 2.5 - 2.5 - LAST (C REB 4 Stol 5 - 2.5 - 2.5 - LAST (C REB 3 - 0 -	AST 1 Grii 1.8 - 1.8 - 1.8 - - 1.8 - - 1.8 - - 1.8 - - 1.8 - - 1.8 - - - 1.8 - - - 1.8 - - - - - - - - - - - - -	STL 0 THESS FG% 545 - 545 - 545 - 545 - 545 - 545 - 545 - 545 - 545 - 545 - 545 - 545 - - 545 - - 545 - - - - - - - - - - - - -	BLK 2 3FG% .000 	MIN 18:29 FT% 1.000 - 1.000 Y MIN 12:23 FT% .867 - .729 K MIN 24:56 K MIN 24:56	9.6 – 9.6 MIN 23.3 – 17.5 Ih) MIN 14.7 –	PTS 28 ■ Elected to redshirt ■ Transfer guard from ■ Second-Team NJC ■ Led Kilgore in poin ■ 2022 Region XIV ■ Helped carry the la PTS 6 G ● 6-5 ■ Redshirt Sophomo ■ Scored 10 + point ■ Last year became 1st ■ Astra, attended M ■ Ranked No. 28 in cl PTS 20 ■ Appeared in 29 ga ■ 6-foot-10 Freshma ■ Notched 1 st caree ■ Finished 2nd on th	CAREL REB 12* $G \bullet$ for the 2022-2 Kilgore Colle AA All-Amerii ts per game (Fournament N ad in for an i G • 210 re guard, over re guard, over re guard, over the sin 3-straight player with 10- ontverde (Fla. ass of 2021 by REB 8 F • 6-111 mes and finis in n form Asaber r double-double team with the team with the sin the si	ER HIGHS (* - A' AST 4 6-2 • 19 3 season ye, started 53 ga can in 2021-22 14.1), and assis N/P averaging 1 njury-plauged ba CAREER HIGHS AST 2 • RSO. • rcame a pectora games for the 1 + points & 8 + rebu Academy, when - ESPN; played fir: CAREER HIGHS AST 4 0 • 230 • hed third on the t, Nigeria, who p le (11 pts., 11 r 5.5 rebounds per 2017, before tran	n @ Wylu (5.6 Wylu) STL 3 0 • RJI mes in 2 seas is per game (4.7 points, 4 ck court this STL 2 Univers injury this s irst time in h unds in BU del e he won 20: st 2 HS seasou STL 2 SO. • team in bloc layed at the bus). against game, in fou stioning to NE	BLK 5* r. • Ocala, Fla. ons with the Rangers 3.2) last season 7 steals and 1.7 assists summer at GLOBL Jam BLK 0 sal City, Texas ummer is career out since MaCio Teague in '19 21 national championship ns at Cibolo (TX) Steele HS BLK 1 Assaba, Nigeria ks in 2022-23 NBA Global Academy Nicholls last season ur games at GLOBL Jam
		12 13 15		Dan SEA B12 CAR La SEA B12 CAR JC SEA B12	12 PTS 4.0 PTS 6 PTS 6 PTS 6 PTS 6 PTS 6 PTS 6 PTS 6 PTS 5.0 -	REB 4 Ann REB 2.5 - 2.5 - LAST (C REB 4 - Stol - 2.2 - LAST (C REB 3 - 0 - 3.8 -	AST 1 Grii 1.8 AST 1.8 SAME: v AST 3 n LC AST 0.7 - 0.8 SAME v AST 1 0.7 - 0.8 SAME v AST 0.7 - 0.8 SAME v AST 0.7 - 0.8 SAME v AST 3 - 0.8 - 0.7 - 0.8 - 0.8 - 0.8 - 0.7 - 0.8 - 0.8 - 0.7 - 0.8 - 0.7 - 0.8 - 0.7 - 0.8 - 0.7 - 0.8 - 0.7 - 0.8 - 0.7 - 0.8 - - 0.3 - - 0.3 - - 0.3 - - - 0.3 - - - 0.3 - - - - - - - - - - - - -	STL 0 THES FG% 545 - 545 - 545 - 545 - 545 - 545 - 545 - 545 - 545 - 545 - 545 - 545 - 545 - 545 - - 545 - - 545 - - - - - - - - - - - - -	BLK 2 3FG% .000 - .000 3FG% 3FG% - .364 - .366 - .366 - .366 - .366 - .366 - .366 - .366 - .366 - .366 - .366 - .366 - .366 - .366 - .366 - 	MIN 18:29 FT% 1.000 - 1.000 MIN 12:23 FT% .867 - .729 KIN 24:56 MIN 24:56 KIN 571 - .571 - .647	9.6 – 9.6 MIN 23.3 – 17.5 Ih) MIN 14.7 –	PTS 28 • Elected to redshirt 1 • Transfer guard fror • Second-Team NJC • Led Kilgore in point • 2022 Region XIV • Helped carry the la PTS 6 © • 6-6 • Redshirt Sophomo • Scored 10+ point • Last year became 1st • 4-star, attended M • Ranked No. 28 in cl PTS 20 • Appeared in 29 ga • 6-foot-10 Freshma • Notched 1st careet • Finished 2nd on th • Attended NBA Acar	CAŘEI REB 12* G ● ir the 2022-2 t Kilgore Colle AA All-Ameri ts per game (fournament A ad in for an i REB 3 5 ● 210 re guard, over is in 3-straight player with 10- ontverde (Fla. ass of 2021 by C REB 8 F ● 6-11 mes and finis in from Asaba r double-double lemy Africa in 2 C	AST 4 6-2 • 19 3 season ge, started 53 ga can in 2021-22 14.1), and assis pe, started 53 ga can in 2021-22 14.1), and assis AVP averaging 1 njury-plauged ba CAREER HIGHS AST 2 • RSO. • rcame a pectora : games for the 1 + points & 8+ reb Academy, when CAREER HIGHS AST 4 0 • 230 • hed third on the , Nigeria, who p le (11 pts., 11 r 5. rebounds per 2017, before tran CAREER HIGHS	n @ WvU (5.* WVU) STL 3 0 • RJI mes in 2 seas ts per game (4.7 points, 4 ck court this STL 2 Univers: injury this s irist time in h xunds in BU det e he won 20: st 2 HS season STL 2 SO. • team in block layed at the ebs.) against game, in fou stioning to NE	BLK 5* r. • Ocala, Fla. ons with the Rangers 3.2) last season .7 steals and 1.7 assists summer at GLOBL Jam BLK 0 sal City, Texas ummer is career Jut since Macio Teague in '19 21 national championship ns at Cibolo (TX) Steele HS BLK 1 Asaba, Nigeria ks in 2022-23 NBA Global Academy Nicholls last season ur games at GLOBL Jam BA Global Academy in 2019
		12 13 15		Dan SEA B12 CAR La SEA B12 CAR JC SEA B12	12 PTS 4.0 PTS 6 PTS 6 PTS 6 PTS 6 PTS 5.0 - 4.3 PTS	REB 4 Ann REB 2.5 - 2.5 - LAST C REB Stoo - 2.2 - LAST C REB Stoo - 2.2 - LAST C REB 3 - 3.8 - LAST C -	AST 1 AST 1.8 - 1.8 - 1.8 - - 1.8 - - 1.8 - - 1.8 - - 1.8 - - - 0.8 - - - 0.8 - - - 0.8 - - - 0.8 - - - 0.8 - - - - - - - - - - - - -	STL 0 TRES FG% .545 - .545 - .545 - .545 - .545 STL 2 DVC FG% .395 - .425 STL 0 VUD FG% .800 - .614 - .614 - .425 - .425 - .425 - .425 - .425 - .425 - .425 - .445 - .545 - .445 - .545 - .445 - .545 - .425 STL 0 .425 .545 .545 .425 .545 .425 .425 .545 .425 .425 .545 .545 .425 .545	BLK 2 3FG% .000 - .000 3FG% .364 - .364 AS CITT BLK 0 	MIN 18:29 FT% 1.000 - 1.000 Y MIN 12:23 FT% .867 - 729 Y MIN 24:56 ION-WLH FT% .571 - .647	9.6 – 9.6 MIN 23.3 – 17.5 Ih) MIN 14.7 –	PTS 28 • Elected to redshirt : • Transfer guard fror • Second-Team NJC • Led Kilgore in poin • 2022 Region XIV • Helped carry the la PTS 6 © • 6-6 • Redshirt Sophomo • Scored 10+ point • Last year became 1st • 4-star, attended M • Ranked No. 28 in cl PTS 20 • Appeared in 29 ga • 6-foot-10 Freshma • Notched 1st careet • Attended NBA Acar PTS	CAREL REB 12* G \bullet for the 2022-2 the Kilgore Colleg AA All-Amerit ts per game (fournament A and in for an in REB 3 5 \bullet 210 re guard, overs is in 3-straight player with 10- ontverde (Fla. ass of 2021 by REB 8 F \bullet 6-11 mes and finis in from Asaba r double-double t e team with the entry Africa in the REB	AST 4 6-2 • 19 3 season ge, started 53 ga can in 2021-22 14.1), and assis person perso	n @ WvU (5.* WVU) STL 3 O • RJI mes in 2 seas ts per game (4.7 points, 4 ck court this STL 2 Univers: injury this s irist time in h xunds in BU det e he won 20: st 2 HS season STL 2 SO. • team in block layed at the ebs.) against game, in fou stitioning to NE STL	BLK 5* r. • Ocala, Fla. ons with the Rangers 3.2) last season 7 steals and 1.7 assists summer at GLOBL Jam BLK 0 sal City, Texas ummer is career put since Macio Teague in '19 21 national championship ns at Cibolo (TX) Steele HS BLK 1 Asaba, Nigeria ks in 2022-23 NBA Global Academy Nicholls last season rg agness at GLOBL Jam 3A Global Academy in 2019 BLK

		A			Sack									ngeles, Calif.
า วก	60	SEA B12	PTS 1.5 —	REB 0.5 —	BLK 0.0 —	FG% .333 —	3FG% .333 —	FT% 	MIN 1.5 —		irst points agai ebut in season	nst Kansas City (opener vs. UIW	11/14/23) (11/12), had 1	steal in 1:22 of actio
J 20		CAR	0.3	0.1	0.0	.143	.143	_	0.3		aque first-team	honors, averaging	g 14.7 ppg, 11.	eague play as HS senio O rpg, 4.5 apg as senio tional Tournament
4 ?		<u>}</u>	PTS 3	LAST REB 1	GAME vs AST O	S. KANS Stl O	AS CITY BLK 0	MIN 1:55		PTS O	REB O	AST 0	STL 1	BLK O
		Y	ves	: Mi	ssi					C	• 7-0 • 2	235 • Fr.	• Yaoun	de, Cameroo
		SEA	PTS 8.3	REB 5.0	BLK 2.8	FG% .565	3FG% _	FT% .412	MIN 19.6					olific Prep in Californi ut vs. Auburn (11/7)
- Z I		B12 Car	_ 8.3	_ 5.0	_ 2.8	 .565	_	_ .412	_ 19.6	 The No. 2 prospe Participated in th World Select Team 	e 2023 Nike H	loop Summit, wl	here he played	'N with Miro Little on th
		5	PTS	LAST	GAME		AS CITY			PTS	REB	CAREER HIGH	s STL	BLK
			2	REB 5	AST 0	STL 1	BĽK 1	17:11		11	8	0	2	5
		Jo							-	ruh CHAA-chew-wuh) F				ıla, Cameroo
99		SEA	PTS 0.7	1.7	0.3	FG% .333	3FG% .000	-	MIN 6.9	 Lost about 20 por Made his career f 	irst start at B	aylor against Au	burn (11/7)	T (0/4/00) (1
		B12 BUCAR	- 6.6	_ 5.4	0.5	_ .601	429		_ 19.2	suffering a season-er	nding injury to l	eft knee (multiple	ligaments) on F	s. Tech (2/4/23), after Feb. 12, 2022 vs. Texa
		CAR* * - Include	5.6 s UNLV (0.5	.575	.387	.750	17.3		aerv on 2/14/2	2: had a second s	surgery to repai	rebs @ KSU (2/21/23) r nerve damage July 1
		•	PTS		GAME v AST		AS CITY BLK	MIN		PTS	REB	AREER HIGHS	STL	BLK
			0	1	0	0	0	8:59		21	13	2	2	4
23 25		0			legt	ola								ouston, Texas
		SEA	PTS –	REB	BLK _	FG% _	3FG% _	FT% _	MIN _	 Freshman walk-or Averaged 24.6 po 				emy
175		B12 Car	_	-	_	_	_	_	_	• Led Montverde's	Center for Bas	ketball Developm	nent to the 202	against Palm Beach Pre 21-22 SIAA champior
					1467.0	AME n/a				ship, where he was		CAREER HIGHS	S	
			PTS	REB		STL	BLK	MIN		PTS 21	REB 13	AST 2	STL 2	BLK 4
												_		-
			AIE PTS		Dhne Blk	EC (LO) FG%	H-ner) 3FG%	FT%	MIN	F • 6 • Transfer forward				Mound, Texas
 	1001	SEA	2.8	4.3	0.5	.500	эгu % —	.750	13.8	 One of three playe Has appeared in 1 	rs to play all 3	4 games for the l	Bears in 2022-2	23
		B12 BUCAR		3.6	0.1	.542	.250			 Set BU's NCAAT 	FG% record las	st season agains	t UCSB (5-5, 1.	.000%)
		CAR* * · Include	5.5 s <i>BYU (2</i> 1	5.5 <i>0-21, 21-2</i>		.458	.269	.620	19.3	 Played at Wasatch A Mound HS 		trom 2018-20; att EER HIGHS (*- a		sophomore year at Flow
	()		PTS 4		GAME V AST	STL	BLK			PTS	REB	AST	STL	BLK
			4	4	1	0	1	16:05		20*	14*	6*	4*	2*
33 41		_Ya			djon			iss JOH	N-go)					de, Cameroo
		SEA	PTS —	REB	BLK _	FG% _	3FG% _	FT% _	MIN _	 Suffered a torn AC Played his freshma 				
		B12 Car	_	_	-	_	_	_	_	points, 8.3 rebounds In just under 11 min Played in the FIBA	nutes per conte	st, he also made	15 of 36 three-p	point attempts (.417%)
41	A STREET													
4			PTS	REB		GAME n/ STL	a BLK	MIN		PTS		AREER HIGHS		BLK



Drew Head Coach 21st season at BU

Alvin Brooks III Associate Head Coach 8th season at BU

1

John Jared Jakus Nuness Associate Assistant Head Coach Coach 7th season at BU 14th season at BU

Bill

Peterson Special Asst. to the Head Coach 7th season at BU

Luke Simons Beard

Director of

Basketball Ops

2nd season at BU



Ops

Tweety Carter Director of Video Director of Player Development 7th season at BU 2nd season at BU

Jason Smith Director of **Recruiting Ops** 3rd season at BU

Charlie Melton Strength Coach 19th season at BU 7th season at BU

Dave Snyder Athletic Trainer