

BAYLOR

2023 Volleyball Notes

1999, 2009, 2011, 2016, 2017, 2018, 2019, 2020, 2021, 2022 NCAA Tournament Appearances // 2019 Big 12 Champs // Seven-Straight 20-Win Seasons

MATCH INFO vs. TCU

Stats: BaylorStats.com

TV: ESPN+ (Pete Sousa & Katie Smith) ESPN+ (Lincoln Rose & Katie Smith)

2023 Schedule & Results

| Overall 14-9 / B12 8-5 / H 7-2 / A 5-6 / N 2-1 / Ranked 4-6 | | | | | | |
|---|------------|--------------------------|------------|----------------|--|--|
| Date | Rank | Opponent | Time (CT) | / Result | | |
| A25 | #15 | vs. Wisconsin (2)# | BTN | L 1-3 | | |
| A26 | #15 | @Minnesota (7)# | BTN | L 0-3 | | |
| S1 | #16 | Rice (18) | ESPN+ | W 3-1 | | |
| S6 | #14 | @SMU | ESPN+ | L 2-3 | | |
| S8 | #14 | @Colorado State (RV)\$ | MWN | W 3-0 | | |
| S9 | #14 | vs. Bowling Green\$ | | W 3-1 | | |
| S10 | #14 | vs. Pacific\$ | | W 3-0 | | |
| S13 | #18 | Washington State (11) | ESPN+ | L 1-3 | | |
| S15 | #18 | Ohio State (19) | ESPN+ | W 3-2 | | |
| S19 | #18 | SFA | ESPN+ | W 3-0 | | |
| S23 | #18 | @BYU* (10) | ESPN+ | L 0-3 | | |
| S30 | #18 | @lowa State* (RV) | ESPN+ | L 2-3 | | |
| 01 | #18 | @lowa State* (RV) | ESPN | W 3-0 | | |
| 05 | #18 | Kansas State* | ESPN+ | L, 2·3 | | |
| 06 | #18 | Kansas State* | ESPN+ | W, 3-1 | | |
| 012 | #20 | @Cincinnati* | ESPN+ | W, 3-1 | | |
| 013 | #20 | @Cincinnati* | ESPN+ | W, 3-1 | | |
| 021 | #21 | UCF* (24) | ESPN+ | W, 3-1 | | |
| 022 | #21 | UCF* (24) | ESPN | W, 3-0 | | |
| 026 | #20 | @Texas* (5) | FS1 | L, 2-3 | | |
| 027 | #20 | @Texas* (5) | LHN | L, 0-3 | | |
| N 1 | #21 | Oklahoma* | ESPN+ | W, 3-2 | | |
| N4 | #21 | @Texas Tech* | ESPN+ | W, 3-0 | | |
| N10 | #20 | TCU* | ESPN+ | 7pm | | |
| N11 | #20 | TCU* | ESPN+ | 7pm | | |
| N15 | | @Kansas* | ESPN+ | 6:30pm | | |
| N18 | | West Virginia* | ESPN+ | 2pm | | |
| N22 | | Houston* | ESPN+ | 6pm | | |
| N26 | | NCA | 4 SELECTIO | <u>ON SHOW</u> | | |
| N30-1 | 72 | ? NCAA 1ST & 2ND ROUNDS! | | | | |

.

Home games in **bold**

Big Ten/Big 12 Challenge (Minneapolis, Minn.) \$ Ram Volleyball Classic (Fort Collins, Colo.)

* Big 12 Conference match

! NCAA 1st & 2nd Rounds (TBD)

@ NCAA Regionals (TBD)





ABOUT THE HORNED FROGS

Record: Head Coach: Coaching Record: Record at TCU:

- RNED FROGS 13-12 (6-8 Big 12) Jason Williams 30-23 (2nd season) 30-23 (2nd season)
- BU SERIES NOTES vs. TCUAll-Time Record vs. TCU:BU leaHome Record:BU leaLast Meeting:11/12/Current Streak:L1
 - BU leads, 22-8 BU leads, 12-2 11/12/22 | L 3-1 | Away L1

Storylines

RIVALRY

- The Bears welcome TCU for the last conference back-to-back series of the season on Friday and Saturday.
- The series was split 1-1 between the teams last season, BU winning at home but falling on the road.
- TCU HC Jason Williams worked his way up at Baylor, filling all roles from Technical Coordinator and Volunteer Assistant all the way to Associate Head Coach.

• Williams is uncle to Harley Kreck. His wife, Cory Sivertson Williams, and Kreck's mother, Sarah Sivertson Kreck, were both setters for the Bears and both wore No. 1 as Kreck does. Williams' daughter, Callie, was also a Baylor setter who wore No. 1, graduating in 2021.

• TCU L/DS Cecily Bramschreiber is the younger sister of BU graduate & former Big 12 Libero of the Year Shanel Bramschreiber.

SECOND-NIGHT SUCCESS

• Coach McGuyre is known to say that "the better team wins the second night" when it comes to back-toback matches against the same squad.

• Since the beginning of the 2020 season, McGuyre's Bears are 17-2 on the second night when playing a team back-to-back nights. The two second-night losses coming against Texas in 2021 and 2023.

• It's happened four times that the Bears have lost the first night but come back to win the second – against Kansas (9/25-26/20), Texas Tech (10/1-2/21), Iowa State (9/30-10/1/23) and Kansas State (10/5-6/23).

GOIN' FASTER THAN A ROLLERCOASTER

• Baylor served up 13 aces in the match with Texas Tech. It was the most in a three-set match for the Bears since 2008 when BU served up 16 against PVAMU on 8/30/2008. Averi Carlson served six of those 13 for a career high.

- The Bears extended TTU's conference losing streak to 11 with the sweep in Lubbock.
- Texas Tech is the second most-played matchup for the Bears behind UT, having played 91 matches against each other since 1978.
- BU has won nine of the last 11 matches with TTU and 18 of the last 21.

MILESTONES FOR McGUYRE

• McGuyre is now the all-time winningest Baylor volleyball coach with 182 victories and counting, and has done it in his ninth season with the Bears. Jim Barnes, McGuyre's predecessor, previously held the title with 181 over his 10 years at Baylor (2004-14).

- He won his 100th match in the Ferrell Center against No. 18 Rice on 9/1.
- He won his 100th Big 12 match against Texas Tech on the road, 11/4.

• McGuyre won his 500th career match as a women's coach, across Biola, Cal Baptist and Baylor, in 2022 against TCU at home (9/21/22).

FROM WHERE THE WIND COMES SWEEPING DOWN THE PLAINS

• This was the last Big 12 conference meeting between Baylor and Oklahoma, BU winning in five after taking the first two sets.

• OU's head coach, Aaron Mansfield, is in his first season. He and his brother, KSU HC Jason Mansfield, played at UCSB and McGuyre coached against them as HC of Cal Baptist.

• The Sooners lead the all-time series by 11 but the Bears have been dominant against them since 2016, winning 15 straight.

| MATCHES 24 & 25 – vs. TCU | 2023 BAYLOR VOLLEYBALL MATCH I |
|--|-----------------------------------|
| Quick Hits | Baylor in the Stats Rankings 2023 |
| STEPPING UP | NCAA/BIG 12 Individual |
| Redshirt sophomore Riley Simpson has been on fire down the stretch for BU. She's had double-digit kills in six of the last seven matches, leading the team in one of those matches. | INDIVIDUAL |
| She and Elise McGhee have been producing for BU in freshman Kyndal Stowers' absence. | ASSISTS PER SET |
| • Elise McGhee has also been on fire with double-digit kills in seven-straight matches and leading the Bears | 32/4 – Averi Carlson |
| in kills for six of the last seven. | HITTING PERCENTAGE |
| • Tehani Ulufatu has seen significantly more playing time in the back court and made some gutsy dives for the ball against Texas. She has now had two matches with double-digit digs. | 68/3 – Manuela Bibinbe |
| the ball against reads. One has now had two matches with double-digit digs. | KILLS PER SET |
| TEXAS MY TEXAS | 120/8 – Elise McGhee |
| • BU took the Longhorns to five the first night, winning the first two sets against them for the first time | POINTS PER SET |
| since 2020. UT took the second match in a sweep. • The series with Texas has the most matches played against an opponent for the Baylor program at 94. | 127/9 – Elise McGhee |
| This was the last time BU and UT played a series as conference opponents. | TOTAL ASSISTS |
| • The Longhorns and Bears had previously been picked to finish No. 1 and No. 2 respectively in the Big 12 | 47/1 – Averi Carlson |
| Preseason Poll in the past five years and the season finished that way again in 2022, with UT winning the | ТЕАМ |
| league. | |
| ELITE MCGHEE | ASSISTS PER SET 113/6 |
| • OH Elise McGhee earned Offensive Player of the Week for the Big 12 on 10/24 after gathering 32 kills in | |
| the series sweep of UCF. She had only seven errors across the two matches. She finished third among league players for the week in points per set (5.07) and kills per set (4.57) while | BLOCKS PER SET |
| hitting .342. | |
| | HITTING PERCENTAGE |
| KNIGHTS OUT | 92/8 |
| • BU's sweep of the Knights made it the second season series win of the year and pushed BU to a five- match win streak. | KILLS PER SET |
| It was the second team that the Bears played that fell out of the poll the following week - the first being | 90/7 |
| Rice in early September. BU ended UCF's seven-match winning streak. | TEAM ASSISTS |
| UCF was the third of the four new Big 12 opponents Baylor has seen this season. BU leads the sll time series with the Krights E.O. the provine meeting being in 2010. | 177/3 |

- BU leads the all-time series with the Knights, 5-0, the previous meeting being in 2010.
- This was the second first-year head coach McGuyre faced from the league opponents this season, the other being Kansas State.
- Jason Tanaka (UCF's AHC) was an assistant at Baylor in 1998 and 1999.
- This was Baylor's 7th and 8th matches against another ranked opponent this season.

SEE YA, CINCY

 Baylor faced new Big 12 opponent Cincinnati for the first time since 1992 on 10/12-13 in the Queen City.

• BU won both matches, 3-1, for the first series sweep of the Big 12 season.

 The Bearcats are the second of the four new Big 12 opponents the Bears have faced this season, having met BYU to start league play in September.

BIG 12 BEARS

- BU is 98-39 all-time in the Big 12 under McGuyre's tutelage.
- The 2023 preseason Big 12 poll had BU finishing third behind new conference opponent BYU.
- BU has finished in the top two for six-straight seasons in the Big 12 Preseason Poll.

CHARGE UP. AA

• Alicia "Allie" Andrew tied a Baylor record against SFA, going 10-0-10 for a 1.000 hitting percentage.

 It was only the second time a BU player had done that in three sets, Adrien Richburg having done it against SMU in September of 2013.

 Andrew also tied the Big 12's record for hitting percentage in 3sets, matching what four others have done before her.

FRESHMAN PHENOM

- Stowers earned her second Rookie of the Week accolade of the season on 9/19.
- She collected 36 total kills in week three of play against back-to-back ranked opponents.
- Against the then No. 11 Cougars, she had her third double-double of the season and her third 20-kill match.
- Against the then-No. 19 Buckeyes, Stowers had two solo blocks and one assisted to add onto her 16 kills.
- Freshman outside hitter earned both Big 12 Rookie and Offensive Player of the Week on 9/12 after

| Baylor in the Stats Rankings 20 | JZ3 |
|---------------------------------|-------|
| NCAA/BIG 12 | |
| INDIVIDUAL | |
| ASSISTS PER SET | |
| 32/4 – Averi Carlson | 10.36 |
| HITTING PERCENTAGE | |
| 68/3 – Manuela Bibinbe | 0.364 |
| | |
| KILLS PER SET | |
| 120/8 – Elise McGhee | 3.48 |
| POINTS PER SET | |
| 127/9 – Elise McGhee | 3.98 |
| TOTAL ASSISTS | |
| 47/1 – Averi Carlson | 922 |
| TEAM | |
| ASSISTS PER SET | |
| 113/6 | 11.89 |
| | |
| BLOCKS PER SET | |
| 162/11 | 2.06 |
| HITTING PERCENTAGE | |
| 92/8 | 0.232 |
| KILLS PER SET | |
| 90/7 | 13.04 |
| TEAM ASSISTS | |
| 177/3 | 1.058 |
| 17710 | 1,000 |
| TEAM KILLS | |
| 162/3 | 1,161 |

TEAM TOTAL BLOCKS

- as of 11/6/2023 -

199/9

183.0

Quick Hits (continued)

raking in 77 kills over four matches to lead not only BU but the league. She was second in kills/set for the week with 5.13 and had a .389 hitting percentage.

• She is the first Baylor player to earn both accolades on the same day since Yossiana Pressley in 2017, and is the first for the Big 12 since 2021.

• For her performance, Stowers was also part of the NCAA's Michella Chester's starting rotation for week 3.

BIG BLOCKS FROM BIBINBE

- Manuela Bibinbe earned Co-Defensive Player of the Week honors from the Big 12 after the Rice match.
- She recorded seven total blocks against the Owls, including four solo to help the Bears have 15 overall.
- Helped Baylor hold Rice to a .007 hitting percentage for the match, the lowest so far this season.

• The last time a BU player recorded four solo blocks was Andressa Parise against Iowa State at home, 11/19/21.

PRESEASON PROWESS

- Averi Carlson and Allie Sczech were each named Preseason All-Big 12 by the Conference.
- Freshman Kyndal Stowers was named Preseason Big 12 Freshman of the Year.

• The Bears were ranked No. 15 in the AVCA's preseason poll. Out of BU's schedule, 12 opponents are either ranked or receiving votes in the poll.

THE NEW KIDS ON THE BLOCK

- The 2023 signing class was ranked No. 7 in the nation by PrepVolleyball.com.
- BU signed five and added two walk-ons for the 2023 squad.
- The Bears welcome two Texans, two Californians, one Georgian, one Arizonian and one Cameroonian
- Had three top-25 ranked recruits in the class.
- Kyndal Stowers' mom is a Baylor graduate.

• Harley Kreck is the daughter of former player of Sarah Sivertson Kreck, cousin of former player Callie Williams and niece of former All-American Cory Sivertson Williams & former assistant Jason Williams.

 Victoria Davis' mom is Team USA beach Olympian and head volleyball coach at The Master's University, Annette Davis.

SENIORITY DOESN'T RULE

- There are no seniors on the 2023 Baylor squad.
- Not having a senior is a first for coach McGuyre, and a first for the program since 2004.
- According to SIDs in the NCAA, Baylor is one of just four schools to not have seniors on the team (excluding fifth-year transfers). List on page 25!

IT'S ALL PERSONNEL

• With the NCAA legislation passed that you can have a third assistant coach, McGuyre tapped Jorge Peñate of Houston as his third assistant.

- Hired on as technical coordinator from Georgia Tech is Will McDonald.
- Joshua Walker has been promoted from assistant coach to Associate Head Coach.

KEEP IT GOING

- The Bears have multiple streaks they're looking to keep alive this season.
- Baylor has had seven-straight seasons with 20 or more wins. There are 16 seasons overall in Baylor history with 20+ wins, and three streaks of three or more seasons with 20+ wins.
- BU has been to the NCAA Tournament for seven-straight seasons.
- The Bears have been to the Regional Semifinals (Sweet 16) of the NCAA Tournament four years in a row (2019-2022), and have reached that stage five times overall.

SHAKING UP THE SCHEDULE

- BU will play the teams who finished in the top half of the league in 2022 all on the road in 2023.
- Big 12 format consists of 18 matches over 10 weeks, where each team plays six series matches (3H/3A) and six single matches (3H/3A)
- Each team plays all league opponents at least once
- All teams have at least one match per calendar week / No team has three matches in the same week, no team has three consecutive away trips
- Each team has a max. of two home and two away weekday matches & a min. of one home and one away single weekend matches

MATCH 24 & 25 - vs. TCU

| Baylor's Top Performances in 2023 | | | | |
|-----------------------------------|-------------------------------------|--|--|--|
| ATTACK PERCENTAG | GE (minimum 12 kills) | | | |
| .647 (12-1-17) 5s | Andrew vs. Ohio State (9/15) | | | |
| .611 (12-1-18) 4s | Bibinbe at Cincinnati (10/13) | | | |
| .486 (21-4-35) 5s | McGhee vs. Oklahoma (11/1) | | | |
| .484 (18-3-31) 3s | | | | |
| | Stowers at Iowa State (10/1) | | | |
| .472 (19-2-36) 3s | Stowers at Colorado State (9/8) | | | |
| .462 (14-2-26) 4s | Bibinbe vs. Kansas State (10/6) | | | |
| .458 (13-2-24) 3s | Sczech at Texas Tech (11/4) | | | |
| .457 (20-4-35) 4s | Stowers vs. Bowling Green (9/9 | | | |
| .379 (14-3-29) 3s | Simpson vs. UCF (10/22) | | | |
| | | | | |
| KILLS | | | | |
| 29 (29-9-66) 5s | Stowers at SMU (9/6) | | | |
| 21 (21-4-35) 5s | McGhee vs. Oklahoma (11/1) | | | |
| 21 (21-7-45) 5s | McGhee at SMU (9/6) | | | |
| 20 (20-15-56) 4s | Stowers vs. Washington State (9/13 | | | |
| 20 (20-4-35) 4s | Stowers vs. Bowling Green (9/9 | | | |
| | | | | |
| 19 (19-4-43) 4s | McGhee vs. UCF (10/21) | | | |
| 19 (19-8-44) 4s | McGhee at Cincinnati (10/13) | | | |
| 19 (19-8-49) 5s | McGhee vs. Ohio State (9/15) | | | |
| 19 (19-2-36) 3s | Stowers at Colorado State (9/8) | | | |
| TOTAL ATTEMPTS | | | | |
| TOTAL ATTEMPTS 66 (29-9-66) 5s | Stowers at SMU (9/6 | | | |
| 61 (16-8-61) 5s | Simpson at Texas (10/26) | | | |
| | | | | |
| 56 (14-11-56) 5s | Stowers vs. Kansas State (10/5 | | | |
| 56 (20-15-56) 4s | Stowers vs. Washington State (9/13) | | | |
| 49 (19-8-49) 5s | McGhee vs. Ohio State (9/15 | | | |
| 47 (18-5-47) 5s | McGhee at Iowa State (9/30 | | | |
| 47 (11-13-47) 4s | Stowers vs. Rice (9/1 | | | |
| | | | | |
| 45 (21-7-45) 5s | McGhee at SMU (9/6) | | | |
| 44 (11-9-44) 3s | McGhee at Texas (10/27) | | | |
| 44 (17-8-44) 5s | McGhee at Texas (10/26 | | | |
| 44 (19-8-44) 4s | McGhee at Cincinnati (10/13 | | | |
| | | | | |
| ASSISTS | | | | |
| 60 (5s) | Carlson at SMU (9/6) | | | |
| 52 (4s) | Carlson vs. UCF (10/21 | | | |
| 51 (4s) | Carlson vs. Washington State (9/13 | | | |
| 50 (4s) | Carlson at Cincinnati (10/13 | | | |
| | | | | |
| 48 (5s) | Carlson vs. Ohio State (9/15 | | | |
| 47 (4s) | Carlson at Cincinnati (10/12) | | | |
| 47 (4s) | Carlson vs. Bowling Green (9/9) | | | |
| 46 (5s) | Carlson at Iowa State (9/30) | | | |
| DIGS | | | | |
| 20 (3s) | Briseño at Texas Tech (11/4) | | | |
| 18 (5s) | Briseño vs. Ohio State (9/15 | | | |
| 18 (4s) | Briseño vs. Washington State (9/13 | | | |
| | | | | |
| 17 (5s) | Briseño at Texas (10/26 | | | |
| 17 (5s) | Briseño vs. Kansas State (10/5 | | | |
| 16 (5s) | Briseño vs. Oklahoma (11/1 | | | |
| 16 (4s) | Briseño vs. Kansas State (10/6 | | | |
| 16 (5s) | Carlson vs. Kansas State (10/5 | | | |
| 16 (5s) | Stowers at SMU (9/6 | | | |
| | | | | |
| BLOCKS 7 (3s) 0-7 | Andrew vs. UCF (10/22 | | | |
| 7 (5s) 0-7 7 (5s) 0-7 | Andrew at Iowa State (9/30 | | | |
| | | | | |
| 7 (4s) 4-3 | Bibinbe vs. Rice (9/1 | | | |
| 6 (5s) 0-6 | Bibinbe vs. Oklahoma (11/1) | | | |
| 6 (3s) 0-6 | Sczech vs. UCF (10/22 | | | |
| 6 (4s) 2-4 | Bibinbe at Cincinnati (10/13 | | | |
| | Sczech at Cincinnati (10/13 | | | |
| 6 (4s) 0-6 | | | | |
| 6 (5s) 0-6 | Sczech at Iowa State (9/30 | | | |
| 6 (5s) 0-6 | Bibinbe at SMU (9/6 | | | |
| SERVICE ACES | | | | |
| 6 (3s) | Carlson at Texas Tech (11/4 | | | |
| | | | | |
| 4 (5s) | Carlson vs. Oklahoma (11/1 | | | |
| 3 (3s) | McGhee at Texas Tech (11/4 | | | |
| 3 (4s) | Briseño at Cincinnati (10/13 | | | |
| 3 (4s) | Carlson at Cincinnati (10/13 | | | |
| | | | | |
| 3 (4s) | McGhee at Cincinnati (10/13 | | | |
| 3 (4s) | McGhee vs. Kansas State (10/6 | | | |
| 3 (5s) | Briseño at Iowa State (9/30 | | | |
| 3 (4s) | Stowers vs. Rice (9/1) | | | |
| 3 (4s) | Stowers vs. Wisconsin (8/25) | | | |

3 (4s)

Stowers vs. Wisconsin (8/25)

MATCHES 24 & 25 - vs. TCU Team Statistics (2022)

| Individual Leaders | | Team Stats | |
|---------------------------------|----------------------|------------------|-------|
| Hit Pct. | .364 Manuela Bibinbe | Hit Pct. | .232 |
| Kills | 292 Elise McGhee | Opp Hit Pct. | .218 |
| Kills/Set | 3.84 Kyndal Stowers | Assists/Set | 11.89 |
| Assists | 922 Averi Carlson | Kills/Set | 13.04 |
| Assists/Set | 10.36 Averi Carlson | Blocks/Set | 2.06 |
| Service Aces | 30 Averi Carlson | Service Aces/Set | 1.43 |
| Aces/Set | 0.34 Averi Carlson | Digs/Set | 12.75 |
| Blocks | 78.0 Manuela Bibinbe | | |
| Blocks/Set | 0.89 Manuela Bibinbe | | |
| Digs | 289 Lauren Briseño | | |
| • Digs/Set | 3.25 Lauren Briseño | | |

2023 Baylor Roster

| No. | Name | Ht. | Pos. | Class. | Exp. at BU | Hometown/Previous School |
|-----|-------------------|------|--------|--------|------------|---|
| 1 | Harley Kreck | 6-0 | S | FR | 1st Year | Emory, Texas / Rains HS |
| 2 | Lauren Briseño | 5-7 | L/DS | JR | 3rd Year | San Antonio, Texas / Cornerstone Christian School |
| 3 | Averi Carlson | 5-11 | S | SO | 2nd Year | Lucas, Texas / Lovejoy HS |
| 4 | Allie Sczech | 6-4 | OPP | SO | 2nd Year | Sugarland, Texas / George Ranch HS |
| 5 | Kyndal Stowers | 5-11 | OH | FR | 1st Year | Denton, Texas / Guyer HS |
| 6 | Faith Lynch | 5-7 | DS | JR | 3rd Year | Magnolia, Texas / Magnolia HS |
| 7 | Victoria Davis | 6-2 | MB | FR | 1st Year | Santa Clarita, Calif. / West Ranch HS |
| 8 | Brianna Denney | 5-11 | S | SO | 2nd Year | San Marcos, Calif. / Santa Fe Christian School |
| 9 | Ava Grace Haggard | 6-1 | MB | JR | 3rd Year | Prosper, Texas / McKinney Christian Academy |
| 10 | Sophia Keene | 6-2 | OH | SO | 2nd Year | The Woodlands, Texas / Concordia Lutheran HS |
| 11 | Kendal Murphy | 6-3 | OH | FR | 1st Year | Scottsdale, Ariz. / Horizon HS |
| 12 | Joya Screen | 6-3 | MB/OPP | FR | 1st Year | Dacula, Ga. / North Gwinnett HS |
| 13 | Riley Simpson | 6-4 | OH/OPP | RS-SO | 3rd Year | Colorado Springs, Colo./Rampart HS |
| 15 | Alexis Dacosta | 5-11 | DS | SO | 2nd Year | Katy, Texas / Fulshear HS |
| 18 | Alicia Andrew | 6-3 | MB | RS-SO | 3rd Year | Ridgefield, Wash. / Ridgefield HS |
| 20 | Manuela Bibinbe | 6-3 | MB | JR | 1st Year | Yaounde, Cameroon / Missouri State West Plains |
| 21 | Elise McGhee | 6-4 | OH | JR | 3rd Year | San Antonio, Texas / Clark HS |
| 26 | Tehani Ulufatu | 5-5 | L/DS | FR | 1st Year | San Francisco, Calif. / Marin Catholic HS |

PRONUNCIATIONS

| Alicia Andrew | Ah-LEE-sha | Manuela Bibinbe | Bee-BIN-bay | Na |
|-----------------------|--------------------|------------------------|----------------------------|------------|
| Lauren Briseño | Bris-EN-YO | Brianna Denney | Bree-ANN-uh Den-EE | and |
| Kendal Murphy | Ken-dull | Kyndal Stowers | Kindle / like hours | A 1 vol |
| Allie Sczech | Check | Tehani Ulufatu | Tay-ha-knee Oo-loo-fah-too | Mc |
| Yajaira Cadet | Juh-hi-duh | Ryan McGuyre | McGuire | dau |
| Jorge Peñate | HOR-hey pen-yah-te | | | _ |

COACHING STAFF

Head Coach Associate Head Coach Assistant Coach **Assistant Coach**

SUPPORT STAFF

Director of Operations Technical Coordinator **Academic Services Sports Medicine** Athletics Performance Athletics Communications **Fan Engagement Team Chaplain** Sport Administrator

Ryan McGuyre (Biola, 1998), 9th season Joshua Walker (Hawaii, 2011), 2nd season Yajaira Cadet (Cal Baptist, 2006), 2nd season Jorge Peñate (Cal, 2011), 1st season Nicole O'Banon, 2nd season

Will McDonald, 1st season Josh Young, 2nd season Emily Boyer, 2nd season Michael Wenger, 2nd season Madelon Allen, 3rd season Tyler Woodall, 1st season Holly McKenzie, 1st season Henry Howard, Shelby Hild (secondary)

Head Coach

RYAN McGUYRE

9th season at Baylor 22nd season overall (w)

31st season overall (w/m)



Through eight seasons at the helm of Baylor volleyball, head coach Ryan McGuyre has put the program amongst the sport's biggest names and into the national spotlight. After narrowly missing the postseason in his first year, McGuyre and the Bears marched their way to the program's first Big 12 title and the NCAA National Semifinals in 2019 while earning the school's first No. 1 AVCA national ranking and No. 1 overall seed in the NCAA Tournament.

McGuyre followed up the historic 2019 campaign by leading the Bears to their fourth-consecutive NCAA Regional Semifinal berth in 2022, marking just the fifth time in program history that the program has reached the Sweet 16 (2009, 2019, 2020, 2021, 2022).

Named the 2019 AVCA and VolleyballMag.com National Coach of the Year, 2019 AVCA Southwest Region Coach of the Year, 2017 and 2019 Big 12 Coach of the Year, McGuyre has coached 11 AVCA All-America selections, 15 All-Region honorese, 22 All-Big 12 awardees and 48 Academic All-Big 12 selections throughout his time at Baylor.

McGuyre's teams continue to lock down home court advantage behind record-breaking crowds at the Ferrell Center. Baylor topped its own attendance record in three straight seasons from 2017-2019. BU's 2019 win against No. 1 Texas on Nov. 20 drew 7,357 fans, almost double the old attendance record set earlier that season against Tennessee in September. Those numbers continue to be updated each season.

The 2022 season had the Bears earn their seventh-straight 20-win season and seventh-consecutive NCAA appearances since his arrival in 2015. Kara McGhee broke into the record book for blocks and earned an HM All-American nod while setter Averi Carlson was named AVCA Southwest & Big 12 Freshman of the Year.

In his seventh season at BU, the Bears finished the season ranked 10th by the AVCA with a 22-6 record. Powerhouse Yossiana Pressley recorded her 2,000th career kill to become the all-time leader at Baylor, while Hannah Sedwick also recorded her 4,000th career assist during the season. Pressley, Sedwick and All-American transfer Avery Skinner boosted BU to top-15 rankings throughout the year.

Along with matching the most home wins in program history with 13 in 2017, BU's season opener against LSU in 2018 drew a record crowd of 3,858. The team has had 10 top-10 crowds at the Ferrell Center under McGuyre.

McGuyre has coached at the collegiate level for both men and women since 1999 including head-coaching stints at California Baptist (CBU) and Biola University, both of which are faith-based institutions.

As associate head coach for two seasons, McGuyre and the Florida State Seminoles finished a 2014 NCAA Tournament run reaching the Sweet 16 before a loss to national runner-up, BYU. Prior to his arrival at Florida State, McGuyre was an assistant at Maryland for one season following a 10-year head coaching stint at CBU. There, he was the head coach for both the men's and women's programs, and he crafted a men's program that won six NAIA national championships and three women's national titles.

Among many accolades at CBU, McGuyre was named the 2005 NAIA Men's National Coach of the Year and in 2011 the NCCAA Division I National Coach of the Year. In 2010, he made history by being named both the AVCA Men's and Women's NAIA National Coach of the Year in the same calendar year.

1998 graduate of Biola, McGuyre is married to former University of Hawaii lleyball standout and USA National Team member Jennifer (Roberts) cGuyre. The couple has three children: sons, Tryston and Ryder, and a uohter, Kitana,

| McGUYRE'S HEAD COACHING CAREER | | | | | | |
|--------------------------------|-----|-----|------|-------------------------------|--|--|
| | (| | | | | |
| | W | L | Pct. | Notation | | |
| 1999 (Biola) | 16 | 13 | .552 | | | |
| 2000 (Biola) | 22 | 10 | .688 | 3rd in GSAC | | |
| 2001 (Biola) | 22 | 14 | .611 | | | |
| 2002 (Cal Baptist) | 15 | 19 | .441 | | | |
| 2003 (Cal Baptist) | 9 | 23 | .281 | | | |
| 2004 (Cal Baptist) | 37 | 5 | .881 | NAIA National Champion | | |
| 2005 (Cal Baptist) | 34 | 5 | .872 | NAIA National Champion | | |
| 2006 (Cal Baptist) | 32 | 8 | .800 | NAIA National Semifinalist | | |
| 2007 (Cal Baptist) | 32 | 5 | .865 | NAIA National Runner-Up | | |
| 2008 (Cal Baptist) | 28 | 9 | .757 | NAIA National Semifinalist | | |
| 2009 (Cal Baptist) | 29 | 6 | .829 | NAIA National Quarterfinalist | | |
| 2010 (Cal Baptist) | 33 | 6 | .846 | NAIA National Quarterfinalist | | |
| 2011 (Cal Baptist) | 26 | 10 | .722 | NAIA National Champion | | |
| 2015 (Baylor) | 17 | 13 | .567 | | | |
| 2016 (Baylor) | 22 | 12 | .647 | NCAA Second Round | | |
| 2017 (Baylor) | 24 | 7 | .774 | NCAA Second Round | | |
| 2018 (Baylor) | 20 | 9 | .690 | NCAA Second Round | | |
| 2019 (Baylor) | 29 | 2 | .935 | NCAA National Semifinals | | |
| 2020 (Baylor) | 20 | 7 | .741 | NCAA Regional Semifinals | | |
| 2021 (Baylor) | 22 | 6 | .786 | NCAA Regional Semifinals | | |
| 2022 (Baylor) | 25 | 7 | .781 | NCAA Regional Semifinals | | |
| 2023 (Baylor) | 14 | 9 | .571 | | | |
| TOTAL (21) | 528 | 205 | .720 | | | |
| Baylor (9) | 193 | 72 | .726 | | | |

| Baylor's Record When | | | |
|--|------------|------------|----------------|
| | 2023 | 2023 | McGuyre |
| | Overall | Big 12 | Era |
| Overall | 14-9 | 8-5 | 193-72 |
| At the Ferrell Center | 7-2 5-0 | 4-1 | 106-25 |
| On the road Neutral sites | 5-6 2-1 | 4-4 | 67-39 20-10 |
| Big 12 play | 2-1 8-5 | 8-5 | 100-41 |
| Non-conference | 6-4 | 0-5 | 83-25 |
| At a non-conference tournament | | | 53-19 |
| On television | 12-9 | 8-5 | 121-51 |
| NCAA Tournament | | | 12-7 |
| Against ranked opponents | 4-5 | 2-2 | 31-41 |
| Top 5 opponents | 0-3 | 0-2 | 5-25 |
| Top 10 opponents | 0-2 | 0-1 | 12-21 |
| Kills | | | |
| Leading | 13-2 | 7-0 | 172-23 |
| Trailing | 1-7 | 1-5 | 20-46 |
| Tied | | | 2-3 |
| Blocks Leading | 9-1 | 4-1 | 134-16 |
| Trailing | 9-1 4-7 | 3-4 | 49-49 |
| Tied | 1.1 | 1.0 | 8-6 |
| | | 10 | 00 |
| Digs Leading | 9-1 | 4-0 | 151-28 |
| Trailing | 4-8 | 3-5 | 36-38 |
| Tied | 1-0 | 1-0 | 6-4 |
| Attack Percentage | | | |
| Leading | 14-1 | 8-1 | 183-9 |
| Trailing | 0-8 | 0-4 | 10-61 |
| Tied | | | 0-2 |
| Service Aces | | | |
| Leading Turilian | 9-2 | 7-0 | 117-16 |
| Trailing Tied | 4-5 1-2 | 1-4 0-1 | 50-45 26-9 |
| Tieu | 1-2 | 0-1 | 20-9 |
| Hitting Percentage Hitting .300 or better | 6-0 | 2-0 | 74-2 |
| Hitting .250299 | 4-0 | 4-0 | 58-11 |
| Hitting .200249 | 3-2 | 2-1 | 43-21 |
| Hitting .100199 | 1-5 | 0-3 | 18-33 |
| Hitting below .100 | 0-2 | 0-1 | 0-5 |
| Opponents hitting above .300 | 1-2 | 0-1 | 3-23 |
| Opponents hitting .250 .299 | 0-3 | 0-2 | 11-20 |
| Opponents hitting .200 .249 | 6-4 | 4-2 | 36-22 |
| Opponents hitting .100199 | 6-0 | 4-0 | 99-5 45 0 |
| Opponents hitting below .100 | 1-0 | | 45-0 |
| In three sets | 6-3 | 3-2 | 101-23 |
| In four sets | 6-2 | 4-0 | 61-27 |
| In five sets | 2-4 | 1-3 | 30-21 |
| Leading 1-0 | 11-3 | 6-1 | 161-21 |
| Leading 2-0 | 11-1 | 6-1 | 132-3 |
| Leading 2-1 | 8-2 | 5-2 | 77-11 |
| Tied 1-1 Tied 2-2 | 3-3 2-4 | 2-1 1-3 | 58-34 30-21 |
| Trailing 0-1 | 2-4 3-6 | 1-3 2-4 | 30-21 31-50 |
| Trailing 0-2 | 0-5 | 0-3 | 4-35 |
| Trailing 1-2 | 0-4 | 0-1 | 14-40 |
| | | | |

MATCH 24 & 25 - vs. TCU

| 2023 Season Hono | rs | |
|------------------|---|--|
| Name | Honor | Date |
| Manuela Bibinbe | Big 12 Co-Defensive Player of the Week | Sept. 4 |
| Averi Carlson | Preseason All-Big 12 | July 11 |
| Elise McGhee | Big 12 Offensive Player of the Week | Oct. 24 |
| Allie Sczech | Preseason All-Big 12 | July 11 |
| Kyndal Stowers | Preseason Big 12 Freshman of the Year Big Ten/Big 12 Challenge All-Tournament Team Big 12 Offensive Player & Rookie of the Week NCAA Michella Chester Starting Rotation Big 12 Rookie of the Week | July 11 August 26 Sept. 12 Sept. 13 Sept. 19 |
| Riley Simpson | SACE Academic Champion of the Month | August |
| Team | NCAA Michella Chester Matches of the Week vs NCAA Michella Chester Matches of the Week vs | |

| veri Carlson | | (Season · 7, | Career - 15) Digs 14 12 12 11 13 12 13 12 13 11 15 10 16 10 | |
|----------------------|----------|--------------|--|--|
| Ipponent | | Assists | | |
| s. Texas | 10/15/22 | 41 | 14 | |
| s. Texas Tech | 10/19/22 | 48 | 12 | |
| t Kansas State | 10/22/22 | 54 | 12 | |
| t Oklahoma | 10/26/22 | 53 | 11 | |
| it TCU | 11/12/22 | 40 | 13 | |
| s. Kansas State | 11/26/22 | 29 | 12 | |
| s. Stephen F. Austin | 12/1/22 | 38 | 13 | |
| s. Rice | 12/2/22 | 54 | 11 | |
| s. Rice | 9/1/23 | 30 | 15 | |
| t Iowa State | 9/30/23 | 46 | 10 | |
| s. Kansas State | 10/5/23 | 33 | 16 | |
| s. Kansas State | 10/6/23 | 45 | 10 | |
| t Cincinnati | 10/13/23 | 47 | 11 | |
| t Texas | 10/26/23 | 43 | 14 | |
| t Texas Tech | 11/4/23 | 31 | 11 | |
| yndal Stowers | | (Season - 5, | Career - 5) | |
| pponent | | Kills | Digs | |
| s. Rice | 9/1/23 | 11 | 12 | |
| t SMU | 9/6/23 | 29 | 16 | |
| s. Washington State | 9/13/23 | 20 | 11 | |
| t Iowa State | 9/30/23 | 15 | 11 | |
| s. Kansas State | 10/5/23 | 14 | 13 | |

| 2023 Double-Figure Matches | | | | |
|----------------------------|----|---------|----|--|
| KILLS | | ASSISTS | | |
| Bibinbe | 6 | Carlson | 23 | |
| McGhee | 15 | | | |
| Sczech | 6 | | | |
| Simpson | 7 | | | |
| Stowers | 12 | | | |

DIGSBLOCKSBriseño17Carlson7Dacosta4Stowers4Ulufatu2

THE LAST TIME A BAYLOR PLAYER...

| THE LAST THVIL A DATEON FLATEN | |
|--------------------------------|---|
| Had 5 or more aces: | Averi Carlson (6) at Texas Tech; Nov. 4, 2023 |
| Had 20 or more kills: | Elise McGhee (21) vs. Oklahoma; Nov. 1, 2023 |
| Had 30 or more kills: | Yossiana Pressley (32) at No. 1 Texas; Nov. 6, 2020 |
| Had 35 or more kills: | Yossiana Pressley (39) at Iowa State; Sept. 22, 2018* |
| | Kyndal Stowers (56) vs. Kansas State; Oct. 5, 2023 |
| Had 60 or more attempts: | Kyndal Stowers (66) at SMU; Sept. 6, 2023 |
| Had 70 or more attempts: | Yossiana Pressley (70) vs. No. 2 Texas; March 26, 2021 |
| Had 80 or more attempts: | Yossiana Pressley (82) vs. No. 1 Texas; Nov. 20, 2019 |
| Had 50 or more assists: | Averi Carlson (52) vs. No. 24 UCF; Oct. 21, 2023 |
| Had 60 or more assists: | Averi Carlson (60) at SMU; Sept. 6, 2023 |
| Had 70 or more assists: | Averi Carlson (52) vs. No. 24 UCF; Oct. 21, 2023 Averi Carlson (60) at SMU; Sept. 6, 2023 Dana Chuha (71) vs. Missouri; Oct. 24, 2001 Dana Chuha (88) at Texas Tech; Oct. 21, 2000 |
| Had 80 or more assists: | Dana Chuha (88) at Texas Tech; Oct. 21, 2000 |
| Had 90 or more assists: | Dana Chuha (94) vs. Temple: Dec. 3, 1999 |
| | Dana Chuha (101) vs. Texas; Nov. 3, 1999* |
| Had 20 or more digs: | Lauren Briseño (20) at Texas Tech; Nov. 4, 2023 |
| Had 30 or more digs: | Jana Brusek (31) vs. BYU; Sept. 9, 2017 |
| | Kara McGhee (10) at West Virginia; Oct. 8, 2022 |
| | Taylor Barnes (10k-12d-40a) at Kansas; Nov. 14, 2009 |
| Had a quadruple-double: | Cory Sivertson (13k-62a-23d-12b) vs. Northern Iowa; Dec. 5, 1993 |
| | |

THE LAST TIME BAYLOR...

| Beat a ranked opponent: | |
|---|--|
| Beat a ranked opponent at home: | |
| Beat a ranked opponent on the road: | |
| Beat a ranked opponent at a neutral site: | |
| Held opponent to less than 10 points in a 25-pt. set: | |
| Scored fewer than 10 points in a 25-pt. set: | Oct. 1, 2022 at Kansas (8 - set 4) |
| Held an opponent under .100 hitting percentage: | Sept. 1, 2023 vs. No. 18 Rice (.007 - 4 sets) |
| Won five consecutive matches: | Oct. 6, 2023 - Oct. 22, 2023 (5) |
| Won 10 consecutive matches: | Sept. 2, 2022 - Sept. 21, 2022 (10) |
| Won 20 consecutive sets: | Sept. 8, 2022 - Sept. 21, 2022 (27) |
| Won 30 consecutive sets: | |
| Had 18 kills in a set: | Oct. 26, 2023 at #5 Texas (18 - set 2) |
| Had 20 kills in a set: | |
| Had 70 kills in a match: | |
| Had 90 kills in a match: | |
| Had 100 kills in a match: | Dec. 3, 1999 vs. Temple (105 - 4 sets) |
| Had 175 attacks in a match: | Oct. 26, 2023 at #5 Texas (188 - 5 sets) |
| Had 200 attacks in a match: | Sept. 17, 2016 vs. Washington State (204 - 5 sets) |
| Had 225 attacks in a match: | Oct. 28, 2009 at Iowa State (236 - 5 sets) |
| Had 250 attacks in a match: | Oct. 21, 2000 at Texas Tech (259 - 5 sets) |
| Had an attacking percentage of .350 or better: | Oct. 22, 2023 vs. UCF (.350 - 3 sets) |
| Had an attacking percentage of .400 or better: | Sept. 19, 2023 vs. SFA (.449 - 3 sets) |
| Had an attacking percentage of .450 or better: | |
| Had an attacking percentage of .300 in five sets: | |
| Had 80 digs in a match: | March 18, 2021 at Houston (83 - 5 sets) |
| Had 100 digs in a match: | Oct. 17, 2012 vs. TCU (105 - 5 sets) |
| Had 125 digs in a match: | Nov. 3, 1999 vs. Texas (165 - 5 sets) |
| Had 150 digs in a match: | Nov. 3, 1999 vs. Texas (165 - 5 sets) |
| Had 10 service aces in a match: | Nov. 4, 2023 at Texas Tech (13 - 3 sets) |
| Had 15 service aces in a match: | Aug. 30, 2008 vs. Prairie View A&M (16 - 3 sets) |
| Had 10 total blocks in a match: | Oct. 22, 2023 vs. No. 24 UCF (13.0 - 3 sets) |
| Had 15 total blocks in a match: | Sept. 1, 2022 vs. No. 18 Rice (15.0 - 4 sets) |
| Had 20 total blocks in a match: | |
| | *School Record |
| | |

2023 INDIVIDUAL SUPERLATIVES/RANKINGS OVERVIEW

| Baylor Record Watch | | | |
|-------------------------------------|-------|-------------------------------|------|
| CAREER ASSISTS | | RALLY SCORING SERVICE ACES | |
| Player | Ast | Player | SA |
| 1. Taylor Barnes, 2006-09 | 5,210 | 1. Taylor Barnes, 2006-2019 | 205 |
| 2. Dana Chuha, 1998-01 | 4,955 | 2. Emily Huston, 2002-2005 | 182 |
| 3. Cory Sivertson, 1991-94 | 4,846 | 3. Stevie Nicholas, 2001-2003 | 104 |
| 4. Hannah (Lockin) Sedwick, 2017-21 | 4,805 | 4. Nicole LeBlanc, 2003-06 | 97 |
| 5. Emily Huston, 2002-05 | 4,619 | 5. Stella Odion, 2002-05 | 80 |
| 6. Amy Rosenbaum, 2012-15 | 2,823 | Lauren Briseño, 2021-present | 58 |
| 7. Kate Harris, 2010-12 | 2,718 | Averi Carlson, 2022-present | 60 |
| 8. Sharon Pratt, 1993-96 | 2,696 | | |
| 9. Beth Fountain, 1982-85 | 2,609 | COACHING RECORDS – WINS | |
| 10. Shelly Ginter, 1985-88 | 2,462 | Coach | Wins |
| Averi Carlson, 2022-present | 2,180 | 1. Ryan McGuyre, 2015-present | 193 |
| | | | |
| | | 2. Jim Barnes, 2004-2014 | 181 |

| Career Totals Watch | | | | | | | |
|--|--|---------------------------------------|--|--|--|--|--|
| Stat 250 Kills 300 Kills 500 Kills 600 Kills | Name Kyndal Stowers Riley Simpson Allie Sczech Elise McGhee | #Needed 39 16 86 8 | | | | | |
| 900 Digs | Lauren Briseño | 30 | | | | | |
| 200 Blocks | Allie Sczech | 26 | | | | | |
| 3000 Assists | Averi Carlson | 820 | | | | | |
| 70 Service Aces 60 Service Aces | Averi Carlson Lauren Briseño | 10 2 | | | | | |

Starters & Leaders Stats - 2023

| | | | | Lec | the To | eam In | | |
|-----------------|-------------------|----|-----|-----|--------|--------|-----|-----|
| Name | # Matches Started | K | Att | Ast | Digs | Aces | Blk | Pts |
| Andrew | 23 | | | | | - | 10 | |
| Bibinbe | 23 | | | | | 6 | 12 | |
| Briseño | 23 | | | | 19 | 5 | | |
| Carlson | 23 | | | 23 | 5 | 10 | 1 | |
| Dacosta | 18 | | | | | 3 | | |
| Davis | | | | | | | 1 | |
| Denney | | | | | | | | |
| Haggard | | | | | | | | |
| Keene | 3 | | | | 1 | | | |
| Kreck | | | | | | | | |
| Lynch | | | | | | 1 | | |
| McGhee | 10 | 13 | 10 | | | 4 | 2 | 11 |
| Murphy | | | | | | | | |
| Screen | | | | | | | | |
| Sczech | 22 | 2 | | | | 2 | 8 | 2 |
| Simpson | 2 | 1 | 2 | | | 1 | 1 | 1 |
| Stowers | 14 | 9 | 11 | | | 2 | 1 | 9 |
| Ulufatu | | | | | | 2 | | |
| (Includes ties) | | | | | | | | |
| | | | | | | | | |

| Week | Week-by-Week NCAA RPI – Big 12 Conference | | | | | | | | | | | | |
|-------|---|-----|-----|-----|----|-----|-----|-----|-----|----|----|-----|-----|
| Poll | BU | BYU | CIN | ISU | KU | KSU | OU | TCU | UCF | UH | UT | TTU | WVU |
| 10/2 | 26 | 16 | 124 | 32 | 28 | 95 | 109 | 34 | 30 | 55 | 9 | 89 | 187 |
| 10/9 | 28 | 16 | 117 | 34 | 25 | 92 | 116 | 33 | 31 | 47 | 4 | 89 | 196 |
| 10/16 | 26 | 14 | 118 | 37 | 28 | 76 | 111 | 40 | 36 | 46 | 4 | 88 | 185 |
| 10/23 | 21 | 11 | 140 | 36 | 25 | 88 | 113 | 49 | 42 | 37 | 3 | 103 | 188 |
| 10/30 | 23 | 16 | 144 | 52 | 22 | 56 | 95 | 36 | 42 | 31 | 2 | 123 | 177 |
| 11/6 | 25 | 17 | 148 | 39 | 20 | 62 | 106 | 54 | 63 | 24 | 3 | 130 | 168 |
| 11/13 | | | | | | | | | | | | | |
| 11/20 | | | | | | | | | | | | | |
| 11/27 | | | | | | | | | | | | | |

| | ~~ | - | | | |
|----|----------|----|------------------|------|--|
| | 80 | 5 | Louisville | 1314 | |
| it | 58 60 | 6 | Oregon | 1285 | |
| | 00 | 7 | Pittsburgh | 1147 | |
| | | 8 | Georgia Tech | 1121 | |
| | Wins | 9 | Washington State | 1043 | |
| nt | 193 | 10 | Tennessee | 985 | |
| | 181 | 11 | Arkansas | 954 | |
| | 101 | 12 | BYU | 893 | |
| | | 13 | Kentucky | 872 | |
| #N | eeded | 14 | Kansas | 785 | |
| " | 39 | 15 | Creighton | 635 | |
| | 16 | 16 | Purdue | 590 | |
| | 86 | 17 | Arizona State | 547 | |
| | 8 | 18 | Dayton | 529 | |
| | 30 | 19 | Penn State | 509 | |
| | | 20 | Baylor | 380 | |
| | 26 | 21 | Florida | 299 | |

Houston

Auburn

Western Kentucky

Southern California

Others receiving votes and listed on two or more ballots: Marquette 41; Minnesota 40; UC Santa Barbara 24; Florida State 22; Pepperdine 16; UCF 6; SMU 4; Utah State 4; James Madison 3

274

261

147

54

5 teams mentioned on only one ballot for a total of 21 combined points

Dropped Out: Marquette 25

Next poll: Nov. 13

2023 Baylor oppenents in **BOLD**.

| Week-by- | Weel | k AV(| CA Ra | ankin | gs – | Big 1 | 2 Co | nfere | nce | | | | |
|------------|------|-------|-------|-------|------|-------|------|-------|-----|----|----|-----|-----|
| Poll | BU | BYU | CIN | ISU | KU | KSU | OU | TCU | UCF | UH | UT | TTU | WVU |
| 2022 Final | 15 | | | RV | RV | | | | | | 1 | | |
| 2023 Pre. | 15 | 17 | | RV | RV | | | RV | RV | 19 | 1 | | |
| 8/28 | 16 | 9 | | RV | | | | | 32 | 13 | 7 | | |
| 9/4 | 14 | 8 | | RV | 22 | | | | RV | 21 | 7 | | |
| 9/11 | 18 | 12 | | RV | 20 | | | | RV | 22 | 6 | | |
| 9/18 | 18 | 10 | | T25 | 17 | | | RV | RV | 20 | 9 | | |
| 9/25 | 18 | 9 | | RV | 19 | | | | RV | 20 | 10 | | |
| 10/2 | 18 | 10 | | T25 | 17 | | | | RV | 21 | 8 | | |
| 10/9 | 20 | 9 | | 25 | 16 | | | | RV | 21 | 7 | | |
| 10/16 | 21 | 9 | | RV | 14 | | | | 24 | 22 | 6 | | |
| 10/23 | 20 | 8 | | RV | 14 | | | | RV | 22 | 5 | | |
| 10/30 | 21 | 12 | | | 14 | RV | | | RV | 22 | 4 | | |
| 11/6 | 20 | 12 | | | 14 | | | | RV | 22 | 3 | | |
| 11/13 | | | | | | | | | | | | | |
| 11/20 | | | | | | | | | | | | | |

2023 AVCA Coaches Poll - Week 10 (11/6)

Points

1600

1535

1436

1424

School

Texas

Stanford

Nebraska [64]

Wisconsin

Rank

1

2

3

4

22

23

24

25

| MATCH | 24 | & | 25 | - | VS. | TCU |
|-------|----|---|----|---|-----|-----|
| | | | | | | |

2023 Record

23-0

22·1

18-3

20-3

21.3

21-4

21-4

21-3

19-6 19-3

21-4

20-5

13-7

18-4

21-4

15-8

22-4

27-2

15-8

14-9

14-7

14.7

24-4

18-5

16-8

Prv.

1

2

4

5

3 7

6

10

9

11

8

12

13

14

17

19

15

18 16

21

20

22

23

24

RV

MATCHES 24 & 25 - vs. TCU 2023 MATCH-BY-MATCH STARTERS/LEADERS


| Match-by-Match St | arters | | | | | | |
|-------------------|--------|---------|--------|---------|---------|---------|---------|
| OPPONENT | OPP | OH | MB | MB | DS/OH | S | L |
| vs. Wisconsin | Sczech | Stowers | Andrew | Bibinbe | Dacosta | Carlson | Briseño |
| @Minnesota | Sczech | Stowers | Andrew | Bibinbe | Dacosta | Carlson | Briseño |
| Rice | Sczech | Stowers | Andrew | Bibinbe | Dacosta | Carlson | Briseño |
| @SMU | Sczech | Stowers | Andrew | Bibinbe | McGhee | Carlson | Briseño |
| @Colorado State | Sczech | Stowers | Andrew | Bibinbe | Dacosta | Carlson | Briseño |
| vs. Bowling Green | Sczech | Stowers | Andrew | Bibinbe | McGhee | Carlson | Briseño |
| vs. Pacific | Sczech | Stowers | Andrew | Bibinbe | Dacosta | Carlson | Briseño |
| Washington State | Sczech | Stowers | Andrew | Bibinbe | Dacosta | Carlson | Briseño |
| Ohio State | Sczech | Stowers | Andrew | Bibinbe | Dacosta | Carlson | Briseño |
| SFA | Sczech | Stowers | Andrew | Bibinbe | Dacosta | Carlson | Briseño |
| @BYU | Keene | Simpson | Andrew | Bibinbe | McGhee | Carlson | Briseño |
| @lowa State | Sczech | Stowers | Andrew | Bibinbe | Dacosta | Carlson | Briseño |
| @lowa State | Sczech | Stowers | Andrew | Bibinbe | Dacosta | Carlson | Briseño |
| Kansas State | Sczech | Stowers | Andrew | Bibinbe | Dacosta | Carlson | Briseño |
| Kansas State | Sczech | Stowers | Andrew | Bibinbe | Dacosta | Carlson | Briseño |
| @Cincinnati | Sczech | McGhee | Andrew | Bibinbe | Dacosta | Carlson | Briseño |
| @Cincinnati | Sczech | Simpson | Andrew | Bibinbe | Keene | Carlson | Briseño |
| UCF | Sczech | McGhee | Andrew | Bibinbe | Dacosta | Carlson | Briseño |
| UCF | Sczech | McGhee | Andrew | Bibinbe | Dacosta | Carlson | Briseño |
| @Texas | Sczech | McGhee | Andrew | Bibinbe | Dacosta | Carlson | Briseño |
| @Texas | Sczech | McGhee | Andrew | Bibinbe | Keene | Carlson | Briseño |
| Oklahoma | Sczech | McGhee | Andrew | Bibinbe | Dacosta | Carlson | Briseño |
| @Texas Tech | Sczech | McGhee | Andrew | Bibinbe | Dacosta | Carlson | Briseño |
| TCU | | | | | | | |
| TCU | | | | | | | |
| @Kansas | | | | | | | |
| West Virginia | | | | | | | |
| Houston | | | | | | | |
| | | | | | | | |

NCAAs NCAAs

NCAAs NCAAs

| Match-by-Match | KILLS | ATTACKS | ASSISTS | DIGS | ACES | BLOCKS | POINTS |
|-------------------|-------------------|--------------|--------------|----------------------|--------------------|--------------------|----------------|
| vs. Wisconsin | Stowers (14) | Stowers (38) | Carlson (33) | Briseño (12) | Stowers (3) | Davis (3) | Stowers (18 |
| @Minnesota | Stowers (14) | Stowers (31) | Carlson (33) | Carlson (7) | 2/5/20 (2) | Andrew (4) | Stowers (12.5 |
| Rice | McGhee (13) | Stowers (31) | Carlson (30) | Briseño/Carlson (15) | Stowers (3) | Bibinbe (7) | McGhee (16.5 |
| @SMU | Stowers (29) | Stowers (66) | Carlson (60) | Stowers (16) | Sczech/Bibinbe (1) | Bibinbe (6) | Stowers (30.5) |
| @Colorado State | Stowers (19) | Stowers (36) | Carlson (42) | Briseño (8) | Sczech/Lynch (2) | Carlson/Andrew (3) | Stowers (30.5) |
| - | | | | | ., | | |
| vs. Bowling Green | Stowers (20) | Stowers (35) | Carlson (47) | Briseño (10) | Carlson (2) | Andrew (5) | Stowers (20.5) |
| vs. Pacific | Stowers (9) | Stowers (20) | Carlson (41) | Briseño (10) | Dacosta (2) | Sczech (3) | Stowers (10) |
| Washington State | Stowers (20) | Stowers (56) | Carlson (51) | Briseño (18) | Dacosta (2) | Andrew/Bibinbe (4) | Stowers (20) |
| Ohio State | McGhee (19) | McGhee (49) | Carlson (48) | Briseño (18) | Carlson (2) | Bibinbe (5) | McGhee (21.5) |
| SFA | McGhee (11) | Stowers (22) | Carlson (32) | Briseño (9) | Briseño (2) | Bibinbe (5) | McGhee (13) |
| @BYU | Sczech/McGhee (8) | McGhee (37) | Carlson (27) | Briseño/Keene (5) | Carlson (2) | Sczech/Andrew (3) | Sczech (9.5) |
| @lowa State | McGhee (18) | McGhee (47) | Carlson (46) | Briseño (13) | Briseño (3) | Andrew (7) | McGhee (19) |
| @lowa State | Stowers (18) | Stowers (31) | Carlson (45) | Briseño (15) | Bibinbe (1) | 4/18/21 (3) | Stowers (19.5) |
| Kansas State | Stowers (14) | Stowers (56) | Carlson (33) | Briseño (17) | 3/20/26 (1) | Sczech/Bibinbe (3) | Stowers (15.5) |
| Kansas State | McGhee (15) | McGhee (36) | Carlson (45) | Briseño (16) | McGhee (3) | Sczech/Bibinbe (4) | McGhee (18) |
| @Cincinnati | McGhee (17) | McGhee (40) | Carlson (47) | Carlson (11) | 2/3/26 (2) | Bibinbe (5) | McGhee (18) |
| @Cincinnati | McGhee (19) | McGhee (44) | Carlson (50) | Briseño (14) | 2/3/21 (3) | Sczech/Bibinbe (6) | McGhee (24) |
| UCF | McGhee (19) | McGhee (43) | Carlson (52) | Briseño (15) | Dacosta/McGhee (2) | Bibinbe (2) | McGhee (21) |
| UCF | Simpson (14) | McGhee (30) | Carlson (33) | Briseño/Carlson (8) | Carlson (2) | Andrew (7) | Simpson (16.5) |
| @Texas | McGhee (17) | Simpson (61) | Carlson (43) | Briseño (17) | Bibinbe (2) | Bibinbe/Sczech (4) | McGhee (17.5) |
| @Texas | McGhee (11) | McGhee (44) | Carlson (22) | Briseño/Carlson (8) | 3/13/20/21 (1) | Bibinbe (5) | McGhee (12) |
| Oklahoma | McGhee (21) | Simpson (43) | Carlson (42) | Briseño (16) | Carlson (4) | Andrew (6) | McGhee (24.5) |
| @Texas Tech | Sczech (13) | McGhee (26) | Carlson (31) | Briseño (20) | Carlson (6) | 4/13/18/20/21 | Sczech (14) |
| TCU | | | | | | | |
| TCU | | | | | | | |
| @Kansas | | | | | | | |
| West Virginia | | | | | | | |
| Houston | | | | | | | |
| NCAAs | | | | | | | |
| INGARS | | | | | | | |

NCAAs NCAAs NCAAs



2 – LAUREN BRISEÑO

L/DS • 5-7 • JR. • 3RD YEAR AT BU San Antonio, Texas (cornerstone christian)

SEASON HIGHS

| Kills: | 2 vs. Rice (9/1) |
|----------|-----------------------------------|
| Attacks: | 6 vs. Rice (9/1) |
| Assists: | 7, 2x, last at SMU (9/6) |
| Digs: | 20 at Texas Tech (11/4) |
| Blocks: | n/a |
| Aces: | 3, 2x, last at Cincinnati (10/13) |
| | |

CAREER HIGHS

| Kills: | 2 vs. Rice (9/1/23) |
|----------|---|
| Attacks: | 6, 3x, last vs. Rice (9/1/23) |
| Assists: | 9, 2x, last vs. Kansas State (11/26/22) |
| Digs: | 21 vs. Rice (12/2/22) |
| Blocks: | n/a |
| Aces: | 6 vs. TCU (9/21/22) |

MISCELLANEOUS

| | Season | Career |
|-----------------------|--------|--------|
| Double-Doubles: | | |
| Double-Digit Digs: | 16 | 45 |
| Double-Digit Assists: | | |
| | | |
| Led the team in | Season | Career |
| Kills: | | |
| Attacks: | | |
| Assists: | | |
| Digs: | 19 | 42 |
| Aces: | 5 | 16 |
| Blocks: | | |
| Points: | | |
| ^includes ties | | |

BRISEÑO NOTABLES

- Pronunication: Lauren Bris-EN-YO
- Nickname is LB.
- Hit career milestones of 800 digs (10/21) and 50 aces (9/30) so far this season.
- Had a kick-set that ended in a kill from Allie Sczech that was posted twice by the NCAA social accounts.

• Earned gold with Team USA at the Pan American Cup, earning Best Reciever of the tournament. Named to the Collegiate National Team in 2023.

- Was gifted a full scholarship to Baylor at the team's 2022 selection show party during white elephant by Coach McGuyre (11/27).
- Had six aces against TCU, the first player to have six in a match since 2022 Baylor Hall of Fame Inductee Taylor Barnes (Fallon)
- in October of 2009 against Texas Tech. Briseño is the only returning setter from 2021.
- Finished her freshman year with 188 digs and 21 assists. Played in every match last season, the only freshman to do so.
- Changed her number from #32 to #2 for the 2022 season because it was her very first number to wear in volleyball.
- \bullet Fan of classic rock music \cdot Motley Crue, Guns N Roses, etc.
- Daughter of David and Abby Briseño. Has two older siblings, Michael and Jaqulyne.
- Family dog is named Louis Vuitton.
- Majoring in kinesiology.


Houston

2023 MATCH-BY-MATCH

| ZUZJ WAT | 911-D | - 1///- | | | | | | | | | | | | | |
|-------------------|-------|---------|---|----|------|-----|----|----|----|-----|----|----|----|----|-----|
| OPPONENT | SP | К | E | TA | PCT. | AST | SA | SE | RE | DIG | BS | BA | BE | TB | BHE |
| vs. Wisconsin | 4 | 0 | 0 | 1 | .000 | 4 | 1 | 0 | 1 | 12 | 0 | 0 | 0 | 0 | 0 |
| @ Minnesota | 3 | 0 | 1 | 2 | 500 | 3 | 2 | 1 | 1 | 3 | 0 | 0 | 0 | 0 | 0 |
| Rice | 4 | 2 | 0 | 6 | .333 | 7 | 0 | 2 | 15 | 0 | 0 | 0 | 0 | 0 | 0 |
| @ SMU | 5 | 0 | 0 | 0 | .000 | 7 | 0 | 2 | 1 | 14 | 0 | 0 | 0 | 0 | 0 |
| @ Colorado State | 3 | 0 | 0 | 0 | .000 | 5 | 0 | 0 | 3 | 8 | 0 | 0 | 0 | 0 | 0 |
| vs. Bowling Green | 4 | 0 | 0 | 0 | .000 | 5 | 0 | 0 | 3 | 10 | 0 | 0 | 0 | 0 | 0 |
| vs. Pacific | 3 | 0 | 0 | 0 | .000 | 1 | 0 | 2 | 0 | 10 | 0 | 0 | 0 | 0 | 0 |
| Washington State | 4 | 0 | 0 | 0 | .000 | 2 | 0 | 1 | 1 | 18 | 0 | 0 | 0 | 0 | 0 |
| Ohio State | 5 | 0 | 0 | 2 | .000 | 2 | 0 | 3 | 4 | 18 | 0 | 0 | 0 | 0 | 0 |
| SFA | 3 | 0 | 0 | 1 | .000 | 1 | 2 | 0 | 0 | 9 | 0 | 0 | 0 | 0 | 0 |
| @ BYU | 3 | 0 | 0 | 0 | .000 | 2 | 1 | 3 | 2 | 3 | 0 | 0 | 0 | 0 | 1 |
| @ lowa State | 5 | 0 | 0 | 0 | .000 | 1 | 3 | 2 | 0 | 13 | 0 | 0 | 0 | 0 | 0 |
| @ lowa State | 3 | 0 | 0 | 0 | .000 | 1 | 0 | 2 | 0 | 15 | 0 | 0 | 0 | 0 | 0 |
| Kansas State | 5 | 0 | 0 | 1 | .000 | 6 | 0 | 2 | 0 | 17 | 0 | 0 | 0 | 0 | 0 |
| Kansas State | 4 | 0 | 0 | 1 | .000 | 2 | 0 | 1 | 1 | 16 | 0 | 0 | 0 | 0 | 0 |
| @ Cincinnati | 4 | 0 | 0 | 0 | .000 | 2 | 2 | 1 | 0 | 10 | 0 | 0 | 0 | 0 | 0 |
| @ Cincinnati | 4 | 0 | 0 | 0 | .000 | 4 | 3 | 1 | 2 | 14 | 0 | 0 | 0 | 0 | 1 |
| UCF | 4 | 0 | 0 | 1 | .000 | 3 | 0 | 2 | 0 | 15 | 0 | 0 | 0 | 0 | 0 |
| UCF | 3 | 0 | 0 | 1 | .000 | 4 | 1 | 2 | 0 | 8 | 0 | 0 | 0 | 0 | 0 |
| @ Texas | 5 | 0 | 0 | 0 | .000 | 5 | 1 | 2 | 1 | 17 | 0 | 0 | 0 | 0 | 0 |
| @ Texas | 3 | 0 | 0 | 0 | .000 | 4 | 0 | 2 | 1 | 8 | 0 | 0 | 0 | 0 | 0 |
| Oklahoma | 5 | 0 | 0 | 0 | .000 | 4 | 0 | 0 | 0 | 16 | 0 | 0 | 0 | 0 | 0 |
| @ Texas Tech | 3 | 0 | 0 | 0 | .000 | 4 | 0 | 0 | 0 | 20 | 0 | 0 | 0 | 0 | 0 |
| TCU | | | | | | | | | | | | | | | |
| TCU | | | | | | | | | | | | | | | |
| @ Kansas | | | | | | | | | | | | | | | |
| West Virginia | | | | | | | | | | | | | | | |
| | | | | | | | | | | | | | | | |

BRISENO, Lauren

| SEASON | TEAM | SM-MP | K | K/S | E | TA | PCT | Α | A/S | SA | SA/S | SE | DIG | D/S | RE | BS | BA | ТΒ | B/S | BE | BHE | PTS | PTS/S |
|---------|--------|----------|---|------|---|----|------|-----|------|----|------|----|-----|------|----|----|----|----|------|----|-----|------|-------|
| 2021-22 | Baylor | 102-28 | 3 | 0.03 | 0 | 10 | .300 | 21 | 0.21 | 7 | 0.07 | 24 | 188 | 1.84 | 10 | 0 | 0 | 0 | 0.00 | 0 | 2 | 10.0 | 0.10 |
| 2022-23 | Baylor | 117-32 | 2 | 0.02 | 2 | 26 | .000 | 105 | 0.90 | 35 | 0.30 | 42 | 393 | 3.36 | 20 | 0 | 0 | 0 | 0.00 | 0 | 1 | 37.0 | 0.32 |
| 2023-24 | Baylor | 89-23 | 2 | 0.02 | 1 | 16 | .063 | 80 | 0.90 | 16 | 0.18 | 31 | 289 | 3.25 | 21 | 0 | 0 | 0 | 0.00 | 0 | 2 | 18.0 | 0.20 |
| тот | AL | 308 - 83 | 7 | 0.02 | 3 | 52 | .077 | 206 | 0.67 | 58 | 0.19 | 97 | 870 | 2.82 | 51 | 0 | 0 | 0 | 0.00 | 0 | 5 | 65.0 | 0.21 |



3 – AVERI CARLSON

S • 5-11 • SO. • 2ND YEAR AT BU LUCAS, TEXAS (LOVEJOY HS)

SEASON HIGHS

| Kills: | 4 at Colorado State (9/8) |
|----------|------------------------------|
| Attacks: | 6, 4x, last at Texas (10/26) |
| Assists: | 60 at SMU (9/6) |
| Digs: | 16 vs. Kansas State (10/5) |
| Blocks: | 4 at Cincinnati (10/12) |
| Aces: | 6 at Texas Tech (11/4) |

CAREER HIGHS

| Kills: | 4 at Colorado State (9/8/23) |
|----------|------------------------------|
| Attacks: | 8 vs. Texas Tech (10/19/22) |
| Assists: | 60 at SMU (9/6/23) |
| Digs: | 16 vs. Kansas State (10/5/23 |
| Blocks: | 4 at Cincinnati (10/12/23) |
| Aces: | 6 at Texas Tech (11/4/23) |

MISCELLANEOUS

| | Season | Career |
|-----------------------|--------|--------|
| Double-Doubles: | 7 | 15 |
| Double-Digit Assists: | 23 | 44 |
| Double-Digit Digs: | 7 | 15 |
| | | |
| Led the team in | Season | Career |
| Kills: | | |
| Attacks: | | |
| Assists: | 23 | 55 |
| Digs: | 6 | 10 |
| Aces: | 9 | 18 |
| Blocks: | 1 | 1 |
| Points: | | |
| ^includes ties | | |

CARLSON NOTABLES

- Baylor's starting setter for the second year as a sophomore.
- Broke her career high for aces against Oklahoma on 11/1 with four and then again later that week against TTU with six (11/4).
- Had her 50th career ace against Texas in the first match on 10/26.
- Recorded back-to-back matches with a double-double in the series with K-State (10/5-6)
- Had a stellar first set against Colorado State (9/8) where she had two dumps and a block.
 - Named an alternate for the USA Volleyball Collegiate National Team in 2023.
 - Earned AVCA Southwest Region Freshman of the Year honors as well as AVCA All-Southwest Region Honorable Mention (12/6).
 - Named Big 12 Freshman of the Year, First Team All-Big 12, All-Big 12 Rookie Team on Nov. 29.
 - A 5x Big 12 Rookie of the Week in 2022, surpassing Yossiana Pressley for the most by a Baylor freshman.
 - Highest-ranked recruit in Baylor history at No. 4 by PrepVolleyball.com. The top setter of the 2022 class.
 - 2021-22 Gatorade National Volleyball Player of the Year and Gatorade Texas Player of the Year.
 - Played club for Skyline Juniors in Dallas.
 - State Runners-Up in 2018, won three-straight State Championships in 2019, 2020 and 2021.
 - Had 4,416 career assists with 1,121 digs, 479 kills and 206 aces in high school.
- Parents are Brian and Mandi Carlson, younger sister is Kalin (also plays volleyball).

| 2023 MATC | H-B | /-MA | TCH | | | | | | | | | | | | |
|-------------------|-----|------|-----|----|-------|-----|----|----|----|-----|----|----|----|----|-----|
| OPPONENT | SP | K | E | TA | PCT. | AST | SA | SE | RE | DIG | BS | BA | BE | TB | BHE |
| vs. Wisconsin | 4 | 0 | 0 | 1 | .000 | 33 | 0 | 1 | 0 | 9 | 0 | 2 | 1 | 2 | 0 |
| @ Minnesota | 3 | 1 | 0 | 3 | .333 | 22 | 0 | 0 | 0 | 7 | 0 | 2 | 0 | 2 | 0 |
| Rice | 4 | 2 | 0 | 3 | .667 | 30 | 1 | 0 | 0 | 15 | 0 | 2 | 0 | 2 | 0 |
| @ SMU | 5 | 0 | 0 | 4 | .000 | 60 | 0 | 2 | 0 | 7 | 0 | 1 | 0 | 1 | 0 |
| @ Colorado State | 3 | 4 | 0 | 6 | .667 | 42 | 0 | 0 | 0 | 5 | 1 | 2 | 0 | 3 | 0 |
| vs. Bowling Green | 4 | 3 | 0 | 3 | 1.000 | 47 | 2 | 0 | 0 | 6 | 0 | 0 | 0 | 0 | 1 |
| vs. Pacific | 3 | 2 | 1 | 5 | .200 | 41 | 0 | 0 | 0 | 7 | 0 | 0 | 0 | 0 | 0 |
| Washington State | 4 | 1 | 0 | 2 | .500 | 51 | 0 | 0 | 0 | 7 | 0 | 1 | 0 | 1 | 0 |
| Ohio State | 5 | 1 | 0 | 1 | 1.000 | 48 | 2 | 0 | 0 | 8 | 0 | 1 | 0 | 1 | 0 |
| SFA | 3 | 1 | 0 | 1 | 1.000 | 32 | 1 | 1 | 0 | 0 | 0 | 1 | 0 | 1 | 0 |
| @ BYU | 3 | 1 | 2 | 5 | 200 | 27 | 2 | 0 | 0 | 5 | 0 | 1 | 1 | 1 | 1 |
| @ lowa State | 5 | 0 | 0 | 2 | .000 | 46 | 1 | 0 | 0 | 10 | 0 | 1 | 0 | 1 | 0 |
| @ lowa State | 3 | 0 | 0 | 1 | .000 | 45 | 0 | 0 | 0 | 3 | 0 | 0 | 0 | 0 | 0 |
| Kansas State | 5 | 0 | 0 | 0 | .000 | 33 | 1 | 0 | 0 | 16 | 0 | 1 | 1 | 1 | 0 |
| Kansas State | 4 | 0 | 0 | 0 | .000 | 45 | 1 | 0 | 0 | 10 | 0 | 0 | 0 | 0 | 1 |
| @ Cincinnati | 4 | 3 | 1 | 6 | .333 | 37 | 2 | 1 | 0 | 11 | 0 | 4 | 0 | 4 | 0 |
| @ Cincinnati | 4 | 0 | 0 | 6 | .000 | 50 | 3 | 0 | 7 | 0 | 0 | 0 | 0 | 0 | 0 |
| UCF | 4 | 3 | 1 | 5 | .400 | 52 | 1 | 0 | 0 | 7 | 0 | 0 | 0 | 0 | 0 |
| UCF | 3 | 0 | 1 | 2 | 500 | 33 | 2 | 0 | 0 | 8 | 0 | 0 | 0 | 0 | 0 |
| @ Texas | 5 | 0 | 2 | 6 | 333 | 43 | 0 | 1 | 0 | 14 | 0 | 2 | 0 | 2 | 1 |
| @ Texas | 3 | 0 | 0 | 1 | .000 | 22 | 1 | 0 | 0 | 8 | 0 | 2 | 0 | 2 | 0 |
| Oklahoma | 5 | 1 | 0 | 2 | .500 | 42 | 4 | 0 | 0 | 7 | 0 | 1 | 0 | 1 | 1 |
| @ Texas Tech | 3 | 1 | 0 | 1 | 1.000 | 31 | 6 | 0 | 0 | 11 | 0 | 0 | 0 | 0 | 0 |
| TCU | | | | | | | | | | | | | | | |
| TCU | | | | | | | | | | | | | | | |
| @ Kansas | | | | | | | | | | | | | | | |
| West Virginia | | | | | | | | | | | | | | | |

Houston

CARLSON, Averi

| SEASON | TEAM | SM-MP | Κ | K/S | Ε | TA | PCT | Α | A/S | SA | SA/S | SE | DIG | D/S | RE | BS | BA | ТВ | B/S | BE | BHE | PTS | PTS/S |
|---------|--------|----------|----|------|----|-----|------|------|-------|----|------|----|-----|------|----|----|----|----|------|----|-----|-------|-------|
| 2022-23 | Baylor | 117-32 | 35 | 0.30 | 7 | 107 | .262 | 1258 | 10.75 | 30 | 0.26 | 22 | 227 | 1.94 | 0 | 2 | 28 | 30 | 0.26 | 6 | 18 | 81.0 | 0.69 |
| 2023-24 | Baylor | 89-23 | 24 | 0.27 | 8 | 66 | .242 | 922 | 10.36 | 30 | 0.34 | 6 | 188 | 2.11 | 0 | 1 | 24 | 25 | 0.28 | 3 | 5 | 67.0 | 0.75 |
| тот | AL | 206 - 55 | 59 | 0.29 | 15 | 173 | .254 | 2180 | 10.58 | 60 | 0.29 | 28 | 415 | 2.01 | 0 | 3 | 52 | 55 | 0.27 | 9 | 23 | 148.0 | 0.72 |



4 – ALLIE SCZECH

OPP • 6-4 • SO. • 2ND YEAR AT BU SUGAR LAND, TEXAS (GEORGE RANCH HS)

SEASON HIGHS

| Kills: | 13 at Texas Tech (11/4) |
|----------|-----------------------------|
| Attacks: | 44 vs. Kansas State (10/5) |
| Assists: | 3 vs. Kansas State (10/5) |
| Digs: | 7 vs. Rice (9/1) |
| Blocks: | 6, 3x, last vs. UCF (10/22) |
| Aces: | 2 at Colorado State (9/8) |

CAREER HIGHS

| Kills: | 13, 3x, last at Texas Tech (11/4/23) |
|----------|--------------------------------------|
| Attacks: | 44 vs. Kansas State (10/5/23) |
| Assists: | 3 vs. Kansas State (10/5/23) |
| Digs: | 7 vs. Rice (9/1/23) |
| Blocks: | 7, 2x, last vs. Rice (12/2/22) |
| Aces: | 2 at Colorado State (9/8/23) |

MISCELLANEOUS

| | Season | Career |
|----------------------|--------|--------|
| Double-Doubles: | | |
| Double-Digit Kills: | 6 | 13 |
| Double-Digit Blocks: | | |
| | | |
| Led the team in | Season | Career |
| Kills: | 2 | 4 |
| Attacks: | | |
| Assists: | | |
| Digs: | | |
| Aces: | 2 | 2 |
| Blocks: | 8 | 14 |
| Points: | 2 | 5 |
| ^includes ties | | |

SCZECH NOTABLES

• Pronunciation: Allie Check

• Had one of the best matches of her career with a .375 hitting percentage at Colorado State (9/8), also getting a career-high two aces.

- Won gold with Team USA at the Pan American Cup in 2023.
- Broke Baylor's NCAA Tournament record for most blocks in a 3-set match against SFA, tallying seven (12/1).
- Named All-Big 12 Second Team and to the All-Big 12 Rookie Team in her freshman season (2022).
- No. 32 recruit in the nation by PrepVolleyball.com.
- Played club for Houston Skyline.

- 2021 AVCA All-America, an AVCA Phenom.
- Parents are Bobby and Tiffany Sczech and has two siblings, Lillie and Travis. Lillie is a competitive swimmer.
- Majoring in journalism with aspirations to be a sports broadcaster.

2023 МАТСН-ВУ-МАТСН

| ZUZJ IMATU OPPONENT | SP | K | E | TA | PCT. | AST | SA | SE | RE | DIG | BS | BA | BE | TB | BHE |
|------------------------|----|----|----|----|------|-----|----|----|----|-----|----|----|----|----|-----|
| vs. Wisconsin | 4 | 7 | 7 | 27 | .000 | 0 | 1 | 2 | 0 | 1 | 0 | 1 | 0 | 1 | 0 |
| @ Minnesota | 3 | 5 | 5 | 21 | .000 | 0 | 0 | 1 | 0 | 6 | 0 | 1 | 0 | 1 | 0 |
| Rice | 4 | 6 | 2 | 25 | .160 | 0 | 1 | 3 | 0 | 7 | 0 | 3 | 2 | 3 | 0 |
| @ SMU | 5 | 7 | 7 | 32 | .000 | 1 | 1 | 4 | 0 | 1 | 0 | 4 | 0 | 4 | 0 |
| @ Colorado State | 3 | 10 | 1 | 24 | .375 | 0 | 2 | 0 | 0 | 4 | 0 | 2 | 0 | 2 | 0 |
| vs. Bowling Green | 4 | 10 | 2 | 17 | .471 | 0 | 0 | 0 | 0 | 5 | 0 | 2 | 0 | 2 | 0 |
| vs. Pacific | 3 | 8 | 1 | 15 | .467 | 1 | 0 | 2 | 0 | 2 | 0 | 3 | 0 | 3 | 0 |
| Washington State | 4 | 8 | 4 | 26 | .154 | 0 | 0 | 0 | 0 | 3 | 0 | 3 | 0 | 3 | 0 |
| Ohio State | 5 | 6 | 7 | 26 | 038 | 0 | 1 | 0 | 0 | 2 | 0 | 3 | 1 | 3 | 0 |
| SFA | 3 | 5 | 2 | 14 | .214 | 0 | 0 | 1 | 0 | 3 | 0 | 1 | 1 | 1 | 0 |
| @ BYU | 3 | 8 | 3 | 18 | .278 | 0 | 0 | 0 | 0 | 0 | 0 | 3 | 0 | 3 | 0 |
| @ lowa State | 5 | 9 | 4 | 26 | .192 | 1 | 0 | 2 | 0 | 2 | 0 | 6 | 1 | 6 | 0 |
| @ lowa State | 3 | 7 | 0 | 11 | .636 | 0 | 0 | 0 | 0 | 1 | 1 | 2 | 0 | 3 | 0 |
| Kansas State | 5 | 11 | 10 | 44 | .023 | 3 | 0 | 2 | 0 | 3 | 0 | 3 | 2 | 3 | 0 |
| Kansas State | 4 | 7 | 5 | 24 | .083 | 1 | 0 | 0 | 0 | 2 | 0 | 4 | 1 | 4 | 0 |
| @ Cincinnati | 4 | 10 | 2 | 23 | .348 | 0 | 0 | 0 | 0 | 1 | 0 | 2 | 0 | 2 | 0 |
| @ Cincinnati | 4 | 7 | 2 | 22 | .227 | 0 | 0 | 0 | 0 | 4 | 0 | 6 | 0 | 6 | 0 |
| UCF | 4 | 9 | 2 | 21 | .333 | 0 | 0 | 0 | 0 | 3 | 0 | 1 | 0 | 1 | 0 |
| UCF | 3 | 6 | 0 | 17 | .353 | 1 | 0 | 0 | 0 | 2 | 0 | 6 | 0 | 6 | 0 |
| @ Texas | 5 | 12 | 6 | 37 | .162 | 1 | 0 | 0 | 0 | 4 | 0 | 4 | 0 | 4 | 0 |
| @ Texas | 3 | 6 | 2 | 22 | .182 | 0 | 0 | 0 | 0 | 1 | 0 | 4 | 0 | 4 | 0 |
| Oklahoma | 5 | 7 | 4 | 24 | .125 | 0 | 0 | 0 | 0 | 3 | 0 | 2 | 0 | 2 | 0 |
| @ Texas Tech | 3 | 13 | 2 | 24 | .458 | 0 | 0 | 0 | 0 | 3 | 0 | 2 | 0 | 2 | 0 |
| TCU | | | | | | | | | | | | | | | |
| TCU | | | | | | | | | | | | | | | |
| @ Kansas | | | | | | | | | | | | | | | |

0 West Virginia

Houston

SCZECH, Allie

| SEASON | TEAM | SM-MP | K | K/S | E | TA | PCT | Α | A/S | SA | SA/S | SE | DIG | D/S | RE | BS | BA | ТВ | B/S | BE | BHE | PTS | PTS/S |
|---------|--------|----------|-----|------|-----|------|------|----|------|----|------|----|-----|------|----|----|-----|-----|------|----|-----|-------|-------|
| 2022-23 | Baylor | 109-31 | 230 | 2.11 | 85 | 552 | .263 | 3 | 0.03 | 0 | 0.00 | 2 | 57 | 0.52 | 0 | 7 | 98 | 105 | 0.96 | 10 | 0 | 286.0 | 2.62 |
| 2023-24 | Baylor | 89-23 | 184 | 2.07 | 80 | 540 | .193 | 9 | 0.10 | 6 | 0.07 | 17 | 63 | 0.71 | 0 | 1 | 68 | 69 | 0.78 | 8 | 0 | 225.0 | 2.53 |
| тот | AL | 198 - 54 | 414 | 2.09 | 165 | 1092 | .228 | 12 | 0.06 | 6 | 0.03 | 19 | 120 | 0.61 | 0 | 8 | 166 | 174 | 0.88 | 18 | 0 | 511.0 | 2.58 |



5 – KYNDAL STOWERS

OH • 5-11 • FR. • 1ST YEAR AT BU DENTON, TEXAS (GUYER HS)

SEASON HIGHS

| Kills: | 29 at SMU (9/6) |
|------------------|---|
| Attacks: | 66 at SMU (9/6) |
| Assists: | 2 vs. Bowling Green (9/10) |
| Digs: | 16 at SMU (9/6) |
| Blocks: | 3, 2x, last at lowa State (9/30) |
| Aces: | 3, 2x, last vs. Rice (9/1) |
| Digs: Blocks: | 16 at SMU (9/6) 3, 2x, last at Iowa State (9/30) |

CAREER HIGHS

| Kills: | 29 at SMU (9/6/23) |
|----------|-------------------------------------|
| Attacks: | 66 at SMU (9/6/23) |
| Assists: | 2 vs. Bowling Green (9/10/23) |
| Digs: | 16 at SMU (9/6/23) |
| Blocks: | 3, 2x, last at lowa State (9/30/23) |
| Aces: | 3, 2x, last vs. Rice (9/1/23) |

MISCELLANEOUS

| | Season | Career |
|---------------------|--------|--------|
| Double-Doubles: | 5 | 5 |
| Double-Digit Kills: | 12 | 12 |
| Double-Digit Digs: | 5 | 5 |
| | | |
| Led the team in | Season | Career |
| Kills: | 9 | 9 |
| Attacks: | 11 | 11 |
| Assists: | | |
| Digs: | 1 | 1 |
| Aces: | 3 | 3 |
| Blocks: | | |
| Points: | 9 | 9 |
| ^includes ties | | |

STOWERS NOTABLES

- Pronunciation: Kindle Stowers like hours
- Sat out of the BYU match (9/23) due to injury, returned at Iowa State (9/30).
- Earned her second-straight Big 12 Rookie of the Week award after leading the squad with 36 kills over two matches (9/19).
- Named Big 12 Rookie & Offensive Player of the Week (9/12) after recording 77 kills over four matches, the first player since
 - Yossiana Pressley in 2017 to earn both honors and first since 2021 for Big 12 to do so.
 - Also named to Michella Chester's NCAA Starting Rotation (9/12).
 - Had 29 kills against SMU with 16 digs, both career-highs, for her second double-double of the season.
 - Named All-Tournament Team for the Big Ten/Big 12 Challenge, leading Baylor in kills with 24 over the two matches
 - Named Big 12 Preseason Freshman of the Year
 - Played the full '23 spring with the team
 - Daughter of Donald Jr. and Tina Stowers ... Mother graduated from Baylor
 - Has two brothers ... Eli is a quarterback at Texas A&M

2023 MATCH-BY-MATCH

| | | | ТА | DOT | ACT | 0.1 | CL. | DE | DIC | DC | DA | ВΓ | TD | DULE |
|---|--|--|--|---|---|---|---|---|--|--|---|--|---|---|
| - | | | | | | | | | - | | | | | BHE |
| | | | | | | | | | | | | | - | 0 |
| | | | | | | | | | | | | | | 0 |
| | | | | | | | | | | | | | | 0 |
| | | | | | | | | | | | | | | 0 |
| 3 | 19 | 2 | 36 | | 1 | 1 | 1 | 0 | | 0 | 1 | 0 | 1 | 0 |
| 4 | 20 | 4 | 35 | .457 | 2 | 0 | 0 | 0 | 3 | 0 | 1 | 0 | 1 | 0 |
| 3 | 9 | 1 | 20 | .400 | 0 | 1 | 0 | 0 | 7 | 0 | 0 | 0 | 0 | 0 |
| 4 | 20 | 15 | 56 | .089 | 0 | 0 | 2 | 0 | 11 | 0 | 0 | 0 | 0 | 0 |
| 5 | 16 | 6 | 42 | .238 | 1 | 1 | 0 | 0 | 9 | 2 | 1 | 0 | 3 | 0 |
| 3 | 10 | 2 | 22 | .364 | 0 | 0 | 2 | 0 | 7 | 0 | 2 | 0 | 2 | 0 |
| | | | | | | | | | | | | | | |
| 5 | 15 | 6 | 35 | .257 | 0 | 2 | 4 | 2 | 11 | 0 | 3 | 0 | 3 | 0 |
| 3 | 18 | 3 | 31 | .484 | 0 | 0 | 1 | 0 | 9 | 1 | 1 | 0 | 2 | 0 |
| 5 | 14 | 11 | 56 | .054 | 0 | 0 | 2 | 3 | 13 | 1 | 1 | 0 | 2 | 0 |
| 4 | 6 | 8 | 32 | 063 | 1 | 1 | 4 | 0 | 8 | 0 | 1 | 0 | 1 | 0 |
| | | | | | | | | | | | | | | |
| | | | | | | | | | | | | | | |
| | | | | | | | | | | | | | | |
| | | | | | | | | | | | | | | |
| | | | | | | | | | | | | | | |
| | | | | | | | | | | | | | | |
| | | | | | | | | | | | | | | |
| | | | | | | | | | | | | | | |
| | | | | | | | | | | | | | | |
| | | | | | | | | | | | | | | |
| | | | | | | | | | | | | | | |
| | | | | | | | | | | | | | | |
| | | | | | | | | | | | | | | |
| | SP 4 3 4 5 3 4 3 4 5 3 4 5 3 4 5 4 5 4 | SP K 4 14 3 10 4 11 5 29 3 19 4 20 3 9 4 20 3 9 4 20 5 16 3 10 | 4 14 7 3 10 10 4 11 13 5 29 9 3 19 2 4 20 4 3 9 1 4 20 4 3 9 1 4 20 15 5 16 6 3 10 2 5 15 6 3 18 3 5 14 11 4 6 8 < | SP K E TA 4 14 7 38 3 10 10 31 4 11 13 47 5 29 9 66 3 19 2 36 4 20 4 35 3 9 1 20 4 20 15 56 5 16 6 42 3 10 2 22 5 15 6 35 3 18 3 31 5 14 11 56 4 6 8 32 | SP K E TA PCT. 4 14 7 38 .184 3 10 10 31 .000 4 11 13 47 .043 5 29 9 66 .303 3 19 2 36 .472 4 20 4 35 .457 3 9 1 20 .400 4 20 15 56 .089 5 16 6 42 .238 3 10 2 22 .364 5 15 6 35 .257 3 18 3 31 .484 5 14 11 56 .054 4 6 8 32 063 | SPKETAPCT.AST414738.18413101031.00004111347.0431529966.3030319236.4721420435.457239120.40004201556.0890516642.2381310222.3640515635.2570318331.48405141156.054046832.0631 \cdot | SPKETAPCT.ASTSA414738.184133101031.000024111347.04313529966.30300319236.47211420435.4572039120.400014201556.08900516642.23811310222.36400515635.25702318331.484005141156.0540046832.06311 α | SPKETAPCT.ASTSASE414738.1841313101031.0000214111347.043131529966.303003319236.472111420435.45720039120.40000104201556.089002516642.238110310222.364002515635.2570245141156.05400246832.0631145141156.05400246832.0631145141156.0541146832.0631147677< | SPKETAPCT.ASTSASERE414738.18413123101031.00002144111347.0431311529966.3030032319236.4721110420435.457200039120.40001004201556.0890020516642.2381100310222.3640020515635.257023346832.06311405141156.054002346832.0631140 \cdot \cdot \cdot \cdot \cdot \cdot \cdot \cdot \cdot 67 \cdot \cdot \cdot \cdot \cdot \cdot \cdot \cdot 7141156.05400236 \cdot \cdot \cdot \cdot \cdot \cdot \cdot \cdot 7 | P K E TA PCT. AST SA SE RE DIG 4 14 7 38 .184 1 3 1 2 8 3 10 10 31 .000 0 2 1 4 5 4 11 13 47 .043 1 3 1 1 12 5 29 9 66 .303 0 0 3 2 16 3 19 2 36 .472 1 1 1 0 3 4 20 4 35 .457 2 0 0 7 4 20 15 56 .089 0 0 2 0 11 5 16 6 42 .238 1 1 0 9 3 18 3 31 .484 0 0 <td>P K E TA PCT. AST SA SE RE DIG BS 4 14 7 38 .184 1 3 1 2 8 1 3 10 10 31 .000 0 2 1 4 5 0 4 11 13 47 .043 1 3 1 1 12 2 5 29 9 66 .303 0 0 3 2 16 1 3 19 2 36 .472 1 1 1 0 3 0 4 20 4 35 .457 2 0 0 3 0 3 0 3 0 3 0 3 0 3 0 3 0 3 0 3 0 3 0 3 0 3 0 3</td> <td>P K E TA PCT. AST SA SE RE DIG BS BA 4 14 7 38 .184 1 3 1 2 8 1 0 3 10 10 31 .000 0 2 1 4 5 0 1 4 11 13 47 .043 1 3 1 1 12 2 0 5 29 9 66 .303 0 0 3 2 16 1 1 3 19 2 36 .472 1 1 1 0 3 0 1 4 20 4 35 .457 2 0 0 3 0 1 0 9 2 1 4 20 15 56 .089 0 0 2 0 7</td> <td>SP K E TA PCT. AST SA SE RE DIG BS BA BE 4 14 7 38 .184 1 3 1 2 8 1 0 0 3 10 10 31 .000 0 2 1 4 5 0 1 0 4 11 13 47 .043 1 3 1 1 12 2 0 0 5 29 9 66 .303 0 0 3 2 16 1 1 0 3 0 1 0 3 19 2 36 .472 1 1 1 0 3 0 1 0 3 0 1 0 0 0 0 0 0 1 0 0 0 0 1 0 0 0<!--</td--><td>SP K E TA PCT. AST SA SE RE DIG BS BA BE TB 4 14 7 38 .184 1 3 1 2 88 1 0 0 1 3 10 10 31 .000 0 2 1 4 55 0 1 0 1 4 11 13 47 .043 1 3 1 1 12 2 0 0 2 3 1 0 1 1 1 1 1 1 1</td></td> | P K E TA PCT. AST SA SE RE DIG BS 4 14 7 38 .184 1 3 1 2 8 1 3 10 10 31 .000 0 2 1 4 5 0 4 11 13 47 .043 1 3 1 1 12 2 5 29 9 66 .303 0 0 3 2 16 1 3 19 2 36 .472 1 1 1 0 3 0 4 20 4 35 .457 2 0 0 3 0 3 0 3 0 3 0 3 0 3 0 3 0 3 0 3 0 3 0 3 0 3 0 3 | P K E TA PCT. AST SA SE RE DIG BS BA 4 14 7 38 .184 1 3 1 2 8 1 0 3 10 10 31 .000 0 2 1 4 5 0 1 4 11 13 47 .043 1 3 1 1 12 2 0 5 29 9 66 .303 0 0 3 2 16 1 1 3 19 2 36 .472 1 1 1 0 3 0 1 4 20 4 35 .457 2 0 0 3 0 1 0 9 2 1 4 20 15 56 .089 0 0 2 0 7 | SP K E TA PCT. AST SA SE RE DIG BS BA BE 4 14 7 38 .184 1 3 1 2 8 1 0 0 3 10 10 31 .000 0 2 1 4 5 0 1 0 4 11 13 47 .043 1 3 1 1 12 2 0 0 5 29 9 66 .303 0 0 3 2 16 1 1 0 3 0 1 0 3 19 2 36 .472 1 1 1 0 3 0 1 0 3 0 1 0 0 0 0 0 0 1 0 0 0 0 1 0 0 0 </td <td>SP K E TA PCT. AST SA SE RE DIG BS BA BE TB 4 14 7 38 .184 1 3 1 2 88 1 0 0 1 3 10 10 31 .000 0 2 1 4 55 0 1 0 1 4 11 13 47 .043 1 3 1 1 12 2 0 0 2 3 1 0 1 1 1 1 1 1 1</td> | SP K E TA PCT. AST SA SE RE DIG BS BA BE TB 4 14 7 38 .184 1 3 1 2 88 1 0 0 1 3 10 10 31 .000 0 2 1 4 55 0 1 0 1 4 11 13 47 .043 1 3 1 1 12 2 0 0 2 3 1 0 1 1 1 1 1 1 1 |

STOWERS, Kyndal

| SEASON | TEAM | SM-MP | K | K/S | Ε | TA | PCT | Α | A/S | SA | SA/S | SE | DIG | D/S | RE | BS | BA | ТВ | B/S | BE | BHE | PTS | PTS/S |
|---------|--------|---------|-----|------|----|-----|------|---|------|----|------|----|-----|------|----|----|----|----|------|----|-----|-------|-------|
| 2023-24 | Baylor | 55-14 | 211 | 3.84 | 97 | 547 | .208 | 7 | 0.13 | 14 | 0.25 | 22 | 122 | 2.22 | 14 | 8 | 13 | 21 | 0.38 | 0 | 0 | 239.5 | 4.35 |
| тот | AL | 55 - 14 | 211 | 3.84 | 97 | 547 | .208 | 7 | 0.13 | 14 | 0.25 | 22 | 122 | 2.22 | 14 | 8 | 13 | 21 | 0.38 | 0 | 0 | 239.5 | 4.35 |



6 — FAITH LYNCH DS • 5-7 • JR. • 3RD YEAR AT BU Magnolia, Texas (Magnolia HS)

SEASON HIGHS

| Kills: | n/a |
|----------|---------------------------|
| Attacks: | n/a |
| Assists: | n/a |
| Digs: | 1 at Colorado State (9/8) |
| Blocks: | n/a |
| Aces: | 2 at Colorado State (9/8) |
| | |

CAREER HIGHS

| Kills: | n/a |
|----------|-----------------------------------|
| Attacks: | 1 vs. North Texas (9/13/22) |
| Assists: | 16 vs. North Texas (9/13/22) |
| Digs: | 2, 2x, last vs. McNeese (9/16/22) |
| Blocks: | n/a |
| Aces: | 3 vs. North Texas (9/13/22) |

MISCELLANEOUS

Blocks: Points: ^includes ties

| | Season | Career | |
|---------------------------|------------|------------|--|
| Double-Doubles: | | | |
| Double-Digit Digs: | | | |
| Double-Digit Assists: | | 1 | |
| | | | |
| | | | |
| Led the team in | Season | Career | |
| Led the team in Kills: | Season | Career | |
| | | | |
| Kills: | | | |
| Kills: Attacks: | | | |

LYNCH NOTABLES

• Nickname is "Flinch." Her local newspaper in high school would use the first initial and the last name of an athlete without a space in between, but "FLynch" turned into "Flinch" and it stuck!

- Got an ace to win the match against Colorado State, her second of the night (9/8)
- Has a successful podcast through SicEm365, "Dear Sports" where she interviews current and former athletes.

• A sixth-generation Baylor Bear, the reason why she changed her jersey number from #13 to #6 after her freshman season in 2021.

• Daughter of Graham and Honey Lynch, both Baylor graduates. Father, Graham, played golf at Baylor. Their family takes their Christmas card picture in front of Pat Neff every year.

• Has one younger brother, Preston, who also attends Baylor

• Majoring in corporate communication.

2023 MATCH-BY-MATCH

| SP | K | E | TA | PCT. | AST | SA | SE | RE | DIG | BS | BA | BE | TB | BHE |
|----|---|---|---|--|---|---|---|--|---|---|---|---|---|---|
| 1 | 0 | 0 | 0 | 0 | 0 | 0 | 0 | 0 | 0 | 0 | 0 | 0 | 0 | 0 |
| | | | | | | | | | | | | | | |
| | | | | | | | | | | | | | | |
| 1 | 0 | 0 | 0 | .000 | 0 | 0 | 0 | 0 | 0 | 0 | 0 | 0 | 0 | 0 |
| 1 | 0 | 0 | 0 | .000 | 0 | 2 | 0 | 0 | 1 | 0 | 0 | 0 | 0 | 0 |
| 2 | 0 | 0 | 0 | .000 | 0 | 0 | 1 | 0 | 0 | 0 | 0 | 0 | 0 | 0 |
| 1 | 0 | 0 | 0 | .000 | 0 | 0 | 0 | 0 | 0 | 0 | 0 | 0 | 0 | 0 |
| 2 | 0 | 0 | 0 | .000 | 0 | 0 | 2 | 0 | 0 | 0 | 0 | 0 | 0 | 0 |
| 1 | 0 | 0 | 0 | .000 | 0 | 0 | 0 | 0 | 0 | 0 | 0 | 0 | 0 | 0 |
| | | | | | | | | | | | | | | |
| | | | | | | | | | | | | | | |
| 2 | 0 | 0 | 0 | .000 | 0 | 0 | 1 | 0 | 0 | 0 | 0 | 0 | 0 | 0 |
| | | | | | | | | | | | | | | |
| | | | | | | | | | | | | | | |
| | | | | | | | | | | | | | | |
| | | | | | | | | | | | | | | |
| | | | | | | | | | | | | | | |
| | | | | | | | | | | | | | | |
| | | | | | | | | | | | | | | |
| | | | | | | | | | | | | | | |
| | | | | | | | | | | | | | | |
| | | | | | | | | | | | | | | |
| 2 | 0 | 0 | 0 | .000 | 0 | 1 | 0 | 0 | 0 | 0 | 0 | 0 | 0 | 0 |
| | | | | | | | | | | | | | | |
| | | | | | | | | | | | | | | |
| | 1 1 1 2 1 | 1 0 - - 1 0 - - 1 0 1 0 - - 1 0 2 0 1 0 - - < | 1 0 0 1 0 0 1 0 0 1 0 0 1 0 0 1 0 0 2 0 0 1 0 0 2 0 0 2 0 0 2 0 0 2 0 0 <tr td=""> </tr> | $\begin{array}{cccccccccccccccccccccccccccccccccccc$ | 1 0 0 0 0 1 0 0 0 .000 1 0 0 0 .000 1 0 0 0 .000 2 0 0 0 .000 1 0 0 0 .000 2 0 0 0 .000 1 0 0 0 .000 1 0 0 0 .000 | 1 0 0 0 0 0 1 0 0 0 .000 0 .000 0 1 0 0 0 .000 0 .000 0 2 0 0 0 .000 0 .000 0 1 0 0 0 .000 0 .000 0 2 0 0 0 .000 0 1 0 0 0 .000 0 | 1 0 0 0 0 0 0 1 0 0 0 0.000 0 0 1 0 0 0 .000 0 2 2 0 0 0 .000 0 0 1 0 0 0 .000 0 2 2 0 0 0 .000 0 0 1 0 0 0 .000 0 0 2 0 0 0 .000 0 0 < | 1 0 0 0 0 0 0 0 1 0 0 0 0 0 0 0 0 1 0 0 0 0.000 0 2 0 1 0 0 0 .000 0 2 0 2 0 0 0 .000 0 0 1 1 0 0 0 .000 0 0 1 1 0 0 0 .000 0 0 0 2 0 0 0 .000 0 0 0 1 0 0 0 .000 0 0 0 | 1 0 0 0 0 0 0 0 0 0 . | 1 0 | 1 0 | 1 0 | 1 0 | 1 0 |
| | | | | | | | | | | | | | | |

@ Kansas West Virginia

Houston

| Ernen, | aitii | | | | | | | | | | | | | | | | | | | | | | |
|---------|--------|---------|---|------|---|----|------|----|------|----|------|----|-----|------|----|----|----|----|------|----|-----|-----|-------|
| SEASON | TEAM | SM-MP | Κ | K/S | Ε | ТΑ | PCT | Α | A/S | SA | SA/S | SE | DIG | D/S | RE | BS | BA | ΤВ | B/S | BE | BHE | PTS | PTS/S |
| 2021-22 | Baylor | 1-1 | 0 | 0.00 | 0 | 0 | .000 | 0 | 0.00 | 0 | 0.00 | 1 | 0 | 0.00 | 0 | 0 | 0 | 0 | 0.00 | 0 | 0 | 0.0 | 0.00 |
| 2022-23 | Baylor | 11-7 | 0 | 0.00 | 0 | 1 | .000 | 19 | 1.73 | 4 | 0.36 | 3 | 5 | 0.45 | 0 | 0 | 0 | 0 | 0.00 | 0 | 1 | 4.0 | 0.36 |
| 2023-24 | Baylor | 13-9 | 0 | 0.00 | 0 | 0 | .000 | 0 | 0.00 | 3 | 0.23 | 3 | 1 | 0.08 | 0 | 0 | 0 | 0 | 0.00 | 0 | 0 | 3.0 | 0.23 |
| тот | AL | 25 - 17 | 0 | 0.00 | 0 | 1 | .000 | 19 | 0.76 | 7 | 0.28 | 7 | 6 | 0.24 | 0 | 0 | 0 | 0 | 0.00 | 0 | 1 | 7.0 | 0.28 |

@BAYLORVBALL

LYNCH, Faith



7 – VICTORIA DAVIS MB • 6·2 • FR. • 1ST YEAR AT BU SANTA CLARITA, CALIF. (WEST RANCH HS)

SEASON HIGHS

| Kills: | 3 vs. Wisconsin (8/25) |
|----------|-------------------------------------|
| Attacks: | 6 vs. Wisconsin (8/25) |
| Assists: | n/a |
| Digs: | 1, 2x, last vs. Kansas State (10/5) |
| Blocks: | 3 vs. Wisconsin (8/25) |
| Aces: | n/a |

CAREER HIGHS

| Kills: | 3 vs. Wisconsin (8/25/23) |
|----------|--|
| Attacks: | 6 vs. Wisconsin (8/25/23) |
| Assists: | n/a |
| Digs: | 1, 2x, last vs. Kansas State (10/5/23) |
| Blocks: | 3 vs. Wisconsin (8/25/23) |
| Aces: | n/a |

MISCELLANEOUS

| | Season | Career |
|---------------------|--------|--------|
| Double-Doubles: | | |
| Double-Digit Kills: | | |
| Double-Digit Digs: | | |
| | | |

| Led the team in | Season | Career |
|-----------------|--------|--------|
| Kills: | | |
| Attacks: | | |
| Assists: | | |
| Digs: | | |
| Aces: | | |
| Blocks: | 1 | 1 |
| Points: | | |
| ^includes ties | | |

DAVIS NOTABLES

- Also goes by Tori
- Parents are Annett & Byron Davis ... Mother is a Team USA beach vb Olympian & head vb coach at the Master's University
- Grandfather Cleveland Buckner was a player for the New York Knicks in the 1960's
- Studying fashion merchandising at Baylor

2023 MATCH-BY-MATCH

| ZUZ3 IVIAT | | | | | | | | | | | | | | | |
|-------------------|----|---|---|----|------|-----|----|----|----|-----|----|----|----|----|-----|
| OPPONENT | SP | К | E | TA | PCT. | AST | SA | SE | RE | DIG | BS | BA | BE | TB | BHE |
| vs. Wisconsin | 3 | 3 | 1 | 6 | .333 | 0 | 0 | 0 | 0 | 1 | 1 | 2 | 1 | 3 | 0 |
| @ Minnesota | 2 | 0 | 0 | 0 | .000 | 0 | 0 | 1 | 0 | 0 | 0 | 0 | 0 | 0 | 0 |
| Rice | | | | | | | | | | | | | | | |
| @ SMU | | | | | | | | | | | | | | | |
| @ Colorado State | | | | | | | | | | | | | | | |
| vs. Bowling Green | | | | | | | | | | | | | | | |
| vs. Pacific | | | | | | | | | | | | | | | |
| Washington State | | | | | | | | | | | | | | | |
| Ohio State | | | | | | | | | | | | | | | |
| SFA | 1 | 0 | 0 | 1 | .000 | 0 | 0 | 1 | 0 | 0 | 0 | 0 | 0 | 0 | 0 |
| @ BYU | | | | | | | | | | | | | | | |
| @ lowa State | 1 | 0 | 0 | 1 | .000 | 0 | 0 | 0 | 0 | 0 | 0 | 1 | 1 | 1 | 0 |
| @ lowa State | | | | | | | | | | | | | | | |
| Kansas State | 1 | 0 | 0 | 0 | .000 | 0 | 0 | 0 | 0 | 1 | 0 | 2 | 0 | 2 | 0 |
| Kansas State | | | | | | | | | | | | | | | |
| @ Cincinnati | | | | | | | | | | | | | | | |
| @ Cincinnati | | | | | | | | | | | | | | | |
| UCF | | | | | | | | | | | | | | | |
| UCF | | | | | | | | | | | | | | | |
| @ Texas | 1 | 0 | 0 | 1 | .000 | 0 | 0 | 0 | 0 | 0 | 0 | 0 | 0 | 0 | 0 |
| @ Texas | 1 | 0 | 1 | 2 | 500 | 0 | 0 | 0 | 0 | 0 | 0 | 0 | 0 | 0 | 0 |
| Oklahoma | | | | | | | | | | | | | | | |
| @ Texas Tech | | | | | | | | | | | | | | | |
| TCU | | | | | | | | | | | | | | | |

TCU

- @ Kansas
- West Virginia Houston

DAVIS, Victoria

| SEASON | TEAM | SM-MP | Κ | K/S | Ε | TA | PCT | Α | A/S | SA | SA/S | SE | DIG | D/S | RE | BS | BA | ТΒ | B/S | BE | BHE | PTS | PTS/S |
|---------|--------|--------|---|------|---|----|------|---|------|----|------|----|-----|------|----|----|----|----|------|----|-----|-----|-------|
| 2023-24 | Baylor | 10-7 | 3 | 0.30 | 2 | 11 | .091 | 0 | 0.00 | 0 | 0.00 | 2 | 2 | 0.20 | 0 | 1 | 5 | 6 | 0.60 | 2 | 0 | 6.5 | 0.65 |
| тот | AL | 10 - 7 | 3 | 0.30 | 2 | 11 | .091 | 0 | 0.00 | 0 | 0.00 | 2 | 2 | 0.20 | 0 | 1 | 5 | 6 | 0.60 | 2 | 0 | 6.5 | 0.65 |



9 – AVA GRACE HAGGARD MB • 6-1 • JR. • 3RD YEAR AT BU PROSPER, TEXAS (MCKINNEY CHRISTIAN)

SEASON HIGHS

| Kills: | 1, 2x, last at Texas Tech (11/4) |
|----------|----------------------------------|
| Attacks: | 2 at Texas Tech (11/4) |
| Assists: | 1 vs. Kansas State (10/5) |
| Digs: | n/a |
| Blocks: | n/a |
| Aces: | n/a |

| CARE | ER HIGHS |
|----------|-------------------------------------|
| Kills: | 1, 3x, last at Texas Tech (11/4/23) |
| Attacks: | 2 at Texas Tech (11/4/23) |
| Assists: | 1 vs. Kansas State (10/5/23) |
| Digs: | n/a |
| Blocks: | n/a |
| Aces: | n/a |

MISCELLANEOUS

| | Season | Career |
|----------------------|--------|--------|
| Double-Doubles: | | |
| Double-Digit Kills: | | |
| Double-Digit Blocks: | | |
| | | |

| Led the team in | Season | Career |
|-----------------|--------|--------|
| Kills: | | |
| Attacks: | | |
| Assists: | | |
| Digs: | | |
| Aces: | | |
| Blocks: | | |
| Points: | | |
| ^includes ties | | |

HAGGARD NOTABLES

- Nickname is AG.
- Had the winning kill against UCSB in 2022, completing the sweep for the Bears with the final point in the third set (9/3).
- Changed her jersey number from 26 to 9 in 2022. Number nine was her first jersey number when she started playing as a little
- girl and reminds her of falling in love with the game.
- Her family is the founders of Plano, Texas.
- Daughter of Tobin and Monica Haggard. Has two siblings, Weston and Georgia. Her mom graduated from Baylor.
- Majoring in English.

| 2023 MATO | CH-BY | γ-MA | TCH | | | | | | | | | | | | |
|---------------------|-------|------|-----|----|-------|-----|----|----|----|-----|----|----|----|----|-----|
| OPPONENT | SP | K | E | TA | PCT. | AST | SA | SE | RE | DIG | BS | BA | BE | TB | BHE |
| vs. Wisconsin | | | | | | | | | | | | | | | |
| @ Minnesota | | | | | | | | | | | | | | | |
| Rice | | | | | | | | | | | | | | | |
| @ SMU | | | | | | | | | | | | | | | |
| @ Colorado State | | | | | | | | | | | | | | | |
| vs. Bowling Green | | | | | | | | | | | | | | | |
| vs. Pacific | | | | | | | | | | | | | | | |
| Washington State | 1 | 0 | 0 | 1 | .000 | 0 | 0 | 0 | 0 | 0 | 0 | 0 | 0 | 0 | 0 |
| Ohio State | | | | | | | | | | | | | | | |
| SFA | 1 | 0 | 0 | 0 | .000 | 0 | 0 | 0 | 0 | 0 | 0 | 0 | 0 | 0 | 0 |
| @ BYU | | | | | | | | | | | | | | | |
| @ lowa State | | | | | | | | | | | | | | | |
| @ lowa State | | | | | | | | | | | | | | | |
| Kansas State | 2 | 1 | 0 | 1 | 1.000 | 1 | 0 | 0 | 0 | 0 | 0 | 0 | 0 | 0 | 0 |
| Kansas State | | | | | | | | | | | | | | | |
| @ Cincinnati | | | | | | | | | | | | | | | |
| @ Cincinnati | | | | | | | | | | | | | | | |
| UCF | | | | | | | | | | | | | | | |
| UCF | | | | | | | | | | | | | | | |
| @ Texas | | | | | | | | | | | | | | | |
| @ Texas | 1 | 0 | 0 | 0 | .000 | 0 | 0 | 0 | 0 | 0 | 0 | 0 | 0 | 0 | 0 |
| Oklahoma | | | | | | | | | | | | | | | |
| @ Texas Tech TCU | 1 | 1 | 0 | 2 | .500 | 0 | 0 | 0 | 0 | 0 | 0 | 0 | 0 | 0 | 0 |

- TCU @ Kansas
- West Virginia
- Houston

HAGGARD, Ava grace

| SEASON | TEAM | SM-MP | Κ | K/S | Ε | ТΑ | PCT | A | A/S | SA | SA/S | SE | DIG | D/S | RE | BS | BA | ТΒ | B/S | BE | BHE | PTS | PTS/S |
|---------|--------|---------|---|------|---|----|------|---|------|----|------|----|-----|------|----|----|----|----|------|----|-----|-----|-------|
| 2021-22 | Baylor | 1-1 | 0 | 0.00 | 0 | 1 | .000 | 0 | 0.00 | 0 | 0.00 | 0 | 0 | 0.00 | 0 | 0 | 0 | 0 | 0.00 | 0 | 0 | 0.0 | 0.00 |
| 2022-23 | Baylor | 5-5 | 1 | 0.20 | 1 | 3 | .000 | 0 | 0.00 | 0 | 0.00 | 1 | 0 | 0.00 | 0 | 0 | 0 | 0 | 0.00 | 0 | 0 | 1.0 | 0.20 |
| 2023-24 | Baylor | 6-5 | 2 | 0.33 | 0 | 4 | .500 | 1 | 0.17 | 0 | 0.00 | 0 | 0 | 0.00 | 0 | 0 | 0 | 0 | 0.00 | 0 | 0 | 2.0 | 0.33 |
| тот | AL | 12 - 11 | 3 | 0.25 | 1 | 8 | .250 | 1 | 0.08 | 0 | 0.00 | 1 | 0 | 0.00 | 0 | 0 | 0 | 0 | 0.00 | 0 | 0 | 3.0 | 0.25 |



10 – SOPHIA KEENE OH • 6-2 • SO. • 2ND YEAR AT BU THE WOODLANDS, TEXAS (CONCORDIA LUTHERAN HS)

SEASON HIGHS

| Kills: | n/a |
|----------|-------------------------------------|
| Attacks: | 2, 3x, last vs. Oklahoma (11/1) |
| Assists: | 2 at Texas (10/26) |
| Digs: | 9, 3x, last vs. Kansas State (10/6) |
| Blocks: | n/a |
| Aces: | 1 vs. Kansas State (10/6) |

CAREER HIGHS

| Kills: | 1, 3x, last vs. Colorado State (9/10) |
|----------|---------------------------------------|
| Attacks: | 5 at Pepperdine (9/1/22) |
| Assists: | 3 vs. Wisconsin (8/27/22) |
| Digs: | 12 vs. Kansas (11/5/22) |
| Blocks: | n/a |
| Aces: | 2, 3x, last vs. Oklahoma (10/5/22) |

MISCELLANEOUS

| | Season | Career |
|---------------------|--------|--------|
| Double-Doubles: | | |
| Double-Digit Kills: | | |
| Double-Digit Digs: | | 3 |
| | | |
| Led the team in | Season | Career |
| Kills: | | |
| Attacks: | | |
| Assists: | | |
| Digs: | 1 | 4 |
| Aces: | | 3 |
| Blocks: | | |
| Points: | | |
| ^includes ties | | |

KEENE NOTABLES

• Pronunciation: Sophia Keen

- Called "Steve" by her teammates because of a preseason story McGuyre told in her freshman year where he renamed the players as pirates; she was "Saltwater Steve".
- Played in 31 matches as a freshman in 2022.
- The No. 93 ranked recruit in the nation by PrepVolleyball.com.
- Played club volleyball for Houston Skyline.
- A three-time All-District and All-State honoree.
- Parents are Rich and Sarah Keene. Has two siblings, RJ and Howie.
- Plans to major in business marketing at BU.

2023 MATCH-BY-MATCH

| OPPONENT | SP | К | E | TA | PCT. | AST | SA | SE | RE | DIG | BS | BA | BE | TB | BHE |
|-------------------|----|---|---|----|--------|-----|----|----|----|-----|----|----|----|----|-----|
| vs. Wisconsin | 4 | 0 | 0 | 0 | .000 | 0 | 0 | 0 | 2 | 2 | 0 | 0 | 0 | 0 | 0 |
| @ Minnesota | 3 | 0 | 0 | 0 | .000 | 0 | 0 | 0 | 0 | 2 | 0 | 0 | 0 | 0 | 0 |
| Rice | 4 | 0 | 0 | 2 | .000 | 1 | 0 | 0 | 0 | 9 | 0 | 0 | 0 | 0 | 0 |
| @ SMU | 5 | 0 | 0 | 0 | .000 | 0 | 0 | 0 | 0 | 7 | 0 | 0 | 0 | 0 | 0 |
| @ Colorado State | 3 | 0 | 0 | 0 | .000 | 0 | 0 | 0 | 1 | 5 | 0 | 0 | 0 | 0 | 0 |
| vs. Bowling Green | 4 | 0 | 0 | 0 | .000 | 0 | 0 | 0 | 1 | 3 | 0 | 0 | 0 | 0 | 0 |
| vs. Pacific | 3 | 0 | 0 | 0 | .000 | 0 | 0 | 0 | 2 | 2 | 0 | 0 | 0 | 0 | 0 |
| Washington State | 4 | 0 | 0 | 0 | .000 | 0 | 0 | 0 | 0 | 3 | 0 | 0 | 0 | 0 | 0 |
| Ohio State | 5 | 0 | 0 | 0 | .000 | 0 | 0 | 0 | 0 | 6 | 0 | 0 | 0 | 0 | 0 |
| SFA | 3 | 0 | 0 | 0 | .000 | 0 | 0 | 0 | 1 | 2 | 0 | 0 | 0 | 0 | 0 |
| @ BYU | 3 | 0 | 0 | 0 | .000 | 0 | 0 | 0 | 1 | 5 | 0 | 0 | 0 | 0 | 0 |
| @ lowa State | 5 | 0 | 0 | 0 | .000 | 1 | 0 | 0 | 0 | 9 | 0 | 0 | 0 | 0 | 0 |
| @ lowa State | 3 | 0 | 0 | 0 | .000 | 0 | 0 | 0 | 1 | 3 | 0 | 0 | 0 | 0 | 0 |
| Kansas State | 5 | 0 | 0 | 1 | .000 | 0 | 0 | 0 | 0 | 5 | 0 | 0 | 0 | 0 | 0 |
| Kansas State | 4 | 0 | 0 | 0 | .000 | 0 | 1 | 3 | 0 | 9 | 0 | 0 | 0 | 0 | 0 |
| @ Cincinnati | 4 | 0 | 0 | 0 | .000 | 1 | 0 | 0 | 0 | 5 | 0 | 0 | 0 | 0 | 0 |
| @ Cincinnati | 4 | 0 | 1 | 1 | -1.000 | 1 | 0 | 0 | 1 | 4 | 0 | 0 | 0 | 0 | 0 |
| UCF | 4 | 0 | 0 | 0 | .000 | 0 | 0 | 0 | 2 | 6 | 0 | 0 | 0 | 0 | 0 |
| UCF | 3 | 0 | 0 | 0 | .000 | 1 | 0 | 0 | 1 | 4 | 0 | 0 | 0 | 0 | 0 |
| @ Texas | 5 | 0 | 0 | 2 | .000 | 2 | 0 | 0 | 0 | 3 | 0 | 0 | 0 | 0 | 0 |
| @ Texas | 3 | 0 | 0 | 1 | .000 | 0 | 0 | 0 | 0 | 3 | 0 | 0 | 0 | 0 | 0 |
| Oklahoma | 5 | 0 | 0 | 2 | .000 | 0 | 0 | 0 | 2 | 7 | 0 | 0 | 0 | 0 | 0 |
| @ Texas Tech | 3 | 0 | 0 | 1 | .000 | 0 | 0 | 0 | 1 | 5 | 0 | 0 | 0 | 0 | 0 |
| TCU | | | | | | | | | | | | | | | |

TCU @ Kansas West Virginia Houston

| SEASON | TEAM | SM-MP | Κ | K/S |
|--------|------|-------|---|-----|

KEENE, Sophia

| SEASON TEAM | SM-MP | κ | K/S | E T/ | PCT | Α | A/S | SA | SA/S | SE | DIG | D/S | RE | BS | ВА ТВ | B/S | BE BH | E PTS | i PTS/S |
|----------------|----------|----|------|------|------------|----|------|----|------|----|-----|------|----|----|-------|------|-------|-------|---------|
| 2022-23 Baylor | 114-31 | 10 | 0.09 | 8 49 | .041 | 13 | 0.11 | 14 | 0.12 | 31 | 173 | 1.52 | 27 | 0 | 0 0 | 0.00 | 0 | 1 24. | 0.21 |
| 2023-24 Baylor | 89-23 | 0 | 0.00 | 1 1(|)100 | 7 | 0.08 | 1 | 0.01 | 3 | 109 | 1.22 | 16 | 0 | 0 0 | 0.00 | 0 | 0 1. | 0 0.01 |
| TOTAL | 203 - 54 | 10 | 0.05 | 9 59 | .017 | 20 | 0.10 | 15 | 0.07 | 34 | 282 | 1.39 | 43 | 0 | 0 0 | 0.00 | 0 | 1 25. | 0.12 |



11 — KENDAL MURPHY OH • 6-3 • FR. • 1ST YEAR AT BU

SCOTTSDALE, ARIZ. (HORIZON HS)

SEASON HIGHS

| Kills: | 2 vs. Bowling Green (9/9) |
|----------|------------------------------|
| Attacks: | 9 at Texas Tech (11/4) |
| Assists: | n/a |
| Digs: | 1, 2x, last at Texas (10/27) |
| Blocks: | 1 at Texas (10/27) |
| Aces: | n/a |

CAREER HIGHS

| Kills: | 2 vs. Bowling Green (9/9/23) |
|----------|---------------------------------|
| Attacks: | 9 at Texas Tech (11/4/23) |
| Assists: | n/a |
| Digs: | 1, 2x, last at Texas (10/27/23) |
| Blocks: | 1 at Texas (10/27) |
| Aces: | n/a |

MISCELLANEOUS

| | Season | Career |
|-----------------------|--------|--------|
| Double-Doubles: | | |
| Double-Digit Digs: | | |
| Double-Digit Assists: | | |
| • | | |

| Led the team in | Season | Career |
|-----------------|--------|--------|
| Kills: | | |
| Attacks: | | |
| Assists: | | |
| Digs: | | |
| Aces: | | |
| Blocks: | | |
| Points: | | |
| ^includes ties | | |

MURPHY NOTABLES

Nickname is "Murph"

• Played club for Revolution Volleyball Academy.

• Northeast Valley Region Player of the Yera, All-Region First Team, Horizon MVP, and gathered a host of other accolades in her prep career.

• Region and State Champion with Horizon HS.

• Daughter of Patrick & Tammy Murphy ... Has a younger brother, Deklin ... Cousin McKenna Wucherer plays volleyball for Minnesota ... Studying nutrition sciences

2023 MATCH-BY-MATCH

| OPPONENT | SP | K | E | TA | PCT. | AST | SA | SE | RE | DIG | BS | BA | BE | TB | BHE |
|-------------------|----|---|---|----|------|-----|----|----|----|-----|----|----|----|----|-----|
| vs. Wisconsin | | | | | | | | | | | | | | | |
| @ Minnesota | | | | | | | | | | | | | | | |
| Rice | | | | | | | | | | | | | | | |
| @ SMU | | | | | | | | | | | | | | | |
| @ Colorado State | | | | | | | | | | | | | | | |
| vs. Bowling Green | 1 | 2 | 2 | 6 | .000 | 0 | 0 | 0 | 0 | 0 | 0 | 0 | 0 | 0 | 0 |
| vs. Pacific | | | | | | | | | | | | | | | |
| Washington State | | | | | | | | | | | | | | | |
| Ohio State | | | | | | | | | | | | | | | |
| SFA | 1 | 0 | 1 | 2 | 500 | 0 | 0 | 0 | 0 | 0 | 0 | 0 | 0 | 0 | 0 |
| @ BYU | | | | | | | | | | | | | | | |
| @ lowa State | | | | | | | | | | | | | | | |
| @ lowa State | | | | | | | | | | | | | | | |
| Kansas State | | | | | | | | | | | | | | | |
| Kansas State | 1 | 1 | 1 | 2 | .000 | 0 | 0 | 0 | 0 | 0 | 0 | 0 | 0 | 0 | 0 |
| @ Cincinnati | 3 | 1 | 0 | 3 | .333 | 0 | 0 | 0 | 0 | 0 | 0 | 0 | 0 | 0 | 0 |
| @ Cincinnati | | | | | | | | | | | | | | | |
| UCF | | | | | | | | | | | | | | | |
| UCF | | | | | | | | | | | | | | | |
| @ Texas | 1 | 0 | 1 | 4 | 250 | 0 | 0 | 0 | 0 | 1 | 0 | 0 | 0 | 0 | 0 |
| @ Texas | 2 | 1 | 1 | 3 | .000 | 0 | 0 | 0 | 0 | 1 | 0 | 1 | 0 | 1 | 0 |
| Oklahoma | 1 | 0 | 0 | 1 | .000 | 0 | 0 | 0 | 0 | 0 | 0 | 0 | 0 | 0 | 0 |
| @ Texas Tech | 1 | 1 | 4 | 9 | 333 | 0 | 0 | 0 | 0 | 0 | 0 | 0 | 0 | 0 | 0 |
| тси | | | | | | | | | | | | | | | |

- TCU
- @ Kansas
- West Virginia Houston

| MURPHY | MURPHY, Kendal | | | | | | | | | | | | | | | | | | | | | | |
|---------|----------------|--------|---|------|----|----|-----|---|------|----|------|----|-----|------|----|----|----|----|------|----|-----|-----|-------|
| SEASON | TEAM | SM-MP | Κ | K/S | E | TA | PCT | A | A/S | SA | SA/S | SE | DIG | D/S | RE | BS | BA | ТΒ | B/S | BE | BHE | PTS | PTS/S |
| 2023-24 | Baylor | 11-8 | 6 | 0.55 | 10 | 30 | 133 | 0 | 0.00 | 0 | 0.00 | 0 | 2 | 0.18 | 0 | 0 | 1 | 1 | 0.09 | 0 | 0 | 6.5 | 0.59 |
| TOT | AL. | 11 - 8 | 6 | 0.55 | 10 | 30 | 133 | 0 | 0.00 | 0 | 0.00 | 0 | 2 | 0.18 | 0 | 0 | 1 | 1 | 0.09 | 0 | 0 | 6.5 | 0.59 |



<u> 13 – RILEY SIMPSON</u>

OH/OPP • 6-4 • RS-SO. • 3RD YEAR AT BU COLORADO SPRINGS, COLO. (RAMPART HS)

SEASON HIGHS

| 17 vs. UCF (10/21) |
|------------------------------|
| 61 at Texas (10/26) |
| 1 vs. Pacific (9/10) |
| 6 at Cincinnati (10/13) |
| 5 vs. Oklahoma (11/1) |
| 1, 4x, last at Texas (10/27) |
| |

CAREER HIGHS

| Kills: | 17 vs. UCF (10/21/23) |
|----------|-----------------------------------|
| Attacks: | 61 at Texas (10/26/23) |
| Assists: | 1, 5x, last vs. Pacific (9/10/23) |
| Digs: | 7 at McNeese (9/16/22) |
| Blocks: | vs. Oklahoma (11/1/23) |
| Aces: | 4 at Texas Tech (11/2/22) |

MISCELLANEOUS

| | Season | Career |
|----------------------|--------|--------|
| Double-Doubles: | | |
| Double-Digit Kills: | 7 | 12 |
| Double-Digit Blocks: | | - |
| Led the team in | Season | Career |
| | Season | Gareer |
| Kills: | 1 | 4 |
| Attacks: | 2 | 5 |
| Assists: | | |
| Digs: | | |
| Aces: | 1 | 10 |
| Blocks: | 1 | 1 |
| Points: | 1 | 2 |
| ^includes ties | | |

SIMPSON NOTABLES

- Nickname is "Red".
- On a hot streak, coming in clutch for the Bears to swing momentum in both matches with K-State (10/5-6).
- Had the match-ending ace against SFA on 9/19/23.
- Changed her number from #25 to #13 in 2022 because it was her sister's number in college and her jersey in high school.
- Three-time all-state honorable mention at Rampart HS.
- Tallied 4.40 kills per set with 417 total as a junior in 2019-20 season, sixth in the state, with 289 digs and 40 aces.
- 2020 Under Armour Second Team All American.
- Ranked as the No. 51 overall recruit by PrepVolleyball.com.
- Daughter of Rick and Serena Simpson, both former collegiate basketball players.
- Sisters Taylor, Cierra and Gabby all played collegiate volleyball.
- Majoring in international studies.

2023 MATCH-BY-MATCH

| ZUZ3 MATU | | | | | | | | | | | | | | | |
|-------------------|----|----|---|----|-------|-----|----|----|----|-----|----|----|----|----|-----|
| OPPONENT | SP | K | E | TA | PCT. | AST | SA | SE | RE | DIG | BS | BA | BE | TB | BHE |
| vs. Wisconsin | | | | | | | | | | | | | | | |
| @ Minnesota | 1 | 0 | 2 | 4 | 500 | 0 | 0 | 0 | 0 | 0 | 0 | 0 | 0 | 0 | 0 |
| Rice | | | | | | | | | | | | | | | |
| @ SMU | 1 | 0 | 0 | 0 | .000 | 0 | 0 | 0 | 0 | 1 | 0 | 0 | 1 | 0 | 0 |
| @ Colorado State | | | | | | | | | | | | | | | |
| vs. Bowling Green | 1 | 5 | 0 | 6 | .833 | 0 | 0 | 0 | 0 | 0 | 0 | 0 | 0 | 0 | 0 |
| vs. Pacific | 2 | 6 | 2 | 15 | .267 | 1 | 0 | 0 | 0 | 0 | 0 | 0 | 1 | 0 | 0 |
| Washington State | 1 | 4 | 3 | 10 | .100 | 0 | 0 | 0 | 0 | 0 | 0 | 0 | 0 | 0 | 0 |
| Ohio State | 1 | 0 | 0 | 0 | .000 | 0 | 0 | 0 | 0 | 0 | 0 | 0 | 0 | 0 | 0 |
| SFA | 1 | 1 | 0 | 1 | 1.000 | 0 | 1 | 0 | 0 | 0 | 0 | 0 | 0 | 0 | 0 |
| @ BYU | 3 | 4 | 3 | 14 | .071 | 0 | 0 | 1 | 3 | 4 | 0 | 0 | 0 | 0 | 0 |
| @ lowa State | | | | | | | | | | | | | | | |
| @ lowa State | | | | | | | | | | | | | | | |
| Kansas State | 4 | 10 | 4 | 33 | .182 | 0 | 0 | 0 | 0 | 0 | 0 | 0 | 0 | 0 | 0 |
| Kansas State | 4 | 9 | 0 | 17 | .529 | 0 | 0 | 0 | 0 | 0 | 0 | 0 | 0 | 0 | 0 |
| @ Cincinnati | 4 | 15 | 5 | 35 | .286 | 0 | 1 | 2 | 0 | 3 | 1 | 0 | 0 | 1 | 0 |
| @ Cincinnati | 4 | 15 | 5 | 32 | .313 | 0 | 0 | 0 | 0 | 6 | 0 | 1 | 1 | 1 | 0 |
| UCF | 4 | 17 | 7 | 40 | .250 | 0 | 1 | 3 | 1 | 0 | 1 | 0 | 0 | 1 | 0 |
| UCF | 3 | 14 | 3 | 29 | .379 | 0 | 0 | 0 | 0 | 1 | 1 | 3 | 0 | 4 | 0 |
| @ Texas | 5 | 16 | 8 | 61 | .131 | 0 | 0 | 0 | 0 | 5 | 0 | 0 | 0 | 0 | 0 |
| @ Texas | 3 | 3 | 3 | 14 | .000 | 0 | 1 | 2 | 0 | 1 | 0 | 1 | 0 | 1 | 0 |
| Oklahoma | 5 | 15 | 7 | 43 | .186 | 1 | 0 | 0 | 0 | 2 | 1 | 4 | 0 | 5 | 0 |
| @ Texas Tech | 2 | 7 | 4 | 20 | .150 | 0 | 0 | 0 | 0 | 0 | 1 | 1 | 0 | 2 | 0 |
| TCU | | | | | | | | | | | | | | | |
| TCU | | | | | | | | | | | | | | | |
| @ Kansas | | | | | | | | | | | | | | | |
| @ Kansas | | | | | | | | | | | | | | | |

West Virginia

Houston

SIMPSON, Riley

| SEASON TEA | M SM-MP | K | K/S | E | ТА | PCT | A | A/S | SA | SA/S | SE | DIG | D/S | RE | BS | BA | ТВ | B/S | BE | BHE | PTS | PTS/S |
|-------------|----------|-----|------|-----|-----|------|---|------|----|------|----|-----|------|----|----|----|----|------|----|-----|-------|-------|
| 2022-23 Bay | or 99-30 | 143 | 1.44 | 69 | 362 | .204 | 5 | 0.05 | 24 | 0.24 | 51 | 58 | 0.59 | 2 | 1 | 25 | 26 | 0.26 | 2 | 2 | 180.5 | 1.82 |
| 2023-24 Bay | or 49-18 | 141 | 2.88 | 56 | 374 | .227 | 2 | 0.04 | 4 | 0.08 | 8 | 23 | 0.47 | 4 | 5 | 10 | 15 | 0.31 | 3 | 0 | 155.0 | 3.16 |
| TOTAL | 148 - 48 | 284 | 1.92 | 125 | 736 | .216 | 7 | 0.05 | 28 | 0.19 | 59 | 81 | 0.55 | 6 | 6 | 35 | 41 | 0.28 | 5 | 2 | 335.5 | 2.27 |



15 – ALEXIS DACOSTA DS • 5-11 • SO. • 2ND YEAR AT BU **KATY, TEXAS (FULSHEAR HS)**

SEASON HIGHS

| Kills: | 1 vs. Kansas State (10/5) |
|----------|---------------------------|
| Attacks: | 3 vs. Ohio State (9/15) |
| Assists: | 2 vs. Kansas State (10/6) |
| Digs: | 13 vs. UCF (10/21) |
| Blocks: | n/a |
| Aces: | 3 vs. Oklahoma (11/1) |
| | |

CAREER HIGHS

| Kills: | 1, 10x, last vs. Kansas State (10/5/23) |
|----------|---|
| Attacks: | 5 vs. TCU (9/21/22) |
| Assists: | 2, 2x, last vs. Kansas State (10/5/23) |
| Digs: | 14 at Oklahoma (10/26/22) |
| Blocks: | 1 vs. TCU (9/21/22) |
| Aces: | 3 vs. Oklahoma (11/1/23) |

MISCELLANEOUS

| | Season | Career |
|---------------------|--------|--------|
| Double-Doubles: | | |
| Double-Digit Kills: | | |
| Double-Digit Digs: | 4 | 11 |
| | | |
| Led the team in | Season | Career |
| Kills: | | |
| Attacks: | | |
| Assists: | | |
| Digs: | | 4 |
| Aces: | 3 | 6 |
| Blocks: | | |
| Points: | | |
| ^includes ties | | |

DACOSTA NOTABLES

- Pronunciation: Alexis duh-COST-uh
- Moved from OH to DS after her freshman year at BU.
- The No. 5 recruit in the nation by PrepVolleyball.com.
- Played club volleyball for Houston Skyline and was a part of the U.S. Girls National Team in 2021.
- 3x All-American, 3x AVCA Phenom, 3x All-District, 3x All-State at Fulshear HS.
- Parents are Roy and Steffani Dacosta. Sister to Aiden Morone and Brooklyn Dacosta.
- Majoring in nursing at Baylor.


| 2023 MAT | CH-B' | <u>γ-Μ</u> Α | TCH | | | | | | | | _ | | _ | | |
|-------------------|-------|--------------|-----|----|--------|-----|----|----|----|-----|----|----|----|----|-----|
| OPPONENT | SP | K | E | TA | PCT. | AST | SA | SE | RE | DIG | BS | BA | BE | TB | BHE |
| vs. Wisconsin | 4 | 0 | 0 | 0 | .000 | 0 | 0 | 0 | 1 | 9 | 0 | 0 | 0 | 0 | 0 |
| @ Minnesota | 3 | 0 | 0 | 0 | .000 | 1 | 0 | 0 | 0 | 6 | 0 | 0 | 0 | 0 | 0 |
| Rice | 4 | 0 | 1 | 1 | -1.000 | 0 | 0 | 0 | 0 | 8 | 0 | 0 | 0 | 0 | 0 |
| @ SMU | 5 | 0 | 0 | 0 | .000 | 0 | 0 | 1 | 1 | 12 | 0 | 0 | 0 | 0 | 0 |
| @ Colorado State | 3 | 0 | 0 | 0 | .000 | 0 | 0 | 0 | 1 | 6 | 0 | 0 | 0 | 0 | 0 |
| vs. Bowling Green | 4 | 0 | 1 | 1 | -1.000 | 0 | 1 | 2 | 2 | 8 | 0 | 0 | 0 | 0 | 0 |
| vs. Pacific | 3 | 0 | 0 | 0 | .000 | 0 | 2 | 1 | 2 | 3 | 0 | 0 | 0 | 0 | 0 |
| Washington State | 4 | 0 | 0 | 1 | .000 | 0 | 2 | 3 | 1 | 11 | 0 | 0 | 0 | 0 | 0 |
| Ohio State | 5 | 0 | 2 | 3 | 500 | 1 | 0 | 2 | 0 | 4 | 0 | 0 | 0 | 0 | 0 |
| SFA | 3 | 0 | 0 | 0 | .000 | 1 | 0 | 0 | 0 | 5 | 0 | 0 | 0 | 0 | 0 |
| @ BYU | 3 | 0 | 0 | 0 | .000 | 0 | 1 | 4 | 0 | 3 | 0 | 0 | 0 | 0 | 0 |
| @ lowa State | 5 | 0 | 0 | 0 | .000 | 0 | 0 | 3 | 1 | 3 | 0 | 0 | 0 | 0 | 0 |
| @ lowa State | 3 | 0 | 0 | 0 | .000 | 0 | 0 | 0 | 0 | 4 | 0 | 0 | 0 | 0 | 0 |
| Kansas State | 5 | 1 | 0 | 1 | 1.000 | 0 | 0 | 1 | 0 | 10 | 0 | 0 | 0 | 0 | 0 |
| Kansas State | 4 | 0 | 0 | 0 | .000 | 2 | 0 | 0 | 0 | 7 | 0 | 0 | 0 | 0 | 0 |
| @ Cincinnati | 4 | 0 | 0 | 0 | .000 | 0 | 0 | 0 | 1 | 1 | 0 | 0 | 0 | 0 | 0 |
| @ Cincinnati | 4 | 0 | 0 | 0 | .000 | 1 | 0 | 0 | 0 | 6 | 0 | 0 | 0 | 0 | 0 |
| UCF | 4 | 0 | 0 | 1 | .000 | 0 | 2 | 0 | 0 | 13 | 0 | 0 | 0 | 0 | 0 |
| UCF | 3 | 0 | 0 | 0 | .000 | 1 | 1 | 2 | 0 | 6 | 0 | 0 | 0 | 0 | 0 |
| @ Texas | 5 | 0 | 0 | 0 | .000 | 0 | 0 | 3 | 2 | 7 | 0 | 0 | 0 | 0 | 0 |
| @ Texas | 3 | 0 | 0 | 0 | .000 | 1 | 0 | 0 | 2 | 6 | 0 | 0 | 0 | 0 | 0 |
| Oklahoma | 5 | 0 | 0 | 1 | .000 | 0 | 3 | 1 | 0 | 8 | 0 | 0 | 0 | 0 | 0 |
| @ Texas Tech | 3 | 0 | 0 | 0 | .000 | 0 | 2 | 0 | 0 | 5 | 0 | 0 | 0 | 0 | 0 |
| TCH | | | | | | | | | | | | | | | |

- тси TCU
- @ Kansas
- West Virginia Houston

| SEASON | TEAM | SM-MP | Κ | K/S | E | |
|--------|------|-------|---|-----|---|--|
| | | | | | | |

| SEASON 1 | TEAM | SM-MP | Κ | K/S | E | TA | PCT | Α | A/S | SA | SA/S | SE | DIG | D/S | RE | BS | BA | ΤВ | B/S | BE | BHE | PTS | PTS/S |
|----------|--------|----------|----|------|----|----|------|----|------|----|------|----|-----|------|----|----|----|----|------|----|-----|------|-------|
| 2022-23 | Baylor | 117-32 | 9 | 0.08 | 7 | 47 | .043 | 9 | 0.08 | 10 | 0.09 | 22 | 216 | 1.85 | 17 | 0 | 1 | 1 | 0.01 | 0 | 0 | 19.5 | 0.17 |
| 2023-24 | Baylor | 89-23 | 1 | 0.01 | 3 | 8 | 250 | 8 | 0.09 | 14 | 0.16 | 23 | 151 | 1.70 | 14 | 0 | 0 | 0 | 0.00 | 0 | 0 | 15.0 | 0.17 |
| ТОТА | L | 206 - 55 | 10 | 0.05 | 10 | 55 | .000 | 17 | 0.08 | 24 | 0.12 | 45 | 367 | 1.78 | 31 | 0 | 1 | 1 | 0.00 | 0 | 0 | 34.5 | 0.17 |

DACOSTA. Alexis



18 – ALICIA ANDREW

MB • 6-3 • RS-SO. • 3RD YEAR AT BU **RIDGEFIELD, WASH. (RIDGEFIELD HS)**

SEASON HIGHS

| Kills: | 10 vs. SFA (9/19) |
|----------|-----------------------------|
| Attacks: | 18 vs. Ohio State (9/15) |
| Assists: | 2 vs. Bowling Green (9/9) |
| Digs: | 4 at Iowa State (9/30) |
| Blocks: | 7, 2x, last vs. UCF (10/22) |
| Aces: | n/a |

CAREER HIGHS

| Kills: | 10 vs. SFA (9/19/23) |
|----------|--------------------------------|
| Attacks: | 18 vs. Ohio State (9/15/23) |
| Assists: | 2 vs. Bowling Green (9/9/23) |
| Digs: | 4 at Iowa State (9/30/23) |
| Blocks: | 7, 2x, last vs. UCF (10/22/23) |
| Aces: | n/a |

MISCELLANEOUS

| | Season | Career | |
|---------------------------|--------|--------|--|
| Double-Doubles: | | | |
| Double-Digit Kills: | 1 | 1 | |
| Double-Digit Blocks: | | | |
| Led the team in Killer | Season | Career | |

| Kills: | | | |
|----------------|----|----|--|
| Attacks: | | | |
| Assists: | | | |
| Digs: | | | |
| Aces: | | | |
| Blocks: | 10 | 10 | |
| Points: | | | |
| ^includes ties | | | |

ANDREW NOTABLES

- Pronunciation: Ah-LEE-sha Andrew
- Also goes by Allie.
- Named Academic All-Big 12 First Team on Dec. 20.
- Loves coffee. Like seriously. She loves it.
- Two-time state champion at Ridgefield HS in Washington.
- Named first-team all-league and all-state during high school career.

• Father, Dan, played college basketball at Illinois. Mother, Rachel, was a collegiate fencer at Notre Dame. Both now work in law enforcement.

- Has two uncles who were collegiate swimmers and an aunt who played professional basketball.
- Majoring in health sciences.

2023 МАТСН-ВУ-МАТСН

| 2023 WATC | SP | K | E | TA | PCT. | AST | SA | SE | RE | DIG | BS | BA | BE | TB | BHE |
|-------------------|----|----|---|----|-------|-----|----|----|----|-----|----|----|----|----|-----|
| vs. Wisconsin | 4 | 2 | 0 | 3 | .667 | 0 | 0 | 0 | 0 | 0 | 0 | 0 | 2 | 0 | 0 |
| @ Minnesota | 3 | 3 | 4 | 11 | 091 | 0 | 0 | 0 | 0 | 1 | 0 | 4 | 0 | 4 | 0 |
| Rice | 4 | 8 | 0 | 14 | .571 | 0 | 0 | 0 | 0 | 3 | 0 | 5 | 0 | 5 | 0 |
| @ SMU | 5 | 6 | 3 | 16 | .188 | 0 | 0 | 0 | 0 | 1 | 1 | 4 | 1 | 5 | 0 |
| @ Colorado State | 3 | 4 | 1 | 8 | .375 | 0 | 0 | 0 | 0 | 1 | 0 | 3 | 0 | 3 | 0 |
| vs. Bowling Green | 4 | 8 | 1 | 10 | .700 | 2 | 0 | 0 | 0 | 0 | 2 | 3 | 0 | 5 | 0 |
| vs. Pacific | 3 | 4 | 0 | 6 | .667 | 0 | 0 | 0 | 0 | 0 | 0 | 2 | 0 | 2 | 0 |
| Washington State | 4 | 7 | 4 | 15 | .200 | 0 | 0 | 0 | 0 | 2 | 2 | 2 | 1 | 4 | 0 |
| Ohio State | 5 | 9 | 1 | 18 | .444 | 1 | 0 | 0 | 0 | 2 | 0 | 4 | 0 | 4 | 0 |
| SFA | 3 | 10 | 0 | 10 | 1.000 | 0 | 0 | 0 | 0 | 2 | 0 | 3 | 1 | 3 | 0 |
| @ BYU | 3 | 3 | 0 | 7 | .429 | 0 | 0 | 0 | 0 | 1 | 0 | 3 | 0 | 3 | 0 |
| @ lowa State | 5 | 2 | 2 | 8 | .000 | 1 | 0 | 0 | 0 | 4 | 0 | 7 | 0 | 7 | 0 |
| @ lowa State | 3 | 4 | 1 | 6 | .500 | 0 | 0 | 0 | 0 | 0 | 0 | 3 | 0 | 3 | 0 |
| Kansas State | 3 | 3 | 3 | 12 | .000 | 0 | 0 | 0 | 0 | 0 | 0 | 0 | 0 | 0 | 0 |
| Kansas State | 4 | 5 | 1 | 10 | .400 | 0 | 0 | 0 | 0 | 0 | 0 | 1 | 0 | 1 | 0 |
| @ Cincinnati | 4 | 5 | 3 | 17 | .118 | 0 | 0 | 0 | 0 | 0 | 0 | 2 | 0 | 2 | 0 |
| @ Cincinnati | 4 | 3 | 4 | 10 | 100 | 0 | 0 | 0 | 0 | 1 | 0 | 4 | 1 | 4 | 0 |
| UCF | 4 | 9 | 3 | 16 | .375 | 0 | 0 | 0 | 0 | 0 | 0 | 0 | 1 | 0 | 0 |
| UCF | 3 | 6 | 0 | 11 | .545 | 0 | 0 | 0 | 0 | 0 | 0 | 7 | 1 | 7 | 0 |
| @ Texas | 5 | 2 | 3 | 11 | 091 | 0 | 0 | 0 | 0 | 0 | 1 | 3 | 1 | 3 | 0 |
| @ Texas | 2 | 2 | 1 | 4 | .250 | 0 | 0 | 0 | 1 | 1 | 0 | 3 | 0 | 3 | 0 |
| Oklahoma | 5 | 3 | 1 | 9 | .222 | 1 | 0 | 0 | 0 | 2 | 0 | 6 | 0 | 6 | 0 |
| @ Texas Tech | 3 | 3 | 2 | 8 | .125 | 0 | 0 | 0 | 0 | 0 | 0 | 2 | 0 | 2 | 0 |
| TCU | | | | | | | | | | | | | | | |
| тси | | | | | | | | | | | | | | | |

- @ Kansas
- West Virginia
- Houston

ANDREW, Alicia

| SEASON | TEAM | SM-MP | K | K/S | Ε | TA | PCT | Α | A/S | SA | SA/S | SE | DIG | D/S | RE | BS | BA | ТВ | B/S | BE | BHE | PTS | PTS/S |
|---------|--------|----------|-----|------|----|-----|------|---|------|----|------|----|-----|------|----|----|----|----|------|----|-----|-------|-------|
| 2022-23 | Baylor | 14-9 | 8 | 0.57 | 2 | 11 | .545 | 0 | 0.00 | 0 | 0.00 | 1 | 3 | 0.21 | 0 | 0 | 1 | 1 | 0.07 | 1 | 0 | 8.5 | 0.61 |
| 2023-24 | Baylor | 86-23 | 111 | 1.29 | 38 | 240 | .304 | 5 | 0.06 | 0 | 0.00 | 0 | 22 | 0.26 | 1 | 5 | 71 | 76 | 0.88 | 11 | 1 | 151.5 | 1.76 |
| тот | AL | 100 - 32 | 119 | 1.19 | 40 | 251 | .315 | 5 | 0.05 | 0 | 0.00 | 1 | 25 | 0.25 | 1 | 5 | 72 | 77 | 0.77 | 12 | 1 | 160.0 | 1.60 |



20 – MANUELA BIBINBE

MB • 6-3 • JR. • 1ST YEAR AT BU - TRANSFER **YAOUNDE, CAMEROON (MISSOURI STATE WEST** PLAINS)

SEASON HIGHS

| Kills: | 14 vs. Kansas State (10/6) |
|----------|----------------------------------|
| Attacks: | 26 vs. Kansas State (10/6) |
| Assists: | 2, 2x, last at Texas Tech (11/4) |
| Digs: | 7 vs. Wisconsin (8/25) |
| Blocks: | 7 vs. Rice (9/1) |
| Aces: | 2, 3x, last at Texas (10/26) |

CAREER HIGHS

| Kills: | 14 vs. Kansas State (10/6/23) |
|----------|-------------------------------------|
| Attacks: | 26 vs. Kansas State (10/6/23) |
| Assists: | 2, 2x, last at Texas Tech (11/4/23) |
| Digs: | 7 vs. Wisconsin (8/25/23) |
| Blocks: | 7 vs. Rice (9/1/23) |
| Aces: | 2, 3x, last at Texas (10/26/23) |

MISCELLANEOUS

| 000 | |
|--------|--|
| Season | Career |
| | |
| 6 | 6 |
| | |
| | |
| Season | Career |
| | |
| | |
| | |
| | |
| 6 | 6 |
| 13 | 13 |
| | |
| | |
| | Season 6 Season 6 13 |

BIBINBE NOTABLES

- Pronunciation: Bee-BIN-bay
- Nickname is "Manu" (mahn-ooh)

· Plays with a "childlike joy" according to coach McGuyre. McGuyre first learned of Manuela from one of his former players who is Cameroonian - met her at one of his camps in Houston where she was helping teach the children.

- Her first language is French.
- Played the full spring with the Bears, coming to Waco in January 2023.
- First Team JUCO All American for MSWP in 2021 and was Region 16 Player of the Year.
- Played club for Nkolbisson and Bafia Volleyball Evolution.
- Member of the Cameroonian National Team.
- Is one of six children. Daughter of Ngo Yana Elisabeth and Elie Bibinbe. Full name is Ruth Manuela Marie Bibinbe.

| 2023 MAT | CH-B | Y-MA | TCH | | | | | | | | | | | | |
|-------------------|------|------|-----|----|------|-----|----|----|----|-----|----|----|----|----|-----|
| OPPONENT | SP | K | E | TA | PCT. | AST | SA | SE | RE | DIG | BS | BA | BE | TB | BHE |
| vs. Wisconsin | 4 | 4 | 4 | 13 | .000 | 0 | 0 | 2 | 0 | 7 | 0 | 1 | 1 | 1 | 0 |
| @ Minnesota | 2 | 2 | 1 | 7 | .143 | 0 | 2 | 0 | 0 | 1 | 0 | 1 | 0 | 1 | 0 |
| Rice | 4 | 10 | 2 | 17 | .471 | 0 | 0 | 3 | 0 | 3 | 4 | 3 | 0 | 7 | 1 |
| @ SMU | 5 | 8 | 2 | 18 | .333 | 0 | 1 | 2 | 0 | 3 | 0 | 6 | 1 | 6 | 0 |
| @ Colorado State | 3 | 8 | 2 | 17 | .353 | 1 | 0 | 1 | 0 | 1 | 0 | 2 | 0 | 2 | 0 |
| vs. Bowling Green | 4 | 8 | 0 | 11 | .727 | 0 | 0 | 0 | 0 | 0 | 0 | 1 | 1 | 1 | 0 |
| vs. Pacific | 3 | 8 | 1 | 10 | .700 | 0 | 0 | 0 | 0 | 1 | 0 | 1 | 0 | 1 | 0 |
| Washington State | 4 | 11 | 0 | 22 | .500 | 0 | 0 | 2 | 0 | 4 | 1 | 3 | 2 | 4 | 0 |
| Ohio State | 5 | 12 | 1 | 17 | .647 | 2 | 0 | 3 | 0 | 6 | 1 | 4 | 2 | 5 | 0 |
| SFA | 3 | 5 | 1 | 10 | .400 | 0 | 0 | 0 | 0 | 0 | 2 | 3 | 1 | 5 | 0 |
| @ BYU | 3 | 6 | 3 | 10 | .300 | 0 | 0 | 0 | 0 | 3 | 0 | 1 | 0 | 1 | 0 |
| @ lowa State | 5 | 10 | 5 | 22 | .227 | 1 | 0 | 0 | 0 | 0 | 0 | 2 | 0 | 2 | 0 |
| @ lowa State | 3 | 8 | 5 | 18 | .167 | 1 | 1 | 2 | 0 | 0 | 1 | 0 | 1 | 1 | 0 |
| Kansas State | 5 | 6 | 1 | 10 | .500 | 1 | 1 | 1 | 0 | 4 | 0 | 3 | 0 | 3 | 0 |
| Kansas State | 4 | 14 | 2 | 26 | .462 | 0 | 1 | 1 | 0 | 4 | 0 | 4 | 1 | 4 | 0 |
| @ Cincinnati | 4 | 9 | 4 | 20 | .250 | 0 | 0 | 0 | 0 | 1 | 1 | 4 | 0 | 5 | 1 |
| @ Cincinnati | 4 | 12 | 1 | 18 | .611 | 0 | 2 | 1 | 0 | 1 | 2 | 4 | 0 | 6 | 0 |
| UCF | 4 | 7 | 4 | 19 | .158 | 1 | 0 | 2 | 0 | 0 | 1 | 1 | 0 | 2 | 0 |
| UCF | 3 | 5 | 2 | 10 | .300 | 0 | 0 | 0 | 0 | 2 | 0 | 5 | 0 | 5 | 0 |
| @ Texas | 5 | 9 | 2 | 22 | .318 | 0 | 2 | 2 | 0 | 6 | 0 | 4 | 1 | 4 | 0 |
| @ Texas | 3 | 8 | 2 | 19 | .316 | 0 | 1 | 1 | 0 | 1 | 0 | 5 | 0 | 5 | 0 |
| Oklahoma | 5 | 7 | 3 | 19 | .211 | 0 | 0 | 1 | 0 | 1 | 1 | 2 | 1 | 3 | 0 |
| @ Texas Tech | 3 | 7 | 2 | 13 | .385 | 2 | 0 | 3 | 0 | 3 | 0 | 2 | 0 | 2 | 0 |
| TCU | | | | | | | | | | | | | | | |
| TCU | | | | | | | | | | | | | | | |

@ Kansas

West Virginia Houston

BIBINBE, Manuela

| SEASON | TEAM | SM-MP | K | K/S | E | TA | PCT | Α | A/S | SA | SA/S | SE | DIG | D/S | RE | BS | BA | TB | B/S | BE | BHE | PTS | PTS/S |
|---------|--------|---------|-----|------|-----------|-----|------|---|------|----|------|----|-----|------|----|----|----|----|------|----|-----|-------|-------|
| 2023-24 | Baylor | 88-23 | 184 | 2.09 | 50 | 368 | .364 | 8 | 0.09 | 11 | 0.13 | 29 | 52 | 0.59 | 0 | 14 | 64 | 78 | 0.89 | 13 | 2 | 241.0 | 2.74 |
| тот | AL | 88 - 23 | 184 | 2.09 | 50 | 368 | .364 | 8 | 0.09 | 11 | 0.13 | 29 | 52 | 0.59 | 0 | 14 | 64 | 78 | 0.89 | 13 | 2 | 241.0 | 2.74 |



21 — ELISE MCGHEE OH • 6-4 • JR. • 3RD YEAR AT BU SAN ANTONIO, TEXAS (CLARK HS)

SEASON HIGHS

| Kills: | 21, 2x, last vs. Oklahoma (11/1) |
|----------|----------------------------------|
| Attacks: | 49 vs. Ohio State (9/15) |
| Assists: | 1, 3x, last at Texas Tech (11/4) |
| Digs: | 6 at Texas (10/26) |
| Blocks: | 4, 2x, last at SMU (9/6) |
| Aces: | 3, 3x, last at Texas Tech (11/4) |
| | |

CAREER HIGHS

| Kills: | 21, 2x, last vs. Oklahoma (11/1/23) |
|----------|-------------------------------------|
| Attacks: | 49 vs. Ohio State (9/15/23) |
| Assists: | 1, 7x, last at Texas Tech (11/4/23) |
| Digs: | 9 vs. McNeese (9/16/22) |
| Blocks: | 6 vs. lowa State (11/16/22) |
| Aces: | 3, 3x, last at Texas Tech (11/4/23) |

MISCELLANEOUS

| | Season | Career |
|---------------------|--------|--------|
| Double-Doubles: | | |
| Double-Digit Kills: | 15 | 29 |
| Double-Digit Digs: | | |
| Led the team in | Season | Career |
| Kills: | 13 | 20 |
| Attacks: | 10 | 15 |
| Assists: | | |
| Digs: | | |
| Aces: | 4 | 4 |
| Blocks: | 2 | 2 |
| Points: | 11 | 16 |
| ^includes ties | | |

E. MCGHEE NOTABLES

- Nickname is "The Unit" & "Elite McGhee"
- Earned Big 12 Offensive Player of the Week after her 32 kills in the series sweep of UCF (10/24).
- Solidified her position as an outside hitter in 2023 after being OH/OPP for two seasons.
- \bullet Member of the 2021 Big 12 All-Freshman Team.
- Has a Basset Hound named Stanley.

• Daughter of Steve and Christine McGhee. Brother, Luke, played basketball at Texas A&M. Younger sister to Kara McGhee, who played four years at BU and is now in her fifth year at Oregon.

- Uncle is Daniel Neil, former professional football player for the Denver Broncos.
- Majoring in health science.

2023 MATCH-BY-MATCH

| OPPONENT | SP | K | Ε | TA | PCT. | AST | SA | SE | RE | DIG | BS | BA | BE | TB | BHE |
|---------------------|----|----|---|----|------|-----|----|----|----|-----|----|----|----|----|-----|
| vs. Wisconsin | 4 | 11 | 8 | 31 | .097 | 0 | 2 | 4 | 0 | 3 | 0 | 1 | 0 | 1 | 0 |
| @ Minnesota | 3 | 6 | 4 | 23 | .087 | 0 | 1 | 3 | 0 | 2 | 0 | 1 | 0 | 1 | 0 |
| Rice | 4 | 13 | 9 | 39 | .103 | 0 | 1 | 4 | 0 | 3 | 1 | 3 | 0 | 4 | 0 |
| @ SMU | 5 | 21 | 7 | 45 | .311 | 0 | 0 | 3 | 0 | 2 | 0 | 4 | 0 | 4 | 0 |
| @ Colorado State | 3 | 7 | 4 | 23 | .130 | 0 | 1 | 4 | 0 | 5 | 0 | 0 | 0 | 0 | 0 |
| vs. Bowling Green | 3 | 5 | 6 | 17 | 059 | 0 | 0 | 0 | 0 | 2 | 1 | 1 | 0 | 2 | 0 |
| vs. Pacific | 2 | 9 | 1 | 13 | .615 | 0 | 0 | 0 | 0 | 2 | 0 | 0 | 0 | 0 | 0 |
| Washington State | 4 | 9 | 6 | 34 | .088 | 0 | 0 | 0 | 0 | 3 | 0 | 1 | 1 | 1 | 0 |
| Ohio State | 5 | 19 | 8 | 49 | .224 | 0 | 1 | 3 | 1 | 2 | 0 | 3 | 3 | 3 | 0 |
| SFA | 3 | 11 | 2 | 16 | .562 | 1 | 1 | 1 | 0 | 2 | 0 | 2 | 1 | 2 | 0 |
| @ BYU | 3 | 8 | 8 | 37 | .000 | 0 | 0 | 0 | 1 | 0 | 0 | 0 | 1 | 0 | 0 |
| @ lowa State | 5 | 18 | 5 | 47 | .277 | 1 | 0 | 0 | 0 | 1 | 0 | 2 | 0 | 2 | 0 |
| @ lowa State | 3 | 13 | 3 | 29 | .345 | 0 | 0 | 1 | 0 | 1 | 1 | 2 | 0 | 3 | 0 |
| Kansas State | 2 | 3 | 3 | 19 | .000 | 0 | 0 | 0 | 1 | 3 | 0 | 0 | 0 | 0 | 0 |
| Kansas State | 4 | 15 | 5 | 36 | .278 | 0 | 3 | 2 | 0 | 5 | 0 | 0 | 0 | 0 | 0 |
| @ Cincinnati | 4 | 16 | 7 | 40 | .225 | 0 | 1 | 5 | 0 | 4 | 0 | 0 | 1 | 0 | 0 |
| @ Cincinnati | 4 | 19 | 8 | 44 | .250 | 0 | 3 | 6 | 1 | 2 | 1 | 2 | 0 | 3 | 0 |
| UCF | 4 | 19 | 4 | 43 | .349 | 0 | 2 | 2 | 0 | 5 | 0 | 0 | 0 | 0 | 0 |
| UCF | 3 | 13 | 3 | 30 | .333 | 0 | 0 | 2 | 0 | 1 | 0 | 3 | 0 | 3 | 0 |
| @ Texas | 5 | 17 | 8 | 44 | .205 | 0 | 0 | 3 | 2 | 6 | 0 | 1 | 0 | 1 | 0 |
| @ Texas | 3 | 11 | 9 | 44 | .045 | 0 | 1 | 4 | 0 | 2 | 0 | 0 | 1 | 0 | 0 |
| Oklahoma | 5 | 21 | 4 | 35 | .486 | 0 | 2 | 2 | 0 | 3 | 1 | 1 | 0 | 2 | 1 |
| @ Texas Tech TCU | 3 | 8 | 2 | 26 | .231 | 1 | 3 | 3 | 0 | 0 | 1 | 1 | 0 | 2 | 0 |

TCU @ Kansas West Virginia Houston

MCGHEE, Elise

| SEASON | TEAM | SM-MP | K | K/S | E | TA | PCT | A | A/S | SA | SA/S | SE | DIG | D/S | RE | BS | BA | TB | B/S | BE | BHE | PTS | PTS/S |
|---------|--------|----------|------------|------|-----|------|------|---|------|----|------|----|-----|------|----|----|-----------|-----|------|----|-----|-------|-------|
| 2021-22 | Baylor | 28-12 | 26 | 0.93 | 15 | 87 | .126 | 1 | 0.04 | 0 | 0.00 | 0 | 7 | 0.25 | 0 | 3 | 11 | 14 | 0.50 | 2 | 0 | 34.5 | 1.23 |
| 2022-23 | Baylor | 106-31 | 274 | 2.58 | 120 | 702 | .219 | 3 | 0.03 | 0 | 0.00 | 10 | 66 | 0.62 | 2 | 5 | 50 | 55 | 0.52 | 2 | 1 | 304.0 | 2.87 |
| 2023-24 | Baylor | 84-23 | 292 | 3.48 | 124 | 764 | .220 | 3 | 0.04 | 22 | 0.26 | 52 | 59 | 0.70 | 6 | 6 | 28 | 34 | 0.40 | 8 | 1 | 334.0 | 3.98 |
| тот | AL | 218 - 66 | 592 | 2.72 | 259 | 1553 | .214 | 7 | 0.03 | 22 | 0.10 | 62 | 132 | 0.61 | 8 | 14 | 89 | 103 | 0.47 | 12 | 2 | 672.5 | 3.08 |



26 — TEHANI ULUFATU L/DS • 5-5 • FR. • 1ST YEAR AT BU SAN FRANCISCO, CALIF. (MARIN CATHOLIC HS)

SEASON HIGHS

| Kills: Attacks: | n/a n/a |
|--------------------|------------------------------|
| Assists: | 1, 4x, last at Texas (10/26) |
| Digs: | 11 at Texas (10/26) |
| Blocks: | n/a |
| Aces: | 2 at Cincinnati (10/12) |

CAREER HIGHS

| Kills: | n/a |
|----------|---------------------------------|
| Attacks: | n/a |
| Assists: | 1, 4x, last at Texas (10/26/23) |
| Digs: | 11 at Texas (10/26/23) |
| Blocks: | n/a |
| Aces: | 2 at Cincinnati (10/12/23) |

MISCELLANEOUS

^includes ties

| | Season | Career |
|-----------------------|--------|--------|
| Double-Doubles: | | |
| Double-Digit Digs: | 2 | 2 |
| Double-Digit Assists: | | |
| | | • |
| Led the team in | Season | Career |
| Kills: | | |
| | | |
| Attacks: | | |
| Attacks: Assists: | | |
| | | |
| Assists: | | |
| Assists: Digs: | | |

ULUFATU NOTABLES

- Pronunciation: Tay-ha-knee Oo-loo-fah-too
- Nickname is "T"
- Been a serving specialist for the Bears in her first season.
- Served up her first ace against Kansas State in the first match of the series (10/5).
- Made her varsity volleyball team as a freshman at Marin Catholic. Was captain as a senior.

• MCAL Champions, NCS Champions, NorCal Champions and were the runners-up of the State Championships in the open division under coach Jake Spain.

• Daughter of Vaega "Pete" and Sheila Ulufatu ... Mom is Filipino, dad is Samoan ... Has one sibling, Teiva ... Studying business.

| 2023 MAT | CH-BY | ∕-MA | TCH | | | | | | | | | | | | |
|-------------------|-------|------|-----|----|------|-----|----|----|----|-----|----|----|----|----|-----|
| OPPONENT | SP | К | E | TA | PCT. | AST | SA | SE | RE | DIG | BS | BA | BE | TB | BHE |
| vs. Wisconsin | | | | | | | | | | | | | | | |
| @ Minnesota | | | | | | | | | | | | | | | |
| Rice | | | | | | | | | | | | | | | |
| @ SMU | 1 | 0 | 0 | 0 | .000 | 0 | 0 | 1 | 0 | 0 | 0 | 0 | 0 | 0 | 0 |
| @ Colorado State | | | | | | | | | | | | | | | |
| vs. Bowling Green | | | | | | | | | | | | | | | |
| vs. Pacific | | | | | | | | | | | | | | | |
| Washington State | | | | | | | | | | | | | | | |
| Ohio State | | | | | | | | | | | | | | | |
| SFA | 1 | 0 | 0 | 0 | .000 | 0 | 0 | 0 | 0 | 0 | 0 | 0 | 0 | 0 | 0 |
| @ BYU | 1 | 0 | 0 | 0 | .000 | 0 | 0 | 0 | 0 | 0 | 0 | 0 | 0 | 0 | 0 |
| @ lowa State | | | | | | | | | | | | | | | |
| @ lowa State | 3 | 0 | 0 | 0 | .000 | 0 | 0 | 0 | 0 | 0 | 0 | 0 | 0 | 0 | 0 |
| Kansas State | 3 | 0 | 0 | 0 | .000 | 0 | 1 | 0 | 0 | 1 | 0 | 0 | 0 | 0 | 0 |
| Kansas State | | | | | | | | | | | | | | | |
| @ Cincinnati | 4 | 0 | 0 | 0 | .000 | 1 | 2 | 0 | 0 | 7 | 0 | 0 | 0 | 0 | 0 |
| @ Cincinnati | 4 | 0 | 0 | 0 | .000 | 0 | 1 | 3 | 0 | 10 | 0 | 0 | 0 | 0 | 0 |
| UCF | 4 | 0 | 0 | 0 | .000 | 1 | 0 | 1 | 0 | 8 | 0 | 0 | 0 | 0 | 0 |
| UCF | 3 | 0 | 0 | 0 | .000 | 1 | 0 | 1 | 0 | 5 | 0 | 0 | 0 | 0 | 0 |
| @ Texas | 5 | 0 | 0 | 0 | .000 | 1 | 0 | 0 | 1 | 11 | 0 | 0 | 0 | 0 | 0 |
| @ Texas | 3 | 0 | 0 | 0 | .000 | 0 | 0 | 2 | 0 | 3 | 0 | 0 | 0 | 0 | 0 |
| Oklahoma | 5 | 0 | 0 | 0 | .000 | 0 | 1 | 1 | 1 | 2 | 0 | 0 | 0 | 0 | 0 |
| @ Texas Tech | 3 | 0 | 0 | 0 | .000 | 0 | 1 | 1 | 0 | 5 | 0 | 0 | 0 | 0 | 0 |
| тси | | | | | | | | | | | | | | | |
| TOU | | | | | | | | | | | | | | | |

- TCU @ Kansas West Virginia
- Houston

| SEASON TEAM | SM-MP | κ | K/S | Ε | ТΑ | PCT | Α | A/S | SA | SA/S | SE | DIG | D/S | RE | BS | BA | ΤВ | B/S | BE | BHE | PTS | PTS/S |
|----------------|---------|---|------|---|----|------|---|------|----|------|----|-----|------|----|----|----|----|------|----|-----|-----|-------|
| 2023-24 Baylor | 40-13 | 0 | 0.00 | 0 | 0 | .000 | 4 | 0.10 | 6 | 0.15 | 10 | 52 | 1.30 | 2 | 0 | 0 | 0 | 0.00 | 0 | 0 | 6.0 | 0.15 |
| TOTAL | 40 - 13 | 0 | 0.00 | 0 | 0 | .000 | 4 | 0.10 | 6 | 0.15 | 10 | 52 | 1.30 | 2 | 0 | 0 | 0 | 0.00 | 0 | 0 | 6.0 | 0.15 |

ULUFATU, Tehani

MATCHES 24 & 25 - vs. TCU NEWCOMERS



HARLEY KRECK

S • 6-0 • FR. • 1ST YEAR AT BU EMORY, TEXAS (RAINS HS)

HIGH SCHOOL

The No. 19 recruit in the nation by PrepVolleyball.com ... Played at Rains HS under coach Kaley Jones ... Played club for Skyline Juniors Dallas under Ryan Mitchell ... She and her team were 2021 District Champions ... She was the East Texas Freshman of the Year, a member of the All-State Team, District Freshman of the Year and two-time District MVP ... Earned first place at the Willis Point Tournament then second place in another year, also placing third at the Wimberly Tournament ... Ranked No. 24 on PrepVolleyball.com's Top 150 Player Rankings for the Class of 2023 ... Named a Senior Ace Setter by PrepVolleyball.com ... Also lettered in track for Rains HS, running in five Gold Medal meets for the Wildcats as well as being an area qualifier ... Member of the National Honors Society, Student Council and FCA ... Was in the top-10 percent academically for Rains HS ... Ranked No. 33 in PrepVolleyball.com's Final 2023 Top 150 recruits.

PERSONAL

Daughter of Sarah Sivertson Kreck and Neil Kreck ... Has three younger siblings · Everett, Sadie and Tristan ... Mother (Sarah Sivertson Kreck), aunt (Cory Sivertson Williams) and cousin (Callie Williams) played volleyball at Baylor and uncle Jason Williams was an assistant head coach, while aunt (Krista Sivertson Sheldon) also played and coached collegiate volleyball ... Uncle Jason Williams is now head volleyball coach at TCU ... Wears the same number as her mom, aunt and cousin before her did at BU ... Studying kinesiology.



12

JOYA SCREEN MB/OPP • 6-3 • FR. • 1ST YEAR AT BU DACULA, GA. (NORTH GWINNETT HS)

2023 (FRESHMAN)

Entering her first season with the Bears ... Joined the team in spring of '23 but did not play ... Transitioned from being an OH in HS to being an MB/OPP ...

HIGH SCHOOL

Was an outside hitter ... Played club for Rio Volleyball under coach Claudio ... In 2019, she was AVCA All-Region Second Team and her high school squad made the Sweet 16 ... In the 2020 season, she was AVCA All-Region Second Team and her high school team made the final four while being county and region champions ... In 2021, she and her North Gwinnett team went to the elite eight and were region champions ... A 2022 AVCA High School All-Region selection as well as AVCA High School First Team All-America selection, while her HS squad were region champions and advanced to the final four; she was named Gwinnett County Super 6 as well as Region Player of the Year.

PERSONAL

Daughter of Reginald and Lashunda Screen ... Has three older siblings - Jessica, Jordan and Jada ... Related to Ralph Garr, former professional baseball player, scout, coach and National League All-Star ... Enjoys photography and modeling in her free time.

MISCELLANEOUS

2 players with 20+ kills in a match – McGuyre Era

9/6/23 – at SMU – 5 sets – Kyndal Stowers 29, Elise McGhee 21 10/2/21 – vs. Texas Tech – 4 sets– Avery Skinner 22, Yossiana Pressley 20 10/16/20 – at Texas Tech – 5 sets – Yossiana Pressley 27, Lauren Harrison 21 10/13/18 – at West Virginia – Yossiana Pressley 21, Shelly Stafford 20 9/14/18 – at UTSA – Aniah Philo 20, Yossia Pressley 20 10/21/15 – at TCU – Andie Malloy 21, Katie Staiger 20

2023 Volleyball Teams Without a Senior on the Roster (excluding grad students)

Baylor (Big 12) Canisius (MAAC) Cal Poly (Big West) Syracuse (ACC)

2023 Overall Statistics



2023-24 Baylor Women's Volleyball Combined Team Statistics All games

MATCH 24 & 25 - vs. TCU

Page 1/1 as of Nov 04, 2023

| Game | Records |
|------|---------|
|------|---------|

Opponents

| | Overall | | | | C | onferen | ce | | | | Hon | ne | | Away | | | | | Neut | tral | | |
|-----|--------------------|----|------|-------|-------|--|------|------|-------|-----|-------|------|----|------|-------|----|-----|---------|-------|------|-----|---------|
| | 14 - 9 | | | | | 8 - 5 | | | | | 7 - | 2 | | | 5 - | 6 | | | | 2 - | 1 | |
| Геа | m Box Score | re | | | | | | | | | | | | | | | | | | | | |
| | | | | Α | ttack | ۲. ۲. ۲. ۲. ۲. ۲. ۲. ۲. ۲. ۲. ۲. ۲. ۲. ۲ | | S | et | | Serve | 3 | | D | ig | | B | Blockin | g | | | |
| ## | Player | SP | K | K/S | Ε | TA | РСТ | A | A/S | SA | SE | SA/S | RE | DIG | DIG/S | BS | BA | TOT/S | BLK/S | BE | BHE | PTS |
| 2 | Briseno, Lauren | 89 | 2 | 0.02 | 1 | 16 | .063 | 80 | 0.90 | 16 | 31 | 0.18 | 21 | 289 | 3.25 | 0 | 0 | 0 | 0.00 | 0 | 2 | 18.0 |
| 3 | Carlson, Averi | 89 | 24 | 0.27 | 8 | 66 | .242 | 922 | 10.36 | 30 | 6 | 0.34 | 0 | 188 | 2.11 | 1 | 24 | 25 | 0.28 | 3 | 5 | 67.0 |
| 4 | Sczech, Allie | 89 | 184 | 2.07 | 80 | 540 | .193 | 9 | 0.10 | 6 | 17 | 0.07 | 0 | 63 | 0.71 | 1 | 68 | 69 | 0.78 | 8 | 0 | 225.0 |
| 5 | Stowers, Kyndal | 55 | 211 | 3.84 | 97 | 547 | .208 | 7 | 0.13 | 14 | 22 | 0.25 | 14 | 122 | 2.22 | 8 | 13 | 21 | 0.38 | 0 | 0 | 239.5 |
| 6 | Lynch, Faith | 13 | 0 | 0.00 | 0 | 0 | .000 | 0 | 0.00 | 3 | 3 | 0.23 | 0 | 1 | 0.08 | 0 | 0 | 0 | 0.00 | 0 | 0 | 3.0 |
| 7 | Davis, Victoria | 10 | 3 | 0.30 | 2 | 11 | .091 | 0 | 0.00 | 0 | 2 | 0.00 | 0 | 2 | 0.20 | 1 | 5 | 6 | 0.60 | 2 | 0 | 6.5 |
| 8 | Denney, Brianna | 4 | 0 | 0.00 | 0 | 0 | .000 | 2 | 0.50 | 0 | 1 | 0.00 | 0 | 0 | 0.00 | 0 | 0 | 0 | 0.00 | 0 | 1 | 0.0 |
| 9 | Haggard, Ava Grace | 6 | 2 | 0.33 | 0 | 4 | .500 | 1 | 0.17 | 0 | 0 | 0.00 | 0 | 0 | 0.00 | 0 | 0 | 0 | 0.00 | 0 | 0 | 2.0 |
| 10 | Keene, Sophia | 89 | 0 | 0.00 | 1 | 10 | 100 | 7 | 0.08 | 1 | 3 | 0.01 | 16 | 109 | 1.22 | 0 | 0 | 0 | 0.00 | 0 | 0 | 1.0 |
| 11 | Murphy, Kendal | 11 | 6 | 0.55 | 10 | 30 | 133 | 0 | 0.00 | 0 | 0 | 0.00 | 0 | 2 | 0.18 | 0 | 1 | 1 | 0.09 | 0 | 0 | 6.5 |
| 13 | Simpson, Riley | 49 | 141 | 2.88 | 56 | 374 | .227 | 2 | 0.04 | 4 | 8 | 0.08 | 4 | 23 | 0.47 | 5 | 10 | 15 | 0.31 | 3 | 0 | 155.0 |
| 15 | Dacosta, Alexis | 89 | 1 | 0.01 | 3 | 8 | 250 | 8 | 0.09 | 14 | 23 | 0.16 | 14 | 151 | 1.70 | 0 | 0 | 0 | 0.00 | 0 | 0 | 15.0 |
| 18 | Andrew, Alicia | 86 | 111 | 1.29 | 38 | 240 | .304 | 5 | 0.06 | 0 | 0 | 0.00 | 1 | 22 | 0.26 | 5 | 71 | 76 | 0.88 | 11 | 1 | 151.5 |
| 20 | Bibinbe, Manuela | 88 | 184 | 2.09 | 50 | 368 | .364 | 8 | 0.09 | 11 | 29 | 0.13 | 0 | 52 | 0.59 | 14 | 64 | 78 | 0.89 | 13 | 2 | 241.0 |
| 21 | McGhee, Elise | 84 | 292 | 3.48 | 124 | 764 | .220 | 3 | 0.04 | 22 | 52 | 0.26 | 6 | 59 | 0.70 | 6 | 28 | 34 | 0.40 | 8 | 1 | 334.0 |
| 26 | Ulufatu, Tehani | 40 | 0 | 0.00 | 0 | 0 | .000 | 4 | 0.10 | 6 | 10 | 0.15 | 2 | 52 | 1.30 | 0 | 0 | 0 | 0.00 | 0 | 0 | 6.0 |
| BA | YLOR | 89 | 1161 | 13.04 | 470 | 2978 | .232 | 1058 | 11.89 | 127 | 207 | 1.43 | 95 | 1135 | 12.75 | 41 | 284 | 183 | 2.06 | 48 | 12 | 1,471.0 |

89 1064 11.96 446 2839 .218 1004 11.28 95 180 1.07 127 1162 13.06 21 336 189 2.12 39 11 1,348.0

| Team statistics | | | Теа | am Results | | | | | |
|----------------------|--------|-------|-----|------------|------------------|---|-------|-------------------------------|------|
| | BAYLOR | OPP | | Date | Opponent | | Score | Score-by-set | Att. |
| ATTACK | | | | 08/25/2023 | vs Wisconsin | L | 1-3 | 20-25,14-25,25-20,17-25 | 2116 |
| Kills | 1161 | 1064 | | 08/26/2023 | at Minnesota | L | 0-3 | 20-25,21-25,11-25 | 4644 |
| Errors | 470 | 446 | | 09/01/2023 | Rice | W | 3-1 | 25-13,25-14,24-26,25-23 | 1613 |
| Total Attacks | 2978 | 2839 | | 09/06/2023 | at SMU | L | 2-3 | 25-21,23-25,21-25,25-23,10-15 | 1087 |
| Attack Pct | .232 | .218 | | 09/08/2023 | at Colorado St. | W | 3-0 | 25-18,25-20,26-24 | 3237 |
| Kills/Set | 13.04 | 11.96 | | 09/09/2023 | vs Bowling Green | W | 3-1 | 21-25,25-14,25-23,25-18 | 0 |
| SET | | | | 09/10/2023 | vs Pacific | W | 3-0 | 25-12,25-23,25-18 | 0 |
| Assists | 1058 | 1004 | | 09/13/2023 | Washington St. | L | 1-3 | 25-19,23-25,18-25,21-25 | 739 |
| Attempts | 2872 | 2806 | | 09/15/2023 | Ohio St. | W | 3-2 | 25-22,25-19,18-25,23-25,15-8 | 2004 |
| Assist Pct | .368 | .358 | | 09/19/2023 | SFA | W | 3-0 | 25-14,25-15,25-21 | 620 |
| Assists/Set | 11.89 | 11.28 | * | 09/23/2023 | at BYU | L | 0-3 | 17-25,17-25,15-25 | 3459 |
| SERVE | | | * | 09/30/2023 | at Iowa St. | L | 2-3 | 17-25,25-19,25-15,22-25,8-15 | 2325 |
| Aces | 127 | 95 | * | 10/01/2023 | at Iowa St. | W | 3-0 | 25-18,25-22,25-17 | 2077 |
| Errors | 207 | 180 | * | 10/05/2023 | Kansas St. | L | 2-3 | 18-25,14-25,25-22,25-21,13-15 | 804 |
| Attempts | 1936 | 1870 | * | 10/06/2023 | Kansas St. | W | 3-1 | 29-27,25-20,16-25,25-17 | 1107 |
| Serve Pct | .893 | .904 | * | 10/12/2023 | at Cincinnati | W | 3-1 | 25-17,25-19,19-25,25-21 | 850 |
| Aces/Set | 1.43 | 1.07 | * | 10/13/2023 | at Cincinnati | W | 3-1 | 19-25,25-15,25-18,25-21 | 1040 |
| SERVE RECEPTIONS | | | * | 10/21/2023 | UCF | W | 3-1 | 20-25,28-26,25-19,25-16 | 742 |
| Errors | 95 | 127 | * | 10/22/2023 | UCF | W | 3-0 | 25-18,25-17,25-17 | 613 |
| Errors/Set | 1.07 | 1.43 | * | 10/26/2023 | at Texas | L | 2-3 | 25-21,29-27,11-25,11-25,10-15 | 4590 |
| Attempts | 1690 | 1729 | * | 10/27/2023 | at Texas | L | 0-3 | 25-27,19-25,15-25 | 4276 |
| Reception Pct | .944 | .999 | * | 11/01/2023 | Oklahoma | W | 3-2 | 25-14,25-19,20-25,23-25,15-12 | 641 |
| DEFENSE | | | * | 11/04/2023 | at Texas Tech | W | 3-0 | 25-22,25-19,25-14 | 1146 |
| Digs | 1135 | 1162 | | | | | | · · · · | |
| Digs/Set | 12.75 | 13.06 | | | | | | | |
| BLOCKING | | | | | | | | | |
| Block solo | 41 | 21 | | | | | | | |
| Block Assist | 284 | 336 | | | | | | | |
| Total Blocks | 183 | 189 | | | | | | | |
| Blocks/Set | 2.06 | 2.12 | | | | | | | |
| Block Errors | 48 | 39 | | | | | | | |
| Ball handling errors | 12 | 11 | | | | | | | |
| | | | | | | | | | |

28731

11/2612

8883

9/987

3/705

0 0

Neutral Site #/Avg

Current win streak

Home win streak

ATTENDANCE

Total Dates/Avg Per Date

Overall Team Statistics All games

as of Nov 04, 2023

Game Records

| Guille Meterias | | | | |
|-----------------|------------|-------|-------|---------|
| Overall | Conference | Home | Away | Neutral |
| 14 - 9 | 8 - 5 | 7 - 2 | 5 - 6 | 2 - 1 |
| Team statistics | | | | |
| | | | BAYLO | R OPP |
| ATTACK | | | | |

| | BAYLOR | OPI |
|-----------------------------------|--------|---------|
| ATTACK | | |
| Kills | 1161 | 1064 |
| Errors | 470 | 440 |
| Total Attacks | 2978 | 2839 |
| Attack Pct | .232 | .218 |
| Kills/Set | 13.04 | 11.9 |
| SET | | |
| Assists | 1058 | 1004 |
| Attempts | 2872 | 2800 |
| Assist Pct | .368 | .358 |
| Assists/Set | 11.89 | 11.28 |
| SERVE | | |
| Aces | 127 | 95 |
| Errors | 207 | 180 |
| Attempts | 1936 | 1870 |
| Serve Pct | .893 | .904 |
| Aces/Set | 1.43 | 1.07 |
| SERVE RECEPTIONS | | |
| Errors | 95 | 127 |
| Errors/Set | 1.07 | 1.43 |
| Attempts | 1690 | 1729 |
| Reception Pct | .944 | .999 |
| DEFENSE | | |
| Digs | 1135 | 1162 |
| Digs/Set | 12.75 | 13.06 |
| BLOCKING | | |
| Block solo | 41 | 21 |
| Block Assist | 284 | 336 |
| Total Blocks | 183 | 189 |
| Blocks/Set | 2.06 | 2.12 |
| Block Errors | 48 | 39 |
| Ball handling errors | 12 | 11 |
| ATTENDANCE | | |
| Total | 8883 | 28731 |
| Dates/Avg Per Date | 9/987 | 11/2612 |
| Neutral Site #/Avg | 3/705 | |
| Current win streak | 2 | |
| Home win streak | 4 | |
| Match wins by #sets Points by set | | |

| Match wills | SNY | <i>π</i> эс | | | | | romes by | Chills by Sec | | | | | | | |
|-------------|-----|-------------|-----|-----|-----|-------|-----------|---------------|-----|-----|-----|-----|-------|--|--|
| Team | 1st | 2nd | 3rd | 4th | 5th | TOTAL | Team | 1st | 2nd | 3rd | 4th | 5th | TOTAL | | |
| Baylor | 0 | 0 | 6 | 6 | 2 | 14 | Baylor | 531 | 538 | 489 | 317 | 71 | 1946 | | |
| Opponents | 0 | 0 | 3 | 2 | 4 | 9 | Opponents | 483 | 483 | 504 | 310 | 80 | 1860 | | |





Overall/Conference Statistics All games

MATCH 24 & 25 - vs. TCU

as of Nov 04, 2023

Game Records .

| ame Records | | | | _ | | | | | | | | | | | | | | | | |
|--|-------------------|----------------------|-------------|-------------------------|-------------------------|----------------------|-------------|-----------------------|-------------|-----------------------------------|-------------|-------------------|-------------|----------------------|--------------|--------------|------|-----------------------|-----------------------|-----------------------|
| Overall 14 - 9 | | | | | ference 8 - 5 | | | | | Home 7 - 2 | | | | \way 5 - 6 | | | | | eutral 2 - 1 | |
| 14 - 9 | | <u> </u> | | | 0-0 | | | | | 7-2 | | | | 5-0 | | | | | 2 - 1 | |
| Overall | | | | | | | | | | | Con | feren | ce | | | | | | | |
| | | | | Atta | ick | | | Se | et | | | | | Att | ack | | | S | et | |
| ## Player | SF | , | к к | :/S | E | TA PO | ст | Α | A/S | PTS/S | SP | K | K/S | 5 | Е | TA I | νст | A | A/S | PTS/S |
| 21 McGhee, Elise | 84 | 292 | 2 3.4 | 48 12 | 24 7 | 64 .22 | 20 | 3 | 0.04 | 3.98 | 48 | 181 | 3.77 | ' 6 | 59 | 474 .2 | 236 | 2 | 0.04 | 4.29 |
| 5 Stowers, Kyndal | 55 | 21 | 1 3.8 | 34 9 | 97 5 | 47 .20 | 8 | 7 | 0.13 | 4.35 | 17 | 53 | 3.12 | 2 | 28 | 154 .1 | L62 | 1 | 0.06 | 3.59 |
| 4 Sczech, Allie | 89 | 184 | 4 2.0 | 07 8 | 30 5 | 40 .19 | 33 | 9 | 0.10 | 2.53 | 51 | 112 | 2.20 |) 4 | 12 | 313 .2 | 224 | 7 | 0.14 | 2.66 |
| 20 Bibinbe, Manuela | 88 | 184 | 4 2.0 |)9 5 | 50 3 | 68 .36 | 54 | 8 | 0.09 | 2.74 | 51 | 108 | 2.12 | | 36 | 226 .3 | 319 | 5 | 0.10 | 2.77 |
| 13 Simpson, Riley | 49 | 14 | 1 2.8 | 38 5 | 56 3 | 74 .22 | 27 | 2 | 0.04 | 3.16 | 41 | 125 | 3.05 | ; Z | 19 | 338 .2 | 225 | 1 | 0.02 | 3.37 |
| 18 Andrew, Alicia | 86 | 11 | 1 1.2 | 29 3 | 38 2 | 40 .30 |)4 | 5 | 0.06 | 1.76 | 48 | 50 | 1.04 | 1 2 | 24 | 129 .2 | 202 | 2 | 0.04 | 1.47 |
| 3 Carlson, Averi | 89 | 24 | 4 0.2 | 27 | 8 | 66 .24 | 12 | 922 | 10.36 | 0.75 | 51 | 9 | 0.18 | 3 | 7 | 37 .0 |)54 | 516 | 10.12 | 0.76 |
| 11 Murphy, Kendal | 11 | | 6 0.5 | 55 1 | L0 | 3013 | 33 | 0 | 0.00 | 0.59 | 9 | 4 | 0.44 | L . | 7 | 22 | 136 | 0 | 0.00 | 0.50 |
| 7 Davis, Victoria | 10 | | 3 0.3 | 30 | 2 | 11 .09 | 91 | 0 | 0.00 | 0.65 | 4 | 0 | 0.00 |) | 1 | 42 | 250 | 0 | 0.00 | 0.38 |
| 2 Briseno, Lauren | 89 | 1 | 2 0.0 |)2 | 1 | 16 .06 | 53 | 80 | 0.90 | 0.20 | 51 | 0 | 0.00 |) | 0 | 4.0 | 000 | 42 | 0.82 | 0.22 |
| 9 Haggard, Ava Grad | ce 6 | | 2 0.3 | 33 | 0 | 4 .50 | 00 | 1 | 0.17 | 0.33 | 4 | 2 | 0.50 |) | 0 | 3.6 | 667 | 1 | 0.25 | 0.50 |
| 15 Dacosta, Alexis | 89 | 1 | 1 0.0 |)1 | 3 | 825 | 50 | 8 | 0.09 | 0.17 | 51 | 1 | 0.02 | | 0 | 3.3 | 333 | 5 | 0.10 | 0.20 |
| 8 Denney, Brianna | 4 | . 1 | 0.0 | 00 | 0 | 0.00 | 00 | 2 | 0.50 | 0.00 | 0 | - | - | | - | - | - | - | - | - |
| 10 Keene, Sophia | 89 | 1 | 0.0 | 00 | 1 | 1010 | | 7 | 0.08 | 0.01 | 51 | 0 | 0.00 |) | 1 | 8 | 125 | 6 | 0.12 | 0.02 |
| 6 Lynch, Faith | 13 | | 0.0 | | 0 | 0.00 | | 0 | 0.00 | 0.23 | 4 | 0 | 0.00 | | 0 | - | 000 | 0 | 0.00 | 0.25 |
| 26 Ulufatu, Tehani | 40 | | 0.0 | | 0 | 0 .00 | | 4 | 0.10 | 0.15 | 38 | 0 | 0.00 | - | 0 | | 000 | 4 | 0.11 | 0.16 |
| Total | 89 | 116 | 1 13.0 |)4 47 | /0 29 | 78.23 | 2 1 | L058 | 11.89 | 16.53 | 51 | 645 | 12.65 | 26 | 54 1 | 715.2 | 22 | 592 | 11.61 | 16.25 |
| Opponents | 89 | 1064 | 4 11.9 | 96 44 | 6 283 | 39 .21 | | | 11.28 | 15.15 | 51 | | 12.20 | 1 | 52 10 | 659.2 | | | | 15.41 |
| | | Serve | <u> </u> | <u> </u> | Di | ia . | | BI | ocking | | | Serve | <u> </u> | | | Dig | | B | locking | |
| Player | SA | SA/S | SE | RE | DIG | DIG/S | BS | | ΤΟΤΑΙ | B/S | SA | | | RE | DIG | | 5 BS | | | |
| McGhee, Elise | 22 | 0.26 | 52 | 6 | 59 | 0.70 | 6 | | 34 | | 15 | 0.31 | 30 | 5 | 33 | 0.69 | | | | |
| Stowers, Kyndal | 14 | 0.25 | 22 | 14 | 122 | 2.22 | 8 | - | 21 | | 3 | 0.18 | 11 | 5 | 41 | 2.41 | | - | - | |
| Sczech, Allie | 6 | 0.07 | 17 | 0 | 63 | 0.71 | 1 | - | 69 | | 0 | 0.00 | 4 | 0 | 29 | 0.57 | | 1 | - | |
| Bibinbe, Manuela | 11 | 0.13 | 29 | 0 | 52 | 0.59 | 14 | | 78 | | 8 | 0.16 | 16 | 0 | 26 | 0.51 | | - | | |
| Simpson, Riley | 4 | 0.08 | 8 | 4 | 23 | 0.47 | 5 | | 15 | 0.31 | 3 | 0.07 | 8 | 4 | 22 | 0.54 | | | | |
| Andrew, Alicia | 0 | 0.00 | 0 | 1 | 22 | 0.26 | 5 | | 76 | | 0 | 0.00 | 0 | 1 | 10 | 0.21 | | - | - | |
| Carlson, Averi | 30 | 0.34 | 6 | 0 | 188 | 2.11 | 1 | | 25 | 0.28 | 24 | 0.47 | 2 | 0 | 117 | 2.29 | | | | |
| Murphy, Kendal | 0 | 0.00 | 0 | 0 | 2 | 0.18 | 0 | | 1 | | 0 | 0.00 | 0 | 0 | 2 | 0.22 | | | | |
| Davis, Victoria | 0 | 0.00 | 2 | 0 | 2 | 0.20 | 1 | | 6 | | 0 | 0.00 | 0 | 0 | 1 | 0.25 | | | | |
| Briseno, Lauren | 16 | 0.18 | 31 | 21 | 289 | 3.25 | 0 | | 0 | | 11 | 0.22 | 20 | 7 | 172 | 3.37 | | - | | |
| E.i.Scho, Edulen | 0 | 0.00 | 0 | 0 | 0 | 0.00 | 0 | - | 0 | | 0 | 0.00 | 0 | 0 | 0 | 0.00 | | - | | |
| Haggard, Ava Grace | | | | | 0 | 0.00 | 1 0 | | - | | 9 | 0.18 | 14 | 6 | 79 | 1.55 | - | - | - | |
| Haggard, Ava Grace | - | 0.16 | 23 | 14 | 151 | 1 70 | 0 | 0 | 0 | : () ()() () | | | | | | | | | | . 0.00 |
| Dacosta, Alexis | 14 | 0.16 | 23 | 14 | 151 0 | 1.70 | 0 | | 0 | | - | - | | - | | 1.55 | | _ | | |
| Dacosta, Alexis Denney, Brianna | 14 0 | 0.00 | 1 | 0 | 0 | 0.00 | 0 | 0 | 0 | 0.00 | 0 | - | - | - | - | | | - | - | 0 0 0 |
| Dacosta, Alexis Denney, Brianna Keene, Sophia | 14 0 1 | 0.00 0.01 | 1 3 | 0 16 | 0 109 | 0.00 1.22 | 0 | 0 0 | 0 | 0.00 0.00 | 0 | - 0.02 | - 3 | - 9 | - 68 | 1.33 | 0 | - 0 | - 0 | |
| Dacosta, Alexis Denney, Brianna Keene, Sophia Lynch, Faith | 14 0 1 3 | 0.00 0.01 0.23 | 1 3 3 | 0 16 0 | 0 109 1 | 0.00 1.22 0.08 | 0 0 0 | 0 0 0 | 0 0 0 | 0.00 0.00 0.00 | 0 1 1 | - 0.02 0.25 | - 3 1 | - 9 0 | - 68 0 | 1.33 0.00 | 0 | - 0 0 | - 0 0 | 0.00 |
| Dacosta, Alexis Denney, Brianna Keene, Sophia Lynch, Faith Ulufatu, Tehani | 14 0 1 | 0.00 0.01 | 1 3 | 0 16 0 2 | 0 109 | 0.00 1.22 | 0 | 0 0 0 | 0 | 0.00 0.00 0.00 | 0 | - 0.02 | - 3 | - 9 0 2 | - 68 | 1.33 | 0 | - 0 0 | - 0 0 | 0.00 |
| Dacosta, Alexis Denney, Brianna Keene, Sophia Lynch, Faith Ulufatu, Tehani TEAM | 14 0 1 3 | 0.00 0.01 0.23 | 1 3 3 | 0 16 0 2 17 | 0 109 1 | 0.00 1.22 0.08 | 0 0 0 | 0 0 0 0 - | 0 0 0 | 0.00 0.00 0.00 0.00 - | 0 1 1 | - 0.02 0.25 | - 3 1 | - 9 0 | - 68 0 | 1.33 0.00 | | - 0 0 0 - | - 0 0 0 - |) 0.00) 0.00 - |

MATCHES 24 & 25 - vs. TCU 2023 Category Leaders



Category Leaders All games

as of Nov 04, 2023

Attack (by PCT)

| # | Player | S | K | K/S | E | TA | РСТ |
|----|--------------------|----|-----|------|-----|-----|------|
| 9 | Haggard, Ava Grace | 6 | 2 | 0.33 | 0 | 4 | .500 |
| 20 | Bibinbe, Manuela | 88 | 184 | 2.09 | 50 | 368 | .364 |
| 18 | Andrew, Alicia | 86 | 111 | 1.29 | 38 | 240 | .304 |
| 3 | Carlson, Averi | 89 | 24 | 0.27 | 8 | 66 | .242 |
| 13 | Simpson, Riley | 49 | 141 | 2.88 | 56 | 374 | .227 |
| 21 | McGhee, Elise | 84 | 292 | 3.48 | 124 | 764 | .220 |
| 5 | Stowers, Kyndal | 55 | 211 | 3.84 | 97 | 547 | .208 |
| 4 | Sczech, Allie | 89 | 184 | 2.07 | 80 | 540 | .193 |
| 7 | Davis, Victoria | 10 | 3 | 0.30 | 2 | 11 | .091 |
| 2 | Briseno, Lauren | 89 | 2 | 0.02 | 1 | 16 | .063 |
| 10 | Keene, Sophia | 89 | 0 | 0.00 | 1 | 10 | 100 |
| 11 | Murphy, Kendal | 11 | 6 | 0.55 | 10 | 30 | 133 |
| 15 | Dacosta, Alexis | 89 | 1 | 0.01 | 3 | 8 | 250 |
| 6 | Lynch, Faith | 13 | 0 | 0.00 | 0 | 0 | .000 |
| 8 | Denney, Brianna | 4 | 0 | 0.00 | 0 | 0 | .000 |
| 26 | Ulufatu, Tehani | 40 | 0 | 0.00 | 0 | 0 | .000 |

Set (by A/S)

| # | Player | S | A | A/S | ТА | РСТ |
|----|--------------------|----|-----|-------|------|-------|
| 3 | Carlson, Averi | 89 | 922 | 10.36 | 2348 | .389 |
| 2 | Briseno, Lauren | 89 | 80 | 0.90 | 247 | .320 |
| 8 | Denney, Brianna | 4 | 2 | 0.50 | 12 | .167 |
| 9 | Haggard, Ava Grace | 6 | 1 | 0.17 | 1 | 1.000 |
| 5 | Stowers, Kyndal | 55 | 7 | 0.13 | 38 | .184 |
| 4 | Sczech, Allie | 89 | 9 | 0.10 | 43 | .209 |
| 26 | Ulufatu, Tehani | 40 | 4 | 0.10 | 13 | .308 |
| 20 | Bibinbe, Manuela | 88 | 8 | 0.09 | 26 | .308 |
| 15 | Dacosta, Alexis | 89 | 8 | 0.09 | 50 | .140 |
| 10 | Keene, Sophia | 89 | 7 | 0.08 | 32 | .219 |
| 18 | Andrew, Alicia | 86 | 5 | 0.06 | 31 | .161 |
| 13 | Simpson, Riley | 49 | 2 | 0.04 | 11 | .091 |
| 21 | McGhee, Elise | 84 | 3 | 0.04 | 19 | .158 |
| 11 | Murphy, Kendal | 11 | 0 | 0.00 | 0 | .000 |
| 7 | Davis, Victoria | 10 | 0 | 0.00 | 0 | .000 |
| 6 | Lynch, Faith | 13 | 0 | 0.00 | 1 | .000 |

Kill (by K) # Player S κ K/S 21 McGhee, Elise 84 292 3.48 55 211 5 Stowers, Kyndal 3.84 20 Bibinbe, Manuela 88 184 2.09 4 Sczech, Allie 89 184 2.07 13 Simpson, Riley 49 141 2.88 18 Andrew, Alicia 86 111 1.29 89 Carlson, Averi 3 24 0.27 11 Murphy, Kendal 11 6 0.55 7 Davis, Victoria 10 3 0.30 9 6 2 0.33 Haggard, Ava Grace 89 2 Briseno, Lauren 2 0.02 89 15 Dacosta, Alexis 1 0.01 10 Keene, Sophia 89 0.00 0 6 13 0 0.00 Lynch, Faith 8 Denney, Brianna 4 0 0.00 40 26 Ulufatu, Tehani 0 0.00

Serve (by SA/S)

| # | Player | S | SA | SE | SA/S | TA | РСТ |
|----|--------------------|----|----|----|------|-----|-------|
| 3 | Carlson, Averi | 89 | 30 | 6 | 0.34 | 334 | .982 |
| 21 | McGhee, Elise | 84 | 22 | 52 | 0.26 | 191 | .728 |
| 5 | Stowers, Kyndal | 55 | 14 | 22 | 0.25 | 188 | .883 |
| 6 | Lynch, Faith | 13 | 3 | 3 | 0.23 | 22 | .864 |
| 2 | Briseno, Lauren | 89 | 16 | 31 | 0.18 | 354 | .912 |
| 15 | Dacosta, Alexis | 89 | 14 | 23 | 0.16 | 180 | .872 |
| 26 | Ulufatu, Tehani | 40 | 6 | 10 | 0.15 | 129 | .922 |
| 20 | Bibinbe, Manuela | 88 | 11 | 29 | 0.13 | 267 | .891 |
| 13 | Simpson, Riley | 49 | 4 | 8 | 0.08 | 56 | .857 |
| 4 | Sczech, Allie | 89 | 6 | 17 | 0.07 | 182 | .907 |
| 10 | Keene, Sophia | 89 | 1 | 3 | 0.01 | 21 | .857 |
| 8 | Denney, Brianna | 4 | 0 | 1 | 0.00 | 4 | .750 |
| 9 | Haggard, Ava Grace | 6 | 0 | 0 | 0.00 | 0 | .000 |
| 18 | Andrew, Alicia | 86 | 0 | 0 | 0.00 | 1 | 1.000 |
| 11 | Murphy, Kendal | 11 | 0 | 0 | 0.00 | 3 | 1.000 |
| 7 | Davis, Victoria | 10 | 0 | 2 | 0.00 | 4 | .500 |

2023 Category Leaders



Category Leaders All games

as of Nov 04, 2023

MATCH 24 & 25 - vs. TCU

Block (by BLK/S)

| # | Player | S | BS | BA | TOTAL | BLK/S |
|----|--------------------|----|----|----|-------|-------|
| 20 | Bibinbe, Manuela | 88 | 14 | 64 | 78.0 | 0.89 |
| 18 | Andrew, Alicia | 86 | 5 | 71 | 76.0 | 0.88 |
| 4 | Sczech, Allie | 89 | 1 | 68 | 69.0 | 0.78 |
| 7 | Davis, Victoria | 10 | 1 | 5 | 6.0 | 0.60 |
| 21 | McGhee, Elise | 84 | 6 | 28 | 34.0 | 0.40 |
| 5 | Stowers, Kyndal | 55 | 8 | 13 | 21.0 | 0.38 |
| 13 | Simpson, Riley | 49 | 5 | 10 | 15.0 | 0.31 |
| 3 | Carlson, Averi | 89 | 1 | 24 | 25.0 | 0.28 |
| 11 | Murphy, Kendal | 11 | 0 | 1 | 1.0 | 0.09 |
| 6 | Lynch, Faith | 13 | 0 | 0 | 0.0 | 0.00 |
| 2 | Briseno, Lauren | 89 | 0 | 0 | 0.0 | 0.00 |
| 15 | Dacosta, Alexis | 89 | 0 | 0 | 0.0 | 0.00 |
| 26 | Ulufatu, Tehani | 40 | 0 | 0 | 0.0 | 0.00 |
| 10 | Keene, Sophia | 89 | 0 | 0 | 0.0 | 0.00 |
| 8 | Denney, Brianna | 4 | 0 | 0 | 0.0 | 0.00 |
| 9 | Haggard, Ava Grace | 6 | 0 | 0 | 0.0 | 0.00 |

Points (by POINTS/S)

| # | Player | S | POINTS | POINTS/S |
|----|--------------------|----|--------|----------|
| 5 | Stowers, Kyndal | 55 | 239.5 | 4.35 |
| 21 | McGhee, Elise | 84 | 334.0 | 3.98 |
| 13 | Simpson, Riley | 49 | 155.0 | 3.16 |
| 20 | Bibinbe, Manuela | 88 | 241.0 | 2.74 |
| 4 | Sczech, Allie | 89 | 225.0 | 2.53 |
| 18 | Andrew, Alicia | 86 | 151.5 | 1.76 |
| 3 | Carlson, Averi | 89 | 67.0 | 0.75 |
| 7 | Davis, Victoria | 10 | 6.5 | 0.65 |
| 11 | Murphy, Kendal | 11 | 6.5 | 0.59 |
| 9 | Haggard, Ava Grace | 6 | 2.0 | 0.33 |
| 6 | Lynch, Faith | 13 | 3.0 | 0.23 |
| 2 | Briseno, Lauren | 89 | 18.0 | 0.20 |
| 15 | Dacosta, Alexis | 89 | 15.0 | 0.17 |
| 26 | Ulufatu, Tehani | 40 | 6.0 | 0.15 |
| 10 | Keene, Sophia | 89 | 1.0 | 0.01 |
| 8 | Denney, Brianna | 4 | 0.0 | 0.00 |

Defense (by DIG/S)

| # | Player | S | DIG | DIG/S | BHE |
|----|--------------------|----|-----|-------|-----|
| | - | - | | - | |
| 2 | Briseno, Lauren | 89 | 289 | 3.25 | 2 |
| 5 | Stowers, Kyndal | 55 | 122 | 2.22 | 0 |
| 3 | Carlson, Averi | 89 | 188 | 2.11 | 5 |
| 15 | Dacosta, Alexis | 89 | 151 | 1.70 | 0 |
| 26 | Ulufatu, Tehani | 40 | 52 | 1.30 | 0 |
| 10 | Keene, Sophia | 89 | 109 | 1.22 | 0 |
| 4 | Sczech, Allie | 89 | 63 | 0.71 | 0 |
| 21 | McGhee, Elise | 84 | 59 | 0.70 | 1 |
| 20 | Bibinbe, Manuela | 88 | 52 | 0.59 | 2 |
| 13 | Simpson, Riley | 49 | 23 | 0.47 | 0 |
| 18 | Andrew, Alicia | 86 | 22 | 0.26 | 1 |
| 7 | Davis, Victoria | 10 | 2 | 0.20 | 0 |
| 11 | Murphy, Kendal | 11 | 2 | 0.18 | 0 |
| 6 | Lynch, Faith | 13 | 1 | 0.08 | 0 |
| 8 | Denney, Brianna | 4 | 0 | 0.00 | 1 |
| 9 | Haggard, Ava Grace | 6 | 0 | 0.00 | 0 |

Receptions (by PCT)

| # | Player | S | RE | RE/S | TA | РСТ |
|----|--------------------|----|----|------|-----|-------|
| 20 | Bibinbe, Manuela | 88 | 0 | 0.00 | 15 | 1.000 |
| 3 | Carlson, Averi | 89 | 0 | 0.00 | 7 | 1.000 |
| 11 | Murphy, Kendal | 11 | 0 | 0.00 | 8 | 1.000 |
| 26 | Ulufatu, Tehani | 40 | 2 | 0.05 | 88 | .977 |
| 15 | Dacosta, Alexis | 89 | 14 | 0.16 | 394 | .964 |
| 5 | Stowers, Kyndal | 55 | 14 | 0.25 | 360 | .961 |
| 10 | Keene, Sophia | 89 | 16 | 0.18 | 317 | .950 |
| 21 | McGhee, Elise | 84 | 6 | 0.07 | 99 | .939 |
| 2 | Briseno, Lauren | 89 | 21 | 0.24 | 334 | .937 |
| 13 | Simpson, Riley | 49 | 4 | 0.08 | 43 | .907 |
| 18 | Andrew, Alicia | 86 | 1 | 0.01 | 8 | .875 |
| 4 | Sczech, Allie | 89 | 0 | 0.00 | 0 | .000 |
| 7 | Davis, Victoria | 10 | 0 | 0.00 | 0 | .000 |
| 9 | Haggard, Ava Grace | 6 | 0 | 0.00 | 0 | .000 |
| 6 | Lynch, Faith | 13 | 0 | 0.00 | 0 | .000 |
| 8 | Denney, Brianna | 4 | 0 | 0.00 | 0 | .000 |
| ТМ | TEAM | - | 17 | 0.19 | - | - |

| | | | | Att | ack | | | Set | | | Se | erve | | | Recept | t | | | Blo | cking | g | | | |
|------------|------------------|----|------|-----|------|------|------|------|------|-----|-----|------|------|-----|--------|------|------|----|-----|-------|-------|-----|--------|-------|
| Date | Opponent | SP | K | E | TA | РСТ | A | TA | РСТ | SA | SE | TA | РСТ | RE | TA | РСТ | DIG | BS | BA | BE | TOTAL | BHE | POINTS | SCORE |
| 08/25/2023 | vs Wisconsin | 4 | 41 | 27 | 120 | .117 | 38 | 123 | .309 | 7 | 10 | 77 | .870 | 6 | 77 | .922 | 52 | 2 | 7 | 5 | 5.5 | 0 | 53.5 | 1-3 |
| 08/26/2023 | at Minnesota | 3 | 27 | 27 | 102 | .000 | 26 | 99 | .263 | 7 | 7 | 53 | .868 | 5 | 67 | .925 | 33 | 0 | 10 | 0 | 5.0 | 0 | 39.0 | 0-3 |
| 09/01/2023 | Rice | 4 | 52 | 27 | 154 | .162 | 39 | 136 | .287 | 6 | 13 | 98 | .867 | 2 | 69 | .971 | 75 | 7 | 16 | 2 | 15.0 | 1 | 73.0 | 3-1 |
| 09/06/2023 | at SMU | 5 | 71 | 28 | 181 | .238 | 68 | 173 | .393 | 2 | 18 | 105 | .829 | 4 | 100 | .960 | 64 | 2 | 20 | 3 | 12.0 | 0 | 85.0 | 2-3 |
| 09/08/2023 | at Colorado St. | 3 | 52 | 10 | 114 | .368 | 49 | 110 | .445 | 6 | 6 | 74 | .919 | 6 | 62 | .903 | 39 | 1 | 10 | 0 | 6.0 | 0 | 64.0 | 3-0 |
| 09/09/2023 | vs Bowling Green | 4 | 61 | 16 | 106 | .425 | 57 | 107 | .533 | 3 | 3 | 95 | .968 | 6 | 69 | .913 | 37 | 3 | 8 | 1 | 7.0 | 1 | 71.0 | 3-1 |
| 09/10/2023 | vs Pacific | 3 | 46 | 7 | 84 | .464 | 44 | 84 | .524 | 3 | 5 | 74 | .932 | 7 | 47 | .851 | 34 | 0 | 6 | 1 | 3.0 | 0 | 52.0 | 3-0 |
| 09/13/2023 | Washington St. | 4 | 60 | 32 | 167 | .168 | 53 | 162 | .327 | 2 | 9 | 88 | .898 | 2 | 88 | .977 | 62 | 3 | 10 | 4 | 8.0 | 0 | 70.0 | 1-3 |
| 09/15/2023 | Ohio St. | 5 | 63 | 24 | 157 | .248 | 55 | 154 | .357 | 5 | 12 | 105 | .886 | 6 | 91 | .934 | 57 | 3 | 16 | 6 | 11.0 | 0 | 79.0 | 3-2 |
| 09/19/2023 | SFA | 3 | 43 | 8 | 78 | .449 | 37 | 75 | .493 | 5 | 6 | 73 | .918 | 1 | 48 | .979 | 30 | 2 | 12 | 4 | 8.0 | 1 | 56.0 | 3-0 |
| 09/23/2023 | at BYU | 3 | 30 | 19 | 91 | .121 | 29 | 94 | .309 | 4 | 8 | 50 | .840 | 7 | 69 | .899 | 24 | 0 | 8 | 2 | 4.0 | 2 | 38.0 | 0-3 |
| 09/30/2023 | at lowa St. | 5 | 54 | 22 | 141 | .227 | 51 | 135 | .378 | 6 | 13 | 98 | .867 | 7 | 89 | .921 | 53 | 0 | 24 | 3 | 12.0 | 0 | 72.0 | 2-3 |
| 10/01/2023 | at lowa St. | 3 | 50 | 12 | 96 | .396 | 47 | 91 | .516 | 1 | 6 | 73 | .918 | 2 | 53 | .962 | 36 | 4 | 8 | 1 | 8.0 | 0 | 59.0 | 3-0 |
| 10/05/2023 | Kansas St. | 5 | 49 | 32 | 178 | .096 | 44 | 172 | .256 | 3 | 8 | 95 | .916 | 5 | 93 | .946 | 73 | 1 | 10 | 3 | 6.0 | 0 | 58.0 | 2-3 |
| 10/06/2023 | Kansas St. | 4 | 57 | 22 | 148 | .236 | 51 | 143 | .357 | 7 | 11 | 94 | .883 | 3 | 81 | .963 | 61 | 0 | 10 | 2 | 5.0 | 1 | 69.0 | 3-1 |
| 10/12/2023 | at Cincinnati | 4 | 59 | 22 | 144 | .257 | 51 | 135 | .378 | 8 | 9 | 93 | .903 | 3 | 80 | .963 | 43 | 2 | 12 | 1 | 8.0 | 1 | 75.0 | 3-1 |
| 10/13/2023 | at Cincinnati | 4 | 56 | 21 | 133 | .263 | 56 | 132 | .424 | 12 | 11 | 93 | .882 | 4 | 76 | .947 | 55 | 3 | 17 | 2 | 11.5 | 1 | 79.5 | 3-1 |
| 10/21/2023 | UCF | 4 | 64 | 21 | 146 | .295 | 57 | 133 | .429 | 6 | 10 | 97 | .897 | 3 | 78 | .962 | 57 | 2 | 2 | 1 | 3.0 | 0 | 73.0 | 3-1 |
| 10/22/2023 | UCF | 3 | 44 | 9 | 100 | .350 | 41 | 89 | .461 | 4 | 8 | 73 | .890 | 1 | 49 | .980 | 37 | 1 | 24 | 1 | 13.0 | 0 | 61.0 | 3-0 |
| 10/26/2023 | at Texas | 5 | 56 | 30 | 188 | .138 | 52 | 183 | .284 | 3 | 11 | 86 | .872 | 6 | 104 | .942 | 75 | 0 | 14 | 2 | 7.0 | 1 | 66.0 | 2-3 |
| 10/27/2023 | at Texas | 3 | 31 | 19 | 110 | .109 | 27 | 102 | .265 | 4 | 11 | 61 | .820 | 4 | 67 | .940 | 35 | 0 | 16 | 1 | 8.0 | 0 | 43.0 | 0-3 |
| 11/01/2023 | Oklahoma | 5 | 54 | 19 | 136 | .257 | 48 | 134 | .358 | 10 | 5 | 108 | .954 | 4 | 82 | .951 | 51 | 3 | 16 | 3 | 11.0 | 3 | 75.0 | 3-2 |
| 11/04/2023 | at Texas Tech | 3 | 41 | 16 | 104 | .240 | 38 | 106 | .358 | 13 | 7 | 73 | .904 | 1 | 51 | .980 | 52 | 2 | 8 | 0 | 6.0 | 0 | 60.0 | 3-0 |
| Totals | | 89 | 1161 | 470 | 2978 | .232 | 1058 | 2872 | .368 | 127 | 207 | 1936 | .893 | 95 | 1690 | .944 | 1135 | 41 | 284 | 48 | 183.0 | 12 | 1471.0 | |
| Opponents | | 89 | 1064 | 446 | 2839 | .218 | 1004 | 2806 | .358 | 95 | 180 | 1870 | .904 | 127 | 1729 | .927 | 1162 | 21 | 336 | 39 | 189.0 | 11 | 1348.0 | |

Team Averages

| Sets Played | Kills per set | Assists per set | Service aces per set | | Blocks per set | | Ball handling error per set | |
|-------------|------------------|--------------------|-------------------------|-------|-------------------|-------|--------------------------------|------|
| 89 | 13.04 | 11.89 | 1.43 | 12.75 | 2.06 | 16.53 | 0.13 | 1.07 |

2023 Opponent Match-by-Match

| | | | | Att | ack | | | Set | | | Se | erve | | | Recept | : | | | Blo | ckin | g | | | |
|--------------------|-----------------|----|------|-----|------|------|------|------|------|-----|-----|------|------|-----|--------|------|------|----|-----|------|-------|-----|--------|------|
| Date | Opponent | SP | K | E | TA | РСТ | A | TA | РСТ | SA | SE | TA | РСТ | RE | TA | РСТ | DIG | BS | BA | BE | TOTAL | BHE | POINTS | SCOR |
| 08/25/2023 | vsWisconsin | 4 | 52 | 10 | 122 | .344 | 48 | 117 | .410 | 6 | 17 | 94 | .819 | 7 | 67 | .896 | 44 | 1 | 14 | 0 | 8.0 | 1 | 66.0 | 1-3 |
| 08/26/2023 | at Minnesota | 3 | 36 | 11 | 85 | .294 | 34 | 90 | .378 | 5 | 7 | 74 | .905 | 7 | 46 | .848 | 45 | 2 | 20 | 2 | 12.0 | 0 | 53.0 | 0-3 |
| 09/01/2023 | Rice | 4 | 33 | 32 | 147 | .007 | 31 | 134 | .231 | 2 | 8 | 77 | .896 | 6 | 85 | .929 | 69 | 2 | 18 | 0 | 11.0 | 0 | 46.0 | 3-1 |
| 09/06/2023 | at SMU | 5 | 59 | 22 | 153 | .242 | 58 | 154 | .377 | 4 | 8 | 108 | .926 | 2 | 87 | .977 | 70 | 0 | 24 | 2 | 12.0 | 1 | 75.0 | 2-3 |
| 09/08/2023 | at Colorado St. | 3 | 39 | 16 | 99 | .232 | 36 | 102 | .353 | 6 | 2 | 64 | .969 | 6 | 68 | .912 | 44 | 0 | 8 | 2 | 4.0 | 0 | 49.0 | 3-0 |
| 09/09/2023 | vsBowling Green | 4 | 54 | 19 | 116 | .302 | 52 | 120 | .433 | 6 | 12 | 81 | .852 | 3 | 92 | .967 | 27 | 2 | 12 | 1 | 8.0 | 0 | 68.0 | 3-1 |
| 09/10/2023 | vsPacific | 3 | 34 | 16 | 89 | .202 | 34 | 100 | .340 | 7 | 7 | 54 | .870 | 3 | 69 | .957 | 28 | 0 | 4 | 2 | 2.0 | 0 | 43.0 | 3-0 |
| 09/13/2023 | Washington St. | 4 | 49 | 19 | 137 | .219 | 46 | 129 | .357 | 2 | 5 | 93 | .946 | 2 | 79 | .975 | 65 | 1 | 20 | 0 | 11.0 | 1 | 62.0 | 1-3 |
| 09/15/2023 | Ohio St. | 5 | 52 | 27 | 142 | .176 | 45 | 136 | .331 | 6 | 9 | 100 | .910 | 5 | 93 | .946 | 54 | 0 | 8 | 5 | 4.0 | 0 | 62.0 | 3-2 |
| 09/19/2023 | SFA | 3 | 34 | 22 | 90 | .133 | 32 | 90 | .356 | 1 | 4 | 52 | .923 | 5 | 67 | .925 | 26 | 0 | 6 | 0 | 3.0 | 0 | 38.0 | 3-0 |
| 09/23/2023 | at BYU | 3 | 39 | 10 | 75 | .387 | 34 | 74 | .459 | 7 | 5 | 74 | .932 | 4 | 42 | .905 | 34 | 0 | 21 | 4 | 10.5 | 0 | 56.5 | 0-3 |
| 09/30/2023 | at Iowa St. | 5 | 57 | 26 | 149 | .208 | 53 | 144 | .368 | 7 | 9 | 98 | .908 | 6 | 85 | .929 | 57 | 0 | 20 | 3 | 10.0 | 0 | 74.0 | 2-3 |
| 10/01/2023 | at Iowa St. | 3 | 37 | 18 | 96 | .198 | 34 | 93 | .366 | 2 | 6 | 59 | .898 | 1 | 67 | .985 | 26 | 0 | 5 | 5 | 2.5 | 0 | 41.5 | 3-0 |
| 10/05/2023 | Kansas St. | 5 | 62 | 26 | 168 | .214 | 60 | 165 | .364 | 5 | 15 | 108 | .861 | 3 | 87 | .966 | 81 | 1 | 22 | 1 | 12.0 | 1 | 79.0 | 2-3 |
| 10/06/2023 | Kansas St. | 4 | 52 | 20 | 143 | .224 | 50 | 138 | .362 | 3 | 9 | 90 | .900 | 7 | 83 | .916 | 62 | 1 | 20 | 5 | 11.0 | 1 | 66.0 | 3-1 |
| 10/12/2023 | at Cincinnati | 4 | 47 | 21 | 119 | .218 | 44 | 129 | .341 | 3 | 3 | 83 | .964 | 8 | 84 | .905 | 58 | 2 | 16 | 2 | 10.0 | 1 | 60.0 | 3-1 |
| 10/13/2023 | at Cincinnati | 4 | 41 | 20 | 136 | .154 | 39 | 136 | .287 | 4 | 4 | 80 | .950 | 12 | 82 | .854 | 46 | 3 | 12 | 0 | 9.0 | 2 | 54.0 | 3-1 |
| 10/21/2023 | UCF | 4 | 51 | 16 | 141 | .248 | 49 | 141 | .348 | 3 | 9 | 87 | .897 | 6 | 87 | .931 | 54 | 1 | 10 | 1 | 6.0 | 0 | 60.0 | 3-1 |
| 10/22/2023 | UCF | 3 | 34 | 20 | 101 | .139 | 32 | 97 | .330 | 1 | 5 | 54 | .907 | 4 | 65 | .938 | 37 | 1 | 10 | 2 | 6.0 | 1 | 41.0 | 3-0 |
| 10/26/2023 | at Texas | 5 | 65 | 17 | 174 | .276 | 63 | 166 | .380 | 6 | 9 | 113 | .920 | 3 | 75 | .960 | 80 | 1 | 26 | 1 | 14.0 | 0 | 85.0 | 2-3 |
| 10/27/2023 | at Texas | 3 | 43 | 15 | 102 | .275 | 41 | 98 | .418 | 4 | 8 | 75 | .893 | 4 | 50 | .920 | 56 | 1 | 18 | 0 | 10.0 | 0 | 57.0 | 0-3 |
| 11/01/2023 | Oklahoma | 5 | 63 | 29 | 152 | .224 | 58 | 156 | .372 | 4 | 13 | 95 | .863 | 10 | 103 | .903 | 57 | 1 | 12 | 0 | 7.0 | 1 | 74.0 | 3-2 |
| 11/04/2023 | at Texas Tech | 3 | 31 | 14 | 103 | .165 | 31 | 97 | .320 | 1 | 6 | 57 | .895 | 13 | 66 | .803 | 42 | 1 | 10 | 1 | 6.0 | 1 | 38.0 | 3-0 |
| Opponent f | totals | 89 | 1064 | 446 | 2839 | .218 | 1004 | 2806 | .358 | 95 | 180 | 1870 | .904 | 127 | 1729 | .927 | 1162 | 21 | 336 | 39 | 189.0 | 11 | 1348.0 | |
| Baylor tota | als | 89 | 1161 | 470 | 2978 | .232 | 1058 | 2872 | .368 | 127 | 207 | 1936 | .893 | 95 | 1690 | .944 | 1135 | 41 | 284 | 48 | 183.0 | 12 | 1471.0 | |

| | Sets Played | Kills | Assists | Service aces | Digs | Blocks | Points | Ball handling error | Reception errors | |
|--|-------------|---------|---------|--------------|---------|---------|---------|---------------------|------------------|--|
| | Sets Flayeu | per set | per set | per set | per set | per set | per set | per set | per set | |
| | 89 | 11.96 | 11.28 | 1.07 | 13.06 | 2.12 | 15.15 | 0.12 | 1.43 | |

2023 BAYLOR VOLLEYBALL MATCH NOTES TEAM/INDIVIDUAL SUPERLATIVES

| Baylor Team Match Highs | | | |
|--------------------------------|-----------------|-----------------------------|---|
| Attack Percent (K-E-TA) | .464 (46-7-84) | vs. Pacific (9/10) | A |
| Kills (K-E-TA) | 71 (71-28-181) | at SMU (9/6) | K |
| Kills 3-sets (K-E-TA) | 52 (52-10-114) | at Colorado State (9/8) | K |
| Kills 4-sets (K-E-TA) | 64 (64-21-146) | vs. UCF (10/21) | K |
| Kills 5-sets (K-E-TA) | 71 (71-28-181) | at SMU (9/6) | K |
| Total Attempts (K-E-TA) | 188 (56-30-188) | at Texas (10/26) | Т |
| Total Attempts 3-sets (K-E-TA) | 114 (52-10-114) | at Colorado State (9/8) | Т |
| Total Attempts 4-sets (K-E-TA) | 167 (60-32-167) | vs. Washington State (9/13) | Т |
| Total Attempts 5-sets (K-E-TA) | 188 (56-30-188) | at Texas (10/26) | Т |
| Assists | 68 (5s) | at SMU (9/6) | Α |
| Assists 3-sets | 49 | at Colorado State (9/8) | Α |
| Assists 4-sets | 57 | vs. Bowling Green (9/9) | Α |
| Assists 5-sets | 68 | at SMU (9/6) | Α |
| Digs | 75 (4s) | vs. Rice (9/1) | D |
| Digs 3-sets | 52 | at Texas Tech (11/4) | D |
| Digs 4-sets | 75 | vs. Rice (9/1) | D |
| Digs 5-sets | 75 | at Texas (10/26) | D |
| Aces | 13 (3s) | at Texas Tech (11/4) | Α |
| Blocks | 15 (7-16) | vs. Rice (9/1) | В |
| | | | |

Opponent Team Match Highs

| Attack Percent (K-E-TA) | .387 (39-10-75) | at BYU (9/23) | Attack Percent (K-E-TA) *min 12* | .55 |
|--------------------------------|-----------------|---------------------------|----------------------------------|-----|
| Kills (K-E-TA) | 65 (65-17-174) | at Texas (10/26) | Kills (K-E-TA) | 24 |
| Kills 3-sets (K-E-TA) | 43 (43-15-174) | at Texas (10/27) | Kills 3-sets (K-E-TA) | 18 |
| Kills 4-sets (K-E-TA) | 54 (54-19-116) | vs. Bowling Green (9/9) | Kills 4-sets (K-E-TA) | 21 |
| Kills 5-sets (K-E-TA) | 65 (65-17-174) | at Texas (10/26) | Kills 5-sets (K-E-TA) | 24 |
| Total Attempts (K-E-TA) | 174 (65-17-174) | at Texas (10/26) | Total Attempts (K-E-TA) | 48 |
| Total Attempts 3-sets (K-E-TA) | 103 (31-14-103) | at Texas Tech (11/4) | Total Attempts 3-sets (K-E-TA) | 41 |
| Total Attempts 4-sets (K-E-TA) | 147 (33-32-147) | vs. Rice (9/1) | Total Attempts 4-sets (K-E-TA) | 52 |
| Total Attempts 5-sets (K-E-TA) | 174 (65-17-174) | at Texas (10/26) | Total Attempts 5-sets (K-E-TA) | 63 |
| Assists | 63 (5s) | at Texas (10/26) | Assists | 55 |
| Assists 3-sets | 41 | at Texas (10/27) | Assists 3-sets | 31 |
| Assists 4-sets | 52 | vs. Bowling Green (9/9) | Assists 4-sets | 45 |
| Assists 5-sets | 63 | at Texas (10/26) | Assists 5-sets | 55 |
| Digs | 81 (5s) | vs. Kansas State (10/5) | Digs | 21 |
| Digs 3-sets | 56 | at Texas (10/27) | Digs 3-sets | 18 |
| Digs 4-sets | 69 | vs. Rice (9/1) | Digs 4-sets | 21 |
| Digs 5-sets | 81 | vs. Kansas State (10/5) | Digs 5-sets | 20 |
| Aces | 7 (3s) | (last) vs. Pacific (9/10) | Aces | 3 (|
| Blocks | 14.0 (1-26) | at Texas (10/26) | Blocks | 10 |
| | | | | |

| Baylor Individual Match Hig | | |
|----------------------------------|------------------|---|
| Attack Percent (K-E-TA) *min 12* | .647 (12-1-17) | Bibinbe vs. Ohio State (9/15) |
| Kills (K-E-TA) | 29 (29-9-66) | Stowers at SMU (9/6) |
| Kills 3-sets (K-E-TA) | 19 (19-2-36) | Stowers at Colorado State (9/8) |
| Kills 4-sets (K-E-TA) | 20 (20-15-56) (| last) Stowers vs. Washington State (9/13) |
| Kills 5-sets (K-E-TA) | 29 (29-9-66) | Stowers at SMU (9/6) |
| Total Attempts (K-E-TA) | 66 (29-9-66) | Stowers at SMU (9/6) |
| Total Attempts 3-sets (K-E-TA) | 44 (11-9-44) | McGhee at Texas (10/27) |
| Total Attempts 4-sets (K-E-TA) | 20 (20-15-56) (1 | ast) Stowers vs. Washington State (9/13) |
| Total Attempts 5-sets (K-E-TA) | 66 (29-9-66) | Stowers at SMU (9/6) |
| Assists | 60 (5s) | Carlson at SMU (9/6) |
| Assists 3-sets | 45 | Carlson at Iowa State (10/1) |
| Assists 4-sets | 52 | Carlson vs. UCF (10/21) |
| Assists 5-sets | 60 | Carlson at SMU (9/6) |
| Digs | 20 (3s) | Briseño at Texas Tech (11/4) |
| Digs 3-sets | 20 | Briseño at Texas Tech (11/4) |
| Digs 4-sets | 18 | Briseño vs. Washington State (9/13) |
| Digs 5-sets | 18 | Briseño vs. Ohio State (9/15) |
| Aces | 6 (3s) | Carlson at Texas Tech (11/4) |
| Blocks | 7 (0-7) | (last) Andrew vs. UCF (10/22) |

| Opponent Individual Match | Highs | |
|----------------------------------|----------------|---------------------------------|
| Attack Percent (K-E-TA) *min 12* | .550 (13-2-20) | Clothier at SMU (9/6) |
| Kills (K-E-TA) | 24 (24-5-40) | Gonzalez at Iowa State (9/30) |
| Kills 3-sets (K-E-TA) | 18 (18-10-41) | Skinner at Texas (10/27) |
| Kills 4-sets (K-E-TA) | 21 (21-9-47) | Carter vs. Kansas State (10/6) |
| Kills 5-sets (K-E-TA) | 24 (24-5-40) | Gonzalez at Iowa State (9/30) |
| Total Attempts (K-E-TA) | 48 (16-5-48) | Perdue at SMU (9/6) |
| Total Attempts 3-sets (K-E-TA) | 41 (18-10-41) | Skinner at Texas (10/27) |
| Total Attempts 4-sets (K-E-TA) | 52 (21-6-52) | Wilson vs. UCF (10/21) |
| Total Attempts 5-sets (K-E-TA) | 63 (23-13-63) | Londot vs. Ohio State (9/15) |
| Assists | 55 (5s) | Chamberlain vs. Oklahoma (11/1) |
| Assists 3-sets | 31 | Bower at BYU (9/23) |
| Assists 4-sets | 45 | Ung vs. Washington State (9/13) |
| Assists 5-sets | 55 | Chamberlain vs. Oklahoma (11/1) |
| Digs | 21 (4s) | McCardell vs. Rice (9/1) |
| Digs 3-sets | 18 | Halter at Texas (10/27) |
| Digs 4-sets | 21 | McCardell vs. Rice (9/1) |
| Digs 5-sets | 20 | Carter vs. Kansas State (10/5) |
| Aces | 3 (3s) | Kayser at Colorado State (9/8) |
| Blocks | 10.0 (1-9) | Awoleye at Minnesota (8/26) |

MATCHES 24 & 25 - vs. TCU **RADIO/TV ROSTER**



HARLEY KRECK S | 6-0 | FR EMORY, TEXAS



FAITH LYNCH DS | 5-7 | JR MAGNOLIA, TEXAS



KENDAL MURPHY OH | 6-3 | FR SCOTTSDALE, ARIZ.



LAUREN BRISEÑO L/DS | 5-7 | JR SAN ANTONIO, TEXAS



VICTORIA DAVIS MB | 6-2 | FR SANTA CLARITA, CALIF.

12



JOYA SCREEN MB/OPP | 6-3 | FR DACULA, GA.



MANUELA BIBINBE MB | 6-3 | JR YAOUNDE, CAMEROON



AVERI CARLSON S | 5-11 | SO LUCAS, TEXAS

8



4

ALLIE SCZECH RS/OPP | 6-4 | SO SUGARLAND, TEXAS



AVA GRACE HAGGARD MB | 6-1 | JR PROSPER, TEXAS



ALEXIS DACOSTA OH | 5-11 | FR KATY, TEXAS



KYNDAL STOWERS OH | 5-11 | FR DENTON, TEXAS



SOPHIA KEENE OH | 6-2 | SO THE WOODLANDS, TEXAS



ALICIA ANDREW MB | 6-3 | RS-SO RIDGEFIELD, WASH.



RILEY SIMPSON OH/OPP | 6-4 | RS-SO COLORADO SPRINGS, COLO.



ELISE MCGHEE OH/OPP | 6-4 | JR SAN ANTÓNIO, TEXAS



TEHANI ULUFATU L/DS | 5-5 | FR SAN FRANCISCO, CALIF.



RYAN MCGUYRE HEAD COACH 9TH SEASON



JOSHUA WALKER ASSOCIATE HEAD COACH 2ND SEASON



YAJAIRA CADET ASSISTANT COACH 2ND SEASON



JORGE PENATE ASSISTANT COACH **1ST SEASON**



WILL McDONALD TECHNICAL COORDINATOR **1ST SEASON**