

2020-2021 Lady Bears Basketball Game Notes • 🗩 @BaylorWBB 🖸 @BaylorWBB 🖪 @BaylorWBB BaylorBears.com

Waco

SERIES MATCHUP

All-Time Series Baylor leads 18-3

8-1



#6/6 BAYLOR (21-2, 16-1) vs. #20/23 WEST VIRGINIA (19-4, 13-4) March 8, 2021 • 7 p.m. (CT)

Waco, Texas Ferrell Center (10,284)

WATCH: Big 12 Now on ESPN+ Talent: John Morris (PBP), Jim Haller (Analyst) LISTEN: BaylorBears.com/1660 AM/92.3 FM Talent: Bruce Gietzen (PBP), Maggie Davis-Stinnett (Color)

LADY BEARS **SCHEDULE & RESULTS**

	DATE	BU	OPP	OPPONENT	TV	TIME/RESULT
	N 25	4/4	- -	CENTRAL ARKANSAS	ESPN+	W, 82-37
	D 1	4/4	RV/RV	at South Florida	ESPN+	W, 67-62
	D 6	4/4	16/14	at Arkansas^	ESPN2	L, 83-78
	D 10	7 7	RV/RV	at West Virginia*	ESPN+	W, 65-45
	D 14	7 7	- -	TEXAS TECH*	ESPNU	W, 91-45
	D 16	7 7	- -	SOUTHERN	ESPN+	W, 86-52
	D 18	7 7	- -	NORTHWESTERN STATE	ESPN+	W, 136-43
	D 19	7 7	- -	MCNEESE STATE	ESPN+	W, 117-24
	J 2	7/6	- -	at TCU *	ESPN+	W, 74-50
	J 7	6/6	3/5	UCONN	ESPN	canceled
	J 16	6/6	RV/RV	IOWA STATE *	ESPNU	L, 75-71
	J 20	9/9	- -	at Oklahoma State *	ESPN+	W, 77-58
	J 23	9/9	- -	OKLAHOMA *	ESPN+	W, 84-61
	J 26	9/9	- -	TCU *	ESPN+	W, 82-49
	J 31	9/8	- -	at Iowa State *	ESPN2	W, 85-77
	F 4	8/8	- -	KANSAS *	ESPN+	W, 83-50
	F 7	8/8	- -	at K-State *	ESPN+	W, 64-52
	F 10	7/9	- -	at Texas Tech *	ESPN+	W, 82-50
	F 14	7/9	-/RV	TEXAS *	ESPN2	W, 60-35
	F 21	7/8	- -	at Oklahoma *	FS-Oklahoma	w, 77-66
	F 24	7 7	RV/RV	OKLAHOMA STATE *	ESPN+	W, 70-51
	F 27	7 7	- -	K-STATE *	ESPN+	W, 85-49
	M 1	7 7	-/RV	at Texas *	ESPN2	W, 64-57
	M6	6/6	- -	at Kansas *	ESPN+	W, 93-67
	M8	6/6	20/23	WEST VIRGINIA *	ESPN+	7 PM

* BIG 12 Conference Game

^ SEC/Big 12 Challenge

₽ī

	BA
ONLINE COVERAGE: WatchESPN.com TV COVERAGE: ESPN +	IN A
SOCIAL MEDIA	20-
@BaylorWBB • #SicEm	to a
LIVE STATISTICS	lon
BaylorStats.com	
GAMEDAY CENTRAL	Div
BaylorBears.com	UC
BuyiorBourd.com	Bay
	Sta Ma
BAYLOR ATHLETICS COMMUNICATIONS	
KYLE ROBARTS Associate Director	Jan
C: 254-405-9492 E: Kyle Robarts@Baylor.edu	
C. 204 400 0402 E. Kyle_hobal to@baylol.caa	

STORY LINES

MOST CONSECUTIVE **REGULAR SEASON CONFERENCE TITLES** WOMEN'S D-I ALL-TIME -- includes ties for conference title includes division titles for conferences with division splits

School	Titles	Years (Conference)
Green Bay	20	1999-2018 (Horizon)
Louisiana Tech	15	2003-2017 (Sun Belt/WAC)
Stanford	14	2001-2014 (Pac-12)
Old Dominion	12	1993-2004 (CAA)
Baylor	11 *&	2011-2021 (Big 12)
Connecticut	11	1994-2004 (Big East)
UCSB	11	1996-2006 (Big West)
Chattanooga	11	2000-2010 (SoCon)
Marist	11	2004-2014 (MAAC)
Gonzaga	11	2005-2015 (WCC)
Liberty	9	1998-2006 (Big South)
Texas	8	1983-1990 (SWC)
Bowling Green	8 #	2005-2012 (MAC)
Notre Dame	8	2012-2019 (Big East)
Connecticut	8 *&	2014-2021 (AAC/Big East)

- denotes active streak, # - includes division titles, & - includes 2021

BAYLOR CLOSES OUT REGULAR SEASON VS. RANKED WEST VIRGINIA SOUAD

Baylor has a 16-1 conference record after Saturday's win at Kansas, leaving just West Virginia on the schedule Monday. The Mountaineers are ranked No. 20 by the AP and No. 23 in the coaches' poll. If Baylor can take the regular-season finale, it will mark the ninth time under head coach Kim Mulkey that the Lady Bears have finished conference play with one loss or fewer.

The Lady Bears are 71-17 at the Ferrell Center when playing a ranked opponent and 76-47 all-time vs. ranked opponents at home. Since the 2010-11 season, Baylor is 41-3 vs. the Top 25 at home. West Virginia's only win over Baylor in Waco came March 2, 2014, in a 71-69 decision. The Lady Bears hold a seven-game win streak over the Mountaineers, including a 65-45 win in Morgantown, W. Va., this season on Dec. 10.

YLOR'S WIN OVER TEXAS GIVES LADY BEARS 20+ WINS **ALL OF MULKEY'S 21 SEASONS**

Baylor's 64-57 win at Texas Monday improved the Lady Bears to -2 on the season. That marks all 21 seasons for Mulkey's bunch achieve 20 victories in a season, and Baylor has the secondigest streak of 20-win seasons next to UConn's 28.

Div I Women, Long	est Active S	Streaks of 20·Win Seasons
UConn	28	1993-94 - 2020-21
Baylor	21	2000-01 · 2020-21
Stanford	20	2001-02 - 2020-21
Maryland	17	2004-05 – 2020-21
Texas A&M	16	2005-06 - 2020-21
James Madison	15	2005-06 - 2019-20
		(13 wins in 2020-21)

waco	8-1	Location: Waco, Texas Conference: Big 12	2
Morgantown		Head Coach: Kim Mulkey (La. Tech, 1984)	
Neutral	1-2	Career Record: 625-103 (.858) BU Record: Sam	
Mulkey Era	18-2		5
First Meeting	WVU won in Oxford, Miss., 73-67		
	Dec. 7, 1984	#20/23 WEST VIRGINIA MOUNTAINEERS (19-4, 13-4)	
Last Meeting	Baylor won in Morgantown, 65-45	Location: Morgantown, W. Va.	
	Dec. 10, 2020	Conference: Big 12	

TEAM INFORMATION

#6/6 BAYLOR LADY BEARS (21-2, 16-1)

Head Coach: Mike Carey (Salem, 1980, 20th Year)

BY WIN PC	T. SINCE 20	10.11
W-L	20-21	PCT.
378-21	22-1	.947
361-27	21-2	.930
333-59	10-10	.854
284-51	23-2	.846
324-60	24-2	.843
	W-L 378-21 361-27 333-59 284-51	378-21 22-1 361-27 21-2 333-59 10-10 284-51 23-2

BAYLOR RECORD & TITLES SINCE 2010-11 B12 BEG B12					
OVERALL	BIG 12	SEASON	TOURNEY		
YEAR W-L	W·L	TITLE	TITLE		
2010-11 34-3	15-1	\checkmark	\checkmark		
2011-12* 40-0	18-0	\checkmark	\checkmark		
2012-13 34-2	18-0	1	1		
2013-14 32-5	16-2	1	1		
2014-15 33-4	16-2	\checkmark	\checkmark		
2015-16 36-2	17-1	\checkmark	\checkmark		
2016-17 33-4	17-1	\checkmark			
2017-18 33-2	18-0	\checkmark	\checkmark		
2018-19* 37-1	18-0	\checkmark	\checkmark		
2019-20 28-2	17-1	\checkmark			
2020-21 21-2	16-1	1			
TOTALS 361-27	186-9	11X	8X		

LADY BEARS. PROJECTED STARTING 5

#2 DIDI RICHAF PPG: 7.0 RPG: .451/.000/.648		.6 SPG: 1.4
#12 MOON URS PPG: 11.7 RPG: .487/.353/.750		.2 SPG: 1.3
#3 TRINITY OLI PPG: 5.0 RPG: .449/.000/.645		.3 SPG: 0.7
#1 NALYSSA SN PPG: 18.2 RPG: .544/.222/.808		.2 SPG: 1.1
#25 QUEEN EGE PPG: 10.6 RPG: .516/.000/.672	-	.0 SPG: 1.1
12 Esmery Martin	iez F	STARTING FIVI
7.6 PPG, 6.8 I 2 Kysre Gondrez		SR SR

	7.6 PPG, 6.8 RPG, 1.5	9 APG	
2	Kysre Gondrezick	G	SR
	20.6 PPG, 4.6 RPG, 2	.8 BPG	
3	Kirsten Deans	G	SO
	13.4 PPG, 4.0 APG, 3	.9 RPG	
14	Kari Niblack	F	JR
	9.5 PPG, 5.3 RPG, 0.5	9 APG	
00	Jayla Hemingway	G	SO
	4.2 PPG, 1.9 RPG, 0.8	3 APG	



NUMBERS THAT MATTER

1,000 The Baylor women's basketball program picked up its 1,000th victory Dec. 1 in Tampa at South Florida. The Lady Bears became the 15th Division I program to accomplish the feat.

666 Baylor head coach Kim Mulkey has made 666 appearances in the AP Top 25 combined as player at Louisiana Tech, an assistant at her alma mater, and 21 years as Baylor's head coach. She is the active leader in that category and trails only former Tennessee player, assistant and head coach Holly Warlick (693).

127^{Paylor's No. 7 ranking in the Associated Press Top 25 marked 127 straight weeks that the Lady Bears have ranked in the Top 10, dating back to 2015.}

61 Baylor's non-conference home win streak is at 61 games. The Lady Bears' last loss was to UConn, Jan. 13, 2014.

1 Under Mulkey, Baylor has lost only one game when shooting 50 percent or better from the floor and is 243-1 since the 2000-01.

QUICK FACTS

GENERAL INFORMATION

Location:	Waco, Texas
Chartered:	1845, by the Republic of Texas
Enrollment:	18,033
President:	Dr. Linda Livingstone
Faculty Representat	tive: Dr. Carson Mencken
Athletic Director:	Mack B. Rhoades, IV
SWA:	Dawn Rogers
Sport Administrator	: Paul Bradshaw
Conference:	Big 12
Nickname:	Lady Bears
Colors:	Green (3435C) and Gold (1235C)
Arena (capacity):	Ferrell Center (10,284)
Ferrell Center Press	Row: 254-652-3092
Athletic Department	t: 254-710-1234
Ticket Office:	254-710-1000

WOMEN'S BASKETBALL HISTORY

First Season:	1974-75
All-Time Record: 1,019-5	501 (.668) / 46th season
Ferrell Center Record:	412-98 (.806)
Overall NCAA Tournament R	ecord: 50-15 (.769)
NCAA Tournament Appearan	ices: 18
Final Four Appearances:	4 (2005, '10, '12, '19)
NCAA Championships:	3 (2005, 2012, 2019)
Last NCAA Appearance:	2019, NCAA Final Four
(beat No. 1 s	seed Notre Dame, 82-81)
Postseason WNIT Appearance	ces: 3
Last WNIT Appearance:	2003
(lost	t to Auburn, WNIT finals)
Conference Titles (Last):	11 (2020)
Conference Tournament Title	es (Last): 10 (2019)
2019-20 REVIEW	20.2

2019-20 Overall Record:		28-2
2019-20 Big 12 Record (Finis	h):	17-1 (1st
2019-20 Postseason:	None due to	COVID-19

WOMEN'S BASKETBALL STAFF

Head Coach:	Kim Mulkey (Louisiana Tech, 1984)			
Record at Baylor:	625-103 (.857), 21st season			
Career Record:	625-103 (.857), 21st season			
Associate Head Co	oach:	Bill Brock		
Assistant Coach:		Sytia Messer		
Assistant Coach:		Kaylin Rice		
Asst. AD of Opera	Asst. AD of Operations: Johnny Derric			
Coordinator of Op	Coordinator of Operations: Jennifer Rober			
Asst. Coord. of Re	st. Coord. of Recruiting & Ops: Daphne Mi			
Assoc. Director of Operations: Makenzie				
Assoc. Director of	Operations:	Jordin Westbrook		
Athletic Trainer:		Alex Olson		
Strength & Condit	tioning Coach:	Jeremy Heffner		
Athletics Commun	nications:	Kyle Robarts		
Administrative As	sistant:	Barbara Spitzer		

₽ī

STORY LINES

LADY BEARS IN NATION'S LEAD FOR FIELD GOAL PERCENTAGE DEFENSE ... AGAIN

For four-straight years and five since the 2010-11 season, the Baylor Lady Bears have been the NCAA Statistical Champion in Defensive Field Goal Percentage. It took until Feb. 14, but Baylor leads the category again through 23 games at a .318 clip. The Lady Bears also lead the nation in rebound margin (19.0) and Assists Per Game (21.6).

SMITH, RICHARDS NAMED TO NAISMITH/WBCA 'FINAL FIVE' FOR RESPECTIVE NATIONAL POSITION AWARDS

Baylor's NaLyssa Smith and DiDi Richards are in strong contention for national awards at their respective positions. Richards, Monday, was named to the Nancy Lieberman Award 'Final Five' list for nation's best point guard while Smith was named to the Katrina McClain Award 'Final Five' for power forwards. Friday the position award short lists conclude and fans can begin voting for their selections at HoopHallAwards.com. Baylor fans can vote Richards and Smith along with their selections at shooting guard, small forward and center through March 19. Award winners will be announced shortly after the 2021 Final Four.

AP POLL RESEARCH SHOWS MULKEY AS ACTIVE LEADER IN TOTAL TOP 25 APPEARANCES AS PLAYER, ASSISTANT AND HEAD COACH

Longtime women's hoops guru Mel Greenberg put together a list of coaches and players' appearances in the AP Top 25 poll over the years and found that Baylor head coach Kim Mulkey is the NCAA's active leader in appearances at 666 from her time as a player and assistant at Louisiana Tech and her 21-year tenure as head coach at Baylor. She trails only Holly Warlick (693) for most all-time appearances; Warlick played, assisted Pat Summitt and was head coach at Tennessee from 2012-2019.

RICHARDS EYES THIRD-PLACE ALL-TIME ON CAREER-ASSISTS LIST AT BU

When most think of DiDi Richards, they think defense. After all, she was the National Defensive Player of the Year by both the WBCA and Naismith last season without having high steals or blocks numbers. Her reputation for on-ball defense and pestering the Big 12 and the nation's top perimeter players earned her the awards. But, many might not know that Richards is one of Baylor's all-time best passers. This season, she ranks first in the Big 12 in assists per game, which ranks 7th nationally. Her 524 assists coming into Monday's game ranks 4th all-time on the Baylor career assists list. She trails Kristy Wallace's 525 by just one. Niya Johnson is Baylor's all-time leader with 988 and Odyssey Sims ranked second at 641.

COVID-19'S EFFECT ON THE LADY BEARS

Baylor lost four games scheduled for the Preseason WNIT in Waco in November, along with a Thanksgiving week game vs. Oregon in Las Vegas. Baylor lost its top-10 matchup with UConn Jan. 7.

Moon Ursin, lost her grandmother, Ruby Alexander, to the virus in April after a swift and brief battle with COVID. Kamaria McDaniel, a transfer from Penn State that is having to sit this season, lost her grandfather, Johnny Webster, Sr., in April as well. Kim Mulkey, Jordyn Oliver, DiJonai Carrington and Caitlin Bickle have all had to miss time due to COVID-19 protocols this season.

RICHARDS RETURNS TO FLOOR AFTER SPINAL INJURY, FEATURED ON ESPN'S SPORTSCENTER

Oct. 24, Moon Ursin and DiDi Richards collided in mid-air during a practice scrimmage, leaving Ursin with a concussion and Richards with a Spinal Cord Injury Without Radiographic Abnormality (SCIOWRA). Ursin returned to practice after clearing concussion protocol in mid-November while Richards' rehab began immediately after she briefly lost feeling below her knees. Richards was first confined to a walker to assist her in walking, but by mid-November, she was completing individual drills and workouts with medical and strength & conditioning staff. Richards shocked doctors, team medical staff and coaches with the rate of her rehab. Thirty-eight days after the injury, she played 30 minutes off the bench at South Florida Dec. 1. She scored a bucket 13 seconds into her entry, and picked up where she left off last season by leading Baylor with seven assists. Dec. 6 in Fayetteville, Ark., she resumed her starting role, getting her first start at point guard and finished the contest with a game-high eight assists. She led the Big 12 in assists per game in 2019-20, ranked 13th in the nation and had the NCAA's sixth-best assist-to-turnover ratio at 2.9:1.

Her return to the floor sparked interest from ESPN with Mechelle Voepel writing a feature on her recovery, and Scott Van Pelt led off his Tuesday edition of SportsCenter, covering Richards' return with the "Best Thing I Saw Today" segment.

THE BAYLOR LADY BEARS REGIME

2019 NCAA CHAMPIONS

The 2018-19 Lady Bears became just the third women's program in NCAA history to win three titles when Baylor beat Notre Dame 82-81 April 7 in Tampa, Fla. **Chloe Jackson**'s go-ahead scoop layup with under five seconds left propelled her to NCAA Final Four Most Outstanding Player honors to go along with a team-high 26 points in the game. The Lady Bears rode the wave of two All-American posts with **Kalani Brown** and **Lauren Cox** each earning multiple all-America honors. The pair led Baylor to its 10th regular-season and tournament champoinship in the Big 12 and **Kim Mulkey** was honored as national coach of the year by the USBWA, the *Associated Prress* and the WBCA.

2012 NCAA CHAMPIONS

The 2011-12 Lady Bear season was as perfect as it could be. En route to claiming its second NCAA Championship in seven years, Baylor ran the table, posting an unprecedented 40-0 mark and claiming both Big 12 Conference crowns. **Brittney Griner** and Mulkey swept player of the year and coach of the year honors, earning WBCA, USBWA, Associated Press, Naismith and Big 12 Conference recognition. Baylor was ranked No. 1 wire-to-wire in both polls and raced through conference play with a Big 12-record 18-0 mark. Griner and **Odyssey Sims** were named consensus All-Americans, while **Destiny Williams** was a WBCA All-America honorable mention honoree.

2005 NCAA CHAMPIONS

The squad posted a 33-3 record and claimed the Big 12 Conference title with a 14-2 mark. En route to the program's first NCAA Championship, the Lady Bears defeated three No. 1 seeds. **Steffanie Blackmon** and **Sophia Young** were both named All-Americans. In addition to earning Big 12 Coach of the Year honors, **Mulkey** received the New York Athletic Club's prestigious Winged Foot Award.

NCAA TOURNAMENT STAPLE & 10+-YEAR DOMINANCE

• The Lady Bears have made 16 consecutive NCAA Tournament appearances and 18 overall. Those appearances have resulted in three national championships (2005, 2012, 2019), four Final Fours (2005, 2010, 2012, 2019), nine Elite Eights and 14 Sweet Sixteens.

- The Lady Bears are 22 time Big 12 Champions- most in Big 12 history -capturing 11 consecutive regular season titles, 12 overall & 10 tournament titles.
 Baylor is 361-27 (.930) over the past 11 seasons while posting a186-9 (.953) mark in Big 12 play and 24-1 (.958) in Big 12 Tournament play.
 311 of Baylor's 361 wins since 2010-11 have been by 10 or more points, and only 17 times in that span has its winning margin been five or fewer
- In Baylor's last 519 games, only five times (Texas, .516 and .515; Stanford, .509; West Virginia, .500; South Carolina, .528) has a team shot 50

• In Baylor's last 519 games, only five times (Texas, .516 and .515; Stanford, .509; West Virginia, .500; South Carolina, .528) has a team shot 50 percent or above.

BIG 12 DYNASTY

- Baylor women's basketball has won a league-leading 22 Big 12 Conference titles, 12 regular season and 10 tournament championships.
- Baylor has run the table in the conference four times (2012, 2013, 2018, 2019). It has only happened six times in Big 12 history (Oklahoma: 16-0 in 2006; Nebraska: 16-0 in 2010).
 - Baylor has advanced to the Big 12 Championship game nine seasons in a row and 13 times in program history.
- The Lady Bears have won eight of the last nine Big 12 Championship titles, besting No. 13/19 Iowa State, 67-49, in the 2019 final.

HEAD COACH KIM MULKEY • 21ST SEASON



If Kim Mulkey was a stock, investors would find few, if any, dips in the market that would keep them from going all-in. They would just buy, hold and watch happily while their investment compounded. So, what's left to do for the Hall of Fame coach? At this point, any further success for Mulkey is cherries on the top of a giant sundae. Three NCAA national championships, a combined 22 Big 12 regular-season and tournament titles, achieving 600 career wins faster than

any other D1 men's or women's coach, and the pinnacle of individual basketball honors – she was named to the 2020 Naismith Memorial Basketball Hall of Fame Class.

Baylor hired Mulkey on April 4, 2000, to overhaul a program that had just seven wins in the 1999-2000 season and 13 losing seasons in the previous 17. Little did anyone know, that hire would lay the groundwork for the third act of Mulkey's career that has outshined the first two.

Mulkey's Lady Bears became just the third program in NCAA history to have at least three national titles when Baylor beat Notre Dame, 82-81 on April 7, 2019. The victory placed Baylor in the most prestigious of companies, joining UConn and Tennessee as the only programs with at least three. That championship was the fifth that Mulkey had been a part of. At Louisiana Tech, she was the starting point guard when the Lady Techsters won the inaugural NCAA championship in 1982, then she was an assistant coach for another title run in 1988.

Nearly five years to the day that Baylor brought in Mulkey, she delivered the athletics department's first women's NCAA title when the Lady Bears' 22-point victory over Michigan State on April 5, 2005, capped an improbable run that saw BU take down three No. 1 seeds. Seven years later, the Brittney Griner and Odyssey Sims-led Lady Bears made history with the first 40-0 season in NCAA history, capped with a win over Notre Dame in the 2012 finals. Keeping with the theme of sevens, Baylor's Chloe Jackson hit a game-winning scoop layup to down the Fighting Irish in the 2019 title matchup once again with 3.9 seconds remaining.

On Feb. 18, 2020, in a win at Texas Tech, Mulkey became the fastest Division I coach (men's or women's) to reach 600 career victories. She accomplished the feat in 700 games in her 20th season as head coach. Adolph Rupp was second on the list as the Kentucky Hall of Fame men's coach achieved 600 wins in his 704th game. UCconn's Geno Auriemma was the next-fastest women's coach to reach 600 wins in his 716th game.

Mulkey received basketball's highest honor on April 4, 2020, when she was named to the 2020 class for the Naismith Memorial Basketball Hall of Fame. She joined Kobe Bryant, Tim Duncan, Kevin Garnett, Rudy Tomjanovich, Tamika Catchings, Eddie Sutton, Barbara Stevens and Patrick Baumann as a member of the nine-person class. Although the Naismith is the "trump card" for Hall of Fames, Mulkey was able to call herself a Hall of Famer long before her 2020 induction. She has previous inductions into the National High School Hall of Fame (1985), Louisiana High School Hall of Fame (1986), Louisiana Sports Writers Hall of Fame (1990), Louisiana Tech Athletics Hall of Fame (1992), Women's Basketball Hall of Fame (2000), CoSIDA Academic All-America Hall of Fame (2003), Baylor Athletics Hall of Fame (2007) and Texas Sports Hall of Fame (2010).

Baylor's entire resume under the guidance of Mulkey deserves admiration, however, her Lady Bears since the 2010-11 season soared to a new stratosphere. The program's .932 winning percentage in that span is second only to UConn. Eighteen of the Lady Bears' 21 Big 12 titles have come in that span, including 10 consecutive regular-season championships and eight of the possible nine Big 12 Tournament titles, with the 2020 tournament cancelled due to COVID-19.

Mulkey has also done a phenomenal job of preparing studentathletes for the next level of competition and in life. Of all the Lady Bear players who have started and finished their career at Baylor, those student-athletes have a 100 percent graduation rate. In addition, Baylor has had nine 1st-round draft picks to the WNBA, 19 WNBA draft picks overall, and dozens of Lady Bears who have played professionally overseas.

She is the only person in basketball to have won a national championship as a player, assistant coach and head coach. Mulkey is also the only women's basketball coach, and one of only three in men's and women's basketball, to have a national title as a player and head coach, joining Bob Knight and Dean Smith.

Eight times, Mulkey has taken home "National Coach of the Year" honors from various entities, and she has been selected as the Big 12 Coach of the Year eight times. Mulkey's Lady Bears have made the NCAA Tournament in 18 of 19 opportunities under her tutelage, they have earned four trips to the NCAA Final Four, nine trips to the Elite Eight, and 14 trips to the NCAA Sweet 16, including 11-straight trips. Baylor's first Big 12 Conference championship came in 2005, which led to a Big 12 Tournament Championship and the school's first NCAA title. Since then, Baylor has swept the regular season and tournament titles in the Big 12 nine times. After a five-year hiatus between regular-season titles, the Lady Bears' dominance began in 2011 with the first of 11-straight.

Mulkey has coached 19 different All-Americans to 85 honors by various entities, and eight players under her watch have received first-team All-America status by either the Associated Press, USBWA, WBCA or John Wooden selections. She saw Brittney Griner (2012, 2013) and Odyssey Sims (2014) take home the Wade Trophy for the nation's top college player, Griner won the John Wooden Award in 2012 and 2013 along with the Naismith Trophy in 2012 and 2013 for nation's top player. Griner won the National Defensive Player, awarded by the WBCA, three-straight seasons from 2011-13, while DiDi Richards took home the award in 2020. Richards also won the National Defensive Player of the Yaer Award in 2020 from Naismith.

The 2019-20 season marked the fourth-straight year that Baylor led the country in field goal percentage defense. They also ranked first in that category in 2010-11, and save for the 2013-14 season where the Lady Bears ranked 19th in the nation, Baylor hasn't finished outside of the top five in the last decade. In fact, in only 16 of 705 games since Mulkey took over at Baylor for the 2000-01 season, have the Lady Bears allowed an opponent to shoot 50 percent or better in a game.

Mulkey came to Baylor from Louisiana Tech where she spent 19 years as either a student-athlete or coach in the legendary Lady Techster program. During her tenure in Ruston, Mulkey was associated with 11 Final Four squads and three national championship teams. She has either played or coached in the national championship game on eight occasions.

As a player, Mulkey led the Lady Techsters to a 130-6 (.956) record, two national titles and four Final Fours from 1980-84. During that time, the 5-foot-4 playmaker, known for her spectacular passes and French braids, also led Louisiana Tech to its first two national championships (1981 and 1982) and was a part of the USA's Gold medal-winning team at both the 1984 Olympics and the 1983 Pan American Games.

In addition, the summa cum laude scholar was a two-time Academic All-American as a business major. In recognition of her success in the classroom and on the basketball court, Mulkey was inducted into the College Sports Information Directors of America (CoSIDA) Academic All-America Hall of Fame in June 2003.

At Hammond High School, she led the basketball team to fourstraight state championships, posted a 136-5 record and finished her career with a then-national record 4,075 points. She earned all-district, all-state and All-America honors each of her four years at Hammond High. She also graduated as her class' valedictorian with a perfect 4.0 grade point average. Mulkey has a street named after her in her hometown of Tickfaw, La.

Born May 17, 1962, in Santa Ana, Calif., Mulkey has two children, daughter Makenzie (28) and son Kramer (25).

Makenzie (Robertson) Fuller serves as associate director of basketball operations for the Lady Bears. She was a four-year letter winner on Baylor's basketball team, and during her career the Lady Bears posted an impressive 140-10 record, which included eight Big 12 crowns and an NCAA national championship (2012).

She earned both a bachelor and master's degree from Baylor and married former Baylor football and professional baseball player Clay Fuller in 2015. The couple had Mulkey's first grandchild, Kannon Reid Fuller, in 2018.

Kramer attended LSU, where he played for the highly touted Tiger baseball team. He was a first team AII-SEC shortstop and second team Louisville Slugger AII-American in 2016, and garnered third-team Collegiate Baseball AII-American, honorable mention Perfect Game AII-American and second-team AII-SEC accolades in 2017. After leading LSU back to the College World Series in 2017, which resulted in a runner-up finish, Kramer was selected in the fourth round of the MLB Draft by the St. Louis Cardinals. As of 2020, he has played as high as Triple-A, with his most recent action on the franchise's taxi squad in the COVID-19-shortened season.

Mulkey's autobiography, "Won't Back Down" with Peter May, a retired Boston Globe senior sportswriter, appeared in bookstores Nov. 5, 2007, and the paperback edition became available Sept. 8, 2008.

NCAA DIVISION I Winningest Coaches All-Time (by Percentage)

Name, School	Years	Won	Lost	Pct.
1. Geno Auriemma, Connecticut*	35	1,113	143	.885
2. Leon Barmore, Louisiana Tech	20	576	87	.869
3. Kim Mulkey, Baylor*	20	625	103	.858
4. Pat Summitt, Tennessee	38	1,098	208	.841
5. Tara VanDerveer, Stanford*	41	1,120	255	.814
* Active coach				

KIM MULKEY

Education: Louisiana Tech, 1984 (B.A.)

EXPERIENCE

Louisiana Tech (Player), 1980-84 Louisiana Tech (Assistant Coach), 1985-96 Louisiana Tech (Assoc. Head Coach), 1996-00 Baylor (Head Coach) 2000-present

HIGHLIGHTS

• 2 national championships as a player (1981, AIAW; 1982, NCAA)

- 3 NCAA championships as a head coach (2005, 2012, 2019)
- 1 NCAA championship as an assistant coach (1988)

• 11 Big 12 Conference regular season titles (2005, '11, '12, '13, '14, '15, '16, '17, '18, '19, '10); 10 league tournament championships (2005, '09, '11, '12, '13, '14, '15, '16, '18, '19)

• Eight-time Big 12 Coach of the Year (2004-05, '10-11, '11-12, '12-13, '14-15, '17-18, '18-19, '19-20)

39 seasons as a player and coach have resulted in 37 postseason trips, including 37 to NCAA/AIAW Tournament
Mulkey is the ONLY women's basketball coach, and one of only three in men's and women's basketball (Bob Knight and Dean Smith), who have won a national championship as both a player and coach

Mulkey is the ONLY basketball coach to win a national championship as a head coach, assistant coach and player
Mulkey is the first individual ever to play for a women's team ranked No. 1 among AP voters, while also later becoming coach of a team selected to No. 1

- 2000 Women's Basketball Hall of Fame inductee
- 2003 CoSIDA Academic All-American Hall of Fame inductee
 2007 Baylor Athletic Hall of Fame inductee
- 2009 Texas Sports Hall of Fame inductee
- 2011 USBWA National Coach of the Year
- 2012 WBCA, Naismith, AP, USBWA National Coach of the Year
- 2018, 2020 Naismith Memorial Hall of Fame Finalist (Coach)
- 2019 National Coach of the Year (WBCA, AP, USBWA)

HEAD COACHING YEAR-BY-YEAR RECORD

	<u></u>		
Baylor	Record	Conf. Record	Postseason
2000-01	21-9	9-7	NCAA First Round
2001-02	27-6	12-4	NCAA Second Round
2002-03	24-11	8-8	WNIT Runner-up
2003-04	26-9	10-6	NCAA Sweet 16
2004-05	33-3+!	14-2	NCAA Champion
2005-06	26-7	12-4	NCAA Sweet 16
2006-07	26-8	11-5	NCAA Second Round
2007-08	25-7	12-4	NCAA Second Round
2008-09	29-6!	12-4	NCAA Sweet 16
2009-10	27-10	9-7	NCAA Semifinals
2010-11	34-3+!	15-1	NCAA Elite Eight
2011-12	40-0+!	18-0	NCAA Champion
2012-13	34-2+!	18-0	NCAA Sweet 16
2013-14	32-5+!	16-2	NCAA Elite Eight
2014-15	33-4+!	16-2	NCAA Elite Eight
2015-16	36-2+!	17-1	NCAA Elite Eight
2016-17	33-4+	17-1	NCAA Elite Eight
2017-18	33-2+!	18-0	NCAA Sweet 16
2018-19	37-1 +!	18-0	NCAA Champion
2019-20	28-2 +	17-1	COVID-19
<u>2020-21</u>	21-2 +	16-1	

Totals 625-103 (.858) 295-60 (.830)

19 postseason appearances

18 NCAA postseason appearances

+ Big 12 regular season champion

+ big 12 regular season champi

! Big 12 Tournament champion

MULKEY VS. 2020-21 OPPONENTS

Arkansas1.2	Oklahoma29-18
Central Arkansas2-0	Oklahoma State42-6
Connecticut4-4	South Florida3-0
lowa State30-6	Southern2-0
Kansas	TCU 19-0
Kansas State	Texas36-11
McNeese State 6-0	Texas Tech41-8
Northwestern State4-0	West Virginia 18-2

₿ī



ROSTER INFORMATION PRONUNCIATION GUIDE

DiJonai - DEE-zjahn-ay Egbo - egg-BOH NaLyssa - NUH-lissa Bickle - BICK-uhl Ursin - URR-sin Kamaria - Kuh-MARR-ee-uh Sytia - Suh-TEE-uh

RETURNERS (7) PPG RPG F - Caitlin Bickle 2.8 2.1 C - Queen Egbo 10.8 6.8 G - Trinity Oliver 26 1.7 G - Jordyn Oliver 2.8 1.7 G - DiDi Richards * 8.2 4.9 F - NaLyssa Smith * 14.3 8.0 G - Moon Ursin 5.1 3.0

* Returning starter

NEWCOMERS (4)	CL	HT
G - DiJonai Carrington	Gr.TR	5-11
C - Hannah Gusters	Fr.	6-5
G - Sarah Andrews	Fr.	5-6
G - Jaden Owens (UCLA)	So. TR	5-8

STARTERS LOST (3)PPG RPG C - Lauren Cox 12.5 8.0 G - Juicy Landrum 10.8 4.6 G - Te'a Cooper 13.6 2.3

INACTIVE TRANSFERS (2)

	PPG	KPU
G - Kamaria McDaniel (Penn St.)	19.8	4.1
G - Chrislyn Carr (Texas Tech)	9.6	6.4

BY STATE

Arizona (1) Cave Creek - Caitlin Bickle California (1) San Diego - DiJonai Carrington Louisiana (1) Destrehan · Moon Ursin Michigan (1) Inkster - Kamaria McDaniel (inactive) Texas (8) Converse - NaLyssa Smith Cypress - DiDi Richards Euless - Trinity Oliver Flower Mound - Lauren Cox Houston - Queen Eabo Irving - Sarah Andrews, Hannah Gusters Plano - Jaden Owens (inactive) Prosper - Jordyn Oliver

BY MAJOR

Pre-Business (1) Jordyn Oliver Communication (4) Hannah Gusters Jaden Owens DiDi Richards NaLvssa Smith **Exercise Physiology (1) Trinity Oliver** Health, Kinesiology and Leisure Studies (4) Caitlin Bickle Queen Eabo Moon Ursin Kamaria McDaniel Sports Management (1) DiJonai Carrington Undeclared (1) Sarah Andrews

TV/RADIO HEAD SHOTS



1 • NALYSSA SMITH F • 6-2 • Jr. Converse, Texas



2 • DIDI RICHARDS G • 6-1 • Sr. Cypress, Texas



3 • TRINITY OLIVER G • 5•9 • R-Jr. Euless, Texas



10 - JADEN OWENS G · 5·8 · So.-TR Plano, Texas




11 - JORDYN OLIVER G · 5·8 · So. Prosper, Texas



12 • MOON URSIN G · 5-6 · Sr. Destrehan, La.



20 · HANNAH GUSTERS C · 6-5 · Fr. Irving, Texas



21 • DIJONAI CARRINGTON G • 5-11 • Grad-TR San Diego, Calif.



22 - KAMARIA MCDANIEL G · 5·10 · Sr.-TR Inkster, Mich.

KIM MULKEY

Head Coach

21st Season



24 - SARAH ANDREWS G · 5-6 · FR Irving, Texas



25 · QUEEN EGBO C · 6-3 · Jr. Houston, Texas



51 · CAITLIN BICKLE F · 6·0 · Jr. Cave Creek, Ariz.



BILL BROCK Associate Head Coach 18th Season



SYTIA MESSER Assistant Coach Eighth Season



KAYLIN RICE Assistant Coach Second Season

Bı

AWARDS / NATIONAL & BIG 12 RANKINGS

2020-21 AV	NARDS	
Player/Coach	Honor	Date
Kim Mulkey	2020 Naismith Basketball Hall of Fame	April 4
NaLyssa Smith	Preseason Big 12 Player of the Year	Oct. 21
D. Carrington	Preseason Big 12 Newcomer of the Year	Oct. 21
Sarah Andrews	Preseason Big 12 Freshman of the Year	Oct. 21
NaLyssa Smith	Preseason All-Big 12	Oct. 21
DiDi Richards	Preseason All-Big 12	Oct. 21
Queen Egbo	Preseason All-Big 12	Oct. 21
DiDi Richards	Lieberman Award Preseason Watch List	Nov. 9
D. Carrington	Drysdale Award Preseason Watch List	Nov. 10
NaLyssa Smith	AP Preseason All-America Honorable Mention	Nov. 11
NaLyssa Smith	McClain Award Preseason Watch List	Nov. 12
Queen Egbo	Leslie Award Preseason Watch List	Nov. 13
H. Gusters	Leslie Award Preseason Watch List	Nov. 13
	Naismith Trophy Award Preseason Watch List	
DiDi Richards		
D. Carrington		
	Wade Trophy Award Preseason Watch List	Nov. 17
	John Wooden Award Preseason Top 30	Dec. 1
NaLyssa Smith	Big 12 Player of the Week	Dec. 21
H. Gusters	Big 12 co-Freshman of the Week	Dec. 21
	Wooden Award Midseason Watch List	Jan. 7
	Lieberman Award Finalist	Feb. 1
	Wooden Award Late Season Top 20	Feb. 1
	McClain Award Finalist	Feb. 4
Queen Egbo	Leslie Award Finalist	Feb. 5
	Naismith Trophy Midseason Team	Feb. 9
	Wade Trophy Watch List	Feb. 10
DiDi Richards		Feb. 23
DiDi Richards		March 1
NaLyssa Smith	Katrina McClain Award Final Five	March 4
NaLyssa Smith	Wooden Award National Ballot	March 6

NATIONAL/BIG 12 RANKINGS (thru March 6) **TEAM RANKINGS (NATIONAL TOP 10)** R

Mark

2.74

2.73

145

6.6

54.4

NR

14

15

3

7

21

Cat.	Mark	NF
Assist-to-Turnover Ratio	1.32	14
Assists	497	2
Assists Per Game	21.6	1
Defensive Rebounds/Game	31.5	3
Field Goal Percentage	48.7	5
Field Goal Percentage Def.	.318	1
Offensive Rebounds/Game	16.7	4
Rebound Margin	19.0	1
Rebounds	1,109	4
Rebounds Per Game	48.22	2
Scoring Margin	27.6	3

Player
Moon Ursin
DiDi Richards
DiDi Richards
DiDi Richards
NaLyssa Smith

ASSOCIATED PRESS POLL

(March 1, 2021)

B12 R	<u>Rank</u>	Team	Record	Points	Previous Rank
1	1	UConn (27)	20-1	747	1
1	2	Texas A&M (2)	22-1	703	3
1	3	NC State	17-2	687	2
1	4	Stanford (1)	22-2	672	4
1	5	Louisville	21-2	605	6
1	6	Baylor	19-2	604	7
1	7	South Carolina	19-4	575	5
1	8	Maryland	19-2	565	8
1	9	UCLA	14-4	500	10
1	10	Indiana	16-4	485	11
1	11	Arizona	15-4	431	9
	12	Michigan	13-3	369	12
	13	Arkansas	19-7	367	16
B12R	14	Tennessee	15-6	323	20
2	15	South Florida	14-2	304	13
2	16	Georgia	18-5	252	17
1	17	Kentucky	16-7	227	19
1	18	Gonzaga	21-3	224	21
2	19	Oregon	13-7	201	14
_	20	West Virginia	18-4	199	18
	21	South Dakota State	21-2	163	22
	22	Ohio State	13-6	158	15
	23	Missouri State	18-2	147	23
	24	Rutgers	12-3	120	25
	25	DePaul	14-6	31	24

Others receiving votes: Florida Gulf Coast 22, Stephen F. Austin 16, Marquette 14, Oklahoma State 9, Oregon State 9, Iowa 6, Virginia Tech 6, Georgia Tech 5, Northwestern 4.

AP POLL STREAK

Baylor women's basketball has been included in the Associated Press Top 25 Poll for 334 consecutive weeks, which is second only to UConn, a team that has been ranked for 524-straight weeks. Maryland is third with 209 weeks and South Carolina is fourth with 165 weeks. Baylor has also been ranked in the AP Top 10 for 127 consecutive weeks.

USA TODAY WBCA COACHES POLL

(Released March 2, 2021)

Rank	Team	Record	Pts	1st	Prev	Cha	Hi/Lo
1	CONN	21-1	772	29	1	_	1/5
2	TAM	22-1	725	2	3	1	2/13
3	STAN	22-2	723	0	2	-1	1/6
4	NCST	17.2	671	0	4	_	2/6
5	LOU	21.2	652	0	5	_	1/5
6	BAY	20-2	619	0	7	1	4/9
7	SCAR	19-4	586	0	6	-1	1/7
8	MD	19-2	559	0	8	-	7/14
9	UCLA	14-4	516	0	10	1	4/12
10	IND	16-4	493	0	11	1	10/18
11	ARIZ	15-4	436	0	9	-2	6/13
12	MICH	13-3	407	0	12	-	11/24
13	ARK	19-7	369	0	16	3	10/18
14	USF	14-2	318	0	13	-1	13/NR
15	GONZ	21-3	280	0	19	4	15/25
16	TENN	15-6	262	0	21	5	16/NR
17	MOSU	18-2	243	0	19	2	17/25
18	ORE	13-7	240	0	15	-3	7/18
19	UK	16-7	231	0	17	-2	8/19
20	OSU	13-6	220	0	14	-6	11/22
21	UGA	18-5	219	0	18	-3	18/NR
22	SDST	21-2	143	0	24	2	21/NR
23	WVU	18-4	127	0	22	-1	21/NR
24	FGCU	21-2	77	0	NR	2	24/NR
25	NW	13-6	58	0	25	-	16/25

Others Receiving Votes: Rutgers 53; DePaul 22; Rice 12; Marquette 11; Iowa 7; Dayton 6; North Carolina 4; Oklahoma State 3; Georgia Tech 3; Oregon St. 2; Mississippi State 2; Houston 2; Seton Hall 1; Central Florida 1.

BAYLOR LINEUP INFO	

18-1 1.0 1.0 1.0 0-1

Pct. .944 .922 .900 .929 .952 1.000 1.000 0.0

LINEUP INFO	
2020-21 STARTING 5 C	COMBOS/RECORDS
Richards, Ursin, Oliver T,	Smith, Egbo
Oliver J, Ursin, Oliver T, E	Bickle, Smith
Oliver J, Ursin, Oliver T, S	Smith, Egbo
Smith, Richards, Oliver J,	Ursin, Egbo
Smith, Egbo, Richards, Ur	rsin, Andrews
CAREER RECORD AS A	STARTER
Player	W-L
DiDi Richards	85-5
NaLyssa Smith	47-4
Queen Egbo	27-3
Moon Ursin	26-2
Trinity Oliver	20-1
Jordyn Oliver	3-0
Caitlin Bickle	1-0
Sarah Andrews	0-1
DiDi Richards NaLyssa Smith Queen Egbo Moon Ursin Trinity Oliver Jordyn Oliver Caitlin Bickle	85-5 47-4 27-3 26-2 20-1 3-0 1-0

HEAD TO HE	חע	
		WEST VIRGINIA
	Points Per Game	
48.2	Rebounds Per Game	
735-1510	Field Goals Made-Att	
.487	Field Goal Percentage	455
	3-Point FG Made-Att	
.333	3-Point Percentage	
	Free Throws Made-Att	
.709	Free Throw Percentage	719
	Assists Per Game	
16.3	Turnovers Per Game	
9.9	Steals Per Game	7.3
4.6	Blocks Per Game	3.9
OPPONENT/SI	RIES NOTES	
School:	West Virginia	
Location:	Morgantown, W. Va.	
Nickname:	Mountaineers	
Colors:	Navy & Gold	
Conference:	Big 12	
Website:	WVUSports.com	
Head Coach:	Mike Carey (Salem, 1980, 2	Oth Year)

Kim Mulkey is 18-2 vs. the Mountaineers in her tenure at Baylor, and the Lady Bears are on a seven-game win streak vs. WVU.

Ð



				MILESTO	NEC T		TEC D		C						
BAYLOR'S RECOR	DWH	IEN					1 E J, K		19	the Top 25 away	from the Fr	orroll Contr	or since the 2	010 11 6026	on
	Big 12	2 Ali N	Aulkey Era	INDIVIDUAL Sarah Andrev		noints to rear	h 100 for 1	the season		Baylor is 71-17					
Home	7.1	11.1	337-23	Caitlin Bickle						team, BU is 76-4				• •	о · - р = ч
Away	9-0	10-1	173-53	Queen Eqbo is						• Since the 2010			••		s at the
Neutral	0-0	0-0	115-27	 Jordyn Oliver 		'				Ferrell Center.		,			
Leading at half	14-0	19-0	560-28	 DiDi Richards 		,			ne BU	• Baylor is 322-9	97 (.764) vs.	Big 12 op	ponents in th	e regular sea	son all-
Trailing at half	0-1	0-2	54-67	career list for ass		o ony or taking	9 010 01000		10 20	, time and 295-60		• •	•	0	
Tied at half	2-0	2-0	10-6	Richards is 1		v of 500 for h	er career			 Baylor has bee 				p 25 for 334	l straight
Overtime	0.0	0-0	4-7	NaLyssa Smit				le-dinit scorin	n	weeks.					Ū
November games	0.0	1.0	116-11	Moon Ursin is		0 0		0	.a.	 Baylor has bee 	n ranked in t	the USA To	oday/WBCA T	op 25 for 31	5 straight
December games	2.0	6-1	117-6		20100000					weeks.				•	Ū
January games	5-1	5-1	135-29	TEAM NOTE	S										
February games	7-0	7-0 2-0	142-27	Baylor has out-		its onnonents	in 153 of 1	the last 163	names.						
March games April games	2-0 0-0	2-0 0-0	108-30 7-1	Baylor is 243-1					•						
Television games	0.0 16-1	21.2	330-66	and 40-0 when s		•	•	01 001101 110							
Versus ranked	0.0	0.1	162-73	• In 714 of 728				s have held t	heir						
Versus top 10	0-0	0-0	51-37	opponent at or be											
rorous top 10	0.0	0.0	01-07	those efforts con		•	•	with only ely						VATIONAL RA	
Field Goals				Prior to Jan 16	•			hlemish at hr	nme camo				IN DEFENS	IVE FIELD GO	AL PCT.
Shooting 20-29%	0-0	0-0	4-9	Feb. 6, 2017 vs.									VEAD	MADY	DANK
Shooting 30-39%	1.0	2.0	63-60	games, the 10th-									YEAR 2010-20	(210)	RANK 1 ot
Shooting 40-49%	10-1	12.2	311-30	best in school his		no-win stiedk	III NOAA II	istory and th	0 3000110				2019-20 2018-19	(.310) (.318)	1st 1et
Shooting 50-59%	5-0	5-0	204-1	 Baylor's last no 		ica lass at bar	no camo la	n 13 2014	ve IIConn				2018-19 2017-18	(.318)	1st 1st
Shooting 60-69%	0-0	2-0	40-0	(66-55). Since th									2017-18	(.323)	1st
Higher than opponent	16-0	21-1	588-23	home games at th		,		0					2015-16	(.331)	3rd
Lower than opponent	0-1	0-1	33-81	Baylor is 160-4									2014-15	(.347)	5th
				Center under hea			lice oppolie		iii eii				2013-14	(.362)	19th
Three-Point Field Goals				 In games away 			truo road e	ontoete Ria	12				2012-13	(.328)	4th
Shooting 0-19%	1.0	3-0	84-33	tournament and									2011-12	(.310)	2nd
Shooting 20-29%	3-0	4-1	126-28	Mulkey era again									2010-11	(.323)	1st
Shooting 30-39%	4.1	5-1	148-20	wulkey ela ayalli	St Tallkeu u	hhouseurs mu		y a 00-10 iei	.010 v3.						
Shooting 40-49%	6-0	6-0	125-11	2020-21	GAME-	BY-GAM	E SPEC	CIALTY S	STATIS	TICS					
Shooting 50-59%	1.0	2-0	103-7	GAME (BU/OPP)	PAINT	OFF T/O	2ND CH.	FAST BR.	BENCH	GAME (BU/OPP)	PAINT	OFF T/O	2ND CH.	FAST BR.	BENCH
Shooting 60-69%	1.0	1.0	28-2	Central Arkansas	50/16	18/14	16/8	31/5	28/23	Oklahoma State	46/22	21/20	13/15	16/12	17/7
Shooting 70-79%	0.0	0-0	8-0	at South Florida	44/12	19/12	21/8	10/5	17/24	Kansas State	46/18	17/15	19/10	16/9	27/15
Shooting 80-89%	0-0	0-0	3-0	at Arkansas	44/32 28/22	13/20 17/10	17/6 21/8	13/10	30/8 26/4	at Texas at Kansas	34/18 40/28	23/25 19/10	7/3 22/2	2/2 10/10	13/4 46/31
Shooting 90-99%	0-0	0-0	0-0	at West Virginia Texas Tech	62/20	17/10	20/5	5/2 26/5	42/4	TOTALS	1043/464	480/324	400/164	349/127	652/305
Shooting 100%	0-0	0-0	3-0	Southern	54/18	32/14	35/4	12/8	35/31						
Higher than opponent Lower than opponent	12-1 4-0	16-2 5-0	415-31 194-72	Northwestern St.	86/2	50/10	32/5	33/0	68/6						
	4·0 0·0	0-0	194-72 9-0	McNeese St. TCU	84/4 24/18	56/6 13/11	22/6 16/10	48/0 9/4	61/9 18/11						
Same as opponent	0-0	0-0	5-0	lowa State	40/36	11/6	15/7	8/11	4/25						
Free Throws				Oklahoma State	38/30	16/22	8/11	13/10	20/9						
Shooting 30-39%	0.0	0-0	6-0	Oklahoma	46/16	13/16	15/5	4/9	20/0						
Shooting 40-49%	0.0	0-0	13-4	TCU at lowa State	46/24 42/16	24/10 19/17	11/11 21/5	15/7 7/0	30/17 30/16						
Shooting 50-59%	1.0	2-0	64-14	Kansas	36/12	18/16	21/3	6/2	34/12						
Shooting 60-69%	4.0	6-1	213-35	at Kansas State	24/26	12/13	6/8	8/0	21/8						
Shooting 70-79%	6.0	8-0	187-28	at Texas Tech Texas	56/24 32/24	17/14 13/14	21/10 9/9	23/9 14/0	25/20 19/12						
Shooting 80-89%	5-0	6-0	116-18	at Oklahoma	32/24 42/26	22/19	9/9 12/7	20/7	21/9						
Shooting 90-100%	0.0	0-0	24-4		,_5		,.	_0,,							
Higher than opponent	11.0	12.0	369-44	RECORDS	SFT I	N 2020.2	21								
Lower than opponent	5-1	9-2	246-57												
Same as opponent	0-0	0-0	10-2	TEAM GAME											
				Category		onent, Date)			Record						
Outrebounding opp.	16-0	21-1	543-44	Assists		ST, 12/18/20)			NCAA						
Outrebounded by opp.	0-1	0-1	60-58			ST, 12/18/20)			Big 12						
Rebounds equal	0-0	0-0	21-1		45 (vs. NW	ST, 12/18/20)			Baylor						
Games decided by				INDIVIDUAL GA	ME										
1-5 points	0-1	1-2	52-36												
6-10 points	2.0	2-0	7.30	MISCELLANEO	US RECOR	DS									
11-15 points	2.0	2-0	86-22	Category		onent, Date)			Record						
16-24 points	5-0	5-0	132-12	Pts. B2B Games	253 (NWS)	& McNeese St			Big 12						
25+ points	7-0	11.0	282-3	Pts. B2B Games	253 (NWST	& McNeese St	.)		Big 12						

2020-21 BAYLOR WEEKLY NATIONAL RANKINGS

ASSO Week	CIATED PRESS <i>Date</i>	Rank (1PV)	Week 13	Date 2/15	Rank (1PV) 7	USA T <i>Week</i>	ODAY/COAC <i>Date</i>	HES <i>Rank (1PV)</i>	Week 13	<i>Date</i> 2/23	Rank (1PV) 7
Pre	11/9	4	14	2/22	7	Pre	11/18	4	14	3/2	6
2	11/30	4	15	3/1	6	2	12/8	7	15		
3	12/7	7	16			3	12/15	7	16		
4	12/14	T7	17			4	12/22	6	17		
5	12/21	7	18			5	12/29	6	18		
6	12/28	7	19			6	1/5	6	19		
7	1/4	6	20			7	1/12	6	20		
8	1/11	6				8	1/19	9			
9	1/18	9				9	1/26	8			
10	1/25	9				10	2/2	8			
11	2/1	8				11	2/9	9			
12	2/8	7				12	2/16	8			



2019-20 BAYLOR INDIVIDUAL AWARDS

2019-20 B	AYLOR INDIVIDUAL AWARDS	
Player/Coach	Honor	Date
Kim Mulkey Lauren Cox	2020 Naismith Memorial Basketball Hall of Fame Class WBCA All-American First Team	April 4 April 2
NaLyssa Smith	WBCA All-American Honorable Mention	April 2
Te'a Cooper	WBCA All-American Honorable Mention	April 2
Lauren Cox DiDi Richards	John Wooden Award All-American First Team Naismith Defensive Player of the Year	April 1 April 1
DiDi Richards	WBCA Defensive Player of the Year	March 30
Lauren Cox	USBWA All-American First Team	March 23
Te'a Cooper DiDi Richards	USBWA All-American Honorable Mention Naismith Defensive Player of the Year Finalist	March 23 March 23
Lauren Cox	Citizen Naismith Trophy Finalist	March 20
Lauren Cox	AP All-American First Team	March 19
Te'a Cooper NaLyssa Smith	Honorable Mention AP All-American Honorable Mention AP All-American	March 19 March 19
Kaylin Rice	WBCA Thirty Under 30 Award	March 18
Lauren Cox	Texas MVP (Dave Campbell's Texas Basketball)	March 16
DiDi Richards	Texas Defensive POY (Dave Campbell's Texas Basketball)	
NaLyssa Smith Lauren Cox	TX Soph. of the Year (<i>Dave Campbell's Texas Basketball</i>) TX Senior of the Year (<i>Dave Campbell's Texas Basketball</i>)	
Lauren Cox	All-Texas First Team (<i>Dave Campbell's Texas Basketball</i>)	
NaLyssa Smith	All-Texas First Team (Dave Campbell's Texas Basketball)	
DiDi Richards DiDi Richards	All-Texas Third Team (<i>Dave Campbell's Texas Basketball</i> , All-Texas Def. Team (<i>Dave Campbell's Texas Basketball</i>)	
Lauren Cox	All-Big 12 First Team (Waco Tribune-Herald)	March 11
NaLyssa Smith	All-Big 12 First Team (Waco Tribune-Herald)	March 11
Juicy Landrum	All-Big 12 First Team (Waco Tribune-Herald)	March 11
DiDi Richards Queen Egbo	All-Big 12 First Team (Waco Tribune-Herald) Sixth Woman of the Year (Waco Tribune-Herald)	March 11 March 11
DiDi Richards	Big 12 Defensive Player of the Year (Waco Tribune-Herald	
Te'a Cooper	Newcomer of the Year (Waco Tribune-Herald)	March 11
Kim Mulkey	Big 12 Coach of the Year (Waco Tribune-Herald)	March 11
Bill Brock Te'a Cooper	'A Step Up' Assistant Coaches Hall of Fame WBCA Nancy Lieberman Award Final Five	March 10 March 9
Lauren Cox	AAU James E. Sullivan Award Semifinalist	March 9
Kim Mulkey	Big 12 Coach of the Year	March 9
Lauren Cox	Big 12 Player of the Year	March 9
DiDi Richards Te'a Cooper	Big 12 Defensive Player of the Year Big 12 Co-Newcomer of the Year	March 9 March 9
Queen Egbo	Big 12 Sixth Person of the Year	March 9
Lauren Cox	All-Big 12 First Team (unanimous)	March 9
NaLyssa Smith	All-Big 12 First Team	March 9 March 9
Te'a Cooper DiDi Richards	All-Big 12 First Team All-Big 12 Second Team	March 9 March 9
Juicy Landrum	All-Big 12 Honorable Mention	March 9
DiDi Richards	Big 12 All-Defensive Team (unanimous)	March 9
Lauren Cox Lauren Cox	Big 12 All-Defensive Team (unanimous) CoSIDA Academic All-American Second Team	March 9 March 9
Lauren Cox	Wooden Award National Ballot	March 7
Kim Mulkey	Naismith Coach of the Year Semifinalist	March 4
Lauren Cox Lauren Cox	Citizen Naismith Trophy Semifinalist Big 12 co-Player of the Week	March 3 March 2
DiDi Richards	Naismith Defensive POY Semifinalist	Feb. 25
Lauren Cox	Naismith Defensive POY Semifinalist	Feb. 25
Lauren Cox Moon Ursin	USBWA Pat Summitt Award for Courage	Feb. 25
Caitlin Bickle	Academic All-Big 12 First Team Academic All-Big 12 First Team	Feb. 25 Feb. 25
Lauren Cox	Academic All-Big 12 First Team	Feb. 25
DiDi Richards	Academic All-Big 12 Second Team	Feb. 25
Queen Egbo Lauren Cox	Academic All-Big 12 Second Team CoSIDA Academic All-District	Feb. 25 Feb. 20
Te'a Cooper	Wade Trophy Midseason Team	Feb. 20
Lauren Cox	Wade Trophy Midseason Team	Feb. 20
Kim Mulkey	WBCA 600 Wins Club	Feb. 18
Kim Mulkey Queen Egbo	Naismith Basketball Hall of Fame Finalist Lisa Leslie Award Finalist	Feb. 14 Feb. 14
Lauren Cox	Katrina McClain Award Finalist	Feb. 13
NaLyssa Smith	Naismith Trophy Midseason Team	Feb. 11
Lauren Cox	Naismith Trophy Midseason Team	Feb. 11
Te'a Cooper Te'a Cooper	Nancy Lieberman Award Finalist Dawn Staley Award Late Season Watch List	Feb. 10 Feb. 7
Lauren Cox	Senior CLASS Award Finalist	Feb. 5
Lauren Cox	Wooden Award Late Season Watch List	Feb. 3
DiDi Richards Lauren Cox	Naismith Def. POY Midseason Team Naismith Def. POY Midseason Team	Jan. 23 Jan. 23
Lauren Cox	Senior CLASS Award Nominee	Jan. 20
NaLyssa Smith	Big 12 Player of the Week	Jan. 13
Lauren Cox	Wooden Award Midseason Watch List	Jan. 9
Juicy Landrum Juicy Landrum	Wooden Award Midseason Watch List Big 12 co-Player of the Week	Jan. 9 Dec. 23
Kim Mulkey	Naismith HOF 2020 Class Candidate	Dec. 23 Dec. 19
Lauren Cox	Ann Meyers Drysdale Watch List (USBWA)	Dec. 5
DiDi Richards	Paradise Jam All-Tournament Team	Nov. 30
Queen Egbo Te'a Cooper	Paradise Jam All-Tournament Team Big 12 Player of the Week	Nov. 30 Nov. 18
NaLyssa Smith	NCAAW Starting 5 of the Week	Nov. 15

	NaLyssa Smith	Big 12 co-Playe	r of the W	/eek		Nov. 11	RA
Date April 4	Bill Brock Bill Brock		e gym floo	r named "E	Bill Brock Court" ctee	Nov. 8 Nov. 8	CAF Fie
April 2 April 2							1.
April 2	ATTENDA						2. 3.
April 1 April 1	Baylor ranked			omen's ba	asketball home-	average	4.
arch 30	attendance at 7	•		tha tan	10 ofter missin	a far tha first	5 . 6.
arch 23	 The No7 ran time in nine sea 	•		ine top		y ioi the mat	7.
arch 23 arch 23	 It was the for 			ance rank	ing for Baylor i	n school	8.
arch 20	history				,		9. 10.
arch 19 arch 19							
arch 19	TEAM REC	ORDS					ASS
arch 18 arch 16	GAME						1. 2.
arch 16	3-POINT FIE		-				3.
arch 16	15	vs. Arkansas	s State (Dec. 18, 1	2019)		4. 5.
arch 16 arch 16	PLAYERS IN	DOUBLE FIG	GURES				6.
arch 16	8	vs. Gramblin			2019) <i>5, Landrum 14,</i>	Eabo 1A	7. 8.
arch 16 arch 16					Cooper 12, Urs		9.
arch 11	FEWEST POI	INTS ALLOW	/ED IN	A HALF			10.
arch 11 arch 11	3				019, 1st Half,	51-3)	CLA
arch 11	LARGEST M			•	•		ASS
arch 11 arch 11	53 LARGEST HA	vs. Kansas (VETIME LEA					1
arch 11	36	vs. Oklahom					1. 2.
arch 11	MOST POINT	TS IN A HAL	F (BIG	12 GAN	IE)		3.
arch 10 Aarch 9	63	vs. Oklahom	a, (Feb. 1	22, 2020)		4. 5.
March 9	INDIVIDUA	AL RECOR	DS				6.
Aarch 9 Aarch 9	GAME						7.
Aarch 9	3-POINT FIE	LD GOALS					8.
Aarch 9 Aarch 9	14		um vs.	Arkansa	s State (Dec. 1	8, 2019) *&	10.
Aarch 9	* NCAA Record	& Big 12 Reco	nrd				
Aarch 9 Aarch 9	North Notoru	a big 12 libb	JIG				
Aarch 9	NATIONAL	./BIG 12 R	ANKI	NGS			
Aarch 9 Aarch 9	TEAM RAN	-			10)		
Aarch 9	Cat.	B /:	Mark		NR	B12 R	
Aarch 9 Aarch 7	Assist Turnove Assists Per Gar		1.67 22.1		2 1	1	
March 4	Assists		664		2	1	
Aarch 3 Aarch 2	Blocked Shots	Per Game	6.0		8	2	
Feb. 25	Blocked Shots Defensive Reb.	Por Como	180 30.7		8 4	2 1	
Feb. 25	Field Goal Perce		.501		2	1	
Feb. 25 Feb. 25	FG Pct. Defense		.310		1	1	
Feb. 25	Rebound Margin		+ 13.2		2	1	
Feb. 25 Feb. 25	Rebounds Per C Scoring Defense		43.83 .516		6 2	1	
Feb. 25	Scoring Offense		81.9		7	1	
Feb. 20 Feb. 20	Scoring Margin		+ 30.2		3	1	
Feb. 20	Three Point FG Three Point FG		.257		3 4	1	
Feb. 18 Feb. 14	Won-Lost Pct.	rul.	.391 .933		4 5	1	
Feb. 14					-		
Feb. 13	PLAYER RAN		P 25)			B465	
Feb. 11 Feb. 11	Cat. Assists:Turnove	Player er DiDi Richa	ards	Mark 2.95	NR 6	B12R 1	
Feb. 10	. 1331313. 1 0111010	Juicy Land		2.55	13	3	
Feb. 7 Feb. 5	Assists	DiDi Richa	ards	171	14	1	
Feb. 3	Assists Per Gar			5.7 596	13	1	
Jan. 23 Jan. 23	Field Goal Pct.	NaLyssa S	וווונוו	.586	12	I	
Jan. 20							
Jan. 13							
Jan. 9 Jan. 9							
Dec. 23							
Dec. 19 Dec. 5							
Nov. 30							
Nov. 30 Nov. 18							

BAYLOR RECORDS WATCH

⁸ CAREER LIST

FIELD	GOAL	PERCENTAGE	(200 makes)
TILLD	UUAL	LINGENTAGE	(200 makes)

	.639 Kalani Brown	. (844-1384)	2015-19
	.572 Nina Davis	. (939-1641)	2013-17
	.569 Brittney Griner	. (1247-2190)	2009-13
	.566 Khadijiah Cave	. (431-761)	2013-17
	.557 NaLyssa Smith	. (448-804)2	D18·pres.
	.546 Sophia Young	. (1034-1893)	2002-06
	.542 Beatrice Mompremier	. (220-406)	2015-17
	.541 Destiny Williams	. (386-713)	2010-13
	.535 Queen Egbo	. (308-576)2	018-pres.
D.	.523 Danielle Crockrom	. (727-1391)	1999-02

ASSISTS

122	1313	
	988Niya Johnson	2012-16
	641 Odyssey Sims	2010-14
	525Kristy Wallace	2014-18
	524DiDi Richards	2017-pres.
	493Angela Tisdale	2004-08
i.	457Chelsea Whitaker	2002-05
	455Toya Ellis	
	414^Gaye Pack	1979-82
	407Jessika Stratton	2000-04
0.	398 Sheila Lambert	2000-02

LASS RECORDS - SENIORS

	Name	Yr.	GP	Ast.	Avg.	
	Niya Johnson	15-16	37	321	8.7	
	Chloe Jackson	18-19	38	203	5.3	
	Odyssey Sims	13-14	37	172	4.7	
	Chelsea Whitaker	04-05	33	170	5.2	
	Lara Webb	98-99	31	167	5.4	
	Kristy Wallace	17-18	29	155	5.3	
	DiDi Richards	20.21	21	145	6.6	
	Alexis Jones	16-17	30	143	3.8	
	Kimetria Hayden	12-13	36	143	4.0	
).	Jessika Stratton	03-04	35	137	3.9	

Baylor Lady Bears Basketball | 12-Time Big 12 Regular Season & 10-Time Big 12 Tournament Champions | '05, '12, '19 National Champions | 4 Final Fours | 18 NCAA Tournament Appearances • @BaylorWBB • BaylorBears.com | Page 7

THE LAST TIME A BAYLOR TEAM

馰

Scored 120 Points	
Scored Fewer than 50 Points	
Won by 100 Points	
Won by 70 Points	
Shot 65 pct from the floor	67.9 (57-84) vs. Northwestern State (Dec. 18, 2020)
Shot 60 pct from the floor	
Shot less than 35 pct from the floor	4.8% (24-69) vs. No. 5/6 South Carolina (Nov. 30, 2019)
Shot 70 pct from 3-point range	
Shot less than 20 pct from 3-point range	
Made 10 3-point field goals	
Shot 100 percent from the FT line	6-6, vs. Iowa State (Jan. 28, 2020)
Shot less than 50 pct from the FT line	
Had 70 Rebounds	
Had 60 Rebounds	
Had 30 Offensive Rebounds	
Had 40 Assists	
	2 vs. Texas (Feb. 1, 2014)*
	Nina Davis (32), Odyssey Sims (31) vs. Western Kentucky
	aLyssa Smith (30), Queen Egbo (21), Hannah Gusters (22)
•	vs. Northwestern State (Dec. 18, 2020)
	(21), DiDi Richards (15), Juicy Landrum (14), Queen Egbo (14)
	er (12), Moon Ursin (10) * vs. Grambling State (Nov. 8, 2019)
	(21), DiDi Richards (15), Juicy Landrum (14), Queen Egbo (14)
	oper (12), Moon Ursin (10) vs. Grambling State (Nov. 8, 2019)
	at Texas Tech (Feb. 29, 2000)
	Kalani Brown (13), NaLyssa Smith (11),
-	Queen Egbo (10) vs. Oklahoma State (Mar. 2, 2019)
Had three with double-doubles	Nina Davis (18p/14r), Kalani Brown (14p/10r),
	Kristy Wallace (12p/10r) vs. Texas Tech (March 4, 2017)
Had two with double figure assists	Niya Johnson (14a), Odyssey Sims (13a)
-	
Scored 70 points or more in the first half	
Scored 60 points or more in first half	
Scored 60 pts or more in second half	
Scored 20 points or less in second half	
Failed to make a 3-point field goal	
Defeated a top 10 team	
Lost to a ranked team	
Lost to an unranked team	
Lost to an unranked team at home	
Lost a regular season, non-conference game	
	me
.	
5	. 94-85 (OT) vs. #7/7 Mississippi State (March 26, 2017)
5	
5	
-oot a quadrapio ovor anio guino	

THE LAST TIME A BAYLOR INDIVIDUAL...

Recorded a Triple-Double (Pts/Reb/Ast) Alexis Jones (24p/12r/10a) vs. #20/20 Oklahoma (Jan. 29, 2017)
Recorded a Triple-Double (Pts/Reb/Blk) Brittney Griner (28p/10r/10bl) at West Virginia (March 2, 2013)
Recorded a Double-Double (Pts/Ast)Jordyn Oliver (12p/10a) vs. Northwestern State (Dec. 18, 2020)
Recorded a Double-Double (Reb/Ast)Niya Johnson (10r/19a) vs. McNeese State (Dec. 13, 2015)
Recorded a Double-Double (Pts/Blk)Brittney Griner (28p/10bl) at West Virginia (March 2, 2013)
Had a 20/10 Performance (Pts/Ast) Te'a Cooper (23p/10a) vs. Houston Baptist (Nov. 14, 2019)
Had a 30/10 Performance (Pts/Reb) NaLyssa Smith (30p/15r) vs. Oklahoma State (Jan. 12, 2020)
Had a 20/20 Performance (Pts/Reb) Kalani Brown (20p/23r)at #21/22 Oklahoma State (Feb. 13, 2018)
Had a 30/20 Performance (Pts/Reb)Brittney Griner (33p/22r) vs. #23 Florida State (March 26, 2013)
Had a 40/20 Performance (Pts/Reb) Danielle Crockrom (41p/22r) at Texas A&M (Jan. 20, 2001)
Scored 50 Points Brittney Griner (50) vs. Kansas State (March 4, 2013)
Scored 40 Points Juicy Landrum (42) vs. Arkansas State (Dec. 18, 2019)
Scored 30 PointsNaLyssa Smith (30) vs. Northwestern State (Dec. 18, 2020)
Had 20 ReboundsKalani Brown (23) at #21/22 Oklahoma State (Feb. 13, 2018)
Had 10 Assists Didi Richards (11) vs. Oklahoma State (Feb. 24, 2021)
Had 5 Steals Dijonai Carrington (6) vs. McNeese State (Dec. 19, 2020)
Had 5 Blocked ShotsLauren Cox (5) vs TCU (Feb. 22, 2020)
Had 10 Blocked ShotsBrittney Griner (10) at West Virginia (March 2, 2013)

THE LAST TIME A BAYLOR OPPONENT...

Scored 100 Points	
Scored 90 Points	
Scored Fewer than 30 Points	
Won by 30 Points	
Shot 65 pct from the floor	
Shot 60 pct from the floor	
Shot 50 pct from the floor	52.8% (28-53) by No. 5/6 South Carolina (Nov. 30, 2019)
Shot less than 25 pct from the floor	
Shot 50 pct from 3-point range	50.0% (6-12) by Texas (March 1, 2021)
Shot less than 20 pct from 3-point range	
Made 10 3-point field goals	(12-24) by Iowa State (Jan. 31, 2021)
Shot less than 50 pct from the FT line	
	51 by Kansas (Jan. 19, 2014)
Had 20 Offensive Rebounds	
Had 20 Assists	
Had 20 Turnovers	21 by Kansas State (Feb. 27, 2021)
Had 7 or Fewer Turnovers	7 by Texas (Jan. 31, 2020)
Had 10 Steals	
	10 by Oklahoma (Feb. 21, 2009)
•	Amber Ramirez (23), Chelsea Dunge (22)
	at No. 16/14 Arkansas (Dec. 6, 2020)
···· · ··· · · · · · · · · · · · · · ·	Mercedes Russell (12), Jaime Nared (11)
	by #22/25 Tennessee (Dec. 4, 2016)
	Kansas State (Feb. 27, 2021)
•	
•	f
-	
•	
Failed to make a 3-point field goal	(0-13) by Texas Tech (Feb. 10, 2021)

THE LAST TIME AN OPPONENT INDIVIDUAL... (Dto/Dob)

Had a 30/10 Performance (Pts/Reb)	Maya Moore (34 pts, 12 reb)
	Connecticut (April 4, 2010)
Had a 20/10 Performance (Pts/Reb)	Ashley Jones (27 pts, 12 reb),
	lowa State (Jan. 16, 2021)
Scored 30 Points	
Scored 40 Points	41 by Morgan William, #7/7 Mississippi State (March 26, 2017)
Had 20 Rebounds	
Had 15 Rebounds	
Had 10 Assists	
Had 5 Steals	
Had 5 Blocked Shots	

* School record

^ NCAA record

+ Opponent record



₿ī



17 vs. Indiana **3-Point Field** n/a **3-Point Field** 1 vs. Coppin S Free Throws 9 vs. TCU [2/1 Free Throw Attempts

#2 • G • 6-1 • SR. • 3L • CYPRESS, TEXAS (CYPRESS RANCH HS)

NOTABLE HONORS

- 2020-21 NAISMITH DEFENSIVE PLAYER OF THE YEAR SEMI-FINALIST
- 2020-21 LIEBERMAN AWARD FINAL FIVE
- 2020-21 NAISMITH TROPHY AWARD PRESEASON WATCH LIST
- 2020-21 PRESEASON ALL-BIG 12 TEAM
- 2020 NAISMITH DEFENSIVE PLAYER OF THE YEAR
- 2020 WBCA DEFENSIVE PLAYER OF THE YEAR
- 2020 BIG 12 DEFENSIVE PLAYER OF THE YEAR
- 2020 BIG 12 ALL-DEFENSIVE TEAM (UNANIMOUS)
- 2020 ALL-BIG 12 SECOND TEAM

2020-2021 GAME-BY-GAME STATISTICS

- 2020 ACADEMIC ALL-BIG 12 SECOND TEAM
 - 2020 TEXAS DEFENSIVE PLAYER OF THE YEAR (DAVE CAMPBELL'S)
 - 2020 ALL-TEXAS THIRD TEAM (DAVE CAMPBELL'S)
 - 2020 ALL-TEXAS DEFENSIVE TEAM (DAVE CAMPBELL'S)
 - 2019 NCAA GREENSBORO REGIONAL ALL-TOURNEY TEAM
 - 2019 WACO TRIBUNE DEFENSIVE PLAYER OF THE YEAR
 - 2019 BIG 12 ALL-DEFENSIVE TEAM
 - 2018 BIG 12 ALL-ROOKIE TEAM

DIDI RICHARDS	2020-2021 GAN	IE-BY-G	AM	E ST	ATISTI	CS															
					Tota	al	3-Point	ers	Free th	rows		Rebou	nds								
MAJOR	Opponent	Date	gs	min	fg-fga	pct	3fg-fga	pct	ft-fta	pct	off	def	tot	avg	pf	а	t/o	blk	stl	pts	avg
Communication Studies	at South Fla.	12/01/20		30	1-4	.250	0-0	.000	2-3	.667	0	3	3	3.0	4	7	2	1	2	4	4.0
Communication Studies	at Arkansas	12/06/20	*	37	4-8	.500	0-0	.000	0-2	.000	0	7	7	5.0	3	8	6	0	0	8	6.0
	at West Virginia	12/10/20	*	36	5-10	.500	0-0	.000	0-0	.000	1	2	3	4.3	1	4	2	2	1	10	7.3
CAREER HIGHS	TEXAS TECH	12/14/20	*	20	2-7	.286	0-0	.000	2-2	1.000	1	2	3	4.0	2	4	4	1	1	6	7.0
Points	SOUTHERN U.	12/16/20	*	25	2-3	.667	0-0	.000	0-0	.000	2	2	4	4.0	2	6	1	0	1	4	6.4
25 vs. South Carolina [3/30/19]	NORTHWESTERN ST.	12/18/20	*	19	2-5	.400	0-0	.000	0-1	.000	0	1	1	3.5	0	3	0	0	3	4	6.0
Rebounds	MCNEESE	12/19/20	*	13	6-6	1.000	0-0	.000	2-2	1.000	0	0	0	3.0	0	6	0	0	2	14	7.1
12 vs. lowa State [1/28/20]	at TCU	01/02/21	*	40	4-9	.444	0-0	.000	6-8	.750	1	5	6	3.4	3	7	4	2	1	14	8.0
Assists	IOWA ST.	01/16/21	*	29	4-13	.308	0-0	.000	0-2	.000	1	3	4	3.4	1	10	0	0	3	8	8.0
12, vs. Oklahoma [1/23/21]	at Oklahoma St.	01/20/21	*	38	5-9	.556	0-0	.000	1-3	.333	3	3	6	3.7	1	7	3	1	4	11	8.3
Blocks	OKLAHOMA	01/23/21	*	32	1-5	.200	0-0	.000	3-3	1.000	0	0	0	3.4	3	12	1	0	1	5	8.0
4, vs. Iowa State [1/28/20]	TCU	01/26/21	*	16	1-3	.333	0-0	.000	0-0	.000	0	2	2	3.3	0	6	2	0	1	2	7.5
Steals	at Iowa St.	01/31/21	*	38	3-7	.429	0-0	.000	6-6	1.000	1	3	4	3.3	4	5	1	1	2	12	7.8
<u>6, vs. No. 8/8 Iowa (4/1/19)</u>	KANSAS	02/04/21	*	25	2-4	.500	0-0	.000	3-6	.500	1	2	3	3.3	1	7	2	1	0	7	7.8
Field Goals	at Kansas St.	02/07/21	*	40	2-2	1.000	0-0	.000	3-4	.750	1	1	2	3.2	1	10	2	0	3	7	7.7
11 vs. South Carolina [3/30/19]	at Texas Tech	02/10/21	*	22	4-8	.500	0-0	.000	0-0	.000	2	1	3	3.2	2	6	2	1	1	8	7.8
Field Goal Attempts	TEXAS	02/14/21	*	37	0-4	.000	0-0	.000	2-4	.500	0	3	3	3.2	1	10	3	1	2	2	7.4
17 vs. Indiana [11/29/19]	at Oklahoma	02/21/21	*	35	5-6	.833	0-0	.000	1-2	.500	1	5	6	3.3	5	5	6	0	0	11	7.6
3-Point Field Goals	OKLAHOMA ST.	02/24/21	*	33	2-5	.400	0-0	.000	1-2	.500	0	2	2	3.3	1	11	1	1	1	5	7.5
n/a	KANSAS ST.	02/27/21	*	20	1-4	.250	0-0	.000	0-0	.000	2	3	5	3.4	0	6	2	1	1	2	7.2
3-Point Field Goal Attempts	at Texas	03/01/21	*	37	4-9	.444	0-0	.000	1-2	.500	0	2	2	3.3	2	4	7	0	0	9	7.3
1 vs. Coppin State [11/12/17]	at Kansas	03/06/21	*	12	0-2	.000	0-0	.000	2-2	1.000	0	1	1	3.2	2	1	2	0	0	2	7.0
Free Throws	Totals	00/00/21	21	634	60-133	.451	0-0	.000	35-54	.648	17	53	70	3.2	39 '	145	53	13	30	155	7.0
9 vs. TCU [2/12/20]	10(013		21	004	00-100	.+51	0-0	.000	00-04	.040	.,	55	10	0.2	55	J	55	10	50	100	1.0

Games played: 22 Minutes/game: 28.8 Points/game: 7.0 FG Pct: 45.1 FT Pct: 64.8

MISCELLANEOUS

10 vs. TCU [2/12/20]

Minutes Played

40, multiple times

Double-Figure Rebounds 4 Led Team in Assists 33 Led Team in Steals 34 Led Team in Blocks 12 Double Figure Assists 6 Double-Doubles 4		
Led Team in Assists 33 Led Team in Steals 33 Led Team in Blocks 12 Double Figure Assists 60 DoubleS 64 Led Team in Scoring 64	Double-Figure Scoring	28
Led Team in Steals31Led Team in Blocks12Double Figure Assists12Double-Doubles14Led Team in Scoring14	Double-Figure Rebounds	4
Led Team in Blocks12Double Figure Assists12Double-Doubles12Led Team in Scoring12	Led Team in Assists	39
Double Figure AssistsDouble-DoublesLed Team in Scoring	Led Team in Steals	36
Double-Doubles Led Team in Scoring	Led Team in Blocks	12
Led Team in Scoring	Double Figure Assists	6
0	Double-Doubles	4
Led Team in Rebounds	Led Team in Scoring	2
	Led Team in Rebounds	2

Rebounds/game: 3.2 Assists/game: 6.6 Turnovers/game: 2.4 Assist/turnover ratio: 2.7 Steals/game: 1.4 Blocks/game: 0.6

RICHARDS' CARFER STATISTICS

IIIUIIAI	IDU UNI																			
			Total		3-Point		F-Throw	s		Rebo	ounds	Í							Scori	ng
Season	gp-gs	min/avg	fg-fga	pct	fg-fga	pct	ft-fta	pct	off	def	tot	avg	pf	fo	ast	to	blk	stl	pts	avg
2017-18	33-1	595/18.0	72-153	.471	0-1	.000	25-49	.510	58	83	141	4.3	52	0	53	41	20	28	169	5.1
2018-19	38-38	1023/26.9	118-226	.522	0-0	.000	38-67	.567	66	76	142	3.7	88	1	155	61	17	56	274	7.2
2019-20	30-30	896/29.9	92-185	.497	0-0	.000	62-80	.775	49	97	146	4.9	61	1	171	58	25	52	246	8.2
2020-21	22-21	634/28.8	60-133	.451	0-0	.000	35-54	.648	17	53	70	3.2	39	1	145	53	13	30	155	7.0
TOTAL	123-90	3148/25.6	342-697	.491	0-1	.000	160-250	.640	190	309	499	4.1	240	3	524	213	75	166	844	6.9

#12 • G • 5.6 • SR. • 3L • DESTREHAN, LA. (DESTREHAN HS)

Total



- 2020 ACADEMIC ALL-BIG 12 FIRST TEAM
- 2019 ACADEMIC ALL-BIG 12 FIRST TEAM
- BIG 12 COMMISSIONER'S HONOR ROLL (FALL 2017, FALL 2018, SPRING

2020-2021 GAME-BY-GAME STATISTICS

2019, FALL 2020) • 2018 BIG 12 ALL-ROOKIE TEAM

MOON URSIN

MAJOR Kinesiology **CAREER HIGHS** Points 22 vs. West Virginia [1/18/20] Rebounds 15 at Iowa State [1/31/21] Assists 8 vs. K-State [2/27/21]

8, VS. K-State [2/27/21]
Blocks
2, three times
Steals
4 vs. McNeese State [12/19/20]
Field Goals
<u>9 at TCU [1/2/21]</u>
Field Goal Attempts
15 at TCU [1/2/21]
3-Point Field Goals
3 vs. Nicholls [11/6/18]
3-Point Field Goal Attempts
4, multiple times
Free Throws
6, vs. Kansas [2/4/21]
Free Throw Attempts
8, vs. Texas [2/14/21]
Minutes Played
40, multiple times

MISCELLANEOUS

Double-Figure Scoring	29
Led Team in Steals	9
Led Team in Rebounds	7
Led Team in Assists	7
Led Team in Scoring	5
Led Team in Blocks	4
Double-Figure Rebounds	5
20-Point Games	5
Double-Doubles	4

Opponent	Date	gs	min	fg-fga	pct	3fg-fga	pct	ft-fta	pct	off	def	tot	avg	pf	а	t/o	blk	stl	pts	avg
CENTRAL ARK.	11/25/20	*	27	4-9	.444	1-1	1.000	1-2	.500	1	6	7	7.0	0	4	2	0	1	10	10.0
at South Fla.	12/01/20	*	24	1-4	.250	0-2	.000	1-2	.500	2	3	5	6.0	1	1	2	1	2	3	6.5
at Arkansas	12/06/20	*	28	5-10	.500	2-3	.667	2-2	1.000	0	3	3	5.0	4	4	1	0	0	14	9.0
at West Virginia	12/10/20	*	38	5-13	.385	2-3	.667	0-0	.000	1	7	8	5.8	1	5	3	2	2	12	9.8
TEXAS TECH	12/14/20	*	24	2-5	.400	0-1	.000	0-0	.000	2	5	7	6.0	1	4	1	1	2	4	8.6
SOUTHERN U.	12/16/20	*	24	2-6	.333	0-1	.000	0-0	.000	3	3	6	6.0	1	4	1	1	2	4	7.8
NORTHWESTERN ST.	12/18/20	*	17	3-4	.750	1-2	.500	0-0	.000	0	2	2	5.4	0	7	0	0	1	7	7.7
MCNEESE	12/19/20	*	17	3-6	.500	1-3	.333	0-2	.000	1	1	2	5.0	0	6	0	0	4	7	7.6
at TCU	01/02/21	*	40	9-15	.600	2-3	.667	1-1	1.000	2	8	10	5.6	2	7	2	1	1	21	9.1
IOWA ST.	01/16/21	*	30	6-10	.600	0-0	.000	0-0	.000	0	2	2	5.2	3	3	0	1	0	12	9.4
at Oklahoma St.	01/20/21	*	37	7-14	.500	1-2	.500	5-5	1.000	1	7	8	5.5	1	1	2	0	2	20	10.4
OKLAHOMA	01/23/21	*	31	7-9	.778	0-1	.000	0-0	.000	1	10	11	5.9	0	2	2	0	2	14	10.7
TCU	01/26/21	*	39	9-19	.474	0-3	.000	3-5	.600	3	6	9	6.2	2	5	0	0	1	21	11.5
at Iowa St.	01/31/21	*	40	5-12	.417	1-1	1.000	0-0	.000	4	11	15	6.8	2	6	3	0	1	11	11.4
KANSAS	02/04/21	*	36	5-13	.385	0-2	.000	6-7	.857	6	3	9	6.9	1	3	1	0	1	16	11.7
at Kansas St.	02/07/21	*	38	6-11	.545	2-5	.400	2-2	1.000	2	3	5	6.8	1	4	4	1	2	16	12.0
at Texas Tech	02/10/21	*	25	3-8	.375	1-4	.250	0-0	.000	2	4	6	6.8	1	3	1	0	0	7	11.7
TEXAS	02/14/21	*	38	3-6	.500	0-0	.000	5-8	.625	4	8	12	7.1	4	2	2	0	2	11	11.7
at Oklahoma	02/21/21	*	40	7-15	.467	2-6	.333	1-2	.500	1	3	4	6.9	1	4	3	0	2	17	11.9
OKLAHOMA ST.	02/24/21	*	35	5-10	.500	1-2	.500	0-0	.000	1	6	7	6.9	2	4	2	0	1	11	11.9
KANSAS ST.	02/27/21	*	27	6-11	.545	1-4	.250	2-2	1.000	4	1	5	6.8	1	8	1	0	2	15	12.0
at Texas	03/01/21	*	32	2-8	.250	0-1	.000	2-2	1.000	0	2	2	6.6	5	5	1	0	0	6	11.8
at Kansas	03/06/21	*	23	4-6	.667	0-1	.000	2-2	1.000	0	3	3	6.4	1	4	1	0	0	10	11.7
Totals		23	710	109-224	.487	18-51	.353	33-44	.750	41	107	148	6.4	35	96	35	8	31	269	11.7

3-Pointers Free throws

Games played: 23 Minutes/game: 30.9 Points/game: 11.7 FG Pct: 48.7 3FG Pct: 35.3 FT Pct: 75.0

Rebounds/game: 6.4 Assists/game: 4.2 Turnovers/game: 1.5 Assist/turnover ratio: 2.7 Steals/game: 1.3 Blocks/game: 0.3

Rebounds

URSIN'S CAREER STATISTICS

			Total		3-Point	:	F-Throw	s		Rebo	ounds								Scori	ng
Season	gp-gs	min/avg	fg-fga	pct	fg-fga	pct	ft-fta	pct	off	def	tot	avg	pf	fo	ast	to	blk	stl	pts	avg
2017-18	28-1	294/10.5	33-88	.375	4-24	.167	10-18	.556	20	35	55	2.0	23	0	22	26	1	14	80	2.9
2018-19	38-1	452/11.9	58-116	.500	16-38	.421	20-32	.625	24	64	88	2.3	35	0	55	25	4	20	152	4.0
2019-20	30-3	463/15.4	62-132	.470	12-38	.316	18-28	.643	21	68	89	3.0	25	0	41	23	10	23	154	5.1
2020-21	23-23	710/30.9	109-224	.487	18-51	.353	33-44	.750	41	107	148	6.4	35	1	96	35	8	31	269	11.7
TOTAL	119-28	1919/16.1	262-560	.468	50-151	.331	81-122	.664	106	274	380	3.2	118	1	214	109	23	88	655	5.5





#21 • G • 5-11 • GR-TR • SAN DIEGO, CALIF. (STANFORD)

NOTABLE HONORS

- 2020-21 NAISMITH TROPHY AWARD PRESEASON WATCH LIST
- 2020-21 DRYSDALE AWARD PRESEASON WATCH LIST
- 2020-21 BIG 12 PRESEASON NEWCOMER OF THE YEAR



2020-2021 GAME-BY-GAME STATISTICS

M	۱.۵	UÈ	2	

Sports Management (MEd)

CAREER HIGHS
Points
33, at Tennessee [12/18/18] *
Rebounds
22, vs. UC Riverside [11/7/17] *
Assists
5, multiple times *
Blocks
2 vs. UC Davis [3/23/19] *
2 vs. BYU [3/25/19] *
Steals
6, vs. McNeese State [12/19/20]
Field Goals
11, at Tennessee [12/18/18] *
11, UCLA [1/6/19] *
Field Goal Attempts
22 vs. Oregon [3/10/19] *
3-Point Field Goals
4, at K-State [2/7/21];
4, at Tennessee [12/18/18] *
3-Point Field Goal Attempts
11, at K-State [2/7/21]
Free Throws
12, vs. FGCU [11/23/18] *
Free Throw Attempts
15, vs. FGCU [11/23/18] *
Minutes Played
39, at USC [1/19/18] *
39, UCLA [1/6/19] *

* Accomplished at Stanford

MISCELLANEOUS

Double-Figure Scoring	58
Double-Figure Rebounds	12
Double-Doubles	10
Led BU in Steals	7
Led BU in Blocks	4
Led BU in Scoring	3
Led BU in Rebounding	1

						• • • • • • •														
Opponent	Date	gs	min	fg-fga	pct	3fg-fga	pct	ft-fta	pct	off	def	tot	avg	pf	а	t/o	blk	stl	pts	avg
CENTRAL ARK.	11/25/20		18	3-10	.300	1-5	.200	4-8	.500	1	3	4	4.0	2	3	3	1	3	11	11.0
at South Fla.	12/01/20		11	2-8	.250	0-2	.000	0-0	.000	2	2	4	4.0	2	3	1	1	1	4	7.5
at Arkansas	12/06/20		25	8-16	.500	2-7	.286	6-6	1.000	3	2	5	4.3	5	1	2	0	3	24	13.0
at West Virginia	12/10/20		26	6-13	.462	3-7	.429	4-6	.667	5	2	7	5.0	3	2	4	0	5	19	14.
TEXAS TECH	12/14/20		18	6-11	.545	1-5	.200	0-0	.000	0	2	2	4.4	1	2	1	0	2	13	14.2
SOUTHERN U.	12/16/20		19	1-5	.200	0-2	.000	1-2	.500	0	5	5	4.5	0	1	3	0	1	3	12.3
NORTHWESTERN ST.	12/18/20		18	5-6	.833	2-3	.667	1-2	.500	0	5	5	4.6	2	5	1	1	5	13	12.4
MCNEESE	12/19/20		21	4-11	.364	1-5	.200	0-0	.000	2	5	7	4.9	2	3	2	0	6	9	12.
at TCU	01/02/21		11	2-5	.400	1-3	.333	0-2	.000	0	2	2	4.6	3	1	2	0	1	5	11.2
at Iowa St.	01/31/21		35	7-15	.467	2-6	.333	1-2	.500	1	2	3	4.4	3	4	2	0	3	17	11.8
KANSAS	02/04/21		22	5-12	.417	3-6	.500	4-5	.800	4	3	7	4.6	2	4	4	1	0	17	12.3
at Kansas St.	02/07/21		31	6-16	.375	4-11	.364	0-0	.000	1	3	4	4.6	2	2	2	1	1	16	12.6
at Texas Tech	02/10/21		17	5-9	.556	2-4	.500	0-0	.000	3	1	4	4.5	2	1	1	0	3	12	12.
TEXAS	02/14/21		23	4-11	.364	2-5	.400	3-4	.750	2	5	7	4.7	5	1	5	2	0	13	12.
at Oklahoma	02/21/21		30	7-13	.538	1-6	.167	4-5	.800	0	1	1	4.5	2	1	2	1	0	19	13.0
OKLAHOMA ST.	02/24/21		19	5-10	.500	1-3	.333	1-1	1.000	2	9	11	4.9	0	3	3	0	1	12	12.
KANSAS ST.	02/27/21	*	14	3-8	.375	0-4	.000	0-0	.000	1	1	2	4.7	1	1	2	0	3	6	12.
at Texas	03/01/21		24	4-9	.444	0-2	.000	2-2	1.000	0	3	3	4.6	5	1	2	1	2	10	12.4
at Kansas	03/06/21		18	6-13	.462	4-7	.571	4-4	1.000	3	1	4	4.6	1	2	0	0	1	20	12.
Totals		1	400	89-201	.443	30-93	.323	35-49	.714	30	57	87	4.6	43	41	42	9	41	243	12.8

3-Pointers

Free throws

Rebounds

Total

Games played: 19 Minutes/game: 21.1 Points/game: 12.8 FG Pct: 44.3 3FG Pct: 32.3 FT Pct: 71.4

Rebounds/game: 4.6 Assists/game: 2.2 Turnovers/game: 2.2 Assist/turnover ratio: 1.0 Steals/game: 2.2 Blocks/game: 0.5

CARRING		CAREERS	STATISTI	US I																
			Total		3-Point	:	F-Throw	s		Rebo	ounds								Scori	ng
Season	gp-gs	min/avg	fg-fga	pct	fg-fga	pct	ft-fta	pct	off	def	tot	avg	pf	fo	ast	to	blk	stl	pts	avg
2016-17*	35-0	274/7.8	35-79	.443	5-21	.238	11-19	.579	21	59	80	2.3	36	0	14	24	3	19	86	2.5
2017-18*	32-7	721/22.5	107-267	.401	30-107	.280	39-57	.684	51	127	178	5.6	65	0	58	69	7	46	283	8.8
2018-19*	36-36	1039/28.9	180-397	.453	37-112	.330	108-157	.688	68	201	269	7.5	62	0	56	75	14	40	505	14.0
2019-20*	5-5	75/15.0	17-35	.486	2-7	.286	2-5	.400	7	19	26	5.2	7	0	5	10	3	1	38	7.6
2020-21	19-1	400/21.1	89-201	.443	30-93	.323	35-49	.714	30	57	87	4.6	43	3	41	42	9	41	243	12.8
TOTAL	19-1	400/21.1	89-201	.443	30-93	.323	35-49	.714	30	57	87	4.6	43	3	41	42	9	41	243	12.8
All*	127-49	2509/19.8	428-979	.437	104-340	.306	195-287	.679	177	463	640	5.0	213	3	174	220	36	147	1155	9.1

Opponent

CENTRAL ARK.

at West Virginia

TEXAS TECH

SOUTHERN U.

at Oklahoma St.

OKLAHOMA

at lowa St.

at Kansas St.

at Texas Tech

at Oklahoma

KANSAS ST.

at Texas

at Kansas

Totals

OKLAHOMA ST.

KANSAS

TEXAS

MCNEESE

IOWA ST.

at TCU

TCU

NORTHWESTERN ST.

at South Fla.

at Arkansas



a t/o blk

1

0

1 1

3

1 1

1

1

2 0 2

0

stl

1 2

1

0 10 6.4

0 7 7.1

1

1

2

0

0

0 0

1

1

0 0 0 6.3

0

0

0

1 1

1

0

0 0 0 0 5.6

3

0

0 0 0 4 5.0

pts avg

4

2

6

14 6.9

> 0 5.9

6

3 5.4

4 5.5

0

20

6.7

5.5

6.3

5.6

5.1

#3 • G • 5.9 • RS-JR. • 2L • EULESS, TEXAS (TRINITY HS)

min

25

32

25

14

22

18

18

19

18

13

21

31

21

16

12

9

23

12

28

17

9

16

15

434

20

qs

*

Total

fg-fga

1-3

6-11

2-6

1-3

4-7

6-9

1-2

3-4

0-7

3-5

2-7

7-9

1-4

1-3

0-3

0-1

3-5

0-1

3-5

2-4

1-3

0-4

1-1

48-107

3-Pointers

pct

000

.000

.000

.000

.000

.000

000

.000

.000

.000

.000

.000

000

.000

.000

.000

.000

.000

.000

.000

000

.000

.000

000

3fg-fga

0-0

0-0

0-1

0-0

0-0

0-0

0-0

0-0

0-0

0-0

0-0

0-0

0-0

0-0

0-0

0-0

0-0

0-0

0-0

0-0

0-0

0-0

0-0

0-1

pct

333

.545

.333

.333

.571

.667

500

.750

.000

.600

.286

.778

250

.333

.000

.000

.600

000

.600

.500

.333

.000

1.000

449

Free throws

pct

000

.500

.000

.000

1.000

.000

1 000

1.000

.000

.000

1.000

.000

000

.500

.000

.000

.000

750

.667

.000

000

.000

1.000

.645

ft-fta

0-0

2-4

0-2

0-0

2-2

0-1

4-4

1-1

0-0

0-0

2-2

0-0

0-2

2-4

0-0

0-0

0-0

3-4

2-3

0-0

0-0

0-0

2-2

20-31

Rebounds

tot

4 4.0 3 3 4 0

4

5 4.3 2 0 3 0 0 12 7.3

3 3.9 2 0

5 3.9 5 3 0 0

1

2

3

avg

30

4.0 0

3.9 2

3.8 0

3.6

35 1 0

3.6

3.5

pf

1

def

1

2

1

1

3 4 3.8 3

1 1

1

2 3 3.5 0 0 0 0 0 2 5.3

43 80 3.5 29 31 23 5 17 116 5.0

off

1 2 3

3 2 5 4.0 2 1 2 0 2 14 8.0

3

2

3 2 5 4.2 0 3 0

4

1 3 4 43 0 6 0 0 1 6 71

0 2 2 4.0 0 0 1

2

2 1 3 3.8 2 0 0 0 2 6 6.3

1 4

0 5 5 40 0 3 0 0 2 2 6.5

4 2 6 4.1 1 1 0 1 0 4 6.4

0

0 1

0

1 1


3 2 5 3.6 2 2 3 0 2 8 5.6

2

1

2 2 4 3.5 0 1 1 0 0

37



2019 ACADEMIC ALL-BIG 12 SECOND TEAM

• BIG 12 COMMISSIONER'S HONOR ROLL (SPRING 2018)

2020-2021 GAME-BY-GAME STATISTICS

Date

11/25/20

12/01/20

12/06/20 *

12/10/20

12/14/20

12/16/20

12/18/20

12/19/20

01/02/21

01/16/21

01/20/21

01/23/21

01/26/21

01/31/21

02/04/21

02/07/21

02/10/21

02/14/21

02/21/21

02/24/21

02/27/21

03/01/21

03/06/21

2018 BIG 12 ALL-ROOKIE TEAM

TRINITY OLIVER

MAJOR

CΔ	RFFR	HIGH	(

Games played: 23 Minutes/game: 18.9 Points/game: 5.0 FG Pct: 44.9 3FG Pct: 0.0 FT Pct: 64.5

Rebounds/game: 3.5 Assists/game: 1.3 Turnovers/game: 1.0 Assist/turnover ratio: 1.3 Steals/game: 0.7 Blocks/game: 0.2

MISCELLANEOUS

32, at South Florida {12/1/20]

Double Figure Scoring	5
Led Team in Steals	4
Led Team in Rebounds	1
Led Team in Blocks	1

ULIVEN J	UANEE	n JIAIIC	01160																	
			Total		3-Point	:	F-Throw	s		Rebo	ounds								Scori	ng
Season	gp-gs	min/avg	fg-fga	pct	fg-fga	pct	ft-fta	pct	off	def	tot	avg	pf	fo	ast	to	blk	stl	pts	avg
2017-18	7-0	63/9.0	9-19	.474	0-0	.000	5-9	.556	4	11	15	2.1	3	0	5	2	0	3	23	3.3
2018-19	28-0	170/6.1	13-33	.394	0-0	.000	8-16	.500	16	23	39	1.4	23	0	21	5	1	9	34	1.2
2019-20	23-0	227/9.9	24-46	.522	1-1	1.000	10-13	.769	18	22	40	1.7	13	0	20	11	4	14	59	2.6
2020-21	23-20	434/18.9	48-107	.449	0-1	.000	20-31	.645	37	43	80	3.5	29	1	31	23	5	17	116	5.0
TOTAL	81-20	894/11.0	94-205	.459	1-2	.500	43-69	.623	75	99	174	2.1	68	1	77	41	10	43	232	2.9



Total

NOTABLE HONORS

- 2020 ACADEMIC ALL-BIG 12 FIRST TEAM
- 2019 BIG 12 ALL-ROOKIE TEAM
- COMMISSIONER'S HONOR ROLL (FALL 2018, SPRING 2019, FALL 2019)



2020-2021 GAME-BY-GAME STATISTICS

CAITLIN BICKLE

MAJOR Health Kinesiology & Leisure Studies

Points
14 vs. Central Arkansas [11/25/20]
Rebounds
11 vs. Northwestern St. [12/18/20]
vs. Central Arkansas [11/25/20]
Assists
5 vs. Lamar [11/21/19]
Blocks
3 vs. Georgia [12/4/19]
Steals
4 vs. Central Arkansas [11/25/20]
Field Goals
5 vs. Central Arkansas [11/25/20]
Field Goal Attempts
9, vs. South Carolina [11/30/19]
3-Point Field Goals
2 vs. Southern (11/15/18);
vs. Nicholls [11/6/18]
3-Point Field Goal Attempts
4 multiple times
Free Throws
6 vs. Washington St. (11/28/19)
Free Throw Attempts
7 at Kansas [3/6/21]
vs. Washington St. (11/28/19)
Minutes Played
29 at West Virginia [11/25/20]

MISCELLANEOUS

 Double-Figure Scoring
 5

 Double-Figure Rebounding
 2

 Double-Doubles
 1

 Led Team in Rebounds
 2

 Led Team in Steals
 4

 Led Team in Blocks
 3

 Led Team in Assists
 1

Opponent	Date	gs	min	fg-fga	pct	3fg-fga	pct	ft-fta	pct	off	def	tot	avg	pf	а	t/o	blk	stl	pts	avg
CENTRAL ARK.	11/25/20	*	27	5-6	.833	0-0	.000	4-6	.667	5	6	11	11.0	2	2	0	1	4	14	14.0
at South Fla.	12/01/20		8	0-3	.000	0-2	.000	1-2	.500	0	0	0	5.5	1	1	1	0	2	1	7.5
at Arkansas	12/06/20		17	1-4	.250	0-3	.000	0-0	.000	0	4	4	5.0	0	1	0	0	0	2	5.7
at West Virginia	12/10/20		29	2-8	.250	1-4	.250	2-2	1.000	3	3	6	5.3	2	2	1	1	0	7	6.0
TEXAS TECH	12/14/20		22	2-6	.333	0-0	.000	1-2	.500	1	7	8	5.8	3	3	0	1	1	5	5.8
SOUTHERN U.	12/16/20		18	2-3	.667	0-0	.000	2-2	1.000	3	4	7	6.0	0	2	1	0	0	6	5.8
NORTHWESTERN ST.	12/18/20		18	2-4	.500	0-0	.000	2-2	1.000	5	6	11	6.7	1	3	0	2	0	6	5.9
MCNEESE	12/19/20		22	2-5	.400	0-2	.000	2-2	1.000	1	7	8	6.9	1	1	0	0	2	6	5.9
at TCU	01/02/21		13	2-4	.500	1-1	1.000	0-0	.000	3	1	4	6.6	1	1	1	0	0	5	5.8
OKLAHOMA	01/23/21		2	0-0	.000	0-0	.000	0-0	.000	1	0	1	6.0	1	0	0	0	0	0	5.2
TCU	01/26/21		9	0-1	.000	0-0	.000	0-0	.000	2	3	5	5.9	1	0	0	0	1	0	4.7
at Iowa St.	01/31/21		21	3-6	.500	0-0	.000	2-2	1.000	2	3	5	5.8	2	1	1	0	2	8	5.0
KANSAS	02/04/21		15	4-5	.800	1-1	1.000	0-0	.000	1	5	6	5.8	3	3	1	1	1	9	5.3
at Kansas St.	02/07/21		14	2-3	.667	1-2	.500	0-0	.000	2	1	3	5.6	4	0	2	0	0	5	5.3
at Texas Tech	02/10/21		8	0-1	.000	0-0	.000	0-0	.000	0	1	1	5.3	3	1	0	0	0	0	4.9
TEXAS	02/14/21		6	0-0	.000	0-0	.000	2-2	1.000	0	0	0	5.0	1	0	1	0	0	2	4.8
at Oklahoma	02/21/21		14	0-1	.000	0-0	.000	0-0	.000	1	2	3	4.9	0	0	2	0	0	0	4.5
OKLAHOMA ST.	02/24/21		12	1-3	.333	0-1	.000	0-0	.000	2	2	4	4.8	2	1	2	0	0	2	4.3
KANSAS ST.	02/27/21		15	2-4	.500	1-2	.500	0-0	.000	1	3	4	4.8	0	0	1	1	0	5	4.4
at Texas	03/01/21		6	0-0	.000	0-0	.000	1-2	.500	1	0	1	4.6	2	0	2	0	1	1	4.2
at Kansas	03/06/21		15	4-7	.571	0-0	.000	5-7	.714	3	5	8	4.8	2	1	1	0	0	13	4.6
Totals		1	311	34-74	.459	5-18	.278	24-31	.774	37	63	100	4.8	32	23	17	7	14	97	4.6

3-Pointers Free throws

Games played: 21 Minutes/game: 14.8 Points/game: 4.6 FG Pct: 45.9 3FG Pct: 27.8 FT Pct: 77.4 Rebounds/game: 4.8 Assists/game: 1.1 Turnovers/game: 0.8 Assist/turnover ratio: 1.4 Steals/game: 0.7 Blocks/game: 0.3

BICKLE'S CAREER STATISTICS

			Total		3-Point		F-Throw	s		Rebo	ounds								Scori	ng
Season	gp-gs	min/avg	fg-fga	pct	fg-fga	pct	ft-fta	pct	off	def	tot	avg	pf	fo	ast	to	blk	stl	pts	avg
2018-19	28-0	162/5.8	19-42	.452	6-14	.429	12-18	.667	16	16	32	1.1	14	0	8	15	3	11	56	2.0
2019-20	26-0	235/9.0	29-52	.558	3-11	.273	11-17	.647	14	41	55	2.1	23	0	20	15	5	4	72	2.8
2020-21	21-1	311/14.8	34-74	.459	5-18	.278	24-31	.774	37	63	100	4.8	32	0	23	17	7	14	97	4.6
TOTAL	75-1	708/9.4	82-168	.488	14-43	.326	47-66	.712	67	120	187	2.5	69	0	51	47	15	29	225	3.0

200

1

Rebounds





NOTABLES • 2020-21 LESLIE AWARD FINALIST

- 2020-21 PRESEASON ALL-BIG 12 TEAM • 2020 BIG 12 SIXTH PERSON OF THE YEAR
- 2020 ACADEMIC ALL-BIG 12 SECOND TEAM
- 2020 NAISMITH/WBCA LISA LESLIE AWARD FINALIST
- 2019 BIG 12 ALL-FRESHMAN TEAM (WACO-TRIBUNE HERALD)

2020-2021 GAME-BY-GAME STATISTICS

• COMMISSIONER'S HONOR ROLL (SPRING 2019)

QUEEN EGBO

MAJOR Health, Kinesiology & Leisure Studies

CAREER HIGHS

Points
25 at South Florida [12/1/20]
Rebounds
15, vs. Oklahoma State [1/12/20]
Assists
4, K-State [2/27/21]
Blocks
4 three times
Steals
4, vs. McNeese State [12/19/20]
Field Goals
10, at South Florida [12/1/20];
vs. Northwestern State [12/18/20]
Field Goal Attempts
19, at South Florida [12/1/20]
3-Point Field Goals
n/a
3-Point Field Goal Attempts
2 vs. Arkansas St. [12/18/19]
Free Throws
7 vs. UTRGV[12/31/18]
Free Throw Attempts
12 vs. UTRGV[12/31/18]
Minutes Played
32 at South Florida [12/1/20]

MISCELLANEOUS

Double-Figure Scoring	39
Double-Figure Rebounding	19
Double-Doubles	15
Led Team in Blocks	17
Led Team in Rebounds	14
Led Team in Steals	10
Led Team in Scoring	6
20-Point Games	4

				Total	1	3-Point	ers	Free th	rows		Rebou	nds	1							
Opponent	Date	gs	min	fg-fga	pct	3fg-fga	pct	ft-fta	pct	off	def	tot	avg	pf	а	t/o	blk	stl	pts	avg
at South Fla.	12/01/20	*	32	10-19	.526	0-0	.000	5-6	.833	6	5	11	11.0	2	3	4	3	1	25	25.0
at Arkansas	12/06/20	*	11	2-6	.333	0-0	.000	2-2	1.000	2	5	7	9.0	5	1	4	0	0	6	15.5
at West Virginia	12/10/20	*	14	2-3	.667	0-0	.000	1-1	1.000	1	3	4	7.3	3	0	4	0	1	5	12.0
TEXAS TECH	12/14/20	*	16	4-7	.571	0-0	.000	0-3	.000	3	4	7	7.3	4	0	2	0	1	8	11.0
SOUTHERN U.	12/16/20	*	24	6-12	.500	0-0	.000	3-6	.500	6	5	11	8.0	1	1	0	0	0	15	11.8
NORTHWESTERN ST.	12/18/20	*	21	10-15	.667	0-0	.000	1-2	.500	3	6	9	8.2	0	3	2	1	2	21	13.3
MCNEESE	12/19/20	*	19	6-9	.667	0-0	.000	2-4	.500	2	3	5	7.7	0	1	4	3	4	14	13.4
at TCU	01/02/21	*	12	1-4	.250	0-0	.000	1-2	.500	3	2	5	7.4	3	0	2	2	1	3	12.1
IOWA ST.	01/16/21	*	20	5-9	.556	0-0	.000	1-2	.500	1	4	5	7.1	4	0	1	2	0	11	12.0
at Oklahoma St.	01/20/21	*	26	3-9	.333	0-0	.000	2-4	.500	1	6	7	7.1	4	0	6	2	2	8	11.6
OKLAHOMA	01/23/21	*	24	4-7	.571	0-0	.000	2-2	1.000	4	4	8	7.2	2	2	4	2	0	10	11.5
TCU	01/26/21	*	20	4-7	.571	0-0	.000	1-3	.333	2	3	5	7.0	2	1	3	2	1	9	11.3
at Iowa St.	01/31/21	*	17	3-9	.333	0-0	.000	2-2	1.000	4	2	6	6.9	4	1	6	0	1	8	11.0
KANSAS	02/04/21	*	23	4-11	.364	0-0	.000	1-2	.500	6	5	11	7.2	2	1	2	0	3	9	10.9
at Kansas St.	02/07/21	*	23	0-3	.000	0-0	.000	3-4	.750	2	1	3	6.9	1	0	4	0	3	3	10.3
at Texas Tech	02/10/21	*	24	3-4	.750	0-0	.000	2-2	1.000	4	9	13	7.3	1	2	1	1	0	8	10.2
TEXAS	02/14/21	*	34	5-8	.625	0-0	.000	1-1	1.000	2	10	12	7.6	3	1	5	1	1	11	10.2
at Oklahoma	02/21/21	*	20	1-3	.333	0-0	.000	2-2	1.000	3	3	6	7.5	4	1	1	3	0	4	9.9
OKLAHOMA ST.	02/24/21	*	30	5-12	.417	0-0	.000	3-4	.750	2	7	9	7.6	2	1	3	2	0	13	10.1
KANSAS ST.	02/27/21	*	23	7-9	.778	0-0	.000	5-5	1.000	1	3	4	7.4	1	4	0	2	3	19	10.5
at Texas	03/01/21	*	38	6-9	.667	0-0	.000	1-2	.500	3	11	14	7.7	4	0	4	0	1	13	10.6
at Kansas	03/06/21	*	20	3-7	.429	0-0	.000	4-6	.667	2	9	11	7.9	1	0	2	2	0	10	10.6
Totals		22	491	94-182	.516	0-0	.000	45-67	.672	63	110	173	7.9	53	23	64	28	25	233	10.6

Games played: 22 Minutes/game: 22.3 Points/game: 10.6 FG Pct: 51.6 FT Pct: 67.2

Rebounds/game: 7.9 Assists/game: 1.0 Turnovers/game: 2.9 Assist/turnover ratio: 0.4 Steals/game: 1.1 Blocks/game: 1.3

200

ECDO'C CADEED CTATICTICS

₽ī

Scoring
pts avg
188 5.4
325 10.8
233 10.6
746 8.6



Total

2020 ASSOCIATED PRESS ALL-AMERICA HONORABLE MENTION

• 2019 BIG 12 SIXTH WOMAN OF THE YEAR (WACO-TRIBUNE HERALD)

Rebounds

• 2020 ALL-TEXAS FIRST TEAM (DAVE CAMPBELL'S) 2020 TEXAS SOPHOMORE OF THE YEAR (DAVE CAMPBELL'S)

• 2020 NAISMITH TROPHY MIDSEASON TEAM

• BIG 12 PLAYER OF THE WEK (JAN. 13, 2020)

• BIG 12 CO-PLAYER OF THE WEEK (NOV. 11) • 2019-20 PRESEASON ALL-BIG 12 TEAM

2020 ALL-BIG 12 FIRST TEAM

Free throws



NOTABLES

- 2020-21 WOODEN AWARD NATIONAL BALLOT
- BIG 12 PLAYER OF THE WEEK (DEC. 21, 2020)
- 2020-21 WADE TROPHY MIDSEASON WATCH LIST
- 2020-21 NAISMITH TROPHY AWARD SEMIFINALIST
- 2020-21 MCCLAIN AWARD FINAL FIVE
- 2020-21 PRESEASON ALL-AMERICA HONORABLE MENTION (AP)
- 2020-21 PRESEASON BIG 12 PLAYER OF THE YEAR

2020-2021 GAME-BY-GAME STATISTICS

- 2020-21 PRESEASON ALL-BIG 12 TEAM
- 2020 WBCA ALL-AMERICA HONORABLE MENTION

NALYSSA SMITH

MAJOR **Communication Studies CAREER HIGHS**

Points
30 vs. Northwestern St. [12/18/20]
vs. Oklahoma State [1/12/20]
Rebounds
<u>16 vs. TCU, [1/26/21]</u>
Assists
4, vs. Oklahoma, [1/23/21]
Blocks
4, vs. Central Arkansas [11/25/20]
Steals
3, vs. Southern [12/16/20];
vs. Lamar [11/21/19]
Field Goals
12 at Oklahoma State [1/12/20]
Field Goal Attempts
22 at Texas Tech [2/10/21];
vs. South Carolina [1130/19]
3-Point Field Goals
2 at Texas [3/1/21]
3-Point Field Goal Attempts
3, vs. Central Arkansas [11/25/20]
Free Throws
13 vs. Central Arkansas [11/25/20]
Free Throw Attempts
15 vs. Central Arkansas [11/25/20]
Minutes Played
38, vs. Texas [2/14/21]

MISCELLANEOUS

Double-Figure Scoring	60
Double-Figure Rebounds	27
Double-Doubles	23
Led Team in Rebounds	21
Led Team in Scoring	21
Led Team in Blocks	5
Led Team in Steals	3
20+ Point Games	16
30+ Point Games	2

				1 10101	I	01000		1100 11				nao	I							
Opponent	Date	gs	min	fg-fga	pct	3fg-fga	pct	ft-fta	pct	off	def	tot	avg	pf	а	t/o	blk	stl	pts	avg
CENTRAL ARK.	11/25/20	*	34	6-21	.286	0-3	.000	13-15	.867	6	9	15	15.0	3	2	2	4	0	25	25.0
at South Fla.	12/01/20	*	35	1-10	.100	0-2	.000	4-4	1.000	6	4	10	12.5	2	3	4	1	2	6	15.5
at Arkansas	12/06/20	*	33	7-13	.538	0-0	.000	2-4	.500	2	5	7	10.7	4	1	1	2	2	16	15.7
at West Virginia	12/10/20	*	26	4-10	.400	0-1	.000	2-3	.667	0	6	6	9.5	3	0	1	1	1	10	14.3
TEXAS TECH	12/14/20	*	27	6-9	.667	0-0	.000	9-10	.900	2	7	9	9.4	3	0	3	0	0	21	15.6
SOUTHERN U.	12/16/20	*	23	5-14	.357	0-0	.000	6-10	.600	6	2	8	9.2	3	0	4	1	3	16	15.7
NORTHWESTERN ST.	12/18/20	*	21	12-15	.800	0-0	.000	6-6	1.000	6	2	8	9.0	2	1	3	0	2	30	17.7
MCNEESE	12/19/20	*	17	6-7	.857	0-0	.000	2-4	.500	3	8	11	9.3	3	0	4	1	2	14	17.3
at TCU	01/02/21	*	36	6-14	.429	0-0	.000	6-6	1.000	1	11	12	9.6	3	1	1	1	1	18	17.3
IOWA ST.	01/16/21	*	34	6-15	.400	0-1	.000	2-3	.667	4	8	12	9.8	0	2	3	3	0	14	17.0
at Oklahoma St.	01/20/21	*	40	7-11	.636	0-0	.000	4-4	1.000	2	10	12	10.0	1	2	3	0	0	18	17.1
OKLAHOMA	01/23/21	*	36	8-13	.615	0-0	.000	5-6	.833	3	3	6	9.7	2	4	4	0	1	21	17.4
TCU	01/26/21	*	32	6-7	.857	0-0	.000	6-6	1.000	4	12	16	10.2	1	2	4	0	1	18	17.5
at Iowa St.	01/31/21	*	23	6-14	.429	0-0	.000	8-8	1.000	6	4	10	10.1	4	2	2	0	0	20	17.6
KANSAS	02/04/21	*	34	8-14	.571	0-0	.000	1-3	.333	3	7	10	10.1	0	0	0	0	2	17	17.6
at Kansas St.	02/07/21	*	35	8-12	.667	0-0	.000	1-1	1.000	1	7	8	10.0	2	1	3	0	1	17	17.6
at Texas Tech	02/10/21	*	33	12-22	.545	0-0	.000	4-6	.667	5	8	13	10.2	2	1	3	0	2	28	18.2
TEXAS	02/14/21	*	38	7-16	.438	0-0	.000	0-2	.000	6	2	8	10.1	2	0	0	1	1	14	17.9
at Oklahoma	02/21/21	*	24	7-9	.778	0-0	.000	2-2	1.000	2	3	5	9.8	3	1	2	0	1	16	17.8
OKLAHOMA ST.	02/24/21	*	31	8-14	.571	0-0	.000	4-5	.800	2	7	9	9.8	2	1	5	3	0	20	18.0
KANSAS ST.	02/27/21	*	27	7-11	.636	0-0	.000	2-2	1.000	2	1	3	9.4	1	0	2	0	0	16	17.9
at Texas	03/01/21	*	33	8-11	.727	2-2	1.000	5-5	1.000	1	6	7	9.3	3	1	4	0	3	23	18.1
at Kansas	03/06/21	*	24	9-12	.750	0-0	.000	3-5	.600	7	5	12	9.4	2	2	4	0	1	21	18.2
Totals		23	696	160-294	.544	2-9	.222	97-120	.808.	80	137	217	9.4	51	27	62	18	26	419	18.2

3-Pointers

Games played: 23 Minutes/game: 30.3 Points/game: 18.2 FG Pct: 54.4 3FG Pct: 22.2 FT Pct: 80.8

Rebounds/game: 9.4 Assists/game: 1.2 Turnovers/game: 2.7 Assist/turnover ratio: 0.4 Steals/game: 1.1 Blocks/game: 0.8

SMITH'S CAREER STATISTICS

			Total		3-Point		F-Throw	s		Rebo	ounds								Scori	ng
Season	gp-gs	min/avg	fg-fga	pct	fg-fga	pct	ft-fta	pct	off	def	tot	avg	pf	fo	ast	to	blk	stl	pts	avg
2018-19	38-1	581/15.3	134-247	.543	1-9	.111	49-72	.681	73	120	193	5.1	69	1	15	34	15	15	318	8.4
2019-20	28-27	675/24.1	154-263	.586	0-4	.000	91-122	.746	79	146	225	8.0	63	1	17	45	16	25	399	14.3
2020-21	23-23	696/30.3	160-294	.544	2-9	.222	97-120	.808	80	137	217	9.4	51	0	27	62	18	26	419	18.2
TOTAL	89-51	1952/21.9	448-804	.557	3-22	.136	237-314	.755	232	403	635	7.1	183	2	59	141	49	66	1136	12.8





JORDYN OLIVER

2020-2021 GAME-BY-GAME STATISTICS

MAJOR Pre-Business

Points 15, vs. McNeese State [12/19/20] Rebounds 11, vs. McNeese State [12/19/20] Assists 10, vs. Northwestern St. [12/18/20] Blocks 2 vs. Arkansas State [12/18/19] 2 vs. Washington State [11/28/19] Steals 2 vs. Central Arkansas [11/25/20] 2 vs. Arkansas State [12/18/19] **Field Goals** 6, vs. McNeese State [12/19/20] **Field Goal Attempts** 9 vs. McNeese State [12/19/20] **3-Point Field Goals** 1, twice 3-Point Field Goal Attempts 2 twice Free Throws 4, vs. Grambling State [11/8/19] Free Throw Attempts 6, vs. Grambling State [11/8/19] **Minutes Played** 25, vs. Central Ark. [11/25/20]

MISCELLANEOUS

Double Figure Scoring
Double Figure Rebounding
Double Figure Assists
Double-Doubles
Led Team in Blocks
Led Team in Rebounds
Led Team in Assists

				Tota	al	3-Point	ers	Free thr	ows		Rebou	nds								
Opponent	Date	gs	min	fg-fga	pct	3fg-fga	pct	ft-fta	pct	off	def	tot	avg	pf	а	t/o	blk	stl	pts	a
CENTRAL ARK.	11/25/20	*	25	1-3	.333	0-0	.000	1-2	.500	0	2	2	2.0	0	2	3	0	2	3	3
at South Fla.	12/01/20	*	11	1-1	1.000	0-0	.000	0-0	.000	0	1	1	1.5	0	1	0	0	1	2	2
at Arkansas	12/06/20		6	0-1	.000	0-0	.000	0-0	.000	1	0	1	1.3	0	3	0	0	0	0	
at West Virginia	12/10/20		2	0-0	.000	0-0	.000	0-0	.000	0	0	0	1.0	2	0	1	0	0	0	
TEXAS TECH	12/14/20		20	3-4	.750	0-0	.000	2-4	.500	2	5	7	2.2	1	8	1	0	0	8	2
SOUTHERN U.	12/16/20		16	1-3	.333	0-0	.000	2-3	.667	1	0	1	2.0	1	4	2	0	1	4	2
NORTHWESTERN ST.	12/18/20		19	5-8	.625	0-0	.000	2-3	.667	2	1	3	2.1	1	10	1	0	3	12	
MCNEESE	12/19/20		21	6-9	.667	0-0	.000	3-4	.750	4	7	11	3.3	0	3	2	1	1	15	ļ
OWA ST.	01/16/21		13	2-3	.667	0-0	.000	0-0	.000	3	4	7	3.7	0	1	0	1	0	4	
at Oklahoma St.	01/20/21	*	13	0-1	.000	0-0	.000	0-0	.000	0	0	0	3.3	0	0	1	0	1	0	
OKLAHOMA	01/23/21		9	0-2	.000	0-0	.000	0-0	.000	1	1	2	3.2	1	0	1	0	0	0	
TCU	01/26/21		15	4-5	.800	0-0	.000	0-0	.000	0	0	0	2.9	1	2	1	3	2	8	
KANSAS	02/04/21		15	2-6	.333	0-0	.000	0-0	.000	2	2	4	3.0	1	2	2	1	0	4	
at Kansas St.	02/07/21		2	0-0	.000	0-0	.000	0-0	.000	0	1	1	2.9	0	0	0	0	1	0	
at Texas Tech	02/10/21		8	1-1	1.000	0-0	.000	0-0	.000	0	1	1	2.7	0	3	0	0	0	2	
TEXAS	02/14/21		4	1-2	.500	0-0	.000	0-0	.000	0	0	0	2.6	0	0	0	0	0	2	
at Oklahoma	02/21/21		1	0-1	.000	0-0	.000	0-0	.000	0	0	0	2.4	0	0	0	0	0	0	
OKLAHOMA ST.	02/24/21		5	0-1	.000	0-0	.000	0-0	.000	0	0	0	2.3	0	1	0	0	0	0	
KANSAS ST.	02/27/21		17	1-4	.250	0-0	.000	0-0	.000	1	1	2	2.3	1	1	1	1	0	2	
at Kansas	03/06/21		14	1-2	.500	0-0	.000	1-4	.250	0	3	3	2.3	4	1	0	0	0	3	
Totals		3	236	29-57	.509	0-0	.000	11-20	.550	17	29	46	2.3	13	42	16	7	12	69	

Games played: 20 Minutes/game: 11.8 Points/game: 3.5 FG Pct: 50.9 FT Pct: 55.0

Rebounds/game: 2.3 Assists/game: 2.1 Turnovers/game: 0.8 Assist/turnover ratio: 2.6 Steals/game: 0.6 Blocks/game: 0.4

OLIVER'S CAREER STATISTICS

			Scoring
o ast to	fo ast to	blk stl	pts avg
) 54 26	0 54 26	99	65 2.8
) 42 16	0 42 16	7 12	69 3.5
) 96 42	0 96 42	16 21	134 3.1
)))	fo 0 0 0	54 26 42 16	54 26 9 9 42 16 7 12



#10 • 5-8 • G • SO • TR • PLANO, TEXAS • PLANO WEST HS (UCLA) Notables

• DECLARED ELIGIBLE DEC. 16 IN BLANKET WAIVER BY NCAA

OWENS

JADEN

MAJOR Communication

CAREER HIGHS

Points
15, vs. lowa State [1/16/21]
Rebounds
3, three times *
Assists
8, vs. McNeese State [12/19/20]
Blocks
1, vs. Long Beach St. [11/14/19] *
Steals
3, twice
Field Goals
5, vs. lowa State [1/16/21]
Field Goal Attempts
13, vs. Iowa State [1/16/21]
3-Point Field Goals
4, vs. Iowa State [1/16/21]
3-Point Field Goal Attempts
8, vs. lowa State [1/16/21]
Free Throws
3, three times *
Free Throw Attempts
6, at Washington State [2/21/20] *
Minutes Played
34, vs. Iowa State [1/16/21]

* Accomplished at UCLA

MISCELLANEOUS

Double Figure Scoring Led BU in Scoring Led BU in Assists

2020-2021 GAME-BY-GAME STATISTICS	S
-----------------------------------	---

				Tota	al	3-Poin	ters	Free the	ows		Rebou	nds	1							
Opponent	Date	gs	min	fg-fga	pct	3fg-fga	pct	ft-fta	pct	off	def	tot	avg	pf	а	t/o	blk	stl	pts	avg
NORTHWESTERN ST.	12/18/20		11	1-1	1.000	1-1	1.000	0-0	.000	0	1	1	1.0	1	2	0	0	1	3	3.0
MCNEESE	12/19/20		13	2-3	.667	0-1	.000	0-1	.000	0	2	2	1.5	1	8	1	0	3	4	3.5
IOWA ST.	01/16/21		34	5-13	.385	4-8	.500	1-2	.500	0	0	0	1.0	4	3	1	0	2	15	7.3
at Oklahoma St.	01/20/21		3	1-1	1.000	0-0	.000	0-0	.000	0	0	0	0.8	3	1	1	0	0	2	6.0
OKLAHOMA	01/23/21		8	1-4	.250	0-2	.000	0-0	.000	1	0	1	0.8	0	1	1	0	1	2	5.2
TCU	01/26/21		10	0-0	.000	0-0	.000	0-0	.000	0	0	0	0.7	2	2	0	0	0	0	4.3
KANSAS	02/04/21		4	0-1	.000	0-0	.000	0-0	.000	1	1	2	0.9	1	2	0	0	0	0	3.7
at Texas Tech	02/10/21		11	1-1	1.000	0-0	.000	0-2	.000	0	0	0	0.8	3	3	0	0	2	2	3.5
TEXAS	02/14/21		2	0-0	.000	0-0	.000	0-0	.000	0	0	0	0.7	0	1	0	0	0	0	3.1
OKLAHOMA ST.	02/24/21		4	0-1	.000	0-0	.000	0-0	.000	0	0	0	0.6	0	0	2	0	0	0	2.8
KANSAS ST.	02/27/21		16	1-2	.500	1-1	1.000	0-0	.000	0	1	1	0.6	1	4	1	0	1	3	2.8
at Kansas	03/06/21		17	1-6	.167	1-3	.333	0-0	.000	0	2	2	0.8	1	3	0	0	0	3	2.8
Totals		0	133	13-33	.394	7-16	.438	1-5	.200	2	7	9	0.8	17	30	7	0	10	34	2.8

Games played: 12 Minutes/game: 11.1 Points/game: 2.8 FG Pct: 39.4 3FG Pct: 43.8 FT Pct: 20.0 Rebounds/game: 0.8 Assists/game: 2.5 Turnovers/game: 0.6 Assist/turnover ratio: 4.3 Steals/game: 0.8

OWENS' CAREER STATISTICS

			Total	ĺ	3-Point		F-Throw	s		Rebo	unds								Scorii	ng
Season	gp-gs	min/avg	fg-fga	pct	fg-fga	pct	ft-fta	pct	off	def	tot	avg	pf	fo	ast	to	blk	stl	pts	avg
2019-20*	28-0	268/9.6	21-76	.276	10-42	.238	19-28	.679	5	19	24	0.9	19	0	34	19	1	18	71	2.5
2020-21	12-0	133/11.1	13-33	.394	7-16	.438	1-5	.200	2	7	9	0.8	17	0	30	7	0	10	34	2.8
TOTAL	12-0	133/11.1	13-33	.394	7-16	.438	1-5	.200	2	7	9	0.8	17	0	30	7	0	10	34	2.8
All*	40-0	401/10.0	34-109	.312	17-58	.293	20-33	.606	7	26	33	0.8	36	0	64	26	1	28	105	2.6

201

NOTABLES



#24 • 5.6 • G • FR • HS • IRVING, TEXAS • MACARTHUR HS

2020-2021 GAME-BY-GAME STATISTICS

• 2020-21 PRESEASON BIG 12 FRESHMAN OF THE YEAR

SARAH ANDREWS

MAJOR Undeclared

CAREER HIGHS
Points
18, vs. TCU [1/26/21]
Rebounds
6, vs. Central Arkansas [11/25/20]
Assists
6, vs. Central Arkansas [11/25/20]
Blocks
1, vs. McNeese State [12/19/20]
Steals
3, vs. Northwestern St. [12/18/20]
Field Goals
6 , vs. TCU [1/26/21]
Field Goal Attempts
17, vs. TCU [1/26/21]
3-Point Field Goals
4, vs. TCU [1/26/21]
3-Point Field Goal Attempts
11, vs. TCU [1/26/21]
Free Throws
1, vs. Iowa State [1/16/21]
Free Throw Attempts
2, vs. Iowa State [1/16/21]
Minutes Played
22 at Kansas [3/6/21]
vs. Iowa State [1/16/21]

MISCELLANEOUS

馰

Double Figure Scoring3Led Team in Steals4Led Team in Assists1

				Tota	ı l	3-Poin	tors	Free th			Rebou	nde	I							
Opponent	Date	gs	min	fg-fga	pct	3fg-fga	pct	ft-fta	pct	off	def	tot	avg	pf	а	t/o	blk	stl	pts	avg
CENTRAL ARK.	11/25/20	•	21	2-5	.400	0-2	.000	0-0	.000	2	4	6	6.0	1	6	3	0	2	4	4.0
at South Fla.	12/01/20		11	1-6	.167	0-3	.000	0-0	.000	1	1	2	4.0	2	0	0	0	0	2	3.0
at Arkansas	12/06/20		9	0-3	.000	0-1	.000	0-0	.000	1	3	4	4.0	5	1	2	0	0	0	2.0
at West Virginia	12/10/20		8	0-2	.000	0-0	.000	0-0	.000	0	1	1	3.3	1	1	1	0	0	0	1.5
TEXAS TECH	12/14/20		16	2-3	.667	2-3	.667	0-0	.000	0	2	2	3.0	1	5	3	0	0	6	2.4
SOUTHERN U.	12/16/20		18	3-7	.429	3-5	.600	0-0	.000	0	0	0	2.5	3	4	2	0	1	9	3.5
NORTHWESTERN ST.	12/18/20		19	5-10	.500	2-5	.400	0-0	.000	1	1	2	2.4	0	5	2	0	3	12	4.7
MCNEESE	12/19/20		17	4-10	.400	2-7	.286	0-0	.000	1	1	2	2.4	2	5	0	1	1	10	5.4
at TCU	01/02/21		11	0-1	.000	0-0	.000	0-0	.000	0	0	0	2.1	0	0	1	0	2	0	4.8
IOWA ST.	01/16/21	*	22	0-7	.000	0-2	.000	1-2	.500	0	2	2	2.1	1	2	0	0	0	1	4.4
at Oklahoma St.	01/20/21		8	1-3	.333	1-1	1.000	0-0	.000	0	1	1	2.0	2	0	1	0	0	3	4.3
OKLAHOMA	01/23/21		11	3-6	.500	1-3	.333	0-0	.000	0	0	0	1.8	1	0	0	0	0	7	4.5
TCU	01/26/21		19	6-17	.353	4-11	.364	2-2	1.000	0	0	0	1.7	0	0	1	0	2	18	5.5
at Iowa St.	01/31/21		7	2-4	.500	1-3	.333	0-1	.000	0	0	0	1.6	1	0	0	0	0	5	5.5
KANSAS	02/04/21		6	0-2	.000	0-2	.000	0-0	.000	0	0	0	1.5	1	1	1	0	0	0	5.1
at Kansas St.	02/07/21		0	0-0	.000	0-0	.000	0-0	.000	0	0	0	1.4	0	0	0	0	0	0	4.8
at Texas Tech	02/10/21		14	2-7	.286	0-3	.000	0-0	.000	0	0	0	1.3	2	0	1	0	0	4	4.8
TEXAS	02/14/21		4	0-1	.000	0-0	.000	0-0	.000	0	1	1	1.3	0	0	1	0	0	0	4.5
at Oklahoma	02/21/21		4	1-1	1.000	0-0	.000	0-0	.000	0	2	2	1.3	0	0	1	0	1	2	4.4
OKLAHOMA ST.	02/24/21		7	1-4	.250	1-1	1.000	0-0	.000	0	2	2	1.4	1	0	0	0	2	3	4.3
KANSAS ST.	02/27/21		17	3-6	.500	3-3	1.000	0-0	.000	0	1	1	1.3	1	1	1	0	1	9	4.5
at Texas	03/01/21		11	1-2	.500	0-0	.000	0-0	.000	0	0	0	1.3	0	0	1	0	0	2	4.4
at Kansas	03/06/21		22	0-4	.000	0-3	.000	0-0	.000	0	1	1	1.3	4	3	2	0	2	0	4.2
Totals		1	282	37-111	.333	20-58	.345	3-5	.600	6	23	29	1.3	29	34	24	1	17	97	4.2

Games played: 23 Minutes/game: 12.3 Points/game: 4.2 FG Pct: 33.3 3FG Pct: 34.5 FT Pct: 60.0 Rebounds/game: 1.3 Assists/game: 1.5 Turnovers/game: 1.0 Assist/turnover ratio: 1.4 Steals/game: 0.7 Blocks/game: 0.0

ANDREWS' CAREER STATISTICS

			Total		3-Point		F-Throw	s		Rebo	unds								Scori	ng
Season	gp-gs	min/avg	fg-fga	pct	fg-fga	pct	ft-fta	pct	off	def	tot	avg	pf	fo	ast	to	blk	stl	pts	avg
2020-21	23-1	282/12.3	37-111	.333	20-58	.345	3-5	.600	6	23	29	1.3	29	1	34	24	1	17	97	4.2
TOTAL	23-1	282/12.3	37-111	.333	20-58	.345	3-5	.600	6	23	29	1.3	29	1	34	24	1	17	97	4.2



#20 • 6-5 • C • FR • HS • DALLAS, TEXAS • MACARTHUR HS

- NOTABLES • 2020-21 LESLIE AWARD PRESEASON WATCH LIST
 - BIG 12 CO-FRESHMAN OF THE WEEK (DEC. 21, 2020)

2020-2021 GAME-BY-GAME STATISTICS

HANNAH **GUSTERS**

MAJUK	
Undoolorod	

CAREER HIGHS
Points
22 , vs. Northwestern St. [12/18/20
Rebounds
9, at Kansas [3/6/21]
Assists
1, three times
Blocks
3, vs. Texas Tech [12/14/20]
Steals
1, vs. Southern [12/16/20]
Field Goals
11, vs. Northwestern St. [12/18/20]
Field Goal Attempts
14, vs. Northwestern St. [12/18/20]
3-Point Field Goals

n/a **3-Point Field Goal Attempts** n/a Free Throws 5, vs. McNeese State [12/19/20] Free Throw Attempts

5, vs. McNeese State [12/19/20] Minutes Played 23 vs. Central Arkansas [11/25/20]

4

1

1

1

MISCELLANEOUS

Double Figure Scoring Led Team in Scoring Led Team in Blocks 20+ Point Games

				Tota	al	3-Point	ers	Free th	rows		Rebou	nds								
	Opponent	Date gs	min	fg-fga	pct	3fg-fga	pct	ft-fta	pct	off	def	tot	avg	pf	а	t/o	blk	stl	pts	avg
	CENTRAL ARK.	11/25/20	23	6-8	.750	0-0	.000	1-4	.250	0	2	2	2.0	1	1	1	0	0	13	13.0
	at South Fla.	12/01/20	6	2-2	1.000	0-0	.000	2-2	1.000	1	1	2	2.0	1	0	0	0	0	6	9.5
-	at Arkansas	12/06/20	9	2-4	.500	0-0	.000	0-0	.000	0	1	1	1.7	1	1	2	0	0	4	7.7
	at West Virginia	12/10/20	7	0-1	.000	0-0	.000	0-0	.000	0	0	0	1.3	1	0	1	0	0	0	5.8
	TEXAS TECH	12/14/20	15	5-6	.833	0-0	.000	0-0	.000	0	1	1	1.2	3	1	0	3	0	10	6.6
	SOUTHERN U.	12/16/20	15	6-8	.750	0-0	.000	1-2	.500	0	2	2	1.3	3	0	2	0	1	13	7.7
-	NORTHWESTERN ST.	12/18/20	19	11-14	.786	0-0	.000	0-0	.000	3	2	5	1.9	1	0	2	0	0	22	9.7
	MCNEESE	12/19/20	21	6-7	.857	0-0	.000	5-5	1.000	1	0	1	1.8	2	0	3	1	0	17	10.6
L	at TCU	01/02/21	19	4-6	.667	0-0	.000	0-0	.000	2	6	8	2.4	3	0	3	1	0	8	10.3
	IOWA ST.	01/16/21	5	0-2	.000	0-0	.000	0-0	.000	2	1	3	2.5	2	0	2	0	0	0	9.3
-	at Oklahoma St.	01/20/21	14	4-6	.667	0-0	.000	1-2	.500	1	1	2	2.5	1	1	2	0	0	9	9.3
_	OKLAHOMA	01/23/21	16	5-6	.833	0-0	.000	1-2	.500	2	2	4	2.6	2	1	1	0	0	11	9.4
	TCU	01/26/21	19	2-4	.500	0-0	.000	0-0	.000	0	1	1	2.5	3	0	1	2	1	4	9.0
-	at Iowa St.	01/31/21	3	0-0	.000	0-0	.000	0-0	.000	0	0	0	2.3	1	0	0	0	0	0	8.4
	KANSAS	02/04/21	8	2-2	1.000	0-0	.000	0-0	.000	0	1	1	2.2	1	0	0	0	0	4	8.1
-	at Kansas St.	02/07/21	8	0-1	.000	0-0	.000	0-0	.000	0	0	0	2.1	0	0	0	0	0	0	7.6
	at Texas Tech	02/10/21	15	2-4	.500	0-0	.000	1-2	.500	1	3	4	2.2	2	0	2	0	1	5	7.4
-	TEXAS	02/14/21	2	1-1	1.000	0-0	.000	0-0	.000	1	1	2	2.2	1	0	0	0	0	2	7.1
	at Oklahoma	02/21/21	4	0-0	.000	0-0	.000	0-0	.000	0	0	0	2.1	1	0	0	0	0	0	6.7
-	OKLAHOMA ST.	02/24/21	7	0-2	.000	0-0	.000	0-0	.000	1	1	2	2.1	0	0	0	0	0	0	6.4
	KANSAS ST.	02/27/21	15	1-3	.333	0-0	.000	4-6	.667	2	2	4	2.1	1	0	1	1	1	6	6.4
-	at Texas	03/01/21	3	0-0	.000	0-0	.000	0-0	.000	0	0	0	2.0	1	0	0	0	0	0	6.1
_	at Kansas	03/06/21	20	3-7	.429	0-0	.000	1-2	.500	3	6	9	2.3	3	0	3	1	0	7	6.1
	Totals	0	273	62-94	.660	0-0	.000	17-27	.630	20	34	54	2.3	35	5	26	9	4	141	6.1

Games played: 23 Minutes/game: 11.9 Points/game: 6.1 FG Pct: 66.0

FT Pct: 63.0

Rebounds/game: 2.3 Assists/game: 0.2 Turnovers/game: 1.1 Assist/turnover ratio: 0.2 Steals/game: 0.2 Blocks/game: 0.4

GUSTERS' CAREER STATISTICS

			Total	1	3-Point	1	F-Throw	s		Rebo	unds								Scori	ng
Season	gp-gs	min/avg	fg-fga	pct	fg-fga	pct	ft-fta	pct	off	def	tot	avg	pf	fo	ast	to	blk	stl	pts	avg
2020-21 TOTAL	23-0 23-0	273/11.9 273/11.9	62-94 62-94	.660 .660	0-0 0-0	.000 .000	17-27 17-27	.630 .630	20 20	34 34	54 54	2.3 2.3	35 35	0 0	5 5	26 26	9 9	4 4	141 141	6.1 6.1

200

2020-21 OVERALL STATISTICS

RECORD:	OVERALL	HOME	AWAY	NEUTRAL
ALL GAMES	21-2	11-1	10-1	0-0
CONFERENCE	16-1	7-1	9-0	0-0
NON-CONFERENCE	5-1	4-0	1-1	0-0


2:11

					Total		3-Poir	nt	F-Thro	w		Rebou	unds									
<u>##</u>	Player	gp-gs	min	avg	fg-fga	fg%	3fg-fga	3fg%	ft-fta	ft%	off	def	tot	avg	pf	dq	а	to	blk	stl	pts	avg
01	Smith, NaLyssa	23-23	696	30.3	160-294	.544	2-9	.222	97-120	.808.	80	137	217	9.4	51	0	27	62	18	26	419	18.2
12	Ursin, Moon	23-23	710	30.9	109-224	.487	18-51	.353	33-44	.750	41	107	148	6.4	35	1	96	35	8	31	269	11.7
21	Carrington, DiJonai	19-1	400	21.1	89-201	.443	30-93	.323	35-49	.714	30	57	87	4.6	43	3	41	42	9	41	243	12.8
25	Egbo, Queen	22-22	491	22.3	94-182	.516	0-0	.000	45-67	.672	63	110	173	7.9	53	1	23	64	28	25	233	10.6
02	Richards, DiDi	22-21	634	28.8	60-133	.451	0-0	.000	35-54	.648	17	53	70	3.2	39	1	145	53	13	30	155	7.0
20	Gusters, Hannah	23-0	273	11.9	62-94	.660	0-0	.000	17-27	.630	20	34	54	2.3	35	0	5	26	9	4	141	6.1
03	Oliver, Trinity	23-20	434	18.9	48-107	.449	0-1	.000	20-31	.645	37	43	80	3.5	29	1	31	23	5	17	116	5.0
51	Bickle, Caitlin	21-1	311	14.8	34-74	.459	5-18	.278	24-31	.774	37	63	100	4.8	32	0	23	17	7	14	97	4.6
24	Andrews, Sarah	23-1	282	12.3	37-111	.333	20-58	.345	3-5	.600	6	23	29	1.3	29	1	34	24	1	17	97	4.2
11	Oliver, Jordyn	20-3	236	11.8	29-57	.509	0-0	.000	11-20	.550	17	29	46	2.3	13	0	42	16	7	12	69	3.5
10	Owens, Jaden	12-0	133	11.1	13-33	.394	7-16	.438	1-5	.200	2	7	9	0.8	17	0	30	7	0	10	34	2.8
	Team										35	61	96					7				
	Total	23	4600		735-1510	.487	82-246	.333	321-453	.709	385	724	1109	48.2	376	8	497	376	105	227	1873	81.4
	Opponents	23	4600		419-1316	.318	119-442	.269	281-384	.732	218	453	671	29.2	429	-	230	418	53	164	1238	53.8

TEAM STATISTICS	BU	OPP		Date	Opponent		Score	Att.
SCORING	1873	1238	_	11/25/20	CENTRAL ARK.	W	82-37	2121
Points per game	81.4	53.8		12/01/20	at South Fla.	W	67-62	0
Scoring margin	+27.6	-		12/06/20	at Arkansas	L	78-83	2633
FIELD GOALS-ATT	735-1510	419-1316	*	12/10/20	at West Virginia	W	65-45	121
Field goal pct	.487	.318	*	12/14/20	TEXAS TEČH	W	91-45	2105
3 POINT FG-ATT	82-246	119-442		12/16/20	SOUTHERN U.	W	86-52	2034
3-point FG pct	.333	.269		12/18/20	NORTHWESTERN ST.	W	136-43	2048
3-pt FG made per game	3.6	5.2		12/19/20	MCNEESE	W	117-24	0
FREE THROWS-ATT	321-453	281-384	*	01/02/21	at TCU	W	74-50	1605
Free throw pct	.709	.732	*	01/16/21	IOWA ST.	L	71-75	2247
F-Throws made per game	14.0	12.2	*	01/20/21	at Oklahoma St.	W	77-58	1123
REBOUNDS	1109	671	*	01/23/21	OKLAHOMA	W	84-61	2274
Rebounds per game	48.2	29.2	*	01/26/21	TCU	W	82-49	2261
Rebounding margin	+19.0	-	*	01/31/21	at Iowa St.	W	85-77	1129
ASSISTS	497	230	*	02/04/21	KANSAS	W	83-50	2240
Assists per game	21.6	10.0	*	02/07/21	at Kansas St.	W	64-52	323
TURNOVERS	376	418	*	02/10/21	at Texas Tech	W	82-50	2086
Turnovers per game	16.3	18.2	*	02/14/21	TEXAS	W	60-35	2350
Turnover margin	+1.8	-	*	02/21/21	at Oklahoma	W	77-66	857
Assist/turnover ratio	1.3	0.6	*	02/24/21	OKLAHOMA ST.	W	70-51	2119
STEALS	227	164	*	02/27/21	KANSAS ST.	W	85-49	2203
Steals per game	9.9	7.1	*	03/01/21	at Texas	W	64-57	1028
BLOCKS	105	53	*	03/06/21	at Kansas	W	93-67	400
Blocks per game	4.6	2.3						
ATTENDANCE	24002	11305	*	= Conference	e game			
Home games-Avg/Game	12-2000	11-1028						
Neutral site-Avg/Game	-	0-0						

Score by Periods	1st	2nd	3rd	4th	Totals
Baylor	439	458	512	464	1873
Opponents	282	288	326	342	1238

Ð



				Total		3-Poir	nt	F-Thro	W		Rebou	nds									
ayer	gp-gs	min	avg	fg-fga	fg%	3fg-fga	3fg%	ft-fta	ft%	off	def	tot	avg	pf	dq	а	to	blk	stl	pts	avg
nith, NaLyssa	17-17	533	31.4	123-214	.575	2-4	.500	64-77	.831	51	107	158	9.3	34	0	20	44	9	15	312	18.4
rsin, Moon	17-17	573	33.7	91-185	.492	13-39	.333	29-36	.806	34	89	123	7.2	29	1	70	29	6	21	224	13.2
arrington, DiJonai	13-1	288	22.2	66-145	.455	24-69	.348	23-31	.742	22	35	57	4.4	30	2	25	30	6	22	179	13.8
gbo, Queen	17-17	384	22.6	60-121	.496	0-0	.000	32-47	.681	44	86	130	7.6	45	0	14	50	21	18	152	8.9
chards, DiDi	17-17	510	30.0	45-107	.421	0-0	.000	31-46	.674	15	40	55	3.2	30	1	115	44	12	22	121	7.1
liver, Trinity	17-14	297	17.5	29-72	.403	0-0	.000	13-19	.684	25	32	57	3.4	21	1	21	12	4	12	71	4.2
usters, Hannah	17-0	180	10.6	29-51	.569	0-0	.000	8-14	.571	15	26	41	2.4	26	0	3	16	8	3	66	3.9
ckle, Caitlin	15-0	201	13.4	22-49	.449	5-11	.455	13-17	.765	23	36	59	3.9	27	0	13	15	4	6	62	4.1
ndrews, Sarah	17-1	187	11.0	22-70	.314	13-35	.371	3-5	.600	0	13	13	0.8	16	0	13	15	0	10	60	3.5
liver, Jordyn	14-1	138	9.9	15-32	.469	0-0	.000	3-8	.375	9	18	27	1.9	11	0	19	8	6	4	33	2.4
wens, Jaden	10-0	109	10.9	10-29	.345	6-14	.429	1-4	.250	2	4	6	0.6	15	0	20	6	0	6	27	2.7
eam										23	38	61					7				
otal	17	3400		512-1075	.476	63-172	.366	220-304	.724	263	524	787	46.3	284	5	333	276	76	139	1307	76.9
pponents	17	3400		322-972	.331	85-301	.282	208-285	.730	159	335	494	29.1	300	-	180	281	47	126	937	55.1
	sin, Moon Irrington, DiJonai bo, Queen chards, DiDi ver, Trinity Isters, Hannah ckle, Caitlin drews, Sarah ver, Jordyn vens, Jaden am tal	sin, Moon 17-17 Irrington, DiJonai 13-1 bo, Queen 17-17 chards, DiDi 17-17 ver, Trinity 17-14 Isters, Hannah 17-0 ckle, Caitlin 15-0 drews, Sarah 17-1 ver, Jordyn 14-1 vens, Jaden 10-0 am tal 17	sin, Moon 17-17 573 irrington, DiJonai 13-1 288 bo, Queen 17-17 384 chards, DiDi 17-17 510 ver, Trinity 17-14 297 isters, Hannah 17-0 180 ckle, Caitlin 15-0 201 drews, Sarah 17-1 187 ver, Jordyn 14-1 138 vens, Jaden 10-0 109 am 17 3400	sin, Moon 17-17 573 33.7 irrington, DiJonai 13-1 288 22.2 bo, Queen 17-17 384 22.6 chards, DiDi 17-17 510 30.0 ver, Trinity 17-14 297 17.5 isters, Hannah 17-0 180 10.6 ckle, Caitlin 15-0 201 13.4 drews, Sarah 17-1 187 11.0 ver, Jordyn 14-1 138 9.9 vens, Jaden 10-0 109 10.9 am 17 3400 17	sin, Moon17-1757333.791-185rrington, DiJonai13-128822.266-145bo, Queen17-1738422.660-121chards, DiDi17-1751030.045-107ver, Trinity17-1429717.529-72isters, Hannah17-018010.629-51ckle, Caitlin15-020113.422-49drews, Sarah17-118711.022-70ver, Jordyn14-11389.915-32vens, Jaden10-010910.910-29am173400512-1075	sin, Moon 17-17 573 33.7 91-185 .492 rrington, DiJonai 13-1 288 22.2 66-145 .455 bo, Queen 17-17 384 22.6 60-121 .496 chards, DiDi 17-17 510 30.0 45-107 .421 ver, Trinity 17-14 297 17.5 29-72 .403 isters, Hannah 17-0 180 10.6 29-51 .569 ckle, Caitlin 15-0 201 13.4 22-49 .449 drews, Sarah 17-1 187 11.0 22-70 .314 ver, Jordyn 14-1 138 9.9 15-32 .469 wens, Jaden 10-0 109 10.9 10-29 .345 am 17 3400 512-1075 .476	sin, Moon 17-17 573 33.7 91-185 .492 13-39 irrington, DiJonai 13-1 288 22.2 66-145 .455 24-69 bo, Queen 17-17 384 22.6 60-121 .496 0-0 chards, DiDi 17-17 510 30.0 45-107 .421 0-0 ver, Trinity 17-14 297 17.5 29-72 .403 0-0 isters, Hannah 17-0 180 10.6 29-51 .569 0-0 ckle, Caitlin 15-0 201 13.4 22-49 .449 5-11 drews, Sarah 17-1 187 11.0 22-70 .314 13-35 ver, Jordyn 14-1 138 9.9 15-32 .469 0-0 vens, Jaden 10-0 109 10.9 10-29 .345 6-14 am 17 3400 512-1075 .476 63-172	sin, Moon 17-17 573 33.7 91-185 .492 13-39 .333 irrington, DiJonai 13-1 288 22.2 66-145 .455 24-69 .348 bo, Queen 17-17 384 22.6 60-121 .496 0-0 .000 chards, DiDi 17-17 510 30.0 45-107 .421 0-0 .000 ver, Trinity 17-14 297 17.5 29-72 .403 0-0 .000 ver, Trinity 17-14 297 17.5 29-72 .403 0-0 .000 sters, Hannah 17-0 180 10.6 29-51 .569 0-0 .000 sters, Sarah 17-1 187 11.0 22-70 .314 13-35 .371 ver, Jordyn 14-1 138 9.9 15-32 .469 0-0 .000 vers, Jaden 10-0 109 10.9 10-29 .345 6-14 .429	sin, Moon 17-17 573 33.7 91-185 .492 13-39 .333 29-36 irrington, DiJonai 13-1 288 22.2 66-145 .455 24-69 .348 23-31 bo, Queen 17-17 384 22.6 60-121 .496 0-0 .000 32-47 chards, DiDi 17-17 510 30.0 45-107 .421 0-0 .000 31-46 ver, Trinity 17-14 297 17.5 29-72 .403 0-0 .000 13-19 isters, Hannah 17-0 180 10.6 29-51 .569 0-0 .000 8-14 ckle, Caitlin 15-0 201 13.4 22-49 .449 5-11 .455 13-17 drews, Sarah 17-1 187 11.0 22-70 .314 13-35 .371 3-5 ver, Jordyn 14-1 138 9.9 15-32 .469 0-0 .000 3-8	sin, Moon 17-17 573 33.7 91-185 .492 13-39 .333 29-36 .806 rrington, DiJonai 13-1 288 22.2 66-145 .455 24-69 .348 23-31 .742 bo, Queen 17-17 384 22.6 60-121 .496 0-0 .000 32-47 .681 chards, DiDi 17-17 510 30.0 45-107 .421 0-0 .000 31-46 .674 ver, Trinity 17-14 297 17.5 29-72 .403 0-0 .000 8-14 .571 sters, Hannah 17-0 180 10.6 29-51 .569 0-0 .000 8-14 .571 ckle, Caitlin 15-0 201 13.4 22-49 .449 5-11 .455 13-17 .765 drews, Sarah 17-1 187 11.0 22-70 .314 13-35 .371 3-5 .600 ver, Jordyn 14-1 138 9.9 15-32 .469 0-0 .000 3-8 .37	sin, Moon 17-17 573 33.7 91-185 .492 13-39 .333 29-36 .806 34 urrington, DiJonai 13-1 288 22.2 66-145 .455 24-69 .348 23-31 .742 22 bo, Queen 17-17 384 22.6 60-121 .496 0-0 .000 32-47 .681 44 chards, DiDi 17-17 510 30.0 45-107 .421 0-0 .000 31-46 .674 15 ver, Trinity 17-14 297 17.5 29-72 .403 0-0 .000 13-19 .684 25 isters, Hannah 17-0 180 10.6 29-51 .569 0-0 .000 8-14 .571 15 ckle, Caitlin 15-0 201 13.4 22-49 .449 5-11 .455 13-17 .765 23 drews, Sarah 17-1 187 11.0 22-70 .314 13-35 .371 3-5 .600 0 ver, Jordyn 14-1	sin, Moon 17-17 573 33.7 91-185 .492 13-39 .333 29-36 .806 34 89 rrington, DiJonai 13-1 288 22.2 66-145 .455 24-69 .348 23-31 .742 22 35 bo, Queen 17-17 384 22.6 60-121 .496 0-0 .000 32-47 .681 44 86 chards, DiDi 17-17 510 30.0 45-107 .421 0-0 .000 31-46 .674 15 40 ver, Trinity 17-14 297 17.5 29-72 .403 0-0 .000 13-19 .684 25 32 isters, Hannah 17-0 180 10.6 29-51 .569 0-0 .000 8-14 .571 15 26 ckle, Caitlin 15-0 201 13.4 22-49 .449 5-11 .455 13-17 .765 23 36 drews, Sarah 17-1 187 11.0 22-70 .314 13-35 .371	sin, Moon 17-17 573 33.7 91-185 .492 13-39 .333 29-36 .806 34 89 123 irrington, DiJonai 13-1 288 22.2 66-145 .455 24-69 .348 23-31 .742 22 35 57 bo, Queen 17-17 384 22.6 60-121 .496 0-0 .000 32-47 .681 44 86 130 chards, DiDi 17-17 510 30.0 45-107 .421 0-0 .000 31-46 .674 15 40 55 ver, Trinity 17-14 297 17.5 29-72 .403 0-0 .000 13-19 .684 25 32 57 isters, Hannah 17-0 180 10.6 29-51 .569 0-0 .000 8-14 .571 15 26 41 ckle, Caitlin 15-0 201 13.4 22-49 .449 5-11 .455 13-17 .765 23 36 59 drews, Sarah 17-	sin, Moon 17-17 573 33.7 91-185 .492 13-39 .333 29-36 .806 34 89 123 7.2 rrington, DiJonai 13-1 288 22.2 66-145 .455 24-69 .348 23-31 .742 22 35 57 4.4 bo, Queen 17-17 384 22.6 60-121 .496 0-0 .000 32-47 .681 44 86 130 7.6 chards, DiDi 17-17 510 30.0 45-107 .421 0-0 .000 31-46 .674 15 40 55 3.2 ver, Trinity 17-14 297 17.5 29-72 .403 0-0 .000 13-19 .684 25 32 57 3.4 isters, Hannah 17-0 180 10.6 29-51 .569 0-0 .000 8-14 .571 15 26 41 2.4 ckle, Caitlin 15-0 201 13.4 22-49 .449 5-11 .455 13-17 .765	sin, Moon 17-17 573 33.7 91-185 .492 13-39 .333 29-36 .806 34 89 123 7.2 29 irrington, DiJonai 13-1 288 22.2 66-145 .455 24-69 .348 23-31 .742 22 35 57 4.4 30 bo, Queen 17-17 384 22.6 60-121 .496 0-0 .000 32-47 .681 44 86 130 7.6 45 chards, DiDi 17-17 510 30.0 45-107 .421 0-0 .000 31-46 .674 15 40 55 3.2 30 ver, Trinity 17-14 297 17.5 29-72 .403 0-0 .000 13-19 .684 25 32 57 3.4 21 isters, Hannah 17-0 180 10.6 29-51 .569 0-0 .000 8-14 .571 15 26 41 2.4 26 ckle, Caitlin 15-0 201 13.4 22-7	sin, Moon 17-17 573 33.7 91-185 .492 13-39 .333 29-36 .806 34 89 123 7.2 29 1 urrington, DiJonai 13-1 288 22.2 66-145 .455 24-69 .348 23-31 .742 22 35 57 4.4 30 2 bo, Queen 17-17 384 22.6 60-121 .496 0-0 .000 32-47 .681 44 86 130 7.6 45 0 chards, DiDi 17-17 510 30.0 45-107 .421 0-0 .000 31-46 .674 15 40 55 3.2 30 1 ver, Trinity 17-14 297 17.5 29-72 .403 0-0 .000 8-14 .571 15 26 41 2.4 26 0 sters, Hannah 17-0 180 10.6 29-51 .569 0-0 .000 8-14 .571 15 26 41 2.4 26 0	sin, Moon 17-17 573 33.7 91-185 .492 13-39 .333 29-36 .806 34 89 123 7.2 29 1 70 rrington, DiJonai 13-1 288 22.2 66-145 .455 24-69 .348 23-31 .742 22 35 57 4.4 30 2 25 bo, Queen 17-17 384 22.6 60-121 .496 0-0 .000 32-47 .681 44 86 130 7.6 45 0 14 chards, DiDi 17-17 510 30.0 45-107 .421 0-0 .000 31-46 .674 15 40 55 3.2 30 1 115 ver, Trinity 17-14 297 17.5 29-72 .403 0-0 .000 8-14 .571 15 26 41 2.4 26 0 3 isters, Hannah 17-0 180 10.6 29-51 .569 0-0 .000 8-14 .571 15 26	sin, Moon 17-17 573 33.7 91-185 .492 13-39 .333 29-36 .806 34 89 123 7.2 29 1 70 29 irrington, DiJonai 13-1 288 22.2 66-145 .455 24-69 .348 23-31 .742 22 35 57 4.4 30 2 25 30 bo, Queen 17-17 384 22.6 60-121 .496 0-0 .000 32-47 .681 44 86 130 7.6 45 0 14 50 chards, DiDi 17-17 510 30.0 45-107 .421 0-0 .000 31-46 .674 15 40 55 3.2 30 1 115 44 ver, Trinity 17-14 297 17.5 29-72 .403 0-0 .000 8-14 .571 15 26 41 2.4 26 0 3 16 ckle, Caitlin 15-0 201 13.4 22-70 .314 13-35 <	sin, Moon 17-17 573 33.7 91-185 .492 13-39 .333 29-36 .806 34 89 123 7.2 29 1 70 29 6 rrington, DiJonai 13-1 288 22.2 66-145 .455 24-69 .348 23-31 .742 22 35 57 4.4 30 2 25 30 6 bo, Queen 17-17 384 22.6 60-121 .496 0-0 .000 32-47 .681 44 86 130 7.6 45 0 14 50 21 chards, DiDi 17-17 510 30.0 45-107 .421 0-0 .000 31-46 .674 15 40 55 3.2 30 1 115 44 12 ver, Trinity 17-14 297 17.5 29-72 .403 0-0 .000 8-14 .571 15 26 41 2.4 26 0 3 16 8 sters, Hannah 17-0 180	sin, Moon 17-17 573 33.7 91-185 .492 13-39 .333 29-36 .806 34 89 123 7.2 29 1 70 29 6 21 rirington, DiJonai 13-1 288 22.2 66-145 .455 24-69 .348 23-31 .742 22 35 57 4.4 30 2 25 30 6 22 bo, Queen 17-17 384 22.6 60-121 .496 0-0 .000 32-47 .681 44 86 130 7.6 45 0 14 50 21 18 chards, DiDi 17-17 510 30.0 45-107 .421 0-0 .000 31-46 .674 15 40 55 3.2 30 1 115 44 12 22 yer, Trinity 17-14 297 17.5 29-72 .403 0-0 .000 8-14 .571 15 26 41 2.4 26 0 3 16 8 3 3	sin, Moon 17-17 573 33.7 91-185 .492 13-39 .333 29-36 .806 34 89 123 7.2 29 1 70 29 6 21 224 trington, DiJonai 13-1 288 22.2 66-145 .455 24-69 .348 23-31 .742 22 35 57 4.4 30 2 25 30 6 22 179 bo, Queen 17-17 384 22.6 60-121 .496 0-0 .000 32-47 .681 44 86 130 7.6 45 0 14 50 21 18 152 chards, DiDi 17-17 510 30.0 45-107 .421 0-0 .000 31-46 .674 15 40 55 3.2 30 1 115 44 12 22 121 ver, Trinity 17-14 297 17.5 29-72 .403 0-0 .000 8-14 .571 15 26 41 2.4 26 0

2:11

TEAM STATISTICS	BU	OPP		Date	Opponent		Score	Att.
SCORING	1307	937	*	12/10/20	at West Virginia	W	65-45	121
Points per game	76.9	55.1	*	12/14/20	TEXAS TEČH	W	91-45	2105
Scoring margin	+21.8	-	*	01/02/21	at TCU	W	74-50	1605
FIELD GOALS-ATT	512-1075	322-972	*	01/16/21	IOWA ST.	L	71-75	2247
Field goal pct	.476	.331	*	01/20/21	at Oklahoma St.	W	77-58	1123
3 POINT FG-ATT	63-172	85-301	*	01/23/21	OKLAHOMA	W	84-61	2274
3-point FG pct	.366	.282	*	01/26/21	TCU	W	82-49	2261
3-pt FG made per game	3.7	5.0	*	01/31/21	at Iowa St.	W	85-77	1129
FREE THROWS-ATT	220-304	208-285	*	02/04/21	KANSAS	W	83-50	2240
Free throw pct	.724	.730	*	02/07/21	at Kansas St.	W	64-52	323
F-Throws made per game	12.9	12.2	*	02/10/21	at Texas Tech	W	82-50	2086
REBOUNDS	787	494	*	02/14/21	TEXAS	W	60-35	2350
Rebounds per game	46.3	29.1	*	02/21/21	at Oklahoma	W	77-66	857
Rebounding margin	+17.2	-	*	02/24/21	OKLAHOMA ST.	W	70-51	2119
ASSISTS	333	180	*	02/27/21	KANSAS ST.	W	85-49	2203
Assists per game	19.6	10.6	*	03/01/21	at Texas	W	64-57	1028
TURNOVERS	276	281	*	03/06/21	at Kansas	W	93-67	400
Turnovers per game	16.2	16.5						
Turnover margin	+0.3	-	*	= Conference	aame			

0.6

126

7.4

47

2.8

8672

9-964 0-0

1.2

139

8.2

76

4.5

17799

8-2225

Score by Periods	1st	2nd	3rd	4th	Totals
Baylor	298	333	371	305	1307
Opponents	204	226	247	260	937

Assist/turnover ratio

Steals per game

Blocks per game

Home games-Avg/Game

Neutral site-Avg/Game

ATTENDANCE

STEALS

BLOCKS



LAST FIVE GAMES

RECORD:	OVERALL	HOME	AWAY	NEUTRAL
ALL GAMES	5-0	2-0	3-0	0-0
CONFERENCE	5-0	2-0	3-0	0-0
NON-CONFERENCE	0-0	0-0	0-0	0-0

					Total		3-Poi	nt	F-Thr	w	l	Rebou	nds									
##	Player	gp-gs	min	avg	fg-fga	fg%	3fg-fga	3fg%	ft-fta	ft%	off	def	tot	avg	pf	dq	а	to	blk	stl	pts	avg
01	Smith, NaLyssa	5-5	139	27.8	39-57	.684	2-2	1.000	16-19	.842	14	22	36	7.2	11	0	5	17	3	5	96	19.2
21	Carrington, DiJonai	5-1	105	21.0	25-53	.472	6-22	.273	11-12	.917	6	15	21	4.2	9	1	8	9	2	7	67	13.4
12	Ursin, Moon	5-5	157	31.4	24-50	.480	4-14	.286	7-8	.875	6	15	21	4.2	10	1	25	8	0	5	59	11.8
25	Egbo, Queen	5-5	131	26.2	22-40	.550	0-0	.000	15-19	.789	11	33	44	8.8	12	0	6	10	9	4	59	11.8
02	Richards, DiDi	5-5	137	27.4	12-26	.462	0-0	.000	5-8	.625	3	13	16	3.2	10	1	27	18	2	2	29	5.8
51	Bickle, Caitlin	5-0	62	12.4	7-15	.467	1-3	.333	6-9	.667	8	12	20	4.0	6	0	2	8	1	1	21	4.2
03	Oliver, Trinity	5-4	85	17.0	7-17	.412	0-0	.000	4-5	.800	9	8	17	3.4	3	0	5	4	1	3	18	3.6
24	Andrews, Sarah	5-0	61	12.2	6-17	.353	4-7	.571	0-0	.000	0	6	6	1.2	6	0	4	5	0	6	16	3.2
20	Gusters, Hannah	5-0	49	9.8	4-12	.333	0-0	.000	5-8	.625	6	9	15	3.0	6	0	0	4	2	1	13	2.6
10	Owens, Jaden	3-0	37	12.3	2-9	.222	2-4	.500	0-0	.000	0	3	3	1.0	2	0	7	3	0	1	6	2.0
11	Oliver, Jordyn	4-0	37	9.3	2-8	.250	0-0	.000	1-4	.250	1	4	5	1.3	5	0	3	1	1	0	5	1.3
	Team										6	15	21					6				
	Total	5	1000		150-304	.493	19-52	.365	70-92	.761	70	155	225	45.0	80	3	92	93	21	35	389	77.8
	Opponents	5	1000		101-295	.342	31-95	.326	57-79	.722	45	93	138	27.6	94	-	56	83	9	38	290	58.0
	••																					

TEAM STATISTICS	BU	OPP		Date	Opponent		Score	Att.
SCORING	389	290	,	• 02/21/21	at Oklahoma	W	77-66	857
Points per game	77.8	58.0	,	• 02/24/21	OKLAHOMA ST.	W	70-51	2119
Scoring margin	+19.8	-	,	02/27/21	KANSAS ST.	W	85-49	2203
FIELD GOALS-ATT	150-304	101-295	,	• 03/01/21	at Texas	W	64-57	1028
Field goal pct	.493	.342	,		at Kansas	W	93-67	400
3 POINT FG-ATT	19-52	31-95						
3-point FG pct	.365	.326	ŕ	* = Conference	egame			
3-pt FG made per game	3.8	6.2			0			
FREE THROWS-ATT	70-92	57-79						
Free throw pct	.761	.722						
F-Throws made per game	14.0	11.4						
REBOUNDS	225	138						
Rebounds per game	45.0	27.6						
Rebounding margin	+17.4	-						
ASSISTS	92	56						
Assists per game	18.4	11.2						
TURNOVERS	93	83						
Turnovers per game	18.6	16.6						
Turnover margin	-2.0	-						
Assist/turnover ratio	1.0	0.7						
STEALS	35	38						
Steals per game	7.0	7.6						
BLOCKS	21	9						
Blocks per game	4.2	1.8						
ATTENDANCE	4322	2285						
Home games-Avg/Game	2-2161	3-762						
Neutral site-Avg/Game	-	0-0						

Score by Periods	1st	2nd	3rd	4th	Totals
Baylor	86	97	129	77	389
Opponents	57	67	75	91	290

Ð

2020-21 TEAM GAME-BY-GAME STATISTICS

					I		1		1				I							
•	. (•		Total		3-Point		Free thro			Rebou									
Opponent	Date	Score		fg-fga	pct	3fg-fga	pct	ft-fta	pct	off	def	tot	avg	pf	<u>a</u>	t/o	blk		pts	avg
CENTRAL ARK.	11/25/20	82-37	W	28-65	.431	2-11	.182	24-37	.649	18	42	60	60.0	10	20	15	6	13	82	82.0
at South Fla.	12/01/20	67-62	W	25-68	.368	0-11	.000	17-23	.739	24	26	50	55.0	17	20	16	1	13	67	74.5
at Arkansas	12/06/20	78-83	L	31-71	.437	4-15	.267	12-18	.667	13	38	51	53.7	30	24	22	2	6	78	75.7
at West Virginia	12/10/20	65-45	W	25-63	.397	6-15	.400	9-12	.750	17	31	48	52.2	17	15	19	6	10	65	73.0
TEXAS TECH	12/14/20	91-45	W	36-65	.554	3-9	.333	16-23	.696	15	40	55	52.8	19	30	15	7	7	91	76.6
SOUTHERN U.	12/16/20	86-52	W	34-70	.486	3-8	.375	15-26	.577	27	26	53	52.8	16	22	19	2	10	86	78.2
NORTHWESTERN ST.	12/18/20	136-43	W	57-84	.679	6-11	.545	16-20	.800	24	32	56	53.3	8	45	11	4	21	136	86.4
MCNEESE	12/19/20	117-24	W	48-77	.623	4-18	.222	17-25	.680	16	36	52	53.1	11	33	17	8	25	117	90.2
at TCU	01/02/21	74-50	W	28-65	.431	4-7	.571	14-19	.737	16	36	52	53.0	20	17	17	7	7	74	88.4
IOWA ST.	01/16/21	71-75	L	31-77	.403	4-11	.364	5-11	.455	14	27	41	51.8	17	21	8	7	7	71	86.7
at Oklahoma St.	01/20/21	77-58	W	30-61	.492	2-3	.667	15-20	.750	12	33	45	51.2	16	15	19	4	10	77	85.8
OKLAHOMA	01/23/21	84-61	W	36-61	.590	1-6	.167	11-13	.846	14	26	40	50.2	17	25	14	2	6	84	85.7
TCU	01/26/21	82-49	W	33-67	.493	4-14	.286	12-18	.667	12	36	48	50.1	12	21	12	7	12	82	85.4
at Iowa St.	01/31/21	85-77	W	30-70	.429	4-10	.400	21-25	.840	23	28	51	50.1	22	20	15	2	9	85	85.4
KANSAS	02/04/21	83-50	W	32-73	.438	4-11	.364	15-23	.652	26	30	56	50.5	15	24	14	4	8	83	85.2
at Kansas St.	02/07/21	64-52	W	24-49	.490	7-18	.389	9-11	.818	9	18	27	49.1	11	18	17	2	11	64	83.9
at Texas Tech	02/10/21	82-50	W	36-70	.514	3-11	.273	7-12	.583	18	30	48	49.0	20	20	13	2	11	82	83.8
TEXAS	02/14/21	60-35	W	21-50	.420	2-5	.400	16-25	.640	17	34	51	49.1	18	15	20	5	6	60	82.4
at Oklahoma	02/21/21	77-66	W	31-54	.574	3-12	.250	12-16	.750	12	26	38	48.5	18	14	23	4	6	77	82.2
OKLAHOMA ST.	02/24/21	70-51	W	29-66	.439	3-7	.429	9-12	.750	14	38	52	48.7	10	23	18	7	6	70	81.6
KANSAS ST.	02/27/21	85-49	W	33-65	.508	6-14	.429	13-15	.867	17	25	42	48.4	8	25	13	6	12	85	81.7
at Texas	03/01/21	64-57	W	25-52	.481	2-5	.400	12-15	.800	7	27	34	47.7	22	12	23	1	7	64	80.9
at Kansas	03/06/21	93-67	W	32-67	.478	5-14	.357	24-34	.706	20	39	59	48.2	22	18	16	3	4	93	81.4
Baylor		1873		735-1510	.487	82-246	.333	321-453	.709	385	724	1109	48.2			-		227	1873	81.4
Opponents		1238		419-1316	.318	119-442	.269	281-384	.732	218	453	671	29.2		230			164	1238	53.8

Games played: 23 Points/game: 81.4 FG Pct: 48.7 3FG Pct: 33.3 FT Pct: 70.9 Rebounds/game: 48.2 Assists/game: 21.6 Turnovers/game: 16.3 Assist/turnover ratio: 1.3 Steals/game: 9.9 Blocks/game: 4.6



Opponent	1st	2nd	Score	Mar	Total FG	FG Pct	3-Pointers	3FG Pct	Free Throws	FT Pct	Rebo	unds	Assist	T/Over	Block	Steal	Fouls
CENTRAL ARK.	34/20	48/17	82-37	+45	28-65/13-66	.431/.197	2-11/2-21	.182/.095	24-37/9-12	.649/.750	60/37	+23	20/8	15/16	6/2	13/10	10/25
South Fla.	29/28	38/34	67-62	+5	25-68/20-58	.368/.345	0-11/10-27	.000/.370	17-23/12-16	.739/.750	50/37	+13	20/14	16/18	7/1	13/4	17/21
Arkansas	36/38	42/45	78-83	(5)	31-71/24-65	.437/.369	4-15/5-20	.267/.250	12-18/30-39	.667/.769	51/38	+13	24/5	22/13	2/1	6/10	30/20
West Virginia	28/28	37/17	65-45	+20	25-63/15-54	.397/.278	6-15/2-9	.400/.222	9-12/13-21	.750/.619	48/37	+11	15/7	19/19	6/7	10/7	17/16
TEXAS TECH	40/23	51/22	91-45	+46	36-65/16-57	.554/.281	3-9/3-19	.333/.158	16-23/10-15	.696/.667	55/22	+33	30/7	15/15	7/1	7/8	19/20
SOUTHERN U.	41/19	45/33	86-52	+34	34-70/18-46	.486/.391	3-8/5-17	.375/.294	15-26/11-18	.577/.611	53/21	+32	22/9	19/23	2/1	10/4	16/24
NORTHWESTERN ST.	74/21	62/22	136-43	+93	57-84/15-57	.679/.263	6-11/11-38	.545/.289	16-20/2-2	.800/1000	56/15	+41	45/10	11/29	4/1	21/5	8/18
MCNEESE	52/14	65/10	117-24	+93	48-77/7-52	.623/.135	4-18/1-18	.222/.056	17-25/9-12	.680/.750	52/29	+23	33/4	17/38	8/0	25/5	11/21
TCU	35/23	39/27	74-50	+24	28-65/16-61	.431/.262	4-7/5-14	.571/.357	14-19/13-20	.737/.650	52/33	+19	17/9	17/17	7/4	7/10	20/21
IOWA ST.	33/34	38/41	71-75	(4)	31-77/27-64	.403/.422	4-11/8-27	.364/.296	5-11/13-17	.455/.765	41/45	(4)	21/13	8/14	7/3	7/1	17/13
Oklahoma St.	37/23	40/35	77-58	+19	30-61/21-63	.492/.333	2-3/4-10	.667/.400	15-20/12-19	.750/.632	45/34	+11	15/12	19/19	4/3	10/12	16/18
OKLAHOMA	45/23	39/38	84-61	+23	36-61/20-50	.590/.400	1-6/5-22	.167/.227	11-13/16-17	.846/.941	40/14	+26	25/9	14/13	2/0	6/5	17/11
TCU	36/23	46/26	82-49	+33	33-67/19-65	.493/.292	4-14/3-21	.286/.143	12-18/8-13	.667/.615	48/36	+12	21/9	12/16	7/0	12/8	12/17
Iowa St.	47/41	38/36	85-77	+8	30-70/21-56	.429/.375	4-10/12-24	.400/.500	21-25/23-24	.840/.958	51/26	+25	20/15	15/14	2/7	9/7	22/20
KANSAS	38/28	45/22	83-50	+33	32-73/17-49	.438/.347	4-11/7-20	.364/.350	15-23/9-15	.652/.600	56/25	+31	24/14	14/18	4/1	8/8	15/23
Kansas St.	37/26	27/26	64-52	+12	24-49/20-47	.490/.426	7-18/4-15	.389/.267	9-11/8-9	.818/.889	27/26	+1	18/17	17/21	2/4	11/10	11/11
Texas Tech	39/17	43/33	82-50	+32	36-70/14-50	.514/.280	3-11/0-13	.273/.000	7-12/22-26	.583/.846	48/27	+21	20/5	13/16	2/5	11/6	20/15
TEXAS	33/17	27/18	60-35	+25	21-50/15-61	.420/.246	2-5/1-12	.400/.083	16-25/4-10	.640/.400	51/31	+20	15/7	20/16	5/3	6/6	18/21
Oklahoma	42/42	35/24	77-66	+11	31-54/25-56	.574/.446	3-12/8-22	.250/.364	12-16/8-13	.750/.615	38/19	+19	14/13	23/18	4/1	6/8	18/18
OKLAHOMA ST.	35/21	35/30	70-51	+19	29-66/20-73	.439/.274	3-7/5-22	.429/.227	9-12/6-9	.750/.667	52/42	+10	23/11	18/14	7/1	6/11	10/14
KANSAS ST.	40/19	45/30	85-49	+36	33-65/18-54	.508/.333	6-14/7-18	.429/.389	13-15/6-8	.867/.750	42/25	+17	25/15	13/21	6/4	12/6	8/14
Texas	24/22	40/35	64-57	+7	25-52/16-50	.481/.320	2-5/6-12	.400/.500	12-15/19-23	.800/.826	34/28	+6	12/9	23/19	1/2	7/6	22/20
Kansas	42/20	51/47	93-67	+26	32-67/22-62	.478/.355	5-14/5-21	.357/.238	24-34/18-26	.706/.692	59/24	+35	18/8	16/11	3/1	4/7	22/28

Note: Game totals are displayed in the format TEAM/OPPONENT for each category

Ð



Opponent - GAME HIGHS

2020-21 SUPERLATIVES

Baylor - TEAM GAME HIGHS

POINTS	136		NORTHWESTERN ST. (12/18/20)	POINTS	83		at Arkansas (12/06/20)
	117		MCNEESE (12/19/20)		77		at Iowa St. (01/31/21)
FIELD GOALS MADE	57		NORTHWESTERN ST. (12/18/20)	FIELD GOALS MADE	27		IOWA ST. (01/16/21)
FIELD GOAL ATTEMPTS	84		NORTHWESTERN ST. (12/18/20)	FIELD GOAL ATTEMPTS	73		OKLAHOMA ST. (02/24/21)
FIELD GOAL PERCENTAGE	.679	(57-84)	NORTHWESTERN ST. (12/18/20)	FIELD GOAL PERCENTAGE	.446	(25-56)	at Oklahoma (02/21/21)
3 PT FIELD GOALS MADE	7		at Kansas St. (02/07/21)	3 PT FIELD GOALS MADE	12	. ,	at Iowa St. (01/31/21)
3 PT FG ATTEMPTS	18		at Kansas St. (02/07/21)	3 PT FG ATTEMPTS	38		NORTHWESTERN ST. (12/18/20)
	18		MCNEESE (12/19/20)	3 PT FG PERCENTAGE	.500	(12-24)	at Iowa St. (01/31/21)
3 PT FG PERCENTAGE	.667	(2-3)	at Oklahoma St. (01/20/21)		.500	(6-12)	at Texas (03/01/21)
FREE THROWS MADE	24		at Kansas (03/06/21)	FREE THROWS MADE	30		at Arkansas (12/06/20)
	24		CENTRAL ARK. (11/25/20)	FREE THROW ATTEMPTS	39		at Arkansas (12/06/20)
FREE THROW ATTEMPTS	37		CENTRAL ARK. (11/25/20)	FREE THROW PERCENTAGE	1.000	(2-2)	NORTHWESTERN ST. (12/18/20)
FREE THROW PERCENTAGE	.867	(13-15)	KANSAS ST. (02/27/21)	REBOUNDS	45		IOWA ST. (01/16/21)
REBOUNDS	60	,	CENTRAL ARK. (11/25/20)	ASSISTS	17		at Kansas St. (02/07/21)
ASSISTS	45		NORTHWESTERN ST. (12/18/20)	STEALS	12		at Oklahoma St. (01/20/21)
STEALS	25		MCNEESE (12/19/20)	BLOCKED SHOTS	7		at Iowa St. (01/31/21)
BLOCKED SHOTS	8		MCNEESE (12/19/20)		7		at West Virginia (12/10/20)
TURNOVERS	23		at Texas (03/01/21)	TURNOVERS	38		MCNEESE (12/19/20)
	23		at Oklahoma (02/21/21)	FOULS	28		at Kansas (03/06/21)
FOULS	30		at Arkansas (12/06/20)				

			Baylor - GAME LOWS			a	pponent - GAME LOWS
POINTS	60		TEXAS (02/14/21)	POINTS	24		MCNEESE (12/19/20)
	64		at Kansas St. (02/07/21)		35		TEXAS (02/14/21)
	64		at Texas (03/01/21)	FIELD GOALS MADE	7		MCNEESE (12/19/20)
FIELD GOALS MADE	21		TEXAS (02/14/21)	FIELD GOAL ATTEMPTS	46		SOUTHERN U. (12/16/20)
FIELD GOAL ATTEMPTS	49		at Kansas St. (02/07/21)	FIELD GOAL PERCENTAGE	.135	(7-52)	MCNEESE (12/19/20)
FIELD GOAL PERCENTAGE	.368	(25-68)	at South Fla. (12/01/20)	3 PT FIELD GOALS MADE	0		at Texas Tech (02/10/21)
3 PT FIELD GOALS MADE	0	(/	at South Fla. (12/01/20)	3 PT FG ATTEMPTS	9		at West Virginia (12/10/20)
3 PT FG ATTEMPTS	3		at Oklahoma St. (01/20/21)	3 PT FG PERCENTAGE	.000	(0-13)	at Texas Tech (02/10/21)
3 PT FG PERCENTAGE	.000	(0-11)	at South Fla. (12/01/20)	FREE THROWS MADE	2		NORTHWESTERN ST. (12/18/20)
FREE THROWS MADE	5	(-)	IOWA ST. (01/16/21)	FREE THROW ATTEMPTS	2		NORTHWESTERN ST. (12/18/20)
FREE THROW ATTEMPTS	11		IOWA ST. (01/16/21)	FREE THROW PERCENTAGE	.400	(4-10)	TEXAS (02/14/21)
	11		at Kansas St. (02/07/21)	REBOUNDS	14		OKLAHOMA (01/23/21)
FREE THROW PERCENTAGE	.455	(5-11)	IOWA ST. (01/16/21)	ASSISTS	4		MCNEESE (12/19/20)
REBOUNDS	27	(••••)	at Kansas St. (02/07/21)	STEALS	1		IOWA ST. (01/16/21)
ASSISTS	12		at Texas (03/01/21)	BLOCKED SHOTS	0		MCNEESE (12/19/20)
STEALS	4		at Kansas (03/06/21)		0		OKLAHOMA (01/23/21)
BLOCKED SHOTS	1		at Texas (03/01/21)		0		TCU (01/26/21)
TURNOVERS	8		IOWA ST. (01/16/21)	TURNOVERS	11		at Kansas (03/06/21)
FOULS	8		NORTHWESTERN ST. (12/18/20)	FOULS	11		OKLAHOMA (01/23/21)
	8		KANSAS ST. (02/27/21)		11		at Kansas St. (02/07/21)

Official Basketball Box Score -- Game Totals -- Final Statistics Central Ark. vs Baylor 11/25/20 7:00 pm at Waco, TX

Central Ark. 37 • 0-1,0-0 Southlan

Total 3-Ptr Rebounds FG-FGA Player FG-FGA FT-FTA Off Def PF TP А TO Blk Stl Min Tot ## 21 Jayla Cody 2-6 0-0 0-0 1 5 3 4 0 0 2 20 3-12 0-3 0-2 0-2 27 18 24 Lucy Ibeh f 0-0 3 3 6 0 1 6 0 4 2 0 0 0 0 5 0 1 0 0 0 05 Tori Lasker 0-0 0 4 3 g 11 Savanna Walker 2-13 0-3 0-0 0 3 3 4 3 2 1 23 0-6 0-4 0 3 0 4 0 6 0 15 22 Laurvn Mapusua 0-2 0 0 3 Briana Trigg 2-8 0-2 2-2 5 8 5 0 1 0 26 00 04 Ruth Balogun Carley Hudspeth 1-2 0-2 0-0 0-2 0-0 1-2 3 4 2 1 2 0 0 0 0 0 2 18 16 1 0 12 0 0 1 1 1-4 1-2 Jalisa Outlaw 1-7 6-6 0 0 0 9 5 0 4 0 18 25 1 1 42 Hannah Langhi 2-7 0-0 2 2 1 1 0 19 Team 4 Totals 13-66 2-21 9-12 200 25 25 37 8 16 2 10 37 1st - FG %: 2-16 3FG %: 0-6 FT %: 2-4 12.5% 0.0% 50.0% 4-15 2-6 4-4 26.7% 33.3% 100.0% 17.6% 0.0% 100.0% 22.2% 0.0% 50.0% 19.7% 9.5% 75.0% 2nd: 3-17 0-3 2-2 4-18 0-6 1-2 Ga 13-66 2-21 9-12 Rebounds 1,1

Baylor 82 • 1-0,0-0 Big 12

				Total	3-Ptr		Re	bound	ls							
##	Player			FG-FGA	FG-FGA	FT-FTA	Off	Def	Tot	PF	TP	Α	TO	Blk	Stl	Min
01	Smith, NaLyssa		f	6-21	0-3	13-15	6	9	15	3	25	2	2	4	0	34
51	Bickle, Caitlin		f	5-6	0-0	4-6	5	6	11	2	14	2	0	1	4	27
03	Oliver, Trinity		g	1-3	0-0	0-0	1	2	3	1	2	0	1	0	1	25
11	Oliver, Jordyn		g	1-3	0-0	1-2	0	2	2	0	3	2	3	0	2	25
12	Ursin, Moon		g	4-9	1-1	1-2	1	6	7	0	10	4	2	0	1	27
20	Gusters, Hannah			6-8	0-0	1-4	0	2	2	1	13	1	1	0	0	23
21	Carrington, DiJor	nai		3-10	1-5	4-8	1	3	4	2	11	3	3	1	3	18
24	Andrews, Sarah			2-5	0-2	0-0	2	4	6	1	4	6	3	0	2	21
	Team						2	8	10							
_	Totals			28-65	2-11	24-37	18	42	60	10	82	20	15	6	13	200
	3FG %: 0-2	26.7% 2nd: 0.0% 80.0%	5-14 1-2 3-4	35.7% 50.0% 75.0%	3rd: 11-17 1-3 4-10	64.7% 33.3% 40.0%	4th	: 8-19 0-4 5-8		42.1% 0.0% 62.5%	Gam	e: 28- 2-1 24-3	1	43.1% 18.2% 64.9%		Deadball Rebounds 6,1

Officials: Chris Sauceda, Metta Christensen, Doug Knight Technical fouls: Central Ark.-None. Baylor-None. Atlendance: 21202-21 Women's Basketball. Round: 0. Baylor vs Central Ark... Played at Ferrel

1st	2nd	3rd	4th	Total		In	Off	2nd	Fast	
6	14	8	9	37	Points	Paint	T/O	Chance	Break	Bench
20	14	27	21	82				8	5	23 28
	6	6 14	6 14 8	6 14 8 9	6 14 8 9 37	6 14 8 9 37 Points UCA	6 14 8 9 37 Points Paint UCA 16	6 14 8 9 37 Points Paint T/O UCA 16 14	6 14 8 9 37 Points Paint T/O Chance UCA 16 14 8	6 14 8 9 37 Points Paint T/O Chance Break

Last FG - UCA 4th-02:22, BU 4th-00:05. Largest lead - UCA by 2 1st-09:16, BU by 45 4th-00:05. UCA led for 02:40. BU led for 36:27. Game was tied for 00:53.

Official Basketball Box Score -- Game Totals -- Final Statistics Bavlor vs Arkansas

12/06/20 5:00 pm at Fayetteville, AR

Baylor 78 • 2-1,0-0 Big 12

			Total	3-Ptr		Re	bound	s							
##	Player		FG-FGA	FG-FGA	FT-FTA	Off	Def	Tot	PF	TP	Α	TO	Blk	Stl	Min
01	Smith, NaLyssa	f	7-13	0-0	2-4	2	5	7	4	16	1	1	2	2	33
25	Egbo, Queen	с	2-6	0-0	2-2	2	5	7	5	6	1	4	0	0	11
02	Richards, DiDi	g	4-8	0-0	0-2	0	7	7	3	8	8	6	0	0	37
03	Oliver, Trinity	g	2-6	0-1	0-2	3	1	4	3	4	3	4	0	1	25
12	Ursin, Moon	g	5-10	2-3	2-2	0	3	3	4	14	4	1	0	0	28
11	Oliver, Jordyn		0-1	0-0	0-0	1	0	1	0	0	3	0	0	0	6
20	Gusters, Hannah		2-4	0-0	0-0	0	1	1	1	4	1	2	0	0	9
21	Carrington, DiJonai		8-16	2-7	6-6	3	2	5	5	24	1	2	0	3	25
24	Andrews, Sarah		0-3	0-1	0-0	1	3	4	5	0	1	2	0	0	9
51	Bickle, Caitlin		1-4	0-3	0-0	0	4	4	0	2	1	0	0	0	17
	Team					1	7	8							
	Totals		31-71	4-15	12-18	13	38	51	30	78	24	22	2	6	200
	1st - FG %: 6-16 37.5% 3FG %: 1-3 33.3% FT %: 6-10 60.0%	2nd: 7-20 1-4 2-2	35.0% 25.0% 100.0%	3rd: 9-17 2-4 1-2	52.9% 50.0% 50.0%	4th	9-18 0-4 3-4		50.0% 0.0% 75.0%	Game	a: 31-1 4-1 12-1	5	43.7% 26.7% 66.7%		Deadball Rebounds 2,1

Arkansas 83 • 5-1.0-0 SEC

Player Taylah	T1																
Taylah	T1				FG-FGA	FG-FGA	FT-FTA	Off	Def	Tot	PF	TP	А	TO	Blk	Stl	Min
	Inoma	IS		f	0-1	0-1	0-0	1	4	5	4	0	1	1	0	0	26
Destiny	/ Slocu	n		g	3-9	0-0	8-12	0	7	7	2	14	2	1	0	0	28
Amber	Ramire	Z		g	7-14	2-3	7-8	0	6	6	1	23	0	1	0	1	32
Chelse	a Dung	ee		g	6-13	0-4	10-12	1	0	1	4		0	3	0	1	24
Makayl	a Dani	els		g	4-14	3-8	5-5	1	2	3	2		1	3	0	1	35
Marque	esha Da	avis			4-7	0-1	0-0	0	4	4	1	8	0	1	0	4	16
Erynn B	Barnum	1			0-4	0-0	0-2	1	1	2	4	0	0	1	1	1	16
Jailyn N	Mason				0-3	0-3	0-0	0	3	3	2	0	1	2	0	2	23
Team								3	4	7							
Totals					24-65	5-20	30-39	7	31	38	20	83	5	13	1	10	200
t - FG %: 3FG %: FT %:	7-18 3-6 2-4	38.9% 50.0% 50.0%	2nd:	6-14 0-3 7-10	42.9% 0.0% 70.0%	3rd: 9-18 1-6 7-7	50.0% 16.7% 100.0%	4th:	1-5		13.3% 20.0% 77.8%	Game:	5-20	D	36.9% 25.0% 76.9%		Deadball Rebound: 4
al fouls: nce: 263 Womer	Baylor-N 33 n's Baske	lone. Arkan	sas-None	ansas v							In	Off		2nd	Fa	st	
.,,,,,,,,,,,,,,,,,,,,,,,,,,,,,,,,,,,,,,									Points		Paint	T/O	С				Bench
as			-	19	19 26		83		BU ARK		44 32	13 20		17 6	1:		30 8
	Amber Chelse Makayl Marque Trynn I ailyn I eam otals - FG %: 3FG %: - FT %: Bever al fouls: nce: 263 Women	Amber Ramire Chelsea Dung Makayla Danii Marquesha Da Frynn Barnum ailyn Mason eam otals -FG %: 7-18 3FG %: 3-6 FT %: 2-4 Beverly Roberts al fouls: Baylor-No co: 2633	eam otals 3FG %: 7-18 38.9% 3FG %: 3-6 50.0% FT %: 2-4 50.0% Beverly Roberts, Gina Cro: al fouls: Baylor-None, Arkan noe: 2633 Women's Basketball. Roun	umber Ramirez Chelsea Dungee Jakayla Daniels Jarquesha Davis Jarquesha Davis Jarquesha Davis sign Barnum Jailyn Mason eam Otals F6 % 7.18 38.0% F7 % 2.4 50.0% Beverly Roberts, Gina Cross, Tina Nal foult: Baylor-None, Arkansas-None cz 2333 Women's Basketball, Round: 0, Arkansas-None, Cardina Sasketball, Round: 0, Arkansas-None, Arkansas-None, Arkansa	ymber Ramirez 9 Zhelsea Dungee 9 Jakayla Daniels 9 Jarquesha Davis 9 iarquesha Sawa 9 folds 8 res %: 7.18 3FG %: 2.4 9G %: 3.6 9G %: 3.6 9G %: 3.6 9G %: 3.8 9G %: 3.8	wmber Ramirez 9 7-14 Chelsea Dungee 9 6-13 Alakayla Daniels 9 4-14 Marquesha Davis 4-7 ziynn Barnum 0-4 ailyn Mason 0-3 eam 24-65 FG%: 7-18 38.9% PF%: 40.0% 7.10 Beverly Roberts Gia Cross, Tins Napier 0.0% I fouls: Baylor-None. Arkansas-None. rcce:2833 Women's Basketball. Round: 0. Arkansas vs Baylor. Play yperiods	umber Ramirez g 7-14 2-3 Chelsea Dungee g 6-13 0-4 Makayla Danielis g 4-14 3-8 Marquesha Davis 4-7 0-1 Irynn Barnum 0-4 0-0 ailyn Mason 0-3 0-3 eam 24-65 5-20 F6% 7-16 38.9% 2nt: 6-14 42.9% F1% 24-85 50.7% 7.7 Beverly Roberts Gina Cross, Tra Napier 16.01%; Baylor-None. Arkansas-None. 7.7 Beverly Roberts Gina Cross, Tra Napier 1 fouls: Baylor-None. Arkansas-None. 7.7 Vomen's Basketball. Round: 0. Arkansas vs Baylor. Played at Bud W yperiods 1 std 2nd 3rd 4th	wnber Ramirez g 7-14 2-3 7-8 Chelsea Dungee g 6-13 0-4 10-12 Makyla Daniels g 4-14 3-8 5-5 Aarquesha Davis 4-7 0-1 0-0 irynn Barnum 0-4 0-0 0-2 ainyn Mason 0-3 0-3 0-3 otal 5 5-20 30-39 -F6 % 7.18 38.9% 2nd: 614 42.9% art Statis 24-65 5-20 30-39 -F6 % 7.18 38.9% 2nd: 614 42.9% art Statis 50.0% 7.10 7.00% 162.7% Brevelty Roberts 60.0% 7.10 7.00% 162.7% Statis 50.0% 7.10 7.00% 162.7% 100.0% Brevelty Roberts Robert Rabjer 1 100.1% Brevelty Roberts 100.0% Women's Basketball. Round: 0. Arkansas vs Baylor. Played at Bud Walton women's Basketball. Round: 0. Arkansas vs Baylor. Played at Bud Walton <td>wnber Ramirez g 7.14 2.3 7.8 0 Chelsea Dungee g 6-13 0-4 10-12 1 Marquesha Davis g 4-14 3.8 5.5 1 Marquesha Davis g 4-7 0-1 0-0 0 irynn Barrum 0-4 0-0 0.2 1 aliyn Mason 0-3 0.3 0.4 0.0 0.2 1 aliyn Mason 0-3 0.3 0.4 0.0 0.2 1 3 0 0 3 0 0 3 0 0 3 3 0 0 3 0 0 3 0 0 3 0 0 3 0 0 3 0 16 15 5 1 16 15 16 16 15 16 16 15 16 16 16 16 16 16 16 16 16 16 16</td> <td>unber Ramirez g 7-14 2-3 7-8 0 6 helsse Dungee g 6-13 0-4 10.12 1 0 Jakayla Daniels g 6-13 0-4 10.12 1 0 Jarquesha Davis 4-7 0-1 0-0 0 4 rynn Barrum 0-4 0-0 0-2 1 1 ailyn Mason 0-3 0-3 0-0 0 3 4 otals 24-65 5-20 30-39 7 31 - - 16.1% -<!--</td--><td>umber Ramirez g 7.14 2.3 7.8 0 6 6 helsea Dungee g 6-13 0-4 10-12 1 0 1 1 0 1 1 0 1 1 0 1 1 0 1 1 0 1 1 0 1 1 0 1<</td><td>starting g 7.14 2.3 7.8 0 6 6 1 Atakayla Daniels g 6-13 0.4 10-12 1 0 1 4 Atakayla Daniels g 4-14 3-8 5-5 1 2 3 2 atakayla Daniels g 4-14 3-8 5-5 1 2 3 2 atarquesha Davis 4-7 0-1 0-0 0 4 4 1 rynn Barnum 0-4 0-0 0-2 1 1 2 4 ailyn Mason 0-3 0-3 0-0 0 3 2 - ceam </td><td>mber Ramirez g 7.14 2.3 7.8 0 6 6 1 23 Chelsea Dungee g 6-13 0.4 10.12 1 0 1 4 223 Akayla Daniels g 6-13 0.4 10.12 1 0 1 4 223 Akayla Daniels g 4-14 3.8 5-5 1 2 3 2 16 Arquesha Davis 4-7 0-1 0-0 0 4 4 1 8 rynn Bamum 0-4 0-0 0-2 1 1 2 4 0 ailyn Mason 0-3 0-3 0-0 0 3 3 2 0 83 ream </td><td>Amber Ramirez g 7-14 2-3 7-8 0 6 6 1 23 0 Aleksea Dungee g 6-13 0-4 10-12 1 0 1 4 223 0 Alakayla Daniels g 6-13 0-4 10-12 1 0 1 4 222 0 Alarquesha Davis 4-7 0-1 0-0 0 4 4 1 8 0 6 6 1 23 0 1 4 22 0 and requesha Davis 4-7 0-1 0-0 0 4 4 8 0 0 3 2 1 1 2 4 0 0 1 4 20 0 0 3 2 0 1 8 0 0 4 1 8 0 0 1 2 4 0 0 1 2 4 0 1</td><td>mber Ramirez g 7-14 2-3 7-8 0 6 6 1 23 0 1 helsea Dungee g 6-13 0-4 10-12 1 0 1 4 223 0 1 helsea Dungee g 6-13 0-4 10-12 1 0 1 4 22 0 3 darquesha Davis 4-7 0-1 0-0 0 4 4 1 8 0 1 2 3 2 1 1 2 4 0 1 1 2 4 0 1 3 afrquesha Davis 4-7 0-1 0-0 0-2 1 1 2 4 0 1 2 4 0 1 2 4 0 1 2 4 0 1 2 4 0 1 2 4 0 1 2 3 2 0 <t< td=""><td>mber Ramirez g 7-14 2-3 7-8 0 6 6 1 23 0 1 0 Dhelsea Dungee g 6-13 0-4 10-12 1 0 1 4 22 0 1 0 Jakayla Daniels g 6-13 0-4 10-12 1 0 1 4 22 0 1 0 Jarquesha Davis 4-7 0-1 0-0 0 4 4 1 8 0 1 0 1 4 22 0 1 0 <t< td=""><td>mber Ramirez g 7-14 2-3 7-8 0 6 6 1 23 0 1 0 1 Dhelsea Dungee g 6-13 0-4 10-12 1 0 1 4 223 0 1 0 1 0 1 0 1 0 1 0 1 0 1 0 1 0 1 0 1 0 1 0 1 0 1 0 1 0 1 0 1 0 1 1 0 1 1 0 1 0 1 0 1 0 1 0 1</td></t<></td></t<></td></td>	wnber Ramirez g 7.14 2.3 7.8 0 Chelsea Dungee g 6-13 0-4 10-12 1 Marquesha Davis g 4-14 3.8 5.5 1 Marquesha Davis g 4-7 0-1 0-0 0 irynn Barrum 0-4 0-0 0.2 1 aliyn Mason 0-3 0.3 0.4 0.0 0.2 1 aliyn Mason 0-3 0.3 0.4 0.0 0.2 1 3 0 0 3 0 0 3 0 0 3 3 0 0 3 0 0 3 0 0 3 0 0 3 0 0 3 0 16 15 5 1 16 15 16 16 15 16 16 15 16 16 16 16 16 16 16 16 16 16 16	unber Ramirez g 7-14 2-3 7-8 0 6 helsse Dungee g 6-13 0-4 10.12 1 0 Jakayla Daniels g 6-13 0-4 10.12 1 0 Jarquesha Davis 4-7 0-1 0-0 0 4 rynn Barrum 0-4 0-0 0-2 1 1 ailyn Mason 0-3 0-3 0-0 0 3 4 otals 24-65 5-20 30-39 7 31 - - 16.1% - </td <td>umber Ramirez g 7.14 2.3 7.8 0 6 6 helsea Dungee g 6-13 0-4 10-12 1 0 1 1 0 1 1 0 1 1 0 1 1 0 1 1 0 1 1 0 1 1 0 1<</td> <td>starting g 7.14 2.3 7.8 0 6 6 1 Atakayla Daniels g 6-13 0.4 10-12 1 0 1 4 Atakayla Daniels g 4-14 3-8 5-5 1 2 3 2 atakayla Daniels g 4-14 3-8 5-5 1 2 3 2 atarquesha Davis 4-7 0-1 0-0 0 4 4 1 rynn Barnum 0-4 0-0 0-2 1 1 2 4 ailyn Mason 0-3 0-3 0-0 0 3 2 - ceam </td> <td>mber Ramirez g 7.14 2.3 7.8 0 6 6 1 23 Chelsea Dungee g 6-13 0.4 10.12 1 0 1 4 223 Akayla Daniels g 6-13 0.4 10.12 1 0 1 4 223 Akayla Daniels g 4-14 3.8 5-5 1 2 3 2 16 Arquesha Davis 4-7 0-1 0-0 0 4 4 1 8 rynn Bamum 0-4 0-0 0-2 1 1 2 4 0 ailyn Mason 0-3 0-3 0-0 0 3 3 2 0 83 ream </td> <td>Amber Ramirez g 7-14 2-3 7-8 0 6 6 1 23 0 Aleksea Dungee g 6-13 0-4 10-12 1 0 1 4 223 0 Alakayla Daniels g 6-13 0-4 10-12 1 0 1 4 222 0 Alarquesha Davis 4-7 0-1 0-0 0 4 4 1 8 0 6 6 1 23 0 1 4 22 0 and requesha Davis 4-7 0-1 0-0 0 4 4 8 0 0 3 2 1 1 2 4 0 0 1 4 20 0 0 3 2 0 1 8 0 0 4 1 8 0 0 1 2 4 0 0 1 2 4 0 1</td> <td>mber Ramirez g 7-14 2-3 7-8 0 6 6 1 23 0 1 helsea Dungee g 6-13 0-4 10-12 1 0 1 4 223 0 1 helsea Dungee g 6-13 0-4 10-12 1 0 1 4 22 0 3 darquesha Davis 4-7 0-1 0-0 0 4 4 1 8 0 1 2 3 2 1 1 2 4 0 1 1 2 4 0 1 3 afrquesha Davis 4-7 0-1 0-0 0-2 1 1 2 4 0 1 2 4 0 1 2 4 0 1 2 4 0 1 2 4 0 1 2 4 0 1 2 3 2 0 <t< td=""><td>mber Ramirez g 7-14 2-3 7-8 0 6 6 1 23 0 1 0 Dhelsea Dungee g 6-13 0-4 10-12 1 0 1 4 22 0 1 0 Jakayla Daniels g 6-13 0-4 10-12 1 0 1 4 22 0 1 0 Jarquesha Davis 4-7 0-1 0-0 0 4 4 1 8 0 1 0 1 4 22 0 1 0 <t< td=""><td>mber Ramirez g 7-14 2-3 7-8 0 6 6 1 23 0 1 0 1 Dhelsea Dungee g 6-13 0-4 10-12 1 0 1 4 223 0 1 0 1 0 1 0 1 0 1 0 1 0 1 0 1 0 1 0 1 0 1 0 1 0 1 0 1 0 1 0 1 0 1 1 0 1 1 0 1 0 1 0 1 0 1 0 1</td></t<></td></t<></td>	umber Ramirez g 7.14 2.3 7.8 0 6 6 helsea Dungee g 6-13 0-4 10-12 1 0 1 1 0 1 1 0 1 1 0 1 1 0 1 1 0 1 1 0 1 1 0 1<	starting g 7.14 2.3 7.8 0 6 6 1 Atakayla Daniels g 6-13 0.4 10-12 1 0 1 4 Atakayla Daniels g 4-14 3-8 5-5 1 2 3 2 atakayla Daniels g 4-14 3-8 5-5 1 2 3 2 atarquesha Davis 4-7 0-1 0-0 0 4 4 1 rynn Barnum 0-4 0-0 0-2 1 1 2 4 ailyn Mason 0-3 0-3 0-0 0 3 2 - ceam	mber Ramirez g 7.14 2.3 7.8 0 6 6 1 23 Chelsea Dungee g 6-13 0.4 10.12 1 0 1 4 223 Akayla Daniels g 6-13 0.4 10.12 1 0 1 4 223 Akayla Daniels g 4-14 3.8 5-5 1 2 3 2 16 Arquesha Davis 4-7 0-1 0-0 0 4 4 1 8 rynn Bamum 0-4 0-0 0-2 1 1 2 4 0 ailyn Mason 0-3 0-3 0-0 0 3 3 2 0 83 ream	Amber Ramirez g 7-14 2-3 7-8 0 6 6 1 23 0 Aleksea Dungee g 6-13 0-4 10-12 1 0 1 4 223 0 Alakayla Daniels g 6-13 0-4 10-12 1 0 1 4 222 0 Alarquesha Davis 4-7 0-1 0-0 0 4 4 1 8 0 6 6 1 23 0 1 4 22 0 and requesha Davis 4-7 0-1 0-0 0 4 4 8 0 0 3 2 1 1 2 4 0 0 1 4 20 0 0 3 2 0 1 8 0 0 4 1 8 0 0 1 2 4 0 0 1 2 4 0 1	mber Ramirez g 7-14 2-3 7-8 0 6 6 1 23 0 1 helsea Dungee g 6-13 0-4 10-12 1 0 1 4 223 0 1 helsea Dungee g 6-13 0-4 10-12 1 0 1 4 22 0 3 darquesha Davis 4-7 0-1 0-0 0 4 4 1 8 0 1 2 3 2 1 1 2 4 0 1 1 2 4 0 1 3 afrquesha Davis 4-7 0-1 0-0 0-2 1 1 2 4 0 1 2 4 0 1 2 4 0 1 2 4 0 1 2 4 0 1 2 4 0 1 2 3 2 0 <t< td=""><td>mber Ramirez g 7-14 2-3 7-8 0 6 6 1 23 0 1 0 Dhelsea Dungee g 6-13 0-4 10-12 1 0 1 4 22 0 1 0 Jakayla Daniels g 6-13 0-4 10-12 1 0 1 4 22 0 1 0 Jarquesha Davis 4-7 0-1 0-0 0 4 4 1 8 0 1 0 1 4 22 0 1 0 <t< td=""><td>mber Ramirez g 7-14 2-3 7-8 0 6 6 1 23 0 1 0 1 Dhelsea Dungee g 6-13 0-4 10-12 1 0 1 4 223 0 1 0 1 0 1 0 1 0 1 0 1 0 1 0 1 0 1 0 1 0 1 0 1 0 1 0 1 0 1 0 1 0 1 1 0 1 1 0 1 0 1 0 1 0 1 0 1</td></t<></td></t<>	mber Ramirez g 7-14 2-3 7-8 0 6 6 1 23 0 1 0 Dhelsea Dungee g 6-13 0-4 10-12 1 0 1 4 22 0 1 0 Jakayla Daniels g 6-13 0-4 10-12 1 0 1 4 22 0 1 0 Jarquesha Davis 4-7 0-1 0-0 0 4 4 1 8 0 1 0 1 4 22 0 1 0 <t< td=""><td>mber Ramirez g 7-14 2-3 7-8 0 6 6 1 23 0 1 0 1 Dhelsea Dungee g 6-13 0-4 10-12 1 0 1 4 223 0 1 0 1 0 1 0 1 0 1 0 1 0 1 0 1 0 1 0 1 0 1 0 1 0 1 0 1 0 1 0 1 0 1 1 0 1 1 0 1 0 1 0 1 0 1 0 1</td></t<>	mber Ramirez g 7-14 2-3 7-8 0 6 6 1 23 0 1 0 1 Dhelsea Dungee g 6-13 0-4 10-12 1 0 1 4 223 0 1 0 1 0 1 0 1 0 1 0 1 0 1 0 1 0 1 0 1 0 1 0 1 0 1 0 1 0 1 0 1 0 1 1 0 1 1 0 1 0 1 0 1 0 1 0 1

Last FG - BU 4th-00:29, ARK 4th-07:18. Largest lead - BU by 6 1st-01:50, ARK by 10 4th-09:41. BU led for 09:16. ARK led for 24:28. Game was tied for 06:16.

馰

12/01/20 7:00 pm at Tampa, FL Baylor 67 • 2-0 0-0 Big 12

Бај	уюг 67 • 2-0,0-0 Big	12													
			Total	3-Ptr		Re	bound	ls							
##	Player		FG-FGA	FG-FGA	FT-FTA	Off	Def	Tot	PF	TP	Α	TO	Blk	Stl	Min
01	Smith, NaLyssa	f	1-10	0-2	4-4	6	4	10	2	6	3	4	1	2	35
25	Egbo, Queen	с	10-19	0-0	5-6	6	5	11	2	25	3	4	3	1	32
03	Oliver, Trinity	g	6-11	0-0	2-4	3	2	5	2	14	1	2	0	2	32
11	Oliver, Jordyn	g	1-1	0-0	0-0	0	1	1	0	2	1	0	0	1	11
12	Ursin, Moon	g	1-4	0-2	1-2	2	3	5	1	3	1	2	1	2	24
02	Richards, DiDi		1-4	0-0	2-3	0	3	3	4	4	7	2	1	2	30
20	Gusters, Hannah		2-2	0-0	2-2	1	1	2	1	6	0	0	0	0	6
21	Carrington, DiJona	ai	2-8	0-2	0-0	2	2	4	2	4	3	1	1	1	11
24	Andrews, Sarah		1-6	0-3	0-0	1	1	2	2	2	0	0	0	0	11
51	Bickle, Caitlin		0-3	0-2	1-2	0	0	0	1	1	1	1	0	2	8
_	Team					3	4	7							
	Totals		25-68	0-11	17-23	24	26	50	17	67	20	16	7	13	200
	3FG %: 0-5 0	13% 2nd: 4-17 10% 0-4 13% 2-3	23.5% 0.0% 66.7%	3rd: 9-17 0-0 1-1	52.9% 0.0% 100.0%	4th	5-13 0-2 9-13		38.5% 0.0% 69.2%	Garr	ie: 25- 0-1 17-	1	36.8% 0.0% 73.9%		Deadball Rebounds 2

۵

South Fla. 62 • 1-1,0-0 AAC

00	atin na. 02 · 1-1,0-0 AAC														
			Total	3-Ptr		Re	bound	s							
##	Player		FG-FGA	FG-FGA	FT-FTA	Off	Def	Tot	PF	TP	Α	TO	Blk	Stl	Min
20	Bethy Mununga	f	5-5	3-3	0-0	2	8	10	5	13	0	1	0	0	33
21	Shae Leverett	f	1-3	0-0	1-2	1	2	3	3	3	0	0	0	1	33
03	Sydni Harvey	g	2-10	2-6	5-8	1	0	1	4	11	1	2	0	0	21
04	Elisa Pinzan	g	1-10	0-3	0-0	0	4	4	1	2	6	2	0	1	37
05	Elena Tsineke	g	4-14	1-8	0-0	3	3	6	2	9	4	4	0	0	21
01	Maria Alvarez		5-9	4-6	4-4	0	2	2	1	18	2	2	0	1	22
02	Mihaela Lazic		0-0	0-0	0-0	0	0	0	0	0	0	0	0	0	3
12	Cristina Bermejo		1-1	0-0	0-0	2	0	2	2	2	0	0	0	0	7
13	Sara Guerreiro		0-0	0-0	0-0	0	0	0	0	0	0	0	0	0	2
22	Kristyna Brabencova		0-3	0-1	2-2	0	0	0	2	2	1	5	1	0	14
31	Beatriz Jordao		1-3	0-0	0-0	0	0	0	1	2	0	0	0	1	7
	Team					5	4	9				2			
	Totals		20-58	10-27	12-16	14	23	37	21	62	14	18	1	4	200
	1st - FG %: 6-12 50.0% 3FG %: 3-6 50.0% FT %: 2-2 100.0%	2nd: 3-17 1-4 4-6	17.6% 25.0% 66.7%	3rd: 5-14 3-9 4-4	35.7% 33.3% 100.0%	4th:	6-15 3-8 2-4		40.0% 37.5% 50.0%	Gam	ie: 20-8 10-2 12-1	27	34.5% 37.0% 75.0%		Deadball Rebounds 2

Officials: Pualani Spurlock-Welsh, Maj Forsberg, Joseph Vaszily Technical fouls: Baylor-Richards, DiDi. South Fla.-Sydni Harvey

Attendance:

2020-21 Women's Basketball. Round: 0. Baylor vs South Fla.. Played at Yuenglin

Score by periods	1st	2nd	3rd	4th	Total		In	Off	2nd	Fast	
Baylor	19	10	19	19	67	Points	Paint	T/O	Chance	Break	Bench
South Fla.	17	11	17	17	62	BU USF	44 12	19 12	21 8	10 5	17 24
Last FG - BU 4th-02:42, USF 4th-01:01. Largest lead - BU by 10 3rd-04:12, USF by 6 1st- BU led for 23:18. USF led for 11:51. Game was		4:51.						re tied - 7 d changed	times. - 5 times.		

Official Basketball Box Score -- Game Totals -- Final Statistics

Baylor vs West Virginia 12/10/20 7:00 pm at Morgantown, WV

				Total	3-Ptr		Re	bound	s							
##	Player			FG-FGA	FG-FGA	FT-FTA	Off	Def	Tot	PF	TP	Α	TO	Blk	Stl	Min
01	Smith, NaLyssa		f	4-10	0-1	2-3	0	6	6	3	10	0	1	1	1	26
25	Egbo, Queen		с	2-3	0-0	1-1	1	3	4	3	5	0	4	0	1	14
02	Richards, DiDi		g	5-10	0-0	0-0	1	2	3	1	10	4	2	2	1	36
03	Oliver, Trinity		g	1-3	0-0	0-0	2	2	4	0	2	1	1	0	0	14
12	Ursin, Moon		g	5-13	2-3	0-0	1	7	8	1	12	5	3	2	2	38
11	Oliver, Jordyn			0-0	0-0	0-0	0	0	0	2	0	0	1	0	0	2
20	Gusters, Hannah			0-1	0-0	0-0	0	0	0	1	0	0	1	0	0	7
21	Carrington, DiJor	nai		6-13	3-7	4-6	5	2	7	3	19	2	4	0	5	26
24	Andrews, Sarah			0-2	0-0	0-0	0	1	1	1	0	1	1	0	0	8
51	Bickle, Caitlin			2-8	1-4	2-2	3	3	6	2	7	2	1	1	0	29
	Team						4	5	9							
	Totals			25-63	6-15	9-12	17	31	48	17	65	15	19	6	10	200
	3FG %: 0-2	85.7% 2nd 0.0% 80.0%	6-16 2-3 0-1	37.5% 66.7% 0.0%	3rd: 9-17 3-6 3-4	52.9% 50.0% 75.0%	4th:	5-16 1-4 2-2		31.3% 25.0% 00.0%	Gam	e: 25-6 6-1 9-1	5	39.7% 40.0% 75.0%		Deadball Rebounds 0

West Virginia 45 • 4-1,0-1 Big 12

			Total	3-Ptr		Re	bound	ls							
##	Player		FG-FGA	FG-FGA	FT-FTA	Off	Def	Tot	PF	TP	Α	TO	Blk	Stl	Min
12	Esmery Martinez	f	2-9	0-1	5-6	5	7	12	3	9	1	1	0	2	27
14	Kari Niblack	f	2-5	0-0	0-0	1	2	3	2	4	0	2	5	1	36
02	Kysre Gondrezick	g	4-16	1-3	0-2	0	2	2	0	9	1	3	0	1	36
03	Kirsten Deans	g	2-10	0-2	6-6	0	2	2	1	10	3	3	0	2	32
30	Madisen Smith	g	3-9	1-3	2-2	0	1	1	2	9	0	6	0	1	30
00	Jayla Hemingway		1-3	0-0	0-1	1	0	1	1	2	2	2	1	0	16
05	Jasmine Carson		0-1	0-0	0-0	0	2	2	0	0	0	0	0	0	6
20	Abby Ogle		0-0	0-0	0-0	0	0	0	0	0	0	0	0	0	1
22	Blessing Ejiofor		0-0	0-0	0-4	1	3	4	2	0	0	1	0	0	11
31	Rochelle Norris		1-1	0-0	0-0	0	0	0	5	2	0	1	1	0	5
	Team					5	5	10							
	Totals		15-54	2-9	13-21	13	24	37	16	45	7	19	7	7	200
	1st - FG %: 4-15 26.7% 2nd 3FG %: 0-5 0.0% FT %: 1-4 25.0%	6-12 1-1 6-8	50.0% 100.0% 75.0%	3rd: 4-14 1-1 2-5	28.6% 100.0% 40.0%	4th	1-13 0-2 4-4		7.7% 0.0% 00.0%	Gam	e: 15- 2- 13-	9	27.8% 22.2% 61.9%		Deadball Rebounds 3
Tech Atten	als: Josh Howell,Brian Garland,Camer nical fouls: Baylor-None. West Virginia- dance: 121 -21 Women's Basketball. Round: 0. Ba	None.		Played at WV	υc										
Sco	re by periods	1st	2nd 3rd		Total				In	Of		2nd	Fa		
Bayl	or	14	14 24	13	65		Points BU		Paint 28	T/C 17		Chance 21	Bre 5		Bench 26
Wes	t Virginia	9	19 11	6	45		WVU		20	10		8	2		4
Large	G - BU 4th-00:49, WVU 4th-05:27. st lead - BU by 20 4th-00:49, WVU None. d for 34:21. WVU led for 00:00. Game was	tied for 0	5:39.							ore tied ad chan					

Official Basketball Box Score -- Game Totals -- Final Statistics Texas Tech vs Baylor 12/14/20 6:00 pm at Waco, TX

Texas Tech 45 • 3-2,0-1 Big 12

##	Player		FG-FGA	FG-FGA	FT-FTA	Off	Def	Tot	PF	TP	Α	TO	Blk	Stl	M
12	Vivian Gray	f	6-15	1-4	5-7	2	3	5	4	18	1	3	1	0	3
20	Bryn Gerlich	f	1-8	0-4	0-0	0	3	3	4	2	3	2	0	3	3
34	Lexi Gordon	f	3-14	1-6	1-1	0	1	1	2	8	0	2	0	3	4
00	Chrislyn Carr	g	3-8	1-3	0-0	1	3	4	3	7	1	4	0	1	3
35	Alexis Tucker	g	2-5	0-0	2-4	1	4	5	3	6	2	3	0	1	2
10	Naje Murray		0-3	0-2	2-2	0	1	1	2	2	0	0	0	0	1
25	Daija Powell		0-2	0-0	0-0	1	0	1	0	0	0	0	0	0	
33	Khyla Wade-Warren		1-2	0-0	0-1	0	1	1	2	2	0	1	0	0	1
	Team					1	0	1							
	Totals		16-57	3-19	10-15	6	16	22	20	45	7	15	1	8	20
	1st - FG %: 4-16 25.0% 3FG %: 1-3 33.3% FT %: 2-3 66.7%	2nd: 4-12 1-5 3-4	33.3% 20.0% 75.0%	3rd: 5-14 0-6 3-6	35.7% 0.0% 50.0%	4th:	3-15 1-5 2-2		20.0% 20.0% 00.0%	Gam	ie: 16- 3-1 10-	9	28.1% 15.8% 66.7%		Deadi Rebou 0
															0
Ba	ylor 91 • 4-1,2-0 Big 12		Total	3-Ptr			bound								U
	Player		FG-FGA	FG-FGA	FT-FTA	Off	Def	Tot	PF	TP	A	то	Blk	Sti	M
#		f	FG-FGA 6-9	FG-FGA 0-0	9-10	Off 2	Def 7	Tot 9	3	21	A 0	3	Blk 0	0	N
#)1	Player	f	FG-FGA 6-9 4-7	FG-FGA 0-0 0-0	9-10 0-3	Off	Def 7 4	Tot 9 7	3 4	21 8	0	3	0		N
## 01 25	Player Smith, NaLyssa		FG-FGA 6-9	FG-FGA 0-0	9-10 0-3 2-2	Off 2	Def 7 4 2	Tot 9 7 3	3	21 8 6	0	3	0	0	N
## 01 25 02	Player Smith, NaLyssa Egbo, Queen	c	FG-FGA 6-9 4-7 2-7 4-7	FG-FGA 0-0 0-0 0-0 0-0	9-10 0-3 2-2 2-2	Off 2 3 1 3	Def 7 4 2 2	Tot 9 7 3 5	3 4	21 8	0	3	0	0 1 1 0	N
## 01 25 02 03	Player Smith, NaLyssa Egbo, Queen Richards, DiDi	c	FG-FGA 6-9 4-7 2-7	FG-FGA 0-0 0-0 0-0	9-10 0-3 2-2	Off 2 3 1 3 2	Def 7 4 2 2 5	Tot 9 7 3 5 7	3 4 2	21 8 6 10 4	0 0 4	3 2 4	0 0 1	0 1 1	N
## 01 25 02 03 12	Player Smith, NaLyssa Egbo, Queen Richards, DiDi Oliver, Trinity	c g g	FG-FGA 6-9 4-7 2-7 4-7	FG-FGA 0-0 0-0 0-0 0-0	9-10 0-3 2-2 2-2	Off 2 3 1 3	Def 7 4 2 2	Tot 9 7 3 5	3 4 2 0 1	21 8 6 10 4 8	0 0 4 3	3 2 4 0	0 0 1	0 1 1 0	N
## 01 02 03 12 11	Player Smith, NaLyssa Egbo, Queen Richards, DiDi Oliver, Trinity Ursin, Moon	c g g	FG-FGA 6-9 4-7 2-7 4-7 2-5	FG-FGA 0-0 0-0 0-0 0-0 0-1	9-10 0-3 2-2 2-2 0-0	Off 2 3 1 3 2	Def 7 4 2 2 5 5 5 1	Tot 9 7 3 5 7 7 7 1	3 4 2 0 1 1 3	21 8 6 10 4 8 10	0 4 3 4 8 1	3 2 4 0 1	0 0 1 1 1	0 1 1 0 2	N
## 01 02 03 12 11 20	Player Smith, NaLyssa Egbo, Queen Richards, DiDi Oliver, Trinity Ursin, Moon Oliver, Jordyn	c g g	FG-FGA 6-9 4-7 2-7 4-7 2-5 3-4	FG-FGA 0-0 0-0 0-0 0-0 0-1 0-0	9-10 0-3 2-2 2-2 0-0 2-4	Off 2 3 1 3 2 2 2	Def 7 4 2 2 5 5 5	Tot 9 7 3 5 7 7 7	3 4 2 0 1	21 8 6 10 4 8	0 4 3 4 8	3 2 4 0 1	0 0 1 1 1 0	0 1 1 0 2 0	N
Ba ## 01 25 02 03 12 11 20 21 24	Player Smith, NaLyssa Egbo, Queen Richards, DiDi Oliver, Trinity Ursin, Moon Oliver, Jordyn Gusters, Hannah	c g g	FG-FGA 6-9 4-7 2-7 4-7 2-5 3-4 5-6 6-11 2-3	FG-FGA 0-0 0-0 0-0 0-0 0-1 0-0 0-0	9-10 0-3 2-2 2-2 0-0 2-4 0-0	Off 2 3 1 3 2 2 0	Def 7 4 2 2 5 5 5 1 2 2 2	Tot 9 7 3 5 7 7 7 1 2 2	3 4 2 0 1 1 3 1 1	21 8 6 10 4 8 10 13 6	0 4 3 4 8 1	3 2 4 0 1 1 0	0 1 1 1 0 3	0 1 1 0 2 0 0	-
## 01 25 02 03 12 11 20 21 24	Player Smith, NaLyssa Egbo, Queen Richards, DiDi Oliver, Trinity Ursin, Moon Oliver, Jordyn Gusters, Hannah Carrington, DiJonai	c g g	FG-FGA 6-9 4-7 2-7 4-7 2-5 3-4 5-6 6-11	FG-FGA 0-0 0-0 0-0 0-0 0-1 0-0 0-0 1-5	9-10 0-3 2-2 2-2 0-0 2-4 0-0 0-0	Off 2 3 1 3 2 2 0 0	Def 7 4 2 5 5 5 1 2	Tot 9 7 3 5 7 7 7 1 2	3 4 2 0 1 1 3 1	21 8 6 10 4 8 10 13	0 4 3 4 8 1 2	3 2 4 0 1 1 0 1	0 0 1 1 1 0 3 0	0 1 1 0 2 0 0 0 2	N
## 01 25 02 03 12 11 20 21	Player Smith, NaLyssa Egbo, Queen Richards, DiDi Oliver, Trinity Ursin, Moon Oliver, Jordyn Gusters, Hannah Carrington, DiJonai Andrews, Sarah	c g g	FG-FGA 6-9 4-7 2-7 4-7 2-5 3-4 5-6 6-11 2-3 2-6	FG-FGA 0-0 0-0 0-0 0-1 0-0 0-0 1-5 2-3 0-0	9-10 0-3 2-2 2-2 0-0 2-4 0-0 0-0 0-0 0-0 1-2	Off 2 3 1 3 2 2 0 0 0 0 1 1	Def 7 4 2 2 5 5 5 1 2 2 7 3	Tot 9 7 3 5 7 7 7 1 2 2 8 4	3 4 2 0 1 1 3 1 1	21 8 6 10 4 8 10 13 6	0 4 3 4 8 1 2 5 3	3 2 4 0 1 1 0 1 3	0 0 1 1 1 0 3 0 0	0 1 1 0 2 0 0 0 2 0	
## 01 25 02 03 12 11 20 21 24	Player Smith, NaLyssa Egbo, Queen Richards, DiDi Oliver, Trinity Ursin, Moon Oliver, Jordyn Gusters, Hannah Carrington, DiJonai Andrews, Sarah Bickle, Caitlin	c g g	FG-FGA 6-9 4-7 2-7 4-7 2-5 3-4 5-6 6-11 2-3	FG-FGA 0-0 0-0 0-0 0-0 0-1 0-0 0-0 1-5 2-3	9-10 0-3 2-2 2-2 0-0 2-4 0-0 0-0 0-0 0-0	Off 2 3 1 3 2 2 0 0 0 0 1	Def 7 4 2 5 5 5 1 2 2 7	Tot 9 7 3 5 7 7 7 1 2 2 8	3 4 2 0 1 1 3 1 1	21 8 6 10 4 8 10 13 6	0 4 3 4 8 1 2 5	3 2 4 0 1 1 0 1 3	0 0 1 1 1 0 3 0 0	0 1 1 0 2 0 0 0 2 0	N

Officials: Beverly Roberts, Gina Cross, Felicia Grinter Technical fouls: Texas Tech-None. Baytor-None. Altendance: 2020-21 Women's Basketball. Round: 0. Baytor vs Texas Tech. Played at Ferrell

Score by periods	1st	2nd	3rd	4th	Total		In	Off	2nd	Fast	
Texas Tech	11	12	13	9	45	Points	Paint	T/O	Chance	Break	Bench
Baylor	20	20	24	27	91	TTU BU	20 62	10 17	20	5 26	4 42
Last FG - TTU 4th-00:02, BU 4th-00:33. Largest lead - TTU by 1 1st-06:42, BU by	48.4th-00:33					50	Sco	re tied - 21		20	-

Last FG - TTU 4th-00:02, BU 4th-00:33. Largest lead - TTU by 1 1st-06:42, BU by 48 4th-00:33. TTU led for 00:19. BU led for 37:44. Game was tied for 01:57.

Official Basketball Box Score -- Game Totals -- Final Statistics Northwestern St. vs Baylor 12/18/20 2:00 pm at Waco, TX

Northwestern St. 43 • 0-3,0-0 Southlan

NO	rtnwestern St. 43 • 0-3,0-0	J Southian													
			Total	3-Ptr		Rel	bound	ls							
##	Player		FG-FGA	FG-FGA	FT-FTA	Off	Def	Tot	PF	TP	Α	TO	Blk	Stl	Min
05	Julia Sion	f	0-1	0-0	2-2	1	3	4	1	2	1	3	1	1	18
00	Anessa Dussette	g	4-8	1-3	0-0	0	1	1	5	9	2	1	0	0	22
02	Tristen Washington	g	4-11	4-9	0-0	0	0	0	3	12	1	3	0	2	29
11	Erin Harris	g	3-10	2-6	0-0	3	1	4	4	8	0	4	0	0	26
15	Makayla VanNett	g	2-12	2-8	0-0	1	1	2	2	6	2	3	0	2	26
01	Alexia Marsh		0-2	0-2	0-0	0	0	0	0	0	1	3	0	0	10
03	Kalen Green		0-5	0-4	0-0	0	0	0	0	0	0	1	0	0	17
13	Andreea Cojocariu		0-2	0-2	0-0	0	0	0	2	0	1	6	0	0	12
24	Osha Cummings		1-4	1-3	0-0	0	0	0	0	3	2	4	0	0	21
44	Claudia Vidal		1-2	1-1	0-0	2	0	2	1	3	0	1	0	0	19
	Team					2	0	2							
	Totals		15-57	11-38	2-2	9	6	15	18	43	10	29	1	5	200
	1st - FG %: 5-12 41.7%	2nd: 2-17	11.8%	3rd: 4-15	26.7%	4th:	4-13		30.8%	Game			26.3%		Deadball
	3FG %: 5-10 50.0% FT %: 0-0 0.0%	2-10 0-0	20.0% 0.0%	1-10 0-0	10.0% 0.0%		3-8 2-2		37.5%		11-		28.9% 100.0%		Rebounds 0

Baylor 136 • 6-1,2-0 Big 12

Du,	ylor 136 • 6-1,2-0 Big 12														
			Total	3-Ptr		Re	ebound	ls							
##	Player		FG-FG	FG-FGA	FT-FTA	Off	Def	Tot	PF	TP	Α	TO	Blk	Stl	Μ
01	Smith, NaLyssa	f	12-15	0-0	6-6	6	2	8	2	30	1	3	0	2	2
25	Egbo, Queen	с	10-15	0-0	1-2	3	6	9	0	21	3	2	1	2	2
02	Richards, DiDi	g	2-5	0-0	0-1	0	1	1	0	4	3	0	0	3	1
03	Oliver, Trinity	g	1-2	0-0	4-4	1	3	4	0	6	6	0	0	1	1
12	Ursin, Moon	g	3-4	1-2	0-0	0	2	2	0	7	7	0	0	1	1
10	Owens, Jaden		1-1	1-1	0-0	0	1	1	1	3	2	0	0	1	1
11	Oliver, Jordyn		5-8	0-0	2-3	2	1	3	1	12	10	1	0	3	1
20	Gusters, Hannah		11-14	0-0	0-0	3	2	5	1	22	0	2	0	0	1
21	Carrington, DiJonai		5-6	2-3	1-2	0	5	5	2	13	5	1	1	5	1
24	Andrews, Sarah		5-10	2-5	0-0	1	1	2	0	12	5	2	0	3	1
51	Bickle, Caitlin		2-4	0-0	2-2	5	6	11	1	6	3	0	2	0	1
	Team					3	2	5							
	Totals		57-84	6-11	16-20	24	32	56	8	136	45	11	4	21	20
	1st - FG %: 15-24 62.5% 2r 3FG %: 2-5 40.0% FT %: 6-8 75.0%	id: 17-22 2-3 0-1	77.3% 66.7% 0.0%	3rd: 12-2 1-2 3-4	57.1% 50.0% 75.0%	4th	: 13-1 1-1 7-7	1	76.5% 00.0% 00.0%	Gan	ne: 57- 6-1 16-	й	67.9% 54.5% 80.0%		Deadi Rebou 1.1
Fech Atter	ials: Chaney Muench,Scott Yarbrough Inical fouls: Northwestern StNone. Ba Idance: 2048 J-21 Women's Basketball. Round: 0. B	aylor-Non	ə.	n St Played at	Fe										
	re by periods	1st		rd 4th	Total				In	0		2nd		ist	
Sco		15	6	9 13	43		Points NW		Paint 2	T/ 1		Chance			Benc
	thwestern St.	38		28 34	136							5)	6

Last FG - NW 4th-00:44, BU 4th-00:28. Largest lead - NW None, BU by 93 4th-01:04. NW led for 00:00. BU led for 39:52. Game was tied for 00:08.



Southern U. 52 • 0-4,0-0 SWAC

30	unem 0. 52 • 0-4,0-0 SW/	10													
			Total	3-Ptr		Re	bound	ls							
##	Player		FG-FGA	FG-FGA	FT-FTA	Off	Def	Tot	PF	TP	Α	TO	Blk	Stl	Min
22	Taneara Moore	f	2-4	0-0	0-0	0	5	5	4	4	1	1	0	2	26
44	Raven White	с	3-5	0-0	3-6	2	3	5	4	9	0	5	0	1	31
00	Caitlin Davis	g	1-4	0-1	0-0	0	1	1	0	2	0	4	0	1	21
03	Kayla Watson	g	0-1	0-0	0-0	0	0	0	3	0	0	1	0	0	8
20	Amani McWain	g	2-6	0-3	2-2	0	1	1	1	6	3	4	0	0	27
01	Cabria Lee		3-4	1-1	0-0	1	1	2	4	7	2	4	0	0	19
04	Chloe Fleming		1-4	0-0	6-10	0	1	1	0	8	2	0	0	0	19
05	Nakia Kincey		0-3	0-0	0-0	0	0	0	1	0	0	0	0	0	8
11	Zaria Harleaux		0-0	0-0	0-0	0	1	1	1	0	0	0	0	0	4
12	Tyneisha Metcalf		4-10	2-7	0-0	0	0	0	1	10	1	1	1	0	24
24	Jordan Aikens		2-5	2-5	0-0	0	2	2	5	6	0	3	0	0	13
	Team					2	1	3							
	Totals		18-46	5-17	11-18	5	16	21	24	52	9	23	1	4	200
	1st - FG %: 5-11 45.5% 3FG %: 0-3 0.0%	2nd: 2-10 0-3	20.0%	3rd: 6-16 3-6	37.5%	4th:	: 5-9 2-5		55.6% 40.0%	Gam	e: 18-		39.1% 29.4%		Deadball Rebounds
	FT%: 4-6 66.7%	1-2	50.0%	0-0	0.0%		6-10		60.0%		11-		61.1%	r	3
Bav	/lor 86 • 5-1,2-0 Big 12														
	,		Total	3-Ptr		Re	bound	ls							
##	Player		FG-FGA	FG-FGA	FT-FTA	Off	Def	Tot	PF	TP	Α	TO	Blk	Stl	Min
01	Smith, NaLyssa	f	5-14	0-0	6-10	6	2	8	3	16	0	4	1	3	23
25	Egbo, Queen	с	6-12	0-0	3-6	6	5	11	1	15	1	0	0	0	24
02	Richards, DiDi	g	2-3	0-0	0-0	2	2	4	2	4	6	1	0	1	25
03	Oliver, Trinity	g	6-9	0-0	0-1	4	1	5	2	12	0	3	0	0	18
12	Ursin, Moon	g	2-6	0-1	0-0	3	3	6	1	4	4	1	1	2	24
11	Oliver, Jordyn		1-3	0-0	2-3	1	0	1	1	4	4	2	0	1	16
20	Gusters, Hannah		6-8	0-0	1-2	0	2	2	3	13	0	2	0	1	15
21	Carrington, DiJonai		1-5	0-2	1-2	0	5	5	0	3	1	3	0	1	19
24	Andrews, Sarah		3-7	3-5	0-0	0	0	0	3	9	4	2	0	1	18
51	Bickle, Caitlin		2-3	0-0	2-2	3	4	7	0	6	2	1	0	0	18
	Team					2	0								

20 003	1019	, 1 1011	i icai i			0-0	1 0-	v 1	1-2	0	~	- 4	0	10	0	4	0		10
21 Car	ingt	ton, D	iJonai			1-5	0-	2	1-2	0	5	5	0	3	1	3	0	1	19
24 And	rews	s, Sai	ah			3-7	3-	5	0-0	0	0	0	3	9	4	2	0	1	18
51 Bick	le, (Caitlin	1			2-3	0-	0	2-2	3	4	7	0	6	2	1	0	0	18
Tea	m									2	2	4							
Tota	ls					34-70	3-	8	15-26	27	26	53	16	86	22	19	2	10	200
1st - FG 3FG F1		8-16 0-2 2-6	50.0% 0.0% 33.3%	2nd:	9-20 1-3 4-7	45.0% 33.3% 57.1%	3rd:	8-18 0-1 5-9	44.4% 0.0% 55.6%	4th:	9-16 2-2 4-4	1	56.3% 100.0% 100.0%	Gam	e: 34- 3- 15-	в	48.6% 37.5% 57.7%		Deadball Rebounds 4.1

Officials: Julie Krommenhoek, Nykesha Thompson, Eric Brewton Technical fouls: Southern U.-None. Baylor-None.

Attendance: 2034 2020-21 Women's Basketball. Round: 0. Baylor vs Southern U.. Played at Ferrell

Sou Bay

Score by periods	1st	2nd	3rd	4th	Total		In	Off	2nd	Fast	
Southern U.	14	5	15	18	52	Points	Paint	T/O	Chance	Break	Bench
Baylor	18	23	21	24	86	SU BU	18 54	14 32	4 35	8 12	31 35
Last FG - SU 4th-01:54, BU 4th-00:34. Largest lead - SU by 2 1st-09:30, BU by 35 4th-0 SU led for 01:19. BU led for 36:47. Game was tie		54.						re tied - 3 d changed			

Official Basketball Box Score -- Game Totals -- Final Statistics

McNeese vs Baylor 12/19/20 2:00 pm at Waco, TX

McNeese 24 • 0-7 0-0 Southlan

NIC	Neese 24 • 0-7,0-0 Southia	n													
			Total	3-Ptr		Re	bound	s							
##	Player		FG-FGA	FG-FGA	FT-FTA	Off	Def	Tot	PF	TP	Α	TO	Blk	Stl	Min
24	Divine Tanks	f	1-6	0-0	2-4	1	1	2	4	4	0	2	0	0	22
40	Maia Robinson	с	1-3	0-0	0-0	1	1	2	1	2	0	3	0	1	19
12	Kyla Hamilton	g	0-6	0-2	0-0	0	4	4	2	0	0	6	0	1	25
15	Mychala Linzy	g	1-6	1-5	2-2	0	0	0	4	5	0	6	0	0	34
34	Claralee Richard	g	2-11	0-4	0-0	0	3	3	2	4	1	2	0	0	24
00	Lizzy Ratcliff		1-6	0-2	0-0	0	1	1	1	2	1	5	0	2	17
01	Le'Shenae Stubblefie		0-3	0-1	0-0	0	0	0	0	0	0	2	0	0	4
02	Whitney Johnson		0-3	0-0	3-4	3	1	4	5	3	1	3	0	1	19
14	Delilah Van Campen		0-0	0-0	0-0	0	0	0	0	0	0	1	0	0	14
20	Shaela Gardner		1-8	0-4	2-2	1	2	3	1	4	1	4	0	0	14
33	Jordyn Cross		0-0	0-0	0-0	1	1	2	1	0	0	1	0	0	8
	Team					5	3	8				3			
	Totals		7-52	1-18	9-12	12	17	29	21	24	4	38	0	5	200
	1st - FG %: 2-14 14.3% 3FG %: 0-5 0.0% FT %: 3-4 75.0%	2nd: 2-10 1-4 2-4	20.0% 25.0% 50.0%	3rd: 2-13 0-4 0-0	15.4% 0.0% 0.0%	4th:	1-15 0-5 4-4	1	6.7% 0.0% 00.0%	Game	r: 7-5 1-1 9-1	8	13.5% 5.6% 75.0%		Deadball Rebounds 0

Baylor 117 • 7-1,2-0 Big 12

			Total	3-Ptr		Re	bound	ls							
##	Player		FG-FGA	FG-FGA	FT-FTA	Off	Def	Tot	PF	TP	Α	TO	Blk	Stl	Min
01	Smith, NaLyssa	f	6-7	0-0	2-4	3	8	11	3	14	0	4	1	2	17
25	Egbo, Queen	с	6-9	0-0	2-4	2	3	5	0	14	1	4	3	4	19
02	Richards, DiDi	g	6-6	0-0	2-2	0	0	0	0	14	6	0	0	2	13
03	Oliver, Trinity	g	3-4	0-0	1-1	0	2	2	0	7	0	1	1	0	19
12	Ursin, Moon	g	3-6	1-3	0-2	1	1	2	0	7	6	0	0	4	17
10	Owens, Jaden		2-3	0-1	0-1	0	2	2	1	4	8	1	0	3	13
11	Oliver, Jordyn		6-9	0-0	3-4	4	7	11	0	15	3	2	1	1	21
20	Gusters, Hannah		6-7	0-0	5-5	1	0	1	2	17	0	3	1	0	21
21	Carrington, DiJonai		4-11	1-5	0-0	2	5	7	2	9	3	2	0	6	21
24	Andrews, Sarah		4-10	2-7	0-0	1	1	2	2	10	5	0	1	1	17
51	Bickle, Caitlin		2-5	0-2	2-2	1	7	8	1	6	1	0	0	2	22
	Team					1	0	1							
	Totals		48-77	4-18	17-25	16	36	52	11	117	33	17	8	25	200
	1st - FG %: 13-23 56.5% 2nd 3FG %: 0-4 0.0% FT %: 1-1 100.0%	: 10-18 1-5 4-6	55.6% 20.0% 66.7%	3rd: 12-18 0-3 1-4	66.7% 0.0% 25.0%	4th	: 13-18 3-6 11-14		72.2% 50.0% 78.6%	Gam	e: 48- 4-1 17-	18	62.3% 22.2% 68.0%	I	Deadball Rebounds 4
Tech Atter	ials: Marty Cook,Ifeyinwa Seales,Bill La nical fouls: McNeese-None. Baylor-No idance: -21 Women's Basketball. Round: 0. Ba	ne.	cNeese. Play	ed at Ferrell (Cen										
Sco	re by periods	1st	2nd 3rd		Total				In	Of		2nd	Fa		
McN	leese	7	7 4	6	24		Points MCN		Paint 8	T/C 6		Chance 6	Bre		Bench 9
Bay	lor	27	25 25	40	117		BU		84	56		22	4		61
Large	FG - MCN 4th-03:22, BU 4th-00:45. Ist lead - MCN None, BU by 93 4th-00:24. Ied for 00:00. BU led for 39:51. Game was	tied for 00	0:09.							core tied ad chan					

馰

211

Official Basketball Box Score -- Game Totals -- Final Statistics Baylor vs TCU 01/02/21 1:00 pm at Fort Worth, TX

Baylor 74 • 8-1,3-0 Big 12

			Total	3-Ptr		Re	bound	ls							
##	Player		FG-FGA	FG-FGA	FT-FTA	Off	Def	Tot	PF	TP	А	TO	Blk	Stl	Min
01	Smith, NaLyssa	f	6-14	0-0	6-6	1	11	12	3	18	1	1	1	1	36
25	Egbo, Queen	с	1-4	0-0	1-2	3	2	5	3	3	0	2	2	1	12
02	Richards, DiDi	g	4-9	0-0	6-8	1	5	6	3	14	7	4	2	1	40
03	Oliver, Trinity	g	0-7	0-0	0-0	2	1	3	2	0	0	1	0	0	18
12	Ursin, Moon	g	9-15	2-3	1-1	2	8	10	2	21	7	2	1	1	40
20	Gusters, Hannah		4-6	0-0	0-0	2	6	8	3	8	0	3	1	0	19
21	Carrington, DiJonai		2-5	1-3	0-2	0	2	2	3	5	1	2	0	1	11
24	Andrews, Sarah		0-1	0-0	0-0	0	0	0	0	0	0	1	0	2	11
51	Bickle, Caitlin		2-4	1-1	0-0	3	1	4	1	5	1	1	0	0	13
	Team					2	0	2							
	Totals		28-65	4-7	14-19	16	36	52	20	74	17	17	7	7	200
	1st - FG %: 7-14 50.0% 3FG %: 0-1 0.0%	2nd: 7-17 1-2	41.2% 50.0%	3rd: 5-18 2-2	27.8% 100.0%	4th	: 9-16 1-2		56.3% 50.0%	Garr	e: 28- 4-		43.1% 57.1%		Deadball Rebounds
	FT%: 6-8 75.0%	0-0	0.0%	3-4	75.0%		5-7		71.4%		14-		73.7%		Rebounds 3

TCU 50 • 5-3,0-3 Big 12

			Total	3-Ptr		Re	bound	ls .							
##	Player		FG-FGA	FG-FGA	FT-FTA	Off	Def	Tot	PF	TP	А	TO	Blk	Stl	Min
05	Yummy Morris	f	4-6	0-0	0-0	1	2	3	4	8	0	2	0	0	20
23	Michelle Berry	f	3-10	2-5	0-1	1	4	5	3	8	0	4	1	1	31
22	Kayla Mokwuah	Ċ	2-7	0-0	0-0	1	5	6	2	4	0	2	1	0	21
01	Aahliyah Jackson	g	1-6	1-4	2-2	1	3	4	2	5	0	4	0	3	32
20	Lauren Heard	ġ	2-15	1-1	9-14	2	3	5	4	14	4	3	0	4	32
00	Caroline Germond		1-5	0-1	0-0	0	0	0	2	2	3	0	0	0	24
13	Tavy Diggs		2-8	0-1	1-1	1	1	2	4	5	2	1	2	1	15
15	Aja Holmes		1-2	1-2	0-0	0	0	0	0	3	0	0	0	0	15
24	Adhel Tac		0-2	0-0	1-2	0	2	2	0	1	0	0	0	1	10
	Team					4	2	6				1			
	Totals		16-61	5-14	13-20	11	22	33	21	50	9	17	4	10	200
	1st - FG %: 2-14 14.3% 3FG %: 2-3 66.7% FT %: 4-4 100.0%	2nd: 5-16 2-6 1-3	31.3% 33.3% 33.3%	3rd: 5-16 0-3 5-7	31.3% 0.0% 71.4%	4th	: 4-15 1-2 3-6		26.7% 50.0% 50.0%	Game:	16- 5-1 13-	4	26.2% 35.7% 65.0%		Deadball Rebounds 5,1

Officials: Roy Gulbeyan,Gina Cross,Felicia Grinter Technical fouls: Baylor-None. TCU-None. Attendance: 1605 2020-21 Women's Basketball. Round: 0. Baylor vs TCU. Played at Ed and Rae Scho

ance Break	
10 9	18 11
n	16 9

Last FG - BU 4th-00:04, TCU 4th-05:16. Largest lead - BU by 24 4th-00:04, TCU by 1 1st-05:47. BU led for 39:23. TCU led for 00:18. Game was tied for 00:19.

Official Basketball Box Score -- Game Totals -- Final Statistics Baylor vs Oklahoma St.

01/20/21 6:30 pm at Stillwater, OK

Baylor	77•	9-2,4-1	Big 12	
--------	-----	---------	--------	--

			Total	3-Ptr		Re	bound	ls							
##	Player		FG-FGA	FG-FGA	FT-FTA	Off	Def	Tot	PF	TP	Α	TO	Blk	Stl	Min
01	Smith, NaLyssa	f	7-11	0-0	4-4	2	10	12	1	18	2	3	0	0	40
25	Egbo, Queen	с	3-9	0-0	2-4	1	6	7	4	8	0	6	2	2	26
02	Richards, DiDi	g	5-9	0-0	1-3	3	3	6	1	11	7	3	1	4	38
11	Oliver, Jordyn	g	0-1	0-0	0-0	0	0	0	0	0	0	1	0	1	13
12	Ursin, Moon	g	7-14	1-2	5-5	1	7	8	1	20	1	2	0	2	37
03	Oliver, Trinity		2-7	0-0	2-2	1	3	4	3	6	3	0	1	1	21
10	Owens, Jaden		1-1	0-0	0-0	0	0	0	3	2	1	1	0	0	3
20	Gusters, Hannah		4-6	0-0	1-2	1	1	2	1	9	1	2	0	0	14
24	Andrews, Sarah		1-3	1-1	0-0	0	1	1	2	3	0	1	0	0	8
	Team					3	2	5							
	Totals		30-61	2-3	15-20	12	33	45	16	77	15	19	4	10	200
	1st - FG %: 4-11 36.4% 3FG %: 1-1 100.0% FT %: 5-6 83.3%	2nd: 8-19 1-1 6-7	42.1% 100.0% 85.7%	3rd: 7-14 0-0 3-6	50.0% 0.0% 50.0%	4th:	11-17 0-1 1-1		64.7% 0.0% 100.0%	Gam	e: 30-4 2-3 15-3	3	49.2% 66.7% 75.0%		Deadball Rebounds
	FI76. 3-0 63.3%	6-7	00.7%	3-0	30.0%		1-1		100.0%		15-	20	10.0%		2

Oklahoma St. 58 • 9-5.5-3 Big 12

						Total	3-Ptr		Re	bound	ls							
##	Player					FG-FGA	FG-FGA	FT-FTA	Off	Def	Tot	PF	TP	Α	TO	Blk	Stl	Min
01	Kassidy	De Lap	р		f	1-4	0-0	0-0	2	2	4	4	2	2	3	1	1	19
04	Natasha	Mack			f	9-22	0-0	3-8	2	4	6	4	21	2	5	2	3	37
14	Taylen C	Collins			f	1-3	0-0	0-1	1	1	2	2	2	0	1	0	3	28
15	Lexy Key	ys			g	2-5	1-2	2-2	0	1	1	2	7	1	1	0	1	17
21	Ja'Mee A	Asberry			g	5-16	2-4	5-6	1	1	2	2	17	1	3	0	1	33
02	Neferata	li Noto	а			1-2	0-0	0-0	0	0	0	1	2	0	1	0	1	5
03	Micah D	ennis				0-2	0-0	0-0	2	0	2	0	0	0	0	0	0	7
11	Bigue Sa	arr				0-0	0-0	0-0	0	1	1	1	0	0	0	0	0	5
23	Lauren F	ields				2-6	1-4	2-2	1	5	6	1	7	5	2	0	1	30
25	Abbie W	inches	er			0-3	0-0	0-0	2	3	5	1	0	1	2	0	1	19
	Team								2	3	5				1			
	Totals					21-63	4-10	12-19	13	21	34	18	58	12	19	3	12	200
	3FG %:	4-17 0-1 0-1	23.5% 0.0% 0.0%	2nd:	6-16 1-4 2-3	37.5% 25.0% 66.7%	3rd: 6-15 1-1 3-7	40.0% 100.0% 42.9%	4th	5-15 2-4 7-8		33.3% 50.0% 87.5%	Game:	21-1 4-1 12-	0	33.3% 40.0% 63.2%		Deadball Rebounds 3.1
Tech Atter	ials: Roy Gull nnical fouls: B ndance: 1123)-21 Women's	aylor-No	ne. Oklaho	ma StN	lone.		Played at Gal	lag										
Sco	re by period	s			1st	2nd 3rd		Total				In	Off		2nd	Fa		
Bay	lor				14	23 17		77		Points BU		Paint 38	T/O 16	(Chance 8	Bre 13		Bench 20
Okla	ahoma St.				8	15 16	19	58		OSU		30	22		11	10		9
	FG - BU 4th-01 est lead - BU by											ore tied - I ad change						

馰

Last FG - BU 4th-01:03, OSU 4th-00:16. Largest lead - BU by 24 3rd-05:48, OSU None. BU led for 37:24. OSU led for 00:00. Game was tied for 02:36.

Official Basketball Box Score -- Game Totals -- Final Statistics Iowa St. vs Baylor 01/16/21 7:00 pm at Waco, TX

lowa St. 75 • 9-4,5-1 Big 12

icott uerbach lyan narski loens u Wise inson Espenmiller-M Joens Kane		с 9 9 9 9	Total FG-FGA 3-11 1-1 5-15 6-10 10-15 0-2	3-Ptr FG-FGA 2-8 1-1 3-8 2-5 0-3	FT-FTA 0-0 1-2 2-2 3-3	0ff 1 1 0	Def 7 3 5	Tot 8 4	PF 1 3	TP 8 4	A 1 3	TO 3 2	Blk 2 0	Sti 0	Min 30
uerbach tyan aarski loens n Wise inson Espenmiller-M Joens		g g g	3-11 1-1 5-15 6-10 10-15	2-8 1-1 3-8 2-5	0-0 1-2 2-2	1	7 3	8 4	1 3	8 4	1	3	2	0	30
uerbach tyan aarski loens n Wise inson Espenmiller-M Joens		g g g	1-1 5-15 6-10 10-15	1-1 3-8 2-5	1-2 2-2	1	3	4	3	4				- 1	
tyan harski loens h Wise Inson Espenmiller-M Joens		g g	5-15 6-10 10-15	3-8 2-5	2-2										21
harski loens h Wise Inson Espenmiller-M Joens		g	6-10 10-15	2-5				5	1	15	3	2	õ	ŏ	35
loens h Wise Inson Espenmiller-M Joens			10-15			0	1	1	3	17	2	2	0	0	39
n Wise Inson Espenmiller-M Joens		g			7-10	3	9	12	3	27	2	2	1	0	27
inson Espenmiller-M Joens				0-0	0-0	1	4	5	1	0	1	1	0	0	21
Espenmiller-M Joens			0-1	0-0	0-0	0	0	0	0	0	0	1	0	0	21
Joens			2-7	0-0	0-0	0	0	0	0	4	1	0	0	1	16
			0-2	0-1	0-0	0	1	1	1	4	0	0	0	0	5
Nane			0-2	0-0	0-0	0	1	1	0	0	0	0	0	0	4
			0-0	0-0	0-0	5	3	8	0	0	0	0	0	0	4
			27-64	8-27	13-17	11	34	45	13	75	13	14	3	1	200
			21-04	0-21	10-17		54	401	10	101	10	14	5		200
	2nd:	5-17	29.4%	3rd: 7-15	46.7%	4th				Gam			42.2%		Deadball
2-2 100.0%		0-0	0.0%	3-7 5-8	42.9%		1-4						29.6% 76.5%	1	Rebounds 3
0.0.4 Din 40															
-2,3-1 Big 12			-			_									
						-									Min
		f					-		•						34
		С			. –										20
		g													29
		g				-			-			-		-	30
		g										-	-		22
															13
															34
														- 1	13
, Hannah			0-2	0-0	0-0			- 1	2	0	0		0	0	5
			31-77	4-11	5-11	14	27	41	17	71	21	8	7	7	200
	2nd:	8-15	53.3%	3rd: 7-17	41.2%	4th				Gam			40.3%		Deadball
		2-3 3-6												F	Rebounds 4
	3.8 27.5% 2.2 100% -2,3-1 Big 12 -2,3-1 Big 12 -3,3-1 Big 12 -2,3-1 Big	3.8 375% 2.2 100.0% -2,3-1 Big 12 VaLyssa ueen s, DiDi loon s, Sarah Trinity Jaden Jordyn Jaden Jordyn	3.8 37.5% 1.8 0.0 2.2 100.0% 0.0 0.0 4ALyssa f 1 1.0 1.0 viewen c s, DiDi g 1.0 1.0 1.0 gloon g s, Sarah g 1.0<	9-19 47.4% 2nd 5-17 22.9% 3-8 37.5% 2nd 5-17 12.5% 2-2,3-1 Big 12 -2,3-1 Big 12 Total FG-FGA iaLyssa f 6-15 12.5% 100n g 6-10 5,50Di g 4-13 100n g 6-10 5,533 100n 2-3 100n 2-3 100n 3-5 100n 3-5 1000 3	9-9 47.4% 2nd: 5-17 29.4% 3rt. 7-15 37.5% 0-9 22.5% 3rt. 7-15 37.5% 37.5% 0-9 22.5% 37.5% 37.5% 0-9 22.5% 37.5% 37.5% 0-9 22.5% 37.5% 37.5% 0-9 0-20 3.75% 0-0 0-20 0-20 0-20 0-20 0-0 0.5% 0-1 100 0-9 6-10 0-0	9-9 47.4% 2nd 5-17 29.4% 3d 7-15 46.7% 3-8 37.5% 0-0 0.0 37.9% 37.9% 42.9% 22 100.7% 0-0 0.0 37.9% 42.9% 37.4 42.9% -2,3-1 Big 12 Total 3-Ptr FG-FGA FG-FGA FG-FGA FT-FTA taLyssa r 6-15 0.1 2.3 10.0 0-2 12.8%	9-19 47.4% 2nd: 517 28.4% 3d: 7.15 46.7% 2d: 3.8 37.5% 0.0 0.0 0.0 37.5% 37.5% 42.5% 37.5% 42.5% 47.4% 42.5% 47.5% 42.5% 47.5% 42.5% 47.5% 42.5% 47.5% 42.5% 47.5% 42.5% 47.5% 42.5% 47.5% 42.5% 47.5% 47.5% 42.5% 47.5% <	9-19 47.4% 2nd 5-17 28.4% 3d 37.5% 48.7% 49.7% 48.7% 49.7%<	9-19 47.4% 2nd 5-17 29.4% 3d 37.5% 4dc 6-13 14 12.5% 3d 3.7 4dc 6-13 14 15 46.7% 4dc 6-7 42.9% 6-7 47.5% 46.7% 46.7% 6-7 6-13 14 8 12 14 5 5 6-0 0 0 2 2 3 3 6-7 7	9:9 47.4% 2nd 5-17 29.4% 3nd 7.15 46.7% 41.7% 26.2% 42.9% 41.6 61.3 62.2% -2,3-1 Big 12 Total 3-Ptr Rebounds FG-FGA FG-FGA FT-FTA Off Def Tot PF Ial yssa c 5-9 0-0 1-2 1 4 5 4 Ial yssa f 6-15 0-1 2-3 4 8 12 0 Ial yssa f 6-15 0-1 2-3 4 8 12 0 Ial yssa f 6-15 0-1 2-3 4 8 12 0 Isoon g 6-10 0-0 0-0 0 2 2 3 3 3 4 1 3 4 1 3 4 1 3 4 1 3 3 3 3 3 3 <th< td=""><td>9-19 47.4% 2nd: 5-17 24.4% 3nd: 7-15 64.7% 40: 6-13 42.2% Gam 3-8 37.5% 0-0 0.0 5-7 42.9% 4-14 25.0% 6-7 85.7% 6-7 85.7% 6-7 85.7% 6-7 85.7% 6-7 85.7% 6-7 85.7% 6-7 85.7% 6-7 85.7% 6-7 85.7% 6-7 85.7% 6-7 85.7% 6-7 85.7% 6-7 85.7% 6-7 85.7% 6-7 85.7% 6-7 85.7% 6-7 85.7% 6-7 9.0 1-2 1 4-5 4 11</td><td>$\begin{array}{c ccccccccccccccccccccccccccccccccccc$</td><td>$\begin{array}{c ccccccccccccccccccccccccccccccccccc$</td><td>$\begin{array}{c ccccccccccccccccccccccccccccccccccc$</td><td>9:9 47.4% 2nd 5-17 29.4% 3d 3d 7.15 46.7% 4f. 67.7% 46.26.7% 46.26.7% 46.27% 46.27% 46.27% 46.27% 46.27% 46.27% 46.27% 46.27% 46.27% 46.27% 46.27% 46.27% 46.27% 46.27% 46.27% 47.27% 827 22.87% 827 22.87% 827 22.87% 827 22.87% 827 22.87% 827 22.87% 827 22.87% 827 22.87% 13.77 78.5% 13.77 78.5% 13.77 78.5% 13.77 78.5% 13.77 78.5% 13.77 78.5% 14.27% 33.75% 14.77 78.5% 14.77 77.7 73.77 73.77 73.77 73.77 73.77 73.77 73.77 73.77 73.77 73.77 73.77 73.77 73.77 73.77 74.27 74.27% 74.11 77.71 74.71 74.77 74.77 74.77 74.77 74.77 74.77 74.27%</td></th<>	9-19 47.4% 2nd: 5-17 24.4% 3nd: 7-15 64.7% 40: 6-13 42.2% Gam 3-8 37.5% 0-0 0.0 5-7 42.9% 4-14 25.0% 6-7 85.7% 6-7 85.7% 6-7 85.7% 6-7 85.7% 6-7 85.7% 6-7 85.7% 6-7 85.7% 6-7 85.7% 6-7 85.7% 6-7 85.7% 6-7 85.7% 6-7 85.7% 6-7 85.7% 6-7 85.7% 6-7 85.7% 6-7 85.7% 6-7 85.7% 6-7 9.0 1-2 1 4-5 4 11	$\begin{array}{c ccccccccccccccccccccccccccccccccccc$	$ \begin{array}{c ccccccccccccccccccccccccccccccccccc$	$ \begin{array}{c ccccccccccccccccccccccccccccccccccc$	9:9 47.4% 2nd 5-17 29.4% 3d 3d 7.15 46.7% 4f. 67.7% 46.26.7% 46.26.7% 46.27% 46.27% 46.27% 46.27% 46.27% 46.27% 46.27% 46.27% 46.27% 46.27% 46.27% 46.27% 46.27% 46.27% 46.27% 47.27% 827 22.87% 827 22.87% 827 22.87% 827 22.87% 827 22.87% 827 22.87% 827 22.87% 827 22.87% 13.77 78.5% 13.77 78.5% 13.77 78.5% 13.77 78.5% 13.77 78.5% 13.77 78.5% 14.27% 33.75% 14.77 78.5% 14.77 77.7 73.77 73.77 73.77 73.77 73.77 73.77 73.77 73.77 73.77 73.77 73.77 73.77 73.77 73.77 74.27 74.27% 74.11 77.71 74.71 74.77 74.77 74.77 74.77 74.77 74.77 74.27%

Attendance: 2247

2020-21 Women's Basketball. Round: 0. Baylor vs Iowa St.. Played at Ferrell Ce

Score by periods	1st	2nd	3rd	4th	Total	1	In	Off	2nd	Fast	
lowa St.	23	11	22	19	75	Points	Paint	T/0	Chance	Break	Bench
Baylor	12	21	17	21	71	ISU BU	36 40	ь 11	15	8	4 25
Last FG - ISU 4th-00:06, BU 4th-00:36. Largest lead - ISU by 13 2nd-09:03, BU by 3 1st-	07:03.						re tied - 7 f d changed	times. - 11 times.			

Last FG - ISU 4th-00:06, BU 4th-00:36. Largest lead - ISU by 13 2nd-09:03, BU by 3 1st-07:03. ISU led for 31:20. BU led for 05:20. Game was tied for 03:20.

Official Basketball Box Score -- Game Totals -- Final Statistics

Oklahoma vs Baylor 01/23/21 7:00 pm at Waco, TX

Oklahoma 61 • 4-7,1-5 Big 12

UK	ianoma oi • 4-7,1-5 big 12														
			Total	3-Ptr		Re	bound	ls .							
##	Player		FG-FGA	FG-FGA	FT-FTA	Off	Def	Tot	PF	TP	Α	TO	Blk	Stl	Min
03	Mandy Simpson	f	2-3	0-0	1-2	0	5	5	2	5	4	3	0	3	36
01	Nevaeh Tot	g	0-2	0-1	0-0	0	1	1	1	0	1	2	0	0	25
12	Gabby Gregory	g	1-9	0-6	6-6	2	1	3	2	8	0	1	0	0	34
25	Madi Williams	g	11-21	0-2	7-7	1	1	2	1	29	3	6	0	2	38
30	Taylor Robertson	g	6-12	5-11	2-2	0	2	2	3	19	0	1	0	0	40
15	Heavenly Greer		0-1	0-0	0-0	0	0	0	1	0	0	0	0	0	4
24	Skylar Vann		0-0	0-0	0-0	0	0	0	0	0	0	0	0	0	2
32	Tatum Veitenheimer		0-2	0-2	0-0	1	0	1	1	0	1	0	0	0	21
	Team					0	0	0							
	Totals		20-50	5-22	16-17	4	10	14	11	61	9	13	0	5	200
	1st - FG %: 8-15 53.3% 2nd 3FG %: 2-5 40.0% FT %: 0-0 0.0%	2-10 1-5 0-0	20.0% 20.0% 0.0%	3rd: 8-16 1-7 4-5	50.0% 14.3% 80.0%	4th:	2-9 1-5 12-12		22.2% 20.0% 00.0%	Game:	20-1 5-2 16-1	2	40.0% 22.7% 94.1%		Deadball Rebounds 1.1

Baylor 84 • 10-2,5-1 Big 12

Total 3-Ptr Rebounds															
##	Player		FG-FGA	FG-FGA	FT-FTA	Off	Def	Tot	PF	TP	Α	TO	Blk	Stl	Min
01	Smith, NaLyssa	f	8-13	0-0	5-6	3	3	6	2	21	4	4	0	1	36
25	Egbo, Queen	с	4-7	0-0	2-2	4	4	8	2	10	2	4	2	0	24
02	Richards, DiDi	g	1-5	0-0	3-3	0	0	0	3	5	12	1	0	1	32
03	Oliver, Trinity	g	7-9	0-0	0-0	1	4	5	5	14	3	0	0	1	31
12	Ursin, Moon	g	7-9	0-1	0-0	1	10	11	0	14	2	2	0	2	31
10	Owens, Jaden		1-4	0-2	0-0	1	0	1	0	2	1	1	0	1	8
11	Oliver, Jordyn		0-2	0-0	0-0	1	1	2	1	0	0	1	0	0	9
20	Gusters, Hannah		5-6	0-0	1-2	2	2	4	2	11	1	1	0	0	16
24	Andrews, Sarah		3-6	1-3	0-0	0	0	0	1	7	0	0	0	0	11
51	Bickle, Caitlin		0-0	0-0	0-0	1	0	1	1	0	0	0	0	0	2
	Team					0	2	2							
	Totals		36-61	1-6	11-13	14	26	40	17	84	25	14	2	6	200
	1st-FG%: 8-15 53.3% 2nd 3FG%: 0-0 0.0% FT%: 4-4 100.0%	: 11-15 0-0 3-4	73.3% 0.0% 75.0%	3rd: 12-17 1-3 2-3	70.6% 33.3% 66.7%	4th	5-14 0-3 2-2		35.7% 0.0% 00.0%	Garr	ne: 36-1 1-1 11-1	5	59.0% 16.7% 84.6%		Deadball Rebounds 2
Tech Atter 2020	ials: Doug Knight, Julie Krommenhoek, f inical fouls: Oklahoma-None. Baylor-No ndance: 2274 J-21 Women's Basketball. Round: 0. Ba	one.		yed at Ferrell	Ce										
	re by periods	1st	2nd 3rd	4th	Total				In	0		2nd	Fa		
Okla	ahoma	18	5 21	17	61		Points OU		Paint 16	T/ 1		Chance 5	Bre 9		Bench 0
Bay	lor	20	25 27	12	84		BU		46	1		15	4		20
Large	FG - OU 4th-01:51, BU 4th-03:45. ast lead - OU None, BU by 36 4th-06:50. ad for 00:00. BU led for 36:16. Game was ti							- 4 time Iged - 0							

Page 28 | Baylor Lady Bears Basketball | 12-Time Big 12 Regular Season & 10-Time Big 12 Tournament Champions | 105, 12, 19 National Champions | 4 Final Fours | 18 NCAA Tournament Appearances • @BaylorWBB • BaylorBears.com



Official Basketball Box Score -- Game Totals -- Final Statistics

TCU vs Baylor 01/26/21 7:00 pm at Waco, TX

TCU 49 • 7-7,2-7 Big 12

			Total	3-Ptr		Re	bound	ls							
##	Player		FG-FGA	FG-FGA	FT-FTA	Off	Def	Tot	PF	TP	Α	TO	Blk	Stl	Min
23	Michelle Berry	f	4-12	1-7	3-3	0	4	4	3	12	0	1	0	2	33
00	Caroline Germond	g	1-3	0-1	0-0	1	1	2	3	2	3	1	0	1	17
01	Aahliyah Jackson	g	0-4	0-2	0-0	1	5	6	1	0	1	1	0	0	28
13	Tavy Diggs	g	2-4	0-0	0-0	1	1	2	4	4	0	2	0	0	13
20	Lauren Heard	g	4-22	1-6	5-10	2	7	9	3	14	4	7	0	3	37
04	Amari Conn		0-0	0-0	0-0	0	0	0	1	0	0	0	0	0	5
05	Yummy Morris		3-7	0-0	0-0	2	3	5	1	6	0	2	0	0	22
12	Aaliyah Morgan		0-2	0-2	0-0	0	0	0	0	0	1	0	0	0	6
15	Aja Holmes		1-4	1-3	0-0	0	1	1	0	3	0	1	0	1	25
22	Kayla Mokwuah		4-7	0-0	0-0	3	2	5	1	8	0	0	0	1	13
24	Adhel Tac		0-0	0-0	0-0	0	0	0	0	0	0	0	0	0	1
	Team					1	1	2				1			
	Totals		19-65	3-21	8-13	11	25	36	17	49	9	16	0	8	200
	1st - FG %: 4-15 26.7% 3FG %: 1-6 16.7% FT %: 4-6 66.7%	2nd: 4-13 0-5 2-4	30.8% 0.0% 50.0%	3rd: 5-19 1-5 1-2	26.3% 20.0% 50.0%	4th	6-18 1-5 1-1		33.3% 20.0% 00.0%	Game:	19-1 3-2 8-1	1	29.2% 14.3% 61.5%		Deadball Rebounds 4

Baylor 82 • 11-2,6-1 Big 12

			Total	3-Ptr		Re	ebound	is .							
##	Player		FG-FGA	FG-FGA	FT-FTA	Off	Def	Tot	PF	TP	Α	TO	Blk	Stl	Min
01	Smith, NaLyssa	f	6-7	0-0	6-6	4	12	16	1	18	2	4	0	1	32
25	Egbo, Queen	с	4-7	0-0	1-3	2	3	5	2	9	1	3	2	1	20
02	Richards, DiDi	g	1-3	0-0	0-0	0	2	2	0	2	6	2	0	1	16
03	Oliver, Trinity	g	1-4	0-0	0-2	0	5	5	0	2	3	0	0	2	21
12	Ursin, Moon	g	9-19	0-3	3-5	3	6	9	2	21	5	0	0	1	39
10	Owens, Jaden		0-0	0-0	0-0	0	0	0	2	0	2	0	0	0	10
11	Oliver, Jordyn		4-5	0-0	0-0	0	0	0	1	8	2	1	3	2	15
20	Gusters, Hannah		2-4	0-0	0-0	0	1	1	3	4	0	1	2	1	19
24	Andrews, Sarah		6-17	4-11	2-2	0	0	0	0	18	0	1	0	2	19
51	Bickle, Caitlin		0-1	0-0	0-0	2	3	5	1	0	0	0	0	1	9
	Team					1	4	5							
	Totals		33-67	4-14	12-18	12	36	48	12	82	21	12	7	12	200
	1st - FG %: 10-13 76.9% 3FG %: 0-1 0.0% FT %: 3-6 50.0%	2nd: 5-14 0-2 3-4	35.7% 0.0% 75.0%	3rd: 11-21 0-4 2-3	52.4% 0.0% 66.7%	4th	: 7-19 4-7 4-5		36.8% 57.1% 80.0%	Gam	ne: 33- 4-1 12-	14	49.3% 28.6% 66.7%		Deadball Rebounds 3
06	ala: Drian Hall Mai Carahura Da	Venteer													

. .

...

Officials: Brian Hall, Maj Forsburg, Dee Kantner Technical fouls: TCU-None. Baylor-None.

Attendance: 2261 2020-21 Women's Basketball. Round: 0. Baylor vs TCU. Played at Ferrell Center.

Score by periods	1st	2nd	3rd	4th	Total		In	Off	2nd	Fast	
TCU	13	10	12	14	49	Points	Paint	T/O	Chance	Break	Bench
Baylor	23	13	24	22	82	TCU BU	24 46	10 24	11 11	7 15	17 30
Last FG - TCU 4th-00:53, BU 4th-01:12. Largest lead - TCU None, BU by 36 4th-04:32.								re tied - 2 d changed	times. - 0 times.		

Last FG - TCU 4th-00:53, BU 4th-01:12. Largest lead - TCU None, BU by 36 4th-04:32. TCU led for 00:00. BU led for 38:44. Game was tied for 01:16.

Official Basketball Box Score -- Game Totals -- Final Statistics

Kansas vs Baylor 02/04/21 7:00 pm at Waco, TX

Kansas 50 • 6-9.2-7 Big 12

			Total	3-Ptr		Re	bound	ls							
##	Player		FG-FGA	FG-FGA	FT-FTA	Off	Def	Tot	PF	TP	Α	TO	Blk	Stl	Min
11	Ioanna Chatzileonti	f	3-8	1-3	1-1	0	6	6	2	8	2	5	1	0	26
45	Chisom Ajekwu	с	2-2	0-0	0-0	1	1	2	3	4	0	2	0	1	17
13	Holly Kersgieter	g	7-14	3-5	4-8	0	5	5	2	21	2	4	0	2	28
15	Zakiyah Franklin	g	1-7	0-3	1-2	2	0	2	1	3	4	1	0	2	30
21	Brooklyn Mitchell	g	0-1	0-0	2-2	0	0	0	0	2	0	1	0	0	21
01	Tina Stephens		2-4	1-2	0-0	0	2	2	2	5	1	2	0	1	16
04	Mia Vuksic		1-2	1-2	0-0	0	0	0	0	3	0	0	0	0	4
05	Aniya Thomas		0-4	0-3	1-2	1	1	2	3	1	1	2	0	1	17
12	Katrine Jessen		0-1	0-0	0-0	0	0	0	4	0	1	0	0	1	17
20	Julie Brosseau		1-4	1-2	0-0	0	1	1	3	3	0	1	0	0	7
25	Chandler Prater		0-2	0-0	0-0	0	2	2	3	0	3	0	0	0	17
	Team					0	3	3							
	Totals		17-49	7-20	9-15	4	21	25	23	50	14	18	1	8	200
	1st - FG %: 2-9 22.2% 3FG %: 1-3 33.3%	2nd: 8-13 3-3	61.5% 100.0%	3rd: 3-12 2-7	25.0% 28.6%	4th:	1-7		26.7% 14.3%	Game	7-2	0	34.7% 35.0%		Deadball Rebounds
	FT%: 3-6 50.0%	1-2	50.0%	2-4	50.0%		3-3	1	100.0%		9-1	5	60.0%		3

Baylor 83 • 13-2.8-1 Big 12

			Total	3-Ptr		Re	bound	ls .							
##	Player		FG-FGA	FG-FGA	FT-FTA	Off	Def	Tot	PF	TP	Α	TO	Blk	Stl	Min
01	NaLyssa Smith	f	8-14	0-0	1-3	3	7	10	0	17	0	0	0	2	34
25	Queen Egbo	с	4-11	0-0	1-2	6	5	11	2	9	1	2	0	3	23
02	DiDi Richards	g	2-4	0-0	3-6	1	2	3	1	7	7	2	1	0	25
03	Trinity Oliver	g	0-3	0-0	0-0	0	1	1	2	0	1	1	0	1	12
12	Moon Ursin	g	5-13	0-2	6-7	6	3	9	1	16	3	1	0	1	36
10	Jaden Owens		0-1	0-0	0-0	1	1	2	1	0	2	0	0	0	4
11	Jordyn Oliver		2-6	0-0	0-0	2	2	4	1	4	2	2	1	0	15
20	Hannah Gusters		2-2	0-0	0-0	0	1	1	1	4	0	0	0	0	8
21	Dijonai Carrington		5-12	3-6	4-5	4	3	7	2	17	4	4	1	0	22
24	Sarah Andrews		0-2	0-2	0-0	0	0	0	1	0	1	1	0	0	6
51	Caitlin Bickle		4-5	1-1	0-0	1	5	6	3	9	3	1	1	1	15
	Team					2	0	2							
	Totals		32-73	4-11	15-23	26	30	56	15	83	24	14	4	8	200
	1st - FG %: 10-18 55.6% 2n 3FG %: 0-2 0.0% FT %: 1-2 50.0%	d: 5-18 1-3 6-9	27.8% 33.3% 66.7%	3rd: 8-17 2-4 7-9	47.1% 50.0% 77.8%	4th:	9-20 1-2 1-3		45.0% 50.0% 33.3%	Gam	e: 32- 4-1 15-	11	43.8% 36.4% 65.2%		Deadba Reboun 2.1
Tech Atten 2020	als: Metta Christensen,Lisa Jones,Ca nical fouls: Kansas-None. Baylor-Non dance: 2240 -21 Women's Basketball. Round: 0. B re by periods	Э.	,		ent Total				In	Of	,	2nd	Fa	et	
Kan		8	20 10	12	50		Points		Paint	T/0		Chance			Bench
Bavl		21	17 25		83		KU BAYLO		12 36	16 18		1 21	2		12 34
	G - KU 4th-01:52. BAYLOR 4th-00:32.				DATE	JR		ore tied			0		34		

Official Basketball Box Score -- Game Totals -- Final Statistics Baylor vs Iowa St. 01/31/21 3:00 pm at Ames, IA

Baylor 85 • 12-2,7-1 Big 12

			Total	3-Ptr		Re	bound	s							
##	Player		FG-FGA	FG-FGA	FT-FTA	Off	Def	Tot	PF	TP	А	то	Blk	StI	Min
01	Smith, NaLyssa	f	6-14	0-0	8-8	6	4	10	4	20	2	2	0	0	23
25	Egbo, Queen	с	3-9	0-0	2-2	4	2	6	4	8	1	6	0	1	17
02	Richards, DiDi	ġ	3-7	0-0	6-6	1	3	4	4	12	5	1	1	2	38
03	Oliver, Trinity	g	1-3	0-0	2-4	4	2	6	1	4	1	0	1	0	16
12	Ursin, Moon	ġ	5-12	1-1	0-0	4	11	15	2	11	6	3	0	1	40
20	Gusters, Hannah		0-0	0-0	0-0	0	0	0	1	0	0	0	0	0	3
21	Carrington, DiJonai		7-15	2-6	1-2	1	2	3	3	17	4	2	0	3	35
24	Andrews, Sarah		2-4	1-3	0-1	0	0	0	1	5	0	0	0	0	7
51	Bickle, Caitlin		3-6	0-0	2-2	2	3	5	2	8	1	1	0	2	21
	Team					1	1	2							
	Totals		30-70	4-10	21-25	23	28	51	22	85	20	15	2	9	200
	1st - FG %: 7-23 30.4% 3FG %: 1-3 33.3% FT %: 7-8 87.5%	2nd: 10-18 3-5 2-3	55.6% 60.0% 66.7%	3rd: 6-15 0-2 7-8	40.0% 0.0% 87.5%	4th	7-14 0-0 5-6		50.0% 0.0% 83.3%	Gam	e: 30-1 4-1 21-1	0	42.9% 40.0% 84.0%		Deadball Rebounds 2

XII (

lowa St. 77 • 11-6,7-3 Big 12

ŧ

Ę

IOW	/a St. / / • 11-6,/-3 Big 12														
			Total	3-Ptr		Re	bound	s							
##	Player		FG-FGA	FG-FGA	FT-FTA	Off	Def	Tot	PF	TP	Α	TO	Blk	Stl	Min
25	Kristin Scott	с	3-6	3-4	4-4	1	1	2	3	13	1	1	5	0	31
10	Kylie Feuerbach	g	4-10	2-5	5-6	0	3	3	2	15	0	3	0	3	35
11	Emily Ryan	g	0-3	0-1	0-0	1	2	3	5	0	4	0	1	1	15
21	Lexi Donarski	g	2-7	0-0	4-4	0	2	2	2	8	2	3	1	1	39
24	Ashley Joens	g	6-22	3-9	10-10	2	5	7	2	25	1	4	0	0	39
01	Madison Wise		3-3	2-2	0-0	1	3	4	1	8	0	0	0	0	11
04	Rae Johnson		2-3	1-1	0-0	0	0	0	1	5	4	3	0	1	14
20	Aubrey Joens		1-2	1-2	0-0	0	1	1	3	3	1	0	0	0	7
31	Morgan Kane		0-0	0-0	0-0	1	1	2	1	0	2	0	0	1	9
	Team					2	0	2							
	Totals		21-56	12-24	23-24	8	18	26	20	77	15	14	7	7	200
	1st - FG %: 6-10 60.0% 2nd: 3FG %: 3-5 60.0% FT %: 10-10 100.0%	5-19 4-9 2-2	26.3% 44.4% 100.0%	3rd: 7-16 3-4 7-8	43.8% 75.0% 87.5%	4th:	3-11 2-6 4-4		27.3% 33.3% 00.0%	Gam	e: 21-5 12-2 23-2	24	37.5% 50.0% 95.8%		Deadball Rebounds 0,1

Officials: Kevin Pethlel,Maj Forsberg,Michael McConnell Technical fouls: Baylor-None. Iowa St.-None. Attendance: 112 2020-21 Women's Basketball. Round: 0. Baylor vs Iowa St.. Played at James H. H

Score by periods	1st	2nd	3rd	4th	Total	1	In	Off	2nd	Fast	
Baylor	22	25	19	19	85	Points	Paint	T/O	Chance	Break	Bench
Iowa St.	25	16	24	12	77	BU ISU	42 16	19	5	0	30 16

Score tied - 7 times. Lead changed - 8 times.

Off T/O 12 13 Paint 24 26

Score tied - 2 times. Lead changed - 2 times.

Chance 6 8 Break 8 Bench 21

Points

BU KSTATE

Last FG - BU 4th-01:47, ISU 4th-04:10. Largest lead - BU by 10 4th-00:20, ISU by 6 1st-04:15. BU led for 29:06. ISU led for 06:57. Game was tied for 03:57.

Official Basketball Box Score -- Game Totals -- Final Statistics Baylor vs Kansas St.

02/07/21 1:00 pm at Manhattan, KS

Baylor 64 • 14-2,9-1 Big 12

			Total	3-Ptr		Re	bound	ls .							
##	Player		FG-FGA	FG-FGA	FT-FTA	Off	Def	Tot	PF	TP	Α	TO	Blk	Stl	Min
01	Smith, NaLyssa	f	8-12	0-0	1-1	1	7	8	2	17	1	3	0	1	35
25	Egbo, Queen	с	0-3	0-0	3-4	2	1	3	1	3	0	4	0	3	23
02	Richards, DiDi	g	2-2	0-0	3-4	1	1	2	1	7	10	2	0	3	40
03	Oliver, Trinity	g	0-1	0-0	0-0	0	1	1	0	0	1	0	0	0	9
12	Ursin, Moon	g	6-11	2-5	2-2	2	3	5	1	16	4	4	1	2	38
11	Oliver, Jordyn		0-0	0-0	0-0	0	1	1	0	0	0	0	0	1	2
20	Gusters, Hannah		0-1	0-0	0-0	0	0	0	0	0	0	0	0	0	8
21	Carrington, DiJonai		6-16	4-11	0-0	1	3	4	2	16	2	2	1	1	31
24	Andrews, Sarah		0-0	0-0	0-0	0	0	0	0	0	0	0	0	0	0+
51	Bickle, Caitlin		2-3	1-2	0-0	2	1	3	4	5	0	2	0	0	14
	Team					0	0	0							
	Totals		24-49	7-18	9-11	9	18	27	11	64	18	17	2	11	200
	3FG %: 1-4 25.0%	3-15 5-7 0-0	53.3% 71.4% 0.0%	3rd: 6-11 1-4 2-2	54.5% 25.0% 100.0%	4th	4-12 0-3 4-5		33.3% 0.0% 80.0%	Gam	e: 24-4 7-1 9-1	в	49.0% 38.9% 81.8%		Deadball Rebounds 1

Kansas St. 52 • 5-11,0-9 Big 12

- Tuai	1545 OL OL 0-11,0-5 Dig														
			Total	3-Ptr		Re	bound	İs							
##	Player		FG-FGA	FG-FGA	FT-FTA	Off	Def	Tot	PF	TP	А	TO	Blk	Stl	Min
13	Laura Macke	f	2-3	0-1	4-4	2	2	4	3	8	2	2	0	3	32
50	Ayoka Lee	c	9-16	0-0	3-3	3	2	5	0	21	0	2	1	1	34
04	Sydney Goodson	g	1-6	1-4	0-0	0	0	0	2	3	4	2	0	1	27
12	Rachel Ranke	g	4-10	3-8	1-2	0	7	7	2	12	4	1	0	3	33
24	Emilee Ebert	g	0-3	0-2	0-0	0	1	1	2	0	1	7	1	1	32
02	Cymone Goodrich		3-7	0-0	0-0	2	0	2	1	6	4	5	1	1	28
33	Ashley Ray		1-2	0-0	0-0	0	0	0	0	2	2	0	0	0	6
41	Taylor Lauterbach		0-0	0-0	0-0	0	1	1	1	0	0	0	1	0	8
	Team					2	4	6				2			
	Totals		20-47	4-15	8-9	9	17	26	11	52	17	21	4	10	200
	1st - FG %: 5-12 41.7% 3FG %: 1-5 20.0% FT %: 0-0 0.0%	2nd: 6-10 1-2 2-2	60.0% 50.0% 100.0%	3rd: 4-14 2-6 2-2	28.6% 33.3% 100.0%	4th	: 5-11 0-2 4-5		45.5% 0.0% 80.0%	Gam	e: 20- 4-1 8-	15	42.6% 26.7% 88.9%		Deadball Rebounds 1
Tech Atten	als: Marty Cook, Tiara Cruse, Ken nical fouls: Baylor-None. Kansas dance: 323 -21 Women's Basketball. Round	StNone.	ansas St Pla	yed at Brami	age										

Score by periods

 1st
 2nd
 3rd
 4th
 Total

 16
 21
 15
 12
 64

 11
 15
 12
 14
 52
 Baylor Kansas St. Last FG - BU 4th-01:24, KSTATE 4th-01:01. Largest lead - BU by 17 3rd-03:06, KSTATE by 4 1st-05:13. BU led for 32:49. KSTATE led for 05:02. Game was tied for 02:09.

Official Basketball Box Score -- Game Totals -- Final Statistics Baylor vs Texas Tech 02/10/21 6:00 pm at Lubbock. TX

Baylor 82 • 15-2.10-1 Big 12

ва	ylor 82 • 15-2,10-1 Big 12														
			Total	3-Ptr		Re	bound	ls .							
##	Player		FG-FGA	FG-FGA	FT-FTA	Off	Def	Tot	PF	TP	Α	TO	Blk	Stl	Min
01	Smith, NaLyssa	f	12-22	0-0	4-6	5	8	13	2	28	1	3	0	2	33
25	Egbo, Queen	с	3-4	0-0	2-2	4	9	13	1	8	2	1	1	0	24
02	Richards, DiDi	g	4-8	0-0	0-0	2	1	3	2	8	6	2	1	1	22
03	Oliver, Trinity	g	3-5	0-0	0-0	0	1	1	2	6	0	2	0	2	23
12	Ursin, Moon	g	3-8	1-4	0-0	2	4	6	1	7	3	1	0	0	25
10	Owens, Jaden		1-1	0-0	0-2	0	0	0	3	2	3	0	0	2	11
11	Oliver, Jordyn		1-1	0-0	0-0	0	1	1	0	2	3	0	0	0	8
20	Gusters, Hannah		2-4	0-0	1-2	1	3	4	2	5	0	2	0	1	15
21	Carrington, DiJonai		5-9	2-4	0-0	3	1	4	2	12	1	1	0	3	17
24	Andrews, Sarah		2-7	0-3	0-0	0	0	0	2	4	0	1	0	0	14
51	Bickle, Caitlin		0-1	0-0	0-0	0	1	1	3	0	1	0	0	0	8
	Team					1	1	2							
	Totals		36-70	3-11	7-12	18	30	48	20	82	20	13	2	11	200
		-20	45.0%	3rd: 11-18	61.1%	4th:			53.3%	Gam			51.4%		Deadball
		1-3 2-3	33.3% 66.7%	0-0 5-7	0.0% 71.4%		0-2 0-2		0.0%		3-1 7-1		27.3% 58.3%	F	Rebound: 3
Tex	(as Tech 50 • 9-11,4-10 Big 12														
			Total	3-Ptr		Re	bound	ls							
##	Player		FG-FGA	FG-FGA	FT-FTA	Off	Def	Tot	PF	TP	А	TO	Blk	Stl	Min
12	Vivian Grav	f	3-19	0-3	6-7	2	4	6	3	12	1	2	0	2	34
34	Lexi Gordon	f	0-5	0-3	6-6	0	2	2	2	6	0	1	0	1	32
23	Khadija Faye	с	2-3	0-1	2-2	1	3	4	4	6	0	0	1	0	20
03	Maka Jackson	g	1-5	0-2	1-2	3	3	6	0	3	2	3	0	1	30
10	Naie Murray	g	1-5	0-2	1-3	1	0	1	3	3	1	4	1	2	30
20	Brvn Gerlich		2-3	0-1	2-2	0	2	2	0	6	1	3	0	0	23
25	Daija Powell		2-2	0-0	2-2	Ő	1	1	1	6	0	2	1	Ő	8
33	Khyla Wade-Warren		1-3	0-1	0-0	1	2	3	2	2	Ő	1	2	0	12

15 Alexis	I UCKER				2-5	0-	0	2-2	()	1	- 1	0	6	U	0	0	U	11
Team									1		0	1							
Totals					14-50	0-1	13	22-26	9)	18	27	15	50	5	16	5	6	200
1st - FG %: 3FG %: FT %:	1-12 0-2 1-2	8.3% 0.0% 50.0%	2nd:	4-11 0-3 6-7	36.4% 0.0% 85.7%	3rd:	3-16 0-5 4-4	18.8% 0.0% 100.0%	4	th:	6-11 0-3 11-13		54.5% 0.0% 84.6%	Game:	14-8 0-1 22-2	3	28.0% 0.0% 84.6%		Deadball Rebounds 1
fficials: Greg S	Small,Mis	sy Brooks,E	ric Brew	on															

Umicais: Greg Small,Missy Brooks,Enc Brewton Technical fouls: Baylor-None. Texas Tech-None. Attendance: 2086 2020-21 Women's Basketball. Round: 0. Baylor vs Texas Tech. Played at United S

Score by periods	1st	2nd	3rd	4th	Total		In	Off	2nd	Fast	
Baylor	18	21	27	16	82	Points BU	Paint	T/O	Chance 21	Break 23	Bench
Texas Tech	3	14	10	23	50	TTU	56 24	17 14	10	23	25 20

Largest lead - BU by 43 3rd-01:22, TTU by 2 1st-07:40. BU led for 35:30. TTU led for 00:47. Game was tied for 03:15.

Official Basketball Box Score -- Game Totals -- Final Statistics Baylor vs Oklahoma 02/21/21 1:00 pm at Norman, OK

Baylor 77 • 17-2,12-1 Big 12

			Total	3-Ptr		Re	bound	ls							
##	Player		FG-FGA	FG-FGA	FT-FTA	Off	Def	Tot	PF	TP	А	TO	Blk	Stl	Min
01	Smith, NaLyssa	f	7-9	0-0	2-2	2	3	5	3	16	1	2	0	1	24
25	Egbo, Queen	с	1-3	0-0	2-2	3	3	6	4	4	1	1	3	0	20
02	Richards, DiDi	g	5-6	0-0	1-2	1	5	6	5	11	5	6	0	0	35
03	Oliver, Trinity	g	3-5	0-0	2-3	3	2	5	2	8	2	3	0	2	28
12	Ursin, Moon	g	7-15	2-6	1-2	1	3	4	1	17	4	3	0	2	40
11	Oliver, Jordyn		0-1	0-0	0-0	0	0	0	0	0	0	0	0	0	1
20	Gusters, Hannah		0-0	0-0	0-0	0	0	0	1	0	0	0	0	0	4
21	Carrington, DiJonai		7-13	1-6	4-5	0	1	1	2	19	1	2	1	0	30
24	Andrews, Sarah		1-1	0-0	0-0	0	2	2	0	2	0	1	0	1	4
51	Bickle, Caitlin		0-1	0-0	0-0	1	2	3	0	0	0	2	0	0	14
	Team					1	5	6				3			
	Totals		31-54	3-12	12-16	12	26	38	18	77	14	23	4	6	200
	1st - FG %: 8-13 61.5% 2 3FG %: 2-4 50.0% FT %: 4-6 66.7%	nd: 9-16 1-3 1-1	56.3% 33.3% 100.0%	3rd: 8-15 0-2 3-4	53.3% 0.0% 75.0%	4th:	6-10 0-3 4-5		60.0% 0.0% 80.0%	Game:	31-8 3-1 12-1	2	57.4% 25.0% 75.0%		Deadball Rebounds 1

Oklahoma 66 • 8-10,5-8 Big 12

				Total	3-Ptr		Re	bound	s							
##	Player			FG-FGA	FG-FGA	FT-FTA	Off	Def	Tot	PF	TP	Α	TO	Blk	Stl	Min
03	Mandy Simpson		f	0-0	0-0	0-0	0	0	0	1	0	1	0	0	0	3
01	Nevaeh Tot		g	2-5	2-3	0-0	0	4	4	2	6	4	2	0	2	31
12	Gabby Gregory		g	5-17	2-9	7-10	1	2	3	3	19	1	6	0	0	38
25	Madi Williams		g	10-20	0-1	1-3	0	2	2	2	21	2	4	1	2	40
30	Taylor Robertson		g	4-9	3-7	0-0	0	0	0	4	11	1	3	0	1	40
24	Skylar Vann			4-4	1-1	0-0	3	0	3	5	9	2	1	0	1	27
32	Tatum Veitenheir	ner		0-1	0-1	0-0	1	3	4	1	0	2	1	0	2	21
	Team						1	2	3				1			
	Totals			25-56	8-22	8-13	6	13	19	18	66	13	18	1	8	200
		0.0% 2nd:	10-15 4-5	66.7%	3rd: 4-13 1-5	30.8%	4th:	3-12		25.0%	Gam			44.6%		Deadball
		8.6% 0.0%	4-5 0-0	80.0% 0.0%	1-5 2-6	20.0% 33.3%		1-5 6-7		20.0% 85.7%		8-2 8-1		36.4% 61.5%		Rebounds 4,1

Officials: Missy Brooks, Julie Krommenhoek, Chaney Muench Technical fouls: Baylor-None. Oklahoma-None.

Attendance: 857

馰

2020-21 Women's Basketball. Round: 0. Baylor vs Oklahoma. Played at Lloyd Nobl

T/O	Chance	Break	Bencl
22 19	12	20	21 9
	22	22 12	22 12 20

Official Basketball Box Score -- Game Totals -- Final Statistics Texas vs Baylor 02/14/21 4:00 pm at Waco, TX

Texas 35 • 14-6,8-5 Big 12

			To	tal	3-Ptr		Re	bound	s							
##	Player		FG-	FGA	FG-FGA	FT-FTA	Off	Def	Tot	PF	TP	Α	TO	Blk	Stl	Min
35	Charli Collier		c 1	-3	0-1	0-0	1	4	5	5	2	0	3	1	1	29
00	Celeste Taylor			19	0-2	1-4	3	5	8	4	11	2	4	1	2	38
11	Joanne Allen-Taylor		g 2-	13	0-2	0-3	0	0	0	2	4	2	3	0	2	35
15	Kyra Lambert		g 1	-	0-4	0-0	0	0	0	1	2	2	1	0	1	30
31	Audrey Warren		g 2	-	0-1	0-0	0	1	1	5	4	0	1	0	0	13
01	Lauren Ebo		3		0-0	3-3	5	3	8	4	9	0	3	1	0	36
03	Karisma Ortiz		0		0-1	0-0	0	0	0	0	0	1	0	0	0	7
10	Shay Holle		0	-	0-0	0-0	0	0	0	0	0	0	0	0	0	2
25	Ashley Chevalier		1	-3	1-1	0-0	0	0	0	0	3	0	1	0	0	10
_	Team		45	04	4.40	4.40	6 15	3 16	9 31	21	0.5		40		-	200
	Totals		15	-61	1-12	4-10	15	16	31	21	35	7	16	3	6	200
	1st - FG %: 4-13 30.8%	2nd: 4-1			3rd: 2-14		4th:			29.4%	Garr			24.6%		Deadball
	3FG %: 0-2 0.0% FT %: 0-2 0.0%	0-5 1-2		0% 0%	0-0 2-5	0.0% 40.0%		1-5 1-1	1	20.0%		1-1 4-1		8.3% 40.0%		Rebounds 3
n																5
Баз	ylor 60 • 16-2,11-1 Big 12		т	tal	3-Ptr		Po	bound	0							
	Diama		FG-		FG-FGA		1		· 1	05	70		T 0	DI	<u></u>	
##	Player Smith, NaLyssa		-		0-0	FT-FTA 0-2	Off 6	Def 2	Tot 8	PF 2	TP 14	A 0	TO 0	Blk 1	Stl 1	Min 38
01			-		0-0	1-1	2	10	12	2	14	1	5	1	1	30 34
25	Egbo, Queen Richards, DiDi			-	0-0	2-4		3	3	3	2	10	3	1	2	34
02 03	Oliver, Trinity		° -		0-0	3-4	1	1	2	1	2	0	3	0	2	12
12	Ursin, Moon				0-0	5-8	4	8	12	4	11	2	2	0	2	38
12	Owens, Jaden		g 3	-	0-0	0-0	0	0	0	0	0	1	0	0	0	2
11	Oliver, Jordyn		-	2	0-0	0-0	Ö	0	0	0	2	0	Ő	0	0	4
20	Gusters, Hannah		1		0-0	0-0	1	1	2	1	2	0	0	0	Ő	2
21	Carrington, DiJonai		4-		2-5	3-4	2	5	7	5	13	1	5	2	Ő	23
24	Andrews, Sarah		0		0-0	0-0	0	1	1	0	0	0	1	0	Ő	4
51	Bickle, Caitlin		0	-0	0-0	2-2	0	0	0	1	2	0	1	0	0	6
	Team						1	3	4							
	Totals		21	-50	2-5	16-25	17	34	51	18	60	15	20	5	6	200
	1st - FG %: 5-15 33.3%	2nd: 7-1			3rd: 3-13		4th:			50.0%	Garr			42.0%		Deadball
	3FG %: 0-1 0.0% FT %: 2-6 33.3%	2-2 5-8			0-2 2-2	0.0% 100.0%		0-0 7-9		0.0% 77.8%		2- 16-		40.0% 64.0%		Rebounds 5
Tech Atten	ials: Julie Krommenhoek, Michael M nical fouls: Texas-None. Baylor-No idance: 2350 -21 Women's Basketball. Round: 0	ne.	,		at Ferrell Ce	nte										5
Sco	re by periods	1st	2nd	3rd	4th	Total				In	0		2nd	Fa		
Texa	as	8	9	6	12	35		Points UT		Paint 24	T/I 14		Chance 9	Bre		Bench 12
Bayl	lor	12	21	8	19	60		BU		32	13		9	14		12
Large UT le	FG - UT 4th-01:13, BU 4th-00:47. Ist lead - UT None, BU by 27 4th-03:53 d for 00:00. BU led for 39:52. Game w		0:08.								core tied ad chan					

211

Official Basketball Box Score -- Game Totals -- Final Statistics

Oklahoma St. vs Baylor 02/24/21 7:00 pm at Waco, TX

Oklahoma St. 51 • 17-7,13-5 Big 12

			Total	3-Ptr		Rel	bound	s							
##	Player		FG-FGA	FG-FGA	FT-FTA	Off	Def	Tot	PF	TP	Α	TO	Blk	Stl	Min
04	Natasha Mack	f	9-19	0-0	0-1	7	11	18	3	18	0	3	1	1	31
14	Taylen Collins	f	1-4	0-0	0-0	1	3	4	1	2	1	3	0	0	24
02	Neferatali Notoa	g	0-6	0-4	2-2	0	0	0	4	2	1	2	0	1	18
21	Ja'Mee Asberry	g	5-16	2-6	3-4	0	1	1	2	15	1	1	0	2	33
23	Lauren Fields	g	3-13	1-7	0-0	0	3	3	1	7	1	2	0	5	29
01	Kassidy De Lapp		0-0	0-0	0-0	1	1	2	1	0	1	0	0	0	10
03	Micah Dennis		0-1	0-0	1-2	0	0	0	0	1	1	1	0	0	10
15	Lexy Keys		2-6	2-5	0-0	0	2	2	0	6	3	2	0	1	26
25	Abbie Winchester		0-0	0-0	0-0	0	0	0	0	0	1	0	0	1	2
35	Brittany Reeves		0-8	0-0	0-0	2	4	6	2	0	1	0	0	0	17
	Team					5	1	6							
	Totals		20-73	5-22	6-9	16	26	42	14	51	11	14	1	11	200
	1st - FG %: 4-20 20.0% 2nd 3FG %: 1-6 16.7% FT %: 2-2 100.0%	4-16 2-4 0-0	25.0% 50.0% 0.0%	3rd: 7-15 1-6 2-3	46.7% 16.7% 66.7%	4th:	5-22 1-6 2-4		22.7% 16.7% 50.0%	Game	20-1 5-2 6-9	2	27.4% 22.7% 66.7%		Deadball Rebounds 2

Baylor 70 • 18-2,13-1 Big 12

			Total	3-Ptr		Re	bound	s							
##	Player		FG-FGA	FG-FGA	FT-FTA	Off	Def	Tot	PF	TP	Α	TO	Blk	Stl	Min
01	Smith, NaLyssa	f	8-14	0-0	4-5	2	7	9	2	20	1	5	3	0	31
25	Egbo, Queen	с	5-12	0-0	3-4	2	7	9	2	13	1	3	2	0	30
02	Richards, DiDi	g	2-5	0-0	1-2	0	2	2	1	5	11	1	1	1	33
03	Oliver, Trinity	g	2-4	0-0	0-0	2	1	3	0	4	1	0	1	1	17
12	Ursin, Moon	g	5-10	1-2	0-0	1	6	7	2	11	4	2	0	1	35
10	Owens, Jaden		0-1	0-0	0-0	0	0	0	0	0	0	2	0	0	4
11	Oliver, Jordyn		0-1	0-0	0-0	0	0	0	0	0	1	0	0	0	5
20	Gusters, Hannah		0-2	0-0	0-0	1	1	2	0	0	0	0	0	0	7
21	Carrington, DiJonai		5-10	1-3	1-1	2	9	11	0	12	3	3	0	1	19
24	Andrews, Sarah		1-4	1-1	0-0	0	2	2	1	3	0	0	0	2	7
51	Bickle, Caitlin		1-3	0-1	0-0	2	2	4	2	2	1	2	0	0	12
	Team					2	1	3							
	Totals		29-66	3-7	9-12	14	38	52	10	70	23	18	7	6	200
	1st - FG %: 7-19 36.8% 2nd: 3FG %: 0-2 0.0% FT %: 2-3 66.7%	8-14 1-1 2-3	57.1% 100.0% 66.7%	3rd: 8-19 2-3 1-2	42.1% 66.7% 50.0%	4th:	6-14 0-1 4-4		42.9% 0.0% 00.0%	Garr	ie: 294 3-1 9-1	7	43.9% 42.9% 75.0%		Deadball Rebounds 0
Tech Atter 2020	cials: Billy Smith,Metta Christensen,Maj Fo nnical fouls: Oklahoma StNone. Baylor-Ni ndance: 2119 0-21 Women's Basketball. Round: 0. Baylo	one. Ir vs Ol	klahoma St. I												
		1st	2nd 3rd	4th	Total				ln .	0		2nd	Fa		
Okla		11	10 17	13	51		Points OSU		Paint 22	T/I 21		Chance 15	Bre 1		Bench 7
Bay	lor	16	19 19	16	70		BU		46	2	i	13	10	5	17
Larg	FG - OSU 4th-00:48, BU 4th-02:53. est lead - OSU by 3 2nd-04:48, BU by 24 4th-0 led for 03:06. BU led for 35:23. Game was tier		:31.								- 0 time ged - 2				

Official Basketball Box Score -- Game Totals -- Final Statistics Kansas St. vs Baylor 02/27/21 11:00 am at Waco, TX

Kanaga Ch. 40 - 7.45 0.40 Din 40

Kaı	nsas St. 49 • 7-15,2-13 Big 1	12													
			Total	3-Ptr		Re	bound	ls							
##	Player		FG-FGA	FG-FGA	FT-FTA	Off	Def	Tot	PF	TP	Α	TO	Blk	Stl	Min
50	Ayoka Lee	c	3-4	0-0	2-2	1	1	2	4	8	1	0	0	1	15
02	Cymone Goodrich	g	0-4	0-0	3-4	2	2	4	1	3	3	1	0	0	26
12	Rachel Ranke	g	3-13	3-8	0-0	0	1	1	0	9	3	4	0	2	28
24	Emilee Ebert	g	3-4	1-1	0-0	0	2	2	0	7	1	4	1	1	35
43	Christianna Carr	g	3-13	1-5	0-0	0	1	1	4	7	0	3	0	0	18
04	Sydney Goodson		0-0	0-0	0-0	0	0	0	1	0	0	0	0	0	3
13	Laura Macke		1-5	1-1	0-0	2	3	5	1	3	0	1	0	0	23
23	Jada Moore		2-5	0-1	0-0	1	2	3	0	4	6	3	0	2	23
33	Ashley Ray		1-3	0-0	0-0	0	1	1	1	2	1	2	0	0	10
41	Taylor Lauterbach		2-3	1-2	1-2	1	2	3	2	6	0	0	3	0	19
	Team					3	0	3				3			
	Totals		18-54	7-18	6-8	10	15	25	14	49	15	21	4	6	200
	1st - FG %: 3-13 23.1%	2nd: 4-10	40.0%	3rd: 5-13	38.5%	4th			33.3%	Gam			33.3%		Deadball
	3FG %: 1-4 25.0% FT %: 2-2 100.0%	2-2 0-0	100.0% 0.0%	3-5 3-4	60.0% 75.0%		1-7 1-2		14.3% 50.0%		7-1 6-		38.9% 75.0%	F	Rebounds 2
Bay	ylor 85 • 19-2,14-1 Big 12														
			Total	3-Ptr		Re	bound	ls							
##	Player		FG-FGA	FG-FGA	FT-FTA	Off	Def	Tot	PF	TP	Α	TO	Blk	Stl	Min
01	Smith, NaLyssa	f	7-11	0-0	2-2	2	1	3	1	16	0	2	0	0	27
25	Egbo, Queen	с	7-9	0-0	5-5	1	3	4	1	19	4	0	2	3	23
02	Richards, DiDi	g	1-4	0-0	0-0	2	3	5	0	2	6	2	1	1	20
12	Ursin, Moon	g	6-11	1-4	2-2	4	1	5	1	15	8	1	0	2	27
21	Carrington, DiJonai	g	3-8	0-4	0-0	1	1	2	1	6	1	2	0	3	14
03	Oliver, Trinity	Ť	1-3	0-0	0-0	1	2	3	0	2	0	0	0	0	9
10	Owens, Jaden		1-2	1-1	0-0	0	1	1	1	3	4	1	0	1	16
11	Oliver, Jordyn		1-4	0-0	0-0	1	1	2	1	2	1	1	1	0	17

2 2 0 1 1 3 6 9 5 0 1 0 1-3 3-6 4 1 4 15 17 20 Gusters, Hannah 0-0 4-6 1 1 1 1 3-3 0-0 0 24 Andrews, Sarah 1 1 1 0 51 Bickle, Caitlin 2-4 1-2 0-0 0 1 15 Team 2 6 8 200 Totals 33-65 6-14 13-15 17 25 42 8 85 25 13 6 12 1st - FG %: 8-12 66.7% 3FG %: 0-0 0.0% FT %: 4-4 100.0% Deadball Rebounds 2,1 2nd: 9-26 1-8 1-1 34.6% 12.5% 100.0% 11-14 3-3 6-6 78.6% 100.0% 33-65 6-14 13-15 3rd: 4th: 5-13 2-3 2-4 38.5% 66.7% 50.0% Game 50.8% 42.9% 86.7%

Officials: Missy Brooks, Doug Knight, Brian Garland Technical fouls: Kansas St.-None. Baylor-None.

Attendance: 2203

Score by periods	1st	2nd	3rd	4th	Total		In	Off	2nd	Fast	
Kansas St.	9	10	16	14	49	Points	Paint	T/O	Chance	Break	Benc
Baylor	20	20	31	14	85	KSU BU	18 46	15 17	10 19	9 16	15 27
Last FG - KSU 4th-00:06, BU 4th-01:31. Largest lead - KSU None, BU by 39 3rd-01:01. KSU led for 00:00. BU led for 39:40. Game was t	tied for O):20.						re tied - 1 d changed	time. I - 0 times.		

Official Basketball Box Score -- Game Totals -- Final Statistics

Baylor vs Kansas 03/06/21 4:00 pm at Lawrence, KS

Baylor 93 • 21-2,16-1 Big 12

			Total	3-Ptr		Re	bound	ls							
##	Player		FG-FGA	FG-FGA	FT-FTA	Off	Def	Tot	PF	TP	Α	TO	Blk	Stl	Min
01	Smith, NaLyssa	f	9-12	0-0	3-5	7	5	12	2	21	2	4	0	1	24
25	Egbo, Queen	с	3-7	0-0	4-6	2	9	11	1	10	0	2	2	0	20
02	Richards, DiDi	g	0-2	0-0	2-2	0	1	1	2	2	1	2	0	0	12
03	Oliver, Trinity	g	1-1	0-0	2-2	1	1	2	1	4	1	0	0	0	15
12	Ursin, Moon	g	4-6	0-1	2-2	0	3	3	1	10	4	1	0	0	23
10	Owens, Jaden		1-6	1-3	0-0	0	2	2	1	3	3	0	0	0	17
11	Oliver, Jordyn		1-2	0-0	1-4	0	3	3	4	3	1	0	0	0	14
20	Gusters, Hannah		3-7	0-0	1-2	3	6	9	3	7	0	3	1	0	20
21	Carrington, DiJonai		6-13	4-7	4-4	3	1	4	1	20	2	0	0	1	18
24	Andrews, Sarah		0-4	0-3	0-0	0	1	1	4	0	3	2	0	2	22
51	Bickle, Caitlin		4-7	0-0	5-7	3	5	8	2	13	1	1	0	0	15
	Team					1	2	3				1			
	Totals		32-67	5-14	24-34	20	39	59	22	93	18	16	3	4	200
	1st - FG %: 6-14 42.9% 3FG %: 0-0 0.0% FT %: 6-8 75.0%	2nd: 10-18 2-5 2-6	55.6% 40.0% 33.3%	3rd: 10-16 1-1 13-15	100.0%	4th	6-19 2-8 3-5		31.6% 25.0% 60.0%	Gam	a: 32-1 5-1 24-3	4	47.8% 35.7% 70.6%		Deadball Rebounds 6

Kansas 67 • 7-17,3-15 Big 12

Kai	nsas 6/ • /-1/,3-15 Big 12														
			Total	3-Ptr		Re	bound	ls							
##	Player		FG-FGA	FG-FGA	FT-FTA	Off	Def	Tot	PF	TP	Α	TO	Blk	Stl	Min
12	Katrine Jessen	f	0-4	0-0	0-2	2	5	7	5	0	0	2	0	2	26
45	Chisom Ajekwu	с	2-2	0-0	0-0	1	3	4	5	4	0	2	1	0	14
05	Aniya Thomas	g	2-12	0-4	2-5	1	0	1	1	6	1	0	0	0	31
13	Holly Kersgieter	g	4-10	0-4	8-9	0	2	2	4	16	2	3	0	2	20
15	Zakiyah Franklin	g	4-10	0-2	2-2	0	1	1	1	10	2	1	0	1	28
04	Mia Vuksic		2-7	2-5	0-0	0	1	1	3	6	1	0	0	0	24
20	Julie Brosseau		4-7	3-4	4-4	0	3	3	1	15	0	1	0	0	23
21	Brooklyn Mitchell		1-3	0-1	2-4	0	3	3	3	4	0	0	0	1	14
25	Chandler Prater		3-7	0-1	0-0	1	0	1	5	6	2	1	0	1	20
	Team					1	0	1				1			
	Totals		22-62	5-21	18-26	6	18	24	28	67	8	11	1	7	200
	1st - FG %: 3-16 18.8% 2nd: 3FG %: 0-5 0.0% FT %: 4-7 57.1%	4-16 0-5 2-2	25.0% 0.0% 100.0%	3rd: 5-13 2-4 5-10	50.0%	4th	10-17 3-7 7-7		58.8% 42.9% 100.0%	Game	a: 22- 5-2 18-	1	35.5% 23.8% 69.2%		Deadbal Rebound 3.1
Tech Atter 2020	ials: Metta Christensen, Julie Krommenh Inical fouls: Baylor-None. Kansas-None. Indance: 400 J-21 Women's Basketball. Round: 0. Bay	lor vs K	ansas. Playe							Off			-		
	pre by periods	1st 18	2nd 3rd 24 34		Total 93		Points		In Paint	T/C		2nd Chance	Fa Bre		Bench
Bay		10					BU		40	19		22	10	D	46
Kan	ISBS	10	10 17	30	67		KU		28	10		2	1(ງ	31
Last FG - BU 4th-0234, KU 4th-0032 Score tied - 0 times. Largest lead - 8U by 35 drd3030, KU None. Lead changed - 0 times. Lead For 3035, KU lead for 0001.0 times. Lead changed - 0 times. BU fedr 07335, KU lead for 0001.0 times. Score tied - 0 times.															

Official Basketball Box Score -- Game Totals -- Final Statistics Baylor vs Texas 03/01/21 6:00 pm at Austin, TX

Baylor 64 • 20-2,15-1 Big 12

Du,															
			Total	3-Ptr		Re	bound	ls							
##	Player		FG-FGA	FG-FGA	FT-FTA	Off	Def	Tot	PF	TP	Α	TO	Blk	Stl	Min
01	Smith, NaLyssa	f	8-11	2-2	5-5	1	6	7	3	23	1	4	0	3	33
25	Egbo, Queen	с	6-9	0-0	1-2	3	11	14	4	13	0	4	0	1	38
02	Richards, DiDi	g	4-9	0-0	1-2	0	2	2	2	9	4	7	0	0	37
03	Oliver, Trinity	g	0-4	0-0	0-0	2	2	4	0	0	1	1	0	0	16
12	Ursin, Moon	g	2-8	0-1	2-2	0	2	2	5	6	5	1	0	0	32
20	Gusters, Hannah		0-0	0-0	0-0	0	0	0	1	0	0	0	0	0	3
21	Carrington, DiJonai		4-9	0-2	2-2	0	3	3	5	10	1	2	1	2	24
24	Andrews, Sarah		1-2	0-0	0-0	0	0	0	0	2	0	1	0	0	11
51	Bickle, Caitlin		0-0	0-0	1-2	1	0	1	2	1	0	2	0	1	6
	Team					0	1	1				1			
	Totals		25-52	2-5	12-15	7	27	34	22	64	12	23	1	7	200
	1st - FG %: 4-12 33.3% 3FG %: 0-2 0.0% FT %: 2-2 100.0%	2nd: 5-14 0-0 4-5	35.7% 0.0% 80.0%	3rd: 10-16 0-1 6-8	62.5% 0.0% 75.0%	4th	6-10 2-2 0-0		60.0% 100.0% 0.0%	Gam	ne: 25- 2- 12-	5	48.1% 40.0% 80.0%		Deadball Rebounds 2

Texas 57 • 16-8,10-7 Big 12

					Total	3-Ptr											
##	Player				FG-FGA	FG-FGA	FT-FTA	Off	Def	Tot	PF	TP	Α	TO	Blk	Stl	Min
35	Charli Collier			с	3-9	0-1	6-7	1	8	9	5	12	2	3	1	1	33
00	Celeste Taylor			g	1-6	0-1	4-4	1	5	6	3	6	3	6	0	1	36
11	Joanne Allen-	Faylor		g	4-10	2-3	5-7	2	4	6	2	15	2	2	1	0	37
15	Kyra Lambert			g	3-9	2-2	0-0	0	0	0	4	8	0	1	0	1	32
31	Audrey Warren	n		9	3-10	2-5	4-5	3	0	3	2	12	2	6	0	3	37
01	Lauren Ebo				2-6	0-0	0-0	0	2	2	4	4	0	1	0	0	25
	Team							0	2	2							
	Totals				16-50	6-12	19-23	7	21	28	20	57	9	19	2	6	200
	1st - FG %: 3-15 3FG %: 1-3	20.0%	2nd:	4-10	40.0%	3rd: 3-16	18.8%	4th			66.7%	Gam			32.0%		Deadball
	3FG %: 1-3 FT %: 2-2	33.3% 100.0%		2-3 3-6	66.7% 50.0%	1-4 7-8	25.0% 87.5%		2-2 7-7		100.0% 100.0%		6-1 19-		50.0% 82.6%		Rebounds 4

Officials: Roy Gulbeyan,Eric Brewton,Lisa Jones Technical fouls: Baylor-Egbo, Queen. Texas-TEAM. Attendance: 1028 2020-21 Women's Basketball. Round: 0. Baylor vs Texas. Played at Frank Erwin C

Score by periods
 1st
 2nd
 3rd
 4th
 Total

 10
 14
 26
 14
 64

 9
 13
 14
 21
 57
 Off T/O 23 25 Fast Break 2 2 2nd Points BU UT Paint 34 18 Chance 7 3 Bench 13 Baylor Texas Last FG - BU 4th-01:35, UT 4th-00:36. Largest lead - BU by 18 3rd-04:17, UT by 1 1st-08:24. BU led for 35:24. UT led for 03:51. Game was tied for 00:45.



SEASON HIGH/CAREER HIGH CHART												
			SEAS	DN-HIGH					CAREE	R-HIGH		
JERSEY	PLAYER	PTS	REB	ASST.	BLK	STL		PTS	REB	ASST.	BLK	STL
	NaLyssa Smith	30	16	4	4	3		30	16	4	4	3
		12/18/20 NWST	1/26/21 TCU	1/23/21 OU	11/25/20 UCA	12/16/20 Southern		twice	1/26/21 TCU	1/23/21 OU	11/25/20 UCA	twice
JERSEY	PLAYER	PTS	REB	ASST.	BLK	STL		PTS	REB	ASST.	BLK	STL
	DiDi Richards	14	7	12	2	4		25	12	12	4	6
2		twice	12/6/20 @ARK	1/23/21 OU	12/10/20 @WVU	1/20/21 @OKST		3/30/19 S.C.	1/28/20 ISU	1/23/21 OU	1/28/20 ISU	4/1/19 IOWA
JERSEY	PLAYER	PTS	REB	ASST.	BLK	STL		PTS	REB	ASST.	BLK	STL
	Trinity Oliver	14	6	6	1	2		14	7	6	2	3
3		twice	1/31/21 @ISU	12/18/20 NWST	multi	multi		twice	multi	12/18/20 NWST	11/8/19 GRAM	11/14/19 HBU
JERSEY	PLAYER	PTS	REB	ASST.	BLK	STL		PTS	REB	ASST.	BLK	STL
	Jaden Owens	15	2	8	0	3		15	3	8	1	3
10		1/16/21 ISU	twice	12/19/20 McN		12/19/20 McN		1/16/21 ISU	twice	12/19/20 McN	11/14/19 LBST	twice
JERSEY	PLAYER	PTS	REB	ASST.	BLK	STL		PTS	REB	ASST.	BLK	STL
	Jordyn Oliver	15	11	10	3	3		15	11	10	3	
11		12/19/20 McN	12/19/20 McN	12/18/20 NWST	1/26/21 TCU	12/18/20 NWST		12/19/20 McN	12/19/20 McN	12/18/20 NWST	1/26/21 TCU	12/18/20 NWST
JERSEY	PLAYER	PTS	REB	ASST.	BLK	STL		PTS	REB	ASST.	BLK	STL
	Moon Ursin	21	15	8	2	4		22	15	8	2	4
12		twice	1/31/21 @ISU	2/27/21 KST	12/10/20 WVU	12/19/20 McN		1/18/20 WVU	1/31/21 @ISU	2/27/21 KST	multi	12/19/20 McN
JERSEY	PLAYER	PTS	REB	ASST.	BLK	STL		PTS	REB	ASST.	BLK	STL
	Hannah Gusters	22	9	1	3	1		22	9	1	3	1
20		12/18/20 NWST	3/6/21 @KU		12/14/20 12/14/20	multi		12/18/20 NWST	3/6/21 @KU		12/14/20 12/14/20	multi
JERSEY	PLAYER	PTS	REB	ASST.	BLK	STL		PTS	REB	ASST.	BLK	STL
	DiJonai Carrington	24	11	5	2	6		33	22	5	2	6
21		12/6/20 @ARK	2/24/21 OKST	12/18/20 NWST	2/14/21 TEX	12/19/20 McN		12/18/18 @TENN	11/7/17 UC-RIV	multi	multi	12/19/20 McN
JERSEY	PLAYER	PTS	REB	ASST.	BLK	STL		PTS	REB	ASST.	BLK	STL
	Sarah Andrews	18	6	6	1	3		18	6	6	1	3
24		1/26/21 TCU	11/25/20 UCA	11/25/20 UCA	12/19/20 McN	12/18/20 NWST		1/26/21 TCU	11/25/20 UCA	11/25/20 UCA	12/19/20 McN	12/18/20 NWST
JERSEY	PLAYER	PTS	REB	ASST.	BLK	STL		PTS	REB	ASST.	BLK	STL
	Queen Egbo	25	13	4	3	4		25	15	4	4	4
25		12/1/20 @USF	2/10/21 @TTU	2/27/21 KSTATE	multi	12/19/20 McN		12/1/20 @USF	1/12/20 OKST	2/7/21 KSTATE	multi	12/19/20 McN
JERSEY	PLAYER	PTS	REB	ASST.	BLK	STL		PTS	REB	ASST.	BLK	STL
	Caitlin Bickle	14	11	3	2	4		14	11	5	3	4
51		11/25/20 UCA	twice	multi opponent		11/25/20 UCA		11/25/20 UCA	twice	11/21/19 LAM	12/4/19 UGA	11/25/20 UCA