

Official Basketball Box Score - Final **Iowa St. at Baylor** 02/23/21 Ferrell Center, Waco 2020-21 Men's Basketball

Game Time: 7:00 PM Game Duration: 2:07 Attendance: 2,350

Officials: Gary Maxwell, Terry Oglesby, Jeb Hartness

lowa \$	St 72		Red	cord: 2-1	17 (0-14)													
				FG	3P	FT	Re	bou	nds	Fo	uls	ТР	٨c	то	ет	Blo	cks	+/-
NO.	Name		Min	M-A	M-A	M-A	OR	DR	тот	PF	FD	IF	AS	10	31	BS	BA	+/-
33	Solomon Young	F	26:25	2-4	0-0	0-0	4	2	6	2	2	4	1	5	2	0	2	2
1	Tyler Harris	G	30:47	8-12	5-8	1-2	0	1	1	4	3	22	1	1	1	0	0	-1
3	Tre Jackson	G	36:09	2-5	1-3	0-0	0	4	4	3	0	5	2	1	3	0	0	-2
5	Jalen Coleman-Lands	G	36:33	6-18	1-4	0-0	1	3	4	2	2	13	2	0	0	0	1	-2
45	Rasir Bolton	G	36:54	8-15	2-3	3-3	0	8	8	2	3	21	6	6	0	0	1	-3
4	George Conditt		13:35	1-1	0-0	0-0	1	4	5	4	1	2	0	2	0	2	0	-7
13	Javan Johnson		15:37	2-5	1-3	0-0	1	3	4	4	0	5	3	2	0	2	0	-6
21	Jaden Walker		03:59	0-0	0-0	0-0	0	1	1	0	0	0	0	0	0	0	0	-5
2	Nate Jenkins		00:01	0-0	0-0	0-0	0	0	0	1	0	0	0	0	0	0	0	-1
Tean	n					•	2	0	2			0		0				
Tota	ls			29-60	10-21	4-5	9	26	35	22	11	72	15	17	6	4	4	-5
	Technical Fouls::NONE																	

	Shooti	ng By Pe	eriod
1 st	FG%	15-28	53.6%
	3PT%	7-10	70.0%
	FT%	0-0	0%
2 nd	FG%	14-32	43.8%
	3PT%	3-11	27.3%
	FT%	4-5	80%
GM	FG%	29-60	48.3%
	3PT%	10-21	47.6%
	FT%	4-5	80.0%

Dead Ball Rebounds: 1, 0

or - 77		Ree	cord: 18	-0 (10-	0)													
			FG	3P	FT	Re	bou	nds	Fo	uls	тр	46	то	ет	Blo	cks	. /	i ſ
Name		Min	M-A	M-A	M-A	OR	DR	тот	PF	FD	16	AS	10	51	BS	BA	+/-	
Flo Thamba	F	18:08	3-5	0-0	1-2	1	2	3	3	3	7	0	2	0	1	0	-7	
Mark Vital	F	30:59	1-2	0-0	1-3	8	7	15	2	4	3	0	2	2	3	0	8	
Jared Butler	G	31:31	5-10	3-5	5-8	0	3	3	4	5	18	2	3	3	0	0	9	
MaCio Teague	G	28:52	5-13	0-4	4-4	0	5	5	0	4	14	3	2	1	0	1	11	
Davion Mitchell	G	37:30	4-12	1-4	0-0	2	2	4	2	3	9	4	0	2	0	2	2	
Adam Flagler		28:33	7-15	4-10	4-4	1	1	2	0	2	22	0	0	1	0	1	8	
Matthew Mayer		14:55	1-2	0-0	0-0	1	2	3	0	1	2	1	2	0	0	0	-2	
LJ Cryer		09:32	1-3	0-2	0-0	0	0	0	0	0	2	0	1	0	0	0	-4	
n						1	0	1			0		0					
als			27-62	8-25	15-21	14	22	36	11	22	77	10	12	9	4	4	5	
	Mark Vital Jared Butler MaCio Teague Davion Mitchell Adam Flagler Matthew Mayer	NameFlo ThambaFMark VitalFJared ButlerGMaCio TeagueGDavion MitchellGAdam FlaglerMatthew MayerLJ Cryerm	NameMinFlo ThambaF18:08Mark VitalF30:59Jared ButlerG31:31MaCio TeagueG28:52Davion MitchellG37:30Adam Flagler28:33Matthew Mayer14:55LJ Cryer09:32m	Name FG Name Min M-A Flo Thamba F 18:08 3-5 Mark Vital F 30:59 1-2 Jared Butler G 31:31 5-10 MaCio Teague G 28:52 5-13 Davion Mitchell G 37:30 4-12 Adam Flagler 28:33 7-15 Matthew Mayer 14:55 1-2 LJ Cryer 09:32 1-3	Name FG 3P Name Min M-A M-A Flo Thamba F 18:08 3-5 0-0 Mark Vital F 30:59 1-2 0-0 Jared Butler G 31:31 5-10 3-5 MaCio Teague G 28:52 5-13 0-4 Davion Mitchell G 37:30 4-12 1-4 Adam Flagler 28:33 7-15 4-10 Matthew Mayer 14:55 1-2 0-0 LJ Cryer 09:32 1-3 0-2	Name FG 3P FT Name Min M-A M-A M-A Flo Thamba F 18:08 3-5 0-0 1-2 Mark Vital F 30:59 1-2 0-0 1-3 Jared Butler G 31:31 5-10 3-5 5-8 MaCio Teague G 28:52 5-13 0-4 4-4 Davion Mitchell G 37:30 4-12 1-4 0-0 Adam Flagler 28:33 7-15 4-10 4-4 Matthew Mayer 14:55 1-2 0-0 0-0 LJ Cryer 09:32 1-3 0-2 0-0	Name FG 3P FT Re Min M-A M-A M-A M-A OR Flo Thamba F 18:08 3-5 0-0 1-2 1 Mark Vital F 30:59 1-2 0-0 1-3 8 Jared Butler G 31:31 5-10 3-5 5-8 0 MaCio Teague G 28:52 5-13 0-4 4-4 0 Davion Mitchell G 37:30 4-12 1-4 0-0 2 Adam Flagler 28:33 7-15 4-10 4-4 1 Matthew Mayer 14:55 1-2 0-0 0 1 LJ Cryer 09:32 1-3 0-2 0-0 0	Name FG 3P FT Rebour Name Min M-A M-A M-A OR DR Flo Thamba F 18:08 3-5 0-0 1-2 1 2 Mark Vital F 30:59 1-2 0-0 1-3 8 7 Jared Butler G 31:31 5-10 3-5 5-8 0 3 MaCio Teague G 28:52 5-13 0-4 4-4 0 5 Davion Mitchell G 37:30 4-12 1-4 0-0 2 2 Adam Flagler 28:33 7-15 4-10 4-4 1 1 Matthew Mayer 14:55 1-2 0-0 0-0 1 2 LJ Cryer 09:32 1-3 0-2 0-0 0 0	Name FG 3P FT Rebounds Name Min M-A M-A M-A OR DR TOT Flo Thamba F 18:08 3-5 0-0 1-2 1 2 3 Mark Vital F 30:59 1-2 0-0 1-3 8 7 15 Jared Butler G 31:31 5-10 3-5 5-8 0 3 3 MaCio Teague G 28:52 5-13 0-4 4-44 0 5 5 Davion Mitchell G 37:30 4-12 1-4 0-0 2 2 4 Adam Flagler 28:33 7-15 4-10 4-44 1 1 2 3 LJ Cryer 09:32 1-3 0-2 0-0 0 0 0	Name FG 3P FT Rebounds Fo Name Min M-A M-A M-A OR OR TOT PF Flo Thamba F 18:08 3-5 0-0 1-2 1 2 3 3 Mark Vital F 30:59 1-2 0-0 1-3 8 7 15 2 Jared Butler G 31:31 5-10 3-5 5-8 0 3 3 4 MaCio Teague G 28:52 5-13 0-4 4-4 0 5 5 0 0 2 2 4 2 Adam Flagler 28:33 7-15 4-10 4-4 1 1 2 0 Matthew Mayer 14:55 1-2 0-0 0-0 1 2 3 0 LJ Cryer 09:32 1-3 0-2 0-0 0 0 0 0	Name FG 3P FT Rebounds Fouls Name M-A M-A M-A M-A OR DR TOT PF FD Flo Thamba F 18:08 3-5 0-0 1-2 1 2 3 3 3 Mark Vital F 30:59 1-2 0-0 1-3 8 7 15 2 4 Jared Butler G 31:31 5-10 3-5 5-8 0 3 3 4 5 MaCio Teague G 28:52 5-13 0-4 4-4 0 5 5 0 4 Davion Mitchell G 37:30 4-12 1-4 0-0 2 2 4 2 3 Adam Flagler 28:33 7-15 4-10 4-4 1 1 2 0 2 Matthew Mayer 14:55 1-2 0-0 0-0 0 0 0	Name FG 3P FT Rebounds FOILS TP Name Min M-A M-A M-A OR DR TOT PF FD TP Flo Thamba F 18:08 3-5 0-0 1-2 1 2 3 3 3 7 Mark Vital F 30:59 1-2 0-0 1-3 8 7 15 2 4 3 Jared Butler G 31:31 5-10 3-5 5-8 0 3 3 4 5 18 MaCio Teague G 28:52 5-13 0-4 4-4 0 5 5 0 4 14 Davion Mitchell G 37:30 4-12 1-4 0-0 2 2 4 2 3 9 Adam Flagler 28:33 7-15 4-10 4-4 1 1 2 0 2 2 LJ Cryer <td>Name FG 3P FT Rebounds Fouls TP AS Flo Thamba F 18:08 3-5 0-0 1-2 1 2 3 3 3 7 0 Mark Vital F 30:59 1-2 0-0 1-3 8 7 15 2 4 3 0 Jared Butler G 31:31 5-10 3-5 5-8 0 3 3 4 5 18 2 MaCio Teague G 28:52 5-13 0-4 4-4 0 5 5 0 4 14 3 Davion Mitchell G 37:30 4-12 1-4 0-00 2 2 4 2 3 9 4 Adam Flagler 28:33 7-15 4-10 4-4 1 1 2 0 2 2 0 Matthew Mayer 14:55 1-2 0-0 0-0 1<td>Name FG 3P FT Reburds Fouls TP AS TO Flo Thamba F 18:08 3-5 0-0 1-2 1 2 3 3 3 7 0 2 Mark Vital F 30:59 1-2 0-0 1-3 8 7 15 2 4 3 0 2 Jared Butler G 31:31 5-10 3-5 5-8 0 3 3 4 5 18 2 3 MaCio Teague G 28:52 5-13 0-4 4-4 0 5 5 0 4 14 3 2 Davion Mitchell G 37:30 4-12 1-4 0-0 2 2 4 2 3 9 4 0 Adam Flagler 28:33 7-15 4-10 4-44 1 1 2 0 2 1 2 1 2</td><td>Name FG 3P FT Reburds Fouls TP AS TO ST Flo Thamba F 18:08 3-5 0-0 1-2 1 2 3 3 3 7 0 2 0 Mark Vital F 30:59 1-2 0-0 1-3 8 7 15 2 4 3 0 2 2 Jared Butler G 31:31 5-10 3-5 5-8 0 3 3 4 5 18 2 3 3 Macio Teague G 28:52 5-13 0-4 4-4 0 5 5 0 4 14 3 2 1 Davion Mitchell G 37:30 4-12 1-4 0-0 2 2 4 2 3 9 4 0 2 1 2 3 9 4 0 2 0 1 2</td><td>Name FG 3P FT Rebounds Fouls TP AS TO ST Blo Name Min M-A M-A M-A OR OR TOT PF FD TO ST Blo Flo Thamba F 18:08 3-5 0-0 1-2 1 2 3 3 3 7 0 2 0 1 Mark Vital F 30:59 1-2 0-0 1-3 8 7 15 2 4 3 0 2 2 3 Jared Butler G 31:31 5-10 3-5 5-8 0 3 3 4 5 18 2 3 3 0 Macio Teague G 28:52 5-13 0-4 4-4 0 5 5 0 4 14 3 2 1 0 Davion Mitchell G 37:30 4-12 1-4</td><td>Name FG 3P FT Reburds Fouls TP AS TO ST BIO-KS Name Min M-A M-A M-A M-A M-A PF FO TP AS TO ST BS BA Flo Thamba F 18:08 3-5 0-0 1-2 1 2 3 3 7 0 2 0 1 0 Mark Vital F 30:59 1-2 0-0 1-3 8 7 15 2 4 3 0 2 2 3 0 Jared Butler G 31:31 5-10 3-5 5-8 0 3 3 4 5 18 2 3 3 0 0 0 Macio Teague G 28:52 5-13 0-4 4-4 0 5 5 0 4 14 3 2 1 0 1</td><td>Name FG 3P FT Reburds Fouls PF FD RF Reburds Fouls PF FD RF Reburds FO PF FD RF Reburds FO PF FD RF Reburds FO PF FD RF RF Reburds FO PF FD RF RF</td></td>	Name FG 3P FT Rebounds Fouls TP AS Flo Thamba F 18:08 3-5 0-0 1-2 1 2 3 3 3 7 0 Mark Vital F 30:59 1-2 0-0 1-3 8 7 15 2 4 3 0 Jared Butler G 31:31 5-10 3-5 5-8 0 3 3 4 5 18 2 MaCio Teague G 28:52 5-13 0-4 4-4 0 5 5 0 4 14 3 Davion Mitchell G 37:30 4-12 1-4 0-00 2 2 4 2 3 9 4 Adam Flagler 28:33 7-15 4-10 4-4 1 1 2 0 2 2 0 Matthew Mayer 14:55 1-2 0-0 0-0 1 <td>Name FG 3P FT Reburds Fouls TP AS TO Flo Thamba F 18:08 3-5 0-0 1-2 1 2 3 3 3 7 0 2 Mark Vital F 30:59 1-2 0-0 1-3 8 7 15 2 4 3 0 2 Jared Butler G 31:31 5-10 3-5 5-8 0 3 3 4 5 18 2 3 MaCio Teague G 28:52 5-13 0-4 4-4 0 5 5 0 4 14 3 2 Davion Mitchell G 37:30 4-12 1-4 0-0 2 2 4 2 3 9 4 0 Adam Flagler 28:33 7-15 4-10 4-44 1 1 2 0 2 1 2 1 2</td> <td>Name FG 3P FT Reburds Fouls TP AS TO ST Flo Thamba F 18:08 3-5 0-0 1-2 1 2 3 3 3 7 0 2 0 Mark Vital F 30:59 1-2 0-0 1-3 8 7 15 2 4 3 0 2 2 Jared Butler G 31:31 5-10 3-5 5-8 0 3 3 4 5 18 2 3 3 Macio Teague G 28:52 5-13 0-4 4-4 0 5 5 0 4 14 3 2 1 Davion Mitchell G 37:30 4-12 1-4 0-0 2 2 4 2 3 9 4 0 2 1 2 3 9 4 0 2 0 1 2</td> <td>Name FG 3P FT Rebounds Fouls TP AS TO ST Blo Name Min M-A M-A M-A OR OR TOT PF FD TO ST Blo Flo Thamba F 18:08 3-5 0-0 1-2 1 2 3 3 3 7 0 2 0 1 Mark Vital F 30:59 1-2 0-0 1-3 8 7 15 2 4 3 0 2 2 3 Jared Butler G 31:31 5-10 3-5 5-8 0 3 3 4 5 18 2 3 3 0 Macio Teague G 28:52 5-13 0-4 4-4 0 5 5 0 4 14 3 2 1 0 Davion Mitchell G 37:30 4-12 1-4</td> <td>Name FG 3P FT Reburds Fouls TP AS TO ST BIO-KS Name Min M-A M-A M-A M-A M-A PF FO TP AS TO ST BS BA Flo Thamba F 18:08 3-5 0-0 1-2 1 2 3 3 7 0 2 0 1 0 Mark Vital F 30:59 1-2 0-0 1-3 8 7 15 2 4 3 0 2 2 3 0 Jared Butler G 31:31 5-10 3-5 5-8 0 3 3 4 5 18 2 3 3 0 0 0 Macio Teague G 28:52 5-13 0-4 4-4 0 5 5 0 4 14 3 2 1 0 1</td> <td>Name FG 3P FT Reburds Fouls PF FD RF Reburds Fouls PF FD RF Reburds FO PF FD RF Reburds FO PF FD RF Reburds FO PF FD RF RF Reburds FO PF FD RF RF</td>	Name FG 3P FT Reburds Fouls TP AS TO Flo Thamba F 18:08 3-5 0-0 1-2 1 2 3 3 3 7 0 2 Mark Vital F 30:59 1-2 0-0 1-3 8 7 15 2 4 3 0 2 Jared Butler G 31:31 5-10 3-5 5-8 0 3 3 4 5 18 2 3 MaCio Teague G 28:52 5-13 0-4 4-4 0 5 5 0 4 14 3 2 Davion Mitchell G 37:30 4-12 1-4 0-0 2 2 4 2 3 9 4 0 Adam Flagler 28:33 7-15 4-10 4-44 1 1 2 0 2 1 2 1 2	Name FG 3P FT Reburds Fouls TP AS TO ST Flo Thamba F 18:08 3-5 0-0 1-2 1 2 3 3 3 7 0 2 0 Mark Vital F 30:59 1-2 0-0 1-3 8 7 15 2 4 3 0 2 2 Jared Butler G 31:31 5-10 3-5 5-8 0 3 3 4 5 18 2 3 3 Macio Teague G 28:52 5-13 0-4 4-4 0 5 5 0 4 14 3 2 1 Davion Mitchell G 37:30 4-12 1-4 0-0 2 2 4 2 3 9 4 0 2 1 2 3 9 4 0 2 0 1 2	Name FG 3P FT Rebounds Fouls TP AS TO ST Blo Name Min M-A M-A M-A OR OR TOT PF FD TO ST Blo Flo Thamba F 18:08 3-5 0-0 1-2 1 2 3 3 3 7 0 2 0 1 Mark Vital F 30:59 1-2 0-0 1-3 8 7 15 2 4 3 0 2 2 3 Jared Butler G 31:31 5-10 3-5 5-8 0 3 3 4 5 18 2 3 3 0 Macio Teague G 28:52 5-13 0-4 4-4 0 5 5 0 4 14 3 2 1 0 Davion Mitchell G 37:30 4-12 1-4	Name FG 3P FT Reburds Fouls TP AS TO ST BIO-KS Name Min M-A M-A M-A M-A M-A PF FO TP AS TO ST BS BA Flo Thamba F 18:08 3-5 0-0 1-2 1 2 3 3 7 0 2 0 1 0 Mark Vital F 30:59 1-2 0-0 1-3 8 7 15 2 4 3 0 2 2 3 0 Jared Butler G 31:31 5-10 3-5 5-8 0 3 3 4 5 18 2 3 3 0 0 0 Macio Teague G 28:52 5-13 0-4 4-4 0 5 5 0 4 14 3 2 1 0 1	Name FG 3P FT Reburds Fouls PF FD RF Reburds Fouls PF FD RF Reburds FO PF FD RF Reburds FO PF FD RF Reburds FO PF FD RF RF Reburds FO PF FD RF

Sho	oting By P	eriod
1 st FG%	6 13-29	44.8%
3PT	% 4-12	33.3%
FT%	6 2-2	100%
2 nd FG%	6 14-33	42.4%
3PT	% 4-13	30.8%
FT%	6 13-19	68.4%
GM FG%	6 27-62	43.5%
3PT	% 8-25	32.0%
FT%	6 15-21	71.4%

Dead Ball Rebounds: 1, 0

	ISU	BU							
<u> </u>		-	Points from	ISU	BU	Period	d by P	eriod S	Scoring
Biggest lead	17 (1 st 6:24)	(/	Turnovers	10	10		1st	2nd	TOT
Best Scoring Run	10(1 st 13:48)	9(1 st 3:59)	Paint	30	38				
Lead Changes	1		Second Chance	6	8	ISU	37	35	72
Times Tied	3	}	Fast Breaks	13	13	BU	32	45	77
Time with Lead	33:39	04:01	Bench	7	26	во	<u>ح</u> د	40	11

_

-

Technical Fouls::NONE





Official Basketball Play by Play - First Half **Iowa St. at Baylor** 02/23/21 Ferrell Center, Waco

2020-21 Men's Basketball

Officials: Gary Maxwell, Terry Oglesby, Jeb Hartness

Period 1

Quarter Sta	rters:					
BU	0 Thamba F	11 Vital M	12 Butler J		31 Teague M	45 Mitchell D
ISU	1 Harris T	3 Jackson T	5 Coleman-l	Lands J	33 Young S	45 Bolton R
Game Time	BU		Score	Diff		SU
20:00	0 THAMBA F jumpball lost				33 YOUNG S jumpball won	
19:41	31 TEAGUE M steal (1)				33 YOUNG S turnover lost ball	(1)
19:38	31 TEAGUE M foul drawn (1)				3 JACKSON T foul personal (1	- 1)
19:33	31 TEAGUE M 2pt FG from turnover in the missed	paint, jump shot				
19:30					45 BOLTON R defensive rebou	und (1)
19:09					33 YOUNG S 2pt FG in the pai	nt, jump shot blocked
19:09	0 THAMBA F block (1)					
19:08					offensive rebound (2)	
19:06	45 MITCHELL D steal (1)				45 BOLTON R turnover bad pa	ss (1)
19:02	31 TEAGUE M 3pt FG from turnover, jump	shot missed				
18:59					45 BOLTON R defensive rebou	und (2)
18:41					45 BOLTON R 2pt FG in the pa	int, jump shot missed
18:38					33 YOUNG S offensive reboun	d (1)
18:37					33 YOUNG S 2pt FG second cl blocked	nance in the paint, jump shot
18:37	11 VITAL M block (1)					
18:34	11 VITAL M defensive rebound (1)					
18:27	45 MITCHELL D 3pt FG , jump shot misse	d				
18:23					5 COLEMAN-LANDS J defens	ive rebound (1)
18:20			0-3	-3	3 JACKSON T 3pt FG fast brea	k, jump shot made (3)
18:20					45 BOLTON R assist (1)	
17:56	0 THAMBA F 2pt FG in the paint, jump sho	ot made (2)	2-3	-1		
17:56	45 MITCHELL D assist (1)					
17:33			2-5	-3	5 COLEMAN-LANDS J 2pt FG made (2)	outside the paint, jump shot
17:14	45 MITCHELL D foul drawn (1)				1 HARRIS T foul personal (1 -	2)
17:11	0 THAMBA F foul offensive (1 - 1)				33 YOUNG S foul drawn (1)	
17:11	0 THAMBA F turnover offensive (1)					
17:11	0 THAMBA F substitution out					
17:11	31 TEAGUE M substitution out					
17:11	10 FLAGLER A substitution in					
17:11	24 MAYER M substitution in					
17:01					45 BOLTON R 2pt FG from turr missed	nover outside the paint, jump shot
16:58	45 MITCHELL D defensive rebound (1)					
16:53	45 MITCHELL D 2pt FG fast break in the p	aint, layup made (2)	4-5	-1		
16:39			4-8	-4	1 HARRIS T 3pt FG , jump sho	t made (3)
16:39					3 JACKSON T assist (1)	
16:21	24 MAYER M turnover bad pass (1)					
16:08					5 COLEMAN-LANDS J 2pt FG jump shot missed	from turnover outside the paint,
16:04					33 YOUNG S offensive reboun	d (2)
16:02	jump ball situation					
16:02	10 FLAGLER A steal (1)				33 YOUNG S turnover lost ball	(2)





Official Basketball Play by Play - First Half Iowa St. at Baylor

Officials: Gary Maxwell, Terry Oglesby, Jeb Hartness

				Officials: Gary Maxwell, Terry Oglesby, Jeb Hartness
Game Time	BU	Score	Diff	ISU
15:50	10 FLAGLER A 3pt FG from turnover, jump shot missed			
15:46	11 VITAL M offensive rebound (2)			
15:42	11 VITAL M turnover lost ball (1)			33 YOUNG S steal (1)
15:36		4-10	-6	5 COLEMAN-LANDS J 2pt FG fast break from turnover in the paint, layup made (4)
15:36				1 HARRIS T assist (1)
15:15	11 VITAL M turnover lost ball (2)			1 HARRIS T steal (1)
15:04	12 BUTLER J foul personal (1 - 2)			5 COLEMAN-LANDS J foul drawn (1)
15:04		Timeou	ıt media	
15:04	10 FLAGLER A substitution out			
15:04	11 VITAL M substitution out			
15:04	12 BUTLER J substitution out			
15:04	0 THAMBA F substitution in			
15:04	4 CRYER L substitution in			
15:04	31 TEAGUE M substitution in			
14:50				45 BOLTON R 2pt FG from turnover outside the paint, jump sho missed
14:48	31 TEAGUE M defensive rebound (1)			
14:29	45 MITCHELL D 2pt FG in the paint, jump shot missed			
14:27	45 MITCHELL D offensive rebound (2)			
14:26	4 CRYER L 3pt FG second chance, jump shot missed			
14:22				3 JACKSON T defensive rebound (1)
14:13		4-13	-9	1 HARRIS T 3pt FG , jump shot made (6)
14:13				5 COLEMAN-LANDS J assist (1)
13:52	4 CRYER L turnover bad pass (1)			3 JACKSON T steal (1)
13:48		4-15	-11	3 JACKSON T 2pt FG fast break from turnover in the paint, jump shot made (5)
13:16	31 TEAGUE M 2pt FG in the paint, jump shot made (2)	6-15	-9	
13:03		6-18	-12	1 HARRIS T 3pt FG , jump shot made (9)
13:03				45 BOLTON R assist (2)
13:00	Timeout 30 Sec			
13:00	4 CRYER L substitution out			
13:00	24 MAYER M substitution out			
13:00	11 VITAL M substitution in			
13:00	12 BUTLER J substitution in			
13:00				33 YOUNG S substitution out
13:00				4 CONDITT G substitution in
12:48	0 THAMBA F 2pt FG in the paint, dunk, made (4)	8-18	-10	
12:48	31 TEAGUE M assist (1)			
12:36	0 THAMBA F foul drawn (1)			4 CONDITT G foul offensive (1 - 3)
12:36				4 CONDITT G turnover offensive (1)
12:36	12 BUTLER J turnover (1)			
12:32		8-20	-12	45 BOLTON R 2pt FG from turnover in the paint, jump shot made (2)
12:32				5 COLEMAN-LANDS J assist (2)
12:10	45 MITCHELL D 3pt FG , jump shot made (5)	11-20	-9	
11:58	12 BUTLER J foul drawn (1)			4 CONDITT G foul offensive (2 - 4)
11:58				4 CONDITT G turnover offensive (2)
11:42	31 TEAGUE M turnover bad pass (1)			3 JACKSON T steal (2)
11:35		Timese	It media	





Official Basketball Play by Play - First Half **Iowa St. at Baylor** 02/23/21 Ferrell Center, Waco

Officials: Gary Maxwell, Terry Oglesby, Jeb Hartness

Game Time	BU	Score	Diff	ISU
11:35				4 CONDITT G substitution out
11:35				33 YOUNG S substitution in
11:21				1 HARRIS T 3pt FG from turnover, jump shot missed
11:18	11 VITAL M defensive rebound (3)			
11:10	jump ball situation			
11:10	12 BUTLER J turnover lost ball (2)			33 YOUNG S steal (2)
10:49	0 THAMBA F foul drawn (2)			33 YOUNG S foul offensive (1 - 5)
10:49				33 YOUNG S turnover offensive (3)
10:21	31 TEAGUE M 2pt FG from turnover outside the paint, jump shot missed			
10:18				45 BOLTON R defensive rebound (3)
10:13				5 COLEMAN-LANDS J 2pt FG in the paint, jump shot blocked
10:13	11 VITAL M block (2)			
10:13				offensive rebound (9)
10:13	31 TEAGUE M substitution out			
10:13	10 FLAGLER A substitution in			
09:58	11 VITAL M steal (1)			3 JACKSON T turnover lost ball (1)
09:54	12 BUTLER J foul offensive (2 - 3)			1 HARRIS T foul drawn (1)
09:54 09:36	12 BUTLER J turnover offensive (3)	11-22	-11	1 HARRIS T 2pt FG from turnover in the paint, jump shot made (11)
09:18	45 MITCHELL D 2pt FG in the paint, jump shot missed			
09:18	45 WITCHELL D 2pt FG III the paint, jump shot missed			45 POLTON D defensive rehound (4)
09.16		11-24	-13	45 BOLTON R defensive rebound (4)
		11-24	-13	5 COLEMAN-LANDS J 2pt FG in the paint, jump shot made (6)
08:55				45 BOLTON R assist (3)
08:35	0 THAMBA F 2pt FG in the paint, jump shot missed			
08:33	offensive rebound (7)			
08:33	12 BUTLER J substitution out			
08:33	4 CRYER L substitution in			
08:33				3 JACKSON T substitution out
08:33				13 JOHNSON J substitution in
08:31	45 MITCHELL D 3pt FG second chance, jump shot missed			
08:28	11 VITAL M offensive rebound (4)			
08:27	11 VITAL M 2pt FG second chance in the paint, jump shot missed			
08:25				33 YOUNG S defensive rebound (3)
08:10				1 HARRIS T 2pt FG outside the paint, jump shot missed
80:80				33 YOUNG S offensive rebound (4)
07:56		11-26	-15	45 BOLTON R 2pt FG second chance in the paint, jump shot made (4)
07:52	Timeout 30 Sec			
07:52		Timeou	t media	-
07:52	0 THAMBA F substitution out			
07:52	24 MAYER M substitution in			
07:28	24 MAYER M 2pt FG outside the paint, jump shot missed			
07:26	10 FLAGLER A offensive rebound (1)			
07:26	10 FLAGLER A 2pt FG second chance in the paint, jump shot made (2)	13-26	-13	
07:01		13-29	-16	45 BOLTON R 3pt FG , jump shot made (7)
07:01				13 JOHNSON J assist (1)
06:41	10 FLAGLER A 2pt FG in the paint, jump shot made (4)	15-29	-14	





Official Basketball Play by Play - First Half **Iowa St. at Baylor** 02/23/21 Ferrell Center, Waco

Officials: Gary Maxwell, Terry Oglesby, Jeb Hartness

Game Time	BU	Score	Diff	ISU
06:24		15-32	-17	1 HARRIS T 3pt FG , jump shot made (14)
06:24				13 JOHNSON J assist (2)
06:11	10 FLAGLER A 3pt FG , jump shot made (7)	18-32	-14	
06:11	45 MITCHELL D assist (2)			
05:46				33 YOUNG S turnover bad pass (4)
05:31	24 MAYER M 2pt FG from turnover in the paint, jump shot made (2)	20-32	-12	
05:02				13 JOHNSON J 2pt FG outside the paint, jump shot missed
05:00	24 MAYER M defensive rebound (1)			
04:58	4 CRYER L 2pt FG fast break in the paint, layup made (2)	22-32	-10	
04:58	24 MAYER M assist (1)			
04:56				Timeout 30 Sec
04:42	45 MITCHELL D foul personal (1 - 4)			1 HARRIS T foul drawn (2)
04:42				5 COLEMAN-LANDS J substitution out
04:42				3 JACKSON T substitution in
04:24				13 JOHNSON J turnover offensive goal tending (1)
04:11	45 MITCHELL D 2pt FG from turnover in the paint, jump shot blocked			
04:11				13 JOHNSON J block (1)
04:07	24 MAYER M offensive rebound (2)			
04:05	4 CRYER L 3pt FG second chance, jump shot missed			
04:02	11 VITAL M offensive rebound (5)			
03:59	11 VITAL M foul drawn (1)			33 YOUNG S foul personal (2 - 6)
03:59	4 CRYER L substitution out			
03:59	45 MITCHELL D substitution out			
03:59	12 BUTLER J substitution in			
03:59	31 TEAGUE M substitution in			
03:59				13 JOHNSON J substitution out
03:59				21 WALKER J substitution in
03:59	10 FLAGLER A foul drawn (1)			1 HARRIS T foul personal (2 - 7)
03:59	10 FLAGLER A 1&1 free throw 1 made (8)	23-32	-9	
03:59		23-32	-3	33 YOUNG S substitution out
03:59				4 CONDITT G substitution in
03:59				1 HARRIS T substitution out
03:59				5 COLEMAN-LANDS J substitution in
03:59	10 FLAGLER A 1&1 free throw 2 made (9)	24-32	-8	
03:40	TO LAGENA TAT Hee thow 2 made (3)	24-32	-0	45 BOLTON R turnover bad pass (2)
03:29	10 FLAGLER A 3pt FG from turnover, jump shot missed			
03:29	To TEACETTA Spiri a nom tamover, jump snot missed			21 WALKER J defensive rebound (1)
03:27	+	24-34	-10	45 BOLTON R 2pt FG outside the paint, jump shot made (9)
03:07	10 FLAGLER A 3pt FG , jump shot made (12)	24-34	-10 -7	The paint, jump shot made (9)
02:52	12 BUTLER J assist (1)	21-04	-1	
02:32	12 BUTLER J steal (1)			45 BOLTON R turnover bad pass (3)
02:36	10 FLAGLER A 3pt FG from turnover, jump shot missed			
02:30	TO LEAGE A Spir a nom turnover, jump shot missed			4 CONDITT G defensive rebound (1)
02:32	11 VITAL M foul personal (1 - 5)			4 CONDITT G defensive rebound (1) 4 CONDITT G foul drawn (1)
	24 MAYER M substitution out			
02:32				
112132	45 MITCHELL D substitution in		1	
02:09		27-37	-10	45 BOLTON R 3pt FG , jump shot made (12)





Official Basketball Play by Play - First Half Iowa St. at Baylor

02/23/21 Ferrell Center, Waco 2020-21 Men's Basketball

Game Time	BU	Score	Diff	ISU
01:28				5 COLEMAN-LANDS J 2pt FG outside the paint, jump shot missed
01:24	31 TEAGUE M defensive rebound (2)			
01:21	11 VITAL M substitution out			
01:21	24 MAYER M substitution in			
01:07	24 MAYER M turnover lost ball (2)			3 JACKSON T steal (3)
00:39				45 BOLTON R 3pt FG from turnover, jump shot missed
00:36	12 BUTLER J defensive rebound (1)			
00:21	31 TEAGUE M 2pt FG in the paint, jump shot made (4)	32-37	-5	
00:21	45 MITCHELL D assist (3)			
00:01				5 COLEMAN-LANDS J 3pt FG , jump shot missed
00:00				5 COLEMAN-LANDS J offensive rebound (2)
	•	END OF PERIOD		
		BU 32-37 ISU		





Iowa St. - 37

Official Basketball Box Score - First Half **Iowa St. at Baylor** 02/23/21 Ferrell Center, Waco 2020-21 Men's Basketball

Officials: Gary Maxwell, Terry Oglesby, Jeb Hartness

			FG	3P	FT	Re	bou	nds	Fo	uls	ТР	AS	то	ST	Blo	cks	. /
NO.	Name	Min	M-A	M-A	M-A	OR	DR	тот	PF	FD	IF	AS	10	31	BS	BA	+/-
33	Solomon Young F	14:36	0-2	0-0	0-0	3	1	4	2	1	0	0	4	2	0	2	12
1	Tyler Harris G	16:01	5-7	4-5	0-0	0	0	0	2	2	14	1	0	1	0	0	9
3	Tre Jackson G	16:09	2-2	1-1	0-0	0	1	1	1	0	5	1	1	3	0	0	8
5	Jalen Coleman-Lands	19:17	3-7	0-1	0-0	1	1	2	0	1	6	2	0	0	0	1	6
45	Rasir Bolton G	20:00	5-9	2-3	0-0	0	4	4	0	0	12	3	3	0	0	0	5
4	George Conditt	05:24	0-0	0-0	0-0	0	1	1	2	1	0	0	2	0	0	0	-7
13	Javan Johnson	04:34	0-1	0-0	0-0	0	0	0	0	0	0	2	1	0	1	0	-3
21	Jaden Walker	03:59	0-0	0-0	0-0	0	1	1	0	0	0	0	0	0	0	0	-5
Tean	n					2	0	2			0		0				
Tota	ls		15-28	7-10	0-0	6	9	15	7	5	37	9	11	6	1	3	5

Shooting By Period										
1 st FG%	15-28	53.6%								
3PT%	7-10	70.0%								
FT%	0-0	0%								
GM FG%	15-28	53.6%								
3PT%	7-10	70.0%								
FT%	0-0	0.0%								

Dead Ball Rebounds: 0, 0

Bavlor	- 32

Technical Fouls::NONE

			FG	3P	FT	Re	bou	Inds	Fo	uls	ΤР	AS	то	ет	Blocks		+/-
NO.	Name	Min	M-A	M-A	M-A	OR	DR	тот	PF	FD	IF	A3	10	31	BS	BA	+/-
0	Flo Thamba F	10:01	2-3	0-0	0-0	0	0	0	1	2	4	0	1	0	1	0	-12
11	Mark Vital F	16:35	0-1	0-0	0-0	3	2	5	1	1	0	0	2	1	2	0	-1
12	Jared Butler G	13:22	1-1	1-1	0-0	0	1	1	2	1	3	1	3	1	0	0	-2
31	MaCio Teague G	11:39	2-5	0-1	0-0	0	2	2	0	1	4	1	1	1	0	0	-1
45	Davion Mitchell G	18:33	2-7	1-3	0-0	1	1	2	1	1	5	3	0	1	0	1	-8
10	Adam Flagler	12:20	4-7	2-5	2-2	1	0	1	0	1	12	0	0	1	0	0	1
24	Matthew Mayer	10:52	1-2	0-0	0-0	1	1	2	0	0	2	1	2	0	0	0	1
4	LJ Cryer	06:38	1-3	0-2	0-0	0	0	0	0	0	2	0	1	0	0	0	-3
Tear	Team						0	1			0		0				
Tota	ls		13-29	4-12	2-2	7	7	14	5	7	32	6	10	5	3	1	-5
												_				L. NI	<u></u>

	Shooti	ng By Po	eriod
1 st	FG%	13-29	44.8%
	3PT%	4-12	33.3%
	FT%	2-2	100%
GM	FG%	13-29	44.8%
	3PT%	4-12	33.3%
	FT%	2-2	100.0%

Dead Ball Rebounds: 0, 0

	ISU	BU				
Biggest lead	17 (1 st 6:24)	0 (1 st 20:00)				
Best Scoring Run	1 10(1 st 13:48) 9(1 st 3:59)					
Lead Changes	C)				
Times Tied	0					
Time with Lead	18:20	00:00				

BY GENTUS SPORTS

Points from	ISU	BU	Period by Period Scoring								
Turnovers	8	2		1st	2nd	TOT					
Paint	12	18			35	70					
Second Chance	2	4	ISU	37		72					
Fast Breaks	7	4	ВЦ	32	45	77					
Bench	0	16	BU	32	45	//					

Technical Fouls::NONE



Official Basketball Play by Play - Second Half **Iowa St. at Baylor** 02/23/21 Ferrell Center, Waco

2020-21 Men's Basketball

Officials: Gary Maxwell, Terry Oglesby, Jeb Hartness

Period 2

Quarter Starte	ers:					
BU	0 Thamba F 11	Vital M	12 Butler J		31 Teague M	45 Mitchell D
ISU	1 Harris T 3 J	lackson T	5 Coleman-L	ands J	33 Young S	45 Bolton R
Game Time	BU		Score	Diff	Į:	SU
20:00	10 FLAGLER A substitution out					
20:00	24 MAYER M substitution out					
20:00	0 THAMBA F substitution in					
20:00	11 VITAL M substitution in					
20:00					4 CONDITT G substitution out	
20:00					21 WALKER J substitution out	
20:00					1 HARRIS T substitution in	
20:00					33 YOUNG S substitution in	
19:51	31 TEAGUE M 3pt FG , jump shot missed					
19:46	11 VITAL M offensive rebound (6)					
19:37	12 BUTLER J 3pt FG second chance, jump sh	not made (6)	35-37	-2		
19:15					5 COLEMAN-LANDS J 2pt FG of missed	butside the paint, jump shot
19:13	11 VITAL M defensive rebound (7)					
19:01	31 TEAGUE M 3pt FG , jump shot missed					
19:00					33 YOUNG S defensive reboun	d (5)
18:55			35-39	-4	1 HARRIS T 2pt FG fast break i	n the paint, layup made (16)
18:55					33 YOUNG S assist (1)	
18:45	12 BUTLER J 3pt FG , jump shot made (9)		38-39	-1		
18:16					1 HARRIS T 3pt FG , jump shot	missed
18:13	45 MITCHELL D defensive rebound (3)					
18:04	12 BUTLER J 2pt FG in the paint, jump shot m	nissed				
18:03	0 THAMBA F offensive rebound (1)					
18:01	0 THAMBA F 2pt FG second chance in the pa missed	int, jump shot				
17:59	11 VITAL M offensive rebound (8)					
17:48	45 MITCHELL D 3pt FG second chance, jump	shot missed				
17:46	11 VITAL M offensive rebound (9)					
17:46	11 VITAL M foul drawn (2)				45 BOLTON R foul personal (1	- 1)
17:43	12 BUTLER J 3pt FG second chance, jump sh	not missed				
17:41					5 COLEMAN-LANDS J defensiv	ve rebound (3)
17:41	jump ball situation					
17:25					5 COLEMAN-LANDS J 3pt FG ,	jump shot missed
17:23	11 VITAL M defensive rebound (10)					
17:14	31 TEAGUE M 3pt FG , jump shot missed					
17:12					45 BOLTON R defensive rebou	nd (5)
17:06					5 COLEMAN-LANDS J 2pt FG of missed	outside the paint, jump shot
17:04	11 VITAL M defensive rebound (11)					
16:50	0 THAMBA F foul offensive (2 - 1)				33 YOUNG S foul drawn (2)	
16:50	0 THAMBA F turnover offensive (2)					
16:50	0 THAMBA F substitution out					
16:50	24 MAYER M substitution in		1			





Official Basketball Play by Play - Second Half **Iowa St. at Baylor**

Officials: Gary Maxwell, Terry Oglesby, Jeb Hartness

Game Time	BU	Score	Diff	ISU
16:38		38-41	-3	33 YOUNG S 2pt FG from turnover in the paint, jump shot made (2)
16:38				45 BOLTON R assist (4)
16:13	12 BUTLER J foul drawn (2)			5 COLEMAN-LANDS J foul shooting (1 - 2)
16:13	12 BUTLER J free throw 1 - 2 made (10)	39-41	-2	
16:13	31 TEAGUE M substitution out			
16:13	10 FLAGLER A substitution in			
16:13	12 BUTLER J free throw 2 - 2 missed			
16:12				45 BOLTON R defensive rebound (6)
16:07		39-43	-4	45 BOLTON R 2pt FG fast break in the paint, layup made (14)
15:55	24 MAYER M foul drawn (1)			3 JACKSON T foul personal (2 - 3)
15:55		Timeou	ıt media	
15:55				5 COLEMAN-LANDS J substitution out
15:55				13 JOHNSON J substitution in
15:45	45 MITCHELL D foul drawn (2)			1 HARRIS T foul personal (3 - 4)
15:45				1 HARRIS T substitution out
15:45				5 COLEMAN-LANDS J substitution in
15:33	12 BUTLER J 3pt FG , jump shot missed			
15:31				3 JACKSON T defensive rebound (2)
15:24				3 JACKSON T 3pt FG , jump shot missed
15:21	12 BUTLER J defensive rebound (2)			
14:59	12 BUTLER J 2pt FG in the paint, jump shot made (12)	41-43	-2	
14:54	· · · · · · · · · · · · · · · · · ·	41-45	-4	5 COLEMAN-LANDS J 2pt FG outside the paint, jump shot made (8)
14:38	45 MITCHELL D 2pt FG in the paint, jump shot made (7)	43-45	-2	
14:24		43-47	-4	5 COLEMAN-LANDS J 2pt FG in the paint, jump shot made (10)
14:06	10 FLAGLER A 3pt FG , jump shot made (15)	46-47	-1	
14:06	45 MITCHELL D assist (4)			
13:44		46-50	-4	13 JOHNSON J 3pt FG, jump shot made (3)
13:44				45 BOLTON R assist (5)
13:27	45 MITCHELL D 2pt FG in the paint, jump shot missed			
13:26	45 MITCHELL D offensive rebound (4)			
13:26	jump ball situation			
13:26	24 MAYER M substitution out			
13:26	45 MITCHELL D substitution out			
13:26	4 CRYER L substitution in			
13:26	31 TEAGUE M substitution in			
13:26				33 YOUNG S substitution out
13:26				4 CONDITT G substitution in
13:19	12 BUTLER J 2pt FG in the paint, jump shot missed			
13:17				45 BOLTON R defensive rebound (7)
13:13	1			13 JOHNSON J 3pt FG , jump shot missed
13:08	10 FLAGLER A defensive rebound (2)			
13:02	31 TEAGUE M foul drawn (2)			13 JOHNSON J foul personal (1 - 5)
13:02	11 VITAL M substitution out			
13:02	24 MAYER M substitution in			
12:52	10 FLAGLER A 2pt FG in the paint, layup made (17)	48-50	-2	
12:43			-	5 COLEMAN-LANDS J 3pt FG , jump shot missed
12:39	24 MAYER M defensive rebound (3)			
12:33	10 FLAGLER A 3pt FG , jump shot missed			
	STATS		L	





Official Basketball Play by Play - Second Half Iowa St. at Baylor

Officials: Gary Maxwell, Terry Oglesby, Jeb Hartness

Como Timo	DU	Casilo	D:#	1011
Game Time	BU	Score	Diff	ISU 4 CONDITT G defensive rebound (2)
12:23		48-52	-4	45 BOLTON R 2pt FG in the paint, jump shot made (16)
12:23	12 BUTLER J foul shooting (3 - 2)	40-32		45 BOLTON R foul drawn (1)
12:23	12 BUTLER J substitution out			
12:23	24 MAYER M substitution out			
12:23	0 THAMBA F substitution in			
12:23	45 MITCHELL D substitution in			
		48-53	-5	45 POLTON P free throw 1 1 mode (17)
12:23	21 TEACHEM 2nt EC in the point lowup mode (6)	50-53		45 BOLTON R free throw 1 - 1 made (17)
12:06	31 TEAGUE M 2pt FG in the paint, layup made (6)	50-55	-3 -5	45 BOLTON R 2pt FG in the paint, jump shot made (19)
11:35	21 TEACHE M Opt EC in the point lowup mode (0)	52-55	-3	45 BOLTON R 2pt FG in the paint, Junip Shotmade (19)
	31 TEAGUE M 2pt FG in the paint, layup made (8)	52-55	-3	
11:08				5 COLEMAN-LANDS J 2pt FG in the paint, jump shot missed
11:06	0 THAMBA F defensive rebound (2)			
11:00	10 FLAGLER A 2pt FG in the paint, layup blocked			
11:00				13 JOHNSON J block (2)
10:57				13 JOHNSON J defensive rebound (1)
10:52		52-57	-5	4 CONDITT G 2pt FG in the paint, layup made (2)
10:52				13 JOHNSON J assist (3)
10:32	0 THAMBA F foul drawn (3)			13 JOHNSON J foul shooting (2 - 6)
10:32		Timeou	t media	1
10:32	4 CRYER L substitution out			
10:32	12 BUTLER J substitution in			
10:32				45 BOLTON R substitution out
10:32				1 HARRIS T substitution in
10:32	0 THAMBA F free throw 1 - 2 made (5)	53-57	-4	
10:31	0 THAMBA F free throw 2 - 2 missed			
10:30				1 HARRIS T defensive rebound (1)
10:14	0 THAMBA F foul shooting (3 - 3)			1 HARRIS T foul drawn (3)
10:14				1 HARRIS T free throw 1 - 2 missed
10:14				offensive dead ball rebound (1)
10:14		53-58	-5	1 HARRIS T free throw 2 - 2 made (17)
10:05	0 THAMBA F 2pt FG in the paint, dunk, made (7)	55-58	-3	
10:05	12 BUTLER J assist (2)			
09:43				13 JOHNSON J 3pt FG, jump shot missed
09:40	31 TEAGUE M defensive rebound (3)			
09:30	31 TEAGUE M 2pt FG in the paint, jump shot blocked			
09:30				4 CONDITT G block (1)
09:27				4 CONDITT G defensive rebound (3)
09:11	jump ball situation			
). P			5 COLEMAN-LANDS J 2pt FG outside the paint, jump shot
09:09				missed
09:06	0 THAMBA F defensive rebound (3)			
08:49	12 BUTLER J 2pt FG outside the paint, jump shot missed			
08:46				4 CONDITT G defensive rebound (4)
08:43	45 MITCHELL D foul drawn (3)			13 JOHNSON J foul offensive (3 - 7)
08:43				13 JOHNSON J turnover offensive (2)
08:19	10 FLAGLER A 3pt FG from turnover, jump shot made (20)	58-58	0	
08:19	31 TEAGUE M assist (2)			
	.,	58-61	-3	1 HARRIS T 3pt FG , jump shot made (20)





Official Basketball Play by Play - Second Half **Iowa St. at Baylor**

Officials: Gary Maxwell, Terry Oglesby, Jeb Hartness

Come Time	DU	Castra	D:#	
Game Time 08:04	BU	Score	Diff	ISU 3 JACKSON T assist (2)
08.04	45 MITCHELL D 2pt FG in the paint, jump shot blocked	+	+	
07:36	43 MITCHELL D 201 FG III the paint, jump shot blocked			4 CONDITT G block (2)
07:33				13 JOHNSON J defensive rebound (2)
07:31				1 HARRIS T 3pt FG , jump shot missed
07:27				4 CONDITT G offensive rebound (5)
07:26		Timeou	ıt media	
07:26	0 THAMBA F substitution out			
07:26	11 VITAL M substitution in			
07:26				5 COLEMAN-LANDS J substitution out
07:26				45 BOLTON R substitution in
07:10				45 BOLTON R 2pt FG second chance outside the paint, jump shot missed
07:03				13 JOHNSON J offensive rebound (3)
07:03		58-63	-5	13 JOHNSON J 2pt FG second chance in the paint, dunk, made (5)
06:46	45 MITCHELL D 2pt FG in the paint, layup made (9)	60-63	-3	
06:23				1 HARRIS T turnover travel (1)
06:16	12 BUTLER J foul drawn (3)			4 CONDITT G foul personal (3 - 8)
06:16	12 BUTLER J 1&1 free throw 1 made (13)	61-63	-2	
06:16	12 BUTLER J 1&1 free throw 2 missed			
06:14				13 JOHNSON J defensive rebound (4)
05:52	11 VITAL M foul shooting (2 - 4)			45 BOLTON R foul drawn (2)
05:52		61-64	-3	45 BOLTON R free throw 1 - 2 made (20)
05:52		61-65	-4	45 BOLTON R free throw 2 - 2 made (21)
05:31	10 FLAGLER A 2pt FG outside the paint, jump shot missed			
05:29	11 VITAL M offensive rebound (12)			
05:29	11 VITAL M foul drawn (3)			13 JOHNSON J foul personal (4 - 9)
05:29	11 VITAL M 1&1 free throw 1 missed			
05:27				45 BOLTON R defensive rebound (8)
05:23	12 BUTLER J steal (2)			45 BOLTON R turnover bad pass (4)
05:17	10 FLAGLER A 3pt FG from turnover, jump shot missed			
05:15	11 VITAL M offensive rebound (13)			
05:15	11 VITAL M fould rawn (4)			4 CONDITT G foul personal (4 - 10)
05:15	11 VITAL M free throw fast break 1 - 2 missed			
05:15	offensive dead ball rebound (1)			
05:15				4 CONDITT G substitution out
05:15		CO CE		33 YOUNG S substitution in
05:15	11 VITAL M free throw fast break 2 - 2 made (1)	62-65	-3	45 POLTON D turnover had page (5)
05:05	11 VITAL M Steal (2)	64.65		45 BOLTON R turnover bad pass (5)
05:02	11 VITAL M 2pt FG from turnover in the paint, layup made (3)	64-65	-1	
05:02	31 TEAGUE M assist (3)			Timeout 20 See
04:52		<u> </u>		Timeout 30 Sec
04:52		Timeou	ıt media	
04:52				13 JOHNSON J substitution out
04:52				5 COLEMAN-LANDS J substitution in
04:32				5 COLEMAN-LANDS J 2pt FG outside the paint, jump shot missed
04:30	11 VITAL M defensive rebound (14)			
04:26	31 TEAGUE M foul drawn (3)			45 BOLTON R foul shooting (2 - 11)





Official Basketball Play by Play - Second Half lowa St. at Baylor

Officials: Gary Maxwell, Terry Oglesby, Jeb Hartness

				Officials: Gary Maxwell, Terry Oglesby, Jeb Hartne
Game Time	BU	Score	Diff	ISU
04:26	31 TEAGUE M free throw fast break 1 - 2 made (9)	65-65	0	
04:26	31 TEAGUE M free throw fast break 2 - 2 made (10)	66-65	1	
04:09				5 COLEMAN-LANDS J 2pt FG outside the paint, jump shot missed
04:06	12 BUTLER J defensive rebound (3)			
03:56	31 TEAGUE M turnover travel (2)			
03:56		Timeou	t media	
03:48				45 BOLTON R 2pt FG from turnover in the paint, jump shot missed
03:45	11 VITAL M defensive rebound (15)			
03:31	10 FLAGLER A foul drawn (2)			1 HARRIS T foul shooting (4 - 12)
03:31	10 FLAGLER A free throw 1 - 2 made (21)	67-65	2	
03:31	10 FLAGLER A free throw 2 - 2 made (22)	68-65	3	
03:23	45 MITCHELL D steal (2)			45 BOLTON R turnover lost ball (6)
03:19	10 FLAGLER A 3pt FG from turnover, jump shot missed			
03:14				3 JACKSON T defensive rebound (3)
02:53		68-68	0	5 COLEMAN-LANDS J 3pt FG , jump shot made (13)
02:53			-	45 BOLTON R assist (6)
02:28	31 TEAGUE M 2pt FG in the paint, layup made (12)	70-68	2	
02:07	12 BUTLER J foul personal (4 - 5)		-	5 COLEMAN-LANDS J foul drawn (2)
02:04				45 BOLTON R 2pt FG in the paint, layup blocked
02:04	11 VITAL M block (3)			
02:04	31 TEAGUE M defensive rebound (4)			
02:01	Timeout 30 Sec			
01:37	31 TEAGUE M 2pt FG outside the paint, jump shot missed			
01:34				3 JACKSON T defensive rebound (4)
01:24				
01:07				3 JACKSON T 2pt FG outside the paint, jump shot missed
01:04	31 TEAGUE M defensive rebound (5)			
00:38	12 BUTLER J 2pt FG in the paint, jump shot made (15)	72-68	4	
00:34	45 MITCHELL D foul personal (2 - 6)			45 BOLTON R foul drawn (3)
00:20	12 BUTLER J steal (3)			33 YOUNG S turnover bad pass (5)
00:19	12 BUTLER J foul drawn (4)			3 JACKSON T foul personal (3 - 13)
00:19	12 BUTLER J free throw fast break 1 - 2 made (16)	73-68	5	
00:19	12 BUTLER J free throw fast break 2 - 2 missed			
00:18				5 COLEMAN-LANDS J defensive rebound (4)
00:12		-		3 JACKSON T 3pt FG , jump shot missed
00:09				33 YOUNG S offensive rebound (6)
00:09				Timeout 60 Sec
00:09		73-70	3	33 YOUNG S 2pt FG second chance in the paint, jump shot made (4)
00:09				1 HARRIS T substitution out
00:09				2 JENKINS N substitution in
00:09	31 TEAGUE M foul drawn (4)			2 JENKINS N foul personal (1 - 14)
00:09	31 TEAGUE M free throw fast break 1 - 2 made (13)	74-70	4	
00:09				2 JENKINS N substitution out
00:09				1 HARRIS T substitution in
00:09	31 TEAGUE M free throw fast break 2 - 2 made (14)	75-70	5	
00:05		75-72	3	1 HARRIS T 2pt FG fast break outside the paint, jump shot made (22)





Official Basketball Play by Play - Second Half Iowa St. at Baylor

02/23/21 Ferrell Center, Waco 2020-21 Men's Basketball

Game Time	BU	Score	Diff	ISU						
00:03	00:03 12 BUTLER J foul drawn (5)			5 COLEMAN-LANDS J foul personal (2 - 15)						
00:03	12 BUTLER J free throw fast break 1 - 2 made (17)	76-72	4							
00:03	12 BUTLER J free throw fast break 2 - 2 made (18)	77-72	5							
	EN	ID OF GAME								
	BU 77-72 ISU									





Iowa St. - 35

Official Basketball Box Score - Second Half **Iowa St. at Baylor** 02/23/21 Ferrell Center, Waco 2020-21 Men's Basketball

Officials: Gary Maxwell, Terry Oglesby, Jeb Hartness

				FG	3P	FT	Re	bou	nds	Fo	uls	ТР	AS	то	ст	Blocks		+/-
NO.	Name		Min	M-A	M-A	M-A	OR	DR	тот	PF	FD	IF	AD	10	31	BS	ва	+/-
33	Solomon Young	F	11:49	2-2	0-0	0-0	1	1	2	0	-	4	1	1	0	0	0	-10
1	Tyler Harris	G	14:46	3-5	1-3	1-2	0	1	1	2	1	8	0	1	0	0	0	-10
3	Tre Jackson	G	20:00	0-3	0-2	0-0	0	3	3	2	0	0	1	0	0	0	0	-10
5	Jalen Coleman-Lands	G	17:16	3-11	1-3	0-0	0	2	2	2	1	7	0	0	0	0	0	-8
45	Rasir Bolton	G	16:54	3-6	0-0	3-3	0	4	4	2	3	9	3	3	0	0	1	-8
21	Jaden Walker		00:00	0-0	0-0	0-0	0	0	0	0	0	0	0	0	0	0	0	0
13	Javan Johnson		11:03	2-4	1-3	0-0	1	3	4	4	0	5	1	1	0	1	0	-3
4	George Conditt		08:11	1-1	0-0	0-0	1	3	4	2	0	2	0	0	0	2	0	0
2	Nate Jenkins		00:01	0-0	0-0	0-0	0	0	0	1	0	0	0	0	0	0	0	-1
Tean	n						0	0	0			0		0				
Tota	ls			14-32	3-11	4-5	3	17	20	15	6	35	6	6	0	3	1	-10
													Т	echr	nical	Fou	ls::N	ONE

Shooti	ng By Pe	eriod
2 nd FG%	14-32	43.8%
3PT%	3-11	27.3%
FT%	4-5	80%
GM FG%	14-32	43.8%
3PT%	3-11	27.3%
FT%	4-5	80.0%

Dead Ball Rebounds: 1, 0

				FG	3P	FT	Re	bou	nds	Fo	uls	ΤР	46	то	ст	Blo	cks	. /
NO.	Name		Min	M-A	M-A	M-A	OR	DR	тот	PF	FD	16	AS	10	51	BS	BA	+/-
0	Flo Thamba	F	08:07	1-2	0-0	1-2	1	2	3	2	1	3	0	1	0	0	0	5
11	Mark Vital	F	14:24	1-1	0-0	1-3	5	5	10	1	3	3	0	0	1	1	0	9
12	Jared Butler	G	18:09	4-9	2-4	5-8	0	2	2	2	4	15	1	0	2	0	0	11
31	MaCio Teague	G	17:13	3-8	0-3	4-4	0	3	3	0	3	10	2	1	0	0	1	12
45	Davion Mitchell	G	18:57	2-5	0-1	0-0	1	1	2	1	2	4	1	0	1	0	1	10
24	Matthew Mayer		04:03	0-0	0-0	0-0	0	1	1	0	1	0	0	0	0	0	0	-3
10	Adam Flagler		16:13	3-8	2-5	2-2	0	1	1	0	1	10	0	0	0	0	1	7
4	LJ Cryer		02:54	0-0	0-0	0-0	0	0	0	0	0	0	0	0	0	0	0	-1
Tean	n						0	0	0			0		0				
Tota	ls			14-33	4-13	13-19	7	15	22	6	15	45	4	2	4	1	3	10

Shooti	ng By Pe	eriod
2 nd FG%	14-33	42.4%
3PT%	4-13	30.8%
FT%	13-19	68.4%
GM FG%	14-33	42.4%
3PT%	4-13	30.8%
FT%	13-19	68.4%

Dead Ball Rebounds: 1, 0

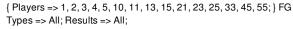
	ISU	BU												
		-	Points from	ISU	BU	Period by Period Scoring								
Biggest lead	5 (2 nd 19:51)	5 (2 nd 0:19)	Turnovers	2	8		1st	2nd	TOT					
Best Scoring Run	5(2 nd 7:03)	7(2 nd 3:31)	Paint	18	20	1011								
Lead Changes	1		Second Chance	4	4	ISU	37	35	72					
Times Tied	3	}	Fast Breaks	6	9	BU	32	45	77					
Time with Lead	15:10	04:01	Bench	7	10	во	32	40	11					
-		· · · ·												


Technical Fouls::NONE





{ Players => 0, 4, 5, 10, 11, 12, 13, 23, 24, 31, 32, 35, 42, 45; } FG Types => All; Results => All;







lowa St.

No	Name	Mi	ns	Sc	Score		s Diff	Points	per Min	Assists		Rebo	ounds	Ste	als	Turn	overs
NO	Name	On	Off	On	Off	On	Off	On	Off	On	Off	On	Off	On	Off	On	Off
1	Tyler Harris	30:47	09:13	53 - 54	19 - 23	-1	-4	1.72	2.06	13	2	28	7	5	1	15	2
2	Nate Jenkins	00:01	39:59	0 - 1	72 - 76	-1	-4	0.00	1.80	0	15	0	35	0	6	0	17
3	Tre Jackson	36:09	03:51	64 - 66	8 - 11	-2	-3	1.77	2.08	13	2	33	2	6	0	16	1
4	George Conditt	13:35	26:25	22 - 29	50 - 48	-7	2	1.62	1.89	3	12	14	21	2	4	7	10
5	Jalen Coleman-Lands	36:33	03:27	68 - 70	4 - 7	-2	-3	1.86	1.16	15	0	32	3	6	0	13	4
13	Javan Johnson	15:37	24:23	30 - 36	42 - 41	-6	1	1.92	1.72	5	10	14	21	0	6	6	11
21	Jaden Walker	03:59	36:01	5 - 10	67 - 67	-5	0	1.26	1.86	0	15	3	32	1	5	2	15
33	Solomon Young	26:25	13:35	50 - 48	22 - 29	2	-7	1.89	1.62	12	3	21	14	4	2	10	7
45	Rasir Bolton	36:54	03:06	68 - 71	4 - 6	-3	-2	1.84	1.29	14	1	30	5	6	0	16	1

Baylor

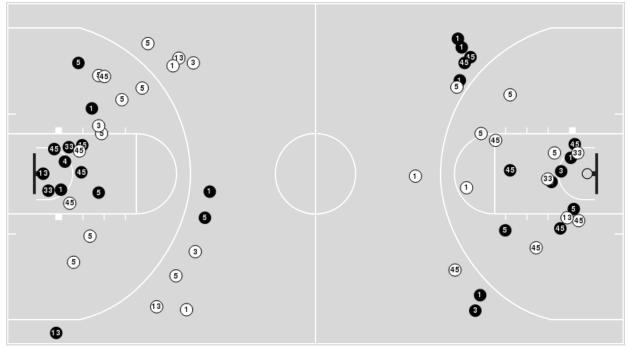
No	Name	Mi	ns	Sc	ore	Point	ts Diff	Points	per Min	Ass	sists	Reb	ounds	Ste	als	Turn	overs
NO	Name	On	Off	On	Off	On	Off	On	Off	On	Off	On	Off	On	Off	On	Off
0	Flo Thamba	18:08	21:52	25 - 32	52 - 40	-7	12	1.38	2.38	4	6	17	19	3	6	7	5
4	LJ Cryer	09:32	30:28	19 - 23	58 - 49	-4	9	1.99	1.90	2	8	10	26	0	9	1	11
10	Adam Flagler	28:33	11:27	61 - 53	16 - 19	8	-3	2.14	1.40	8	2	24	12	7	2	6	6
11	Mark Vital	30:59	09:01	61 - 53	16 - 19	8	-3	1.97	1.77	7	3	29	7	9	0	10	2
12	Jared Butler	31:31	08:29	60 - 51	17 - 21	9	-4	1.90	2.00	8	2	28	8	9	0	11	1
24	Matthew Mayer	14:55	25:05	32 - 34	45 - 38	-2	7	2.15	1.79	5	5	12	24	2	7	5	7
31	MaCio Teague	28:52	11:08	57 - 46	20 - 26	11	-6	1.97	1.80	7	3	26	10	7	2	8	4
45	Davion Mitchell	37:30	02:30	70 - 68	7 - 4	2	3	1.87	2.80	9	1	34	2	8	1	12	0





$Players => 1, 2, 3, 4, 5, 10, 11, 13, 15, 21, 23, 25, 33, 45, 55 FG \ \mbox{Types} => \mbox{AllResults} => \mbox$ lowa St.

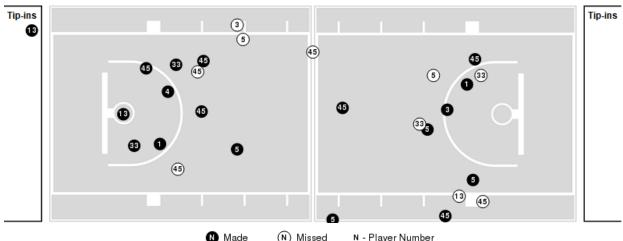




Blow Up Chart

lowa St. Field Goals 2 Points 3 Points

Free Throws



	0	
M/A	%	lo
29/60	48	Р
19/39	49	Fa

10/21

4/5

48

80

(N) Missed N - Player Number

lowa St.	M/A	%		
Points in the Paint	30 (15 / 22)	68		
Fast Break Points	13 (6/6)	100		
Second Chance Points	6 (3/5)	60		
Effective FG%	57			

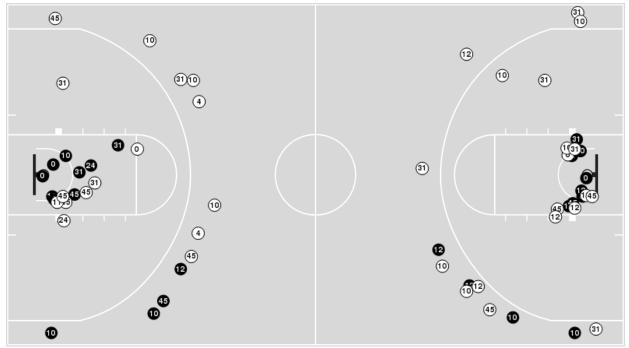




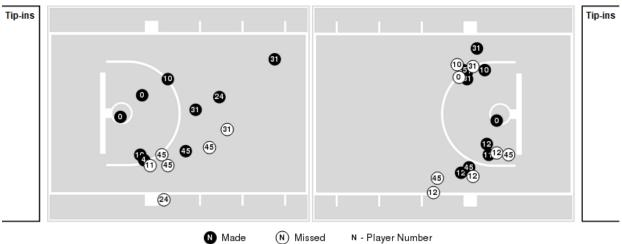
$Players => 0, 4, 5, 10, 11, 12, 13, 23, 24, 31, 32, 35, 42, 45 FG \ Types => All Results => All Players => Al$

Baylor









Made	(N) Missed

N - Player Number

Baylor	M/A	%	Baylor	M/A	%
Field Goals	27/62	44	Points in the Paint	38 (19 / 32)	59
2 Points	19/37	51	Fast Break Points	13 (11/14)	79
3 Points	8/25	32	Second Chance Points	8 (5/14)	36
Free Throws	15/21	71	Effective FG%	50	•





Official Basketball Rotations Summary - Final **Iowa St. at Baylor** 02/23/21 Ferrell Center, Waco

2/23/21 Ferrell Center, Waco 2020-21 Men's Basketball

Lineup	Quarter On	Time On	Quarter Off	Time Off	Time on Court	Score	Score Diff	Reb	Stl	Tov	Ass	PPP
1- Harris T/ 3- Jackson T/ 5- Coleman-Lands J/ 33- Young S/ 45- Bolton $$\rm R/$$	1	20:00	1	13:00	07:00	18-6	12	7	3	3	5	1.3846
1- Harris T/ 3- Jackson T/ 4- Conditt G/ 5- Coleman-Lands J/ 45- Bolton R/	1	13:00	1	11:35	01:25	2-5	-3	0	1	2	1	0.6667
1 - Harris T/ 3 - Jackson T/ 5 - Coleman-Lands J/ 33 - Young S/ 45 - Bolton $$\rm R/$$	1	11:35	1	08:33	03:02	4-0	4	3	1	2	1	0.8000
1- Harris T/ 5- Coleman-Lands J/ 13- Johnson J/ 33- Young S/ 45- Bolton $$\rm R/$$	1	08:33	1	04:42	03:51	8-11	-3	2	0	1	2	1.6000
1- Harris T/ 3- Jackson T/ 13- Johnson J/ 33- Young S/ 45- Bolton R/	1	04:42	1	03:59	00:43	0-0	0	0	0	1	0	0.0000
1- Harris T/3- Jackson T/21- Walker J/33- Young S/45- Bolton R/	1	03:59	1	03:59	00:00	0-1	-1	0	0	0	0	0.0000
3- Jackson T/ 4- Conditt G/ 5- Coleman-Lands J/ 21- Walker J/ 45- Bolton $$\rm R/$$	1	03:59	2	20:00	03:59	5-9	-4	3	1	2	0	0.8333
1 - Harris T/ 3 - Jackson T/ 5 - Coleman-Lands J/ 33 - Young S/ 45 - Bolton $$\rm R/$$	2	20:00	2	15:55	04:05	6-7	-1	4	0	0	2	0.8571
1- Harris T/ 3- Jackson T/ 13- Johnson J/ 33- Young S/ 45- Bolton R/	2	15:55	2	15:45	00:10	0-0	0	0	0	0	0	0.0000
3- Jackson T/ 5- Coleman-Lands J/ 13- Johnson J/ 33- Young S/ 45- Bolton R/	2	15:45	2	13:26	02:19	7-7	0	1	0	0	1	1.7500
3- Jackson T/ 4- Conditt G/ 5- Coleman-Lands J/ 13- Johnson J/ 45- Bolton R/	2	13:26	2	10:32	02:54	7-6	1	3	0	0	1	1.0870
1- Harris T/3- Jackson T/4- Conditt G/5- Coleman-Lands J/13- Johnson J/	2	10:32	2	07:26	03:06	4-6	-2	5	0	1	1	0.8197
1- Harris T/ 3- Jackson T/ 4- Conditt G/ 13- Johnson J/ 45- Bolton R/	2	07:26	2	05:15	02:11	4-3	1	3	0	2	0	1.0309
1- Harris T/ 3- Jackson T/ 13- Johnson J/ 33- Young S/ 45- Bolton R/	2	05:15	2	04:52	00:23	0-3	-3	0	0	1	0	0.0000
1 - Harris T/ 3 - Jackson T/ 5 - Coleman-Lands J/ 33 - Young S/ 45 - Bolton $$\rm R/$$	2	04:52	2	00:09	04:42	5-9	-4	4	0	2	1	0.5556
2- Jenkins N/ 3- Jackson T/ 5- Coleman-Lands J/ 33- Young S/ 45- Bolton R/	2	00:09	2	00:09	00:01	0-1	-1	0	0	0	0	0.0000
1- Harris T/ 3- Jackson T/ 5- Coleman-Lands J/ 33- Young S/ 45- Bolton R/	2	00:09	2	00:00	00:09	2-3	-1	0	0	0	0	2.0000





Baylor

Lineup	Quarter On	Time On	Quarter Off	Time Off	Time on Court	Score	Score Diff	Reb	Stl	Τον	Ass	PPP
0- Thamba F/ 11- Vital M/ 12- Butler J/ 31- Teague M/ 45- Mitchell D/	1	20:00	1	17:11	02:49	2-5	-3	1	2	1	1	0.4000
10- Flagler A/11- Vital M/12- Butler J/24- Mayer M/45- Mitchell D/	1	17:11	1	15:04	02:07	2-5	-3	2	1	3	0	0.5000
0- Thamba F/ 4- Cryer L/ 24- Mayer M/ 31- Teague M/ 45- Mitchell D/	1	15:04	1	13:00	02:04	2-8	-6	2	0	1	0	0.6667
0- Thamba F/ 11- Vital M/ 12- Butler J/ 31- Teague M/ 45- Mitchell D/	1	13:00	1	10:13	02:47	5-2	3	1	0	3	1	0.8333
0- Thamba F/10- Flagler A/11- Vital M/12- Butler J/45- Mitchell D/	1	10:13	1	08:33	01:40	0-4	-4	1	1	1	0	0.0000
0- Thamba F/ 4- Cryer L/ 10- Flagler A/ 11- Vital M/ 45- Mitchell D/	1	08:33	1	07:52	00:41	0-2	-2	1	0	0	0	0.0000
4- Cryer L/ 10- Flagler A/ 11- Vital M/ 24- Mayer M/ 45- Mitchell D/	1	07:52	1	03:59	03:53	11-6	5	4	0	0	2	2.2000
10- Flagler A/ 11- Vital M/ 12- Butler J/ 24- Mayer M/ 31- Teague M/	1	03:59	1	02:32	01:27	5-2	3	0	1	0	1	1.2887
10- Flagler A/ 11- Vital M/ 12- Butler J/ 31- Teague M/ 45- Mitchell D/	1	02:32	1	01:21	01:11	3-3	0	1	0	0	0	3.0000
10- Flagler A/ 12- Butler J/ 24- Mayer M/ 31- Teague M/ 45- Mitchell D/	1	01:21	2	20:00	01:21	2-0	2	1	0	1	1	1.0000
0- Thamba F/ 11- Vital M/ 12- Butler J/ 31- Teague M/ 45- Mitchell D/	2	20:00	2	16:50	03:10	6-2	4	8	0	1	0	1.0000
11- Vital M/ 12- Butler J/ 24- Mayer M/ 31- Teague M/ 45- Mitchell D/	2	16:50	2	16:13	00:37	1-2	-1	0	0	0	0	2.2727
10- Flagler A/ 11- Vital M/ 12- Butler J/ 24- Mayer M/ 45- Mitchell D/	2	16:13	2	13:26	02:47	7-9	-2	2	0	0	1	1.5766
4- Cryer L/ 10- Flagler A/ 11- Vital M/ 12- Butler J/ 31- Teague M/	2	13:26	2	13:02	00:24	0-0	0	1	0	0	0	0.0000
4- Cryer L/ 10- Flagler A/ 12- Butler J/ 24- Mayer M/ 31- Teague M/	2	13:02	2	12:23	00:39	2-2	0	1	0	0	0	1.0000
0- Thamba F/ 4- Cryer L/ 10- Flagler A/ 31- Teague M/ 45- Mitchell D/	2	12:23	2	10:32	01:51	4-5	-1	1	0	0	0	1.3333
0- Thamba F/ 10- Flagler A/ 12- Butler J/ 31- Teague M/ 45- Mitchell D/	2	10:32	2	07:26	03:06	6-4	2	2	0	0	2	1.0204
10- Flagler A/ 11- Vital M/ 12- Butler J/ 31- Teague M/ 45- Mitchell D/	2	07:26	2	00:00	07:26	19-11	8	7	4	1	1	1.3971





lowa St.

Lineup	Time	Score	Score Diff	Pts/Min	Reb	Stl	Tov	Ass	PPP
1- Harris T/ 3- Jackson T/ 5- Coleman-Lands J/ 33- Young S/ 45- Bolton R/	18:58	35-25	10	1.8453	18	4	7	9	1.0000
3- Jackson T/ 4- Conditt G/ 5- Coleman-Lands J/ 21- Walker J/ 45- Bolton R/	03:59	5-9	-4	1.2552	3	1	2	0	0.8333
1 - Harris T/ 5- Coleman-Lands J/ 13- Johnson J/ 33- Young S/ 45- Bolton R/	03:51	8-11	-3	2.0779	2	0	1	2	1.6000
1- Harris T/ 3- Jackson T/ 4- Conditt G/ 5- Coleman-Lands J/ 13- Johnson J/	03:06	4-6	-2	1.2903	5	0	1	1	0.8197
3- Jackson T/ 4- Conditt G/ 5- Coleman-Lands J/ 13- Johnson J/ 45- Bolton R/	02:54	7-6	1	2.4138	3	0	0	1	1.0870
3- Jackson T/ 5- Coleman-Lands J/ 13- Johnson J/ 33- Young S/ 45- Bolton R/	02:19	7-7	0	3.0216	1	0	0	1	1.7500
1- Harris T/ 3- Jackson T/ 4- Conditt G/ 13- Johnson J/ 45- Bolton R/	02:11	4-3	1	1.8321	3	0	2	0	1.0309
1- Harris T/ 3- Jackson T/ 4- Conditt G/ 5- Coleman-Lands J/ 45- Bolton R/	01:25	2-5	-3	1.4118	0	1	2	1	0.6667
1- Harris T/ 3- Jackson T/ 13- Johnson J/ 33- Young S/ 45- Bolton R/	01:16	0-3	-3	0.0000	0	0	2	0	0.0000
2- Jenkins N/ 3- Jackson T/ 5- Coleman-Lands J/ 33- Young S/ 45- Bolton R/	00:01	0-1	-1	0.0000	0	0	0	0	0.0000
1- Harris T/ 3- Jackson T/ 21- Walker J/ 33- Young S/ 45- Bolton R/	00:00	0-1	-1	NaN	0	0	0	0	0.0000





or									
Lineup	Time	Score	Score Diff	Pts/Min	Reb	Stl	Tov	Ass	PPP
0- Thamba F/11- Vital M/12- Butler J/31- Teague M/45- Mitchell D/	08:46	13-9	4	1.4829	10	2	5	2	0.7647
10- Flagler A/ 11- Vital M/ 12- Butler J/ 31- Teague M/ 45- Mitchell D/	08:37	22-14	8	2.5532	8	4	1	1	1.5068
10- Flagler A/ 11- Vital M/ 12- Butler J/ 24- Mayer M/ 45- Mitchell D/	04:54	9-14	-5	1.8367	4	1	3	1	1.066
4- Cryer L/ 10- Flagler A/ 11- Vital M/ 24- Mayer M/ 45- Mitchell D/	03:53	11-6	5	2.8326	4	0	0	2	2.200
0- Thamba F/10- Flagler A/12- Butler J/31- Teague M/45- Mitchell D/	03:06	6-4	2	1.9355	2	0	0	2	1.020
0- Thamba F/ 4- Cryer L/ 24- Mayer M/ 31- Teague M/ 45- Mitchell D/	02:04	2-8	-6	0.9677	2	0	1	0	0.666
0- Thamba F/ 4- Cryer L/ 10- Flagler A/ 31- Teague M/ 45- Mitchell D/	01:51	4-5	-1	2.1622	1	0	0	0	1.333
0- Thamba F/ 10- Flagler A/ 11- Vital M/ 12- Butler J/ 45- Mitchell D/	01:40	0-4	-4	0.0000	1	1	1	0	0.000
10- Flagler A/ 11- Vital M/ 12- Butler J/ 24- Mayer M/ 31- Teague M/	01:27	5-2	3	3.4483	0	1	0	1	1.288
10- Flagler A/ 12- Butler J/ 24- Mayer M/ 31- Teague M/ 45- Mitchell D/	01:21	2-0	2	1.4815	1	0	1	1	1.000
0- Thamba F/4- Cryer L/10- Flagler A/11- Vital M/45- Mitchell D/	00:41	0-2	-2	0.0000	1	0	0	0	0.000
4- Cryer L/ 10- Flagler A/ 12- Butler J/ 24- Mayer M/ 31- Teague M/	00:39	2-2	0	3.0769	1	0	0	0	1.000
11- Vital M/ 12- Butler J/ 24- Mayer M/ 31- Teague M/ 45- Mitchell D/	00:37	1-2	-1	1.6216	0	0	0	0	2.272
4- Cryer L/ 10- Flagler A/ 11- Vital M/ 12- Butler J/ 31- Teague M/	00:24	0-0	0	0.0000	1	0	0	0	0.000

