

2020-2021 Lady Bears Basketball Game Notes 🔹 🛩 @BaylorWBB 🖬 @BaylorWBB 🖬 @BaylorWBB BaylorBears.com

GAMF #20

BRUARY 24, 2021

#7/7 BAYLOR (17.2, 12.1) vs. **RV/RV OKLAHOMA STATE COWGIRLS** (17-6, 13-4)

Feb. 24, 2021 • 7 p.m. (CT) Waco, Texas Ferrell Center (10,284)

WATCH: Big 12 Now on ESPN+ Talent: John Moris (PBP), Jim Haller (Analyst) LISTEN: BaylorBears.com/1660 AM/92.3 FM Talent: Bruce Gietzen (PBP), Maggie Davis-Stinnett (Color)

SI	RIES MATCHUP
II-Time Series	Baylor leads 45-11
Waco	24-2
Stillwater	16-9
Neutral	5-0
Mulkey Era	30-5
First Meeting	Baylor won in Waco, 82-71 1974-75
Last Meeting	Baylor won in Stillwater, 77-58 Jan. 20, 2021

TEAM INFORMATION #7/7 BAYLOR LADY BEARS (17-2, 12-1) Location: Waco, Texas Conference: Big 12 Head Coach: Kim Mulkey (La. Tech, 1984) Career Record: 621-103 (.858) BU Record: Same

RV/RV OKLAHOMA STATE COWGIRLS (17-6, 13-4) Location: Stillwater, Okla. Conference: Big 12 Head Coach: Jim Littell (Southwestern (KS), 1977, 10th Year)

I ANY REARS **SCHEDULE & RESULTS**

LA		UL			LUULIU
DATE	BU	OPP	OPPONENT	TV	TIME/RESULT
N 25	4/4	- -	CENTRAL ARKANSAS	ESPN+	W, 82-37
D 1	4/4	RV/RV	at South Florida	ESPN+	W, 67-62
D 6	4/4	16/14	at Arkansas^	ESPN2	L, 83-78
D 10	7 7	RV/RV	at West Virginia*	ESPN+	W, 65-45
D 14	7 7	- -	TEXAS TECH*	ESPNU	W, 91-45
D 16	7 7	- -	SOUTHERN	ESPN+	W, 86-52
D 18	7 7	- -	NORTHWESTERN STATE	ESPN+	W, 136-43
D 19	7 7	- -	MCNEESE STATE	ESPN+	W, 117-24
J 2	7/6	- -	at TCU *	ESPN+	W, 74-50
J 7	6/6	3/5	UCONN	ESPN	canceled
J 16	6/6	RV/RV	IOWA STATE *	ESPNU	L, 75-71
J 20	9/9	- -	at Oklahoma State *	ESPN+	W, 77-58
J 23	9/9	- -	OKLAHOMA *	ESPN+	W, 84-61
J 26	9/9	- -	TCU *	ESPN+	W, 82-49
J 31	9/8	- -	at Iowa State *	ESPN2	W, 85-77
F 4	8/8	- -	KANSAS *	ESPN+	W, 83-50
F 7	8/8	- -	at K-State *	ESPN+	W, 64-52
F 10	7/9	- -	at Texas Tech *	ESPN+	W, 82-50
F 14	7/9	-/RV	TEXAS *	ESPN2	W, 60-35
F 21	7/8	- -	at Oklahoma *	FS-Oklahoma	W, 77-66
F 24	7 7	RV/RV	OKLAHOMA STATE *	ESPN+	7 PM
F 27	- -	- -	K-STATE *	ESPN+	11 AM
M 1	- -	- -	at Texas *	ESPN2	6 PM
M6	- -	- -	at Kansas *	TBD	4 PM
M8	- -	- -	WEST VIRGINIA *	ESPN+	

* BIG 12 Conference Game

^ SEC/Big 12 Challenge

₿ī

ONLINE COVERAGE: WatchESPN.com TV COVERAGE: ESPN+

SOCIAL MEDIA @BaylorWBB • #SicEm LIVE STATISTICS BaylorStats.com **GAMEDAY CENTRAL** BaylorBears.com

BAYLOR ATHLETICS COMMUNICATIONS KYLE ROBARTS Associate Director C: 254-405-9492 E: Kyle Robarts@Baylor.edu

STORY LINES

BAYLOR'S SECOND-HALF EFFORT DEFENSIVELY HELPS LADY BEARS DOWN OKLAHOMA ON THE ROAD

For just the 16th time in Kim Mulkey's era at Baylor, a game was tied at half Sunday when Oklahoma and Baylor were knotted at 42 in Norman after both programs shot 58 percent from the floor. The Lady Bears, known for their defense, limited the Sooners to just a 28-percent effort in the second half, and Baylor was able to pull away for a 77-66 road win. DiJonai Carrington scored 19 points off the bench and Moon Ursin and NaLyssa Smith added 17 and 16 points, respectively. Baylor kept up its shooting performance, finishing the game at 57.4 percent. The Lady Bears' two highest shooting efforts in the Big 12 this season both came against the Sooners after shooting a league season-best 59 percent vs. OU at home, Jan. 23. Baylor needs to get to 15 wins to clinch a share of its 11th-straight Big 12 regular season title unless West Virginia loses a fourth game this week. The Lady Bears' win over Oklahoma Sunday improved the team to 12-1 in league play.

LADY BEARS VS. THE COWGIRLS

Baylor is 24-2 against Oklahoma State in Waco, 45-11 all-time, and 30-5 in the Kim Mulkey era. Oklahoma State last beat Baylor Dec. 30, 2015 to open conference play in Stillwater. The Cowgirls' last win in Waco came March, 2008 (72-8). The Lady Bears will look for 11-straight wins over the Cowgirls, Wednesday. Earlier this season, Baylor played OSU in Stillwater, Jan. 20, and took a 77-58 win. Moon Ursin led Baylor with 20 points and had eight rebounds while NaLyssa Smith had 18 points and 12 boards for the Lady Bears. In the losing effort, Natasha Mack had 21 points, six rebounds and three steals for the Cowgirls.

LADY BEARS IN NATION'S LEAD FOR FIELD GOAL PERCENT-AGE DEFENSE ... AGAIN

For four-straight years and five since the 2010-11 season, the Baylor Lady Bears have been the NCAA Statistical Champion in Defensive Field Goal Percentage. It took until Feb. 14, but Baylor leads the category again through 19 games at a .318 clip. The Lady Bears also lead the nation in rebound margin (19.5) and Assists Per Game (22.1).

AP POLL RESEARCH SHOWS MULKEY AS ACTIVE LEADER IN TOTAL TOP 25 APPEARANCES AS PLAYER, ASSISTANT AND **HEAD COACH**

Longtime women's hoops guru Mel Greenberg put together a list of coaches and players' appearances in the AP Top 25 poll over the years and found that Baylor head coach Kim Mulkey is the NCAA's active leader in appearances at 665 from her time as a player and assistant at Louisiana Tech and her 21-year tenure as head coach at Baylor. She trails only Holly Warlick for most all-time appearances; Warlick played, assisted Pat Summitt and was head coach at Tennessee from 2012-2019.

CONTINUED ON PAGE 2...

TOP PROGRAMS BY WIN PCT. SINCE 2010-11 SCHOOL W-L 20.21 PCT. UConn 374-21 18-1 .947 .930 Baylor 357.27 17.2 Notre Dame 332-57 9.8 853 Florida Gulf Coast 280-51 19-2 .846 842 Stanford 320-60 19-2

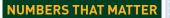
BAYLOR RECORD & TITLES SINCE 2010-11

			B12 REG	B12
	OVERALL	BIG 12	SEASON	TOURNEY
YEAR	W·L	W-L	TITLE	TITLE
2010-11	34-3	15-1	\checkmark	\checkmark
2011-12*	40-0	18-0	\checkmark	\checkmark
2012-13	34-2	18-0	\checkmark	\checkmark
2013-14	32-5	16-2	\checkmark	\checkmark
2014-15	33-4	16-2	\checkmark	\checkmark
2015-16	36-2	17-1	\checkmark	\checkmark
2016-17	33-4	17-1	\checkmark	
2017-18	33-2	18-0	\checkmark	\checkmark
2018-19*	37-1	18-0	\checkmark	\checkmark
2019-20	28-2	17-1	\checkmark	
2020-21	17-2	12-1		
TOTALS	357-27	182-9	10X	8X

LADY BEARS. PROJECTED STARTING 5

PPG: 7		HARDS RPG: 3.3	APG: 6.8	SPG: 1.6
PPG: 1		URSIN RPG: 6.9	APG: 3.9	SPG: 1.5
PPG: 5		OLIVER RPG: 3.6	APG: 1.5	SPG: 0.8
PPG: 1		A SMITH RPG: 9.8	APG: 1.2	SPG: 1.2
PPG: 9		EGBO RPG: 7.5	APG: 1.0	SPG: 1.2
OKLA	нома	A ST. PROJE	CTED STAF	RTING FIVE
		Mack		SR
21 Ja	a′Mee A	<i>G, 12.1 RPG, 4</i> . Isberry <i>G. 2.7 RPG, 4.</i> (G	JR

21	Ja'Mee Asberry	G	JR
	17.2 PPG, 2.7 RPG, 4.0 APU	G	
23	Lauren Fields	G	SO
	9.0 PPG, 3.7 RPG, 3.4 APG		
14	Taylen Collins	F	FR
	6.9 PPG, 5.0 APG, 2.1 APG		
2	Neferatali Notoa	G	FR
	4.0 PPG, 2.1 RPG, 1.1 APG		



1,000 The Baylor women's basketball program picked up its 1,000th victory Dec. 1 in Tampa at South Florida. The Lady Bears became the 15th Division I program to accomplish the feat.

665 Baylor head coach Kim Mulkey has made 665 appearances in the AP Top 25 combined as player at Louisiana Tech, an assistant at her alma mater, and 21 years as Baylor's head coach. She is the active leader in that category and trails only former Tennessee player, assistant and head coach Holly Warlick (693).

126 Baylor's No. 7 ranking in the Associated Press Top 25 marked 126 straight weeks that the Lady Bears have ranked in the Top 10, dating back to 2015.

61 Baylor's non-conference home win streak is at 61 games. The Lady Bears' last loss was to UConn, Jan. 13, 2014.

1 Under Mulkey, Baylor has lost only one game when shooting 50 percent or better from the floor and is 242-1 since the 2000-01.

QUICK FACTS

GENERAL INFORMATION

Location:	Waco, Texas
Chartered:	1845, by the Republic of Texas
Enrollment:	18,033
President:	Dr. Linda Livingstone
Faculty Representati	ve: Dr. Carson Mencken
Athletic Director:	Mack B. Rhoades, IV
SWA:	Dawn Rogers
Sport Administrator:	Paul Bradshaw
Conference:	Big 12
Nickname:	Lady Bears
Colors:	Green (3435C) and Gold (1235C)
Arena (capacity):	Ferrell Center (10,284)
Ferrell Center Press	Row: 254-652-3092
Athletic Department:	254-710-1234
Ticket Office:	254-710-1000

WOMEN'S BASKETBALL HISTORY

First Season:	1974-75
All-Time Record: 1,0	15-501 (.668) / 46th season
Ferrell Center Record:	410-98 (.806)
Overall NCAA Tournamen	t Record: 50-15 (.769)
NCAA Tournament Appea	rances: 18
Final Four Appearances:	4 (2005, '10, '12, '19)
NCAA Championships:	3 (2005, 2012, 2019)
Last NCAA Appearance:	2019, NCAA Final Four
(beat No.	1 seed Notre Dame, 82-81)
Postseason WNIT Appear	ances: 3
Last WNIT Appearance:	2003
(lost to Auburn, WNIT finals)
Conference Titles (Last):	11 (2020)
Conference Tournament	Titles (Last): 10 (2019)
2019-20 REVIEW	
2019-20 Overall Record:	28-2

WOMEN'S RASKETRALL STAFE

17-1 (1st)

None due to COVID-19

2019-20 Big 12 Record (Finish):

2019-20 Postseason:

₽ī

Head Coach:	Kim Mulkey (Lou	isiana Tech, 1984)
Record at Baylor:	621-103 (.	.857), 20th season
Career Record:	621-103 (.	.857), 20th season
Associate Head Co	oach:	Bill Brock
Assistant Coach:		Sytia Messer
Assistant Coach:		Kaylin Rice
Asst. AD of Opera	tions:	Johnny Derrick
Coordinator of Operations:		Jennifer Roberts
Asst. Coord. of Recruiting & Ops:		Daphne Mitchell
Assoc. Director of	Operations:	Makenzie Fuller
Assoc. Director of	Operations:	Jordin Westbrook
Athletic Trainer:		Alex Olson
Strength & Condit		Jeremy Heffner
Athletics Commun	lications:	Kyle Robarts
Administrative As	sistant:	Barbara Spitzer

STORY LINES

RICHARDS, KNOWN FOR HER DEFENSE, QUIETLY MOVING UP BAYLOR'S ALL-TIME ASSISTS LIST

When most think of DiDi Richards, they think defense. After all, she was the National Defensive Player of the Year by both the WBCA and Naismith last season without having high steals or blocks numbers. Her reputation for on-ball defense and pestering the Big 12 and the nation's top perimeter players earned her the awards. But, many might not know that Richards is one of Baylor's all-time best passers. This season, she ranks first in the Big 12 in assists per game, which ranks 5th nationally. She ranks second in the league in total assists, and last season she was the Big 12 statistical champion, ranking 7th in the nation in assist-to-turnover ratio. Her 502 assists coming into Wednesday's game ranks 4th all-time on the Baylor career assists list. With COVID-19 looming, Richards may not get to put up the numbers she normally would have, but she has a shot to leave Baylor at 3rd all-time in that category. Kristy Wallace collected 525 assists in her four years and ranks third. Richards has 5 Big 12 games left to play, a Big 12 Tournament and an NCAA Tournament. Her pace is 6.8 assists per game, and if she continues at that rate, she would pass Wallace in the next 4 games. Niya Johnson is Baylor's all-time leader with 988 and Odyssey Sims ranked second at 641.

COVID-19'S EFFECT ON THE LADY BEARS

All are having to deal with the COVID-19 pandemic, and the Lady Bears are no exception. Baylor lost four games scheduled for the Preseason WNIT in Waco in November, along with a Thanksgiving week game vs. Oregon in Las Vegas. Originally scheduled for Nov. 27, Baylor and Northwestern State's game was postponed due to COVID issues within the NWST program and was rescheduled for Dec. 18. Baylor lost its top-10 matchup with UConn Jan. 7 and postponed originally-scheduled Big 12 contests with K-State at home (Jan. 10) and at Kansas (Jan. 13).

Moon Ursin, lost her grandmother, Ruby Alexander, to the virus in April after a swift and brief battle with COVID. Kamaria McDaniel, a transfer from Penn State that is having to sit this season, lost her grandfather, Johnny Webster, Sr., in April as well. Kim Mulkey, Jordyn Oliver, DiJonai Carrington and Caitlin Bickle have all had to miss time due to COVID-19 protocols this season.

The Big 12 announced Thursday the re-scheduling of several league games affected by COVID-19, including Baylor hosting K-State Feb. 27 and finishing the regular season in Lawrence, March 6.

RICHARDS RETURNS TO FLOOR AFTER SPINAL INJURY, FEATURED ON ESPN'S SPORTSCENTER

Oct. 24, Moon Ursin and DiDi Richards collided in mid-air during a practice scrimmage, leaving Ursin with a concussion and Richards with a Spinal Cord Injury Without Radiographic Abnormality (SCIOWRA). Ursin returned to practice after clearing concussion protocol in mid-November while Richards' rehab began immediately after she briefly lost feeling below her knees. Richards was first confined to a walker to assist her in walking, but by mid-November she was completing individual drills and workouts with medical and strength & conditioning staff. Richards shocked doctors, team medical staff and coaches with the rate of her rehab. Thirty-eight days after the injury, she played 30 minutes off the bench at South Florida Dec. 1. She scored a bucket 13 seconds into her entry, and picked up where she left off last season by leading Baylor with seven assists. Dec. 6 in Fayetteville, Ark., she resumed her starting role, getting her first start at point guard and finished the contest with a game-high eight assists. She led the Big 12 in assists per game in 2019-20, ranked 13th in the nation and had the NCAA's sixth-best assist-to-turnover ratio at 2.9:1.

Her return to the floor sparked interest from ESPN with Mechelle Voepel writing a feature on her recovery, and Scott Van Pelt led off his Tuesday edition of SportsCenter, covering Richards' return with the "Best Thing I Saw Today" segment.

BAYLOR WINS 1,000TH WIN AS A PROGRAM; LADY BEARS BECOME 15TH PROGRAM IN D1 HISTORY TO REACH 1,000 VICTORIES

Baylor's win at South Florida Dec. 1 marked the program's 1,000th victory. Baylor became the 15th program in NCAA Division I history to reach 1,000 victories joining Tennessee, UConn, James Madison, Louisiana Tech, Stanford, Texas, SFA, Old Dominion, Ohio State, Maryland, Western Kentucky, Wisconsin-Green Bay, South Dakota State, and Notre Dame. Kim Mulkey has 606 of those wins as head coach for Baylor. At Louisiana Tech, she was either a player, assistant or associate head coach for 560 victories, which makes her a direct contributor to 1,106 wins between the two programs on the prestigious list.

THE BAYLOR LADY BEARS REGIME

2019 NCAA CHAMPIONS

The 2018-19 Lady Bears became just the third women's program in NCAA history to win three titles when Baylor beat Notre Dame 82-81 April 7 in Tampa, Fla. **Chloe Jackson's** go ahead scoop layup with under five seconds left propelled her to NCAA Final Four Most Outstanding Player honors to go along with a team-high 26 points in the game. The Lady Bears rode the wave of two All-American posts with **Kalani Brown** and **Lauren Cox** each earning multiple all-America honors. The pair led Baylor to its 10th regular-season and tournament champoinship in the Big 12 and **Kim Mulkey** was honored as national coach of the year by the USBWA, the *Associated Prress* and the WBCA.

2012 NCAA CHAMPIONS

The 2011-12 Lady Bear season was as perfect as it could be. En route to claiming its second NCAA Championship in seven years, Baylor ran the table, posting an unprecedented 40-0 mark and claiming both Big 12 Conference crowns. **Brittney Griner** and Mulkey swept player of the year and coach of the year honors, earning WBCA, USBWA, Associated Press, Naismith and Big 12 Conference recognition. Baylor was ranked No. 1 wire-to-wire in both polls and raced through conference play with a Big 12-record 18-0 mark. Griner and **Odyssey Sims** were named consensus All-Americans, while **Destiny Williams** was a WBCA All-America honorable mention honoree.

2005 NCAA CHAMPIONS

The squad posted a 33-3 record and claimed the Big 12 Conference title with a 14-2 mark. En route to the program's first NCAA Championship, the Lady Bears defeated three No. 1 seeds. Steffanie Blackmon and Sophia Young were both named All-Americans. In addition to earning Big 12 Coach of the Year honors, Mulkey received the New York Athletic Club's prestigious Winged Foot Award.

NCAA TOURNAMENT STAPLE & 10+-YEAR DOMINANCE

• The Lady Bears have made 16 consecutive NCAA Tournament appearances and 18 overall. Those appearances have resulted in three national championships (2005, 2012, 2019), four Final Fours (2005, 2010, 2012, 2019), nine Elite Eights and 14 Sweet Sixteens.

- The Lady Bears are 21 time Big 12 Champions- most in Big 12 history -capturing 10 consecutive regular season titles, 11 overall & 10 tournament titles.
 Baylor is 357-27 (.930) over the past nine seasons while posting a182-9 (.952) mark in Big 12 play and 24-1 (.958) in Big 12 Tournament play.
- 308 of Baylor's 357 wins since 2010-11 have been by 10 or more points, and only 17 times in that span has its winning margin been five or fewer points (most recently five, 67-32, at South Florida, Dec. 1, 2020).

• In Baylor's last 514 games, only five times (Texas, .516 and .515; Stanford, .509; West Virginia, .500; South Carolina, .528) has a team shot 50 percent or above.

BIG 12 DYNASTY

- Baylor women's basketball has won a league leading 21 Big 12 Conference titles, 11 regular season and 10 tournament championships.
- Baylor has run the table in the conference four times (2012, 2013, 2018, 2019). It has only happened six times in Big 12 history (Oklahoma: 16-0 in 2006; Nebraska: 16-0 in 2010).
 - Baylor has advanced to the Big 12 Championship game nine seasons in a row and 13 times in program history.
 - The Lady Bears have won eight of the last nine Big 12 Championship titles, besting No. 13/19 lowa State, 67-49, in the 2019 final.

HEAD COACH KIM MULKEY • 21ST SEASON



If Kim Mulkey was a stock, investors would find few, if any, dips in the market that would keep them from going all-in. They would just buy, hold and watch happily while their investment compounded. So, what's left to do for the Hall of Fame coach? At this point, any further success for Mulkey is cherries on the top of a giant sundae. Three NCAA national championships, a combined 21 Big 12 regular-season and tournament titles, achieving 600 career wins faster than

any other D1 men's or women's coach, and the pinnacle of individual basketball honors – she was named to the 2020 Naismith Memorial Basketball Hall of Fame Class.

Baylor hired Mulkey on April 4, 2000, to overhaul a program that had just seven wins in the 1999-2000 season and 13 losing seasons in the previous 17. Little did anyone know, that hire would lay the groundwork for the third act of Mulkey's career that has outshined the first two.

Mulkey's Lady Bears became just the third program in NCAA history to have at least three national titles when Baylor beat Notre Dame, 82-81 on April 7, 2019. The victory placed Baylor in the most prestigious of companies, joining UConn and Tennessee as the only programs with at least three. That championship was the fifth that Mulkey had been a part of. At Louisiana Tech, she was the starting point guard when the Lady Techsters won the inaugural NCAA championship in 1982, then she was an assistant coach for another title run in 1988.

Nearly five years to the day that Baylor brought in Mulkey, she delivered the athletics department's first women's NCAA title when the Lady Bears' 22-point victory over Michigan State on April 5, 2005, capped an improbable run that saw BU take down three No. 1 seeds. Seven years later, the Brittney Griner and Odyssey Sims-led Lady Bears made history with the first 40-0 season in NCAA history, capped with a win over Notre Dame in the 2012 finals. Keeping with the theme of sevens, Baylor's Chloe Jackson hit a game-winning scoop layup to down the Fighting Irish in the 2019 title matchup once again with 3.9 seconds remaining.

On Feb. 18, 2020, in a win at Texas Tech, Mulkey became the fastest Division I coach (men's or women's) to reach 600 career victories. She accomplished the feat in 700 games in her 20th season as head coach. Adolph Rupp was second on the list as the Kentucky Hall of Fame men's coach achieved 600 wins in his 704th game. UCconn's Geno Auriemma was the next-fastest women's coach to reach 600 wins in his 716th game.

Mulkey received basketball's highest honor on April 4, 2020, when she was named to the 2020 class for the Naismith Memorial Basketball Hall of Fame. She joined Kobe Bryant, Tim Duncan, Kevin Garnett, Rudy Tomjanovich, Tamika Catchings, Eddie Sutton, Barbara Stevens and Patrick Baumann as a member of the nine-person class. Although the Naismith is the "trump card" for Hall of Fames, Mulkey was able to call herself a Hall of Famer long before her 2020 induction. She has previous inductions into the National High School Hall of Fame (1985), Louisiana High School Hall of Fame (1986), Louisiana Sports Writers Hall of Fame (1990), Louisiana Tech Athletics Hall of Fame (1992), Women's Basketball Hall of Fame (2000), CoSIDA Academic All-America Hall of Fame (2003), Baylor Athletics Hall of Fame (2007) and Texas Sports Hall of Fame (2010).

Baylor's entire resume under the guidance of Mulkey deserves admiration, however, her Lady Bears since the 2010-11 season soared to a new stratosphere. The program's .932 winning percentage in that span is second only to UConn. Eighteen of the Lady Bears' 21 Big 12 titles have come in that span, including 10 consecutive regular-season championships and eight of the possible nine Big 12 Tournament titles, with the 2020 tournament cancelled due to COVID-19.

Mulkey has also done a phenomenal job of preparing studentathletes for the next level of competition and in life. Of all the Lady Bear players who have started and finished their career at Baylor, those student-athletes have a 100 percent graduation rate. In addition, Baylor has had nine 1st-round draft picks to the WNBA, 19 WNBA draft picks overall, and dozens of Lady Bears who have played professionally overseas.

She is the only person in basketball to have won a national championship as a player, assistant coach and head coach. Mulkey is also the only women's basketball coach, and one of only three in men's and women's basketball, to have a national title as a player and head coach, joining Bob Knight and Dean Smith.

Eight times, Mulkey has taken home "National Coach of the Year" honors from various entities, and she has been selected as the Big 12 Coach of the Year eight times. Mulkey's Lady Bears have made the NCAA Tournament in 18 of 19 opportunities under her tutelage, they have earned four trips to the NCAA Final Four, nine trips to the Elite Eight, and 14 trips to the NCAA Sweet 16, including 11-straight trips. Baylor's first Big 12 Conference championship came in 2005, which led to a Big 12 Tournament Championship and the school's first NCAA title. Since then, Baylor has swept the regular season and tournament titles in the Big 12 nine times. After a five-year hiatus between regular-season titles, the Lady Bears' dominance began in 2011 with the first of 10-straight.

Mulkey has coached 19 different All-Americans to 85 honors by various entities, and eight players under her watch have received first-team All-America status by either the Associated Press, USBWA, WBCA or John Wooden selections. She saw Brittney Griner (2012, 2013) and Odyssey Sims (2014) take home the Wade Trophy for the nation's top college player, Griner won the John Wooden Award in 2012 and 2013 along with the Naismith Trophy in 2012 and 2013 for nation's top player. Griner won the National Defensive Player, awarded by the WBCA, three-straight seasons from 2011-13, while DiDi Richards took home the award in 2020. Richards also won the National Defensive Player of the Yaer Award in 2020 from Naismith.

The 2019-20 season marked the fourth-straight year that Baylor led the country in field goal percentage defense. They also ranked first in that category in 2010-11, and save for the 2013-14 season where the Lady Bears ranked 19th in the nation, Baylor hasn't finished outside of the top five in the last decade. In fact, in only 16 of 705 games since Mulkey took over at Baylor for the 2000-01 season, have the Lady Bears allowed an opponent to shoot 50 percent or better in a game.

Mulkey came to Baylor from Louisiana Tech where she spent 19 years as either a student-athlete or coach in the legendary Lady Techster program. During her tenure in Ruston, Mulkey was associated with 11 Final Four squads and three national championship teams. She has either played or coached in the national championship game on eight occasions.

As a player, Mulkey led the Lady Techsters to a 130-6 (.956) record, two national titles and four Final Fours from 1980-84. During that time, the 5-foot-4 playmaker, known for her spectacular passes and French braids, also led Louisiana Tech to its first two national championships (1981 and 1982) and was a part of the USA's Gold medal-winning team at both the 1984 Olympics and the 1983 Pan American Games.

In addition, the summa cum laude scholar was a two-time Academic All-American as a business major. In recognition of her success in the classroom and on the basketball court, Mulkey was inducted into the College Sports Information Directors of America (CoSIDA) Academic All-America Hall of Fame in June 2003.

At Hammond High School, she led the basketball team to fourstraight state championships, posted a 136-5 record and finished her career with a then-national record 4,075 points. She earned all-district, all-state and All-America honors each of her four years at Hammond High. She also graduated as her class' valedictorian with a perfect 4.0 grade point average. Mulkey has a street named after her in her hometown of Tickfaw, La.

Born May 17, 1962, in Santa Ana, Calif., Mulkey has two children, daughter Makenzie (28) and son Kramer (25).

Makenzie (Robertson) Fuller serves as associate director of basketball operations for the Lady Bears. She was a four-year letter winner on Baylor's basketball team, and during her career the Lady Bears posted an impressive 140-10 record, which included eight Big 12 crowns and an NCAA national championship (2012).

She earned both a bachelor and master's degree from Baylor and married former Baylor football and professional baseball player Clay Fuller in 2015. The couple had Mulkey's first grandchild, Kannon Reid Fuller, in 2018.

Kramer attended LSU, where he played for the highly touted Tiger baseball team. He was a first team AII-SEC shortstop and second team Louisville Slugger AII-American in 2016, and garnered third-team Collegiate Baseball AII-American, honorable mention Perfect Game AII-American and second-team AII-SEC accolades in 2017. After leading LSU back to the College World Series in 2017, which resulted in a runner-up finish, Kramer was selected in the fourth round of the MLB Draft by the St. Louis Cardinals. As of 2020, he has played as high as Triple-A, with his most recent action on the franchise's taxi squad in the COVID-19-shortened season.

Mulkey's autobiography, "Won't Back Down" with Peter May, a retired Boston Globe senior sportswriter, appeared in bookstores Nov. 5, 2007, and the paperback edition became available Sept. 8, 2008.

NCAA DIVISION I Winningest Coaches All-Time (by Percentage)

Name, School	Years	Won	Lost	Pct.
1. Geno Auriemma, Connecticut*	35	1,109	143	.885
2. Leon Barmore, Louisiana Tech	20	576	87	.869
3. Kim Mulkey, Baylor*	20	621	103	.857
4. Pat Summitt, Tennessee	38	1,098	208	.841
5. Tara VanDerveer, Stanford*	41	1,115	255	.813
* Active coach				

KIM MULKEY

Education: Louisiana Tech, 1984 (B.A.)

EXPERIENCE

Louisiana Tech (Player), 1980-84 Louisiana Tech (Assistant Coach), 1985-96 Louisiana Tech (Assoc. Head Coach), 1996-00 Baylor (Head Coach) 2000-present

HIGHLIGHTS

• 2 national championships as a player (1981, AIAW; 1982, NCAA)

3 NCAA championships as a head coach (2005, 2012, 2019)

• 1 NCAA championship as an assistant coach (1988)

• 11 Big 12 Conference regular season titles (2005, '11, '12, '13, '14, '15, '16, '17, '18, '19, '10); 10 league tournament championships (2005, '09, '11, '12, '13, '14, '15, '16, '18, '19)

• Eight-time Big 12 Coach of the Year (2004-05, '10-11, '11-12, '12-13, '14-15, '17-18, '18-19, '19-20)

39 seasons as a player and coach have resulted in 37 postseason trips, including 37 to NCAA/AIAW Tournament
Mulkey is the ONLY women's basketball coach, and one of only three in men's and women's basketball (Bob Knight and Dean Smith), who have won a national championship as both a player and coach

Mulkey is the ONLY basketball coach to win a national championship as a head coach, assistant coach and player
Mulkey is the first individual ever to play for a women's team ranked No. 1 among AP voters, while also later becoming coach of a team selected to No. 1

- 2000 Women's Basketball Hall of Fame inductee
- 2003 CoSIDA Academic All-American Hall of Fame inductee
 2007 Baylor Athletic Hall of Fame inductee
- 2009 Texas Sports Hall of Fame inductee
- 2011 USBWA National Coach of the Year
- 2012 WBCA, Naismith, AP, USBWA National Coach of the Year
- 2018, 2020 Naismith Memorial Hall of Fame Finalist (Coach)
- 2019 National Coach of the Year (WBCA, AP, USBWA)

HEAD COACHING YEAR-BY-YEAR RECORD

IILAD (
Baylor	Record	Conf. Record	Postseason
2000-01	21-9	9-7	NCAA First Round
2001-02	27-6	12-4	NCAA Second Round
2002-03	24-11	8-8	WNIT Runner-up
2003-04	26-9	10-6	NCAA Sweet 16
2004-05	33-3+!	14-2	NCAA Champion
2005-06	26-7	12-4	NCAA Sweet 16
2006-07	26-8	11-5	NCAA Second Round
2007-08	25-7	12-4	NCAA Second Round
2008-09	29-6!	12-4	NCAA Sweet 16
2009-10	27-10	9-7	NCAA Semifinals
2010-11	34-3+!	15-1	NCAA Elite Eight
2011-12	40-0+!	18-0	NCAA Champion
2012-13	34-2+!	18-0	NCAA Sweet 16
2013-14	32-5+!	16-2	NCAA Elite Eight
2014-15	33-4+!	16-2	NCAA Elite Eight
2015-16	36-2+!	17-1	NCAA Elite Eight
2016-17	33-4+	17-1	NCAA Elite Eight
2017-18	33-2+!	18-0	NCAA Sweet 16
2018-19	37-1 +!	18-0	NCAA Champion
2019-20	28-2 +	17-1	COVID-19
2020-21	17-2	12-1	

Totals 621-103 (.857) 291-60 (.827)

19 postseason appearances

18 NCAA postseason appearances

+ Big 12 regular season champion

Dig 12 regular season chang

! Big 12 Tournament champion

MULKEY VS. 2020-21 OPPONENTS

Arkansas1-2	Oklahoma29-18
Central Arkansas2-0	Oklahoma State40-6
Connecticut4-4	South Florida3-0
lowa State30-6	Southern2-0
Kansas32-2	TCU 19-0
Kansas State	Texas35-11
McNeese State 6-0	Texas Tech41-8
Northwestern State4-0	West Virginia18-2

ROSTER INFORMATION PRONUNCIATION GUIDE

DiJonai - DEE-zjahn-ay Egbo - egg-BOH NaLyssa - NUH-lissa Bickle - BICK-uhl Ursin - URR-sin Kamaria - Kuh-MARR-ee-uh Sytia - Suh-TEE-uh

RETURNERS (7) PPG RPG F - Caitlin Bickle 2.8 2.1 C - Queen Egbo 10.8 6.8 G - Trinity Oliver 26 1.7 G - Jordyn Oliver 2.8 1.7 G - DiDi Richards * 8.2 4.9 F - NaLyssa Smith * 14.3 8.0 G - Moon Ursin 5.1 3.0

* Returning starter

NEWCOMERS (4)	CL	HT
G - DiJonai Carrington	Gr.TR	5-11
C - Hannah Gusters	Fr.	6-5
G - Sarah Andrews	Fr.	5-6
G - Jaden Owens (UCLA)	So. TR	5-8

STARTERS LOST (3)PPG RPG C - Lauren Cox 12.5 8.0 G - Juicy Landrum 10.8 4.6 G - Te'a Cooper 13.6 2.3

INACTIVE TRANSFERS (2)

	PPG	RP
G - Kamaria McDaniel (Penn St.)	19.8	4.1
G - Chrislyn Carr (Texas Tech)	9.6	6.4

BY STATE

Arizona (1) Cave Creek - Caitlin Bickle California (1) San Diego - DiJonai Carrington Louisiana (1) Destrehan · Moon Ursin Michigan (1) Inkster - Kamaria McDaniel (inactive) Texas (8) Converse - NaLyssa Smith Cypress - DiDi Richards Euless - Trinity Oliver Flower Mound - Lauren Cox Houston - Queen Eabo Irving - Sarah Andrews, Hannah Gusters Plano - Jaden Owens (inactive) Prosper - Jordyn Oliver

BY MAJOR

Pre-Business (1) Jordyn Oliver Communication (4) Hannah Gusters Jaden Owens DiDi Richards NaLvssa Smith **Exercise Physiology (1) Trinity Oliver** Health, Kinesiology and Leisure Studies (4) Caitlin Bickle Queen Eabo Moon Ursin Kamaria McDaniel Sports Management (1) DiJonai Carrington Undeclared (1) Sarah Andrews

TV/RADIO HEAD SHOTS



1 • NALYSSA SMITH F • 6-2 • Jr. Converse, Texas



2 • DIDI RICHARDS G • 6-1 • Sr. Cypress, Texas



3 · TRINITY OLIVER G · 5·9 · R-Jr. Euless, Texas



10 - JADEN OWENS G · 5-8 · So.-TR Plano, Texas



11 - JORDYN OLIVER G · 5-8 · So. Prosper, Texas



12 • MOON URSIN G · 5-6 · Sr. Destrehan, La.



20 · HANNAH GUSTERS C · 6-5 · Fr. Irving, Texas



21 • DIJONAI CARRINGTON G • 5-11 • Grad-TR San Diego, Calif.



22 - KAMARIA MCDANIEL G · 5·10 · Sr.-TR Inkster, Mich.



24 - SARAH ANDREWS G · 5-6 · FR Irving, Texas



25 · QUEEN EGBO C · 6-3 · Jr. Houston, Texas



51 · CAITLIN BICKLE F · 6·0 · Jr. Cave Creek, Ariz.



KIM MULKEY Head Coach 21st Season



BILL BROCK Associate Head Coach 18th Season



SYTIA MESSER Assistant Coach Eighth Season



KAYLIN RICE Assistant Coach Second Season

Ð

AWARDS / NATIONAL & BIG 12 RANKINGS

2020-21 A	NARDS	
Player/Coach		Date
Kim Mulkey	2020 Naismith Basketball Hall of Fame	April 4
NaLyssa Smith	Preseason Big 12 Player of the Year	Oct. 21
D. Carrington		Oct. 21
	Preseason Big 12 Freshman of the Year	Oct. 21
	Preseason All-Big 12	Oct. 21
DiDi Richards	0	Oct. 21
Queen Egbo		Oct. 21
	Lieberman Award Preseason Watch List	Nov. 9
D. Carrington		Nov. 10
	AP Preseason All-America Honorable Mention	Nov. 11
	McClain Award Preseason Watch List	Nov. 12
Queen Egbo		Nov. 13
H. Gusters	Leslie Award Preseason Watch List	Nov. 13
	Naismith Trophy Award Preseason Watch List	
DiDi Richards		
D. Carrington		
	Wade Trophy Award Preseason Watch List	Nov. 17
	John Wooden Award Preseason Top 30	Dec. 1
	Big 12 Player of the Week	Dec. 21
H. Gusters	Big 12 co-Freshman of the Week	Dec. 21
	Wooden Award Midseason Watch List	Jan. 7
DiDi Richards		Feb. 1
	Wooden Award Late Season Top 20	Feb. 1
	McClain Award Finalist	Feb. 4
	Leslie Award Finalist	Feb. 5
	Naismith Trophy Midseason Team	Feb. 9
	Wade Trophy Watch List	Feb. 10
DiDi Richards	Naismith DPOY Semifinalist	Feb. 23

NATIONAL/BIG 12 RANKINGS (thru Feb. 22) TEAM RANKINGS (NATIONAL TOP 10)				
Cat.	Mark	NR		
A 1 - 4 -	410	0		

Assists	419	2
Assists Per Game	22.1	1
Defensive Rebounds/Game	31.3	6
Field Goal Percentage	48.9	5
Field Goal Percentage Def.	.318	1
Offensive Rebounds/Game	17.2	4
Rebound Margin	19.5	1
Rebounds	922	8
Rebounds Per Game	48.53	3
Scoring Defense	53.4	10
Scoring Margin	28.8	3

Player	Mark				
DiDi Richards	3.00				
DiDi Richards	123				
DiDi Richards	6.8				
	Player DiDi Richards DiDi Richards				

ASSOCIATED PRESS POLL

(February 22, 2021)

B12 R

B12R

1

2

1

NR

11

3

5

<u>Rank</u>	Team	Record	Points	Previous Rank
1	UConn (28)	18-1	748	1
2	NC State	15-2	685	4
3	Texas A&M (1)	20-1	684	5
4	Stanford (1)	20-2	660	6
5	South Carolina	18-3	638	2
6	Louisville	20-2	599	3
7	Baylor	17·2	588	7
8	Maryland	16-2	539	9
9	Arizona	15-2	522	10
10	UCLA	13-4	459	8
11	Indiana	14-4	425	14
12	Michigan	13-2	415	11
13	South Florida	13-1	398	12
14	Oregon	13-6	294	13
15	Ohio State	13-4	287	15
16	Arkansas	17.7	276	18
17	Georgia	17-4	257	22
18	West Virginia	17-3	244	19
19	Kentucky	15-6	231	17
20	Tennessee	13-6	206	21
21	Gonzaga	19-3	186	16
22	South Dakota State	19-2	125	23
23	Missouri State	15-2	93	25
24	DePaul	13-5	85	19
25	Rutgers	10-3	50	NR

Others receiving votes: Oklahoma State 16, Northwestern 11, Florida Gulf Coast 8, Stephen F. Austin 6, Virginia Tech 5, South Dakota 3, Georgia Tech 3, Marquette 1.

AP POLL STREAK

Baylor women's basketball has been included in the Associated Press Top 25 Poll for 333 consecutive weeks, which is second only to UConn, a team that has been ranked for 523-straight weeks. Maryland is third with 208 weeks and South Carolina is fourth with 164 weeks. Baylor has also been ranked in the AP Top 10 for 126 consecutive weeks.

USA TODAY WBCA COACHES POLL

(Released February 23, 2021)

Rank	Team	Record	Pts	1st	Prev	Chg	Hi/Lo
1	Connecticut	18-1	797	30	1	_	1/5
2	Stanford	21.2	746	0	4	2	1/6
3	Texas A&M	20-1	727	2	5	2	3/13
4	NC State	15-2	695	0	6	2	2/6
5	Louisville	20-2	670	0	2	-3	1/5
6	South Carolina	18-3	662	0	3	-3	1/6
7	Baylor	17·2	608	0	8	1	4/9
8	Maryland	16-2	565	0	10	2	7/14
9	Arizona	15-3	556	0	7	-2	6/13
10	UCLA	13-4	476	0	9	-1	4/12
11	Indiana	14-4	467	0	12	1	11/18
12	Michigan	13-2	462	0	11	-1	11/24
13	South Florida	13-1	379	0	15	2	13/NR
14	Ohio St.	13-4	342	0	13	-1	11/22
15	Oregon	13-6	330	0	13	-2	7/15
16	Arkansas	17.7	301	0	18	2	10/18
17	Kentucky	15-6	267	0	17	_	8/18
18	Georgia	17-4	232	0	23	5	18/NR
19	Missouri St.	15-2	207	0	20	1	19/25
19	Gonzaga	19-3	207	0	16	-3	16/25
21	Tennessee	13-6	178	0	21	_	19/NR
22	West Virginia	17-3	165	0	24	2	21/NR
23	DePaul	13-5	94	0	19	-4	19/23
24	South Dakota State	19-2	92	0	25	1	21/NR
25	Northwestern	12-5	56	0	22	-3	16/25

Others Receiving Votes: Florida Gulf Coast 45; Rutgers 32; Iowa 10; Oregon St. 6; Mississippi State 6; Washington St. 5; Texas 4; Oklahoma State 4; Georgia Tech 2; Dayton 2; Rice 1; Marquette 1; Alabama 1.

BAYLOR LINEUP INFO / ADDITIONAL OPPONENT INFO

14-1 1.0 1.0 1.0 0-1

Pct.

942

.913 885 917 941 1.000 1.000

0.0

LINEUP INFO				
2020-21 STARTING 5 COMBOS/RECORDS				
Richards, Ursin, Oliver T,	Smith, Egbo			
Oliver J, Ursin, Oliver T, I	Bickle, Smith			
Oliver J, Ursin, Oliver T, S	Smith, Egbo			
Smith, Richards, Oliver J	, Ursin, Egbo			
Smith, Egbo, Richards, U	rsin, Andrews			
CAREER RECORD AS A	• • • • • • • • • • • • • • • • • • • •			
Player	W-L			
DiDi Richards	81-5			
NaLyssa Smith	43-4			
Queen Egbo	23-3			
Moon Ursin	22-2			
Trinity Oliver	16-1			
Jordyn Oliver	3-0			
Caitlin Bickle	1-0			
Sarah Andrews	0-1			

HEAD TO	HEAD	
BAYLOR	OKLAI	HOMA STATE
82.2	Points Per Game	71.9
48.5	Rebounds Per Game	
616-1260	Field Goals Made-Att	
.489	Field Goal Percentage	
66-206	3-Point FG Made-Att	
.320	3-Point Percentage	
263-377	Free Throws Made-Att	
.698	Free Throw Percentage	677
22.1	Assists Per Game	17.0
16.1	Turnovers Per Game	
10.4	Steals Per Game	9.0
4.6	Blocks Per Game	7.1
OPPONENT	SERIES NOTES	
School:	Oklahoma State University	

3011001.	Okidilollid State Oliveisity
Location:	Stillwater, Okla.
Nickname:	Cowgirls
Colors:	Orange & Black
Conference:	Big 12
Website:	OKState.com
Head Coach:	Jim Littell (Southwestern (KS), 1977, 10th Year)

THE SERIES

Baylor is 24-2 against Oklahoma State in Waco, 45-11 all-time, and 30-5 in the Kim Mulkey era. Oklahoma State last beat Baylor Dec. 30, 2015 to open conference play in Stillwater. Since then, the Lady Bears have rattled off 10-straight wins over the Cowgirls. Baylor last played OSU in Stillwater, Jan. 20, and took a 77-58 win. Moon Ursin led Baylor with 20 points and had eight rebounds while NaLyssa Smith had 18 points and 12 boards for the Lady Bears. In the losing effort, Natasha Mack had 21 points, six rebounds and three steals for the Cowgirls.

₽ı

LADY BEARS GAME NOTES 2020-21 RAYI NR



BAYLOR'S NATIONAL RANKINGS

IN DEFENSIVE FIELD GOAL PCT.

MARK

(.310)

(.318)

(.325)

(.313)

(.331)

(.347)

(.362)

(.328)

(.310)

(.323)

RANK

1st

1st

1st

1st

3rd

5th

19th

4th

2nd

1st

home games at the Ferrell Center including 15 NCAA Tournament contests.

• Baylor is 160-4 all-time vs. non-conference opponents at the Ferrell

• In games away from Waco that include true road contests, Big 12

the Top 25 away from the Ferrell Center since the 2010-11 season.

team, BU is 76-47 all time vs. ranked opponents at home.

tournament and NCAA Tournament contests, Baylor is 92-55 in the Kim

Mulkey era against ranked opponents while collecting a 60-16 record vs.

• Since the 2010 11 season, Baylor is 41-3 vs. Top 25 opponents at the

• Baylor is 318-97 (.764) vs. Big 12 opponents in the regular season all-

• Baylor has been ranked in the Associated Press Top 25 for 333 straight

• Baylor has been ranked in the USA Today/WBCA Top 25 for 314 straight

YEAR

2019-20

2018-19

2017-18

2016-17

2015-16

2014-15

2013-14

2012-13

2011-12

2010-11

• Baylor is 71-17 under Mulkey at the Ferrell Center when playing a Top 25

Center under head coach Kim Mulkey.

time and 291-60 (.827) in the Mulkey era.

Ferrell Center.

weeks.

weeks.

BAYLOR'S RECORD WHEN..

	Big 12		Mulkey Era
Home	5-1	9-1	335-23
Away	7.0	8-1	171-53
Neutral	0.0	0-0	115-27
Leading at half	10-0	15-0	556-28
Trailing at half	0.1	0-2	54-67
Tied at half	2.0	2-0	10-6
Overtime	0.0	0-0	4-7
November games	0.0	1-0	116-11
December games	2.0	6-1	117-6
January games	5-1	5-1	135-29
February games	5.0	5-0	140-27
March games	0-0	0-0	106-30
April games	0-0	0-0	7-1
Television games	12-1	17-2	326-66
Versus ranked	0-0	0-1	162-73
Versus top 10	0-0	0-0	51-37
Field Goals Shooting 20-29%	0-0	0-0	4-9
Shooting 30-39%	1-0	2.0	63-60
Shooting 40-49%	7.1	9-2	309-30
Shooting 50-59%	4.0	4.0	202-1
Shooting 60-69%	0-0	2.0	40-0
Higher than opponent	12-0	17.1	584-23
Lower than opponent	0-1	0.1	33-81
	0-1	0.1	55-01
Three-Point Field Goals			
Shooting 0-19%	1-0	3-0	84-33
Shooting 20-29%	3-0	4-1	126-28
Shooting 30-39%	3-1	4-1	147-20
Shooting 40-49%	3-0	3-0	122-11
Shooting 50-59%	1.0	2.0	103-7
Shooting 60-69%	1-0	1.0	28-2
Shooting 70-79%	0-0	0.0	8-0 3-0
Shooting 80-89%	0-0	0.0	3-0 0-0
Shooting 90-99%	0-0	0.0	0-0 3-0
Shooting 100%	0-0 9-1	0-0 13-2	412-31
Higher than opponent Lower than opponent	3-0	4.0	193-72
Same as opponent	0-0	0-0	9-0
Same as opponent	0-0	0-0	9-0
Free Throws	0.0	0.0	0.0
Shooting 30-39%	0.0	0-0	6-0
Shooting 40-49%	0-1	0-1	13-4
Shooting 50-59%	1-0	2.0	64-14
Shooting 60-69%	4-0 4-0	6-1	213-35
Shooting 70-79%	4·0 3·0	6-0	185-28 114-18
Shooting 80-89% Shooting 90-100%	0-0	4-0 0-0	24-4
Higher than opponent	0-0 8-0	0-0 9-0	366-44
Lower than opponent	o-u 4-1	9-0 8-2	245-57
Same as opponent	0-0	0-2	10-2
Came as opponent	0.0	0.0	10.2
Outrebounding opp.	12-0	17-1	539-44
Outrebounded by opp.	0-1	0-1	60-58
Rebounds equal	0-0	0-0	21-1
Games decided by			
1-5 points	0-1	1-2	52-36
6-10 points	1.0	1.0	70-30
11-15 points	2.0	2-0	86-22
16-24 points	4-0	4-0	131-12
25 + points	5-0	9-0	280-3

₿ī

MILESTONES, TEAM NOTES, RANKINGS

INDIVIDUAL NOTES

- DiJonai Carrington needs 1 3-point field goal to reach 100 for her career.
- Queen Egbo is nine points shy of 700 for her career.
- Egbo is 14 rebounds shy of 500 for her career.
- Jaden Owens is 1 point shy of 100 for her career.
- Jordyn Oliver is 7 assists shy of 100 for her career.
- DiDi Richards surpassed 500 career assists with her 3rd of 5 at Oklahoma Sunday.
- Richards has at least six assists in 10 of the last 12 games.
- Richards is 11 rebounds shy of 500 for her career.
- NaLyssa Smith has 17 straight games with double digit scoring.
- Smith surpassed 600 career rebounds with her 1st of 5 at OU Sunday.
- . Moon Ursin surpassed 600 career points with her 4th of 17 Sunday at OU.
- Ursin is 7 assists shy of 200 for her career.

TEAM NOTES

- Baylor has out-rebounded its opponents in 149 of the last 159 games.
- Baylor is 242-1 all-time when shooting 50 percent or better from the field
- and 40 0 when shooting 60 percent or higher.
- In 710 of 724 games under Mulkey, the Lady Bears have held their
- opponent at or below 50 percent field goal shooting with only eight of those efforts coming in the last 15 seasons.
- Prior to Jan 16's loss to Iowa State, Baylor's last blemish at home came Feb. 6, 2017 vs. Texas (85-79). The Ferrell Center streak reached 61 games, the 10th longest home win streak in NCAA history and the second best in school history (68).
- · Baylor's last non-conference loss at home came Jan. 13, 2014 vs. UConn (66-55). Since then, the Lady Bears have won 61-straight non-conference

2020-21 GAME-BY-GAME SPECIALTY STATISTICS

GAME (BU/OPP)	PAINT	OFF T/O	2ND CH.	FAST BR.	BENCH
Central Arkansas	50/16	18/14	16/8	31/5	28/23
at South Florida	44/12	19/12	21/8	10/5	17/24
at Arkansas	44/32	13/20	17/6	13/10	30/8
at West Virginia	28/22	17/10	21/8	5/2	26/4
Texas Tech	62/20	17/10	20/5	26/5	42/4
Southern	54/18	32/14	35/4	12/8	35/31
Northwestern St.	86/2	50/10	32/5	33/0	68/6
McNeese St.	84/4	56/6	22/6	48/0	61/9
TCU	24/18	13/11	16/10	9/4	18/11
lowa State	40/36	11/6	15/7	8/11	4/25
Oklahoma State	38/30	16/22	8/11	13/10	20/9
Oklahoma	46/16	13/16	15/5	4/9	20/0
TCU	46/24	24/10	11/11	15/7	30/17
at lowa State	42/16	19/17	21/5	7/0	30/16
Kansas	36/12	18/16	21/1	6/2	34/12
at Kansas State	24/26	12/13	6/8	8/0	21/8
at Texas Tech	56/24	17/14	21/10	23/9	25/20
Texas	32/24	13/14	9/9	14/0	19/12
at Oklahoma	42/26	22/19	12/7	20/7	21/9
TOTALS	877/378	400/254	339/134	305/94	549/248

RECORDS SET IN 2020-21

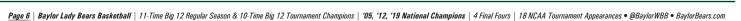
TEAM GAME		
Category	Mark (Opponent, Date)	Record
Assists	45 (vs. NWST, 12/18/20)	NCAA
	45 (vs. NWST, 12/18/20)	Big 12
	45 (vs. NWST, 12/18/20)	Baylor

INDIVIDUAL GAME

MISCELLANEO	US RECORDS	
Category	Mark (Opponent, Date)	Record
Pts. B2B Games	253 (NWST & McNeese St.)	Big 12
Pts. B2B Games	253 (NWST & McNeese St.)	Big 12
	Category Pts. B2B Games	Pts. B2B Games 253 (NWST & McNeese St.)

2020-21 BAYLOR WEEKLY NATIONAL RANKINGS

ASSO	CIATED PRESS		Week	Date	Rank (1PV)	USA 1	TODAY/COAC	CHES	Week Date	Rank (1PV)
Week	Date	Rank (1PV)	13	2/15		Week	Date	Rank (1PV)	13 2/23	7
Pre	11/9	4	14	2/22	7	Pre	11/18	4	14	
2	11/30	4	15			2	12/8	7	15	
3	12/7	7	16			3	12/15	7	16	
4	12/14	T7	17			4	12/22	6	17	
5	12/21	7	18			5	12/29	6	18	
6	12/28	7	19			6	1/5	6	19	
7	1/4	6	20			7	1/12	6	20	
8	1/11	6				8	1/19	9		
9	1/18	9				9	1/26	8		
10	1/25	9				10	2/2	8		
11	2/1	8				11	2/9	9		
12	2/8	7				12	2/16	8		





2019-20 BAYLOR INDIVIDUAL AWARDS

Player[Clock] Honor Date Kim Mulkay 2020 Naimith Memorial Bastchall Hall of Fame Class April 2 Lauren Cox WEGA All-American First Team April 2 Lauren Cox WEGA All-American Honorable Mention April 2 Lauren Cox John Wooden Award All-American First Team April 1 DID Richards Nasmith Difensive Player of the Year March 30 Lauren Cox USBWA All-American First Team March 13 Lauren Cox Gitzen Naismith Trophy Finalist March 12 Lauren Cox Gitzen Naismith Trophy Finalist March 16 Lauren Cox Citzen Naismith Trophy Finalist March 16 Lauren Cox Texas MPU Quare Campbell's Texas Basketball March 16 Lauren Cox Texas MPU Quare Campbell's Texas Basketball March 16 Lauren Cox Texas Strat Team Quare Campbell's Texas Basketball March 16 Lauren Cox Al-Freass Tirst Team Quare Campbell's Texas Basketball March 16 DiDi Richards Al-Freass Tirst Team Quare Campbell's Texas Basketball March 16 DiDi Richards Al-Freass Tirst Team Quare Campbell's Texas Basketball	2019-20 B	AYLOR INDIVIDUAL AWARDS	
Lauren Coz WECA All-American First Team April 2 Te's Copper WECA All-American Honorable Mention April 2 Lauren Cox John Wooden Award All-American First Team April 1 DiDi Richards WECA All-American First Team March 30 Lauren Cox USBWA All-American First Team March 30 Lauren Cox USBWA All-American First Team March 13 DiDi Richards WECA All-American First Team March 12 Lauren Cox Citizan Naismith Trophy Finalist March 12 To's Copper Honorable Mention AP All-American March 13 Nal ysas Smith Honorable Mention AP All-American March 14 Nal ysas Smith TX Sohy, of the Year (Dave Campbell's Texas Backetball) March 16 DiDi Richards All-Texas First Team (Dave Campbell's Texas Backetball) March 16 Lauren Cox All-Texas First Team (Dave Campbell's Texas Backetball) March 16 Lauren Cox All-Texas First Team (Waco Tribune-Heratd) March 16 Lauren Cox All-Texas First Team (Waco Tribune-Heratd) March 16 Lauren Cox All-Texas First Team (Waco Tribune-Heratd)			
NaLyssa Smith WBCA All-American Honorable Mention April 2 To's Copper John Wooden Award All-American First Team April 1 DID Richards Naismith Defensive Player of the Year April 1 DID Richards Naismith Defensive Player of the Year March 23 Te'a Cooper USBWA All-American Honorable Mention March 23 DID Richards Naismith Defensive Player of the Year Finalist March 23 DID Richards Naismith Defensive Player of the Year Finalist March 12 Lauren Cox AP All-American First Team March 16 March Signer Honorable Mention AP All-American March 16 Lauren Cox Texas MPU Quee Campbell'S Texas Baschaball March 16 Lauren Cox TX Soph, of the Year (Dave Campbell'S Texas Baschaball) March 16 Lauren Cox TX Soph, of the Year (Dave Campbell'S Texas Baschaball) March 16 Nalyssa Smith All Frass First Team (Dave Campbell'S Texas Baschaball) March 16 Nalyssa Smith All Frass Test Team (Dave Campbell'S Texas Baschaball) March 16 Nalyssa Smith All Frass Test Team (Dave Campbell'S Texas Baschaball) March 16 <t< td=""><td></td><td></td><td>• .</td></t<>			• .
Lauren Cox John Wooden Award Al-American First Team April 1 DiDi Richards WBCA Defensive Player of the Year April 1 DiDi Richards WBCA Defensive Player of the Year March 30 Lauren Cox USBWA Al-American Hinst Tabem March 12 Té a Coaper Coittean Naismith Defensive Player of the Year Finalist March 12 Lauren Cox AP Al-American First Team March 13 Té a Coaper Monorable Mention AP Al-American March 14 Najssa Smith Honorable Mention AP Al-American March 16 Lauren Cox Texas WP Qore Campbell's Texas Basketball March 16 DiDi Richards Tx Soph. of the Year Ubve Campbell's Texas Basketball March 16 DiDi Richards Al-Texas First Team (Dave Campbell's Texas Basketball) March 16 DiDi Richards Al-Texas First Team (Dave Campbell's Texas Basketball) March 16 DiDi Richards Al-Texas First Team (Waco Tribune-Heratal) March 16 DiDi Richards Al-Texas First Team (Waco Tribune-Heratal) March 11 Allsysa Smith All-Texas Tirst Team (Waco Tribune-Heratal) March 11 DiDi Richards			•
DDI Richards Naiemith Defensive Player of the Year April 1 DDI Richards WBCA Defensive Player of the Year March 23 DDI Richards USBWA All-American Honorable Mention March 23 DDI Richards March 14 March 123 Lauren Cox Citizen Naismith Trophy Finalist March 120 Lauren Cox A Pall-American March 19 Nalayssa Smith Honorable Mention AP All-American March 19 Nalyssa Smith Toxas Defensive PVU <i>Quee Campbell's Texas Baskettall</i> // March 16 DDI Richards X Senior of Hver (<i>Quee Campbell's Texas Baskettall</i> // March 16 Lauren Cox X Senior of Hver (<i>Quee Campbell's Texas Baskettall</i> // March 16 DDI Richards All-Texas First Team (<i>Quee Campbell's Texas Baskettall</i> // March 16 DDI Richards All-Texas First Team (<i>Quee Campbell's Texas Baskettall</i> // March 16 DDI Richards All-Texas First Team (<i>Quee Campbell's Texas Baskettall</i> // March 16 DDI Richards All-Texas First Team (<i>Quee Campbell's Texas Baskettall</i> // March 16 DDI Richards All-Texas First Team (<i>Quee Campbell's Texas Baskettall</i> // March 11 DDI Richards All-Texas First Team (<i>Quee Campbell's Texas Baskettall</i> // March 11			
DiDi Richards WBCA Defensive Player of the Year March 23 Lauren Cox USBWA All-American Honorable Mention March 23 DiDi Richards Naismith Defensive Player of the Year Finalist March 23 DiDi Richards Naismith Defensive Player of the Year Finalist March 20 Lauren Cox AP All-American First Team March 19 Nalyssa Smith Honorable Mention AP All-American March 19 Kayin Rice WBCA Thirty Under 20 Award March 18 Lauren Cox Taxas NWP (Dave Campbell's Texas Basketball/ March 16 Lauren Cox TX Soph. of the Year (Jave Campbell's Texas Basketball/ March 16 Lauren Cox All-Texas Tirt Team (Jave Campbell's Texas Basketball/ March 16 DiDi Richards All-Texas Thirt Team (Jave Campbel's Texas Basketball/ March 16 DiDi Richards All-Texas Thirt Team (Jave Campbel's Texas Basketball/ March 11 Nalysas Smith All-Texas Tirt Team (Jave Campbel's Texas Basketball/ March 11 DiDi Richards Bi 12 First Team (Waco Tribune-Herald) March 11 DiDi Richards Bi 12 First Team (Waco Tribune-Herald) March 11			•
Lauren CoxUSBWA All-American First TeamMarch 23Te'a CooperUSSWA All-American Honorable MentionMarch 23Lauren CoxCitzen Naismith Trophy FinalistMarch 23Lauren CoxCitzen Naismith Trophy FinalistMarch 23Lauren CoxCitzen Naismith Trophy FinalistMarch 19Te'a CooperHonorable Mention AP All-AmericanMarch 18Kaylin RiceWBCA Thirty Under 30 AwardMarch 18Lauren CoxTexas Delessive POY Ubare Campbell's Texas Basketball/ March 16DiDi RichardsTexas Delessive POY Ubare Campbell's Texas Basketball/ March 16Nalyssa SmithTX Senior of He Year (Uare Campbell's Texas Basketball/ March 16Nalyssa SmithAll-Texas First Team (Uare Campbell's Texas Basketball/ March 16DiDi RichardsAll-Texas First Team (Waco Tribune-Herald)March 11DiDi RichardsAll-Texas Tirst Team (Waco Tribune-Herald)March 11DiDi RichardsAll-Big 12 First Team (Waco Tribune-Herald)March 11DiDi RichardsAll-Big 12 First Team (Waco Tribune-Herald)March 11DiDi RichardsAll-Big 12 First Team (Waco Tribune-Herald)March 11DiDi RichardsBig 12 Cach of the Year (Waco Tribune-Herald)March 11DiDi RichardsBig 12 Cach of the Year (Waco Tribune-Herald)March 11DiDi RichardsBig 12 Cach of the YearMarch 11DiDi RichardsBig 12 Cach of the Year (Waco Tribune-Herald)March 11DiDi RichardsBig 12 Cach of the Year (Waco Tribune-Herald)March 11DiDi RichardsBig 12 Cach o			
DiDi Richards Naismith Defensive Player of the Yaer Finalist March 23 Lauren Cox AP All-American First Team March 19 Te'a Cooper Honorable Mention AP All-American March 19 Mayssa Smith Texas NPV Guve Camphell's Texas Basketball/ March 16 DiDi Richards Texas NPV Guve Camphell's Texas Basketball/ March 16 DiDi Richards Texas NPV Guve Camphell's Texas Basketball/ March 16 DiDi Richards Texas NPV Guve Camphell's Texas Basketball/ March 16 DiDi Richards All-Texas First Team (Guve Camphell's Texas Basketball/ March 16 DiDi Richards All-Texas Trist Team (Guve Camphell's Texas Basketball/ March 16 DiDi Richards All-Texas Trist Team (Guve Camphell's Texas Basketball/ March 16 DiDi Richards All-Texas Trist Team (Waco Tribune-Herald) March 11 Nalyssa Smith All-Big 12 First Team (Waco Tribune-Herald) March 11 DiDi Richards All-Big 12 First Team (Waco Tribune-Herald) March 11 DiDi Richards Big 12 Defensive Player of the Year (Waco Tribune-Herald) March 11 DiDi Richards Big 12 Coach of the Year (Waco Tribune-Herald) March 11 DiDi Richards Big 12 Coach of the Year (Waco Tri	Lauren Cox	USBWA All-American First Team	
Lauren CoxCitizen Naismith Trophy FinalistMarch 19Lauren CoxAP All-American First TeamMarch 19Nal ysas SmithHonorable Mention AP All-AmericanMarch 19Nal ysas SmithHonorable Mention AP All-AmericanMarch 10DiD RichardsTexas Defensive POY (<i>Dave Campbell's Texas Basketball</i>)March 16DiD RichardsTix Soph. of the Year (<i>Dave Campbell's Texas Basketball</i>)March 16DiD RichardsTix Soph. of the Year (<i>Dave Campbell's Texas Basketball</i>)March 16DiD RichardsAll Texas First Team (<i>Dave Campbell's Texas Basketball</i>)March 16DiD RichardsAll Texas First Team (<i>Dave Campbell's Texas Basketball</i>)March 16DiD RichardsAll Texas First Team (<i>Waco Tribune-Herald</i>)March 11DiD RichardsAll-Texas First Team (Waco Tribune-Herald)March 11Juicy LandrumAll-Big 12 First Team (Waco Tribune-Herald)March 11DiD RichardsBig 12 Conch of the Year (Waco Tribune-Herald)March 11DiD RichardsBig 12 Conch of the Year (Waco Tribune-Herald)March 11DiD RichardsBig 12 Conch of the Year (Waco Tribune-Herald)March 11Bill BrockAssigut Advasiant Acadhes Hall of FameMarch 10Kim MukeyBig 12 Conch of the YearMarch 9Lauren CoxAll-Big 12 First TeamMarch 10Kim MukeyBig 12 Conch of the YearMarch 9Lauren CoxAll-Big 12 First TeamMarch 9DiD RichardsBig 12 Conserve of the YearMarch 9Lauren CoxAll-Big 12 First T			
Lauren Cox Taria Alamarican First TeamMarch 19Taria Cooper Honorable Mention AP All-American Honorable Mention AP All-American March 19March 10Kaylin Rice Lauren Cox Tarsas MPL Quee Campbell's Texas Basketball/ March 16March 16DiDi Richards Lauren Cox TX Soph. of the Year (Dave Campbell's Texas Basketball/ March 16March 18DiDi Richards DiDi RichardsTaxas Defensive POY (Dave Campbell's Texas Basketball/ March 16DiDi Richards DiDi RichardsAll Texas First Team (Dave Campbell's Texas Basketball/ March 16DiDi Richards DiDi RichardsAll Texas Thir Team (Dave Campbell's Texas Basketball/ March 16DiDi Richards Di RichardsAll Texas Thir Team (Dave Campbell's Texas Basketball/ March 11DiDi Richards Di RichardsAll Texas Thir Team (Waco Tribune-Herald) March 11DiDi RichardsAll Big 12 First Team (Waco Tribune-Herald) March 11DiDi RichardsBig 12 Cach of the Year (Waco Tribune-Herald) March 11DiDi RichardsBig 12 Cach of the Year (Waco Tribune-Herald) March 11DiDi RichardsBig 12 Cach of the Year (Waco Tribune-Herald) March 11DiB RichardsBig 12 Cach of the Year (Waco Tribune-Herald) March 11DiB RichardsBig 12 Cach of the Year (Marc 16Big 12 Cach of the Year (Marc 16March 11DiB RichardsBig 12 Cach of the YearMarch 9Big 12 Cach of the Year (Marc 17)Lauren CoxALB Up Assistant Award Semifinalist March 9March 9Big 12 Cach of the Year (Marc 16)Lauren CoxBig 12 Player of the Year			
NaLyssa Šmith Honorable Mention AP All-American March 19 Kaylin Rice WBCA Thirty Under 30 Award March 10 DiDi Richards Texas SWP (<i>Jave Campbell's Texas Basketball</i>) March 16 Durin Richards Texas SWP (<i>Jave Campbell's Texas Basketball</i>) March 16 Lauren Cox TX Seph. of the Year (<i>Jave Campbell's Texas Basketball</i>) March 16 Lauren Cox All Texas Tris Team (<i>Jave Campbell's Texas Basketball</i>) March 16 DiDi Richards All Texas Thir Team (<i>Jave Campbell's Texas Basketball</i>) March 11 DiDi Richards All Texas Thir Team (<i>Jave Campbell's Texas Basketball</i>) March 11 Juicy Landmu All Big 12 First Team (Waco Tribune-Herald) March 11 Nalessa Smith All Big 12 First Team (Waco Tribune-Herald) March 11 DiDi Richards All Big 12 Cirst Team (Waco Tribune-Herald) March 11 DiDi Richards Big 12 Defensive Player of the Year (Waco Tribune-Herald) March 11 DiDi Richards Big 12 Save (Jave Campbell's Texas Basketball) March 11 DiDi Richards Big 12 Save (Thum Herald) March 11 DiDi Richards Big 12 Coele or Thue Herald) March			
Kayin Rice WBCA Thirty Under 30 Award March 18 Lauren Cox Texas MVP (<i>Jave Campbell's Texas Basketball</i>) March 16 Nalysas Smith TX Senior of the Year (<i>Jave Campbell's Texas Basketball</i>) March 16 Lauren Cox All-Texas First Team (<i>Jave Campbell's Texas Basketball</i>) March 16 Lauren Cox All-Texas First Team (<i>Jave Campbell's Texas Basketball</i>) March 16 DiDi Richards All-Texas First Team (<i>Jave Campbell's Texas Basketball</i>) March 16 DiDi Richards All-Texas Thirt Team (<i>Jave Campbell's Texas Basketball</i>) March 11 DiDi Richards All-Texas Thirt Team (<i>Jave Campbell's Texas Basketball</i>) March 11 DiDi Richards All-Big 12 First Team (Waco Tribune-Herald) March 11 Juicy Landrum All-Big 12 First Team (Waco Tribune-Herald) March 11 DiDi Richards Big 12 Defensive Player of the Year (Waco Tribune-Herald) March 11 DiDi Richards Big 12 Defensive Player of the Year (Waco Tribune-Herald) March 11 Kim Mulkey Big 12 Coach of the Year (Waco Tribune-Herald) March 11 Min Mulkey Big 12 Coach of the Year (Waco Tribune-Herald) March 11 Kim Mulkey Big 12 Coach of the Year (Waco Tribune-Herald) March 11 Kim Mulkey Big 12 Coach of the Year March 9 Lauren Cox AdJ J			
Lauren CoxTexas Borlensive POY (<i>Dave Campbell's Texas Baskettall</i>)March 16DiDi RichardsTX Soph. of the Year (<i>Dave Campbell's Texas Baskettall</i>)March 16Lauren CoxTX Soph. of the Year (<i>Dave Campbell's Texas Baskettall</i>)March 16Nalysea SmithAll-Texas First Team (<i>Dave Campbell's Texas Baskettall</i>)March 16DiDi RichardsAll-Texas Trist Team (<i>Dave Campbell's Texas Baskettall</i>)March 16DiDi RichardsAll-Texas Trist Team (<i>Dave Campbell's Texas Baskettall</i>)March 16Lauren CoxAll-Big 12 First Team (Waco Tribune-Herald)March 11Juicy LandrumAll-Big 12 First Team (Waco Tribune-Herald)March 11Juicy LandrumAll-Big 12 First Team (Waco Tribune-Herald)March 11DiDi RichardsBig 12 Defensive Player of the Year (Waco Tribune-Herald)March 11DiDi RichardsBig 12 Defensive Player of the Year (Waco Tribune-Herald)March 11DiDi RichardsBig 12 Coach of the Year (Waco Tribune-Herald)March 11Bill Brock'A Step U'A Sasistant Coaches Hall of FameMarch 11Kim MukeyBig 12 Coach of the YearMarch 9Big 12 Coach of the YearMarch 9Big 12 Defensive Player of the YearLauren CoxALB U Player of the YearMarch 9Lauren CoxALB Big 12 First Team (manimous)March 9Lauren CoxALB Big 12 First Team (manimous)March 9Lauren CoxALB Big 12 First Team (manimous)March 9Lauren CoxBig 12 All-Defensive Team (unanimous)March 9Lauren CoxBig 12 Fi			
DiDi Richards Texas Defensive PDV [Dave Campbell's Texas Basketball] March 16 Lauren Cox All-Texas First Team (Dave Campbell's Texas Basketball] March 16 DiDi Richards All-Texas First Team (Dave Campbell's Texas Basketball] March 16 DiDi Richards All-Texas Tirst Team (Dave Campbell's Texas Basketball] March 16 DiDi Richards All-Texas Tirst Team (Dave Campbell's Texas Basketball] March 16 DiDi Richards All-Texas Tirst Team (Wacc Tribune-Herald) March 11 Juicy Landrum All-Big 12 First Team (Wacc Tribune-Herald) March 11 DiDi Richards All-Big 12 First Team (Wacc Tribune-Herald) March 11 DiDi Richards All-Big 12 First Team (Wacc Tribune-Herald) March 11 DiDi Richards All-Big 12 Cosch of the Year (Wacc Tribune-Herald) March 11 Tix Sup Up' Assistant Coaches Hall of Fame March 10 Tirs Step Up' Assistant Coaches Hall of Fame March 10 Tar Sooper WBCA Nancy Lieberman Award Final Five March 11 March 11 Big 12 Defensive Player of the Year March 12 March 12 March 12 March 12 March 13 March 14			
Lauren Cox All-Texas First Team (<i>Dave Campbell's Texas Basketball</i>) March 16 Natysas Sinth All-Texas First Team (<i>Dave Campbell's Texas Basketball</i>) March 16 DiD Richards All-Texas First Team (<i>Dave Campbell's Texas Basketball</i>) March 16 Lauren Cox All-Big 12 First Team (<i>Dave Campbell's Texas Basketball</i>) March 16 Lauren Cox All-Big 12 First Team (Waco Tribune-Herald) March 11 DiD Richards All-Texas Third Team (Waco Tribune-Herald) March 11 DiD Richards All-Big 12 First Team (Waco Tribune-Herald) March 11 DiD Richards All-Big 12 First Team (Waco Tribune-Herald) March 11 DiD Richards All-Big 12 First Team (Waco Tribune-Herald) March 11 DiD Richards All-Big 12 Defensive Player of the Year (Waco Tribune-Herald) March 11 DiD Richards All-Big 12 Cohen of the Year (Waco Tribune-Herald) March 11 Big 12 Coach of the Year (Waco Tribune-Herald) March 11 Big 12 Coach of the Year (Waco Tribune-Herald) March 10 Te'a Cooper WBCA Nancy Lieberman Award Final Five Lauren Cox All-Big 12 Coach of the Year (Waco Tribune-Herald) March 10 DiD Richards Big 12 Defensive Player of the Year March 9 Big 12 Souch of the Year March 9 Big 12 Coach of the Year (March 9 Big 12 Coach of the Year March 9 Big 12 Souch of the Year March 9 All-ysas Smith All-Big 12 First Team (manimous) March 9 All-ysas Smith All-Big 12 First Team (manimous) March 9 DiD Richards All-Big 12 First Team (manimous) March 9 DiD Richards All-Big 12 First Team March 9 DiD Richards All-Big 12 First Team March 9 DiD Richards All-Big 12 Souch feany March 9 DiD Richards All-Big 12 I-Defensive Team (manimous) March 9 DiD Richards All-Big 12 I-Defensive Team (manimous) March 9 DiD Richards All-Big 12 I-Defensive Team (manimous) March 9 DiD Richards All-Big 12 I-Rist Team March 9 DiD Richards All-Big 12 First Team March 9 DiD Richards All-Big 12 Pirst Team March 9 DiD Richards All-Big 12 Second Team March 9 DiD Richards All-Big 12 Co-Player of the Week March 2 Lauren Cox Mooden Award Mitonal Ballot Kim Mulkey Naismith Defensive PDY Semifinalist Feb. 25 Lauren Cox Maismith Def	DiDi Richards	Texas Defensive POY (Dave Campbell's Texas Basketball)	
Lauren CoxAll-Texas First Team (<i>Dave Campbell's Texas Basketball</i>)March 16Nal, ysas SmithAll-Texas Tirist Team (<i>Dave Campbell's Texas Basketball</i>)March 16DiDi RichardsAll-Texas Dir Team (<i>Dave Campbell's Texas Basketball</i>)March 16DiDi RichardsAll-Big 12 First Team (Waco Tribune-Herald)March 11Juicy LandrumAll-Big 12 First Team (Waco Tribune-Herald)March 11DiDi RichardsAll-Big 12 First Team (Waco Tribune-Herald)March 11DiDi RichardsBig 12 Defensive Player of the Year (Waco Tribune-Herald)March 11DiDi RichardsBig 12 Coach of the Year (Waco Tribune-Herald)March 11Bil Brock'A Step Up' Assistant Coaches Hall of FameMarch 10Fie CooperWBCA Nancy Lieberman Avard Final FiveMarch 9Lauren CoxAU James E. Sullivan Award SemifinalistMarch 9Lauren CoxBig 12 Coach of the YearMarch 9Lauren CoxBig 12 Defensive Player of the YearMarch 9DiDi RichardsBig 12 Coach of the YearMarch 9DiDi RichardsBig 12 Sixth Person of the YearMarch 9DiDi RichardsBig 12 First Team (unanimous)March 9Natysas SmithAll-Big 12 First Team (unanimous)March 9Juicy LandrumAll-Big 12 First Team (unanimous)March 9Juicy LandrumAll-Big 12 First TeamMarch 9DiDi RichardsBig 12 All-Defensive Team (unanimous)March 9Juicy LandrumAll-Big 12 First TeamMarch 9Juicy LandrumAll-Big 12 First TeamMa			
Nalyssa Smith All-Texas First Team (Dave Campbell's Texas Basketball) March 16 DiDi Richards All-Texas Third Team (Dave Campbell's Texas Basketball) March 16 Lauren Cox All-Big 12 First Team (Waco Tribune-Herald) March 11 Juicy Landrum All-Big 12 First Team (Waco Tribune-Herald) March 11 DiDi Richards All-Big 12 First Team (Waco Tribune-Herald) March 11 DiDi Richards All-Big 12 First Team (Waco Tribune-Herald) March 11 DiDi Richards Big 12 Defensive Player of the Year (Waco Tribune-Herald) March 11 DiDi Richards Big 12 Coach of the Year (Waco Tribune-Herald) March 11 Kim Mulkey Big 12 Coach of the Year (Waco Tribune-Herald) March 11 Bil Brock 'A Step Up' Assistant Coaches Hall of Fame March 10 Lauren Cox Big 12 Player of the Year March 9 Lauren Cox Big 12 Defensive Player of the Year March 9 Lauren Cox All-Big 12 First Team (March 11 Strib Wama Chen 9 Fie Cooper Big 12 Co-Newcomer of the Year March 9 Lauren Cox Big 12 Co-Newcomer of the Year March 9 Lauren Cox All-Big 12 First Team (March 10 March 9 DiDi R			
DiDi RichardsAll-Texas Def. Team (<i>Jave Campbell's Texas Basketball</i>)March 16Lauren CoxAll-Big 12 First Team (Waco Tribune-Herald)March 11Juicy LandrumAll-Big 12 First Team (Waco Tribune-Herald)March 11DiDi RichardsAll-Big 12 First Team (Waco Tribune-Herald)March 11DiDi RichardsBig 12 Defensive Player of the Year (Waco Tribune-Herald)March 11DiDi RichardsBig 12 Coach of the Year (Waco Tribune-Herald)March 11Bil Brock'A Step Up' Assistant Coaches Hall of FameMarch 11Bil Brock'A Step Up' Assistant Coaches Hall of FameMarch 11Bil Brock'Big 12 Defensive Player of the YearMarch 9Lauren CoxAAU James E. Sullivan Award SemifinalistMarch 9DiDi RichardsBig 12 Player of the YearMarch 9DiDi RichardsBig 12 Defensive Player of the YearMarch 9DiDi RichardsBig 12 Eo-Newcomer of the YearMarch 9DiDi RichardsBig 12 Second TeamMarch 9Juicy LandrumAll-Big 12 First Team (unanimous)March 9Juicy LandrumAll-Big 12 First TeamMarch 9Juicy LandrumAll-Big 12 First Team (unanimous)March 9Juicy LandrumAll-Big 12 First Team (unanimous)March 9Juicy LandrumAll-Big 12 First TeamMarch 9Juicy LandrumAll-Big 12 First Team			
Lauren CoxAll-Big 12 First Team (Waco Tribune-Herald)March 11Natysa SmithAll-Big 12 First Team (Waco Tribune-Herald)March 11DiDi RichardsAll-Big 12 First Team (Waco Tribune-Herald)March 11DiDi RichardsAll-Big 12 First Team (Waco Tribune-Herald)March 11DiDi RichardsAll-Big 12 Enst Team (Waco Tribune-Herald)March 11DiDi RichardsBig 12 Defensive Player of the Year (Waco Tribune-Herald)March 11Te'a CooperNewcomer of the Year (Waco Tribune-Herald)March 11Te'a CooperWex Coach of the Year (Waco Tribune-Herald)March 11Te'a CooperWBCA Nancy Lieberman Award Final FiveMarch 10Te'a CooperWBCA Nancy Lieberman Award SemifinalistMarch 9Lauren CoxBig 12 Coach of the YearMarch 9DiDi RichardsBig 12 Defensive Player of the YearMarch 9DiDi RichardsBig 12 Coach of the YearMarch 9Jauren CoxAll-Big 12 First Team (unanimous)March 9Jauren CoxAll-Big 12 First TeamMarch 9Juicy LandrumAll-Big 12 First TeamMarch 9Juicy LandrumAll-Big 12 First Team (unanimous)March 9Juicy LandrumAll-Big 12 All-Defensive Team (unanimous)March 9Juicy LandrumBig 12 All-Defensive Team (unanimous)March 9Lauren CoxCoSIDA Academic All-American Second TeamMarch 9Lauren CoxNaismith Tophy SemifinalistMarch 4Lauren CoxNaismith Tophy SemifinalistFeb. 25Lauren CoxNaism			
NaLyssa SmithAll-Big12 First Team (Waco Tribune-Herald)March 11Juicy LandrumAll-Big 12 First Team (Waco Tribune-Herald)March 11DiDi RichardsBig 12 Defensive Player of the Year (Waco Tribune-Herald)March 11DiDi RichardsBig 12 Defensive Player of the Year (Waco Tribune-Herald)March 11Kim MulkeyBig 12 Coach of the Year (Waco Tribune-Herald)March 11Bill BrockA Step Up' Assistant Coaches Hall of FameMarch 10Te'a CooperWBCA Nancy Lieberman Award Final FiveMarch 10Kim MulkeyBig 12 Coach of the Year (Waco Tribune-Herald)March 10Fe'a CooperBig 12 Player of the YearMarch 9Lauren CoxAU James E. Sullivan Award SemifinalistMarch 9DiDi RichardsBig 12 Defensive Player of the YearMarch 9DiDi RichardsBig 12 Diff Stratem (unanimous)March 9Nalysas SmithAll-Big 12 First TeamMarch 9DiDi RichardsBig 12 First Team (unanimous)March 9DiDi RichardsBig 12 All-Defensive Team (unanimous)March 9DiDi RichardsBig 12 All-Defensive Team (unanimous)March 9DiDi RichardsBig 12 All-Defensive Team (unanimous)March 9DiDi RichardsBig 12 Corlayer of the Year SemifinalistMarch 9DiDi RichardsBig 12 All-Defensive Team (unanimous)March 9DiDi RichardsBig 12 All-Defensive Team (unanimous)March 9Lauren CoxKooth of the Year SemifinalistMarch 10Lauren CoxNasimith Trophy Semifinalist <td></td> <td></td> <td></td>			
Juicy LandrumAll-Big 12 First Team (Waco Tribune-Herald)March 11DiDi RichardsAll-Big 12 First Team (Waco Tribune-Herald)March 11DiDi RichardsBig 12 Defensive Player of the Year (Waco Tribune-Herald)March 11Te'a CooperNewcomer of the Year (Waco Tribune-Herald)March 11Bin TockA Step Up' Assistant Coaches Hall of FameMarch 10Te'a CooperWBCA Nancy Liberman Award SmifinalistMarch 10Te'a CooperWBCA Nancy Liberman Award SmifinalistMarch 9Lauren CoxAAU James E. Sullivan Award SmifinalistMarch 9Lauren CoxBig 12 Defensive Player of the YearMarch 9DiDi RichardsBig 12 Defensive Player of the YearMarch 9Oueen EgboBig 12 Defensive Player of the YearMarch 9Queen EgboBig 12 First TeamMarch 9Juicy LandrumAll-Big 12 First Team (unanimous)March 9Juicy LandrumAll-Big 12 First Team (unanimous)March 9Juicy LandrumAll-Big 12 All-Defensive Team (unanimous)March 9Juicy LandrumAll-Big 12 All-Defensive Team (unanimous)March 9Lauren CoxCoSIDA Academic All-American Second TeamMarch 9Lauren CoxBig 12 All-Defensive Team (unanimous)March 9Lauren CoxBig 12 Collayer of the WeakMarch 14Lauren CoxCoSIDA Academic All-March 13March 9Lauren CoxBig 12 Collayer Of WeakMarch 9Lauren CoxNosient Heyer TeamMarch 9Lauren CoxNosient Heyer TeamMarc		3	
Queen EgboSixth Wornan of the Year (Waco Tribune-Herald)March 11DIDi RichardsBig 12 Defensive Player of the Year (Waco Tribune-Herald)March 11Kim MulkeyBig 12 Coach of the Year (Waco Tribune-Herald)March 11Bill BrockA Step Up' Assistant Coaches Hall of FameMarch 10Tér a CooperWBCA Nancy Liaberman Award Final FiveMarch 9Lauren CoxAAU James E. Sullivan Award SemifinalistMarch 9Lauren CoxBig 12 Payer of the YearMarch 9DiDi RichardsBig 12 Defensive Player of the YearMarch 9DiDi RichardsBig 12 Defensive Player of the YearMarch 9Lauren CoxAll-Big 12 First Team (unanimous)March 9Lauren CoxAll-Big 12 First TeamMarch 9Lauren CoxAll-Big 12 First TeamMarch 9Lauren CoxAll-Big 12 First TeamMarch 9Juicy LandrumAll-Big 12 Honorable MentionMarch 9Juicy LandrumAll-Big 12 Honorable MentionMarch 9Lauren CoxBig 12 All-Defensive Team (unanimous)March 9Lauren CoxBig 12 All-Defensive Team (unanimous)March 9Lauren CoxBig 12 All-Defensive PorsemifinalistMarch 10Lauren CoxBig 12 All-Defensive PorsemifinalistMarch 9Lauren CoxBig 12 Call Parent Parent ParentMarch 9Lauren CoxBig 12 Parent ParentMarch 9Lauren CoxBig 12 Parent ParentMarch 9Lauren CoxSig 12 All-Defensive Parent ParentMarch 9Lauren CoxNaism			
DiDi RichardsBig 12 Defensive Player of the Year (Waco Tribune-Herald) March 11Te'a CooperNewcomer of the Year (Waco Tribune-Herald) March 11Bill Brock'A Step Up' Assistant Coaches Hall of FameMarch 11Bill Brock'A Step Up' Assistant Coaches Hall of FameMarch 10Te'a CooperWBCA Nancy Lieberman Award Final FiveMarch 9Lauren CoxBig 12 Coach of the YearMarch 9DiDi RichardsBig 12 Defensive Player of the YearMarch 9DiDi RichardsBig 12 Defensive Player of the YearMarch 9Te'a CooperBig 12 Defensive Player of the YearMarch 9Lauren CoxAll Big 12 First TeamMarch 9Lauren CoxAll Big 12 First TeamMarch 9Juicy LandrumAll-Big 12 First TeamMarch 9DiDi RichardsBig 12 Defensive Player Munimous)March 9Juicy LandrumAll-Big 12 All-Defensive Team (unanimous)March 9Juicy LandrumAll-Big 12 All-Defensive Team (unanimous)March 9Lauren CoxBig 12 All-Defensive Team (unanimous)March 4Lauren CoxBig 12 Conlayer of the Year SemifinalistMarch 4Lauren CoxBig 12 Conlayer of the Year SemifinalistMarch 4Lauren CoxNaismith Defensive POY SemifinalistMarch 4Lauren CoxNaismith Defensive POY SemifinalistFeb. 25Lauren CoxNaismith Defensive POY SemifinalistFeb. 25Lauren CoxNaismith Defensive POY SemifinalistFeb. 25Lauren CoxNaismith Defensive POY Semifinalist<		5	
Te'a Cooper Vewcomer of the Year (Waco Tribune-Herald)March 11Kim MulkeyBig 12 Coach of the Year (Waco Tribune-Herald)March 11Bill BrockA Step U/P Assistant Coaches Hall of FameMarch 11Te'a CooperWBCA Nancy Lieberman Award Final FiveMarch 9Lauren CoxAAU James E. Sullivan Award SemifinalistMarch 9Kim MulkeyBig 12 Player of the YearMarch 9DiDi RichardsBig 12 Defensive Player of the YearMarch 9Dueen EgboBig 12 Sixth Person of the YearMarch 9Lauren CoxAl-Big 12 First Team (unanimous)March 9NaLysas SmithAl-Big 12 First TeamMarch 9DiDi RichardsBig 12 Sixth Person of the YearMarch 9Juicy LandrumAl-Big 12 First TeamMarch 9Juicy LandrumAl-Big 12 Honorable MentionMarch 9Juicy LandrumAl-Big 12 Honorable MentionMarch 9Lauren CoxBig 12 Al-Defensive Team (unanimous)March 9Lauren CoxCoSIDA Academic Al-American Second TeamMarch 14Lauren CoxBig 12 Co-Iyaer of the WeekMarch 20DiDi RichardsBig 12 Co-Iyaer of the WeekMarch 22DiDi RichardsBig 12 Co-Iyaer of the WeekMarch 22Lauren CoxBig 12 Co-Iyaer of the WeekMarch 22Lauren CoxBig 12 Co-Iyaer of the WeekMarch 22Lauren CoxNaismith Defensive POY SemifinalistFeb. 25Lauren CoxNaismith Defensive POY SemifinalistFeb. 25Lauren CoxNaismith Defensive POY Semi			
Kim MulkeyBig 12 Coach of the Year (Waco Tribune-Herald)March 11Bill Brock'A Step Up' Assistant Coaches Hall of FameMarch 10I auren CoxAAU James E. Sullivan Award SemifinalistMarch 9Lauren CoxAAU James E. Sullivan Award SemifinalistMarch 9DiDi RichardsBig 12 Defensive Player of the YearMarch 9Dueen EgboBig 12 Defensive Player of the YearMarch 9Queen EgboBig 12 Player of the YearMarch 9Queen EgboBig 12 First Team (unanimous)March 9Natyssa SmithAll-Big 12 First TeamMarch 9Juicy LandrumAll-Big 12 First TeamMarch 9DiDi RichardsBig 12 All-Defensive Team (unanimous)March 9Juicy LandrumAll-Big 12 Hoorable MentionMarch 9Juicy LandrumAll-Big 12 Hoorable MentionMarch 9Juicy LandrumBig 12 All-Defensive Team (unanimous)March 9Lauren CoxCoSIDA Academic All-American Second TeamMarch 4Lauren CoxCoSIDA Academic All-American Second TeamMarch 4Lauren CoxCitizen Naismith Trophy SemifinalistMarch 4Lauren CoxNaismith Defensive POY SemifinalistMarch 25Lauren CoxNaismith Defensive POY SemifinalistFeb. 25 <t< td=""><td></td><td>.</td><td>-</td></t<>		.	-
Te'a CooperWBCA Nancy Lieberman Award Final FiveMarch 9Lauren CoxAd U James E. Sullivan Award SemifinalistMarch 9Kim MulkeyBig 12 Clach of the YearMarch 9DiDi RichardsBig 12 Defensive Player of the YearMarch 9Te'a CooperBig 12 Co-Newcomer of the YearMarch 9Cueen EgboBig 12 Sixth Person of the YearMarch 9Lauren CoxAll-Big 12 First TeamMarch 9Lauren CoxAll-Big 12 First TeamMarch 9Te'a CooperAll-Big 12 First TeamMarch 9Te'a CooperAll-Big 12 First TeamMarch 9Juicy LandrumAll-Big 12 Second TeamMarch 9DiDi RichardsBig 12 All-Defensive Team (unanimous)March 9Juicy LandrumBig 12 All-Defensive Team (unanimous)March 9Lauren CoxCoSIDA Academic All-American Second TeamMarch 4Lauren CoxCoSIDA Academic All-American Second TeamMarch 4Lauren CoxCositzen Naismith Trophy SemifinalistMarch 4Lauren CoxCitzen Naismith Trophy SemifinalistMarch 4Lauren CoxUSBWA Pat Summitt Award for CourageFeb. 25Lauren CoxNaismith Defensive POY SemifinalistFeb. 25Lauren CoxNaismith Trophy Midseason Team<			
Lauren CoxAAU James E. Sullivan Award SemifinalistMarch 9Kim MulkeyBig 12 Coach of the YearMarch 9DiDi RichardsBig 12 Defensive Player of the YearMarch 9Dueen EgboBig 12 Defensive Player of the YearMarch 9Queen EgboBig 12 Sixth Person of the YearMarch 9Natyssa SmithAll-Big 12 First TeamMarch 9Natyssa SmithAll-Big 12 First TeamMarch 9Juicy LandrumAll-Big 12 First TeamMarch 9Juicy LandrumAll-Big 12 Second TeamMarch 9Juicy LandrumAll-Big 12 All-Defensive Team (unanimous)March 9Juicy LandrumBig 12 All-Defensive Team (unanimous)March 9Lauren CoxBig 12 All-Defensive Team (unanimous)March 9Lauren CoxGold Academic All-American Second TeamMarch 7Kim MulkeyNaismith Tophy SemifinalistMarch 3Lauren CoxBig 12 Co-Player of the WeekMarch 2DiDi RichardsBig 12 Co-Player of the WeekMarch 2DiDi RichardsNaismith Defensive POY SemifinalistFeb. 25Lauren CoxBig 12 co-Player of the WeekMarch 2DiDi RichardsNaismith Defensive POY SemifinalistFeb. 25Lauren CoxUSBWA Pat Summitt Award for CourageFeb. 25Lauren CoxUSBWA Pat Summitt Award for CourageFeb. 25Caitlin BickleAcademic All-Big 12 First TeamFeb. 25DiDi RichardsAcademic All-Big 12 First TeamFeb. 25Diuen EgboAcademic All-Big 12 First TeamFe			
Kim MulkeyBig 12 Coach of the YearMarch 9Lauren CoxBig 12 Delayer of the YearMarch 9DiDi RichardsBig 12 Co-Newcomer of the YearMarch 9Queen EgboBig 12 Sixth Person of the YearMarch 9Lauren CoxAll-Big 12 First Team (unanimous)March 9Jauren CoxAll-Big 12 First Team (unanimous)March 9Juicy LandrumAll-Big 12 First Team (unanimous)March 9Juicy LandrumAll-Big 12 Second TeamMarch 9Juicy LandrumAll-Big 12 Honorable MentionMarch 9Juicy LandrumAll-Big 12 All-Defensive Team (unanimous)March 9Lauren CoxBig 12 All-Defensive Team (unanimous)March 9Lauren CoxOxold Academic All-American Second TeamMarch 7Kim MulkeyNaismith Coach of the Year SemifinalistMarch 7Kim MulkeyNaismith Defensive POY SemifinalistFeb. 25Lauren CoxBig 12 co-Player of the WeekMarch 2DiDi RichardsNaismith Defensive POY SemifinalistFeb. 25Lauren CoxNaismith Defensive POY SemifinalistFeb. 25Lauren CoxNaismith Defensive POY SemifinalistFeb. 25Lauren CoxNaismith Defensive POY SemifinalistFeb. 25Lauren CoxAcademic All-Big 12 First TeamFeb. 25Lauren CoxAcademic All-Big 12 Second TeamFeb. 25Lauren CoxAcademic All-Big 12 Second TeamFeb. 25Lauren CoxCoSIDA Academic All-DistrictFeb. 20Tei CooperWade Trophy Midseason Team	•		
Lauren CoxBig 12 Player of the YearMarch 9DiDi RichardsBig 12 Defensive Player of the YearMarch 9Te'a CooperBig 12 Sixth Person of the YearMarch 9Lauren CoxAll-Big 12 First Team (unanimous)March 9Nal ysas SmithAll-Big 12 First Team (unanimous)March 9Te'a CooperAll-Big 12 First Team (unanimous)March 9Juicy LandrumAll-Big 12 First Team (unanimous)March 9Juicy LandrumAll-Big 12 Honorable MentionMarch 9DiDi RichardsBig 12 All-Defensive Team (unanimous)March 9Lauren CoxCoSIDA Academic All-American Second TeamMarch 9Lauren CoxWooden Award National BallotMarch 7Kim MulkeyNaismith Defensive Pear SemifinalistMarch 3Lauren CoxBig 12 Co-Player of the WeekMarch 2DiDi RichardsBig 12 co-Player of the WeekMarch 2DiDi RichardsNaismith Defensive POY SemifinalistFeb. 25Lauren CoxNaismith Defensive POY SemifinalistFeb. 25Lauren CoxNaismith Defensive POY SemifinalistFeb. 25DiDi RichardsAcademic All-Big 12 First TeamFeb. 25DiDi RichardsAcademic All-Big 12 Second TeamFeb. 20Lauren CoxWade Trophy			
Te'a CooperBig 12 Co-Newcomer of the YearMarch 9Queen EgboBig 12 Sixth Person of the YearMarch 9Lauren CoxAll-Big 12 First TeamMarch 9Nalyssa SmithAll-Big 12 First TeamMarch 9Te'a CooperAll-Big 12 First TeamMarch 9Juicy LandrumAll-Big 12 Honorable MentionMarch 9Juicy LandrumAll-Defensive Team (unanimous)March 9Lauren CoxBig 12 All-Defensive Team (unanimous)March 9Lauren CoxBig 12 All-Defensive Team (unanimous)March 9Lauren CoxWooden Award National BallotMarch 7Kim MukeyNaismith Coach of the Year SemifinalistMarch 4Lauren CoxBig 12 co-Player of the WeekMarch 2DiDi RichardsNaismith Defensive POY SemifinalistFeb. 25Lauren CoxUSBWA Pat Summit Award for CourageFeb. 25Lauren CoxUSBWA Pat Summit Award for CourageFeb. 25Lauren CoxAcademic All-Big 12 First TeamFeb. 25Lauren CoxAcademic All-Big 12 Second TeamFeb. 25Lauren CoxAcademic All-Big 12 Second TeamFeb. 25Diuen EgboAcademic All-Big 12 Second TeamFeb. 25Lauren CoxWade Trophy Midseason TeamFeb. 20Te'a CooperWade Trophy Midseason TeamFeb. 20Lauren CoxKatrina McClain Award FinalistFeb. 14Queen EgboLacaetnic All-Big 12 Second TeamFeb. 20Lauren CoxKatrina McClain Award FinalistFeb. 13Lauren CoxKatr	,	-	
Queen EgboBig 12 Sixth Person of the YearMarch 9Lauren CoxAll-Big 12 First Team (unanimous)March 9NaLyssa SmithAll-Big 12 First TeamMarch 9DiDi RichardsAll-Big 12 First TeamMarch 9DiDi RichardsAll-Big 12 Second TeamMarch 9DiDi RichardsBig 12 All-Defensive Team (unanimous)March 9Lauren CoxBig 12 All-Defensive Team (unanimous)March 9Lauren CoxCoSIDA Academic All-American Second TeamMarch 9Lauren CoxCoSIDA Academic All-American Second TeamMarch 7Kim MulkeyNaismith Coach of the Year SemifinalistMarch 7Lauren CoxCoSIDA Academic All-American Second TeamMarch 2DiDi RichardsNaismith Defensive POY SemifinalistMarch 2Lauren CoxBig 12 co-Player of the WeekMarch 2DiDi RichardsNaismith Defensive POY SemifinalistFeb. 25Lauren CoxUSBWA Pat Summit Award for CourageFeb. 25Lauren CoxUSBWA Pat Summit Award for CourageFeb. 25Lauren CoxAcademic All-Big 12 First TeamFeb. 25Lauren CoxAcademic All-Big 12 Second TeamFeb. 25Lauren CoxCoSIDA Academic All-DistrictFeb. 25Lauren CoxCoSIDA Academic All-Big 12 First TeamFeb. 25Lauren CoxCoSIDA Academic All-Big 12 Second TeamFeb. 25Lauren CoxCoSIDA Academic All-Big 12 First TeamFeb. 25Lauren CoxCoSIDA Academic All-DistrictFeb. 20Te'a CooperWade Trophy Midse			
Lauren CoxAll-Big 12 First Team (unanimous)March 9Natyssa SmithAll-Big 12 First TeamMarch 9Te'a CooperAll-Big 12 First TeamMarch 9Juicy LandrumAll-Big 12 Second TeamMarch 9Juicy LandrumAll-Big 12 Honorable MentionMarch 9Juicy LandrumAll-Big 12 All-Defensive Team (unanimous)March 9Lauren CoxBig 12 All-Defensive Team (unanimous)March 9Lauren CoxCoSIDA Academic All-American Second TeamMarch 7Lauren CoxWooden Award National BallotMarch 7Kim MulkeyNaismith Coach of the Year SemifinalistMarch 3Lauren CoxBig 12 co-Player of the WeekMarch 2DiDi RichardsNaismith Defensive POY SemifinalistFeb. 25Lauren CoxUSBWA Pat Summitt Award for CourageFeb. 25Lauren CoxUSBWA Pat Summitt Award for CourageFeb. 25Lauren CoxAcademic All-Big 12 First TeamFeb. 25Lauren CoxAcademic All-Big 12 Second TeamFeb. 25Lauren CoxCoSIDA Academic All-Big 12 Second TeamFeb. 25Lauren CoxCoSIDA Academic All-DistrictFeb. 14Dueen EgboAcademic All-Big 12 Second TeamFeb. 20Te'a CooperWade Trophy Midseason TeamFeb. 14Lauren CoxNaismith Basketball Hall of Fame FinalistFeb. 14Lauren CoxNaismith Basketball Hall of Fame FinalistFeb. 11Te'a CooperNaismith Trophy Midseason TeamFeb. 11Lauren CoxNaismith Def. POY Midseason Team <td></td> <td>-</td> <td></td>		-	
NaLyssa SmithAll-Big 12 First TeamMarch 9Te'a CooperAll-Big 12 First TeamMarch 9DiDi RichardsAll-Big 12 Second TeamMarch 9DiDi RichardsBig 12 All-Defensive Team (unanimous)March 9Lauren CoxBig 12 All-Defensive Team (unanimous)March 9Lauren CoxCoSIDA Academic All-American Second TeamMarch 9Lauren CoxCoSIDA Academic All-American Second TeamMarch 9Lauren CoxWooden Award National BallotMarch 7Kim MulkeyNaismith Coach of the Year SemifinalistMarch 3Lauren CoxCitizen Naismith Trophy SemifinalistMarch 2DiDi RichardsNaismith Defensive POY SemifinalistFeb. 25Lauren CoxUSBWA Pat Summitt Award for CourageFeb. 25Lauren CoxUSBWA Pat Summitt Award for CourageFeb. 25Lauren CoxAcademic All-Big 12 First TeamFeb. 25DiDi RichardsAcademic All-Big 12 First TeamFeb. 25Diden CoxCoSIDA Academic All-Big 12 Second TeamFeb. 25Duren CoxAcademic All-Big 12 Second TeamFeb. 25Duren CoxCoSIDA Academic All-Big 12 Second TeamFeb. 20Te'a CooperWade Trophy Midseason TeamFeb. 20Te'a CooperWade Trophy Midseason TeamFeb. 20Kim MulkeyWaismith Basketball Hall of Fame FinalistFeb. 14Dueen EgboLisa Leslie Award FinalistFeb. 11Lauren CoxKatrina McClain Award FinalistFeb. 11Lauren CoxNaismith Trophy Midseason Team	0	0	
DiDi RichardsAll-Big 12 Second TeamMarch 9Juicy LandrumAll-Big 12 All-Defensive Team (unanimous)March 9Lauren CoxBig 12 All-Defensive Team (unanimous)March 9Lauren CoxCoSIDA Academic All-American Second TeamMarch 9Lauren CoxWooden Award National BallotMarch 7Kim MulkeyNaismith Coach of the Year SemifinalistMarch 4Lauren CoxCitizen Naismith Trophy SemifinalistMarch 3Lauren CoxBig 12 co-Player of the WeekMarch 3Lauren CoxNaismith Defensive POY SemifinalistFeb. 25Lauren CoxNaismith Defensive POY SemifinalistFeb. 25Lauren CoxUSBWA Pat Summitt Award for CourageFeb. 25Moon UrsinAcademic All-Big 12 First TeamFeb. 25Moon UrsinAcademic All-Big 12 First TeamFeb. 25Lauren CoxAcademic All-Big 12 Second TeamFeb. 25DiDi RichardsAcademic All-Big 12 Second TeamFeb. 25Lauren CoxCoSIDA Academic All-Big 12 Second TeamFeb. 20Lauren CoxWade Trophy Midseason TeamFeb. 20Lauren CoxWade Trophy Midseason TeamFeb. 13NaLyssa SmithNaismith Trophy Midseason TeamFeb. 14Luenen EgboLias Leslie Award FinalistFeb. 13NaLyssa SmithNaismith Def. POY Midseason TeamFeb. 11Te'a CooperNader TinalistFeb. 13NaLyssa SmithNaismith Trophy Midseason TeamFeb. 11Lauren CoxSenior CLASS Award FinalistFeb. 13 <td></td> <td></td> <td></td>			
Juicy LandrumAll-Big12 Honorable MentionMarch 9DiDi RichardsBig 12 All-Defensive Team (unanimous)March 9Lauren CoxCoSIDA Academic All-American Second TeamMarch 7Kim MulkeyNaismith Coach of the Year SemifinalistMarch 7Kim MulkeyNaismith Coach of the Year SemifinalistMarch 3Lauren CoxCitizen Naismith Trophy SemifinalistMarch 4Lauren CoxBig 12 co-Player of the WeekMarch 2DiDi RichardsNaismith Defensive POY SemifinalistFeb. 25Lauren CoxUSBWA Pat Summit Award for CourageFeb. 25Lauren CoxUSBWA Pat Summit Award for CourageFeb. 25Caitlin BickleAcademic All-Big 12 First TeamFeb. 25Caitlin BickleAcademic All-Big 12 First TeamFeb. 25DiDi RichardsAcademic All-Big 12 Second TeamFeb. 25DiDi RichardsAcademic All-Big 12 Second TeamFeb. 25Duene EgboAcademic All-Big 12 Second TeamFeb. 20Te'a CooperWade Trophy Midseason TeamFeb. 20Lauren CoxWade Trophy Midseason TeamFeb. 14Oueen EgboLise Lisia Award FinalistFeb. 14Lauren CoxNaismith Trophy Midseason TeamFeb. 11Lauren CoxNaismith Trophy Midseason TeamFeb. 13NaLyssa SmithNaismith Trophy Midseason T	•		
DiDi RichardsBig 12All-Defensive Team (unanimous)March 9Lauren CoxCoSIDA Academic All-American Second TeamMarch 9Lauren CoxWooden Award National BallotMarch 4Lauren CoxCitizen Naismith Coach of the Year SemifinalistMarch 4Lauren CoxCitizen Naismith Trophy SemifinalistMarch 2Lauren CoxCitizen Naismith Trophy SemifinalistMarch 2Lauren CoxBig 12 co-Player of the WeekMarch 2DiDi RichardsNaismith Defensive POY SemifinalistFeb. 25Lauren CoxUSBWA Pat Summitt Award for CourageFeb. 25Lauren CoxUSBWA Pat Summitt Award for CourageFeb. 25Caitlin BickleAcademic All-Big 12 First TeamFeb. 25DiDi RichardsAcademic All-Big 12 First TeamFeb. 25DiDi RichardsAcademic All-Big 12 Second TeamFeb. 25Duene EgboAcademic All-Big 12 Second TeamFeb. 25Duene EgboAcademic All-Big 12 Second TeamFeb. 20Te'a CooperWade Trophy Midseason TeamFeb. 20Kim MulkeyWBCA 600 Wins ClubFeb. 14Queen EgboLisa Leslie Award FinalistFeb. 14Lauren CoxKairnia McClain Award FinalistFeb. 11Lauren CoxNaismith Trophy Midseason TeamFeb. 13NaLyssa SmithNaismith Tophy Midseason Team			
Lauren CoxBig 12 All-Defensive Team (unanimous)March 9Lauren CoxCoSIDA Academic All-American Second TeamMarch 9Lauren CoxWooden Award National BallotMarch 7Kim MulkeyNaismith Coach of the Year SemifinalistMarch 7Lauren CoxCitizen Naismith Trophy SemifinalistMarch 3Lauren CoxBig 12 co-Player of the WeekMarch 2DiDi RichardsNaismith Defensive POY SemifinalistFeb. 25Lauren CoxUSBWA Pat Summitt Award for CourageFeb. 25Lauren CoxUSBWA Pat Summitt Award for CourageFeb. 25Lauren CoxUSBWA Pat Summitt Award for CourageFeb. 25Lauren CoxAcademic All-Big 12 First TeamFeb. 25Lauren CoxAcademic All-Big 12 First TeamFeb. 25Lauren CoxAcademic All-Big 12 Second TeamFeb. 25Dueen EgboAcademic All-Big 12 Second TeamFeb. 25Lauren CoxCoSIDA Academic All-DistrictFeb. 20Lauren CoxWade Trophy Midseason TeamFeb. 20Lauren CoxWade Trophy Midseason TeamFeb. 14Lauren CoxKatrina McClain Award FinalistFeb. 14Queen EgboLisa Leslie Award FinalistFeb. 11Lauren CoxNaismith Trophy Midseason TeamFeb. 11Lauren CoxNaismith Trophy Midseason TeamFeb. 11Lauren CoxNaismith Trophy Midseason TeamFeb. 11Lauren CoxNaismith Def. POY Midseason TeamFeb. 51Lauren CoxNaismith Def. POY Midseason TeamJan. 23 <tr< td=""><td></td><td></td><td></td></tr<>			
Lauren CoxWooden Award National BallotMarch 7Kim MulkeyNaismith Coach of the Year SemifinalistMarch 4Lauren CoxCitizen Naismith Trophy SemifinalistMarch 3Lauren CoxBig 12 co-Player of the WeekMarch 2DiDi RichardsNaismith Defensive POY SemifinalistFeb. 25Lauren CoxNaismith Defensive POY SemifinalistFeb. 25Lauren CoxUSBWA Pat Summitt Award for CourageFeb. 25Lauren CoxUSBWA Pat Summitt Award for CourageFeb. 25Caitlin BickleAcademic All-Big 12 First TeamFeb. 25Caitlin BickleAcademic All-Big 12 First TeamFeb. 25DiDi RichardsAcademic All-Big 12 Second TeamFeb. 25Lauren CoxCoSIDA Academic All-DistrictFeb. 20Te'a CooperWade Trophy Midseason TeamFeb. 20Lauren CoxWade Trophy Midseason TeamFeb. 18Kim MulkeyNaismith Basketball Hall of Fame FinalistFeb. 14Louene EgboLisa Leslie Award FinalistFeb. 14Louene TgboLisa Leslie Award FinalistFeb. 11Lauren CoxKatrina McClain Award FinalistFeb. 11Lauren CoxSenior CLASS Award FinalistFeb. 55Lauren CoxSenior CLASS Award FinalistFeb. 51Lauren CoxSenior CLASS Award FinalistFeb. 51Lauren CoxSenior CLASS Award FinalistFeb. 55Lauren CoxSenior CLASS Award FinalistFeb. 51Lauren CoxSenior CLASS Award FinalistFeb. 51Lauren Cox <td></td> <td></td> <td></td>			
Kim MulkeyNaismith Coach of the Year SemifinalistMarch 4Lauren CoxCitizen Naismith Trophy SemifinalistMarch 3Lauren CoxBig 12 co-Player of the WeekMarch 2DiDi RichardsNaismith Defensive POY SemifinalistFeb. 25Lauren CoxNaismith Defensive POY SemifinalistFeb. 25Lauren CoxUSBWA Pat Summitt Award for CourageFeb. 25Lauren CoxUSBWA Pat Summitt Award for CourageFeb. 25Caitlin BickleAcademic All-Big 12 First TeamFeb. 25Caitlin BickleAcademic All-Big 12 First TeamFeb. 25DiDi RichardsAcademic All-Big 12 Second TeamFeb. 25Duen EgboAcademic All-Big 12 Second TeamFeb. 25Lauren CoxCoSIDA Academic All-DistrictFeb. 20Te'a CooperWade Trophy Midseason TeamFeb. 20Lauren CoxWade Trophy Midseason TeamFeb. 14Dueen EgboLisa Leslie Award FinalistFeb. 14Lauren CoxWade Trophy Midseason TeamFeb. 13NaLyssa SmithNaismith Trophy Midseason TeamFeb. 11Lauren CoxKatrina McClain Award FinalistFeb. 11Lauren CoxNaismith Trophy Midseason TeamFeb. 11Lauren CoxSenior CLASS Award FinalistFeb. 11Lauren CoxSenior CLASS Award FinalistFeb. 5Lauren CoxSenior CLASS Award FinalistFeb. 5Lauren CoxSenior CLASS Award NomineeJan. 23Lauren CoxSenior CLASS Award NomineeJan. 23Lauren CoxNais			
Lauren CoxCitizen Naismith Trophy SemifinalistMarch 3Lauren CoxBig 12 co-Player of the WeekMarch 2DiDi RichardsNaismith Defensive POY SemifinalistFeb. 25Lauren CoxUSBWA Pat Summitt Award for CourageFeb. 25Lauren CoxUSBWA Pat Summitt Award for CourageFeb. 25Moon UrsinAcademic All-Big 12 First TeamFeb. 25Lauren CoxAcademic All-Big 12 First TeamFeb. 25Lauren CoxAcademic All-Big 12 First TeamFeb. 25Lauren CoxAcademic All-Big 12 Second TeamFeb. 25Dueen EgboAcademic All-Big 12 Second TeamFeb. 25Lauren CoxCoSIDA Academic All-DistrictFeb. 20Lauren CoxWade Trophy Midseason TeamFeb. 20Lauren CoxWade Trophy Midseason TeamFeb. 20Kim MulkeyWBCA 600 Wins ClubFeb. 18Kim MulkeyWBCA 600 Wins ClubFeb. 14Lauren CoxKatrian McClain Award FinalistFeb. 13NaLyssa SmithNaismith Trophy Midseason TeamFeb. 11Lauren CoxNaismith Trophy Midseason TeamFeb. 11Lauren CoxNaismith Trophy Midseason TeamFeb. 11Lauren CoxNaismith Def. POY Midseason TeamFeb. 13Jauren CoxSenior CLASS Award FinalistFeb. 5Lauren CoxWooden Award Late Season Watch ListFeb. 5Lauren CoxWooden Award Midseason TeamJan. 23Lauren CoxWooden Award Midseason TeamJan. 23Lauren CoxWooden Award Midseason Team <td></td> <td></td> <td></td>			
DiDi RichardsNaismith Defensive POY SemifinalistFeb. 25Lauren CoxNaismith Defensive POY SemifinalistFeb. 25Lauren CoxUSBWA Pat Summitt Award for CourageFeb. 25Moon UrsinAcademic All-Big 12 First TeamFeb. 25Caitlin BickleAcademic All-Big 12 First TeamFeb. 25Lauren CoxAcademic All-Big 12 First TeamFeb. 25DiDi RichardsAcademic All-Big 12 Second TeamFeb. 25Lauren CoxCoSIDA Academic All-DistrictFeb. 25Lauren CoxCoSIDA Academic All-DistrictFeb. 20Lauren CoxCoSIDA Academic All-DistrictFeb. 20Lauren CoxWade Trophy Midseason TeamFeb. 20Lauren CoxWade Trophy Midseason TeamFeb. 20Kim MulkeyWaismith Basketball Hall of Fame FinalistFeb. 18Kim MulkeyNaismith Basketball Hall of Fame FinalistFeb. 14Lauren CoxKatrina McClain Award FinalistFeb. 11Lauren CoxKatrina McClain Award FinalistFeb. 11Lauren CoxNaismith Trophy Midseason TeamFeb. 11Te'a CooperDawn Staley Award Late Season Watch ListFeb. 5Lauren CoxSenior CLASS Award FinalistFeb. 5Lauren CoxSenior CLASS Award NomineeJan. 23Lauren CoxSenior CLASS Award NomineeJan. 23Lauren CoxSenior CLASS Award NomineeJan. 23Lauren CoxSenior CLASS Award NomineeJan. 9Juicy LandrumBig 12 Player of the WeekJan. 13Lauren Cox <t< td=""><td></td><td></td><td></td></t<>			
Lauren CoxNaismith Defensive POY SemifinalistFeb. 25Lauren CoxUSBWA Pat Summitt Award for CourageFeb. 25Moon UrsinAcademic All-Big 12 First TeamFeb. 25Caitlin BickleAcademic All-Big 12 First TeamFeb. 25DiDi RichardsAcademic All-Big 12 First TeamFeb. 25DiDi RichardsAcademic All-Big 12 Second TeamFeb. 25Duen EgboAcademic All-Big 12 Second TeamFeb. 25Lauren CoxCoSIDA Academic All-DistrictFeb. 20Te'a CooperWade Trophy Midseason TeamFeb. 20Lauren CoxWade Trophy Midseason TeamFeb. 20Lauren CoxWade Trophy Midseason TeamFeb. 20Kim MulkeyWBCA 600 Wins ClubFeb. 18Kim MulkeyNaismith Basketball Hall of Fame FinalistFeb. 14Dueen EgboLisa Leslie Award FinalistFeb. 13NaLyssa SmithNaismith Trophy Midseason TeamFeb. 11Lauren CoxKatrina McClain Award FinalistFeb. 11Lauren CoxNaismith Trophy Midseason TeamFeb. 11Lauren CoxSenior CLASS Award FinalistFeb. 5Lauren CoxSenior CLASS Award FinalistFeb. 5Lauren CoxNaismith Def. POY Midseason TeamJan. 23Lauren CoxNaismith Def. POY Midseason TeamJan. 23Lauren CoxSenior CLASS Award NomineeJan. 23Lauren CoxNaismith Def. POY Midseason TeamJan. 23Lauren CoxNaismith Def. POY Midseason TeamJan. 23Lauren CoxNaismith Def. POY			
Lauren CoxUSBWA Pat Summitt Award for CourageFeb. 25Moon UrsinAcademic All-Big 12 First TeamFeb. 25Caitlin BickleAcademic All-Big 12 First TeamFeb. 25Lauren CoxAcademic All-Big 12 First TeamFeb. 25DiDi RichardsAcademic All-Big 12 Second TeamFeb. 25Dueen EgboAcademic All-Big 12 Second TeamFeb. 25Lauren CoxCoSIDA Academic All-DistrictFeb. 20Te'a CooperWade Trophy Midseason TeamFeb. 20Lauren CoxWade Trophy Midseason TeamFeb. 20Kim MulkeyWBCA 600 Wins ClubFeb. 18Kim MulkeyNaismith Basketball Hall of Fame FinalistFeb. 14Oueen EgboLisa Leslie Award FinalistFeb. 14Lauren CoxKatrina McClain Award FinalistFeb. 11Lauren CoxNaismith Trophy Midseason TeamFeb. 11Lauren CoxNaismith Trophy Midseason TeamFeb. 11Lauren CoxNaismith Trophy Midseason TeamFeb. 10Te'a CooperDawn Staley Award Late Season Watch ListFeb. 5Lauren CoxWooden Award Late Season Watch ListFeb. 5Lauren CoxNaismith Def. POY Midseason TeamJan. 23Lauren CoxWooden Award Midseason TeamJan. 23Lauren CoxWooden Award Midseason Watch ListJan. 9Juicy LandrumBig 12 Player of the WeekJan. 9Juicy LandrumBig 12 co-Player of the WeekJan. 9Juicy LandrumWooden Award Midseason Watch ListJan. 9Juicy Landrum <td< td=""><td></td><td></td><td></td></td<>			
Moon UrsinAcademic All-Big 12 First TeamFeb. 25Caitlin BickleAcademic All-Big 12 First TeamFeb. 25Lauren CoxAcademic All-Big 12 Second TeamFeb. 25DiDi RichardsAcademic All-Big 12 Second TeamFeb. 25Lauren CoxCoSIDA Academic All-DistrictFeb. 25Lauren CoxCoSIDA Academic All-DistrictFeb. 20Te'a CooperWade Trophy Midseason TeamFeb. 20Lauren CoxWade Trophy Midseason TeamFeb. 20Kim MulkeyWBCA 600 Wins ClubFeb. 18Kim MulkeyNaismith Basketball Hall of Fame FinalistFeb. 14Queen EgboLisa Leslie Award FinalistFeb. 14Lauren CoxKatrina McClain Award FinalistFeb. 11Lauren CoxNaismith Trophy Midseason TeamFeb. 11Lauren CoxNaismith Trophy Midseason TeamFeb. 11Lauren CoxNaismith Trophy Midseason TeamFeb. 10Te'a CooperDawn Staley Award Late Season Watch ListFeb. 5Lauren CoxWooden Award Late Season Watch ListFeb. 3DiDi RichardsNaismith Def. POY Midseason TeamJan. 23Lauren CoxNoismith Def. POY Midseason TeamJan. 23Lauren CoxWooden Award Late Season Watch ListFeb. 3DiDi RichardsNaismith Def. POY Midseason TeamJan. 23Lauren CoxNoismith Def. POY Midseason TeamJan. 23Lauren CoxNaismith Def. POY Midseason TeamJan. 23Lauren CoxNaismith Def. POY Midseason TeamJan. 23Lauren Co			
Lauren CoxAcademic All-Big 12 First TeamFeb. 25DiDi RichardsAcademic All-Big 12 Second TeamFeb. 25Lauren CoxCoSIDA Academic All-Big 12 Second TeamFeb. 25Lauren CoxCoSIDA Academic All-DistrictFeb. 20Te'a CooperWade Trophy Midseason TeamFeb. 20Lauren CoxWade Trophy Midseason TeamFeb. 20Lauren CoxWade Trophy Midseason TeamFeb. 20Kim MulkeyWBCA 600 Wins ClubFeb. 18Kim MulkeyNaismith Basketball Hall of Fame FinalistFeb. 14Loueen EgboLisa Leslie Award FinalistFeb. 13NaLyssa SmithNaismith Trophy Midseason TeamFeb. 11Lauren CoxKatrina McClain Award FinalistFeb. 11Lauren CoxNaismith Trophy Midseason TeamFeb. 11Te'a CooperDawn Staley Award Late Season Watch ListFeb. 5Lauren CoxSenior CLASS Award FinalistFeb. 5Lauren CoxNaismith Def. POY Midseason TeamJan. 23Lauren CoxNaismith Def. POY Midseason TeamJan. 23Lauren CoxSenior CLASS Award NomineeJan. 23Lauren CoxSenior CLASS Award NomineeJan. 20NaLyssa SmithBig 12 Player of the WeekJan. 9Juicy LandrumBig 12 Player of the WeekJan. 9Juicy LandrumBig 12 Co-Player of the WeekDec. 23Kim MulkeyNaismith HOF 2020 Class CandidateDec. 19Lauren CoxAnn Meyers Drysdale Watch List (USBWA)Dec. 5DiDi RichardsParadise Ja	Moon Ursin	Academic All-Big 12 First Team	Feb. 25
DiDi RichardsAcademic All-Big 12 Second TeamFeb. 25Dueen EgboAcademic All-Big 12 Second TeamFeb. 25Lauren CoxCoSIDA Academic All-DistrictFeb. 20Te'a CooperWade Trophy Midseason TeamFeb. 20Kim MulkeyWBCA 600 Wins ClubFeb. 18Kim MulkeyWBCA 600 Wins ClubFeb. 14Dueen EgboLisa Leslie Award FinalistFeb. 14Dueen EgboLisa Leslie Award FinalistFeb. 11Lauren CoxKatrina McClain Award FinalistFeb. 11Lauren CoxNaismith Trophy Midseason TeamFeb. 11Lauren CoxNaismith Trophy Midseason TeamFeb. 11Lauren CoxNaismith Trophy Midseason TeamFeb. 11Te'a CooperDawn Staley Award Late Season Watch ListFeb. 5Lauren CoxSenior CLASS Award FinalistFeb. 5Lauren CoxSenior CLASS Award FinalistFeb. 3DiDi RichardsNaismith Def. POY Midseason TeamJan. 23Lauren CoxSenior CLASS Award NomineeJan. 23Lauren CoxNaismith Def. POY Midseason TeamJan. 23Lauren CoxNaismith Def. POY Midseason TeamJan. 20NaLyssa SmithBig 12 Player of the WeekJan. 9Juicy LandrumWooden Award Midseason Watch ListJan. 9Juicy LandrumWooden Award Midseason Watch ListJan. 9Juicy LandrumWooden Award Midseason Watch ListJan. 9Juicy LandrumNaismith HOF 2020 Class CandidateDec. 19Lauren CoxAnn Meyers Drysdale Watch			
Queen EgboAcademic All-Big 12 Second TeamFeb. 25Lauren CoxCoSIDA Academic All-DistrictFeb. 20Te'a CooperWade Trophy Midseason TeamFeb. 20Lauren CoxWade Trophy Midseason TeamFeb. 20Kim MulkeyWBCA 600 Wins ClubFeb. 18Kim MulkeyNaismith Basketball Hall of Fame FinalistFeb. 14Queen EgboLisa Leslie Award FinalistFeb. 14Lauren CoxKatrina McClain Award FinalistFeb. 11Lauren CoxNaismith Trophy Midseason TeamFeb. 11Lauren CoxNaismith Trophy Midseason TeamFeb. 11Te'a CooperDawn Staley Award Late Season Watch ListFeb. 7Lauren CoxSenior CLASS Award FinalistFeb. 3DiDi RichardsNaismith Def. POY Midseason TeamJan. 23Lauren CoxWooden Award Late Season Watch ListFeb. 3DiDi RichardsNaismith Def. POY Midseason TeamJan. 23Lauren CoxWooden Award Late Season TeamJan. 23Lauren CoxNaismith Def. POY Midseason TeamJan. 23Lauren CoxWooden Award Midseason TeamJan. 23Lauren CoxWooden Award Midseason Watch ListJan. 9Juicy LandrumWooden Award Midseason Watch ListJan. 9Juicy LandrumBig 12 c-Player of the WeekDec. 5DiDi Richard			
Te'a CooperWade Trophy Midseason TeamFeb. 20Lauren CoxWade Trophy Midseason TeamFeb. 20Kim MulkeyWaismith Basketball Hall of Fame FinalistFeb. 14Cueen EgboLisa Leslie Award FinalistFeb. 14Lauren CoxKatrina McClain Award FinalistFeb. 13NaLyssa SmithNaismith Trophy Midseason TeamFeb. 11Lauren CoxKatrina McClain Award FinalistFeb. 11Lauren CoxNaismith Trophy Midseason TeamFeb. 11Te'a CooperNancy Lieberman Award FinalistFeb. 5Lauren CoxSenior CLASS Award FinalistFeb. 5Lauren CoxSenior CLASS Award FinalistFeb. 3DiDi RichardsNaismith Def. POY Midseason TeamJan. 23Lauren CoxSenior CLASS Award FinalistFeb. 3DiDi RichardsNaismith Def. POY Midseason TeamJan. 23Lauren CoxSenior CLASS Award NomineeJan. 23Lauren CoxSenior CLASS Award NomineeJan. 20NaLyssa SmithBig 12 Player of the WeekJan. 9Juicy LandrumBig 12 Co-Player of the WeekDec. 23Kim MulkeyNaismith HOF 2020 Class CandidateDec. 19Lauren CoxAnn Meyers Drysdale Watch List (USBWA)Dec. 5DiDi RichardsParadise Jam All-Tournament TeamNov. 30Oueen EgboParadise Jam All-Tournament TeamNov. 30Oueen EgboParadise Jam All-Tournament TeamNov. 30Oueen EgboParadise Jam All-Tournament TeamNov. 30			
Lauren CoxWade Trophy Midseason TeamFeb. 20Kim MulkeyWBCA 600 Wins ClubFeb. 18Kim MulkeyNaismith Basketball Hall of Fame FinalistFeb. 14Oueen EgboLisa Leslie Award FinalistFeb. 13NaLyssa SmithNaismith Trophy Midseason TeamFeb. 11Lauren CoxKatrina McClain Award FinalistFeb. 11Lauren CoxNaismith Trophy Midseason TeamFeb. 11Lauren CoxNaismith Trophy Midseason TeamFeb. 11Te'a CooperDawn Staley Award Late Season Watch ListFeb. 5Lauren CoxSenior CLASS Award FinalistFeb. 3DiDi RichardsNaismith Def. POY Midseason TeamJan. 23Lauren CoxSenior CLASS Award FinalistFeb. 3DiDi RichardsNaismith Def. POY Midseason TeamJan. 23Lauren CoxSenior CLASS Award NomineeJan. 23Lauren CoxSenior CLASS Award NomineeJan. 9Juicy LandrumBig 12 Player of the WeekJan. 9Juicy LandrumBig 12 co-Player of the WeekDec. 23Kim MulkeyNaismith HOF 2020 Class CandidateDec. 19Lauren CoxAnn Meyers Drysdale Watch List (USBWA)Dec. 5DiDi RichardsParadise Jam All-Tournament TeamNov. 30Oueen EgboParadise Jam All-Tournament TeamNov. 30			
Kim MulkeyWBCA 600 Wins ClubFeb. 18Kim MulkeyNaismith Basketball Hall of Fame FinalistFeb. 14Oueen EgboLisa Leslie Award FinalistFeb. 14Lauren CoxKatrina McClain Award FinalistFeb. 13NaLyssa SmithNaismith Trophy Midseason TeamFeb. 11Lauren CoxNaismith Trophy Midseason TeamFeb. 11Lauren CoxNaismith Trophy Midseason TeamFeb. 11Te'a CooperDawn Staley Award Late Season Watch ListFeb. 5Lauren CoxSenior CLASS Award FinalistFeb. 3DiDi RichardsNaismith Def. POY Midseason TeamJan. 23Lauren CoxWooden Award Late Season Watch ListFeb. 3DiDi RichardsNaismith Def. POY Midseason TeamJan. 23Lauren CoxNaismith Def. POY Midseason TeamJan. 23Lauren CoxSenior CLASS Award NomineeJan. 23Lauren CoxSenior CLASS Award Modeason Watch ListJan. 9Juicy LandrumWooden Award Midseason Watch ListJan. 9Juicy LandrumWooden Award Midseason Watch ListJan. 9Juicy LandrumWooden Award Midseason Watch ListJan. 9Juicy LandrumNaismith HOF 2020 Class CandidateDec. 19Lauren CoxAnn Meyers Drysdale Watch List (USBWA)Dec. 5DiDi RichardsParadise Jam All-Tournament TeamNov. 30Oueen EgboParadise Jam All-Tournament TeamNov. 30Oueen EgboParadise Jan Port HowekNov. 18			
Kim MulkeyNaismith Basketball Hall of Fame FinalistFeb. 14Oueen EgboLisa Leslie Award FinalistFeb. 14Lauren CoxKatrina McClain Award FinalistFeb. 13NaLyssa SmithNaismith Trophy Midseason TeamFeb. 11Lauren CoxNaismith Trophy Midseason TeamFeb. 11Te'a CooperNancy Lieberman Award FinalistFeb. 10Te'a CooperDawn Staley Award Late Season Watch ListFeb. 7Lauren CoxSenior CLASS Award FinalistFeb. 5Lauren CoxWooden Award Late Season Watch ListFeb. 3DiDi RichardsNaismith Def. POY Midseason TeamJan. 23Lauren CoxSenior CLASS Award NomineeJan. 9Juicy LandrumBig 12 Player of the WeekJan. 9Juicy LandrumBig 12 co-Player of the WeekDec. 23Kim MulkeyNaismith HOF 2020 Class CandidateDec. 19Lauren CoxAnn Meyers Drysdale Watch List (USBWA)Dec. 5DiDi RichardsParadise Jam All-Tournament TeamNov. 30Oueen EgboParadise Jam All-Tournament TeamNov. 30Oueen EgboParadise Jam All-Tournament TeamNov. 30			
Lauren CoxKatrina McClain Award FinalistFeb. 13NaLyssa SmithNaismith Trophy Midseason TeamFeb. 11Lauren CoxNaismith Trophy Midseason TeamFeb. 11Te'a CooperNancy Lieberman Award FinalistFeb. 11Te'a CooperDawn Staley Award Late Season Watch ListFeb. 7Lauren CoxSenior CLASS Award FinalistFeb. 3DiDi RichardsNaismith Def. POY Midseason TeamJan. 23Lauren CoxSenior CLASS Award FinalistFeb. 3DiDi RichardsNaismith Def. POY Midseason TeamJan. 23Lauren CoxSenior CLASS Award NomineeJan. 20NaLyssa SmithBig 12 Player of the WeekJan. 13Lauren CoxWooden Award Midseason Watch ListJan. 9Juicy LandrumWooden Award Midseason Watch ListJan. 9Juicy LandrumBig 12 co-Player of the WeekDec. 23Kim MulkeyNaismith HOF 2020 Class CandidateDec. 19Lauren CoxAnn Meyers Drysdale Watch List (USBWA)Dec. 5DiD RichardsParadise Jam All-Tournament TeamNov. 30Oueen EgboParadise Jam All-Tournament TeamNov. 30Te'a CooperBig 12 Player of the WeekNov. 18			
NaLyssa SmithNaismith Trophy Midseason TeamFeb. 11Lauren CoxNaismith Trophy Midseason TeamFeb. 11Te'a CooperNancy Lieberman Award FinalistFeb. 10Te'a CooperDawn Staley Award Late Season Watch ListFeb. 5Lauren CoxSenior CLASS Award FinalistFeb. 3DiDi RichardsNaismith Def. POY Midseason TeamJan. 23Lauren CoxWooden Award Late Season Watch ListFeb. 3DiDi RichardsNaismith Def. POY Midseason TeamJan. 23Lauren CoxNaismith Def. POY Midseason TeamJan. 23Lauren CoxSenior CLASS Award NomineeJan. 20NaLyssa SmithBig 12 Player of the WeekJan. 9Juicy LandrumWooden Award Midseason Watch ListJan. 9Juicy LandrumBig 12 co-Player of the WeekDec. 19Lauren CoxAnn Meyers Drysdale Watch List (USBWA)Dec. 5DiDi RichardsParadise Jam All-Tournament TeamNov. 30Oueen EgboParadise Jam All-Tournament TeamNov. 30Te'a CooperBig 12 Player of the WeekNov. 18			
Lauren CoxNaismith Trophy Midseason TeamFeb. 11Te'a CooperNancy Lieberman Award FinalistFeb. 10Te'a CooperDawn Staley Award Late Season Watch ListFeb. 7Lauren CoxSenior CLASS Award FinalistFeb. 5Lauren CoxWooden Award Late Season Watch ListFeb. 3DiDi RichardsNaismith Def. POY Midseason TeamJan. 23Lauren CoxSenior CLASS Award NomineeJan. 23Lauren CoxSenior CLASS Award NomineeJan. 23Lauren CoxSenior CLASS Award NomineeJan. 20NaLysas SmithBig 12 Player of the WeekJan. 13Lauren CoxWooden Award Midseason Watch ListJan. 9Juicy LandrumBig 12 co-Player of the WeekDec. 23Kim MulkeyNaismith HOF 2020 Class CandidateDec. 19Lauren CoxAnn Meyers Drysdale Watch List (USBWA)Dec. 5DiDi RichardsParadise Jam All-Tournament TeamNov. 30Oueen EgboParadise Jam All-Tournament TeamNov. 30Te'a CooperBig 12 Player of the WeekNov. 18			
Te'a CooperNancy Lieberman Award FinalistFeb. 10Te'a CooperDawn Staley Award Late Season Watch ListFeb. 7Lauren CoxSenior CLASS Award FinalistFeb. 5Lauren CoxWooden Award Late Season Watch ListFeb. 3DiDi RichardsNaismith Def. POY Midseason TeamJan. 23Lauren CoxSenior CLASS Award NomineeJan. 23Lauren CoxSenior CLASS Award NomineeJan. 23Lauren CoxSenior CLASS Award NomineeJan. 20NaLyssa SmithBig 12 Player of the WeekJan. 13Lauren CoxWooden Award Midseason Watch ListJan. 9Juicy LandrumBig 12 co-Player of the WeekDec. 23Kim MulkeyNaismith HOF 2020 Class CandidateDec. 19Lauren CoxAnn Meyers Drysdale Watch List (USBWA)Dec. 5DiDi RichardsParadise Jam All-Tournament TeamNov. 30Queen EgboParadise Jam All-Tournament TeamNov. 30Te'a CooperBig 12 Player of the WeekNov. 18			
Lauren CoxSenior CLASS Award FinalistFeb. 5Lauren CoxWooden Award Late Season Watch ListFeb. 3DiDi RichardsNaismith Def. POY Midseason TeamJan. 23Lauren CoxNaismith Def. POY Midseason TeamJan. 23Lauren CoxSenior CLASS Award NomineeJan. 20NaLyssa SmithBig 12 Player of the WeekJan. 13Lauren CoxWooden Award Midseason Watch ListJan. 9Juicy LandrumBig 12 co-Player of the WeekDec. 23Juicy LandrumBig 12 co-Player of the WeekDec. 23Juir MulkeyNaismith HOF 2020 Class CandidateDec. 19Lauren CoxAnn Meyers Drysdale Watch List (USBWA)Dec. 5Di BichardsParadise Jam All-Tournament TeamNov. 30Oueen EgboParadise Jam All-Tournament TeamNov. 30Te'a CooperBig 12 Player of the WeekNov. 18	Te'a Cooper	Nancy Lieberman Award Finalist	Feb. 10
Lauren CoxWooden Award Late Season Watch ListFeb. 3DiDi RichardsNaismith Def. POY Midseason TeamJan. 23Lauren CoxNaismith Def. POY Midseason TeamJan. 20Lauren CoxSenior CLASS Award NomineeJan. 20NaLysas SmithBig 12 Player of the WeekJan. 13Lauren CoxWooden Award Midseason Watch ListJan. 9Juicy LandrumBig 12 co-Player of the WeekDec. 23Kim MulkeyNaismith HDF 2020 Class CandidateDec. 19Lauren CoxAnn Meyers Drysdale Watch List (USBWA)Dec. 5DiDi RichardsParadise Jam All-Tournament TeamNov. 30Oueen EgboParadise Jam All-Tournament TeamNov. 30Te'a CooperBig 12 Player of the WeekNov. 18			
DiDi RichardsNaismith Def. POY Midseason TeamJan. 23Lauren CoxNaismith Def. POY Midseason TeamJan. 23Lauren CoxSenior CLASS Award NomineeJan. 20NaLysas SmithBig 12 Player of the WeekJan. 13Lauren CoxWooden Award Midseason Watch ListJan. 9Juicy LandrumBig 12 co-Player of the WeekDec. 23Kim MulkeyNaismith HOF 2020 Class CandidateDec. 19Lauren CoxAnn Meyers Drysdale Watch List (USBWA)Dec. 5DiDi RichardsParadise Jam All-Tournament TeamNov. 30Queen EgboParadise Jam All-Tournament TeamNov. 30Te'a CooperBig 12 Player of the WeekNov. 18			
Lauren Cox Senior CLASS Award Nominee Jan. 20 NaLyssa Smith Big 12 Player of the Week Jan. 13 Lauren Cox Wooden Award Midseason Watch List Jan. 9 Juicy Landrum Wooden Award Midseason Watch List Jan. 20 Juicy Landrum Big 12 co-Player of the Week Dec. 23 Kim Mulkey Naismith HOF 2020 Class Candidate Dec. 19 Lauren Cox Ann Meyers Drysdale Watch List (USBWA) Dec. 5 DiDi Richards Paradise Jam All-Tournament Team Nov. 30 Queen Egbo Paradise Jam All-Tournament Team Nov. 30 Te'a Cooper Big 12 Player of the Week Nov. 18			
NaLyssa SmithBig 12 Player of the WeekJan. 13Lauren CoxWooden Award Midseason Watch ListJan. 9Juicy LandrumWooden Award Midseason Watch ListJan. 9Juicy LandrumBig 12 co-Player of the WeekDec. 23Kim MulkeyNaismith HOF 2020 Class CandidateDec. 19Lauren CoxAnn Meyers Drysdale Watch List (USBWA)Dec. 5DiDi RichardsParadise Jam All-Tournament TeamNov. 30Cueen EgboParadise Jam All-Tournament TeamNov. 30Te'a CooperBig 12 Player of the WeekNov. 18			
Lauren CoxWooden Award Midseason Watch ListJan. 9Juicy LandrumWooden Award Midseason Watch ListJan. 9Juicy LandrumBig 12 co-Player of the WeekDec. 23Kim MulkeyNaismith HOF 2020 Class CandidateDec. 19Lauren CoxAnn Meyers Drysdale Watch List (USBWA)Dec. 5DiDi RichardsParadise Jam All-Tournament TeamNov. 30Cueen EgboParadise Jam All-Tournament TeamNov. 30Te'a CooperBig 12 Player of the WeekNov. 18			
Juicy LandrumWooden Award Midseason Watch ListJan. 9Juicy LandrumBig 12 co-Player of the WeekDec. 23Kim MulkeyNaismith HDF 2020 Class CandidateDec. 19Lauren CoxAnn Meyers Drysdale Watch List (USBWA)Dec. 5DiDi RichardsParadise Jam All-Tournament TeamNov. 30Queen EgboParadise Jam All-Tournament TeamNov. 30Te'a CooperBig 12 Player of the WeekNov. 18			
Juicy Landrum Big 12 co-Player of the Week Dec. 23 Kim Mulkey Naismith HOF 2020 Class Candidate Dec. 19 Lauren Cox Ann Meyers Drysdale Watch List (USBWA) Dec. 5 DiDi Richards Paradise Jam All-Tournament Team Nov. 30 Queen Egbo Paradise Jam All-Tournament Team Nov. 30 Te'a Cooper Big 12 Player of the Week Nov. 18			
Lauren Cox Ann Meyers Drysdale Watch List (USBWA) Dec. 5 DiDi Richards Paradise Jam All-Tournament Team Nov. 30 Queen Egbo Paradise Jam All-Tournament Team Nov. 30 Te'a Cooper Big 12 Player of the Week Nov. 18			Dec. 23
DiDi Richards Paradise Jam All-Tournament Team Nov. 30 Queen Egbo Paradise Jam All-Tournament Team Nov. 30 Te'a Cooper Big 12 Player of the Week Nov. 18			
Oueen Egbo Paradise Jam All-Tournament Team Nov. 30 Te'a Cooper Big 12 Player of the Week Nov. 18			
	Queen Egbo	Paradise Jam All-Tournament Team	Nov. 30
INALYSSA SHIILII INDAAW STATTING 5 OT THE WEEK NOV. 15	•		
	ingrazza sillitu	NGAAW Starting 5 of the Week	1107.13

							B
ate ril 4 ril 2	NaLyssa Smith Bill Brock Bill Brock	Big 12 co-Playe Grayson College Grayson College	e gym floo	r named "E	Bill Brock Court" ctee	Nov. 11 Nov. 8 Nov. 8	CA Fii
ril 2			- 0				1. 2.
ril 2	ATTENDA						3.
ril 1 ril 1	Baylor ranked			omen's ba	asketball home	-average	4.
30	attendance at 7			440.400	10 often minsin	a far tha first	5 . 6.
23	 The No7 ran time in nine sea 	•		o the top	TO after missir	ig for the first	7.
23 23	 It was the for 			ance rank	ing for Ravlor	in school	8.
20	history		- uttonu		ang tor Daytor	11 301001	9.
19							10.
19 19	TEAM REC	ORDS					AS
18	GAME						1.
16	3-POINT FIEL						2. 3.
16 16	15	vs. Arkansa:	s State (Dec. 18	2019)		3. 4.
16							5.
16	PLAYERS IN			(Nau 0 7	0010)		6. 7.
16 16	8	vs. Gramblin Sm			5, Landrum 14	Faho 14	8.
16			,		Cooper 12, Ur		9.
11	FEWEST POI	NTS ALLOW	/ED IN	A HALF			10.
11	3	vs. New Har	npshire (Nov. 5, 2	019, 1st Half,	51-3)	CL
11	LARGEST M			•			AS
11	53	vs. Kansas (
11 11	LARGEST HA						1.
11	36 Most Point	vs. Oklahom					2. 3.
10	63	vs. Oklahom	•		•		4.
:h 9	00		u, (100.1	, _0_0	1		5.
:h 9 :h 9	INDIVIDUA	AL RECOR	DS				6.
:h 9	GAME						7.
:h 9	3-POINT FIEI	LD GOALS					9.
:h 9 :h 9	14	Juicy Landru	um vs.	Arkansa	s State (Dec. 1	8, 2019) *&	10
:h 9	* NCAA Record	& Big 12 Rec	ord				11
:h 9	NOAA Necora	G Dig 12 1166	Jiu				
:h 9 :h 9	NATIONAL	/RIC 12 R	VNKI	NCC			
:h 9	TEAM RAN	-			10)		
:h 9 :h 9	Cat.		Mark		NR	B12 R	
:h 9	Assist Turnover	Ratio	1.67		2	1	
:h 7	Assists Per Gan	ne	22.1		1	1	
:h 4 :h 3	Assists		664		2	1	
:h 2	Blocked Shots I Blocked Shots	er Game	6.0 180		8 8	2 2	
25	Defensive Reb.	Per Game	30.7		4	1	
25 25	Field Goal Perce		.501		2	1	
25	FG Pct. Defense		.310		1	1	
25	Rebound Margin		+ 13.2		2	1	
25 25	Rebounds Per G Scoring Defense		43.83 .516		6 2	1	
25	Scoring Offense		81.9		7	1	
20	Scoring Margin		+ 30.2		3	1	
20 20	Three Point FG		.257		3	1	
18	Three Point FG	Pct.	.391		4	1	
14	Won-Lost Pct.		.933		5	1	
. 14 . 13	PLAYER RAN	IKINGS (TO	P 25)				
.11	Cat.	Player		Mark	NR	B12R	
. 11 10	Assists:Turnove			2.95	6	1	
. 10 b. 7	Assist	Juicy Lan		2.58	13	3	
b. 5	Assists Assists Per Gan	DiDi Richa ne DiDi Richa		171 5.7	14 13	1	
b. 3 . 23	Field Goal Pct.	NaLyssa S		.586	13	1	
23						•	
20							
. 13 n. 9							
n. 9 n. 9							
23							
. 19							
c. 5 . 30							
30							
18							

BAYLOR RECORDS WATCH

AREER LIST

	0041	DEDOENTAOE	(000	
FIELD	GUAL	PERCENTAGE	(200	таке

IEI	LD GO	AL PERCENTAGE	(200 makes	;)
	.639	Kalani Brown	(844-1384)	2015-19
	.572	Nina Davis	(939-1641)	2013-17
	.569	Brittney Griner	(1247-2190)	2009-13
	.566	Khadijiah Cave	(431-761)	2013-17
	.550	NaLyssa Smith	(416-756)20	018·pres.
	.546	Sophia Young	(1034-1893)	2002-06
	.542	Beatrice Mompremier	. (220-406)	2015-17
	.541	Destiny Williams	(386-713)	2010-13
	.532	Queen Egbo	(287-539)2	018-pres.
0.	.523	Danielle Crockrom	(727-1391)	1999-02

SSISTS

ASS	1515	
1.	988Niya Johnson	2012-16
2.	641 Odyssey Sims	2010-14
3.	525 Kristy Wallace	2014-18
4.	502DiDi Richards	2017-pres.
5.	493 Angela Tisdale	2004-08
6.	457 Chelsea Whitaker	2002-05
7.	455 Toya Ellis	
3.	414^Gaye Pack	1979-82
9.	407 Jessika Stratton	2000-04
10.	398Sheila Lambert	2000-02

LASS RECORDS - SENIORS SSISTS

	Name	Yr.	GP	Ast.	Avg.	
	Niya Johnson	15-16	37	321	8.7	
	Chloe Jackson	18-19	38	203	5.3	
	Odyssey Sims	13-14	37	172	4.7	
	Chelsea Whitaker	04-05	33	170	5.2	
	Lara Webb	98-99	31	167	5.4	
	Kristy Wallace	17-18	29	155	5.3	
	Alexis Jones	16-17	30	143	3.8	
	Kimetria Hayden	12-13	36	143	4.0	
	Jessika Stratton	03-04	35	137	3.9	
).	Melissa Jones	10-11	36	135	3.8	
١.	DiDi Richards	20-21	18	123	6.8	

THE LAST TIME A BAYLOR TEAM

馰

	93 vs. McNeese State (Dec. 19, 2020)
Shot 60 pct from the floor	62.3 (48-77) vs. McNeese State (Dec. 19, 2020)
Shot less than 35 pct from the floor	34.8% (24-69) vs. No. 5/6 South Carolina (Nov. 30, 2019)
Shot 70 pct from 3-point range	
Shot less than 20 pct from 3-point range	
Made 10 3-point field goals	
Shot 100 percent from the FT line	6-6, vs. Iowa State (Jan. 28, 2020)
Shot less than 50 pct from the FT line	
Had 70 Rebounds	
Had 60 Rebounds	
Had 30 Offensive Rebounds	
Had 40 Assists	
Had 30 Assists	
Had 25 Turnovers	
Had less than 5 Turnovers	
Had 17 Blocked Shots	
Had 15 Blocked Shots	
	Nina Davis (32), Odyssey Sims (31) vs. Western Kentucky
	NaLyssa Smith (30), Queen Egbo (21), Hannah Gusters (22)
	vs. Northwestern State (Dec. 18, 2020)
Had eight double-figure scorersNaLyssa S	mith (21), DiDi Richards (15), Juicy Landrum (14), Queen Egbo (14)
	Cooper (12), Moon Ursin (10) * vs. Grambling State (Nov. 8, 2019)
Had seven double-figure scorers.NaLyssa S	mith (21), DiDi Richards (15), Juicy Landrum (14), Queen Egbo (14)
Erin DeGrate (13), Lauren Cox (13), Te'	a Cooper (12), Moon Ursin (10) vs. Grambling State (Nov. 8, 2019)
Had no players score in double figures	at Texas Tech (Feb. 29, 2000)
Had three double-figure rebounders	
-	Queen Egbo (10) vs. Oklahoma State (Mar. 2, 2019)
Had three with double-doubles	Nina Davis (18p/14r), Kalani Brown (14p/10r),
	Kristy Wallace (12p/10r) vs. Texas Tech (March 4, 2017)
	Kristy Wallace (12p/10r) vs. Texas Tech (March 4, 2017) Niya Johnson (14a), Odyssey Sims (13a)
Had two with double figure assists	
Had two with double figure assists	Niya Johnson (14a), Odyssey Sims (13a)
Had two with double figure assists Scored 70 points or more in the first half.	Niya Johnson (14a), Odyssey Sims (13a) vs. San Jose State (Dec. 3, 2013)
Had two with double figure assists Scored 70 points or more in the first half. Scored 60 points or more in first half	Niya Johnson (14a), Odyssey Sims (13a) vs. San Jose State (Dec. 3, 2013) 74 vs. Northwestern State (Dec. 18, 2020)
Had two with double figure assists Scored 70 points or more in the first half. Scored 60 points or more in first half Scored 60 pts or more in second half	Niya Johnson (14a), Odyssey Sims (13a) vs. San Jose State (Dec. 3, 2013) 74 vs. Northwestern State (Dec. 18, 2020) 63 vs. Oklahoma (Feb. 22, 2020)
Had two with double figure assists Scored 70 points or more in the first half. Scored 60 points or more in first half Scored 60 pts or more in second half Scored 20 points or less in first half	Niya Johnson (14a), Odyssey Sims (13a) vs. San Jose State (Dec. 3, 2013) 74 vs. Northwestern State (Dec. 18, 2020) 63 vs. Oklahoma (Feb. 22, 2020)
Had two with double figure assists Scored 70 points or more in the first half. Scored 60 points or more in first half Scored 60 pts or more in second half Scored 20 points or less in first half Scored 20 points or less in second half	Niya Johnson (14a), Odyssey Sims (13a) vs. San Jose State (Dec. 3, 2013) 74 vs. Northwestern State (Dec. 18, 2020) 63 vs. Oklahoma (Feb. 22, 2020) 65 vs. McNeese State (Dec. 19, 2020) 17 at Oklahoma State (Dec. 30, 2015)
Had two with double figure assists Scored 70 points or more in the first half. Scored 60 points or more in first half Scored 60 pts or more in second half Scored 20 points or less in first half Failed to make a 3-point field goal	Niya Johnson (14a), Odyssey Sims (13a) vs. San Jose State (Dec. 3, 2013)
Had two with double figure assists Scored 70 points or more in the first half. Scored 60 points or more in first half Scored 20 points or less in first half Scored 20 points or less in second half Failed to make a 3-point field goal Defeated a top 10 team	Niya Johnson (14a), Odyssey Sims (13a) vs. San Jose State (Dec. 3, 2013) vs. Northwestern State (Dec. 18, 2020) 63 vs. Oklahoma (Feb. 22, 2020) 65 vs. McNeese State (Dec. 19, 2020)
Had two with double figure assists Scored 70 points or more in the first half. Scored 60 points or more in first half Scored 60 pts or more in second half Scored 20 points or less in first half Scored 20 points or less in second half Pailed to make a 3-point field goal Defeated a top 10 team Lost to a ranked team	Niya Johnson (14a), Odyssey Sims (13a) vs. San Jose State (Dec. 3, 2013) vs. San Jose State (Dec. 18, 2020) 63 vs. Oklahoma (Feb. 22, 2020) 65 vs. Oklahoma (Feb. 22, 2020)
Had two with double figure assists Scored 70 points or more in the first half. Scored 60 points or more in first half Scored 60 pts or more in second half Scored 20 points or less in first half Scored 20 points or less in second half Failed to make a 3-point field goal Defeated a top 10 team Lost to a ranked team Lost to an unranked team	Niya Johnson (14a), Odyssey Sims (13a) vs. San Jose State (Dec. 3, 2013)
Had two with double figure assists Scored 70 points or more in the first half. Scored 60 points or more in first half Scored 60 pts or more in second half Scored 20 points or less in first half Failed to make a 3-point field goal Defeated a top 10 team Lost to a ranked team Lost to an unranked team at home	Niya Johnson (14a), Odyssey Sims (13a)
Had two with double figure assists Scored 70 points or more in the first half. Scored 60 points or more in first half Scored 60 pts or more in second half Scored 20 points or less in first half Failed to make a 3-point field goal Defeated a top 10 team Lost to a ranked team Lost to an unranked team at home Lost to a nuranked team at home	Niya Johnson (14a), Odyssey Sims (13a) vs. San Jose State (Dec. 3, 2013)
Had two with double figure assists Scored 70 points or more in the first half. Scored 60 points or more in second half Scored 20 points or less in first half. Scored 20 points or less in second half Failed to make a 3-point field goal Defeated a top 10 team Lost to a ranked team Lost to an unranked team thome Lost to an unranked team at home Lost a regular season, non-conference gan Lost a regular season, non-conference hom	Niya Johnson (14a), Odyssey Sims (13a) vs. San Jose State (Dec. 3, 2013)
Had two with double figure assists Scored 70 points or more in the first half. Scored 60 points or more in first half Scored 20 points or less in first half Scored 20 points or less in second half Failed to make a 3-point field goal Defeated a top 10 team Lost to a ranked team Lost to an unranked team Lost to an unranked team at home Lost a regular season, non-conference gan Lost an overtime game	Niya Johnson (14a), Odyssey Sims (13a) vs. San Jose State (Dec. 3, 2013) vs. San Jose State (Dec. 18, 2020) 65 vs. McNeese State (Dec. 18, 2020) 65 vs. Oklahoma (Feb. 22, 2020)
Had two with double figure assists Scored 70 points or more in the first half. Scored 60 points or more in second half Scored 20 points or less in first half Scored 20 points or less in second half Failed to make a 3-point field goal Defeated a top 10 team Lost to a ranked team Lost to an unranked team at home Lost to an unranked team thome Lost a regular season, non-conference gan Lost a regular season, non-conference hom Won an overtime game	Niya Johnson (14a), Odyssey Sims (13a) vs. San Jose State (Dec. 3, 2013) vs. San Jose State (Dec. 18, 2020) 63 vs. Oklahoma (Feb. 22, 2020) 65 vs. McNeese State (Dec. 19, 2020)
Had two with double figure assists Scored 70 points or more in the first half. Scored 60 points or more in second half Scored 20 points or less in first half Scored 20 points or less in second half Scored 20 points or less in second half Failed to make a 3-point field goal Defeated a top 10 team Lost to a ranked team Lost to an unranked team Lost to an unranked team at home Lost a regular season, non-conference gan Lost a regular season, non-conference hon Won an overtime game Won a double-overtime game	Niya Johnson (14a), Odyssey Sims (13a) vs. San Jose State (Dec. 3, 2013)
Had two with double figure assists Scored 70 points or more in the first half. Scored 60 points or more in second half Scored 20 points or less in first half Scored 20 points or less in second half Scored 20 points or less in second half Failed to make a 3-point field goal Defeated a top 10 team Lost to a ranked team Lost to an unranked team Lost to an unranked team at home Lost a regular season, non-conference gan Lost a regular season, non-conference hon Won an overtime game Lost a double-overtime game	Niya Johnson (14a), Odyssey Sims (13a) vs. San Jose State (Dec. 3, 2013) .74 vs. Northwestern State (Dec. 18, 2020) .63 vs. Oklahoma (Feb. 22, 2020) .65 vs. McNeese State (Dec. 18, 2020) .65 vs. McNeese State (Dec. 19, 2020) .17 at Oklahoma State (Dec. 30, 2015) .19 vs. Kansas State (Jan. 22, 2014) .000 (0-11) at South Florida (Dec. 1, 2020) .74-58 at #1/1 Connecticut (Jan. 9, 2020) .83-78 at No. 16/14 Arkansas (Dec. 6, 2020) .75-71 vs. Iowa State (Jan. 16, 2021) .75-71 vs. Iowa State (Jan. 16, 2021) .75-71 vs. Iowa State (Jan. 16, 2021) .75-78 vs. No. 16/14 Arkansas (Dec. 6, 2020) .75-71 vs. Iowa State (Jan. 13, 2014) .69-66 at Oklahoma State (Jan. 22, 2014) .69-66 at Oklahoma State (Jan. 26, 2017) .94-85 (OT) vs. #7/7 Mississippi State (March 26, 2017) .95-83 vs. Iowa State (Feb. 1, 2003)
Had two with double figure assists Scored 70 points or more in the first half. Scored 60 points or more in second half Scored 20 points or less in first half Scored 20 points or less in second half Scored 20 points or less in second half Pailed to make a 3-point field goal Defeated a top 10 team Lost to a ranked team Lost to a nuranked team Lost to an unranked team at home Lost a regular season, non-conference gan Lost a regular season, non-conference hon Won an overtime game Lost a double-overtime game Lost a double-overtime game Won a triple-overtime game	Niya Johnson (14a), Odyssey Sims (13a)
Had two with double figure assists Scored 70 points or more in the first half. Scored 60 points or more in second half Scored 20 points or less in first half. Scored 20 points or less in second half Failed to make a 3-point field goal Defeated a top 10 team Lost to a ranked team Lost to an unranked team at home Lost to an unranked team at home Lost a regular season, non-conference gan Lost a regular season, non-conference hom Won an overtime game Lost a double-overtime game Lost a double-overtime game Lost a triple-overtime game Lost a triple-overtime game	Niya Johnson (14a), Odyssey Sims (13a)
Had two with double figure assists Scored 70 points or more in the first half. Scored 60 points or more in second half Scored 20 points or less in first half. Scored 20 points or less in second half Failed to make a 3-point field goal Defeated a top 10 team Lost to a ranked team Lost to a nunranked team Lost to an unranked team at home Lost a regular season, non-conference gan Lost an overtime game Lost an overtime game Lost a double-overtime game Lost a dibuble-overtime game Lost a triple-overtime game Won a triple-overtime game Won a quadruple-overtime game	Niya Johnson (14a), Odyssey Sims (13a) vs. San Jose State (Dec. 3, 2013)

THE LAST TIME A BAYLOR INDIVIDUAL...

Recorded a Triple-Double (Pts/Reb/Ast) Alexis Jones (24p/12r/10a) vs. #20/20 Oklahoma (Jan. 29, 2017)
Recorded a Triple-Double (Pts/Reb/Blk) Brittney Griner (28p/10r/10bl) at West Virginia (March 2, 2013)
Recorded a Double-Double (Pts/Ast)Jordyn Oliver (12p/10a) vs. Northwestern State (Dec. 18, 2020)
Recorded a Double-Double (Reb/Ast)Niya Johnson (10r/19a) vs. McNeese State (Dec. 13, 2015)
Recorded a Double-Double (Pts/Blk)Brittney Griner (28p/10bl) at West Virginia (March 2, 2013)
Had a 20/10 Performance (Pts/Ast) Te'a Cooper (23p/10a) vs. Houston Baptist (Nov. 14, 2019)
Had a 30/10 Performance (Pts/Reb) NaLyssa Smith (30p/15r) vs. Oklahoma State (Jan. 12, 2020)
Had a 20/20 Performance (Pts/Reb) Kalani Brown (20p/23r)at #21/22 Oklahoma State (Feb. 13, 2018)
Had a 30/20 Performance (Pts/Reb)Brittney Griner (33p/22r) vs. #23 Florida State (March 26, 2013)
Had a 40/20 Performance (Pts/Reb) Danielle Crockrom (41p/22r) at Texas A&M (Jan. 20, 2001)
Scored 50 Points Brittney Griner (50) vs. Kansas State (March 4, 2013)
Scored 40 Points Juicy Landrum (42) vs. Arkansas State (Dec. 18, 2019)
Scored 30 PointsNaLyssa Smith (30) vs. Northwestern State (Dec. 18, 2020)
Had 20 ReboundsKalani Brown (23) at #21/22 Oklahoma State (Feb. 13, 2018)
Had 10 Assists Didi Richards (10) vs. Texas (Feb. 14, 2021)
Had 5 Steals Dijonai Carrington (6) vs. McNeese State (Dec. 19, 2020)
Had 5 Blocked Shots Lauren Cox (5) vs TCU (Feb. 22, 2020)
Had 10 Blocked ShotsBrittney Griner (10) at West Virginia (March 2, 2013)

THE LAST TIME A BAYLOR OPPONENT...

Scored 100 Points			
Scored 90 Points			
Scored Fewer than 30 Points			
Won by 30 Points			
Shot 65 pct from the floor			
	61.0 (36-59) by Oklahoma (Jan. 15, 2000)		
Shot 50 pct from the floor	52.8% (28-53) by No. 5/6 South Carolina (Nov. 30, 2019)		
Shot less than 25 pct from the floor			
Shot 50 pct from 3-point range			
Shot less than 20 pct from 3-point range			
Made 10 3-point field goals	(12-24) by Iowa State (Jan. 31, 2021)		
Shot less than 50 pct from the FT line	40.0% (4·10) by Texas (Feb. 14, 2021)		
Had 50 Rebounds	51 by Kansas (Jan. 19, 2014)		
Had 20 Offensive Rebounds			
Had 20 Assists			
Had 20 Turnovers			
Had 10 Steals			
	10 by Oklahoma (Feb. 21, 2009)		
Had two 20-point scorers	Amber Ramirez (23), Chelsea Dunge (22)		
	at No. 16/14 Arkansas (Dec. 6, 2020)		
	by #22/25 Tennessee (Dec. 4, 2016)		
.,	McNeese State (Dec. 19, 2020)		
•			
Scored 50 points or more in the second half			
•			
Failed to make a 3-point field goal	(0-13) by Texas Tech (Feb. 10, 2021)		

THE LAST TIME AN OPPONENT INDIVIDUAL...

Had a 30/10 Performance (Pts/Reb)	Maya Moore (34 pts, 12 reb)
	Connecticut (April 4, 2010)
Had a 20/10 Performance (Pts/Reb)	Ashley Jones (27 pts, 12 reb),
	Iowa State (Jan. 16, 2021)
Scored 30 Points	
Scored 40 Points	41 by Morgan William, #7/7 Mississippi State (March 26, 2017)
Had 20 Rebounds	
Had 15 Rebounds	
Had 10 Assists	
Had 5 Steals	
Had 5 Blocked Shots	

* School record

^ NCAA record

+ Opponent record



₿ī

#2 • G • 6-1 • SR. • 3L • CYPRESS, TEXAS (CYPRESS RANCH HS)

Total



NOTABLE HONORS • 2020-21 LIEBERMAN AWARD FINALIST

- 2020-21 NAISMITH TROPHY AWARD PRESEASON WATCH LIST
- 2020-21 PRESEASON ALL-BIG 12 TEAM
- 2020 NAISMITH DEFENSIVE PLAYER OF THE YEAR
- 2020 WBCA DEFENSIVE PLAYER OF THE YEAR
- 2020 BIG 12 DEFENSIVE PLAYER OF THE YEAR
- 2020 BIG 12 ALL-DEFENSIVE TEAM (UNANIMOUS)

- 2020 ALL-BIG 12 SECOND TEAM
- 2020 ACADEMIC ALL-BIG 12 SECOND TEAM

- 2019 NCAA GREENSBORO REGIONAL ALL-TOURNEY TEAM • 2019 WACO TRIBUNE DEFENSIVE PLAYER OF THE YEAR
- 2019 BIG 12 ALL-DEFENSIVE TEAM
- 2019 ACADEMIC ALL BIG 12 FIRST TEAM

- COMMISSIONER'S HONOR ROLL (FALL 2017,
- SPRING 2018, FALL 2018, SPRING 2019, FALL 2019)

Rebounds

• 2020 ALL-TEXAS THIRD TEAM (DAVE CAMPBELL'S) 2020 ALL-TEXAS DEFENSIVE TEAM (DAVE CAMPBELL'S)

• 2020 TEXAS DEFENSIVE PLAYER OF THE YEAR (DAVE CAMPBELL'S)

• 2018 BIG 12 ALL-ROOKIE TEAM

Free throws

2020-2021 GAME-BY-GAME STATISTICS **DIDI RICHARDS**

MAJOR
Communication Studies

3-Point Field Goal Attempts

1 vs. Coppin State [11/12/17]

Free Throws

9 vs. TCU [2/12/20]

Free Throw Attempts

10 vs. TCU [2/12/20]

Minutes Played 40, multiple times

MAJOR	Opponent	Date	gs	min	fg-fga	pct	3fg-fga	pct	ft-fta	pct	off	def	tot	avg	pf	а	t/o	blk	stl	pts	avg
Communication Studies	at South Fla.	12/01/20)	30	1-4	.250	0-0	.000	2-3	.667	0	3	3	3.0	4	7	2	1	2	4	4.(
communication studies	at Arkansas	12/06/20	*	37	4-8	.500	0-0	.000	0-2	.000	0	7	7	5.0	3	8	6	0	0	8	6.0
	at West Virginia	12/10/20	*	36	5-10	.500	0-0	.000	0-0	.000	1	2	3	4.3	1	4	2	2	1	10	7.3
CAREER HIGHS	TEXAS TECH	12/14/20	*	20	2-7	.286	0-0	.000	2-2	1.000	1	2	3	4.0	2	4	4	1	1	6	7.0
Points	SOUTHERN U.	12/16/20	*	25	2-3	.667	0-0	.000	0-0	.000	2	2	4	4.0	2	6	1	0	1	4	6.4
25 vs. South Carolina [3/30/19]	NORTHWESTERN ST.	12/18/20	*	19	2-5	.400	0-0	.000	0-1	.000	0	1	1	3.5	0	3	0	0	3	4	6.0
Rebounds	MCNEESE	12/19/20	*	13	6-6	1.000	0-0	.000	2-2	1.000	0	0	0	3.0	0	6	0	0	2	14	7.
12 vs. Iowa State [1/28/20]	at TCU	01/02/21	*	40	4-9	.444	0-0	.000	6-8	.750	1	5	6	3.4	3	7	4	2	1	14	8.0
Assists	IOWA ST.	01/16/21	*	29	4-13	.308	0-0	.000	0-2	.000	1	3	4	3.4	1	10	0	0	3	8	8.0
12, vs. Oklahoma [1/23/21]	at Oklahoma St.	01/20/21	*	38	5-9	.556	0-0	.000	1-3	.333	3	3	6	3.7	1	7	3	1	4	11	8.3
Blocks	OKLAHOMA	01/23/21	*	32	1-5	.200	0-0	.000	3-3	1.000	0	0	0	3.4	3	12	1	0	1	5	8.0
4, vs. lowa State [1/28/20]	TCU	01/26/21	*	16	1-3	.333	0-0	.000	0-0	.000	0	2	2	3.3	0	6	2	0	1	2	7.5
Steals	at Iowa St.	01/31/21	*	38	3-7	.429	0-0	.000	6-6	1.000	1	3	4	3.3	4	5	1	1	2	12	7.8
6, vs. No. 8/8 Iowa (4/1/19)	KANSAS	02/04/21	*	25	2-4	.500	0-0	.000	3-6	.500	1	2	3	3.3	1	7	2	1	0	7	7.8
Field Goals	at Kansas St.	02/07/21	*	40	2-2	1.000	0-0	.000	3-4	.750	1	1	2	3.2	1	10	2	0	3	7	7.7
11 vs. South Carolina [3/30/19]	at Texas Tech	02/10/21	*	22	4-8	.500	0-0	.000	0-0	.000	2	1	3	3.2	2	6	2	1	1	8	7.8
Field Goal Attempts	TEXAS	02/14/21		37	0-4	.000	0-0	.000	2-4	.500	0	3	3	3.2	1	10	3	1	2	2	7.4
17 vs. Indiana [11/29/19]	at Oklahoma	02/21/21	*	35	5-6	.833	0-0	.000	1-2	.500	1	5	6	3.3	5	5	6	0	0	11	7.6
3-Point Field Goals	Totals		17	532	53-113	.469	0-0	.000	31-48	.646	15	45	60	3.3	34	123	41	11	28	137	7.6
n/a				=							-	-				•			-		

3-Pointers

Games played: 18 Minutes/game: 29.6 Points/game: 7.6 FG Pct: 46.9 FT Pct: 64.6

Rebounds/game: 3.3 Assists/game: 6.8 Turnovers/game: 2.3 Assist/turnover ratio: 3.0 Steals/game: 1.6 Blocks/game: 0.6

MISCELLANEOUS

Double-Figure Scoring	27
Double-Figure Rebounds	4
Led Team in Assists	39
Led Team in Steals	36
Led Team in Blocks	12
Double Figure Assists	5
Double-Doubles	4
Led Team in Scoring	4
Led Team in Rebounds	1

BICHARDS' CAREER STATISTICS

			Total	1	3-Point		F-Throw	s		Rebo	ounds	Í							Scori	ng
Season	gp-gs	min/avg	fg-fga	pct	fg-fga	pct	ft-fta	pct	off	def	tot	avg	pf	fo	ast	to	blk	stl	pts	avg
2017-18	33-1	595/18.0	72-153	.471	0-1	.000	25-49	.510	58	83	141	4.3	52	0	53	41	20	28	169	5.1
2018-19	38-38	1023/26.9	118-226	.522	0-0	.000	38-67	.567	66	76	142	3.7	88	1	155	61	17	56	274	7.2
2019-20	30-30	896/29.9	92-185	.497	0-0	.000	62-80	.775	49	97	146	4.9	61	1	171	58	25	52	246	8.2
2020-21	18-17	532/29.6	53-113	.469	0-0	.000	31-48	.646	15	45	60	3.3	34	1	123	41	11	28	137	7.6
TOTAL	119-86	3046/25.6	335-677	.495	0-1	.000	156-244	.639	188	301	489	4.1	235	3	502	201	73	164	826	6.9

#12 • G • 5.6 • SR. • 3L • DESTREHAN, LA. (DESTREHAN HS)

- **NOTABLE HONORS**
- 2020 ACADEMIC ALL-BIG 12 FIRST TEAM
- 2019 ACADEMIC ALL-BIG 12 FIRST TEAM
- BIG 12 COMMISSIONER'S HONOR ROLL (FALL 2017, FALL 2018, SPRING

2020-2021 GAME-BY-GAME STATISTICS

2019, FALL 2020) • 2018 BIG 12 ALL-ROOKIE TEAM

MOON URSIN

MAJOR Kinesiology

CAREER HIGHS
Points
22 vs. West Virginia [1/18/20]
Rebounds
15 at Iowa State [1/31/21]
Assists
7, twice
Blocks
2, three times
Steals
4 vs. McNeese State [12/19/20]
Field Goals
<u>9 at TCU [1/2/21]</u>
Field Goal Attempts
15 at TCU [1/2/21]
3-Point Field Goals
3 vs. Nicholls [11/6/18]
3-Point Field Goal Attempts
4, multiple times
Free Throws
4, vs. West Virginia [1/18/20];
4, at Texas [2/4/19]
Free Throw Attempts
5, at Texas [2/4/19]
Minutes Played
40 at TCU [1/2/21]

				Total	1	3-Poin	ters	Free th	rows		Rebou	inds								
Opponent	Date	gs	min	fg-fga	pct	3fg-fga	pct	ft-fta	pct	off	def	tot	avg	pf	а	t/o	blk	stl	pts	avg
CENTRAL ARK.	11/25/20	*	27	4-9	.444	1-1	1.000	1-2	.500	1	6	7	7.0	0	4	2	0	1	10	10.0
at South Fla.	12/01/20	*	24	1-4	.250	0-2	.000	1-2	.500	2	3	5	6.0	1	1	2	1	2	3	6.5
at Arkansas	12/06/20	*	28	5-10	.500	2-3	.667	2-2	1.000	0	3	3	5.0	4	4	1	0	0	14	9.0
at West Virginia	12/10/20	*	38	5-13	.385	2-3	.667	0-0	.000	1	7	8	5.8	1	5	3	2	2	12	9.8
TEXAS TECH	12/14/20	*	24	2-5	.400	0-1	.000	0-0	.000	2	5	7	6.0	1	4	1	1	2	4	8.6
SOUTHERN U.	12/16/20	*	24	2-6	.333	0-1	.000	0-0	.000	3	3	6	6.0	1	4	1	1	2	4	7.8
NORTHWESTERN ST.	12/18/20	*	17	3-4	.750	1-2	.500	0-0	.000	0	2	2	5.4	0	7	0	0	1	7	7.7
MCNEESE	12/19/20	*	17	3-6	.500	1-3	.333	0-2	.000	1	1	2	5.0	0	6	0	0	4	7	7.6
at TCU	01/02/21	*	40	9-15	.600	2-3	.667	1-1	1.000	2	8	10	5.6	2	7	2	1	1	21	9.1
IOWA ST.	01/16/21	*	30	6-10	.600	0-0	.000	0-0	.000	0	2	2	5.2	3	3	0	1	0	12	9.4
at Oklahoma St.	01/20/21	*	37	7-14	.500	1-2	.500	5-5	1.000	1	7	8	5.5	1	1	2	0	2	20	10.4
OKLAHOMA	01/23/21	*	31	7-9	.778	0-1	.000	0-0	.000	1	10	11	5.9	0	2	2	0	2	14	10.7
TCU	01/26/21	*	39	9-19	.474	0-3	.000	3-5	.600	3	6	9	6.2	2	5	0	0	1	21	11.5
at Iowa St.	01/31/21	*	40	5-12	.417	1-1	1.000	0-0	.000	4	11	15	6.8	2	6	3	0	1	11	11.4
KANSAS	02/04/21	*	36	5-13	.385	0-2	.000	6-7	.857	6	3	9	6.9	1	3	1	0	1	16	11.7
at Kansas St.	02/07/21	*	38	6-11	.545	2-5	.400	2-2	1.000	2	3	5	6.8	1	4	4	1	2	16	12.0
at Texas Tech	02/10/21	*	25	3-8	.375	1-4	.250	0-0	.000	2	4	6	6.8	1	3	1	0	0	7	11.7
TEXAS	02/14/21	*	38	3-6	.500	0-0	.000	5-8	.625	4	8	12	7.1	4	2	2	0	2	11	11.7
at Oklahoma	02/21/21	*	40	7-15	.467	2-6	.333	1-2	.500	1	3	4	6.9	1	4	3	0	2	17	11.9
Totals		19	593	92-189	.487	16-43	.372	27-38	.711	36	95	131	6.9	26	75	30	8	28	227	11.9

Games played: 19 Minutes/game: 31.2 Points/game: 11.9 FG Pct: 48.7 3FG Pct: 37.2 FT Pct: 71.1

Rebounds/game: 6.9 Assists/game: 3.9 Turnovers/game: 1.6 Assist/turnover ratio: 2.5 Steals/game: 1.5 Blocks/game: 0.4

MISCELLANEOUS

Double-Figure Scoring	26
Led Team in Steals	9
Led Team in Rebounds	7
Led Team in Scoring	5
Led Team in Assists	4
Led Team in Blocks	4
Double-Figure Rebounds	5
20-Point Games	5
Double-Doubles	4

URSIN'S CAREER STATISTICS

馰

			Total		3-Point		F-Throw	s		Rebo	ounds								Scori	ng
Season	gp-gs	min/avg	fg-fga	pct	fg-fga	pct	ft-fta	pct	off	def	tot	avg	pf	fo	ast	to	blk	stl	pts	avg
2017-18	28-1	294/10.5	33-88	.375	4-24	.167	10-18	.556	20	35	55	2.0	23	0	22	26	1	14	80	2.9
2018-19	38-1	452/11.9	58-116	.500	16-38	.421	20-32	.625	24	64	88	2.3	35	0	55	25	4	20	152	4.0
2019-20	30-3	463/15.4	62-132	.470	12-38	.316	18-28	.643	21	68	89	3.0	25	0	41	23	10	23	154	5.1
2020-21	19-19	593/31.2	92-189	.487	16-43	.372	27-38	.711	36	95	131	6.9	26	0	75	30	8	28	227	11.9
TOTAL	115-24	1802/15.7	245-525	.467	48-143	.336	75-116	.647	101	262	363	3.2	109	0	193	104	23	85	613	5.3





#21 • G • 5-11 • GR-TR • SAN DIEGO, CALIF. (STANFORD)

NOTABLE HONORS

- 2020-21 NAISMITH TROPHY AWARD PRESEASON WATCH LIST
- 2020-21 DRYSDALE AWARD PRESEASON WATCH LIST
- 2020-21 BIG 12 PRESEASON NEWCOMER OF THE YEAR



2020-2021 GAME-BY-GAME STATISTICS

		 1	• • •
MΔ	INR		

MAJOR Sports Management (MEd)

CAREER HIGHS

Points
33, at Tennessee [12/18/18] *
Rebounds
22, vs. UC Riverside [11/7/17] *
Assists
5, multiple times *
Blocks
2 vs. UC Davis [3/23/19] *
2 vs. BYU [3/25/19] *
Steals
6, vs. McNeese State [12/19/20]
Field Goals
11, at Tennessee [12/18/18] *
<u>11, UCLA [1/6/19] *</u>
Field Goal Attempts
22 vs. Oregon [3/10/19] *
3-Point Field Goals
4, at Tennessee [12/18/18] *
3-Point Field Goal Attempts
8, several times *
Free Throws
12, vs. FGCU [11/23/18] *
Free Throw Attempts
15, vs. FGCU [11/23/18] *
Minutes Played
39, at USC [1/19/18] *
39, UCLA [1/6/19] *

* Accomplished at Stanford

MISCELLANEOUS

Double-Figure Scoring	55
Led BU in Steals	6
Led BU in Blocks	3
Led BU in Scoring	3

			1010		0.1.0111		1100 11				nao	I							
Opponent	Date	gs min	fg-fga	pct	3fg-fga	pct	ft-fta	pct	off	def	tot	avg	pf	а	t/o	blk	stl	pts	avg
CENTRAL ARK.	11/25/20	18	3-10	.300	1-5	.200	4-8	.500	1	3	4	4.0	2	3	3	1	3	11	11.0
at South Fla.	12/01/20	11	2-8	.250	0-2	.000	0-0	.000	2	2	4	4.0	2	3	1	1	1	4	7.5
at Arkansas	12/06/20	25	8-16	.500	2-7	.286	6-6	1.000	3	2	5	4.3	5	1	2	0	3	24	13.0
at West Virginia	12/10/20	26	6-13	.462	3-7	.429	4-6	.667	5	2	7	5.0	3	2	4	0	5	19	14.5
TEXAS TECH	12/14/20	18	6-11	.545	1-5	.200	0-0	.000	0	2	2	4.4	1	2	1	0	2	13	14.2
SOUTHERN U.	12/16/20	19	1-5	.200	0-2	.000	1-2	.500	0	5	5	4.5	0	1	3	0	1	3	12.3
NORTHWESTERN ST.	12/18/20	18	5-6	.833	2-3	.667	1-2	.500	0	5	5	4.6	2	5	1	1	5	13	12.4
MCNEESE	12/19/20	21	4-11	.364	1-5	.200	0-0	.000	2	5	7	4.9	2	3	2	0	6	9	12.0
at TCU	01/02/21	11	2-5	.400	1-3	.333	0-2	.000	0	2	2	4.6	3	1	2	0	1	5	11.2
at Iowa St.	01/31/21	35	7-15	.467	2-6	.333	1-2	.500	1	2	3	4.4	3	4	2	0	3	17	11.8
KANSAS	02/04/21	22	5-12	.417	3-6	.500	4-5	.800	4	3	7	4.6	2	4	4	1	0	17	12.3
at Kansas St.	02/07/21	31	6-16	.375	4-11	.364	0-0	.000	1	3	4	4.6	2	2	2	1	1	16	12.6
at Texas Tech	02/10/21	17	5-9	.556	2-4	.500	0-0	.000	3	1	4	4.5	2	1	1	0	3	12	12.5
TEXAS	02/14/21	23	4-11	.364	2-5	.400	3-4	.750	2	5	7	4.7	5	1	5	2	0	13	12.6
at Oklahoma	02/21/21	30	7-13	.538	1-6	.167	4-5	.800	0	1	1	4.5	2	1	2	1	0	19	13.0
Totals		0 325	71-161	.441	25-77	.325	28-42	.667	24	43	67	4.5	36	34	35	8	34	195	13.0

3-Pointers

Total

Games played: 15 Minutes/game: 21.7 Points/game: 13.0 FG Pct: 44.1 3FG Pct: 32.5 FT Pct: 66.7

Rebounds/game: 4.5 Assists/game: 2.3 Turnovers/game: 2.3 Assist/turnover ratio: 1.0 Steals/game: 2.3 Blocks/game: 0.5

Free throws


Rebounds

CARRIN	GTON'S	CAREER S	TATISTICS

			Total	I	3-Point		F-Throw	rs		Rebo	ounds								Scori	ng
Season	gp-gs	min/avg	fg-fga	pct	fg-fga	pct	ft-fta	pct	off	def	tot	avg	pf	fo	ast	to	blk	stl	pts	avg
2016-17*	35-0	274/7.8	35-79	.443	5-21	.238	11-19	.579	21	59	80	2.3	36	0	14	24	3	19	86	2.5
2017-18*	32-7	721/22.5	107-267	.401	30-107	.280	39-57	.684	51	127	178	5.6	65	0	58	69	7	46	283	8.8
2018-19*	36-36	1039/28.9	180-397	.453	37-112	.330	108-157	.688	68	201	269	7.5	62	0	56	75	14	40	505	14.0
2019-20*	5-5	75/15.0	17-35	.486	2-7	.286	2-5	.400	7	19	26	5.2	7	0	5	10	3	1	38	7.6
2020-21	15-0	325/21.7	71-161	.441	25-77	.325	28-42	.667	24	43	67	4.5	36	2	34	35	8	34	195	13.0
TOTAL	15-0	325/21.7	71-161	.441	25-77	.325	28-42	.667	24	43	67	4.5	36	2	34	35	8	34	195	13.0
All*	123-48	2434/19.8	410-939	.437	99-324	.306	188-280	.671	171	449	620	5.0	206	2	167	213	35	140	1107	9.0



#3 • G • 5-9 • RS-JR. • 2L • EULESS, TEXAS (TRINITY HS)



• 2019 ACADEMIC ALL-BIG 12 SECOND TEAM

- BIG 12 COMMISSIONER'S HONOR ROLL (SPRING 2018)
- 2018 BIG 12 ALL-ROOKIE TEAM

TRINITY OLIVER

MAJOR

Exercise	Physio	logy
----------	--------	------

CAREER	HIGHS
UNILEEN	mano

Points
14, vs. Oklahoma [1/23/21]
at South Florida [12/1/20]
Rebounds
7 three times
Assists
6 vs. Northwestern St. [12/18/20]
Blocks
2 vs. Grambling State [11/8/19]
Steals
3 vs. Houston Baptist [11/14/19]
Field Goals
6, vs. Southern [12/16/20]
6, at South Florida [12/1/20]
Field Goal Attempts
11, at South Florida {12/1/20]
3-Point Field Goals
1 vs. Arkansas State [12/18/19]
3-Point Field Goal Attempts
1, twice
Free Throws
4 vs. Northwestern St. [12/18/20]
Free Throw Attempts
5 vs. Coppin State [11/12/17]
Minutes Played
32, at South Florida {12/1/20]
`

MISCELLANEOUS

Double Figure Scoring	5
Led Team in Steals	4
Led Team in Rebounds	1
Led Team in Blocks	1

				Total	1	3-Point	ers	Free th	rows		Rebou	nds	- 1							
Opponent	Date	gs	min	fg-fga	pct	3fg-fga	pct	ft-fta	pct	off	def	tot	avg	pf	а	t/o	blk	stl	pts	avg
CENTRAL ARK.	11/25/20	*	25	1-3	.333	0-0	.000	0-0	.000	1	2	3	3.0	1	0	1	0	1	2	2.0
at South Fla.	12/01/20	*	32	6-11	.545	0-0	.000	2-4	.500	3	2	5	4.0	2	1	2	0	2	14	8.0
at Arkansas	12/06/20	*	25	2-6	.333	0-1	.000	0-2	.000	3	1	4	4.0	3	3	4	0	1	4	6.7
at West Virginia	12/10/20	*	14	1-3	.333	0-0	.000	0-0	.000	2	2	4	4.0	0	1	1	0	0	2	5.5
TEXAS TECH	12/14/20	*	22	4-7	.571	0-0	.000	2-2	1.000	3	2	5	4.2	0	3	0	1	0	10	6.4
SOUTHERN U.	12/16/20	*	18	6-9	.667	0-0	.000	0-1	.000	4	1	5	4.3	2	0	3	0	0	12	7.3
NORTHWESTERN ST.	12/18/20	*	18	1-2	.500	0-0	.000	4-4	1.000	1	3	4	4.3	0	6	0	0	1	6	7.1
MCNEESE	12/19/20	*	19	3-4	.750	0-0	.000	1-1	1.000	0	2	2	4.0	0	0	1	1	0	7	7.1
at TCU	01/02/21	*	18	0-7	.000	0-0	.000	0-0	.000	2	1	3	3.9	2	0	1	0	0	0	6.3
IOWA ST.	01/16/21		13	3-5	.600	0-0	.000	0-0	.000	2	1	3	3.8	2	0	0	0	2	6	6.3
at Oklahoma St.	01/20/21		21	2-7	.286	0-0	.000	2-2	1.000	1	3	4	3.8	3	3	0	1	1	6	6.3
OKLAHOMA	01/23/21	*	31	7-9	.778	0-0	.000	0-0	.000	1	4	5	3.9	5	3	0	0	1	14	6.9
TCU	01/26/21	*	21	1-4	.250	0-0	.000	0-2	.000	0	5	5	4.0	0	3	0	0	2	2	6.5
at Iowa St.	01/31/21	*	16	1-3	.333	0-0	.000	2-4	.500	4	2	6	4.1	1	1	0	1	0	4	6.4
KANSAS	02/04/21	*	12	0-3	.000	0-0	.000	0-0	.000	0	1	1	3.9	2	1	1	0	1	0	5.9
at Kansas St.	02/07/21	*	9	0-1	.000	0-0	.000	0-0	.000	0	1	1	3.8	0	1	0	0	0	0	5.6
at Texas Tech	02/10/21	*	23	3-5	.600	0-0	.000	0-0	.000	0	1	1	3.6	2	0	2	0	2	6	5.6
TEXAS	02/14/21	*	12	0-1	.000	0-0	.000	3-4	.750	1	1	2	3.5	1	0	3	0	0	3	5.4
at Oklahoma	02/21/21	*	28	3-5	.600	0-0	.000	2-3	.667	3	2	5	3.6	2	2	3	0	2	8	5.6
Totals		17	377	44-95	.463	0-1	.000	18-29	.621	31	37	68	3.6	28	28	22	4	16	106	5.6

Games played: 19 Minutes/game: 19.8 Points/game: 5.6 FG Pct: 46.3 3FG Pct: 0.0 FT Pct: 62.1

Rebounds/game: 3.6 Assists/game: 1.5 Turnovers/game: 1.2 Assist/turnover ratio: 1.3 Steals/game: 0.8 Blocks/game: 0.2

OLIVER'S CAREER STATISTICS

	UAILE																			
			Total		3-Point	:	F-Throw	s		Rebo	ounds								Scori	ng
Season	gp-gs	min/avg	fg-fga	pct	fg-fga	pct	ft-fta	pct	off	def	tot	avg	pf	fo	ast	to	blk	stl	pts	avg
2017-18	7-0	63/9.0	9-19	.474	0-0	.000	5-9	.556	4	11	15	2.1	3	0	5	2	0	3	23	3.3
2018-19	28-0	170/6.1	13-33	.394	0-0	.000	8-16	.500	16	23	39	1.4	23	0	21	5	1	9	34	1.2
2019-20	23-0	227/9.9	24-46	.522	1-1	1.000	10-13	.769	18	22	40	1.7	13	0	20	11	4	14	59	2.6
2020-21	19-17	377/19.8	44-95	.463	0-1	.000	18-29	.621	31	37	68	3.6	28	1	28	22	4	16	106	5.6
TOTAL	77-17	837/10.9	90-193	.466	1-2	.500	41-67	.612	69	93	162	2.1	67	1	74	40	9	42	222	2.9

#51 • 6.0 • F • JR • 2L • CAVE CREEK, ARIZ. • CACTUS SHADOW HS

Total

• 2020 ACADEMIC ALL-BIG 12 FIRST TEAM

- 2019 BIG 12 ALL-ROOKIE TEAM
- COMMISSIONER'S HONOR ROLL (FALL 2018, SPRING 2019, FALL 2019)

2020-2021 GAME-BY-GAME STATISTICS

CAITLIN BICKLE

MAJOR Health Kinesiology & Leisure Studies

CAREER HIGHS

Points
14 vs. Central Arkansas [11/25/20]
Rebounds
11 vs. Northwestern St. [12/18/20]
vs. Central Arkansas [11/25/20]
Assists
5 vs. Lamar [11/21/19]
Blocks
3 vs. Georgia [12/4/19]
Steals
4 vs. Central Arkansas [11/25/20]
Field Goals
5 vs. Central Arkansas [11/25/20]
Field Goal Attempts
9, vs. South Carolina [11/30/19]
3-Point Field Goals
2 vs. Southern (11/15/18);
vs. Nicholls [11/6/18]
3-Point Field Goal Attempts
4 multiple times
Free Throws
6 vs. Washington St. (11/28/19)
Free Throw Attempts
7 vs. Washington St. (11/28/19)
Minutes Played
29 at West Virginia [11/25/20]

MISCELLANEOUS

Double-Figure Scoring	4
Double-Figure Rebounding	2
Double-Doubles	
Led Team in Rebounds	1
Led Team in Steals	4
Led Team in Blocks	:
Led Team in Assists	1

Opponent	Date	gs mi	n fg-fg	a pct	3fg-fga	pct	ft-fta	pct	off	def	tot	avg	pf	а	t/o	blk	stl	pts	avg
CENTRAL ARK.	11/25/20	* 27		.833	0-0	.000	4-6	.667	5	6	11	11.0	2	2	0	1	4	14	14.0
at South Fla.	12/01/20	8	0-3	.000	0-2	.000	1-2	.500	0	0	0	5.5	1	1	1	0	2	1	7.5
at Arkansas	12/06/20	17	1-4	.250	0-3	.000	0-0	.000	0	4	4	5.0	0	1	0	0	0	2	5.7
at West Virginia	12/10/20	29	2-8	.250	1-4	.250	2-2	1.000	3	3	6	5.3	2	2	1	1	0	7	6.0
TEXAS TECH	12/14/20	22	2-6	.333	0-0	.000	1-2	.500	1	7	8	5.8	3	3	0	1	1	5	5.8
SOUTHERN U.	12/16/20	18	2-3	.667	0-0	.000	2-2	1.000	3	4	7	6.0	0	2	1	0	0	6	5.8
NORTHWESTERN ST.	12/18/20	18	2-4	.500	0-0	.000	2-2	1.000	5	6	11	6.7	1	3	0	2	0	6	5.9
MCNEESE	12/19/20	22	2-5	.400	0-2	.000	2-2	1.000	1	7	8	6.9	1	1	0	0	2	6	5.9
at TCU	01/02/21	13	2-4	.500	1-1	1.000	0-0	.000	3	1	4	6.6	1	1	1	0	0	5	5.8
OKLAHOMA	01/23/21	2	0-0	.000	0-0	.000	0-0	.000	1	0	1	6.0	1	0	0	0	0	0	5.2
TCU	01/26/21	9	0-1	.000	0-0	.000	0-0	.000	2	3	5	5.9	1	0	0	0	1	0	4.7
at Iowa St.	01/31/21	21	3-6	.500	0-0	.000	2-2	1.000	2	3	5	5.8	2	1	1	0	2	8	5.0
KANSAS	02/04/21	15	4-5	.800	1-1	1.000	0-0	.000	1	5	6	5.8	3	3	1	1	1	9	5.3
at Kansas St.	02/07/21	14	2-3	.667	1-2	.500	0-0	.000	2	1	3	5.6	4	0	2	0	0	5	5.3
at Texas Tech	02/10/21	8	0-1	.000	0-0	.000	0-0	.000	0	1	1	5.3	3	1	0	0	0	0	4.9
TEXAS	02/14/21	6	0-0	.000	0-0	.000	2-2	1.000	0	0	0	5.0	1	0	1	0	0	2	4.8
at Oklahoma	02/21/21	14	. 0-1	.000	0-0	.000	0-0	.000	1	2	3	4.9	0	0	2	0	0	0	4.5
Totals		1 26	3 27-6	0.450	4-15	.267	18-22	.818	30	53	83	4.9	26	21	11	6	13	76	4.5

3-Pointers

Free throws

Rebounds

Games played: 17 Minutes/game: 15.5 Points/game: 4.5 FG Pct: 45.0 3FG Pct: 26.7 FT Pct: 81.8

Rebounds/game: 4.9 Assists/game: 1.2 Turnovers/game: 0.6 Assist/turnover ratio: 1.9 Steals/game: 0.8 Blocks/game: 0.4

BICKLE'S CAREER STATISTICS

			Total		3-Point		F-Throw	s		Rebo	ounds								Scori	ng
Season	gp-gs	min/avg	fg-fga	pct	fg-fga	pct	ft-fta	pct	off	def	tot	avg	pf	fo	ast	to	blk	stl	pts	avg
2018-19	28-0	162/5.8	19-42	.452	6-14	.429	12-18	.667	16	16	32	1.1	14	0	8	15	3	11	56	2.0
2019-20	26-0	235/9.0	29-52	.558	3-11	.273	11-17	.647	14	41	55	2.1	23	0	20	15	5	4	72	2.8
2020-21	17-1	263/15.5	27-60	.450	4-15	.267	18-22	.818	30	53	83	4.9	26	0	21	11	6	13	76	4.5
TOTAL	71-1	660/9.3	75-154	.487	13-40	.325	41-57	.719	60	110	170	2.4	63	0	49	41	14	28	204	2.9

200



NOTABLES

- 2020-21 LESLIE AWARD PRESEASON WATCH LIST
- 2020-21 PRESEASON ALL-BIG 12 TEAM
- 2020 BIG 12 SIXTH PERSON OF THE YEAR
- 2020 ACADEMIC ALL-BIG 12 SECOND TEAM
- 2020 NAISMITH/WBCA LISA LESLIE AWARD FINALIST
- 2019 BIG 12 ALL-FRESHMAN TEAM (WACO-TRIBUNE HERALD)

2020-2021 GAME-BY-GAME STATISTICS

• COMMISSIONER'S HONOR ROLL (SPRING 2019)

QUEEN EGBO

MAJOR Health, Kinesiology & Leisure Studies

CAREER HIGHS

Points
25 at South Florida [12/1/20]
Rebounds
15, vs. Oklahoma State [1/12/20]
Assists
3, at South Florida [12/1/20]
Blocks
4 three times
Steals
4, vs. McNeese State [12/19/20]
Field Goals
10, at South Florida [12/1/20];
vs. Northwestern State [12/18/20]
Field Goal Attempts
19, at South Florida [12/1/20]
3-Point Field Goals
n/a
3-Point Field Goal Attempts
2 vs. Arkansas St. [12/18/19]
Free Throws
7 vs. UTRGV[12/31/18]
Free Throw Attempts
12 vs. UTRGV[12/31/18]
Minutes Played
32 at South Florida [12/1/20]

MISCELLANEOUS

Double-Figure Scoring	35
Double-Figure Rebounding	17
Double-Doubles	13
Led Team in Blocks	15
Led Team in Rebounds	13
Led Team in Steals	9
Led Team in Scoring	6
20-Point Games	4

				Total	1	3-Point	ers	Free th	rows		Rebou	nds								
Opponent	Date	gs	min	fg-fga	pct	3fg-fga	pct	ft-fta	pct	off	def	tot	avg	pf	а	t/o	blk	stl	pts	avg
at South Fla.	12/01/20	*	32	10-19	.526	0-0	.000	5-6	.833	6	5	11	11.0	2	3	4	3	1	25	25.0
at Arkansas	12/06/20	*	11	2-6	.333	0-0	.000	2-2	1.000	2	5	7	9.0	5	1	4	0	0	6	15.5
at West Virginia	12/10/20	*	14	2-3	.667	0-0	.000	1-1	1.000	1	3	4	7.3	3	0	4	0	1	5	12.0
TEXAS TECH	12/14/20	*	16	4-7	.571	0-0	.000	0-3	.000	3	4	7	7.3	4	0	2	0	1	8	11.0
SOUTHERN U.	12/16/20	*	24	6-12	.500	0-0	.000	3-6	.500	6	5	11	8.0	1	1	0	0	0	15	11.8
NORTHWESTERN ST.	12/18/20	*	21	10-15	.667	0-0	.000	1-2	.500	3	6	9	8.2	0	3	2	1	2	21	13.3
MCNEESE	12/19/20	*	19	6-9	.667	0-0	.000	2-4	.500	2	3	5	7.7	0	1	4	3	4	14	13.4
at TCU	01/02/21	*	12	1-4	.250	0-0	.000	1-2	.500	3	2	5	7.4	3	0	2	2	1	3	12.1
IOWA ST.	01/16/21	*	20	5-9	.556	0-0	.000	1-2	.500	1	4	5	7.1	4	0	1	2	0	11	12.0
at Oklahoma St.	01/20/21	*	26	3-9	.333	0-0	.000	2-4	.500	1	6	7	7.1	4	0	6	2	2	8	11.6
OKLAHOMA	01/23/21	*	24	4-7	.571	0-0	.000	2-2	1.000	4	4	8	7.2	2	2	4	2	0	10	11.5
TCU	01/26/21	*	20	4-7	.571	0-0	.000	1-3	.333	2	3	5	7.0	2	1	3	2	1	9	11.3
at Iowa St.	01/31/21	*	17	3-9	.333	0-0	.000	2-2	1.000	4	2	6	6.9	4	1	6	0	1	8	11.0
KANSAS	02/04/21	*	23	4-11	.364	0-0	.000	1-2	.500	6	5	11	7.2	2	1	2	0	3	9	10.9
at Kansas St.	02/07/21	*	23	0-3	.000	0-0	.000	3-4	.750	2	1	3	6.9	1	0	4	0	3	3	10.3
at Texas Tech	02/10/21	*	24	3-4	.750	0-0	.000	2-2	1.000	4	9	13	7.3	1	2	1	1	0	8	10.2
TEXAS	02/14/21	*	34	5-8	.625	0-0	.000	1-1	1.000	2	10	12	7.6	3	1	5	1	1	11	10.2
at Oklahoma	02/21/21	*	20	1-3	.333	0-0	.000	2-2	1.000	3	3	6	7.5	4	1	1	3	0	4	9.9
Totals		18	380	73-145	.503	0-0	.000	32-50	.640	55	80	135	7.5	45	18	55	22	21	178	9.9

Games played: 18 Minutes/game: 21.1 Points/game: 9.9 FG Pct: 50.3 FT Pct: 64.0

Rebounds/game: 7.5 Assists/game: 1.0 Turnovers/game: 3.1 Assist/turnover ratio: 0.3 Steals/game: 1.2 Blocks/game: 1.2

200

FGRO'S CAREER STATISTICS

₽ı

LUDUU	UAIILLII	JIAIIJ																		
			Total		3-Point		F-Throw	s		Rebo	ounds								Scori	ng
Season	gp-gs	min/avg	fg-fga	pct	fg-fga	pct	ft-fta	pct	off	def	tot	avg	pf	fo	ast	to	blk	stl	pts	avg
2018-19	35-0	354/10.1	72-159	.453	0-0	.000	44-87	.506	65	82	147	4.2	52	1	11	35	32	21	188	5.4
2019-20	30-8	554/18.5	142-235	.604	0-2	.000	41-84	.488	68	136	204	6.8	74	2	12	51	32	27	325	10.8
2020-21	18-18	380/21.1	73-145	.503	0-0	.000	32-50	.640	55	80	135	7.5	45	1	18	55	22	21	178	9.9
TOTAL	83-26	1288/15.5	287-539	.532	0-2	.000	117-221	.529	188	298	486	5.9	171	4	41	141	86	69	691	8.3
TOTAL	83-26	1288/15.5	287-539	.532	0-2	.000	117-221	.529	188	298	486	5.9	171	4	41	141	86	69	691	8.3

Games played: 19

Points/game: 17.8

FG Pct: 52.0

3FG Pct: 0.0

FT Pct: 80.6

Minutes/game: 30.6



Total

- **NOTABLES** • 2020-21 WOODEN AWARD LATE SEASON TOP 20
- BIG 12 PLAYER OF THE WEEK (DEC. 21, 2020) • 2020-21 WADE TROPHY AWARD PRESEASON TOP 30
- 2020-21 NAISMITH TROPHY AWARD PRESEASON WATCH LIST
- 2020-21 WADE TROPHY AWARD PRESEASON WATCH LIST • 2020-21 PRESEASON ALL-AMERICA HONORABLE MENTION (AP)

2020-2021 GAME-BY-GAME STATISTICS

- 2020-21 MCCLAIN AWARD PRESEASON WATCH LIST
- 2020-21 PRESEASON BIG 12 PLAYER OF THE YEAR
- 2020-21 PRESEASON ALL-BIG 12 TEAM

• 2020 WBCA ALL-AMERICA HONORABLE MENTION

Free throws

- 2020 ASSOCIATED PRESS ALL-AMERICA HONORABLE MENTION
- 2020 ALL-TEXAS FIRST TEAM (DAVE CAMPBELL'S)

Rebounds

- 2020 TEXAS SOPHOMORE OF THE YEAR (DAVE CAMPBELL'S)
- 2020 ALL-BIG 12 FIRST TEAM
- 2020 NAISMITH TROPHY MIDSEASON TEAM
- BIG 12 PLAYER OF THE WEK (JAN. 13, 2020)
- BIG 12 CO-PLAYER OF THE WEEK (NOV. 11)
- 2019-20 PRESEASON ALL-BIG 12 TEAM
- 2019 BIG 12 SIXTH WOMAN OF THE YEAR (WACO-TRIBUNE HERALD)

NALYSSA
MALIOUA
CMITU

SMITH
MAJOR
Communication Studies
CAREER HIGHS
Points
30 vs. Northwestern St. [12/18/20
vs. Oklahoma State [1/12/20]
Rebounds
16 vs. TCU, [1/26/21]
Assists

3, three times Blocks 4, vs. Central Arkansas [11/25/20] Steals 3, vs. Southern [12/16/20]; vs. Lamar [11/21/19]

Field Goals 12 at Oklahoma State [1/12/20] Field Goal Attempts 22 vs. South Carolina [1130/19] **3-Point Field Goals** 1 vs. Saint Francis [11/8/18] **3-Point Field Goal Attempts** 3, vs. Central Arkansas [11/25/20] Free Throws 13 vs. Central Arkansas [11/25/20] Free Throw Attempts 15 vs. Central Arkansas [11/25/20] **Minutes Played** 35, at South Florida [12/1/20] vs. South Carolina [11/30/19]

MISCELLANEOUS

Double-Figure Scoring	56
Double-Figure Rebounds	26
Double-Doubles	22
Led Team in Rebounds	20
Led Team in Scoring	18
Led Team in Blocks	4
Led Team in Steals	2
20+ Point Games	13
30+ Point Games	1

				10101	I	0-1 Unit		1100 01	0003		Rebou	nuə	I							
Opponent	Date	gs	min	fg-fga	pct	3fg-fga	pct	ft-fta	pct	off	def	tot	avg	pf	а	t/o	blk	stl	pts	avg
CENTRAL ARK.	11/25/20	*	34	6-21	.286	0-3	.000	13-15	.867	6	9	15	15.0	3	2	2	4	0	25	25.0
at South Fla.	12/01/20	*	35	1-10	.100	0-2	.000	4-4	1.000	6	4	10	12.5	2	3	4	1	2	6	15.5
at Arkansas	12/06/20	*	33	7-13	.538	0-0	.000	2-4	.500	2	5	7	10.7	4	1	1	2	2	16	15.7
at West Virginia	12/10/20	*	26	4-10	.400	0-1	.000	2-3	.667	0	6	6	9.5	3	0	1	1	1	10	14.3
TEXAS TECH	12/14/20	*	27	6-9	.667	0-0	.000	9-10	.900	2	7	9	9.4	3	0	3	0	0	21	15.6
SOUTHERN U.	12/16/20	*	23	5-14	.357	0-0	.000	6-10	.600	6	2	8	9.2	3	0	4	1	3	16	15.7
NORTHWESTERN ST.	12/18/20	*	21	12-15	.800	0-0	.000	6-6	1.000	6	2	8	9.0	2	1	3	0	2	30	17.7
MCNEESE	12/19/20	*	17	6-7	.857	0-0	.000	2-4	.500	3	8	11	9.3	3	0	4	1	2	14	17.3
at TCU	01/02/21	*	36	6-14	.429	0-0	.000	6-6	1.000	1	11	12	9.6	3	1	1	1	1	18	17.3
IOWA ST.	01/16/21	*	34	6-15	.400	0-1	.000	2-3	.667	4	8	12	9.8	0	2	3	3	0	14	17.0
at Oklahoma St.	01/20/21	*	40	7-11	.636	0-0	.000	4-4	1.000	2	10	12	10.0	1	2	3	0	0	18	17.1
OKLAHOMA	01/23/21	*	36	8-13	.615	0-0	.000	5-6	.833	3	3	6	9.7	2	4	4	0	1	21	17.4
TCU	01/26/21	*	32	6-7	.857	0-0	.000	6-6	1.000	4	12	16	10.2	1	2	4	0	1	18	17.5
at Iowa St.	01/31/21	*	23	6-14	.429	0-0	.000	8-8	1.000	6	4	10	10.1	4	2	2	0	0	20	17.6
KANSAS	02/04/21	*	34	8-14	.571	0-0	.000	1-3	.333	3	7	10	10.1	0	0	0	0	2	17	17.6
at Kansas St.	02/07/21	*	35	8-12	.667	0-0	.000	1-1	1.000	1	7	8	10.0	2	1	3	0	1	17	17.6
at Texas Tech	02/10/21	*	33	12-22	.545	0-0	.000	4-6	.667	5	8	13	10.2	2	1	3	0	2	28	18.2
TEXAS	02/14/21	*	38	7-16	.438	0-0	.000	0-2	.000	6	2	8	10.1	2	0	0	1	1	14	17.9
at Oklahoma	02/21/21	*	24	7-9	.778	0-0	.000	2-2	1.000	2	3	5	9.8	3	1	2	0	1	16	17.8
Totals		19	581	128-246	.520	0-7	.000	83-103	.806	68	118	186	9.8	43	23	47	15	22	339	17.8

3-Pointers

Rebounds/game: 9.8 Assists/game: 1.2 Turnovers/game: 2.5 Assist/turnover ratio: 0.5 Steals/game: 1.2 Blocks/game: 0.8

SMITH'S CAREER STATISTICS

			Total		3-Point	.	F-Throw	s		Rebo	ounds								Scori	ng
Season	gp-gs	min/avg	fg-fga	pct	fg-fga	pct	ft-fta	pct	off	def	tot	avg	pf	fo	ast	to	blk	stl	pts	avg
2018-19	38-1	581/15.3	134-247	.543	1-9	.111	49-72	.681	73	120	193	5.1	69	1	15	34	15	15	318	8.4
2019-20	28-27	675/24.1	154-263	.586	0-4	.000	91-122	.746	79	146	225	8.0	63	1	17	45	16	25	399	14.3
2020-21	19-19	581/30.6	128-246	.520	0-7	.000	83-103	.806	68	118	186	9.8	43	0	23	47	15	22	339	17.8
TOTAL	85-47	1837/21.6	416-756	.550	1-20	.050	223-297	.751	220	384	604	7.1	175	2	55	126	46	62	1056	12.4





JORDYN OLIVER

2020-2021 GAME-BY-GAME STATISTICS

MAJOR

Pre-Business	

CAREER HIGHS

Points
15, vs. McNeese State [12/19/20]
Rebounds
11, vs. McNeese State [12/19/20]
Assists
10, vs. Northwestern St. [12/18/20]
Blocks
2 vs. Arkansas State [12/18/19]
2 vs. Washington State [11/28/19]
Steals
2 vs. Central Arkansas [11/25/20]
2 vs. Arkansas State [12/18/19]
Field Goals
6, vs. McNeese State [12/19/20]
Field Goal Attempts
9 vs. McNeese State [12/19/20]
3-Point Field Goals
1, twice
3-Point Field Goal Attempts
2 twice
Free Throws
4, vs. Grambling State [11/8/19]
Free Throw Attempts
6, vs. Grambling State [11/8/19]
Minutes Played
25, vs. Central Ark. [11/25/20]

MISCELLANEOUS

Double Figure Scoring	2
Double Figure Rebounding	1
Double Figure Assists	1
Double-Doubles	1
Led Team in Blocks	2
Led Team in Rebounds	1
Led Team in Assists	1

				Tota	al	3-Point	ters	Free thr	ows		Rebou	nds								
Opponent	Date	gs	min	fg-fga	pct	3fg-fga	pct	ft-fta	pct	off	def	tot	avg	pf	а	t/o	blk	stl	pts	avg
CENTRAL ARK.	11/25/20	*	25	1-3	.333	0-0	.000	1-2	.500	0	2	2	2.0	0	2	3	0	2	3	3.0
at South Fla.	12/01/20	*	11	1-1	1.000	0-0	.000	0-0	.000	0	1	1	1.5	0	1	0	0	1	2	2.5
at Arkansas	12/06/20		6	0-1	.000	0-0	.000	0-0	.000	1	0	1	1.3	0	3	0	0	0	0	1.7
at West Virginia	12/10/20		2	0-0	.000	0-0	.000	0-0	.000	0	0	0	1.0	2	0	1	0	0	0	1.3
TEXAS TECH	12/14/20		20	3-4	.750	0-0	.000	2-4	.500	2	5	7	2.2	1	8	1	0	0	8	2.6
SOUTHERN U.	12/16/20		16	1-3	.333	0-0	.000	2-3	.667	1	0	1	2.0	1	4	2	0	1	4	2.8
NORTHWESTERN ST.	12/18/20		19	5-8	.625	0-0	.000	2-3	.667	2	1	3	2.1	1	10	1	0	3	12	4.1
MCNEESE	12/19/20		21	6-9	.667	0-0	.000	3-4	.750	4	7	11	3.3	0	3	2	1	1	15	5.5
IOWA ST.	01/16/21		13	2-3	.667	0-0	.000	0-0	.000	3	4	7	3.7	0	1	0	1	0	4	5.3
at Oklahoma St.	01/20/21	*	13	0-1	.000	0-0	.000	0-0	.000	0	0	0	3.3	0	0	1	0	1	0	4.8
OKLAHOMA	01/23/21		9	0-2	.000	0-0	.000	0-0	.000	1	1	2	3.2	1	0	1	0	0	0	4.4
TCU	01/26/21		15	4-5	.800	0-0	.000	0-0	.000	0	0	0	2.9	1	2	1	3	2	8	4.7
KANSAS	02/04/21		15	2-6	.333	0-0	.000	0-0	.000	2	2	4	3.0	1	2	2	1	0	4	4.6
at Kansas St.	02/07/21		2	0-0	.000	0-0	.000	0-0	.000	0	1	1	2.9	0	0	0	0	1	0	4.3
at Texas Tech	02/10/21		8	1-1	1.000	0-0	.000	0-0	.000	0	1	1	2.7	0	3	0	0	0	2	4.1
TEXAS	02/14/21		4	1-2	.500	0-0	.000	0-0	.000	0	0	0	2.6	0	0	0	0	0	2	4.0
at Oklahoma	02/21/21		1	0-1	.000	0-0	.000	0-0	.000	0	0	0	2.4	0	0	0	0	0	0	3.8
Totals		3	200	27-50	.540	0-0	.000	10-16	.625	16	25	41	2.4	8	39	15	6	12	64	3.8

Games played: 17 Minutes/game: 11.8 Points/game: 3.8 FG Pct: 54.0 FT Pct: 62.5 Rebounds/game: 2.4 Assists/game: 2.3 Turnovers/game: 0.9 Assist/turnover ratio: 2.6 Steals/game: 0.7 Blocks/game: 0.4

OLIVER'S CAREER STATISTICS

			Total		3-Point	1	F-Throw	s		Rebo	unds								Scori	ng
Season	gp-gs	min/avg	fg-fga	pct	fg-fga	pct	ft-fta	pct	off	def	tot	avg	pf	fo	ast	to	blk	stl	pts	avg
2019-20	23-0	220/9.6	25-62	.403	2-9	.222	13-31	.419	5	33	38	1.7	19	0	54	26	9	9	65	2.8
2020-21	17-3	200/11.8	27-50	.540	0-0	.000	10-16	.625	16	25	41	2.4	8	0	39	15	6	12	64	3.8
TOTAL	40-3	420/10.5	52-112	.464	2-9	.222	23-47	.489	21	58	79	2.0	27	0	93	41	15	21	129	3.2



#10 • 5-8 • G • SO • TR • PLANO, TEXAS • PLANO WEST HS (UCLA) Notables

• DECLARED ELIGIBLE DEC. 16 IN BLANKET WAIVER BY NCAA

MAJOR

JADEN OWENS

Communication

CAREER HIGHS Points

15, vs. Iowa State [1/16/21] Rebounds 3, three times * Assists 8, vs. McNeese State [12/19/20] Blocks 1, vs. Long Beach St. [11/14/19] * Steals 3, twice **Field Goals** 5, vs. Iowa State [1/16/21] Field Goal Attempts 13, vs. Iowa State [1/16/21] **3-Point Field Goals** 4, vs. Iowa State [1/16/21] **3-Point Field Goal Attempts** 8, vs. Iowa State [1/16/21] Free Throws 3, three times * Free Throw Attempts 6, at Washington State [2/21/20] * **Minutes Played** 34, vs. Iowa State [1/16/21]

* Accomplished at UCLA

MISCELLANEOUS

Double Figure Scoring Led BU in Scoring Led BU in Assists

2020-2021 GAME-BY-GAME STATISTICS

				Tota	al	3-Poin	ters	Free th	rows		Rebou	nds								
Opponent	Date	gs	min	fg-fga	pct	3fg-fga	pct	ft-fta	pct	off	def	tot	avg	pf	а	t/o	blk	stl	pts	avg
NORTHWESTERN ST.	12/18/20		11	1-1	1.000	1-1	1.000	0-0	.000	0	1	1	1.0	1	2	0	0	1	3	3.0
MCNEESE	12/19/20		13	2-3	.667	0-1	.000	0-1	.000	0	2	2	1.5	1	8	1	0	3	4	3.5
IOWA ST.	01/16/21		34	5-13	.385	4-8	.500	1-2	.500	0	0	0	1.0	4	3	1	0	2	15	7.3
at Oklahoma St.	01/20/21		3	1-1	1.000	0-0	.000	0-0	.000	0	0	0	0.8	3	1	1	0	0	2	6.0
OKLAHOMA	01/23/21		8	1-4	.250	0-2	.000	0-0	.000	1	0	1	0.8	0	1	1	0	1	2	5.2
TCU	01/26/21		10	0-0	.000	0-0	.000	0-0	.000	0	0	0	0.7	2	2	0	0	0	0	4.3
KANSAS	02/04/21		4	0-1	.000	0-0	.000	0-0	.000	1	1	2	0.9	1	2	0	0	0	0	3.7
at Texas Tech	02/10/21		11	1-1	1.000	0-0	.000	0-2	.000	0	0	0	0.8	3	3	0	0	2	2	3.5
TEXAS	02/14/21		2	0-0	.000	0-0	.000	0-0	.000	0	0	0	0.7	0	1	0	0	0	0	3.1
Totals		0	96	11-24	.458	5-12	.417	1-5	.200	2	4	6	0.7	15	23	4	0	9	28	3.1

Games played: 9 Minutes/game: 10.7 Points/game: 3.1 FG Pct: 45.8 3FG Pct: 41.7 FT Pct: 20.0 Rebounds/game: 0.7 Assists/game: 2.6 Turnovers/game: 0.4 Assist/turnover ratio: 5.8 Steals/game: 1.0

OWENS' CAREER STATISTICS

			Total		3-Point		F-Throw	s		Rebo	unds								Scori	ng
Season	gp-gs	min/avg	fg-fga	pct	fg-fga	pct	ft-fta	pct	off	def	tot	avg	pf	fo	ast	to	blk	stl	pts	avg
2019-20*	28-0	268/9.6	21-76	.276	10-42	.238	19-28	.679	5	19	24	0.9	19	0	34	19	1	18	71	2.5
2020-21	9-0	96/10.7	11-24	.458	5-12	.417	1-5	.200	2	4	6	0.7	15	0	23	4	0	9	28	3.1
TOTAL	9-0	96/10.7	11-24	.458	5-12	.417	1-5	.200	2	4	6	0.7	15	0	23	4	0	9	28	3.1
All*	37-0	364/9.8	32-100	.320	15-54	.278	20-33	.606	7	23	30	0.8	34	0	57	23	1	27	99	2.7

NOTABLES



#24 • 5-6 • G • FR • HS • IRVING, TEXAS • MACARTHUR HS

2020-2021 GAME-BY-GAME STATISTICS

• 2020-21 PRESEASON BIG 12 FRESHMAN OF THE YEAR

SARAH **ANDREWS**

MAJOR

Undeclared

CAREER HIGHS

				1 100		3-F 011	lei s	i i ee u	11011/3		Rebou	nus							
Opponent	Date	gs	min	fg-fga	pct	3fg-fga	pct	ft-fta	pct	off	def	tot	avg	pf	а	t/o	blk	stl	pts
CENTRAL ARK.	11/25/20		21	2-5	.400	0-2	.000	0-0	.000	2	4	6	6.0	1	6	3	0	2	4
at South Fla.	12/01/20		11	1-6	.167	0-3	.000	0-0	.000	1	1	2	4.0	2	0	0	0	0	2
at Arkansas	12/06/20		9	0-3	.000	0-1	.000	0-0	.000	1	3	4	4.0	5	1	2	0	0	0
at West Virginia	12/10/20		8	0-2	.000	0-0	.000	0-0	.000	0	1	1	3.3	1	1	1	0	0	0
TEXAS TECH	12/14/20		16	2-3	.667	2-3	.667	0-0	.000	0	2	2	3.0	1	5	3	0	0	6
SOUTHERN U.	12/16/20		18	3-7	.429	3-5	.600	0-0	.000	0	0	0	2.5	3	4	2	0	1	9
NORTHWESTERN ST.	12/18/20		19	5-10	.500	2-5	.400	0-0	.000	1	1	2	2.4	0	5	2	0	3	12
MCNEESE	12/19/20		17	4-10	.400	2-7	.286	0-0	.000	1	1	2	2.4	2	5	0	1	1	10
at TCU	01/02/21		11	0-1	.000	0-0	.000	0-0	.000	0	0	0	2.1	0	0	1	0	2	0
IOWA ST.	01/16/21	*	22	0-7	.000	0-2	.000	1-2	.500	0	2	2	2.1	1	2	0	0	0	1
at Oklahoma St.	01/20/21		8	1-3	.333	1-1	1.000	0-0	.000	0	1	1	2.0	2	0	1	0	0	3
OKLAHOMA	01/23/21		11	3-6	.500	1-3	.333	0-0	.000	0	0	0	1.8	1	0	0	0	0	7
TCU	01/26/21		19	6-17	.353	4-11	.364	2-2	1.000	0	0	0	1.7	0	0	1	0	2	18
at Iowa St.	01/31/21		7	2-4	.500	1-3	.333	0-1	.000	0	0	0	1.6	1	0	0	0	0	5
KANSAS	02/04/21		6	0-2	.000	0-2	.000	0-0	.000	0	0	0	1.5	1	1	1	0	0	0
at Kansas St.	02/07/21		0	0-0	.000	0-0	.000	0-0	.000	0	0	0	1.4	0	0	0	0	0	0
at Texas Tech	02/10/21		14	2-7	.286	0-3	.000	0-0	.000	0	0	0	1.3	2	0	1	0	0	4
TEXAS	02/14/21		4	0-1	.000	0-0	.000	0-0	.000	0	1	1	1.3	0	0	1	0	0	0
at Oklahoma	02/21/21		4	1-1	1.000	0-0	.000	0-0	.000	0	2	2	1.3	0	0	1	0	1	2
Totals		1	225	32-95	.337	16-51	.314	3-5	.600	6	19	25	1.3	23	30	20	1	12	83

3-Pointers

Free throws

Rebounds

Total

Games played: 19 Minutes/game: 11.8 Points/game: 4.4 FG Pct: 33.7 3FG Pct: 31.4 FT Pct: 60.0

Rebounds/game: 1.3 Assists/game: 1.6 Turnovers/game: 1.1 Assist/turnover ratio: 1.5 Steals/game: 0.6 Blocks/game: 0.1

2:11

stl pts avg

4.0

2.0 0 6 1.5

2.4 9 3.5

4.7

5.4 0 4.8 1 4.4 3 4.3 7 4.5

5.5 5 5.5 0 5.1 0 4.8 4 4.8 0 4.5 2 4.4

4.4

4 2 0 3.0

MISCELLANEOUS

馰

Double Figure Scoring	
Led Team in Steals	
Led Team in Assists	

3 2 1

ANDREW	S' CARE	ER STAT	ISTICS																	
			Total		3-Point		F-Throw	s		Rebo	unds								Scori	ng
Season	gp-gs	min/avg	fg-fga	pct	fg-fga	pct	ft-fta	pct	off	def	tot	avg	pf	fo	ast	to	blk	stl	pts	avg
2020-21	19-1	225/11.8	32-95	.337	16-51	.314	3-5	.600	6	19	25	1.3	23	1	30	20	1	12	83	4.4
TOTAL	19-1	225/11.8	32-95	.337	16-51	.314	3-5	.600	6	19	25	1.3	23	1	30	20	1	12	83	4.4



#20 • 6-5 • C • FR • HS • DALLAS, TEXAS • MACARTHUR HS

Total

- NOTABLES • 2020-21 LESLIE AWARD PRESEASON WATCH LIST
 - BIG 12 CO-FRESHMAN OF THE WEEK (DEC. 21, 2020)

2020-2021 GAME-BY-GAME STATISTICS

HANNAH

GUSTERS

MAJOR Undeclared

CAREER HIGHS
Points
22 , vs. Northwestern St. [12/18/20]
Rebounds
8, at TCU [1/2/21]
Assists
1, three times
Blocks
3, vs. Texas Tech [12/14/20]
Steals
1, vs. Southern [12/16/20]
Field Goals
11, vs. Northwestern St. [12/18/20]

Field Goal Attempts

3-Point Field Goals

n/a

n/a

Free Throws

14, vs. Northwestern St. [12/18/20] Totals **3-Point Field Goal Attempts** 5, vs. McNeese State [12/19/20] Free Throw Attempts

5, vs. McNeese State [12/19/20] **Minutes Played** 23 vs. Central Arkansas [11/25/20]

MISCELLANEOUS

Double Figure Scoring	
Led Team in Scoring	
Led Team in Blocks	
20+ Point Games	

	Opponent	Date	gs min	fg-fga	pct	3fg-fga	pct	ft-fta	pct	off	def	tot	avg	pf	а	t/o	blk	stl	pts	
	CENTRAL ARK.	11/25/20	23	6-8	.750	0-0	.000	1-4	.250	0	2	2	2.0	1	1	1	0	0	13	1
	at South Fla.	12/01/20	6	2-2	1.000	0-0	.000	2-2	1.000	1	1	2	2.0	1	0	0	0	0	6	
	at Arkansas	12/06/20	9	2-4	.500	0-0	.000	0-0	.000	0	1	1	1.7	1	1	2	0	0	4	
	at West Virginia	12/10/20	7	0-1	.000	0-0	.000	0-0	.000	0	0	0	1.3	1	0	1	0	0	0	
	TEXAS TECH	12/14/20	15	5-6	.833	0-0	.000	0-0	.000	0	1	1	1.2	3	1	0	3	0	10	
	SOUTHERN U.	12/16/20	15	6-8	.750	0-0	.000	1-2	.500	0	2	2	1.3	3	0	2	0	1	13	
	NORTHWESTERN ST.	12/18/20	19	11-14	.786	0-0	.000	0-0	.000	3	2	5	1.9	1	0	2	0	0	22	
20]	MCNEESE	12/19/20	21	6-7	.857	0-0	.000	5-5	1.000	1	0	1	1.8	2	0	3	1	0	17	1
20]	at TCU	01/02/21	19	4-6	.667	0-0	.000	0-0	.000	2	6	8	2.4	3	0	3	1	0	8	1
	IOWA ST.	01/16/21	5	0-2	.000	0-0	.000	0-0	.000	2	1	3	2.5	2	0	2	0	0	0	
_	at Oklahoma St.	01/20/21	14	4-6	.667	0-0	.000	1-2	.500	1	1	2	2.5	1	1	2	0	0	9	
	OKLAHOMA	01/23/21	16	5-6	.833	0-0	.000	1-2	.500	2	2	4	2.6	2	1	1	0	0	11	
	TCU	01/26/21	19	2-4	.500	0-0	.000	0-0	.000	0	1	1	2.5	3	0	1	2	1	4	
	at Iowa St.	01/31/21	3	0-0	.000	0-0	.000	0-0	.000	0	0	0	2.3	1	0	0	0	0	0	
	KANSAS	02/04/21	8	2-2	1.000	0-0	.000	0-0	.000	0	1	1	2.2	1	0	0	0	0	4	
	at Kansas St.	02/07/21	8	0-1	.000	0-0	.000	0-0	.000	0	0	0	2.1	0	0	0	0	0	0	
01	at Texas Tech	02/10/21	15	2-4	.500	0-0	.000	1-2	.500	1	3	4	2.2	2	0	2	0	1	5	
0]	TEXAS	02/14/21	2	1-1	1.000	0-0	.000	0-0	.000	1	1	2	2.2	1	0	0	0	0	2	
0]	at Oklahoma	02/21/21	4	0-0	.000	0-0	.000	0-0	.000	0	0	0	2.1	1	0	0	0	0	0	
	Totals		0 228	58-82	.707	0-0	.000	12-19	.632	14	25	39	2.1	30	5	22	7	3	128	

3-Pointers

Free throws

Rebounds

Games played: 19 Minutes/game: 12.0 Points/game: 6.7 FG Pct: 70.7 FT Pct: 63.2

Rebounds/game: 2.1 Assists/game: 0.3 Turnovers/game: 1.2 Assist/turnover ratio: 0.2 Steals/game: 0.2 Blocks/game: 0.4

GUSTERS' CAREER STATISTICS

			Total		3-Point		F-Throw	s		Rebo	ounds								Scori	ng
Season	gp-gs	min/avg	fg-fga	pct	fg-fga	pct	ft-fta	pct	off	def	tot	avg	pf	fo	ast	to	blk	stl	pts	avg
2020-21	19-0	228/12.0	58-82	.707	0-0	.000	12-19	.632	14	25	39	2.1	30	0	5	22	7	3	128	6.7
TOTAL	19-0	228/12.0	58-82	.707	0-0	.000	12-19	.632	14	25	39	2.1	30	0	5	22	7	3	128	6.7

2:11

pts avg 13 13.0 6 9.5

4 7.7

8 10.3 0 9.3 9 9.3 11 9.4 4 9.0 0 8.4 8.1 4 0 7.6 5 7.4

2 71

0 6.7

6.7

0 5.8 10 6.6 13 7.7 22 9.7 17 10.6

2020-21 OVERALL STATISTICS

RECORD:	OVERALL	HOME	AWAY	NEUTRAL
ALL GAMES	17-2	9-1	8-1	0-0
CONFERENCE	12-1	5-1	7-0	0-0
NON-CONFERENCE	5-1	4-0	1-1	0-0

2:11

					Total		3-Poi	nt	F-Thro	w		Rebou	inds									
<u>##</u>	Player	gp-gs	min	avg	fg-fga	fg%	3fg-fga	3fg%	ft-fta	ft%	off	def	tot	avg	pf	dq	а	to	blk	stl	pts	avg
01	Smith, NaLyssa	19-19	581	30.6	128-246	.520	0-7	.000	83-103	.806	68	118	186	9.8	43	0	23	47	15	22	339	17.8
12	Ursin, Moon	19-19	593	31.2	92-189	.487	16-43	.372	27-38	.711	36	95	131	6.9	26	0	75	30	8	28	227	11.9
21	Carrington, DiJonai	15-0	325	21.7	71-161	.441	25-77	.325	28-42	.667	24	43	67	4.5	36	2	34	35	8	34	195	13.0
25	Egbo, Queen	18-18	380	21.1	73-145	.503	0-0	.000	32-50	.640	55	80	135	7.5	45	1	18	55	22	21	178	9.9
02	Richards, DiDi	18-17	532	29.6	53-113	.469	0-0	.000	31-48	.646	15	45	60	3.3	34	1	123	41	11	28	137	7.6
20	Gusters, Hannah	19-0	228	12.0	58-82	.707	0-0	.000	12-19	.632	14	25	39	2.1	30	0	5	22	7	3	128	6.7
03	Oliver, Trinity	19-17	377	19.8	44-95	.463	0-1	.000	18-29	.621	31	37	68	3.6	28	1	28	22	4	16	106	5.6
24	Andrews, Sarah	19-1	225	11.8	32-95	.337	16-51	.314	3-5	.600	6	19	25	1.3	23	1	30	20	1	12	83	4.4
51	Bickle, Caitlin	17-1	263	15.5	27-60	.450	4-15	.267	18-22	.818	30	53	83	4.9	26	0	21	11	6	13	76	4.5
11	Oliver, Jordyn	17-3	200	11.8	27-50	.540	0-0	.000	10-16	.625	16	25	41	2.4	8	0	39	15	6	12	64	3.8
10	Owens, Jaden	9-0	96	10.7	11-24	.458	5-12	.417	1-5	.200	2	4	6	0.7	15	0	23	4	0	9	28	3.1
	Team										30	51	81					4				
	Total	19	3800		616-1260	.489	66-206	.320	263-377	.698	327	595	922	48.5	314	6	419	306	88	198	1561	82.2
	Opponents	19	3800		343-1077	.318	96-369	.260	232-318	.730	179	373	552	29.1	353	-	187	353	45	134	1014	53.4

TEAM STATISTICS	BU	OPP		Date	Opponent		Score	Att.
SCORING	1561	1014	_	11/25/20	CENTRAL ARK.	W	82-37	2121
Points per game	82.2	53.4		12/01/20	at South Fla.	W	67-62	0
Scoring margin	+28.8	-		12/06/20	at Arkansas	L	78-83	2633
FIELD GOALS-ATT	616-1260	343-1077	*	12/10/20	at West Virginia	W	65-45	121
Field goal pct	.489	.318	*	12/14/20	TEXAS TEČH	W	91-45	2105
3 POINT FG-ATT	66-206	96-369		12/16/20	SOUTHERN U.	W	86-52	2034
3-point FG pct	.320	.260		12/18/20	NORTHWESTERN ST.	W	136-43	2048
3-pt FG made per game	3.5	5.1		12/19/20	MCNEESE	W	117-24	0
FREE THROWS-ATT	263-377	232-318	*	01/02/21	at TCU	W	74-50	1605
Free throw pct	.698	.730	*	01/16/21	IOWA ST.	L	71-75	2247
F-Throws made per game	13.8	12.2	*	01/20/21	at Oklahoma St.	W	77-58	1123
REBOUNDS	922	552	*	01/23/21	OKLAHOMA	W	84-61	2274
Rebounds per game	48.5	29.1	*	01/26/21	TCU	W	82-49	2261
Rebounding margin	+19.5	-	*	01/31/21	at Iowa St.	W	85-77	1129
ASSISTS	419	187	*	02/04/21	KANSAS	W	83-50	2240
Assists per game	22.1	9.8	*	02/07/21	at Kansas St.	W	64-52	323
TURNOVERS	306	353	*	02/10/21	at Texas Tech	W	82-50	2086
Turnovers per game	16.1	18.6	*	02/14/21	TEXAS	W	60-35	2350
Turnover margin	+2.5	-	*	02/21/21	at Oklahoma	W	77-66	857
Assist/turnover ratio	1.4	0.5						
STEALS	198	134	*	- Conference	game			
Steals per game	10.4	7.1			5			
BLOCKS	88	45						
Blocks per game	4.6	2.4						
ATTENDANCE	19680	9877						
Llama namaa Aun/Cama	10 1000	0 1007						

Score by Periods	1st	2nd	3rd	4th	Totals
Baylor	375	381	402	403	1561
Opponents	243	245	262	264	1014

Home games-Avg/Game

Neutral site-Avg/Game

Ð

_

10-1968

0-0

9-1097

Turnovers per game

Assist/turnover ratio

Turnover margin

Steals per game

Blocks per game

Home games-Avg/Game

Neutral site-Avg/Game

ATTENDANCE

Score by Periods

STEALS

BLOCKS

Baylor

Opponents

15.8

+0.8

1.2

110

8.5

59

4.5

13477

6-2246

1st 2nd 3rd 4th

165 183 183 182

261

244

256

234

16.6

0.6

96

7.4

39

3.0

0-0

7244

7-1035

Totals

995 713

2020-21 BIG 12 STATISTICS				
RECORD:	OVERALL	HOME	AWAY	NEUTRAL
ALL GAMES	12-1	5-1	7-0	0-0
CONFERENCE	12-1	5-1	7-0	0-0
NON-CONFERENC	E 0-0	0-0	0-0	0-0

					Total		3-Poi	nt	F-Thro	w		Rebou	inds									
<u>##</u>	Player	gp-gs	min	avg	fg-fga	fg%	3fg-fga	3fg%	ft-fta	ft%	off	def	tot	avg	pf	dq	а	to	blk	stl	pts	avg
01	Smith, NaLyssa	13-13	418	32.2	91-166	.548	0-2	.000	50-60	.833	39	88	127	9.8	26	0	16	29	6	11	232	17.8
12	Ursin, Moon	13-13	456	35.1	74-150	.493	11-31	.355	23-30	.767	29	77	106	8.2	20	0	49	24	6	18	182	14.0
21	Carrington, DiJonai	9-0	213	23.7	48-105	.457	19-53	.358	16-24	.667	16	21	37	4.1	23	1	18	23	5	15	131	14.6
02	Richards, DiDi	13-13	408	31.4	38-87	.437	0-0	.000	27-40	.675	13	32	45	3.5	25	1	93	32	10	20	103	7.9
25	Egbo, Queen	13-13	273	21.0	39-84	.464	0-0	.000	19-30	.633	36	56	92	7.1	37	0	9	41	15	14	97	7.5
03	Oliver, Trinity	13-11	240	18.5	25-60	.417	0-0	.000	11-17	.647	19	26	45	3.5	20	1	18	11	3	11	61	4.7
20	Gusters, Hannah	13-0	135	10.4	25-39	.641	0-0	.000	3-6	.500	9	17	26	2.0	21	0	3	12	6	2	53	4.1
24	Andrews, Sarah	13-1	130	10.0	17-54	.315	9-28	.321	3-5	.600	0	9	9	0.7	10	0	9	11	0	5	46	3.5
51	Bickle, Caitlin	11-0	153	13.9	15-35	.429	4-8	.500	7-8	.875	16	26	42	3.8	21	0	11	9	3	5	41	3.7
11	Oliver, Jordyn	11-1	102	9.3	13-25	.520	0-0	.000	2-4	.500	8	14	22	2.0	6	0	16	7	5	4	28	2.5
10	Owens, Jaden	7-0	72	10.3	8-20	.400	4-10	.400	1-4	.250	2	1	3	0.4	13	0	13	3	0	5	21	3.0
	Team										18	28	46					4				
	Total	13	2600		393-825	.476	47-132	.356	162-228	.711	205	395	600	46.2	222	3	255	206	59	110	995	76.5
	Opponents	13	2600		246-733	.336	62-228	.272	159-219	.726	120	255	375	28.8	224	-	137	216	39	96	713	54.8

Ð

TEAM STATISTICS	BU	OPP		Date	Opponent		Score	Att.
SCORING	995	713	*	12/10/20	at West Virginia	W	65-45	121
Points per game	76.5	54.8	*	12/14/20	TEXAS TECH	W	91-45	2105
Scoring margin	+21.7	-	*	01/02/21	at TCU	W	74-50	1605
FIELD GOALS-ATT	393-825	246-733	*	01/16/21	IOWA ST.	L	71-75	2247
Field goal pct	.476	.336	*	01/20/21	at Oklahoma St.	W	77-58	1123
3 POINT FG-ATT	47-132	62-228	*	01/23/21	OKLAHOMA	W	84-61	2274
3-point FG pct	.356	.272	*	01/26/21	TCU	W	82-49	2261
3-pt FG made per game	3.6	4.8	*	01/31/21	at Iowa St.	W	85-77	1129
FREE THROWS-ATT	162-228	159-219	*	02/04/21	KANSAS	W	83-50	2240
Free throw pct	.711	.726	*	02/07/21	at Kansas St.	W	64-52	323
F-Throws made per game	12.5	12.2	*	02/10/21	at Texas Tech	W	82-50	2086
REBOUNDS	600	375	*	02/14/21	TEXAS	W	60-35	2350
Rebounds per game	46.2	28.8	*	02/21/21	at Oklahoma	W	77-66	857
Rebounding margin	+17.3	-						
ASSISTS	255	137	*	= Conference	aame			
Assists per game	19.6	10.5			- <u>g</u> ee			
TURNOVERS	206	216						



LAST FIVE GAMES

Ð

RECORD:	OVERALL	HOME	AWAY	NEUTRAL
ALL GAMES	5-0	2-0	3-0	0-0
CONFERENCE	5-0	2-0	3-0	0-0
NON-CONFERENCE	0-0	0-0	0-0	0-0

					Total		3-Poi	nt	F-Thr	w		Rebou	inds									
##	Player	gp-gs	min	avg	fg-fga	fg%	3fg-fga	3fg%	ft-fta	ft%	off	def	tot	avg	pf	dq	а	to	blk	stl	pts	avg
01	Smith, NaLyssa	5-5	164	32.8	42-73	.575	0-0	.000	8-14	.571	17	27	44	8.8	9	0	3	8	1	7	92	18.4
21	Carrington, DiJonai	5-0	123	24.6	27-61	.443	12-32	.375	11-14	.786	10	13	23	4.6	13	1	9	14	5	4	77	15.4
12	Ursin, Moon	5-5	177	35.4	24-53	.453	5-17	.294	14-19	.737	15	21	36	7.2	8	0	16	11	1	7	67	13.4
02	Richards, DiDi	5-5	159	31.8	13-24	.542	0-0	.000	9-16	.563	5	12	17	3.4	10	1	38	15	3	6	35	7.0
25	Egbo, Queen	5-5	124	24.8	13-29	.448	0-0	.000	9-11	.818	17	28	45	9.0	11	0	5	13	5	7	35	7.0
03	Oliver, Trinity	5-5	84	16.8	6-15	.400	0-0	.000	5-7	.714	4	6	10	2.0	7	0	4	9	0	5	17	3.4
51	Bickle, Caitlin	5-0	57	11.4	6-10	.600	2-3	.667	2-2	1.000	4	9	13	2.6	11	0	4	6	1	1	16	3.2
20	Gusters, Hannah	5-0	37	7.4	5-8	.625	0-0	.000	1-2	.500	2	5	7	1.4	5	0	0	2	0	1	11	2.2
11	Oliver, Jordyn	5-0	30	6.0	4-10	.400	0-0	.000	0-0	.000	2	4	6	1.2	1	0	5	2	1	1	8	1.6
24	Andrews, Sarah	5-0	28	5.6	3-11	.273	0-5	.000	0-0	.000	0	3	3	0.6	3	0	1	4	0	1	6	1.2
10	Owens, Jaden	3-0	17	5.7	1-2	.500	0-0	.000	0-2	.000	1	1	2	0.7	4	0	6	0	0	2	2	0.7
	Team										5	9	14					3				
	Total	5	1000		144-296	.486	19-57	.333	59-87	.678	82	138	220	44.0	82	2	91	87	17	42	366	73.2
	Opponents	5	1000		91-263	.346	20-82	.244	51-73	.699	43	85	128	25.6	88	-	56	89	14	38	253	50.6
	••																					

TEAM STATISTICS		Bl	J	OPP		Date	Opponent		Score	Att.
SCORING		36	6	253	*	02/04/21	KANSAS	W	83-50	2240
Points per game		73.	2	50.6		02/07/21	at Kansas St.	W	64-52	323
Scoring margin		+22.	6	-		02/10/21	at Texas Tech	W	82-50	2086
FIELD GOALS-ATT	1	44-29	6	91-263		02/14/21	TEXAS	W	60-35	2350
Field goal pct		.48	6	.346	*	02/21/21	at Oklahoma	W	77-66	857
3 POINT FG-ATT		19-5		20-82						
3-point FG pct		.33	3	.244	* =	Conference	game			
3-pt FG made per game		3.	8	4.0			•			
FREE THROWS-ATT		59-8	7	51-73						
Free throw pct		.67	8	.699						
F-Throws made per game		11.		10.2						
REBOUNDS		22	0	128						
Rebounds per game		44.		25.6						
Rebounding margin		+18.4		-						
ASSISTS		9		56						
Assists per game		18.		11.2						
TURNOVERS		8		89						
Turnovers per game		17.	4	17.8						
Turnover margin		+0.4	4	-						
Assist/turnover ratio		1.		0.6						
STEALS		4		38						
Steals per game		8.		7.6						
BLOCKS		1		14						
Blocks per game		3.		2.8						
ATTENDANCE		459		3266						
Home games-Avg/Game		2-229	5	3-1089						
Neutral site-Avg/Game			-	0-0						
Score by Periods 1st		3rd	4th	Totals						
Baylor 89	100	94	83	366						
Opponents 48	82	49	74	253						

2020-21 TEAM GAME-BY-GAME STATISTICS

				Total		3-Point	ers	Free thr	ows		Rebou	nds								
Opponent	Date	Score		fg-fga	pct	3fg-fga	pct	ft-fta	pct	off	def	tot	avg	pf	а	t/o	blk	stl	pts	avg
CENTRAL ARK.	11/25/20	82-37	W	28-65	.431	2-11	.182	24-37	.649	18	42	60	60.0	10	20	15	6	13	82	82.0
at South Fla.	12/01/20	67-62	W	25-68	.368	0-11	.000	17-23	.739	24	26	50	55.0	17	20	16	7	13	67	74.5
at Arkansas	12/06/20	78-83	L	31-71	.437	4-15	.267	12-18	.667	13	38	51	53.7	30	24	22	2	6	78	75.7
at West Virginia	12/10/20	65-45	W	25-63	.397	6-15	.400	9-12	.750	17	31	48	52.2	17	15	19	6	10	65	73.0
TEXAS TECH	12/14/20	91-45	W	36-65	.554	3-9	.333	16-23	.696	15	40	55	52.8	19	30	15	7	7	91	76.6
SOUTHERN U.	12/16/20	86-52	W	34-70	.486	3-8	.375	15-26	.577	27	26	53	52.8	16	22	19	2	10	86	78.2
NORTHWESTERN ST.	12/18/20	136-43	W	57-84	.679	6-11	.545	16-20	.800	24	32	56	53.3	8	45	11	4	21	136	86.4
MCNEESE	12/19/20	117-24	W	48-77	.623	4-18	.222	17-25	.680	16	36	52	53.1	11	33	17	8	25	117	90.2
at TCU	01/02/21	74-50	W	28-65	.431	4-7	.571	14-19	.737	16	36	52	53.0	20	17	17	7	7	74	88.4
IOWA ST.	01/16/21	71-75	L	31-77	.403	4-11	.364	5-11	.455	14	27	41	51.8	17	21	8	7	7	71	86.7
at Oklahoma St.	01/20/21	77-58	W	30-61	.492	2-3	.667	15-20	.750	12	33	45	51.2	16	15	19	4	10	77	85.8
OKLAHOMA	01/23/21	84-61	W	36-61	.590	1-6	.167	11-13	.846	14	26	40	50.2	17	25	14	2	6	84	85.7
TCU	01/26/21	82-49	W	33-67	.493	4-14	.286	12-18	.667	12	36	48	50.1	12	21	12	7	12	82	85.4
at Iowa St.	01/31/21	85-77	W	30-70	.429	4-10	.400	21-25	.840	23	28	51	50.1	22	20	15	2	9	85	85.4
KANSAS	02/04/21	83-50	W	32-73	.438	4-11	.364	15-23	.652	26	30	56	50.5	15	24	14	4	8	83	85.2
at Kansas St.	02/07/21	64-52	W	24-49	.490	7-18	.389	9-11	.818	9	18	27	49.1	11	18	17	2	11	64	83.9
at Texas Tech	02/10/21	82-50	W	36-70	.514	3-11	.273	7-12	.583	18	30	48	49.0	20	20	13	2	11	82	83.8
TEXAS	02/14/21	60-35	W	21-50	.420	2-5	.400	16-25	.640	17	34	51	49.1	18	15	20	5	6	60	82.4
at Oklahoma	02/21/21	77-66	W	31-54	.574	3-12	.250	12-16	.750	12	26	38	48.5	18	14	23	4	6	77	82.2
Baylor		1561		616-1260	.489	66-206	.320	263-377	.698	327	595	922	48.5	314	419	306	88	198	1561	82.2
Opponents		1014		343-1077	.318	96-369	.260	232-318	.730	179	373	552	29.1	353	187	353	45	134	1014	53.4

Games played: 19 Points/game: 82.2 FG Pct: 48.9 3FG Pct: 32.0 FT Pct: 69.8 Rebounds/game: 48.5 Assists/game: 22.1 Turnovers/game: 16.1 Assist/turnover ratio: 1.4 Steals/game: 10.4 Blocks/game: 4.6

2020-21 GAME-BY-GAME COMPARISON

Opponent	1st	2nd	Score	Mar	Total FG	FG Pct	3-Pointers	3FG Pct	Free Throws	FT Pct	Rebou	unds	Assist	T/Over	Block	Steal	Fouls
CENTRAL ARK.	34/20	48/17	82-37	+45	28-65/13-66	.431/.197	2-11/2-21	.182/.095	24-37/9-12	.649/.750	60/37	+23	20/8	15/16	6/2	13/10	10/25
South Fla.	29/28	38/34	67-62	+5	25-68/20-58	.368/.345	0-11/10-27	.000/.370	17-23/12-16	.739/.750	50/37	+13	20/14	16/18	7/1	13/4	17/21
Arkansas	36/38	42/45	78-83	(5)	31-71/24-65	.437/.369	4-15/5-20	.267/.250	12-18/30-39	.667/.769	51/38	+13	24/5	22/13	2/1	6/10	30/20
West Virginia	28/28	37/17	65-45	+20	25-63/15-54	.397/.278	6-15/2-9	.400/.222	9-12/13-21	.750/.619	48/37	+11	15/7	19/19	6/7	10/7	17/16
TEXAS TECH	40/23	51/22	91-45	+46	36-65/16-57	.554/.281	3-9/3-19	.333/.158	16-23/10-15	.696/.667	55/22	+33	30/7	15/15	7/1	7/8	19/20
SOUTHERN U.	41/19	45/33	86-52	+34	34-70/18-46	.486/.391	3-8/5-17	.375/.294	15-26/11-18	.577/.611	53/21	+32	22/9	19/23	2/1	10/4	16/24
NORTHWESTERN ST.	74/21	62/22	136-43	+93	57-84/15-57	.679/.263	6-11/11-38	.545/.289	16-20/2-2	.800/1000	56/15	+41	45/10	11/29	4/1	21/5	8/18
MCNEESE	52/14	65/10	117-24	+93	48-77/7-52	.623/.135	4-18/1-18	.222/.056	17-25/9-12	.680/.750	52/29	+23	33/4	17/38	8/0	25/5	11/21
TCU	35/23	39/27	74-50	+24	28-65/16-61	.431/.262	4-7/5-14	.571/.357	14-19/13-20	.737/.650	52/33	+19	17/9	17/17	7/4	7/10	20/21
IOWA ST.	33/34	38/41	71-75	(4)	31-77/27-64	.403/.422	4-11/8-27	.364/.296	5-11/13-17	.455/.765	41/45	(4)	21/13	8/14	7/3	7/1	17/13
Oklahoma St.	37/23	40/35	77-58	+19	30-61/21-63	.492/.333	2-3/4-10	.667/.400	15-20/12-19	.750/.632	45/34	+11	15/12	19/19	4/3	10/12	16/18
OKLAHOMA	45/23	39/38	84-61	+23	36-61/20-50	.590/.400	1-6/5-22	.167/.227	11-13/16-17	.846/.941	40/14	+26	25/9	14/13	2/0	6/5	17/11
TCU	36/23	46/26	82-49	+33	33-67/19-65	.493/.292	4-14/3-21	.286/.143	12-18/8-13	.667/.615	48/36	+12	21/9	12/16	7/0	12/8	12/17
lowa St.	47/41	38/36	85-77	+8	30-70/21-56	.429/.375	4-10/12-24	.400/.500	21-25/23-24	.840/.958	51/26	+25	20/15	15/14	2/7	9/7	22/20
KANSAS	38/28	45/22	83-50	+33	32-73/17-49	.438/.347	4-11/7-20	.364/.350	15-23/9-15	.652/.600	56/25	+31	24/14	14/18	4/1	8/8	15/23
Kansas St.	37/26	27/26	64-52	+12	24-49/20-47	.490/.426	7-18/4-15	.389/.267	9-11/8-9	.818/.889	27/26	+1	18/17	17/21	2/4	11/10	11/11
Texas Tech	39/17	43/33	82-50	+32	36-70/14-50	.514/.280	3-11/0-13	.273/.000	7-12/22-26	.583/.846	48/27	+21	20/5	13/16	2/5	11/6	20/15
TEXAS	33/17	27/18	60-35	+25	21-50/15-61	.420/.246	2-5/1-12	.400/.083	16-25/4-10	.640/.400	51/31	+20	15/7	20/16	5/3	6/6	18/21
Oklahoma	42/42	35/24	77-66	+11	31-54/25-56	.574/.446	3-12/8-22	.250/.364	12-16/8-13	.750/.615	38/19	+19	14/13	23/18	4/1	6/8	18/18

Note: Game totals are displayed in the format TEAM/OPPONENT for each category

Ð



Opponent - GAME HIGHS

2020-21 SUPERLATIVES

Baylor - TEAM GAME HIGHS

POINTS	136		NORTHWESTERN ST. (12/18/20)	POINTS	83		at Arkansas (12/06/20)
	117		MCNEESE (12/19/20)		77		at Iowa St. (01/31/21)
FIELD GOALS MADE	57		NORTHWESTERN ST. (12/18/20)	FIELD GOALS MADE	27		IOWA ST. (01/16/21)
FIELD GOAL ATTEMPTS	84		NORTHWESTERN ST. (12/18/20)	FIELD GOAL ATTEMPTS	66		CENTRAL ARK. (11/25/20)
FIELD GOAL PERCENTAGE	.679	(57-84)	NORTHWESTERN ST. (12/18/20)	FIELD GOAL PERCENTAGE	.446	(25-56)	at Oklahoma (02/21/21)
3 PT FIELD GOALS MADE	7		at Kansas St. (02/07/21)	3 PT FIELD GOALS MADE	12		at Iowa St. (01/31/21)
3 PT FG ATTEMPTS	18		at Kansas St. (02/07/21)	3 PT FG ATTEMPTS	38		NORTHWESTERN ST. (12/18/20)
	18		MCNEESE (12/19/20)	3 PT FG PERCENTAGE	.500	(12-24)	at Iowa St. (01/31/21)
3 PT FG PERCENTAGE	.667	(2-3)	at Oklahoma St. (01/20/21)	FREE THROWS MADE	30		at Arkansas (12/06/20)
FREE THROWS MADE	24		CENTRAL ARK. (11/25/20)	FREE THROW ATTEMPTS	39		at Arkansas (12/06/20)
FREE THROW ATTEMPTS	37		CENTRAL ARK. (11/25/20)	FREE THROW PERCENTAGE	1.000	(2-2)	NORTHWESTERN ST. (12/18/20)
FREE THROW PERCENTAGE	.846	(11-13)	OKLAHOMA (01/23/21)	REBOUNDS	45		IOWA ST. (01/16/21)
REBOUNDS	60		CENTRAL ARK. (11/25/20)	ASSISTS	17		at Kansas St. (02/07/21)
ASSISTS	45		NORTHWESTERN ST. (12/18/20)	STEALS	12		at Oklahoma St. (01/20/21)
STEALS	25		MCNEESE (12/19/20)	BLOCKED SHOTS	7		at Iowa St. (01/31/21)
BLOCKED SHOTS	8		MCNEESE (12/19/20)		7		at West Virginia (12/10/20)
TURNOVERS	23		at Oklahoma (02/21/21)	TURNOVERS	38		MCNEESE (12/19/20)
FOULS	30		at Arkansas (12/06/20)	FOULS	25		CENTRAL ARK. (11/25/20)
			. ,				

Baylor - GAME LOWS

Opponent - GAME LOWS

POINTS	60		TEXAS (02/14/21)	POINTS	24		MCNEESE (12/19/20)
	64		at Kansas St. (02/07/21)		35		TEXAS (02/14/21)
FIELD GOALS MADE	21		TEXAS (02/14/21)	FIELD GOALS MADE	7		MCNEESE (12/19/20)
FIELD GOAL ATTEMPTS	49		at Kansas St. (02/07/21)	FIELD GOAL ATTEMPTS	46		SOUTHERN U. (12/16/20)
FIELD GOAL PERCENTAGE	.368	(25-68)	at South Fla. (12/01/20)	FIELD GOAL PERCENTAGE	.135	(7-52)	MCNEESE (12/19/20)
3 PT FIELD GOALS MADE	0	(20 00)	at South Fla. (12/01/20)	3 PT FIELD GOALS MADE	0		at Texas Tech (02/10/21)
3 PT FG ATTEMPTS	3		at Oklahoma St. (01/20/21)	3 PT FG ATTEMPTS	9		at West Virginia (12/10/20)
3 PT FG PERCENTAGE	.000	(0-11)	at South Fla. (12/01/20)	3 PT FG PERCENTAGE	.000	(0-13)	at Texas Tech (02/10/21)
FREE THROWS MADE	5	(•)	IOWA ST. (01/16/21)	FREE THROWS MADE	2		NORTHWESTERN ST. (12/18/20)
FREE THROW ATTEMPTS	11		IOWA ST. (01/16/21)	FREE THROW ATTEMPTS	2		NORTHWESTERN ST. (12/18/20)
	11		at Kansas St. (02/07/21)	FREE THROW PERCENTAGE	.400	(4-10)	TEXAS (02/14/21)
FREE THROW PERCENTAGE	.455	(5-11)	IOWA ST. (01/16/21)	REBOUNDS	14		OKLAHOMA (01/23/21)
REBOUNDS	27	(••••)	at Kansas St. (02/07/21)	ASSISTS	4		MCNEESE (12/19/20)
ASSISTS	14		at Oklahoma (02/21/21)	STEALS	1		IOWA ST. (01/16/21)
STEALS	6		at Arkansas (12/06/20)	BLOCKED SHOTS	0		MCNEESE (12/19/20)
	6		OKLAHOMA (01/23/21)		0		OKLAHOMA (01/23/21)
	6		TEXAS (02/14/21)		0		TCU (01/26/21)
	6		at Oklahoma (02/21/21)	TURNOVERS	13		at Arkansas (12/06/20)
BLOCKED SHOTS	2		at Arkansas (12/06/20)		13		OKLAHOMA (01/23/21)
	2		SOUTHERN U. (12/16/20)	FOULS	11		OKLAHOMA (01/23/21)
	2		OKLAHOMA (01/23/21)		11		at Kansas St. (02/07/21)
	2		at Iowa St. (01/31/21)				
	2		at Kansas St. (02/07/21)				
	2		at Texas Tech (02/10/21)				
TURNOVERS	8		IOWA ST. (01/16/21)				
FOULS	8		NORTHWESTERN ST. (12/18/20)				
			, ,				

Official Basketball Box Score -- Game Totals -- Final Statistics Central Ark. vs Baylor 11/25/20 7:00 pm at Waco, TX

Central Ark. 37 • 0-1,0-0 Southlan

Total 3-Ptr Rebounds FG-FGA Player FG-FGA FT-FTA Off Def Tot PF TP А TO Blk Stl Min ## 21 Jayla Cody 2-6 0-0 0-0 1 5 3 4 0 0 1 2 20 3-12 0-3 0-2 0-2 27 18 24 Lucy Ibeh f 0-0 3 3 6 0 1 6 0 4 2 0 0 0 0 5 0 1 0 0 0 05 Tori Lasker 0-0 0 4 3 g 11 Savanna Walker 2-13 0-3 0-0 0 3 3 4 3 2 1 23 g 0-4 0 3 0 4 0 6 3 0 15 22 Laurvn Mapusua 0-6 0-2 0 0 Briana Trigg 2-8 0-2 2-2 5 8 5 0 1 0 26 00 04 Ruth Balogun Carley Hudspeth 1-2 0-2 0-0 0-2 0-0 1-2 3 4 2 1 2 0 0 0 0 0 2 18 16 1 0 12 0 0 1 1 1-4 1-2 Jalisa Outlaw 1-7 6-6 0 0 0 9 5 0 4 0 18 25 1 1 42 Hannah Langhi 2-7 0-0 2 2 1 1 0 19 Team 4 Totals 13-66 2-21 9-12 200 25 25 37 8 16 2 10 37 1st - FG %: 2-16 3FG %: 0-6 FT %: 2-4 12.5% 0.0% 50.0% 4-15 2-6 4-4 26.7% 33.3% 100.0% 17.6% 0.0% 100.0% 22.2% 0.0% 50.0% 19.7% 9.5% 75.0% 2nd: 3-17 0-3 2-2 4-18 0-6 1-2 Ga 13-66 2-21 9-12 Rebounds 1,1

Baylor 82 • 1-0,0-0 Big 12

				Total	3-Ptr		Re	bound	ls							
##	Player			FG-FGA	FG-FGA	FT-FTA	Off	Def	Tot	PF	TP	Α	TO	Blk	Stl	Min
01	Smith, NaLyssa		f	6-21	0-3	13-15	6	9	15	3	25	2	2	4	0	34
51	Bickle, Caitlin		f	5-6	0-0	4-6	5	6	11	2	14	2	0	1	4	27
03	Oliver, Trinity		g	1-3	0-0	0-0	1	2	3	1	2	0	1	0	1	25
11	Oliver, Jordyn		g	1-3	0-0	1-2	0	2	2	0	3	2	3	0	2	25
12	Ursin, Moon		g	4-9	1-1	1-2	1	6	7	0	10	4	2	0	1	27
20	Gusters, Hannah			6-8	0-0	1-4	0	2	2	1	13	1	1	0	0	23
21	Carrington, DiJor	nai		3-10	1-5	4-8	1	3	4	2	11	3	3	1	3	18
24	Andrews, Sarah			2-5	0-2	0-0	2	4	6	1	4	6	3	0	2	21
	Team						2	8	10							
_	Totals			28-65	2-11	24-37	18	42	60	10	82	20	15	6	13	200
	3FG %: 0-2	26.7% 2nd: 0.0% 80.0%	5-14 1-2 3-4	35.7% 50.0% 75.0%	3rd: 11-17 1-3 4-10	64.7% 33.3% 40.0%	4th	: 8-19 0-4 5-8		42.1% 0.0% 62.5%	Gam	e: 28- 2-1 24-3	1	43.1% 18.2% 64.9%		Deadball Rebounds 6,1

Officials: Chris Sauceda, Metta Christensen, Doug Knight Technical fouls: Central Ark.-None. Baylor-None. Atlendance: 21202-21 Women's Basketball. Round: 0. Baylor vs Central Ark... Played at Ferrel

1st	2nd	3rd	4th	Total		In	Off	2nd	Fast	
6	14	8	9	37	Points	Paint	T/O	Chance	Break	Bench
20	14	27	21	82				8	5	23 28
	6	6 14	6 14 8	6 14 8 9	6 14 8 9 37	6 14 8 9 37 Points UCA	6 14 8 9 37 Points Paint UCA 16	6 14 8 9 37 Points Paint T/O UCA 16 14	6 14 8 9 37 Points Paint T/O Chance UCA 16 14 8	6 14 8 9 37 Points Paint T/O Chance Break

Last FG - UCA 4th-02:22, BU 4th-00:05. Largest lead - UCA by 2 1st-09:16, BU by 45 4th-00:05. UCA led for 02:40. BU led for 36:27. Game was tied for 00:53.

Official Basketball Box Score -- Game Totals -- Final Statistics Bavlor vs Arkansas

12/06/20 5:00 pm at Fayetteville, AR

Baylor 78 • 2-1,0-0 Big 12

			Total	3-Ptr		Re	bound	ls							
##	Player		FG-FGA	FG-FGA	FT-FTA	Off	Def	Tot	PF	TP	Α	TO	Blk	Stl	Min
01	Smith, NaLyssa	f	7-13	0-0	2-4	2	5	7	4	16	1	1	2	2	33
25	Egbo, Queen	с	2-6	0-0	2-2	2	5	7	5	6	1	4	0	0	11
02	Richards, DiDi	g	4-8	0-0	0-2	0	7	7	3	8	8	6	0	0	37
03	Oliver, Trinity	g	2-6	0-1	0-2	3	1	4	3	4	3	4	0	1	25
12	Ursin, Moon	g	5-10	2-3	2-2	0	3	3	4	14	4	1	0	0	28
11	Oliver, Jordyn		0-1	0-0	0-0	1	0	1	0	0	3	0	0	0	6
20	Gusters, Hannah		2-4	0-0	0-0	0	1	1	1	4	1	2	0	0	9
21	Carrington, DiJonai		8-16	2-7	6-6	3	2	5	5	24	1	2	0	3	25
24	Andrews, Sarah		0-3	0-1	0-0	1	3	4	5	0	1	2	0	0	9
51	Bickle, Caitlin		1-4	0-3	0-0	0	4	4	0	2	1	0	0	0	17
	Team					1	7	8							
	Totals		31-71	4-15	12-18	13	38	51	30	78	24	22	2	6	200
	1st - FG %: 6-16 37.5% 3FG %: 1-3 33.3% FT %: 6-10 60.0%	2nd: 7-20 1-4 2-2	35.0% 25.0% 100.0%	3rd: 9-17 2-4 1-2	52.9% 50.0% 50.0%	4th	9-18 0-4 3-4		50.0% 0.0% 75.0%	Gam	в: 31-1 4-1 12-1	5	43.7% 26.7% 66.7%		Deadball Rebounds 2,1

Arkansas 83 • 5-1.0-0 SEC

Player Taylah	T1																
Taylah	T1				FG-FGA	FG-FGA	FT-FTA	Off	Def	Tot	PF	TP	А	TO	Blk	Stl	Min
	Inoma	IS		f	0-1	0-1	0-0	1	4	5	4	0	1	1	0	0	26
Destiny	/ Slocu	n		g	3-9	0-0	8-12	0	7	7	2	14	2	1	0	0	28
Amber	Ramire	Z		g	7-14	2-3	7-8	0	6	6	1	23	0	1	0	1	32
Chelse	a Dung	ee		g	6-13	0-4	10-12	1	0	1	4		0	3	0	1	24
Makayl	a Dani	els		g	4-14	3-8	5-5	1	2	3	2		1	3	0	1	35
Marque	esha Da	avis			4-7	0-1	0-0	0	4	4	1	8	0	1	0	4	16
Erynn B	Barnum	1			0-4	0-0	0-2	1	1	2	4	0	0	1	1	1	16
Jailyn N	Mason				0-3	0-3	0-0	0	3	3	2	0	1	2	0	2	23
Team								3	4	7							
Totals					24-65	5-20	30-39	7	31	38	20	83	5	13	1	10	200
t - FG %: 3FG %: FT %:	7-18 3-6 2-4	38.9% 50.0% 50.0%	2nd:	6-14 0-3 7-10	42.9% 0.0% 70.0%	3rd: 9-18 1-6 7-7	50.0% 16.7% 100.0%	4th:	1-5		13.3% 20.0% 77.8%	Game:	5-20	D	36.9% 25.0% 76.9%		Deadball Rebound: 4
al fouls: nce: 263 Womer	Baylor-N 33 n's Baske	lone. Arkan	sas-None	ansas v							In	Off		2nd	Fa	st	
.,,,,,,,,,,,,,,,,,,,,,,,,,,,,,,,,,,,,,,									Points		Paint	T/O	С				Bench
as			-	19	19 26		83		BU ARK		44 32	13 20		17 6	1:		30 8
	Amber Chelse Makayl Marque Trynn I ailyn I eam otals - FG %: 3FG %: - FT %: Bever al fouls: nce: 263 Women	Amber Ramire Chelsea Dung Makayla Danii Marquesha Da Frynn Barnum ailyn Mason eam otals -FG %: 7-18 3FG %: 3-6 FT %: 2-4 Beverly Roberts al fouls: Baylor-No co: 2633	eam otals 3FG %: 7-18 38.9% 3FG %: 3-6 50.0% FT %: 2-4 50.0% Beverly Roberts, Gina Cro: al fouls: Baylor-None, Arkan noe: 2633 Women's Basketball. Roun	umber Ramirez Chelsea Dungee Jakayla Daniels Jarquesha Davis Jarquesha Davis Jarquesha Davis sign Barnum Jailyn Mason eam Otals F6 % 7.18 38.0% F7 % 2.4 50.0% Beverly Roberts, Gina Cross, Tina Nal foult: Baylor-None, Arkansas-None cz 2333 Women's Basketball, Round: 0, Arkansas-None cz 2333	umber Ramirez 9 Chelsea Dungee 9 Jakayla Daniels 9 Jarquesha Davis 9 iarquesha Sawa 9 folds 8 res %: 7/18 88.0% 976 %: 36 80.0% 976 %: 24 50.0% 971 %: 24 50.0% 9 16 outs: Baylor-None. Arkansas-None. oce 2633 Women's Basketball. Round: 0. Arkansas v	wmber Ramirez 9 7-14 Chelsea Dungee 9 6-13 Alakayla Daniels 9 4-14 Marquesha Davis 4-7 ziynn Barnum 0-4 ailyn Mason 0-3 eam 24-65 FG%: 7-18 38.9% PF%: 40.0% 7.10 Beverly Roberts Gia Cross, Tins Napier 0.0% I fouls: Baylor-None. Arkansas-None. rcce:2833 Womer's Basketball. Round: 0. Arkansas vs Baylor. Play yperiods	umber Ramirez g 7-14 2-3 Chelsea Dungee g 6-13 0-4 Makayla Danielis g 4-14 3-8 Marquesha Davis 4-7 0-1 Irynn Barnum 0-4 0-0 ailyn Mason 0-3 0-3 eam 24-65 5-20 F6% 7-16 38.9% 2nt: 6-14 42.9% F1% 24-85 50.7% 7.7 Beverly Roberts Gina Cross, Tra Napier 16.01%; Baylor-None. Arkansas-None. 7.7 Beverly Roberts Gina Cross, Tra Napier 1 fouls: Baylor-None. Arkansas-None. 7.7 Vomen's Basketball. Round: 0. Arkansas vs Baylor. Played at Bud W yperiods 1 std 2nd 3rd 4th	wnber Ramirez g 7-14 2-3 7-8 Chelsea Dungee g 6-13 0-4 10-12 Makyla Daniels g 4-14 3-8 5-5 Aarquesha Davis 4-7 0-1 0-0 irynn Barnum 0-4 0-0 0-2 ainyn Mason 0-3 0-3 0-3 otal 5 5-20 30-39 -F6 % 7.18 38.9% 2nd: 614 42.9% art Statis 24-65 5-20 30-39 -F6 % 7.18 38.9% 2nd: 614 42.9% Brevelry Roberts 50.0% 7.10 7.00% 162.7% stref % 36.00% 7.10 7.00% 162.7% stref % 50.0% 7.10 7.00% 162.7%<	wnber Ramirez g 7.14 2.3 7.8 0 Chelsea Dungee g 6-13 0-4 10-12 1 Marquesha Davis g 4-14 3.8 5.5 1 Marquesha Davis g 4-7 0-1 0-0 0 irynn Barrum 0-4 0-0 0.2 1 aliyn Mason 0-3 0.3 0.4 0.0 0.2 1 aliyn Mason 0-3 0.3 0.4 0.0 0.2 1 3 0 0 3 0 0 3 0 0 3 3 0 0 3 0 0 3 0 0 3 0 0 3 0 0 3 0 16 15 5 1 16 15 16 16 15 16 16 15 16 16 16 16 16 16 16 16 16 16 16	unber Ramirez g 7-14 2-3 7-8 0 6 helsse Dungee g 6-13 0-4 10.12 1 0 Jakayla Daniels g 6-13 0-4 10.12 1 0 Jarquesha Davis 4-7 0-1 0-0 0 4 rynn Barrum 0-4 0-0 0-2 1 1 ailyn Mason 0-3 0-3 0-0 0 3 4 otals 24-65 5-20 30-39 7 31 - - 16.1% - </td <td>umber Ramirez g 7.14 2.3 7.8 0 6 6 helsea Dungee g 6-13 0-4 10-12 1 0 1 1 0 1 1 0 1 1 0 1 1 0 1 1 0 1 1 0 1 1 0 1<</td> <td>starting g 7.14 2.3 7.8 0 6 6 1 Atakayla Daniels g 6-13 0.4 10-12 1 0 1 4 Atakayla Daniels g 4-14 3-8 5-5 1 2 3 2 atakayla Daniels g 4-14 3-8 5-5 1 2 3 2 atarquesha Davis 4-7 0-1 0-0 0 4 4 1 rynn Barnum 0-4 0-0 0-2 1 1 2 4 ailyn Mason 0-3 0-3 0-0 0 3 2 - cean </td> <td>mber Ramirez g 7.14 2.3 7.8 0 6 6 1 23 Chelsea Dungee g 6-13 0.4 10.12 1 0 1 4 223 Akayla Daniels g 6-13 0.4 10.12 1 0 1 4 223 Akayla Daniels g 4-14 3.8 5-5 1 2 3 2 16 Arquesha Davis 4-7 0-1 0-0 0 4 4 1 8 rynn Bamum 0-4 0-0 0-2 1 1 2 4 0 ailyn Mason 0-3 0-3 0-0 0 3 3 2 0 83 ream </td> <td>Amber Ramirez g 7-14 2-3 7-8 0 6 6 1 23 0 Aleksea Dungee g 6-13 0-4 10-12 1 0 1 4 223 0 Alakayla Daniels g 6-13 0-4 10-12 1 0 1 4 222 0 Alarquesha Davis 4-7 0-1 0-0 0 4 4 1 8 0 6 6 1 23 0 1 4 22 0 and requesha Davis 4-7 0-1 0-0 0 4 4 8 0 0 3 2 1 1 2 4 0 0 1 4 20 0 0 3 2 0 1 8 0 0 4 1 8 0 0 1 2 4 0 0 1 2 4 0 1</td> <td>mber Ramirez g 7-14 2-3 7-8 0 6 6 1 23 0 1 helsea Dungee g 6-13 0-4 10-12 1 0 1 4 223 0 1 helsea Dungee g 6-13 0-4 10-12 1 0 1 4 22 0 3 darquesha Davis 4-7 0-1 0-0 0 4 4 1 8 0 1 zynn Bamum 0-4 0-0 0-2 1 1 2 4 0 1 2 dangueshamum 0-4 0-0 0-2 1 1 2 4 0 1 2 eam </td> <td>mber Ramirez g 7-14 2-3 7-8 0 6 6 1 23 0 1 0 Dhelsea Dungee g 6-13 0-4 10-12 1 0 1 4 22 0 1 0 Jakayla Daniels g 6-13 0-4 10-12 1 0 1 4 22 0 1 0 Jarquesha Davis 4-7 0-1 0-0 0 4 4 1 8 0 1 0 1 4 22 0 1 0 <t< td=""><td>mber Ramirez g 7-14 2-3 7-8 0 6 6 1 23 0 1 0 1 Dhelsea Dungee g 6-13 0-4 10-12 1 0 1 4 223 0 1 0 1 0 1 0 1 0 1 0 1 0 1 0 1 0 1 0 1 0 1 0 1 0 1 0 1 0 1 0 1 0 1 1 0 1 1 0 1 0 1 0 1 0 1 0 1</td></t<></td>	umber Ramirez g 7.14 2.3 7.8 0 6 6 helsea Dungee g 6-13 0-4 10-12 1 0 1 1 0 1 1 0 1 1 0 1 1 0 1 1 0 1 1 0 1 1 0 1<	starting g 7.14 2.3 7.8 0 6 6 1 Atakayla Daniels g 6-13 0.4 10-12 1 0 1 4 Atakayla Daniels g 4-14 3-8 5-5 1 2 3 2 atakayla Daniels g 4-14 3-8 5-5 1 2 3 2 atarquesha Davis 4-7 0-1 0-0 0 4 4 1 rynn Barnum 0-4 0-0 0-2 1 1 2 4 ailyn Mason 0-3 0-3 0-0 0 3 2 - cean	mber Ramirez g 7.14 2.3 7.8 0 6 6 1 23 Chelsea Dungee g 6-13 0.4 10.12 1 0 1 4 223 Akayla Daniels g 6-13 0.4 10.12 1 0 1 4 223 Akayla Daniels g 4-14 3.8 5-5 1 2 3 2 16 Arquesha Davis 4-7 0-1 0-0 0 4 4 1 8 rynn Bamum 0-4 0-0 0-2 1 1 2 4 0 ailyn Mason 0-3 0-3 0-0 0 3 3 2 0 83 ream	Amber Ramirez g 7-14 2-3 7-8 0 6 6 1 23 0 Aleksea Dungee g 6-13 0-4 10-12 1 0 1 4 223 0 Alakayla Daniels g 6-13 0-4 10-12 1 0 1 4 222 0 Alarquesha Davis 4-7 0-1 0-0 0 4 4 1 8 0 6 6 1 23 0 1 4 22 0 and requesha Davis 4-7 0-1 0-0 0 4 4 8 0 0 3 2 1 1 2 4 0 0 1 4 20 0 0 3 2 0 1 8 0 0 4 1 8 0 0 1 2 4 0 0 1 2 4 0 1	mber Ramirez g 7-14 2-3 7-8 0 6 6 1 23 0 1 helsea Dungee g 6-13 0-4 10-12 1 0 1 4 223 0 1 helsea Dungee g 6-13 0-4 10-12 1 0 1 4 22 0 3 darquesha Davis 4-7 0-1 0-0 0 4 4 1 8 0 1 zynn Bamum 0-4 0-0 0-2 1 1 2 4 0 1 2 dangueshamum 0-4 0-0 0-2 1 1 2 4 0 1 2 eam	mber Ramirez g 7-14 2-3 7-8 0 6 6 1 23 0 1 0 Dhelsea Dungee g 6-13 0-4 10-12 1 0 1 4 22 0 1 0 Jakayla Daniels g 6-13 0-4 10-12 1 0 1 4 22 0 1 0 Jarquesha Davis 4-7 0-1 0-0 0 4 4 1 8 0 1 0 1 4 22 0 1 0 <t< td=""><td>mber Ramirez g 7-14 2-3 7-8 0 6 6 1 23 0 1 0 1 Dhelsea Dungee g 6-13 0-4 10-12 1 0 1 4 223 0 1 0 1 0 1 0 1 0 1 0 1 0 1 0 1 0 1 0 1 0 1 0 1 0 1 0 1 0 1 0 1 0 1 1 0 1 1 0 1 0 1 0 1 0 1 0 1</td></t<>	mber Ramirez g 7-14 2-3 7-8 0 6 6 1 23 0 1 0 1 Dhelsea Dungee g 6-13 0-4 10-12 1 0 1 4 223 0 1 0 1 0 1 0 1 0 1 0 1 0 1 0 1 0 1 0 1 0 1 0 1 0 1 0 1 0 1 0 1 0 1 1 0 1 1 0 1 0 1 0 1 0 1 0 1

Last FG - BU 4th-00:29, ARK 4th-07:18. Largest lead - BU by 6 1st-01:50, ARK by 10 4th-09:41. BU led for 09:16. ARK led for 24:28. Game was tied for 06:16.

馰

Official Basketball Box Score -- Game Totals -- Final Statistics Baylor vs South Fla. 12/01/20 7:00 pm at Tampa, FL

Baylor 67 • 2-0 0-0 Big 12

Бау	101 07 • 2-0,0-0 BIG 12														
			Total	3-Ptr		Re	bound	ls							
##	Player		FG-FGA	FG-FGA	FT-FTA	Off	Def	Tot	PF	TP	Α	TO	Blk	Stl	Min
01	Smith, NaLyssa	f	1-10	0-2	4-4	6	4	10	2	6	3	4	1	2	35
25	Egbo, Queen	с	10-19	0-0	5-6	6	5	11	2	25	3	4	3	1	32
03	Oliver, Trinity	g	6-11	0-0	2-4	3	2	5	2	14	1	2	0	2	32
11	Oliver, Jordyn	g	1-1	0-0	0-0	0	1	1	0	2	1	0	0	1	11
12	Ursin, Moon	g	1-4	0-2	1-2	2	3	5	1	3	1	2	1	2	24
02	Richards, DiDi		1-4	0-0	2-3	0	3	3	4	4	7	2	1	2	30
20	Gusters, Hannah		2-2	0-0	2-2	1	1	2	1	6	0	0	0	0	6
21	Carrington, DiJonai		2-8	0-2	0-0	2	2	4	2	4	3	1	1	1	11
24	Andrews, Sarah		1-6	0-3	0-0	1	1	2	2	2	0	0	0	0	11
51	Bickle, Caitlin		0-3	0-2	1-2	0	0	0	1	1	1	1	0	2	8
	Team					3	4	7							
	Totals		25-68	0-11	17-23	24	26	50	17	67	20	16	7	13	200
	1st - FG %: 7-21 33.3% 3FG %: 0-5 0.0% FT %: 5-6 83.3%	2nd: 4-17 0-4 2-3	23.5% 0.0% 66.7%	3rd: 9-17 0-0 1-1	52.9% 0.0% 100.0%	4th:	5-13 0-2 9-13		38.5% 0.0% 69.2%	Garr	ie: 25- 0-1 17-:	1	36.8% 0.0% 73.9%		Deadball Rebounds 2

<u>XII</u> (

South Fla. 62 • 1-1,0-0 AAC

00	uui i ia. 02 · 1-1,0-0 AAO														
			Total	3-Ptr		Re	bound	s							
##	Player		FG-FGA	FG-FGA	FT-FTA	Off	Def	Tot	PF	TP	Α	TO	Blk	Stl	Min
20	Bethy Mununga	f	5-5	3-3	0-0	2	8	10	5	13	0	1	0	0	33
21	Shae Leverett	f	1-3	0-0	1-2	1	2	3	3	3	0	0	0	1	33
03	Sydni Harvey	g	2-10	2-6	5-8	1	0	1	4	11	1	2	0	0	21
04	Elisa Pinzan	g	1-10	0-3	0-0	0	4	4	1	2	6	2	0	1	37
05	Elena Tsineke	g	4-14	1-8	0-0	3	3	6	2	9	4	4	0	0	21
01	Maria Alvarez		5-9	4-6	4-4	0	2	2	1	18	2	2	0	1	22
02	Mihaela Lazic		0-0	0-0	0-0	0	0	0	0	0	0	0	0	0	3
12	Cristina Bermejo		1-1	0-0	0-0	2	0	2	2	2	0	0	0	0	7
13	Sara Guerreiro		0-0	0-0	0-0	0	0	0	0	0	0	0	0	0	2
22	Kristyna Brabencova		0-3	0-1	2-2	0	0	0	2	2	1	5	1	0	14
31	Beatriz Jordao		1-3	0-0	0-0	0	0	0	1	2	0	0	0	1	7
	Team					5	4	9				2			
	Totals		20-58	10-27	12-16	14	23	37	21	62	14	18	1	4	200
	1st - FG %: 6-12 50.0% 3FG %: 3-6 50.0% FT %: 2-2 100.0%	2nd: 3-17 1-4 4-6	17.6% 25.0% 66.7%	3rd: 5-14 3-9 4-4	35.7% 33.3% 100.0%	4th:	6-15 3-8 2-4		40.0% 37.5% 50.0%	Gam	e: 20-8 10-2 12-1	27	34.5% 37.0% 75.0%		Deadball Rebounds 2

Officials: Pualani Spurlock-Welsh, Maj Forsberg, Joseph Vaszily Technical fouls: Baylor-Richards, DiDi. South Fla.-Sydni Harvey

Attendance:

2020-21 Women's Basketball. Round: 0. Baylor vs South Fla.. Played at Yuenglin

Score by periods	1st	2nd	3rd	4th	Total]	In	Off	2nd	Fast	
Baylor	19	10	19	19	67	Points	Paint	T/O	Chance	Break	Bench
South Fla.	17	11	17	17	62	BU USF	44 12	19 12	21 8	10 5	17 24
Last FG - BU 4th-02:42, USF 4th-01:01. Largest lead - BU by 10 3rd-04:12, USF by 6 1st- BU led for 23:18. USF led for 11:51. Game was		1:51.						re tied - 7 d changed	times. I - 5 times.		

Official Basketball Box Score -- Game Totals -- Final Statistics

Baylor vs West Virginia 12/10/20 7:00 pm at Morgantown, WV

Baylor 65 • 3-1,1-0 Big 12

Duj	101 00 0-1,1-0 Dig 12														
			Total	3-Ptr		Re	bound	ls							
##	Player		FG-FGA	FG-FGA	FT-FTA	Off	Def	Tot	PF	TP	Α	TO	Blk	Stl	Min
01	Smith, NaLyssa	f	4-10	0-1	2-3	0	6	6	3	10	0	1	1	1	26
25	Egbo, Queen	с	2-3	0-0	1-1	1	3	4	3	5	0	4	0	1	14
02	Richards, DiDi	g	5-10	0-0	0-0	1	2	3	1	10	4	2	2	1	36
03	Oliver, Trinity	g	1-3	0-0	0-0	2	2	4	0	2	1	1	0	0	14
12	Ursin, Moon	g	5-13	2-3	0-0	1	7	8	1	12	5	3	2	2	38
11	Oliver, Jordyn		0-0	0-0	0-0	0	0	0	2	0	0	1	0	0	2
20	Gusters, Hannah		0-1	0-0	0-0	0	0	0	1	0	0	1	0	0	7
21	Carrington, DiJonai		6-13	3-7	4-6	5	2	7	3	19	2	4	0	5	26
24	Andrews, Sarah		0-2	0-0	0-0	0	1	1	1	0	1	1	0	0	8
51	Bickle, Caitlin		2-8	1-4	2-2	3	3	6	2	7	2	1	1	0	29
	Team					4	5	9							
	Totals		25-63	6-15	9-12	17	31	48	17	65	15	19	6	10	200
	1st - FG %: 5-14 35.7% 3FG %: 0-2 0.0% FT %: 4-5 80.0%	2nd: 6-16 2-3 0-1	37.5% 66.7% 0.0%	3rd: 9-17 3-6 3-4	52.9% 50.0% 75.0%	4th	5-16 1-4 2-2		31.3% 25.0% 100.0%	Game	a: 25-1 6-1 9-1	5	39.7% 40.0% 75.0%		Deadball Rebounds 0

West Virginia 45 • 4-1,0-1 Big 12

	St Virginia 45 * 4-1,0-1 Big 12		Total	3-Ptr		Re	bound	ls							
##	Player		FG-FGA	FG-FGA	FT-FTA	Off	Def	Tot	PF	TP	А	TO	Blk	Stl	Min
12	Esmery Martinez	f	2-9	0-1	5-6	5	7	12	3	9	1	1	0	2	27
14	Kari Niblack	f	2-5	0-0	0-0	1	2	3	2	4	0	2	5	1	36
02	Kysre Gondrezick	g	4-16	1-3	0-2	0	2	2	0	9	1	3	0	1	36
03	Kirsten Deans	9	2-10	0-2	6-6	0	2	2	1	10	3	3	0	2	32
30	Madisen Smith	9	3-9	1-3	2-2	0	1	1	2	9	0	6	0	1	30
00	Jayla Hemingway		1-3	0-0	0-1	1	0	1	1	2	2	2	1	0	16
05	Jasmine Carson		0-1	0-0	0-0	0	2	2	0	0	0	0	0	0	6
20	Abby Ogle		0-0	0-0	0-0	0	0	0	0	0	0	0	0	0	1
22	Blessing Ejiofor		0-0	0-0	0-4	1	3	4	2	0	0	1	0	0	11
31	Rochelle Norris		1-1	0-0	0-0	0	0	0	5	2	0	1	1	0	5
	Team					5	5	10							
	Totals		15-54	2-9	13-21	13	24	37	16	45	7	19	7	7	200
	1st - FG %: 4-15 26.7% 2nd: 3FG %: 0-5 0.0% FT %: 1-4 25.0%	6-12 1-1 6-8	50.0% 100.0% 75.0%	3rd: 4-14 1-1 2-5	28.6% 100.0% 40.0%	4th	: 1-13 0-2 4-4		7.7% 0.0% 00.0%	Game	r: 15-1 2-1 13-3	9	27.8% 22.2% 61.9%		Deadball Rebounds 3
Tech Atter	ials: Josh Howell,Brian Garland,Camero inical fouls: Baylor-None. West Virginia-1 dance: 121 -21 Women's Basketball. Round: 0. Bay	None.		Played at WV	υc										
Sco	re by periods	1st	2nd 3rd		Total				In	Off		2nd	Fa		
Bay	lor	14	14 24		65		Points BU		Paint 28	T/O 17) (Chance 21	Bre		Bench 26
Wes	st Virginia	9	19 11	6	45		WVU		20	10		8	2		4
Large	FG - BU 4th-00:49, WVU 4th-05:27. ist lead - BU by 20 4th-00:49, WVU None. id for 34:21. WVU led for 00:00. Game was t	ied for 0	5:39.							ore tied - ad chang					

Official Basketball Box Score -- Game Totals -- Final Statistics Texas Tech vs Baylor 12/14/20 6:00 pm at Waco, TX

Texas Tech 45 • 3-2,0-1 Big 12

##	Player		FG-FGA	FG-FGA	FT-FTA	Off	Def	Tot	PF	TP	Α	TO	Blk	Stl	M
12	Vivian Gray	f	6-15	1-4	5-7	2	3	5	4	18	1	3	1	0	3
20	Bryn Gerlich	f	1-8	0-4	0-0	0	3	3	4	2	3	2	0	3	3
34	Lexi Gordon	f	3-14	1-6	1-1	0	1	1	2	8	0	2	0	3	4
00	Chrislyn Carr	g	3-8	1-3	0-0	1	3	4	3	7	1	4	0	1	3
35	Alexis Tucker	g	2-5	0-0	2-4	1	4	5	3	6	2	3	0	1	2
10	Naje Murray		0-3	0-2	2-2	0	1	1	2	2	0	0	0	0	1
25	Daija Powell		0-2	0-0	0-0	1	0	1	0	0	0	0	0	0	
33	Khyla Wade-Warren		1-2	0-0	0-1	0	1	1	2	2	0	1	0	0	1
	Team					1	0	1							
	Totals		16-57	3-19	10-15	6	16	22	20	45	7	15	1	8	20
	1st - FG %: 4-16 25.0% 3FG %: 1-3 33.3% FT %: 2-3 66.7%	2nd: 4-12 1-5 3-4	33.3% 20.0% 75.0%	3rd: 5-14 0-6 3-6	35.7% 0.0% 50.0%	4th:	3-15 1-5 2-2		20.0% 20.0% 00.0%	Gam	ie: 16- 3-1 10-	9	28.1% 15.8% 66.7%		Deadi Rebou 0
															0
Ba	ylor 91 • 4-1,2-0 Big 12		Total	3-Ptr			bound								U
	Player		FG-FGA	FG-FGA	FT-FTA	Off	Def	Tot	PF	TP	A	то	Blk	Sti	M
#		f	FG-FGA 6-9	FG-FGA 0-0	9-10	Off 2	Def 7	Tot 9	3	21	A 0	3	Blk 0	0	N
#)1	Player	f	FG-FGA 6-9 4-7	FG-FGA 0-0 0-0	9-10 0-3	Off	Def 7 4	Tot 9 7	3 4	21 8	0	3	0		N
## 01 25	Player Smith, NaLyssa		FG-FGA 6-9	FG-FGA 0-0	9-10 0-3 2-2	Off 2	Def 7 4 2	Tot 9 7 3	3	21 8 6	0	3	0	0	N
## 01 25 02	Player Smith, NaLyssa Egbo, Queen	c	FG-FGA 6-9 4-7 2-7 4-7	FG-FGA 0-0 0-0 0-0 0-0	9-10 0-3 2-2 2-2	Off 2 3 1 3	Def 7 4 2 2	Tot 9 7 3 5	3 4	21 8	0	3	0	0 1 1 0	N
## 01 25 02 03	Player Smith, NaLyssa Egbo, Queen Richards, DiDi	c	FG-FGA 6-9 4-7 2-7	FG-FGA 0-0 0-0 0-0	9-10 0-3 2-2	Off 2 3 1 3 2	Def 7 4 2 2 5	Tot 9 7 3 5 7	3 4 2	21 8 6 10 4	0 0 4	3 2 4	0 0 1	0 1 1	N
## 01 25 02 03 12	Player Smith, NaLyssa Egbo, Queen Richards, DiDi Oliver, Trinity	c g g	FG-FGA 6-9 4-7 2-7 4-7	FG-FGA 0-0 0-0 0-0 0-0	9-10 0-3 2-2 2-2	Off 2 3 1 3	Def 7 4 2 2	Tot 9 7 3 5	3 4 2 0 1	21 8 6 10 4 8	0 0 4 3	3 2 4 0	0 0 1	0 1 1 0	N
## 01 02 03 12 11	Player Smith, NaLyssa Egbo, Queen Richards, DiDi Oliver, Trinity Ursin, Moon	c g g	FG-FGA 6-9 4-7 2-7 4-7 2-5	FG-FGA 0-0 0-0 0-0 0-0 0-1	9-10 0-3 2-2 2-2 0-0	Off 2 3 1 3 2	Def 7 4 2 2 5 5 5 1	Tot 9 7 3 5 7 7 7 1	3 4 2 0 1 1 3	21 8 6 10 4 8 10	0 4 3 4 8 1	3 2 4 0 1	0 0 1 1 1	0 1 1 0 2	N
## 01 25 02 03 12 11 20	Player Smith, NaLyssa Egbo, Queen Richards, DiDi Oliver, Trinity Ursin, Moon Oliver, Jordyn	c g g	FG-FGA 6-9 4-7 2-7 4-7 2-5 3-4	FG-FGA 0-0 0-0 0-0 0-0 0-1 0-0	9-10 0-3 2-2 2-2 0-0 2-4	Off 2 3 1 3 2 2 2	Def 7 4 2 2 5 5 5	Tot 9 7 3 5 7 7 7	3 4 2 0 1	21 8 6 10 4 8	0 4 3 4 8	3 2 4 0 1	0 0 1 1 1 0	0 1 1 0 2 0	N
Ba ## 01 25 02 03 12 11 20 21 24	Player Smith, NaLyssa Egbo, Queen Richards, DiDi Oliver, Trinity Ursin, Moon Oliver, Jordyn Gusters, Hannah	c g g	FG-FGA 6-9 4-7 2-7 4-7 2-5 3-4 5-6 6-11 2-3	FG-FGA 0-0 0-0 0-0 0-0 0-1 0-0 0-0 0-0	9-10 0-3 2-2 2-2 0-0 2-4 0-0	Off 2 3 1 3 2 2 0	Def 7 4 2 2 5 5 5 1 2 2 2	Tot 9 7 3 5 7 7 7 1 2 2	3 4 2 0 1 1 3 1 1	21 8 6 10 4 8 10 13 6	0 4 3 4 8 1	3 2 4 0 1 1 0	0 1 1 1 0 3	0 1 1 0 2 0 0	-
## 01 25 02 03 12 11 20 21 24	Player Smith, NaLyssa Egbo, Queen Richards, DiDi Oliver, Trinity Ursin, Moon Oliver, Jordyn Gusters, Hannah Carrington, DiJonai	c g g	FG-FGA 6-9 4-7 2-7 4-7 2-5 3-4 5-6 6-11	FG-FGA 0-0 0-0 0-0 0-0 0-1 0-0 0-0 1-5	9-10 0-3 2-2 2-2 0-0 2-4 0-0 0-0	Off 2 3 1 3 2 2 0 0	Def 7 4 2 5 5 5 1 2	Tot 9 7 3 5 7 7 7 1 2	3 4 2 0 1 1 3 1	21 8 6 10 4 8 10 13	0 4 3 4 8 1 2	3 2 4 0 1 1 0 1	0 0 1 1 1 0 3 0	0 1 1 0 2 0 0 0 2	N
## 01 25 02 03 12 11 20 21	Player Smith, NaLyssa Egbo, Queen Richards, DiDi Oliver, Trinity Ursin, Moon Oliver, Jordyn Gusters, Hannah Carrington, DiJonai Andrews, Sarah	c g g	FG-FGA 6-9 4-7 2-7 4-7 2-5 3-4 5-6 6-11 2-3 2-6	FG-FGA 0-0 0-0 0-0 0-1 0-0 0-0 1-5 2-3 0-0	9-10 0-3 2-2 2-2 0-0 2-4 0-0 0-0 0-0 0-0 1-2	Off 2 3 1 3 2 2 0 0 0 0 1 1	Def 7 4 2 2 5 5 5 1 2 2 7 3	Tot 9 7 3 5 7 7 7 1 2 2 8 4	3 4 2 0 1 1 3 1 1	21 8 6 10 4 8 10 13 6	0 4 3 4 8 1 2 5 3	3 2 4 0 1 1 0 1 3	0 0 1 1 1 0 3 0 0	0 1 1 0 2 0 0 0 2 0	
## 01 25 02 03 12 11 20 21 24	Player Smith, NaLyssa Egbo, Queen Richards, DiDi Oliver, Trinity Ursin, Moon Oliver, Jordyn Gusters, Hannah Carrington, DiJonai Andrews, Sarah Bickle, Caitlin	c g g	FG-FGA 6-9 4-7 2-7 4-7 2-5 3-4 5-6 6-11 2-3	FG-FGA 0-0 0-0 0-0 0-0 0-1 0-0 0-0 1-5 2-3	9-10 0-3 2-2 2-2 0-0 2-4 0-0 0-0 0-0 0-0	Off 2 3 1 3 2 2 0 0 0 0 1	Def 7 4 2 5 5 5 1 2 2 7	Tot 9 7 3 5 7 7 7 1 2 2 8	3 4 2 0 1 1 3 1 1	21 8 6 10 4 8 10 13 6	0 4 3 4 8 1 2 5	3 2 4 0 1 1 0 1 3	0 0 1 1 1 0 3 0 0	0 1 1 0 2 0 0 0 2 0	N

Officials: Beverly Roberts, Gina Cross, Felicia Grinter Technical fouls: Texas Tech-None. Baytor-None. Altendance: 2020-21 Women's Basketball. Round: 0. Baytor vs Texas Tech. Played at Ferrell

Score by periods	1st	2nd	3rd	4th	Total		In	Off	2nd	Fast	
Texas Tech	11	12	13	9	45	Points	Paint	T/O	Chance	Break	Bench
Baylor	20	20	24	27	91	TTU BU	20 62	10 17	20	5 26	4 42
Last FG - TTU 4th-00:02, BU 4th-00:33. Largest lead - TTU by 1 1st-06:42, BU by	48.4th-00:33					50	Sco	re tied - 21		20	-

Last FG - TTU 4th-00:02, BU 4th-00:33. Largest lead - TTU by 1 1st-06:42, BU by 48 4th-00:33. TTU led for 00:19. BU led for 37:44. Game was tied for 01:57.

Official Basketball Box Score -- Game Totals -- Final Statistics Northwestern St. vs Baylor 12/18/20 2:00 pm at Waco, TX

Northwestern St. 43 • 0-3,0-0 Southlan

			Total	3-Ptr		Re	bound	S .							
##	Player		FG-FGA	FG-FGA	FT-FTA	Off	Def	Tot	PF	TP	Α	TO	Blk	Stl	Min
05	Julia Sion	f	0-1	0-0	2-2	1	3	4	1	2	1	3	1	1	18
00	Anessa Dussette	g	4-8	1-3	0-0	0	1	1	5	9	2	1	0	0	22
02	Tristen Washington	g	4-11	4-9	0-0	0	0	0	3	12	1	3	0	2	29
11	Erin Harris	g	3-10	2-6	0-0	3	1	4	4	8	0	4	0	0	26
15	Makayla VanNett	g	2-12	2-8	0-0	1	1	2	2	6	2	3	0	2	26
01	Alexia Marsh		0-2	0-2	0-0	0	0	0	0	0	1	3	0	0	10
03	Kalen Green		0-5	0-4	0-0	0	0	0	0	0	0	1	0	0	17
13	Andreea Cojocariu		0-2	0-2	0-0	0	0	0	2	0	1	6	0	0	12
24	Osha Cummings		1-4	1-3	0-0	0	0	0	0	3	2	4	0	0	21
44	Claudia Vidal		1-2	1-1	0-0	2	0	2	1	3	0	1	0	0	19
	Team					2	0	2							
	Totals		15-57	11-38	2-2	9	6	15	18	43	10	29	1	5	200
	1st - FG %: 5-12 41.7% 3FG %: 5-10 50.0% FT %: 0-0 0.0%	2nd: 2-17 2-10 0-0	11.8% 20.0% 0.0%	3rd: 4-15 1-10 0-0	26.7% 10.0% 0.0%	4th:	4-13 3-8 2-2		30.8% 37.5% 00.0%	Game	15-8 11-3 2-1	8	26.3% 28.9% 100.0%		Deadball Rebounds

Baylor 136 • 6-1,2-0 Big 12

Du,	ylor 136 • 6-1,2-0 Big 12														
			Total	3-Ptr		Re	ebound	ls							
##	Player		FG-FG	FG-FGA	FT-FTA	Off	Def	Tot	PF	TP	Α	TO	Blk	Stl	Μ
01	Smith, NaLyssa	f	12-15	0-0	6-6	6	2	8	2	30	1	3	0	2	2
25	Egbo, Queen	с	10-15	0-0	1-2	3	6	9	0	21	3	2	1	2	2
02	Richards, DiDi	g	2-5	0-0	0-1	0	1	1	0	4	3	0	0	3	1
03	Oliver, Trinity	g	1-2	0-0	4-4	1	3	4	0	6	6	0	0	1	1
12	Ursin, Moon	g	3-4	1-2	0-0	0	2	2	0	7	7	0	0	1	1
10	Owens, Jaden		1-1	1-1	0-0	0	1	1	1	3	2	0	0	1	1
11	Oliver, Jordyn		5-8	0-0	2-3	2	1	3	1	12	10	1	0	3	1
20	Gusters, Hannah		11-14	0-0	0-0	3	2	5	1	22	0	2	0	0	1
21	Carrington, DiJonai		5-6	2-3	1-2	0	5	5	2	13	5	1	1	5	1
24	Andrews, Sarah		5-10	2-5	0-0	1	1	2	0	12	5	2	0	3	1
51	Bickle, Caitlin		2-4	0-0	2-2	5	6	11	1	6	3	0	2	0	1
	Team					3	2	5							
	Totals		57-84	6-11	16-20	24	32	56	8	136	45	11	4	21	20
	1st - FG %: 15-24 62.5% 2r 3FG %: 2-5 40.0% FT %: 6-8 75.0%	id: 17-22 2-3 0-1	77.3% 66.7% 0.0%	3rd: 12-2 1-2 3-4	57.1% 50.0% 75.0%	4th	: 13-1 1-1 7-7	1	76.5% 00.0% 00.0%	Gan	ne: 57- 6-1 16-	й	67.9% 54.5% 80.0%		Deadi Rebou 1.1
Fech Atter	ials: Chaney Muench,Scott Yarbrough Inical fouls: Northwestern StNone. Ba Idance: 2048 J-21 Women's Basketball. Round: 0. B	aylor-Non	ə.	n St Played at	Fe										
	re by periods	1st		rd 4th	Total				In	0		2nd		ist	
Sco		15	6	9 13	43		Points NW		Paint 2	T/ 1		Chance			Benc
	thwestern St.	38		28 34	136							5)	6

Last FG - NW 4th-00:44, BU 4th-00:28. Largest lead - NW None, BU by 93 4th-01:04. NW led for 00:00. BU led for 39:52. Game was tied for 00:08.



So	uthern U. 52 • 0-4,0-0 SV	VAC													
			Total	3-Ptr		Re	bound	ls							
##	Player		FG-FGA	FG-FGA	FT-FTA	Off	Def	Tot	PF	TP	А	TO	Blk	Stl	Min
22	Taneara Moore	f	2-4	0-0	0-0	0	5	5	4	4	1	1	0	2	26
44	Raven White	с	3-5	0-0	3-6	2	3	5	4	9	0	5	0	1	31
00	Caitlin Davis	g	1-4	0-1	0-0	0	1	1	0	2	0	4	0	1	21
03	Kayla Watson	g	0-1	0-0	0-0	0	0	0	3	0	0	1	0	0	8
20	Amani McWain	g	2-6	0-3	2-2	0	1	1	1	6	3	4	0	0	27
01	Cabria Lee		3-4	1-1	0-0	1	1	2	4	7	2	4	0	0	19
04	Chloe Fleming		1-4	0-0	6-10	0	1	1	0	8	2	0	0	0	19
05	Nakia Kincey		0-3	0-0	0-0	0	0	0	1	0	0	0	0	0	8
11	Zaria Harleaux		0-0	0-0	0-0	0	1	1	1	0	0	0	0	0	4
12	Tyneisha Metcalf		4-10	2-7	0-0	0	0	0	1	10	1	1	1	0	24
24	Jordan Aikens		2-5	2-5	0-0	0	2	2	5	6	0	3	0	0	13
	Team					2	1	3							
	Totals		18-46	5-17	11-18	5	16	21	24	52	9	23	1	4	200
	1st - FG %: 5-11 45.5% 3FG %: 0-3 0.0%	2nd: 2-10 0-3	20.0%	3rd: 6-16 3-6	37.5%	4th	5-9 2-5		55.6% 40.0%	Gam	e: 18-		39.1% 29.4%		Deadball Rebounds
	FT%: 4-6 66.7%	1-2	50.0%	0-0	0.0%		6-10		60.0%		11-		61.1%		3
Ba	ylor 86 • 5-1,2-0 Big 12														
	,,		Total	3-Ptr		Re	bound	ls							
##	Player		FG-FGA	FG-FGA	FT-FTA	Off	Def	Tot	PF	TP	Α	TO	Blk	Stl	Min
01	Smith, NaLyssa	f	5-14	0-0	6-10	6	2	8	3	16	0	4	1	3	23
25	Egbo, Queen	с	6-12	0-0	3-6	6	5	11	1	15	1	0	0	0	24
02	Richards, DiDi	g	2-3	0-0	0-0	2	2	4	2	4	6	1	0	1	25
03	Oliver, Trinity	g	6-9	0-0	0-1	4	1	5	2	12	0	3	0	0	18
12	Ursin, Moon	g	2-6	0-1	0-0	3	3	6	1	4	4	1	1	2	24
11	Oliver, Jordyn		1-3	0-0	2-3	1	0	1	1	4	4	2	0	1	16
20	Gusters, Hannah		6-8	0-0	1-2	0	2	2	3	13	0	2	0	1	15
21	Carrington, DiJonai		1-5	0-2	1-2	0	5	5	0	3	1	3	0	1	19
24	Andrews, Sarah		3-7	3-5	0-0	0	0	0	3	9	4	2	0	1	18
51	Bickle, Caitlin		2-3	0-0	2-2	3	4	7	0	6	2	1	0	0	18
	Team					2	2	4							
	Totals		34-70	3-8	15-26	27	26	53	16	86	22	19	2	10	200
	1st - FG %: 8-16 50.0%	2nd: 9-20	45.0%	3rd: 8-18	44.4%	4th			56.3%	Gam			48.6%		Deadball
	3FG %: 0-2 0.0% FT %: 2-6 33.3%	1-3 4-7	33.3% 57.1%	0-1 5-9	0.0% 55.6%		2-2 4-4		100.0% 100.0%		3- 15-		37.5% 57.7%	F	Rebounds 4,1

Officials: Julie Krommenhoek, Nykesha Thompson, Eric Brewton Technical fouls: Southern U.-None. Baylor-None.

Attendance: 2034

2020-21 Women's Basketball. Round: 0. Baylor vs Southern U.. Played at Ferrell

Score by periods	1st	2nd	3rd	4th	Total]	In	Off	2nd	Fast	
Southern U.	14	5	15	18	52	Points	Paint	T/O	Chance	Break	Bench
Baylor	18	23	21	24	86	SU BU	18 54	14 32	4 35	8 12	31 35
Last FG - SU 4th-01:54, BU 4th-00:34. Largest lead - SU by 2 1st-09:30, BU by 35 4th-0 SU led for 01:19. BU led for 36:47. Game was tie		54.						re tied - 3 d changed			

Official Basketball Box Score -- Game Totals -- Final Statistics

McNeese vs Baylor

12/19/20 2:00 pm at Waco, TX

McNeese	24 • 0-7,0-0	Southlan

NIC	Neese 24 • 0-7,0-0 Southian														
			Total	3-Ptr		Re	bound	s							
##	Player		FG-FGA	FG-FGA	FT-FTA	Off	Def	Tot	PF	TP	А	TO	Blk	Stl	Min
24	Divine Tanks	f	1-6	0-0	2-4	1	1	2	4	4	0	2	0	0	22
40	Maia Robinson	с	1-3	0-0	0-0	1	1	2	1	2	0	3	0	1	19
12	Kyla Hamilton	g	0-6	0-2	0-0	0	4	4	2	0	0	6	0	1	25
15	Mychala Linzy	g	1-6	1-5	2-2	0	0	0	4	5	0	6	0	0	34
34	Claralee Richard	g	2-11	0-4	0-0	0	3	3	2	4	1	2	0	0	24
00	Lizzy Ratcliff		1-6	0-2	0-0	0	1	1	1	2	1	5	0	2	17
01	Le'Shenae Stubblefie		0-3	0-1	0-0	0	0	0	0	0	0	2	0	0	4
02	Whitney Johnson		0-3	0-0	3-4	3	1	4	5	3	1	3	0	1	19
14	Delilah Van Campen		0-0	0-0	0-0	0	0	0	0	0	0	1	0	0	14
20	Shaela Gardner		1-8	0-4	2-2	1	2	3	1	4	1	4	0	0	14
33	Jordyn Cross		0-0	0-0	0-0	1	1	2	1	0	0	1	0	0	8
	Team					5	3	8				3			
	Totals		7-52	1-18	9-12	12	17	29	21	24	4	38	0	5	200
	1st - FG %: 2-14 14.3% 3FG %: 0-5 0.0% FT %: 3-4 75.0%	2nd: 2-10 1-4 2-4	20.0% 25.0% 50.0%	3rd: 2-13 0-4 0-0	15.4% 0.0% 0.0%	4th:	1-15 0-5 4-4	1	6.7% 0.0% 00.0%	Game:	7-5 1-1 9-1	8	13.5% 5.6% 75.0%		Deadball Rebounds 0

Baylor 117 • 7-1,2-0 Big 12

			Total	3-Ptr		Re	bound	ls							
##	Player		FG-FGA	FG-FGA	FT-FTA	Off	Def	Tot	PF	TP	Α	TO	Blk	Stl	Min
01	Smith, NaLyssa	f	6-7	0-0	2-4	3	8	11	3	14	0	4	1	2	17
25	Egbo, Queen	с	6-9	0-0	2-4	2	3	5	0	14	1	4	3	4	19
02	Richards, DiDi	g	6-6	0-0	2-2	0	0	0	0	14	6	0	0	2	13
03	Oliver, Trinity	g	3-4	0-0	1-1	0	2	2	0	7	0	1	1	0	19
12	Ursin, Moon	g	3-6	1-3	0-2	1	1	2	0	7	6	0	0	4	17
10	Owens, Jaden		2-3	0-1	0-1	0	2	2	1	4	8	1	0	3	13
11	Oliver, Jordyn		6-9	0-0	3-4	4	7	11	0	15	3	2	1	1	21
20	Gusters, Hannah		6-7	0-0	5-5	1	0	1	2	17	0	3	1	0	21
21	Carrington, DiJonai		4-11	1-5	0-0	2	5	7	2	9	3	2	0	6	21
24	Andrews, Sarah		4-10	2-7	0-0	1	1	2	2	10	5	0	1	1	17
51	Bickle, Caitlin		2-5	0-2	2-2	1	7	8	1	6	1	0	0	2	22
_	Team					1	0	1							
	Totals		48-77	4-18	17-25	16	36	52	11	117	33	17	8	25	200
	1st - FG %: 13-23 56.5% 2nd: 3FG %: 0-4 0.0% FT %: 1-1 100.0%	10-18 1-5 4-6	55.6% 20.0% 66.7%	3rd: 12-18 0-3 1-4	66.7% 0.0% 25.0%	4th	: 13-18 3-6 11-14		72.2% 50.0% 78.6%	Game	e: 48- 4-1 17-	18	62.3% 22.2% 68.0%	1	Deadball Rebounds 4
Tech Atter	ials: Marty Cook,Ifeyinwa Seales,Bill Lar. Inical fouls: McNeese-None. Baylor-None Idance: I-21 Women's Basketball. Round: 0. Bayl	e.	cNeese. Play	ed at Ferrell (Cen										
Sco	re by periods	1st	2nd 3rd		Total				In	Of		2nd	Fa		
McN	leese	7	7 4	6	24		Points MCN		Paint 8	T/C 6		Chance 6	Bre		Bench 9
Bay	lor	27	25 25	40	117		BU		84	56		22	4		61
Large	FG - MCN 4th-03:22, BU 4th-00:45. st lead - MCN None, BU by 93 4th-00:24. led for 00:00. BU led for 39:51. Game was ti	ied for OC	0:09.							core tied - ad chang					

Official Basketball Box Score -- Game Totals -- Final Statistics Baylor vs TCU 01/02/21 1:00 pm at Fort Worth, TX

Baylor 74 • 8-1,3-0 Big 12

					Total	3-Ptr		Re	bound	ls							
##	Player				FG-FGA	FG-FGA	FT-FTA	Off	Def	Tot	PF	TP	Α	TO	Blk	Stl	Min
01	Smith, NaLyss	а		f	6-14	0-0	6-6	1	11	12	3	18	1	1	1	1	36
25	Egbo, Queen			с	1-4	0-0	1-2	3	2	5	3	3	0	2	2	1	12
02	Richards, DiDi			g	4-9	0-0	6-8	1	5	6	3	14	7	4	2	1	40
03	Oliver, Trinity			g	0-7	0-0	0-0	2	1	3	2	0	0	1	0	0	18
12	Ursin, Moon			g	9-15	2-3	1-1	2	8	10	2	21	7	2	1	1	40
20	Gusters, Hann	ah			4-6	0-0	0-0	2	6	8	3	8	0	3	1	0	19
21	Carrington, DiJ	lonai			2-5	1-3	0-2	0	2	2	3	5	1	2	0	1	11
24	Andrews, Sara	h			0-1	0-0	0-0	0	0	0	0	0	0	1	0	2	11
51	Bickle, Caitlin				2-4	1-1	0-0	3	1	4	1	5	1	1	0	0	13
	Team							2	0	2							
	Totals				28-65	4-7	14-19	16	36	52	20	74	17	17	7	7	200
	1st - FG %: 7-14 3FG %: 0-1	50.0% 0.0%	2nd:	7-17 1-2	41.2% 50.0%	3rd: 5-18 2-2	27.8% 100.0%	4th	: 9-16 1-2		56.3% 50.0%	Gam	ne: 28- 4-		43.1% 57.1%		Deadball Rebounds
	FT%: 6-8	75.0%		0-0	0.0%	3-4	75.0%		5-7		71.4%		14-	19	73.7%		3

TCU 50 • 5-3,0-3 Big 12

				Total	3-Ptr		Re	bound	ls .							
##	Player			FG-FGA	FG-FGA	FT-FTA	Off	Def	Tot	PF	TP	Α	TO	Blk	Stl	Min
05	Yummy Morris		f	4-6	0-0	0-0	1	2	3	4	8	0	2	0	0	20
23	Michelle Berry		f	3-10	2-5	0-1	1	4	5	3	8	0	4	1	1	31
22	Kayla Mokwuah	ı	с	2-7	0-0	0-0	1	5	6	2	4	0	2	1	0	21
01	Aahliyah Jacks	on	g	1-6	1-4	2-2	1	3	4	2	5	0	4	0	3	32
20	Lauren Heard		g	2-15	1-1	9-14	2	3	5	4	14	4	3	0	4	32
00	Caroline Germo	ond		1-5	0-1	0-0	0	0	0	2	2	3	0	0	0	24
13	Tavy Diggs			2-8	0-1	1-1	1	1	2	4	5	2	1	2	1	15
15	Aja Holmes			1-2	1-2	0-0	0	0	0	0	3	0	0	0	0	15
24	Adhel Tac			0-2	0-0	1-2	0	2	2	0	1	0	0	0	1	10
	Team						4	2	6				1			
	Totals			16-61	5-14	13-20	11	22	33	21	50	9	17	4	10	200
	1st - FG %: 2-14 3FG %: 2-3 FT %: 4-4	14.3% 66.7% 100.0%	2nd: 5-16 2-6 1-3	31.3% 33.3% 33.3%	3rd: 5-16 0-3 5-7	31.3% 0.0% 71.4%	4th	4-15 1-2 3-6		26.7% 50.0% 50.0%	Game	16-1 5-1 13-3	4	26.2% 35.7% 65.0%		Deadball Rebounds 5,1

Officials: Roy Gulbeyan,Gina Cross,Felicia Grinter Technical fouls: Baylor-None. TCU-None. Attendance: 1605 2020-21 Women's Basketball. Round: 0. Baylor vs TCU. Played at Ed and Rae Scho

1st	2nd	3rd	4th	Total		In	Off	2nd	Fast	
20	15	15	24	74	Points	Paint	T/O	Chance	Break	Bench
10	13	15	12	50	TCU	24 18	13	10	9	18 11
	20	20 15	20 15 15	20 15 15 24	20 15 15 24 74	20 15 15 24 74 Points BU BU	20 15 15 24 74 Points Paint 10 12 15 10 50 BU 24	20 15 15 24 74 Points Paint T/O BU 24 13	20 15 15 24 74 Points Paint T/O Chance 10 12 15 12 50 BU 24 13 16	20 15 15 24 74 Points Paint T/O Chance Break 40 42 42 13 16 9

Last FG - BU 4th-00:04, TCU 4th-05:16. Largest lead - BU by 24 4th-00:04, TCU by 1 1st-05:47. BU led for 39:23. TCU led for 00:18. Game was tied for 00:19.

Official Basketball Box Score -- Game Totals -- Final Statistics Baylor vs Oklahoma St.

01/20/21 6:30 pm at Stillwater, OK

Baylor	77•	9-2,4-1	Big 12	
--------	-----	---------	--------	--

			Total	3-Ptr		Re	bound	ls							
##	Player		FG-FGA	FG-FGA	FT-FTA	Off	Def	Tot	PF	TP	Α	TO	Blk	Stl	Min
01	Smith, NaLyssa	f	7-11	0-0	4-4	2	10	12	1	18	2	3	0	0	40
25	Egbo, Queen	с	3-9	0-0	2-4	1	6	7	4	8	0	6	2	2	26
02	Richards, DiDi	g	5-9	0-0	1-3	3	3	6	1	11	7	3	1	4	38
11	Oliver, Jordyn	g	0-1	0-0	0-0	0	0	0	0	0	0	1	0	1	13
12	Ursin, Moon	g	7-14	1-2	5-5	1	7	8	1	20	1	2	0	2	37
03	Oliver, Trinity		2-7	0-0	2-2	1	3	4	3	6	3	0	1	1	21
10	Owens, Jaden		1-1	0-0	0-0	0	0	0	3	2	1	1	0	0	3
20	Gusters, Hannah		4-6	0-0	1-2	1	1	2	1	9	1	2	0	0	14
24	Andrews, Sarah		1-3	1-1	0-0	0	1	1	2	3	0	1	0	0	8
	Team					3	2	5							
	Totals		30-61	2-3	15-20	12	33	45	16	77	15	19	4	10	200
	1st - FG %: 4-11 36.4% 3FG %: 1-1 100.0% FT %: 5-6 83.3%	2nd: 8-19 1-1 6-7	42.1% 100.0% 85.7%	3rd: 7-14 0-0 3-6	50.0% 0.0% 50.0%	4th:	11-17 0-1 1-1		64.7% 0.0% 100.0%	Gam	e: 30-4 2-3 15-3	3	49.2% 66.7% 75.0%		Deadball Rebounds 2

.

- . .

. .

Oklahoma St. 58 • 9-5,5-3 Big 12

			Total	3-Ptr		Re	bound	ls							
##	Player		FG-FGA	FG-FGA	FT-FTA	Off	Def	Tot	PF	TP	А	TO	Blk	Stl	Min
01	Kassidy De Lapp	f	1-4	0-0	0-0	2	2	4	4	2	2	3	1	1	19
04	Natasha Mack	f	9-22	0-0	3-8	2	4	6	4	21	2	5	2	3	37
14	Taylen Collins	f	1-3	0-0	0-1	1	1	2	2	2	0	1	0	3	28
15	Lexy Keys	g	2-5	1-2	2-2	0	1	1	2	7	1	1	0	1	17
21	Ja'Mee Asberry	g	5-16	2-4	5-6	1	1	2	2	17	1	3	0	1	33
02	Neferatali Notoa		1-2	0-0	0-0	0	0	0	1	2	0	1	0	1	5
03	Micah Dennis		0-2	0-0	0-0	2	0	2	0	0	0	0	0	0	7
11	Bigue Sarr		0-0	0-0	0-0	0	1	1	1	0	0	0	0	0	5
23	Lauren Fields		2-6	1-4	2-2	1	5	6	1	7	5	2	0	1	30
25	Abbie Winchester		0-3	0-0	0-0	2	3	5	1	0	1	2	0	1	19
	Team					2	3	5				1			
	Totals		21-63	4-10	12-19	13	21	34	18	58	12	19	3	12	200
	1st - FG %: 4-17 23.5% 2r 3FG %: 0-1 0.0% FT %: 0-1 0.0%	nd: 6-16 1-4 2-3	37.5% 25.0% 66.7%	3rd: 6-15 1-1 3-7	40.0% 100.0% 42.9%	4th	: 5-15 2-4 7-8		33.3% 50.0% 87.5%	Game:	21-1 4-1 12-1	0	33.3% 40.0% 63.2%		Deadball Rebounds 3.1
Tech Atter	ials: Roy Gulbeyan,Cameron Inouye, Inical fouls: Baylor-None. Oklahoma S Idance: 1123 I-21 Women's Basketball. Round: 0. B	tNone.		Played at Gal	lag										
Sco	re by periods	1st	2nd 3rd		Total				In	Off		2nd	Fa		
Bayl	lor	14	23 17	23	77		Points BU		Paint 38	T/O 16	(Chance 8	Bre 13		Bench 20
Okla	ahoma St.	8	15 16	19	58		OSU		30	22		11	10		9
	FG - BU 4th-01:03, OSU 4th-00:16. est lead - BU by 24 3rd-05:48, OSU None.									ore tied - (ad change					

Last FG - BU 4th-01:03, OSU 4th-00:16. Largest lead - BU by 24 3rd-05:48, OSU None. BU led for 37:24. OSU led for 00:00. Game was tied for 02:36.

馰

Official Basketball Box Score -- Game Totals -- Final Statistics lowa St. vs Baylor 01/16/21 7:00 pm at Waco, TX

lowa St 75 • 9-4 5-1 Big 12

			Total	3-Ptr		Re	bound	ls							
#	Player		FG-FGA	FG-FGA	FT-FTA	Off	Def	Tot	PF	TP	Α	TO	Blk	Stl	Min
25	Kristin Scott	с	3-11	2-8	0-0	1	7	8	1	8	1	3	2	0	30
0	Kylie Feuerbach	g	1-1	1-1	1-2	1	3	4	3	4	3	2	0	0	21
1	Emily Ryan	g	5-15	3-8	2-2	0	5	5	1	15	3	2	0	0	35
21	Lexi Donarski	g	6-10	2-5	3-3	0	1	1	3	17	2	2	0	0	39
4	Ashley Joens	g	10-15	0-3	7-10	3	9	12	3	27	2	3	1	0	27
1	Madison Wise		0-2	0-0	0-0	1	4	5	1	0	1	1	0	0	21
4	Rae Johnson		0-1	0-0	0-0	0	0	0	0	0	0	1	0	0	2
3	Maggie Espenmiller-M		2-7	0-1	0-0	0	0	0	0	4	1	0	0	1	16
0	Aubrey Joens		0-2	0-1	0-0	0	1	1	1	0	0	0	0	0	5
1	Morgan Kane		0-0	0-0	0-0	0	1	1	0	0	0	0	0	0	4
	Team					5	3	8							
	Totals		27-64	8-27	13-17	11	34	45	13	75	13	14	3	1	200
	1st - FG %: 9-19 47.4% 3FG %: 3-8 37.5% FT %: 2-2 100.0%	2nd: 5-17 1-8 0-0	29.4% 12.5% 0.0%	3rd: 7-15 3-7 5-8	46.7% 42.9% 62.5%	4th	6-13 1-4 6-7		46.2% 25.0% 85.7%	Garr	ne: 27-1 8-2 13-1	27	42.2% 29.6% 76.5%		Deadball Rebounds 3
Ba	ylor 71 • 8-2,3-1 Big 12														
			Total	3-Ptr		Re	bound	ls ,							
#	Player		Total FG-FGA	3-Ptr FG-FGA	FT-FTA	Re Off	bound Def	is Tot	PF	TP	A	TO	Blk	Stl	Min
_	Player Smith, NaLyssa	f	FG-FGA 6-15	FG-FGA 0-1	2-3	Off 4		Tot 12	PF 0	14	2	3	3	Stl 0	34
1		f	FG-FGA	FG-FGA		Off	Def	Tot							
1 5	Smith, NaLyssa		FG-FGA 6-15 5-9 4-13	FG-FGA 0-1 0-0 0-0	2-3 1-2 0-2	Off 4 1	Def 8 4 3	Tot 12 5 4	0 4 1	14 11 8	2 0 10	3 1 0	3 2 0	0 0 3	34 20 29
1 5 2	Smith, NaLyssa Egbo, Queen	c	FG-FGA 6-15 5-9	FG-FGA 0-1 0-0	2-3 1-2	Off 4	Def 8 4	Tot 12 5	0 4	14 11	2 0	3 1	3 2	0 0	34 20
1 5 2 2	Smith, NaLyssa Egbo, Queen Richards, DiDi	c	FG-FGA 6-15 5-9 4-13	FG-FGA 0-1 0-0 0-0	2-3 1-2 0-2	Off 4 1	Def 8 4 3 2 2	Tot 12 5 4 2 2	0 4 1 3 1	14 11 8 12 1	2 0 10	3 1 0	3 2 0	0 0 3 0 0	34 20 29
1 5 2 2	Smith, NaLyssa Egbo, Queen Richards, DiDi Ursin, Moon	c g g	FG-FGA 6-15 5-9 4-13 6-10	FG-FGA 0-1 0-0 0-0 0-0	2-3 1-2 0-2 0-0	Off 4 1 1 0	Def 8 4 3 2	Tot 12 5 4 2	0 4 1 3	14 11 8 12 1 6	2 0 10 3	3 1 0 0	3 2 0 1	0 0 3 0 0 2	34 20 29 30
1 2 2 4 3	Smith, NaLyssa Egbo, Queen Richards, DiDi Ursin, Moon Andrews, Sarah	c g g	FG-FGA 6-15 5-9 4-13 6-10 0-7	FG-FGA 0-1 0-0 0-0 0-0 0-0 0-2	2-3 1-2 0-2 0-0 1-2	Off 4 1 1 0 0	Def 8 4 3 2 2	Tot 12 5 4 2 2	0 4 1 3 1	14 11 8 12 1	2 0 10 3 2	3 1 0 0 0	3 2 0 1 0	0 0 3 0 0	34 20 29 30 22
11 22 24 30 0	Smith, NaLyssa Egbo, Queen Richards, DiDi Ursin, Moon Andrews, Sarah Oliver, Trinity	c g g	FG-FGA 6-15 5-9 4-13 6-10 0-7 3-5	FG-FGA 0-1 0-0 0-0 0-0 0-2 0-0	2-3 1-2 0-2 0-0 1-2 0-0	Off 4 1 1 0 0 2	Def 8 4 3 2 2 2 1	Tot 12 5 4 2 2 3 0 7	0 4 1 3 1 2	14 11 8 12 1 6	2 0 10 3 2 0	3 1 0 0 0 0	3 2 0 1 0 0	0 0 3 0 0 2	34 20 29 30 22 13
1 2 2 4 3 0 1	Smith, NaLyssa Egbo, Queen Richards, DiDi Ursin, Moon Andrews, Sarah Oliver, Trinity Owens, Jaden	c g g	FG-FGA 6-15 5-9 4-13 6-10 0-7 3-5 5-13	FG-FGA 0-1 0-0 0-0 0-0 0-0 0-2 0-0 4-8	2-3 1-2 0-2 0-0 1-2 0-0 1-2	Off 4 1 0 0 2 0	Def 8 4 3 2 2 2 1 0	Tot 12 5 4 2 2 3 0	0 4 1 3 1 2 4	14 11 8 12 1 6 15	2 0 10 3 2 0 3	3 1 0 0 0 0 1	3 2 0 1 0 0 0 0	0 0 3 0 0 2 2	34 20 29 30 22 13 34
1 2 2 4 3 0 1	Smith, NaLyssa Egbo, Queen Richards, DiDi Ursin, Moon Andrews, Sarah Oliver, Trinity Owens, Jaden Oliver, Jordyn	c g g	FG-FGA 6-15 5-9 4-13 6-10 0-7 3-5 5-13 2-3	FG-FGA 0-1 0-0 0-0 0-0 0-2 0-0 4-8 0-0	2-3 1-2 0-2 0-0 1-2 0-0 1-2 0-0	Off 4 1 0 0 2 0 3	Def 8 4 3 2 2 1 0 4	Tot 12 5 4 2 2 3 0 7 3 3 3	0 4 1 3 1 2 4 0	14 11 8 12 1 6 15 4	2 0 10 3 2 0 3 1	3 1 0 0 0 0 1 0	3 2 0 1 0 0 0 0	0 0 3 0 0 2 2 2 0	34 20 29 30 22 13 34 13
# 01 25 02 12 24 03 10 11 20	Smith, NaLyssa Egbo, Queen Richards, DiDi Ursin, Moon Andrews, Sarah Oliver, Trinity Owens, Jaden Oliver, Jordyn Gusters, Hannah	c g g	FG-FGA 6-15 5-9 4-13 6-10 0-7 3-5 5-13 2-3	FG-FGA 0-1 0-0 0-0 0-0 0-2 0-0 4-8 0-0	2-3 1-2 0-2 0-0 1-2 0-0 1-2 0-0	Off 4 1 0 0 2 0 3 2	Def 8 4 3 2 2 1 0 4 1	Tot 12 5 4 2 2 3 0 7 3	0 4 1 3 1 2 4 0	14 11 8 12 1 6 15 4	2 0 10 3 2 0 3 1	3 1 0 0 0 1 0 2	3 2 0 1 0 0 0 0	0 0 3 0 0 2 2 2 0	34 20 29 30 22 13 34 13

Attendance: 2247 2020-21 Women's Basketball. Round: 0. Baylor vs Iowa St.. Played at Ferrell Ce

Score by periods	1st	2nd	3rd	4th	Total	1	In	Off	2nd	Fast	
lowa St.	23	11	22	19	75	Points	Paint	T/O	Chance	Break	Bench
Baylor	12	21	17	21	71	ISU BU	36 40	ь 11	15	11	4 25

Last FG - ISU 4th-00:06, BU 4th-00:36. Largest lead - ISU by 13 2nd-09:03, BU by 3 1st-07:03. ISU led for 31:20. BU led for 05:20. Game was tied for 03:20.

Official Basketball Box Score -- Game Totals -- Final Statistics

Oklahoma vs Baylor 01/23/21 7:00 pm at Waco, TX

Oklahoma 61 • 4-7,1-5 Big 12

UK	ianoma oi • 4-7,1-5 big 12														
			Total	3-Ptr		Re	bound	ls .							
##	Player		FG-FGA	FG-FGA	FT-FTA	Off	Def	Tot	PF	TP	Α	TO	Blk	Stl	Min
03	Mandy Simpson	f	2-3	0-0	1-2	0	5	5	2	5	4	3	0	3	36
01	Nevaeh Tot	g	0-2	0-1	0-0	0	1	1	1	0	1	2	0	0	25
12	Gabby Gregory	g	1-9	0-6	6-6	2	1	3	2	8	0	1	0	0	34
25	Madi Williams	g	11-21	0-2	7-7	1	1	2	1	29	3	6	0	2	38
30	Taylor Robertson	g	6-12	5-11	2-2	0	2	2	3	19	0	1	0	0	40
15	Heavenly Greer		0-1	0-0	0-0	0	0	0	1	0	0	0	0	0	4
24	Skylar Vann		0-0	0-0	0-0	0	0	0	0	0	0	0	0	0	2
32	Tatum Veitenheimer		0-2	0-2	0-0	1	0	1	1	0	1	0	0	0	21
	Team					0	0	0							
	Totals		20-50	5-22	16-17	4	10	14	11	61	9	13	0	5	200
	1st - FG %: 8-15 53.3% 2nd 3FG %: 2-5 40.0% FT %: 0-0 0.0%	2-10 1-5 0-0	20.0% 20.0% 0.0%	3rd: 8-16 1-7 4-5	50.0% 14.3% 80.0%	4th:	2-9 1-5 12-12		22.2% 20.0% 00.0%	Game:	20-1 5-2 16-1	2	40.0% 22.7% 94.1%		Deadball Rebounds 1.1

Baylor 84 • 10-2,5-1 Big 12

			Total	3-Ptr		Re	bound	ls							
##	Player		FG-FGA	FG-FGA	FT-FTA	Off	Def	Tot	PF	TP	Α	TO	Blk	Stl	Min
01	Smith, NaLyssa	f	8-13	0-0	5-6	3	3	6	2	21	4	4	0	1	36
25	Egbo, Queen	с	4-7	0-0	2-2	4	4	8	2	10	2	4	2	0	24
02	Richards, DiDi	g	1-5	0-0	3-3	0	0	0	3	5	12	1	0	1	32
03	Oliver, Trinity	g	7-9	0-0	0-0	1	4	5	5	14	3	0	0	1	31
12	Ursin, Moon	g	7-9	0-1	0-0	1	10	11	0	14	2	2	0	2	31
10	Owens, Jaden		1-4	0-2	0-0	1	0	1	0	2	1	1	0	1	8
11	Oliver, Jordyn		0-2	0-0	0-0	1	1	2	1	0	0	1	0	0	9
20	Gusters, Hannah		5-6	0-0	1-2	2	2	4	2	11	1	1	0	0	16
24	Andrews, Sarah		3-6	1-3	0-0	0	0	0	1	7	0	0	0	0	11
51	Bickle, Caitlin		0-0	0-0	0-0	1	0	1	1	0	0	0	0	0	2
	Team					0	2	2							
	Totals		36-61	1-6	11-13	14	26	40	17	84	25	14	2	6	200
	1st - FG %: 8-15 53.3% 3FG %: 0-0 0.0% FT %: 4-4 100.0%	2nd: 11-15 0-0 3-4	73.3% 0.0% 75.0%	3rd: 12-17 1-3 2-3	33.3%	4th	5-14 0-3 2-2		35.7% 0.0% 00.0%	Gam	ne: 36-1 1-1 11-1	5	59.0% 16.7% 84.6%		Deadball Rebounds 2
Tech Atter 2020	ials: Doug Knight,Julie Krommenh Inical fouls: Oklahoma-None. Bayl Indance: 2274 J-21 Women's Basketball. Round:	or-None.	klahoma. Pla												
	re by periods	1st	2nd 3rd		Total				In	Of		2nd	Fa		
-	ahoma	18	5 21	17	61		Points OU		Paint 16	T/(16		Chance 5	Bre 9		Bench 0
Bay	lor	20	25 27	12	84		BU		46	13		15	4		20
	FG - OU 4th-01:51, BU 4th-03:45. ast lead - OU None, BU by 36 4th-06:5	50									- 4 time ged - 0				

Score tied - 7 times. Lead changed - 11 times.

2:11

Official Basketball Box Score -- Game Totals -- Final Statistics

TCU vs Baylor 01/26/21 7:00 pm at Waco, TX

TCU 49 • 7-7,2-7 Big 12

			Total	3-Ptr		Re	bound	ls							
##	Player		FG-FGA	FG-FGA	FT-FTA	Off	Def	Tot	PF	TP	А	TO	Blk	Stl	Min
23	Michelle Berry	f	4-12	1-7	3-3	0	4	4	3	12	0	1	0	2	33
00	Caroline Germond	g	1-3	0-1	0-0	1	1	2	3	2	3	1	0	1	17
01	Aahliyah Jackson	g	0-4	0-2	0-0	1	5	6	1	0	1	1	0	0	28
13	Tavy Diggs	g	2-4	0-0	0-0	1	1	2	4	4	0	2	0	0	13
20	Lauren Heard	g	4-22	1-6	5-10	2	7	9	3	14	4	7	0	3	37
04	Amari Conn		0-0	0-0	0-0	0	0	0	1	0	0	0	0	0	5
05	Yummy Morris		3-7	0-0	0-0	2	3	5	1	6	0	2	0	0	22
12	Aaliyah Morgan		0-2	0-2	0-0	0	0	0	0	0	1	0	0	0	6
15	Aja Holmes		1-4	1-3	0-0	0	1	1	0	3	0	1	0	1	25
22	Kayla Mokwuah		4-7	0-0	0-0	3	2	5	1	8	0	0	0	1	13
24	Adhel Tac		0-0	0-0	0-0	0	0	0	0	0	0	0	0	0	1
	Team					1	1	2				1			
	Totals		19-65	3-21	8-13	11	25	36	17	49	9	16	0	8	200
	1st - FG %: 4-15 26.7% 3FG %: 1-6 16.7% FT %: 4-6 66.7%	2nd: 4-13 0-5 2-4	30.8% 0.0% 50.0%	3rd: 5-19 1-5 1-2	26.3% 20.0% 50.0%	4th	6-18 1-5 1-1		33.3% 20.0% 00.0%	Game:	19-1 3-2 8-1	1	29.2% 14.3% 61.5%		Deadball Rebounds 4

Baylor 82 • 11-2,6-1 Big 12

			Total	3-Ptr		Re	ebound	is .							
##	Player		FG-FGA	FG-FGA	FT-FTA	Off	Def	Tot	PF	TP	Α	TO	Blk	Stl	Min
01	Smith, NaLyssa	f	6-7	0-0	6-6	4	12	16	1	18	2	4	0	1	32
25	Egbo, Queen	с	4-7	0-0	1-3	2	3	5	2	9	1	3	2	1	20
02	Richards, DiDi	g	1-3	0-0	0-0	0	2	2	0	2	6	2	0	1	16
03	Oliver, Trinity	g	1-4	0-0	0-2	0	5	5	0	2	3	0	0	2	21
12	Ursin, Moon	g	9-19	0-3	3-5	3	6	9	2	21	5	0	0	1	39
10	Owens, Jaden		0-0	0-0	0-0	0	0	0	2	0	2	0	0	0	10
11	Oliver, Jordyn		4-5	0-0	0-0	0	0	0	1	8	2	1	3	2	15
20	Gusters, Hannah		2-4	0-0	0-0	0	1	1	3	4	0	1	2	1	19
24	Andrews, Sarah		6-17	4-11	2-2	0	0	0	0	18	0	1	0	2	19
51	Bickle, Caitlin		0-1	0-0	0-0	2	3	5	1	0	0	0	0	1	9
	Team					1	4	5							
	Totals		33-67	4-14	12-18	12	36	48	12	82	21	12	7	12	200
	1st - FG %: 10-13 76.9% 3FG %: 0-1 0.0% FT %: 3-6 50.0%	2nd: 5-14 0-2 3-4	35.7% 0.0% 75.0%	3rd: 11-21 0-4 2-3	52.4% 0.0% 66.7%	4th	: 7-19 4-7 4-5		36.8% 57.1% 80.0%	Gam	ne: 33- 4-1 12-	14	49.3% 28.6% 66.7%		Deadball Rebounds 3
06	ala: Drian Hall Mai Carahura Da	Venteer													

...

Officials: Brian Hall, Maj Forsburg, Dee Kantner Technical fouls: TCU-None. Baylor-None.

Attendance: 2261 2020-21 Women's Basketball. Round: 0. Baylor vs TCU. Played at Ferrell Center.

Score by periods	1st	2nd	3rd	4th	Total		In	Off	2nd	Fast	
TCU	13	10	12	14	49	Points	Paint	T/O	Chance	Break	Bench
Baylor	23	13	24	22	82	TCU BU	24 46	10 24	11	15	30
Last FG - TCU 4th-00:53, BU 4th-01:12. Largest lead - TCU None, BU by 36 4th-04:32.								re tied - 2 d changed	times. - 0 times.		

Last FG - TCU 4th-00:53, BU 4th-01:12. Largest lead - TCU None, BU by 36 4th-04:32. TCU led for 00:00. BU led for 38:44. Game was tied for 01:16.

Official Basketball Box Score -- Game Totals -- Final Statistics

Kansas vs Baylor 02/04/21 7:00 pm at Waco, TX

Kansas 50 • 6-9.2-7 Big 12

			Total	3-Ptr		Re	bound	s							
##	Player		FG-FGA	FG-FGA	FT-FTA	Off	Def	Tot	PF	TP	А	TO	Blk	Stl	Min
11	Ioanna Chatzileonti	f	3-8	1-3	1-1	0	6	6	2	8	2	5	1	0	26
45	Chisom Ajekwu	с	2-2	0-0	0-0	1	1	2	3	4	0	2	0	1	17
13	Holly Kersgieter	g	7-14	3-5	4-8	0	5	5	2	21	2	4	0	2	28
15	Zakiyah Franklin	g	1-7	0-3	1-2	2	0	2	1	3	4	1	0	2	30
21	Brooklyn Mitchell	g	0-1	0-0	2-2	0	0	0	0	2	0	1	0	0	21
01	Tina Stephens		2-4	1-2	0-0	0	2	2	2	5	1	2	0	1	16
04	Mia Vuksic		1-2	1-2	0-0	0	0	0	0	3	0	0	0	0	4
05	Aniya Thomas		0-4	0-3	1-2	1	1	2	3	1	1	2	0	1	17
12	Katrine Jessen		0-1	0-0	0-0	0	0	0	4	0	1	0	0	1	17
20	Julie Brosseau		1-4	1-2	0-0	0	1	1	3	3	0	1	0	0	7
25	Chandler Prater		0-2	0-0	0-0	0	2	2	3	0	3	0	0	0	17
	Team					0	3	3							
	Totals		17-49	7-20	9-15	4	21	25	23	50	14	18	1	8	200
	1st - FG %: 2-9 22.2% 3FG %: 1-3 33.3% FT %: 3-6 50.0%	2nd: 8-13 3-3 1-2	61.5% 100.0% 50.0%	3rd: 3-12 2-7 2-4	25.0% 28.6% 50.0%	4th:	4-15 1-7 3-3		26.7% 14.3% 100.0%	Game	17-1 7-2 9-1	0	34.7% 35.0% 60.0%		Deadball Rebounds 3

Baylor 83 • 13-2.8-1 Big 12

			Total	3-Ptr		Re	bound	ls							
##	Player		FG-FGA	FG-FGA	FT-FTA	Off	Def	Tot	PF	TP	Α	TO	Blk	Stl	Min
01	NaLyssa Smith	f	8-14	0-0	1-3	3	7	10	0	17	0	0	0	2	34
25	Queen Egbo	с	4-11	0-0	1-2	6	5	11	2	9	1	2	0	3	23
02	DiDi Richards	g	2-4	0-0	3-6	1	2	3	1	7	7	2	1	0	25
03	Trinity Oliver	g	0-3	0-0	0-0	0	1	1	2	0	1	1	0	1	12
12	Moon Ursin	g	5-13	0-2	6-7	6	3	9	1	16	3	1	0	1	36
10	Jaden Owens		0-1	0-0	0-0	1	1	2	1	0	2	0	0	0	4
11	Jordyn Oliver		2-6	0-0	0-0	2	2	4	1	4	2	2	1	0	15
20	Hannah Gusters		2-2	0-0	0-0	0	1	1	1	4	0	0	0	0	8
21	Dijonai Carrington		5-12	3-6	4-5	4	3	7	2	17	4	4	1	0	22
24	Sarah Andrews		0-2	0-2	0-0	0	0	0	1	0	1	1	0	0	6
51	Caitlin Bickle		4-5	1-1	0-0	1	5	6	3	9	3	1	1	1	15
	Team					2	0	2							
	Totals		32-73	4-11	15-23	26	30	56	15	83	24	14	4	8	200
Offic	1st - FG %: 10-18 55.6% 2nd 3FG %: 0-2 0.0% FT %: 1-2 50.0% itals: Metta Christensen,Lisa Jones,Can	1-3 6-9	27.8% 33.3% 66.7%	3rd: 8-17 2-4 7-9	47.1% 50.0% 77.8%	4th	9-20 1-2 1-3		45.0% 50.0% 33.3%	Gam	e: 32-7 4-1 15-2	1	43.8% 36.4% 65.2%		Deadball Rebounds 2,1
Tech Atter 2020	nnical fouls: Kansas-None. Baylor-None ndance: 2240 J-21 Women's Basketball. Round: 0. Ba pre by periods		,		ent Total				In	Of	f	2nd	Fa	st	
Kan		8	20 10		50		Points		Paint	T/0		hance	Bre	ak	Bench
Bay		21	17 25		83		KU BAYLO	an	12 36	16 18		1 21	2		12 34
Large	FG - KU 4th-01:52, BAYLOR 4th-00:32. est lead - KU None, BAYLOR by 35 4th-00:3 ed for 00:00. BAYLOR led for 39:36. Game		× 00.24	· •			2.112		Sci	ore tied ad chan	- 0 time:	s.	0		54

Official Basketball Box Score -- Game Totals -- Final Statistics Baylor vs Iowa St. 01/31/21 3:00 pm at Ames, IA

Baylor 85 • 12-2,7-1 Big 12

Da	101 03 · 12-2,1-1 Dig 12														
			Total	3-Ptr		Re	bound	ls							
##	Player		FG-FGA	FG-FGA	FT-FTA	Off	Def	Tot	PF	TP	Α	TO	Blk	Stl	Min
01	Smith, NaLyssa	f	6-14	0-0	8-8	6	4	10	4	20	2	2	0	0	23
25	Egbo, Queen	c	3-9	0-0	2-2	4	2	6	4	8	1	6	0	1	17
02	Richards, DiDi	g	3-7	0-0	6-6	1	3	4	4	12	5	1	1	2	38
03	Oliver, Trinity	g	1-3	0-0	2-4	4	2	6	1	4	1	0	1	0	16
12	Ursin, Moon	g	5-12	1-1	0-0	4	11	15	2	11	6	3	0	1	40
20	Gusters, Hannah		0-0	0-0	0-0	0	0	0	1	0	0	0	0	0	3
21	Carrington, DiJonai		7-15	2-6	1-2	1	2	3	3	17	4	2	0	3	35
24	Andrews, Sarah		2-4	1-3	0-1	0	0	0	1	5	0	0	0	0	7
51	Bickle, Caitlin		3-6	0-0	2-2	2	3	5	2	8	1	1	0	2	21
	Team					1	1	2							
	Totals		30-70	4-10	21-25	23	28	51	22	85	20	15	2	9	200
	1st - FG %: 7-23 30.4% 3FG %: 1-3 33.3% FT %: 7-8 87.5%	2nd: 10-18 3-5 2-3	55.6% 60.0% 66.7%	3rd: 6-15 0-2 7-8	40.0% 0.0% 87.5%	4th	7-14 0-0 5-6		50.0% 0.0% 83.3%	Gam	e: 30- 4-1 21-	10	42.9% 40.0% 84.0%		Deadball Rebounds 2

Score tied - 7 times. Lead changed - 8 times.

lowa St. 77 • 11-6,7-3 Big 12

104	и эс. / / • П • о, / - з ыу	12													
			Total	3-Ptr		Re	bound	ls .							
##	Player		FG-FGA	FG-FGA	FT-FTA	Off	Def	Tot	PF	TP	Α	TO	Blk	Stl	Min
25	Kristin Scott	c	3-6	3-4	4-4	1	1	2	3	13	1	1	5	0	31
10	Kylie Feuerbach	g	4-10	2-5	5-6	0	3	3	2	15	0	3	0	3	35
11	Emily Ryan	g	0-3	0-1	0-0	1	2	3	5	0	4	0	1	1	15
21	Lexi Donarski	g	2-7	0-0	4-4	0	2	2	2	8	2	3	1	1	39
24	Ashley Joens	g	6-22	3-9	10-10	2	5	7	2	25	1	4	0	0	39
01	Madison Wise		3-3	2-2	0-0	1	3	4	1	8	0	0	0	0	11
04	Rae Johnson		2-3	1-1	0-0	0	0	0	1	5	4	3	0	1	14
20	Aubrey Joens		1-2	1-2	0-0	0	1	1	3	3	1	0	0	0	7
31	Morgan Kane		0-0	0-0	0-0	1	1	2	1	0	2	0	0	1	9
	Team					2	0	2							
	Totals		21-56	12-24	23-24	8	18	26	20	77	15	14	7	7	200
	1st - FG %: 6-10 60.0% 3FG %: 3-5 60.0% FT %: 10-10 100.0%	2nd: 5-19 4-9 2-2	26.3% 44.4% 100.0%	3rd: 7-16 3-4 7-8	43.8% 75.0% 87.5%	4th	: 3-11 2-6 4-4		27.3% 33.3% 00.0%	Gam	e: 21- 12- 23-	24	37.5% 50.0% 95.8%		Deadball Rebounds 0,1

Ę

Officials: Kevin Pethlel,Maj Forsberg,Michael McConnell Technical fouls: Baylor-None. Iowa St.-None. Attendance: 112 2020-21 Women's Basketball. Round: 0. Baylor vs Iowa St.. Played at James H. H

Score by periods	1st	2nd	3rd	4th	Total	1	In	Off	2nd	Fast	
Baylor	22	25	19	19	85	Points	Paint	T/O	Chance	Break	Bench
Iowa St.	25	16	24	12	77	BU ISU	42 16	19	5	0	30 16

Last FG - BU 4th-01:47, ISU 4th-04:10. Largest lead - BU by 10 4th-00:20, ISU by 6 1st-04:15. BU led for 29:06. ISU led for 06:57. Game was tied for 03:57.

Official Basketball Box Score -- Game Totals -- Final Statistics Baylor vs Kansas St.

02/07/21 1:00 pm at Manhattan, KS

Baylor 64 • 14-2,9-1 Big 12

			Total	3-Ptr		Re	bound	s							
##	Player		FG-FGA	FG-FGA	FT-FTA	Off	Def	Tot	PF	TP	Α	TO	Blk	Stl	Min
01	Smith, NaLyssa	f	8-12	0-0	1-1	1	7	8	2	17	1	3	0	1	35
25	Egbo, Queen	с	0-3	0-0	3-4	2	1	3	1	3	0	4	0	3	23
02	Richards, DiDi	g	2-2	0-0	3-4	1	1	2	1	7	10	2	0	3	40
03	Oliver, Trinity	g	0-1	0-0	0-0	0	1	1	0	0	1	0	0	0	9
12	Ursin, Moon	g	6-11	2-5	2-2	2	3	5	1	16	4	4	1	2	38
11	Oliver, Jordyn		0-0	0-0	0-0	0	1	1	0	0	0	0	0	1	2
20	Gusters, Hannah		0-1	0-0	0-0	0	0	0	0	0	0	0	0	0	8
21	Carrington, DiJonai		6-16	4-11	0-0	1	3	4	2	16	2	2	1	1	31
24	Andrews, Sarah		0-0	0-0	0-0	0	0	0	0	0	0	0	0	0	0+
51	Bickle, Caitlin		2-3	1-2	0-0	2	1	3	4	5	0	2	0	0	14
	Team					0	0	0							
	Totals		24-49	7-18	9-11	9	18	27	11	64	18	17	2	11	200
	1st - FG %: 6-11 54.5% 2nd: 8- 3FG %: 1-4 25.0% 5 5 FT %: 3-4 75.0% 0	7	53.3% 71.4% 0.0%	3rd: 6-11 1-4 2-2	54.5% 25.0% 100.0%	4th:	4-12 0-3 4-5		33.3% 0.0% 80.0%	Gam	e: 24-4 7-1 9-1	8	49.0% 38.9% 81.8%		Deadball Rebounds 1

Kansas St. 52 • 5-11.0-9 Big 12

			Total	3-Ptr		Re	bound	s							
##	Player		FG-FGA	FG-FGA	FT-FTA	Off	Def	Tot	PF	TP	А	TO	Blk	Stl	Min
13	Laura Macke	f	2-3	0-1	4-4	2	2	4	3	8	2	2	0	3	32
50	Ayoka Lee	с	9-16	0-0	3-3	3	2	5	0	21	0	2	1	1	34
04	Sydney Goodson	ġ	1-6	1-4	0-0	0	0	0	2	3	4	2	0	1	27
12	Rachel Ranke	g	4-10	3-8	1-2	0	7	7	2	12	4	1	0	3	33
24	Emilee Ebert	ġ	0-3	0-2	0-0	0	1	1	2	0	1	7	1	1	32
02	Cymone Goodrich		3-7	0-0	0-0	2	0	2	1	6	4	5	1	1	28
33	Ashley Ray		1-2	0-0	0-0	0	0	0	0	2	2	0	0	0	6
41	Taylor Lauterbach		0-0	0-0	0-0	0	1	1	1	0	0	0	1	0	8
	Team					2	4	6				2			
	Totals		20-47	4-15	8-9	9	17	26	11	52	17	21	4	10	200
	1st - FG %: 5-12 41.7% 3FG %: 1-5 20.0% FT %: 0-0 0.0%	2nd: 6-10 1-2 2-2	60.0% 50.0% 100.0%	3rd: 4-14 2-6 2-2	28.6% 33.3% 100.0%	4th	5-11 0-2 4-5		45.5% 0.0% 80.0%	Gam	ie: 20- 4-1 8-	5	42.6% 26.7% 88.9%		Deadball Rebounds 1
Tech Atten	als: Marty Cook, Tiara Cruse, Kevi nical fouls: Baylor-None. Kansas dance: 323 -21 Women's Basketball. Round:	StNone.	ansas St Pla	yed at Bramla	age										

 1st
 2nd
 3rd
 4th
 Total

 16
 21
 15
 12
 64

 11
 15
 12
 14
 52
 Score by periods Baylor Kansas St.

Last FG - BU 4th-01:24, KSTATE 4th-01:01. Largest lead - BU by 17 3rd-03:06, KSTATE by 4 1st-05:13. BU led for 32:49. KSTATE led for 05:02. Game was tied for 02:09.

Off T/O 12 13 Paint 24 26

Score tied - 2 times. Lead changed - 2 times.

Chance 6 8 Break 8 Bench 21

Points

BU KSTATE

Official Basketball Box Score -- Game Totals -- Final Statistics Baylor vs Texas Tech 02/10/21 6:00 pm at Lubbock, TX

Baylor 82 • 15-2.10-1 Big 12

01 Smith, NaLyssa r 12-22 0-0 4-6 5 8 13 2 28 1 3 25 Egbo, Queen c 3-4 0-0 2-2 4 9 13 1 8 2 1 3 2 28 1 3 2 28 1 3 2 28 1 3 2 28 6 2 1 3 2 8 6 2 0 10 1 3 2 8 6 2 0 0 0 1 3 2 8 6 2 0 0 1 1 2 6 0 2 1 3 0 1 0 0 0 0 3 0 1 0 0 0 0 0 0 0 0 0 0 0 0 0 0 0 0 0 0																
on Smith, NaLyssa t 12-22 0.0 4-6 5 8 13 2 28 1 3 25 Egbo, Queen c 3-4 0-0 2-2 4 9 13 1 8 2 1 3 26 Egbo, Queen c 3-4 0-0 2-2 4 9 13 1 8 2 1 3 2 8 6 2 0 0 0 2 1 3 2 8 6 2 0 0 1 3 2 8 6 2 0 0 1 1 2 6 0 2 1 3 0 1 0 0 0 0 1 1 2 6 0 2 1 1 0 0 0 0 0 0 0 0 1 1 2 2 1 1 1				Total	3-Ptr		Re	ebound	ds .							
25 Egbo, Queen c 3-4 0-0 2-2 4 9 13 1 8 2 1 27 Richards, DIDi 9 4-8 0-0 0-0 2 1 3 2 8 6 2 1 3 2 8 6 2 1 3 2 8 6 2 1 3 2 8 6 2 1 3 2 8 6 2 1 3 2 6 0 2 1 3 2 3 0 1 1 0 0 0 3 2 3 0 1 1 0 0 0 3 2 3 0 1 1 0 0 0 0 0 0 1 1 0 2 3 0 1 1 2 0 1 1 2 0 0 0 0	##	Player		FG-FGA	FG-FGA	FT-FTA	Off	Def	Tot	PF	TP	Α	TO	Blk	Stl	Min
02 Richards, DiDi g 4-8 0-0 0-0 2 1 3 2 8 6 2 03 Oliver, Trinity g 3-5 0-0 0-0 0 1 1 2 8 6 2 12 Ursin, Moon g 3-8 1-4 0-0 0 1 1 2 6 0 2 10 Owens, Jaden 1-1 0-0 0-2 0 0 3 2 3 0 10 Oliver, Jordyn 1-1 0-0 0-2 0 0 3 4 2 5 0 2 3 0 20 Gusters, Hannah 2-4 0-0 1-2 1 3 4 2 1 1 1 2 1 1 2 1 1 1 2 1 1 1 2 1 1 1 2 1 1 1	01	Smith, NaLyssa	f	12-22	0-0	4-6	5	8	13	2	28	1	3	0	2	33
os Oliver, Trinity g 3-5 0-0 0-0 0 1 1 2 6 0 2 12 Ursin, Moon g 3-5 0-0 0-0 0 1 1 2 6 0 2 2 12 Ursin, Moon g 3-8 1-4 0-0 2 4 6 1 7 3 1 10 Owens, Jaden 1-1 0-0 0-2 0 0 3 2 3 0 10 Oliver, Jordyn 1-1 0-0 0-0 0 1 1 2 2 3 0 20 Gusters, Hannah 2-4 0-0 1 1 2 1	25	Egbo, Queen	с	3-4	0-0	2-2	4	9	13	1	8	2	1	1	0	24
12 Ursin, Moon 9 3-8 1-4 0-0 2 4 6 1 7 3 1 10 Owens, Jaden 1-1 0-0 0-2 0 0 3 2 3 0 10 Oliver, Jodyn 1-1 0-0 0-2 0 0 3 2 3 0 20 Gusters, Hannah 2-4 0-0 1-2 1 3 4 2 5 0 2 21 Carrington, DiJonai 5-9 2-4 0-0 3 1 4 2 5 0 2 21 Carrington, DiJonai 5-9 2-4 0-0 0 0 0 2 4 0 1 24 Andrews, Sarah 2-7 0-3 0-0 0 0 2 4 1 1 24 Andrews, Sarah 2-7 0-3 0-0 0 1 1 3 0 1 0 10 Total 36-70 3-11 7-12	02	Richards, DiDi	g	4-8	0-0	0-0	2	1	3	2	8	6	2	1	1	22
10 Owens, Jaden 1-1 0-0 0-2 0 0 3 2 3 0 11 Oliver, Jordyn 1-1 0-0 0-2 0 0 3 2 3 0 20 Gusters, Hannah 2-4 0-0 1-2 1 3 4 2 5 0 2 2 20 Gusters, Hannah 2-4 0-0 1-2 1 3 4 2 5 0 2 2 1 1 2 5 0 2 2 1 1 2 1 1 2 2 1 1 2 1 1 2 2 1 1 2 1 1 2 1 1 1 2 1 1 1 2 1 1 1 2 1 1 1 1 1 1 1 1 1 1 1 1 1 <td>03</td> <td>Oliver, Trinity</td> <td>g</td> <td>3-5</td> <td>0-0</td> <td>0-0</td> <td>0</td> <td>1</td> <td>1</td> <td>2</td> <td>6</td> <td>0</td> <td>2</td> <td>0</td> <td>2</td> <td>23</td>	03	Oliver, Trinity	g	3-5	0-0	0-0	0	1	1	2	6	0	2	0	2	23
11 Oliver, Jordyn 1-1 0-0 0-0 0 1 1 0 2 3 0 20 Gustlers, Hannah 2-4 0-0 1-2 1 3 4 2 5 0 2 21 Carrington, DiJonai 5-9 2-4 0-0 1 1 3 4 2 12 1 24 Andrews, Sarah 2-7 0-3 0-0 0 0 2 4 0 1 24 Andrews, Sarah 2-7 0-3 0-0 0 0 2 4 0 1	12	Ursin, Moon	g	3-8	1-4	0-0	2	4	6	1	7	3	1	0	0	25
20 Gusters, Hannah 2-4 0-0 1-2 1 3 4 2 5 0 2 21 Carrington, DiJonai 5-9 2-4 0-0 3 1 4 2 1 1 1 1 1 1 1 1 1 1 1 1 1 1 1 1 1 1 1 0 1 0 1 0 1 0 1 0 1 0 1 0 1 0 1 0 1 0 1 0 1 0 1 0 1 0 1 0 1 0 0 0 0 1 1 3 0 1 0 1 0 1 0 1 0 1 0 1 0 1 1 1 0 1 0 1 0 1 1 1 0 1 1	10	Owens, Jaden		1-1	0-0	0-2	0	0	0	3			0	0	2	11
21 Carrington, DiJonai 5-9 2-4 0-0 3 1 4 2 1 1 24 Andrews, Sarah 2-7 0-3 0-0 0 0 2 4 0 1 1 1 1 1 0 1 1 0 1 1 0 1 1 0 1 1 0 1 1 1 1 1 1 1<	11	Oliver, Jordyn		1-1	0-0	0-0	0	1	1			3	0	0	0	8
24 Andrews, Sarah 2-7 0-3 0-0 0 0 2 4 0 1 51 Bickle, Catilin 0-1 0-0 0-0 0 1 1 3 0 1 0 Team 1 1 0 1 1 3 0 1 0 </td <td>20</td> <td>Gusters, Hannah</td> <td></td> <td>2-4</td> <td>0-0</td> <td>1-2</td> <td> 1</td> <td>3</td> <td>4</td> <td>2</td> <td>5</td> <td>0</td> <td>2</td> <td>0</td> <td>1</td> <td>15</td>	20	Gusters, Hannah		2-4	0-0	1-2	1	3	4	2	5	0	2	0	1	15
S1 Bickle, Caitlin 0-1 0-0 0-0 0-1 1 1 3 0 1 0 Team 36-70 3-11 7-12 18 30 48 20 82 20 13 14t-F0 %: 8-17 47.1% 2md: 9-20 45.5% 3md: 11-18 61.1% 44t: 6-15 53.3% Game: 36-70 51 13t-F0 %: 8-17 47.1% 2md: 9-20 45.5% 3md: 11-18 61.1% 44t: 6-15 52 0.0% 3t-11 27 7-12 58 FTW: 00.0% 2.3 86.7% 3rd: 11-18 61.1% 62 0.0% 3t-11 27 7-12 58 Texas Tech 50 • 9-11,4-10 Big 12 Total 3-Ptr Rebunds 7 7.4% 67 7 2 4 6 3 12 1 2 12 1 2 1 2 <t< td=""><td>21</td><td>Carrington, DiJonai</td><td></td><td>5-9</td><td>2-4</td><td>0-0</td><td>3</td><td>1</td><td>4</td><td>2</td><td>12</td><td>1</td><td>1</td><td>0</td><td>3</td><td>17</td></t<>	21	Carrington, DiJonai		5-9	2-4	0-0	3	1	4	2	12	1	1	0	3	17
Team O O O I	24	Andrews, Sarah		2-7	0-3	0-0	0	0	0	2	4	0	1	0	0	14
Totals 36-70 3-11 7-12 18 30 48 20 82 20 13 1st-E0 %, 5-17 47.1%, 26 332,% 36,70 3-11 7-12 18 30 48 20 82 20 13 1st-E0 %, 5-17 47.1%, 26 333,% 33,% 64 61.1%, 62 0.0% 57 7.14% 62 0.0% 5-7 7.14% 62 0.0% 5-12 26 Total 87.7% 57 7.14% 62 0.0% 5-12 26 Total 3-Ptr Rebounds ## Player FG-FGA FG-FGA FT-FTA Off Def Tot B 12 Vivian Gray 1 3-19 0-3 6-7 2 4 6 3 12 1 2	51	Bickle, Caitlin		0-1	0-0	0-0	0	1	1	3	0	1	0	0	0	8
1st-F0% 8-17 47.1% 2nd: 9.20 45.0% 3rd: 11-16 61.1% 4th: 6-15 53.3% Game: 36-70 51 3FG %: 2.6 33.3% 1.3 33.3% 0.0 0.0% 6.2 0.0% 3-11 27 FT%: 0.0 0.0% 2.3 66.7% 5-7 71.4% 6-2 0.0% 7-12 58 Total 3-Ptr Rebounds ## Player FO-FGA FG-FGA FT-FTA Off Def Tot A TO B 12 Vivian Gray f 3-19 0-3 6-7 2 4 6 3 12 1 2		Team					1	1								
370 %: 2.4 33.3% 0.0 0.0% 0.2 0.0% 7.11 27 FT %: 0.0 0.0% 2.3 66.7% 5.7 71.4% 0.2 0.0% 7.12 58 Texas Tech 50 • 9-11,4-10 Big 12 Total 3-Ptr Rebounds # Player FO-FGA FT-FTA Off Def Tot A TO B 12 Vivian Gray t 3.19 0.3 6-7 2 4 6 3 12 1 2		Totals		36-70	3-11	7-12	18	30	48	20	82	20	13	2	11	200
Texas Tech 50 • 9-11,4-10 Big 12 Total 3-Ptr Rebounds ## Player FG-FGA FG-FGA FT-FTA Off Def To P TP A TO B 12 Vivian Gray f 3-19 0-3 6-7 2 4 6 3 12 1 2		3FG %: 2-6 33.3%	1-3	33.3%	0-0	0.0%	4th	0-2		0.0%	Gan	3-1	1	51.4% 27.3% 58.3%		Deadball Rebounds
Total 3-Ptr Rebounds ## Player FG-FGA FT-FTA Off Def TO B 12 Vivian Gray f 3-19 0-3 6-7 2 4 6 3 12 1 2	-		2-5	00.7%	5-1	7 1.4 76		0-2		0.0%		7-1	2	30.3%		3
## Player FG-FGA FG-FGA FT-FTA Off Def TO PF TP A TO B 12 Vivian Gray f 3-19 0-3 6-7 2 4 6 3 12 1 2	ie)	tas Tech 50 • 9-11,4-10 Big 12					_									
12 Vivian Gray f 3-19 0-3 6-7 2 4 6 3 12 1 2				1	1	ı.										
	##						-				_		-	Blk	Stl	Min
34 Lexi Gordon f 0-5 0-3 6-6 0 2 2 2 6 0 1	12		f										2	0	2	34
	34	Lexi Gordon	f	0-5	0-3	6-6	0	2	2	2	6	0	1	0	1	32

34	Lexi Gordon	f	0-5	0-3	6-6	0	2	2	2	6	0	1	0	1	32
23	Khadija Faye	с	2-3	0-1	2-2	1	3	4	4	6	0	0	1	0	20
03	Maka Jackson	g	1-5	0-2	1-2	3	3	6	0	3	2	3	0	1	30
10	Naje Murray	g	1-5	0-2	1-3	1	0	1	3	3	1	4	1	2	30
20	Bryn Gerlich		2-3	0-1	2-2	0	2	2	0	6	1	3	0	0	23
25	Daija Powell		2-2	0-0	2-2	0	1	1	1	6	0	2	1	0	8
33	Khyla Wade-Warren		1-3	0-1	0-0	1	2	3	2	2	0	1	2	0	12
35	Alexis Tucker		2-5	0-0	2-2	0	1	1	0	6	0	0	0	0	11
	Team					1	0	1							
	Totals		14-50	0-13	22-26	9	18	27	15	50	5	16	5	6	200
	1st - FG %: 1-12 8.3% 3FG %: 0-2 0.0% FT %: 1-2 50.0%	2nd: 4-11 0-3 6-7	36.4% 0.0% 85.7%	3rd: 3-16 0-5 4-4	18.8% 0.0% 100.0%	4th:	6-11 0-3 11-13		54.5% 0.0% 84.6%	Game	14-8 0-1 22-2	3	28.0% 0.0% 84.6%		Deadball Rebounds 1
Tech Atten	als: Greg Small,Missy Brooks,Er nical fouls: Baylor-None. Texas dance: 2086 -21 Women's Basketball. Round	Fech-None.	exas Tech. Pl	ayed at Unite	d S										

Score by periods	1st	2nd	3rd	4th	Total		In	Off	2nd	Fast	
Baylor	18	21	27	16	82	Points	Paint	T/O	Chance	Break	Bench
Texas Tech	3	14	10	23	50	BU TTU	56 24	17 14	21	23 9	25 20

Eargest lead - BU by 43 3rd-01:22, 110 by 2 1st-07:40. BU led for 35:30. TTU led for 00:47. Game was tied for 03:15.

Official Basketball Box Score -- Game Totals -- Final Statistics

Baylor vs Oklahoma 02/21/21 1:00 pm at Norman, OK

Baylor 77 • 17-2,12-1 Big 12

			Total	3-Ptr		Re	bound	s							
##	Player		FG-FGA	FG-FGA	FT-FTA	Off	Def	Tot	PF	TP	А	TO	Blk	Stl	Min
01	Smith, NaLyssa	f	7-9	0-0	2-2	2	3	5	3	16	1	2	0	1	24
25	Egbo, Queen	с	1-3	0-0	2-2	3	3	6	4	4	1	1	3	0	20
02	Richards, DiDi	g	5-6	0-0	1-2	1	5	6	5	11	5	6	0	0	35
03	Oliver, Trinity	g	3-5	0-0	2-3	3	2	5	2	8	2	3	0	2	28
12	Ursin, Moon	g	7-15	2-6	1-2	1	3	4	1	17	4	3	0	2	40
11	Oliver, Jordyn		0-1	0-0	0-0	0	0	0	0	0	0	0	0	0	1
20	Gusters, Hannah		0-0	0-0	0-0	0	0	0	1	0	0	0	0	0	4
21	Carrington, DiJonai		7-13	1-6	4-5	0	1	1	2	19	1	2	1	0	30
24	Andrews, Sarah		1-1	0-0	0-0	0	2	2	0	2	0	1	0	1	4
51	Bickle, Caitlin		0-1	0-0	0-0	1	2	3	0	0	0	2	0	0	14
	Team					1	5	6				3			
	Totals		31-54	3-12	12-16	12	26	38	18	77	14	23	4	6	200
	1st - FG %: 8-13 61.5% 3FG %: 2-4 50.0% FT %: 4-6 66.7%	2nd: 9-16 1-3 1-1	56.3% 33.3% 100.0%	3rd: 8-15 0-2 3-4	53.3% 0.0% 75.0%	4th:	6-10 0-3 4-5		60.0% 0.0% 80.0%	Gam	e: 31-5 3-1 12-1	2	57.4% 25.0% 75.0%		Deadball Rebounds 1

Oklahoma 66 • 8-10,5-8 Big 12

			Total	3-Ptr		Re	bound	ls							
##	Player		FG-FGA	FG-FGA	FT-FTA	Off	Def	Tot	PF	TP	Α	TO	Blk	Stl	Min
03	Mandy Simpson	f	0-0	0-0	0-0	0	0	0	1	0	1	0	0	0	3
01	Nevaeh Tot	g	2-5	2-3	0-0	0	4	4	2	6	4	2	0	2	31
12	Gabby Gregory	g	5-17	2-9	7-10	1	2	3	3	19	1	6	0	0	38
25	Madi Williams	g	10-20	0-1	1-3	0	2	2	2	21	2	4	1	2	40
30	Taylor Robertson	9	4-9	3-7	0-0	0	0	0	4	11	1	3	0	1	40
24	Skylar Vann		4-4	1-1	0-0	3	0	3	5	9	2	1	0	1	27
32	Tatum Veitenheimer		0-1	0-1	0-0	1	3	4	1	0	2	1	0	2	21
	Team					1	2	3				1			
	Totals		25-56	8-22	8-13	6	13	19	18	66	13	18	1	8	200
	1st - FG %: 8-16 50.0% 3FG %: 2-7 28.6% FT %: 0-0 0.0%	2nd: 10-15 4-5 0-0	66.7% 80.0% 0.0%	3rd: 4-13 1-5 2-6	30.8% 20.0% 33.3%	4th	: 3-12 1-5 6-7		25.0% 20.0% 85.7%	Gan	ne: 25- 8-2 8-1	2	44.6% 36.4% 61.5%		Deadball Rebounds 4,1

Officials: Missy Brooks, Julie Krommenhoek, Chaney Muench Technical fouls: Baylor-None. Oklahoma-None.

Attendance: 857

2020-21 Women's Basketball. Round: 0. Baylor vs Oklahoma. Played at Lloyd Nobl

Official Basketball Box Score -- Game Totals -- Final Statistics Texas vs Baylor 02/14/21 4:00 pm at Waco, TX

Texas 35 • 14-6,8-5 Big 12

Tex	as 55 • 14-0,0-5 big 12														
			Total	3-Ptr			bound	ls .							
##	Player		FG-FGA	FG-FGA	FT-FTA	Off	Def	Tot	PF	TP	Α	TO	Blk	Stl	Min
35	Charli Collier	c	1-3	0-1	0-0	1	4	5	5	2	0	3	1	1	29
00	Celeste Taylor	g	5-19	0-2	1-4	3	5	8	4	11	2	4	1	2	38
11	Joanne Allen-Taylor	g	2-13	0-2	0-3	0	0	0	2	4	2	3	0	2	35
15	Kyra Lambert	g	1-8	0-4	0-0	0	0	0	1	2	2	1	0	1	30
31	Audrey Warren	g	2-6	0-1	0-0	0	1	1	5	4	0	1	0	0	13
01	Lauren Ebo		3-8	0-0	3-3	5	3	8	4	9	0	3	1	0	36
03	Karisma Ortiz		0-1	0-1	0-0	0	0	0	0	0	1	0	0	0	7
10	Shay Holle		0-0	0-0	0-0	0	0	0	0	0	0	0	0	0	2
25	Ashley Chevalier		1-3	1-1	0-0	0	0	0	0	3	0	1	0	0	10
	Team					6	3	9							
	Totals		15-61	1-12	4-10	15	16	31	21	35	7	16	3	6	200
	1st - FG %: 4-13 30.8% 2nd	4-17	23.5%	3rd: 2-1	4 14.3%	4th	: 5-17		29.4%	Garr	ie: 15-	61	24.6%		Deadball
	3FG %: 0-2 0.0% FT %: 0-2 0.0%	0-5 1-2	0.0%	0-0 2-5			1-5 1-1		20.0%		1- 4-		8.3% 40.0%	I	Rebounds
		1-2	30.076	20	40.076		1-1		100.076		4-	10	40.076		3
Bay	rlor 60 • 16-2,11-1 Big 12														
			Total	3-Ptr		Re	bound	ls .							
##	Player		FG-FGA			Off	Def	Tot	PF	TP	Α	TO	Blk	Stl	Min
01	Smith, NaLyssa	f	7-16	0-0	0-2	6	2	8	2	14	0	0	1	1	38
25	Egbo, Queen	с	5-8	0-0	1-1	2	10	12	3	11	1	5	1	1	34
02	Richards, DiDi	g	0-4	0-0	2-4	0	3	3	1	2	10	3	1	2	37
03	Oliver, Trinity	g	0-1	0-0	3-4	1	1	2	1	3	0	3	0	0	12
12	Ursin, Moon	g	3-6	0-0	5-8	4	8	12	4	11	2	2	0	2	38
10	Owens, Jaden		0-0	0-0	0-0	0	0	0	0	0	1	0	0	0	2
11	Oliver, Jordyn		1-2	0-0	0-0	0	0	0	0	2	0	0	0	0	4
20	Gusters, Hannah		1-1	0-0	0-0	1	1	2	1	2	0	0	0	0	2
21	Carrington, DiJonai		4-11	2-5	3-4	2	5	7	5	13	1	5	2	0	23
24	Andrews, Sarah		0-1	0-0	0-0	0	1	1	0	0	0	1	0	0	4
51	Bickle, Caitlin		0-0	0-0	2-2	0	0	0	1	2	0	1	0	0	6
	Team					1	3	4							
	Totals		21-50	2-5	16-25	17	34	51	18	60	15	20	5	6	200
	1st - FG %: 5-15 33.3% 2nd		70.0%	3rd: 3-1		4th			50.0%	Garr			42.0%		Deadball
	3FG %: 0-1 0.0% FT %: 2-6 33.3%	2-2 5-8	100.0% 62.5%	0-2			0-0 7-9		0.0% 77.8%		2- 16-		40.0% 64.0%	I	Rebounds
Officials: Julie Krommenhoek, Michael McConnell, Roy Gulbeyan Technical fouls: Texas-None. Baylor-None.															
	dance: 2350														
2020	-21 Women's Basketball. Round: 0. Ba	ylor vs T	exas. Playe	d at Ferrell Ce	ente										
Scol	re by periods	1st	2nd 3	rd 4th	Total				In	0	tt –	2nd	Fa	.st	

Score by periods	1st	2nd	3rd	4th	Total		In	Off
Texas	8	9	6	12	35	Points	Paint	T/O
Baylor	12	21	8	19	60	UT BU	24 32	14 13
						-		

Last FG - UT 4th-01:13, BU 4th-00:47. Largest lead - UT None, BU by 27 4th-03:53. UT led for 00:00. BU led for 39:52. Game was tied for 00:08.

Score tied - 0 times. Lead changed - 0 times.

211

Bench 12 19

B.	_
2	Page