BAYLOR

BASKETBALL GAME NOTES



Follow Baylor Basketball on Twitter, Instagram and Facebook: @BaylorMBB

BA Ran Hea

01

Hea

SID

GAME 22

1/1 BAYLOR (20-1, 9-0 Big 12) vs. NR/NR OKLAHOMA STATE (11-11, 1-8 Big 12)



Feb. 8, 2020 • 5:00 p.m. CT • Watch: ESPN2 and ESPN App • Listen: ESPN Central Texas & TuneIn App Waco, Texas • Ferrell Center (10,284) • Social Media: @BaylorMBB | #SicEm | #1TGF

MEDIA INFORMATION

TV: ESPN2 and ESPN App

Talent: Lowell Galindo (pxp), Lance Blanks (analyst) BU Radio: Baylor-IMG College / ESPN Central Texas

Talent: John Morris (pxp), Pat Nunley (analyst)
Satellite Radio: Sirius 84, XM 84, Internet 84
Social Media: @BaylorMBB | #SicEm | #1TGF
All-Time Series Oklahoma State leads 55-30

 Waco
 Baylor leads 19-17

 Stillwater
 Oklahoma State leads 26-10

 Neutral
 Oklahoma State leads 12-1

 Drew Era
 Baylor leads 18-16

 First Meeting
 1917-18 – OSU 24-20 (Waco)

 Last Season
 1/14/19 – BU 73-69 (Stillwater)

 3/6/19 – OSU 67-64 (Waco)

 This Season
 1/18/20 – BU 75-68 (Stillwater)

2019-20 SCHEDULE & RESULTS

2010 20 CONEDULE & NECOLIO							
DATE	BU	OPP	OPPONENT	TV	TIME		
N5	16/18	_	CENTRAL ARKANSAS	Big 12 Now/ESPN+	W, 105-61		
N8	16/18	rv/rv	vs. Washington ¹	ESPN	L, 64-67		
N15	24/18	_	TEXAS STATE	Big 12 Now/ESPN+	W, 72-63		
N21	24/23	_	vs. Ohio ²	ESPN2	W, 76-53		
N22	24/23	_	at Coastal Carolina ²	ESPNU	W, 77-65		
N24	24/23	17/15	vs. Villanova ²	ESPN	W, 87-78		
D3	18/16		MD. EASTERN SHORE	Big 12 Now/ESPN+	-		
D7		12/11	ARIZONA		ESPNU		
W, 63-	-58						
D10	11/11	18/19	BUTLER ³	ESPN2	W, 53-52		
D18	10/11	_	vs. UT-Martin ⁴	ESPNU	W, 91-63		
D30	6/4	-	JACKSON STATE	Big 12 Now/ESPN+	W, 83-57		
J4	6/4	_	• TEXAS	ESPN2	W, 59-44		
J7	4/4	22/21	 at Texas Tech 	ESPN2	W, 57-52		
J11	4/4	3/3	 at Kansas 	CBS	W, 67-55		
J15	2/2	_	 IOWA STATE 	Big 12 Now/ESPN+	W, 68-55		
J18	2/2	_	• at Oklahoma State	ESPN2	W, 75-68		
J20	1/2	_	 OKLAHOMA 	ESPN	W, 61-57		
J25	1/2	rv/rv	at Florida⁵	ESPN	W, 72-61		
J29	1/1	_	• at Iowa State	ESPNU	W, 67-53		
F1	1/1	_	• TCU	ESPN2	W, 68-52		
F3	1/1	_	 at Kansas State 	ESPN2	W, 73-67		
F8	1/1	_	 OKLAHOMA STATE 	ESPN2	5 p.m.		
F10	_	_	at Texas	ESPN	8 p.m.		
F15	_	_	 WEST VIRGINIA 	Big 12 Now/ESPN+	3 p.m.		
F18	_	_	 at Oklahoma 	ESPN/2/U	8 p.m.		
F22	_	_	 KANSAS 	ESPN/2	11 a.m.		
F25	_	_	 KANSAS STATE 	Big 12 Now/ESPN+	7 p.m.		
F29	_	_	• at TCU	ESPN/2/U	1 p.m.		
M2	_	_	• TEXAS TECH	ESPN	8 p.m.		
M7	_	_	 at West Virginia 	Big 12 Now/ESPN+			
M11-1	4		Big 12 Championship ⁶	ESPN/2/U	TBD		

SCHEDULE KEY

1 – Armed Forces Classic (Anchorage); 2 – Myrtle Beach Invitational (Conway, S.C.); 3 – Big East/Big 12 Battle (Waco, Texas); 4 – The Battleground 2k19 (Houston); 5 – Big 12/SEC Challenge (Gainesville, Fla.); 6 – Big 12 Championship (Kansas City) Rankings: AP/Coaches; All times Central

BAYLOR ATHLETICS COMMUNICATIONS DAVID KAYE Assistant AD

254-709-5147 • David Kaye@baylor.edu

STORY LINES

- No. 1 Baylor carries a school-record 19-game winning streak into Saturday's game vs. Oklahoma State.
- Baylor's 19-game streak is 3rd-longest in Big 12 history (Kansas 22 in 1997, Kansas 20 in 2008).
- BU's 9-game Big 12 streak is tied for the 11th-longest conference-only winning streak in league history.
- Baylor's 9-0 start to Big 12 play is the 6th-best in league history and best since UT started 11-0 in 2011 (16-0 KU in 2002, 13-0 KU in 2010, 11-0 UT in 2011, 11-0 OU in 2009, 10-0 KU in 2005).
- Saturday is the 86th series meeting. OSU leads 55-30, but BU is 18-16 vs. OSU in the Drew era.
- Baylor is 8-1 vs. Oklahoma State since 2016 (lone loss 2019 in Waco) and 13-5 vs. OSU since 2012.
- BU is looking to sweep the season series for the 6th time in 9 years. BU never swept OSU prior to 2012.
- The Bears won 75-68 when the teams met in Stillwater on Jan. 18. BU trailed by 9 at the half, the only time Baylor has faced a halftime deficit in its last 15 games.
- BU has trailed for only 11% of game time over its last 15 games (68:29 of 600:00), but nearly half of that time (30:13) came in the comeback from 12 down to win at Oklahoma State on Jan. 18.
- BU is seeking its first 10-game conference winning streak since starting 10-0 in the 1948 SWC.
- Baylor has won 20+ games for the 11th time in the last 13 years. The Bears reached the 20-win mark only 3 times in 101 seasons prior to 2008. BU is averaging 24 wins per season since 2008.
- BU is No. 1 in the AP Top 25. BU moved up in the poll 9 straight weeks until reaching No. 1 on Jan. 20.
- BU has been No. 1 in the AP Poll 4 times 1 in 2017 (Jan. 9); 3 in 2020 (Jan. 20, Jan. 27, Feb. 3).
- BU is 6-1 all-time as the No. 1-ranked team, including 5-0 this season in 3 weeks as No. 1 this season.
- Baylor's streak of 14 consecutive AP polls ranked is the 5th-longest in program history (all since 2010).
- Baylor needs a win for the best 22-game start in program history (passing 20-2 in 2012 & 2017).
- Baylor's 19-game winning streak is the nation's 2nd-longest behind San Diego State (23). BU also
- BU is 10-0 at Ferrell Center this season and has held every opponent to 63 or fewer points (54.5 ppg).
- BU is 7-0 in road games, the 2nd-longest road winning streak in program history 12 in 1945-46.
- Baylor (5-0) and Iowa (5-3) are the nation's only teams with 5 wins vs. AP Top 25 ranked team.

has the nation's 3rd-longest road winning streak at 7 games (Gonzaga-16, SDSU-9, SFA-7).

- Baylor ranks 5th nationally in scoring defense (58.4) and 10th nationally in scoring margin (+13.8).
- Baylor's 2-point FG% defense ranks 9th nationally (.425) and effective FG% defense ranks 15th (.439).
- BU is coming off a 73-67 win at K-State, improving to 7-0 on the road. BU never trailed in the game.
- Baylor's defense has forced 15+ turnovers in 13 of 21 games after doing so in 7 of 34 games last year.
- Baylor has held 5 high-major opponents to their season-low scoring totals Arizona (58), Butler (52), Texas (44), Texas Tech (52) and Kansas (55). BU has held 20 of 21 opponents below 70 points.
- BU has held 6 Big 12 opponents to 55 or fewer points, the program record for most in a single season.
- BU is No. 2 in the NET rankings with 4 top-15 NET wins: vs. No. 4 (road), No. 9, No. 11, No. 15.
- BU is the only team with 2 players on the Naismith Defensive POY Midseason Team (Vital & Mitchell).
- BU and KU are 9-0 in Big 12 road games this season, while the rest of the league is a combined 6-30.

TEAR	M INFORMATION			BAYLOR 2	019	-20	STA	NTS	
AYLOR (20-1)	. 9-0 Bia 12)	#	P	NAME	YR	PPG	RPG	APG	MPG
nking	1st — AP, 1st — Coaches	12	G	Jared Butler	So.	15.3	2.6	2.9	29.1
ad Coach	Scott Drew (Butler, 1993)	31	G	MaCio Teague	RJr.		4.8	2.1	32.5
Career Record	356-221 (18th season)	33	F	Freddie Gillespie	RSr.	10.0	9.0	2.3*	27.6
BU Record	336-210 (17th season)	45	G	Davion Mitchell	RSo.	9.9	2.7	3.2	30.9
vs. OSU	18-16	2	G	Devonte Bandoo	Sr.	8.0	4.3	1.6	24.8
10.000	10 10	11	F	Mark Vital	RJr.	5.8	6.2	2.0	26.1
KLAHOMA	STATE (11-11, 1-8 Big 12)	25	F	Tristan Clark	Jr.	4.6	2.3	0.4	14.4
nking	NR — AP, NR — Coaches	24	F	Matthew Mayer	So.	3.8	1.7	0.9	10.6
ad Coach	Mike Boynton (South Carolina, 2003)	0	F	Flo Thamba	So.	2.6	2.5	0.6*	9.0
Career Record	44-46 (3rd season)	15	G	Obim Okeke	Sr.	0.0	1.0	1.0	3.6
OSU Record	44-46 (3rd season)	13	F	Jackson Moffatt	RFr.	0.0	0.3	0.0	2.5
vs. Baylor	1-4	5	F	Jordan Turner	Fr.	-	-	-	-
D Stepher	n Howard — stephen.howard@okstate.edu	* -	bloc	ks per game					

PRONUNCIATIONS

John JAKUS JAYK-us Matthew MAYER MYE-er DAVION Mitchell DAY-vee-ahn

OBIM OKEKE OH-bihm oh-KAY-kay

Jonathan TCHAMWA TCHATCHOUA

CHAWM-wuh CHAT-chew-wuh

MACIO Teague may-SEE-oh Mark VITAL VYE-tuhl

2019-20 SEASON HONORS

JARED BUTLER

Wooden Award Last Season Top 20 Bob Cousy Point Guard of the Year Award Finalist (1 of 10) Lute Olson Award Midseason Watch List (1 of 30)

Oscar Robertson Trophy Watch List

USBWA Oscar Robertson National Player of the Week (Jan. 14) Big 12 Player of the Week (Jan. 13)

Big 12 Player of the Week (Nov. 25)
Myrtle Beach Invitational MVP

TRISTAN CLARK

Preseason All-Big 12 Team Naismith Trophy Preseason Watch List Karl Malone Award Watch List

FREDDIE GILLESPIE

Big 12 Player of the Week (Dec. 9)

DAVION MITCHELL

Naismith Defensive Player of the Year Midseason Team (1 of 15)

MACIO TEAGUE

Big 12 Newcomer of the Week (Jan. 13) Myrtle Beach Invitational All-Tournament Team

MARK VITAL

Naismith Defensive Player of the Year Midseason Team (1 of 15)

BAYLOR IN THE RANKINGS WEEK W/L **COACHES** AΡ 0-0 16th (523) 18th (228) Preseason 24th (179) 18th (228) Nov. 11 1-1 2-1 Nov. 18 24th (179) 23rd (111) Nov. 25 5-1 19th (450) 18th (223) Dec. 2 5-1 18th (466) 16th (269) Dec. 9 7-1 11th (872) 11th (438) Dec. 16 8-1 10th (1062) 11th (513) Dec. 23 9-1 7th (1207) 6th (594) Dec. 30 9-1 6th (1267) 4th (639) 4th (1386) 4th (670) Jan. 6 11-1 13-1 2nd (1567; 31) 2nd (764; 10) Jan. 13 15-1 2nd (780; 13) Jan. 20 1st (1591; 33) Jan. 27 17-1 1st (1578; 44) 1st (782; 15) Feb. 3 19-1 1st (1608; 49) 1st (787; 19)

QUICK HITS

- Baylor has won 20+ games in 11 of the last 13 seasons after recording only three 20-win seasons in the previous 100 years of Baylor Basketball (1946, 1948, 1988).
- Baylor is 46-4 when leading at halftime over the last 3 seasons since 2017-18 (16-1 this season).
- Baylor has won 89% of its games when leading at the half since 2011-12 (164-20).
- BU is 108-21 since 2015-16 when leading at any point in the 2nd half of a game (20-1 this season).
- Baylor is 211-94 over the last 9 seasons, averaging 24 wins per season since 2012.
- Baylor's 211 wins since 2011-12 are second-most in the Big 12 behind only Kansas (255).
- Baylor is 302-141 since 2007-08, the first year Drew's staff had a full allotment of scholarships.
- BU returned 8 letterwinners from last season, including 5 players who made at least 7 starts Mark Vital (34), Jared Butler (21), Tristan Clark (14), Freddie Gillespie (11) and Devonte Bandoo (7).
- Baylor returned 9 players with at least 26 games of Division I experience, including a pair of transfers who are
 now starters after sitting out last season Davion Mitchell and MaCio Teague.
- Eight of Baylor's 14 players either have used or are currently using a redshirt year. Five after transferring to BU Flagler, Gillespie, Mitchell, Tchamwa Tchatchoua and Teague, and three as freshmen — Moffatt, Turner and Vital.
- Eight of Baylor's nine starting point guards under Drew have earned All-Big recognition (14 of last 15 seasons).
- Baylor has defeated 8 top-10 teams in the last 4 seasons, including a 6-3 mark vs. top-10 teams in Waco.
- The Bears are one of 11 programs nationally (1 of 6 in Power-5) to win 18+ games in every year since 2008.
- Baylor is 1 of 14 teams nationally to appear in every postseason since 2012 (6 NCAAs, 2 NITs).
- Baylor has the nation's 10th-longest active streak with at least one 3-point FG made in 924 straight games the
 last time Baylor failed to make a 3-pointer was more than 29 years ago, on Feb. 21, 1990 vs. Texas Tech (0-8).
- BU is 6-1 all-time in Big 12/SEC Challenges, the best record of any team in either league. Combined with a 3-1
 mark in the Big 12/Pac-10 Series and 1-0 in the Big 12/Big East Battle, Baylor is 10-2 in conference challenges.
- Baylor has won 6 tournament titles under Drew (2007 Paradise Jam, 2011 Las Vegas Classic, 2013 NIT, 2016 Battle 4 Atlantis, 2017 Hall of Fame Classic and 2019 Myrtle Beach Invitational).

ONE OF THE GREATEST REBUILDS IN NCAA HISTORY

- Scott Drew became Baylor head coach in 2003, starting of one of the greatest rebuilds in NCAA history.
- Drew is now in his 17th season at Baylor and is the school's all-time wins leader (336).
- Drew is coaching his 547th game at Baylor (336-210). His .615 winning percentage is best in BU history among coaches with 40+ games, and he's the program's all-time wins leader.
- Baylor has a .682 winning percentage (302-141) since Drew's first year with no scholarship restrictions in 2007-08 and a .692 winning percentage (211-94) over the last 9 seasons since 2011-12.
- Drew (49) is the youngest of 12 coaches nationally to take his current program to four Sweet 16s since 2010.
- Baylor is playing its 233rd game as a ranked team in Drew's 17 seasons. BU was ranked in 2 of 2,197 games over the program's first 97 seasons prior to Drew. Since 2008-09, BU has been ranked in 230 of 412 games.
- In Drew's first 16 seasons at Baylor, 42 players have gone on to professional careers.

UP NEXT

- The Bears go back on the road for an ESPN Big Monday game at 8 p.m. at Texas.
- BU then returns home for its third of four consecutive Saturday home games, hosting West Virginia on Feb. 15.

2019-20 BAYLOR BASKETBALL ROSTER NO. NAME CL.-EXP. HOMETOWN/PREVIOUS SCHOOL POS HT WT Flo Thamba 6-10 240 Kinshasa, Democratic Republic of Congo/Mountain Mission School N F So.-1L Mississauga, Ontario/Faith Baptist HS (Hutchinson [Kan.] CC) 2 Devonte Bandoo G 6-3 185 Sr.-1L Jordan Turner Houston, Texas/Sunrise Christian G/F 6-7 195 Fr.-HS 10 Adam Flagler 180 So.%-TR Duluth, Ga./Duluth HS (Presbyterian) G 6-3 Mark Vital G/F 6-5 230 RJr.^-2L Lake Charles, La./Advanced Prep International 11 12 Jared Butler G 6-3 190 So.-1L Reserve, La./Riverside Academy G/F RFr.-SQ 13 Jackson Moffatt 6-6 210 Magnolia, Texas/Magnolia HS 15 Obim Okeke G 6-0 225 Sr.-1L Las Vegas, Nev./Bishop Gorman HS 23 Jonathan Tchamwa Tchatchoua F 6-8 245 So.%-TR Douala, Cameroon/NBA Global Academy - Australia (UNLV) Austin, Texas/Westlake HS 24 Matthew Mayer G/F 6-9 210 So.-1L 25 Tristan Clark F 6-10 245 Jr.-2L San Antonio, Texas/Wagner HS Cincinnati, Ohio/Walnut Hills HS (UNC Asheville) 31 MaCio Teague G 6-3 195 RJr.#-SQ 33 Freddie Gillesnie F 6-9 245 RSr.*-11 St. Paul Minn / Fast Ridge HS (Carleton) 45 Davion Mitchell G 195 RSo.#-SQ Hinesville, Ga./Liberty County HS (Auburn) 6-2

COACHING & SUPPORT STAFF

Head Coach: Scott Drew (Butler, 1993), 17th season at Baylor (18th season as Division I head coach)

Associate Head Coach: Jerome Tang (Charter Oak State, 2007), 17th season at Baylor

Assistant Coach: Alvin Brooks III (Idaho State, 2002), 4th season at Baylor

Assistant Coach: John Jakus (Trinity International, 1999), 3rd season at Baylor

Special Assistant & Director of Player Development: Jared Nuness (Valparaiso, 2001), 10th season at Baylor

Special Assistant to the Head Coach: Bill Peterson (Eckerd, 1979), 3rd season at Baylor Director of Basketball Operations: Aditya Malhotra (Baylor, 2006), 7th season at Baylor

Director of Video Operations: Ty Beard (Baylor, 2009), 3rd season at Baylor

^{^ -} sat out 2016-17 as redshirt * - sat out 2017-18 as redshirt # - sat out 2018-19 as redshirt % - will sit out 2019-20 as transfer

GAME 22 - OKLAHOMA STATE

NO. 1 FOR SECOND TIME IN PROGRAM HISTORY

- BU moved to No. 1 in the AP Top 25 for the second time in program history on Jan. 20.
- BU has been No. 1 in 3 straight polls and 4 times in program history 2017 (Jan. 9); 2020 (Jan. 20, Jan. 27, Feb. 3).
- BU took the top spot in the Coaches Poll on Jan. 27, marking the 2nd time ranked No. 1 in both polls (Jan. 9, 2017).
- The Bears have been ranked in 14 straight weeks and moved up in the poll 9 straight weeks until reaching No. 1.
- After starting the 2016-17 season 15-0, Baylor climbed to No. 1 for the first time in program history on Jan. 9, 2017.
- Baylor's streak of 14 consecutive weeks ranked in the AP Top 25 is the 5th-longest streak in program history 25 polls in 2017-18, 22 in 2012-13, 17 in 2010-11, 15 in 2015-16 and 14 in 2019-20.
- Baylor was ranked No. 16 in the preseason AP Top 25 poll, which tied the 2nd-highest preseason ranking in BU history.

SERIES HISTORY

- Saturday's game is the 86th all-time meeting between Baylor and OSU. BU trails 30-55 in the series
- Baylor is 18-9 against OSU since March 2007 after going 12-46 vs. the Cowboys from 1917 through 2006.
- The Bears need a win to sweep the season series for the 6th time in 9 seasons since 2012. BU swept the series vs. OSU in 2012, 2014, 2016, 2017 and 2018 after not doing so in any of the Big 12's first 13 years.
- OSU has swept the series 8 times, but only once since 2006 (1999, 2000, 2001, 2002, 2004, 2005, 2006, 2015).
- BU has won 5 straight in Stillwater and is 7-2 at OSU since 2012. BU was 3-24 in Stillwater prior to 2012.

LAST TIME VS. OKLAHOMA STATE

- Baylor overcame a slow start to win 75-68 in Stillwater on Jan. 18. OSU took a 36-27 lead at the break and led 47-35 with 14 minutes left, but BU went on an 18-4 run to take its first lead of the game.
- The Bears got a season-high 16 points from **Devonte Bandoo**, including 14 in the 2nd half (4-4 3FGs, 2-2 FTs).
- BU trailed for 30:13 of game time, the only time all season the Bears trailed more than they led (7:36).

THIRD-LONGEST WINNING STREAK IN BIG 12 HISTORY

- Baylor's 19-game winning streak is the 3rd-longest by any team in the Big 12 Conference's 24-year history. The only longer streaks are Kansas' 22-game streak in 1997, Kansas' 20-game streak in 2008.
- Baylor's 9-0 start to Big 12 play is tied for the 6th-best start by any team in the league's 24-year history.
- BU's 9-0 is the best start since Texas' 11-0 in 2011 (Kansas 16-0 in 2002, Kansas 13-0 in 2010, Texas 11-0 in 2011, Oklahoma 11-0 in 2009, Kansas 10-0 in 2005, **Baylor 9-0 in 2020**).
- Baylor's 9-game Big 12 winning streak is tied for the 11th-longest conference-only streak in league history. With a win vs. OSU, Baylor would tie the 6th-longest conference-only streak, trailing only Kansas (16 in 2002), Kansas (13 in 2010), Oklahoma State (11 in 2004), Oklahoma (11 in 2009) and Texas (11 in 2011).

SCHOOL-RECORD 19-GAME WINNING STREAK

- Baylor's 19-game winning streak is the longest winning streak in program history (previously 17 in 2011-12).
- The current 19-game streak includes 5 wins vs. ranked opponents, 7 road games and 3 neutral-site games.
- BU has won 9 straight Big 12 games for first time and is off to a 9-0 start in conference play for the first time since starting 10-0 in the 1948 Southwest Conference.

NATION'S BEST FIVE WINS VS. AP TOP 25 TEAMS

- Baylor is the nation's only team with five wins vs. AP Top 25 teams. BU is 5-0 with home wins vs. No. 12 Arizona and No. 18 Butler, a neutral win vs. No. 17 Villanova and road wins at No. 22 Texas Tech and No. 3 Kansas.
- The Bears handed No. 18 Butler its first loss this season 53-52 in Waco on Dec. 10.
- BU held its opponent below 60 points in 4 of those wins Arizona (58), Butler (52), Texas Tech (52), Kansas (55).
- Baylor led for 78% of game time in the 5 wins (156:36 of 200:00). BU's largest deficit in any of those games was 6 points Butler (never trailed). Arizona (2 points), Villanova (6 points), Texas Tech (3 points). Kansas (5 points).

ELITE DEFENSIVE PERFORMANCES

- BU has held 5 high-major opponents to season-low scoring totals. BU held Arizona (58), Butler (52), Texas (44), Tech Tech (52) and Kansas (55) to season-low scores. BU held ISU (53) and TCU (52) to their 2nd-fewest points.
- The 55 points Baylor limited Kansas to were KU's fewest at Allen Fieldhouse since 2000.
- The 52 points BU limited Texas Tech to were Tech's fewest in a home game during the 4-year Chris Beard era.
- The 44 points Baylor held Texas to were its fewest in any game during the 5-year Shaka Smart era.
- Iowa State's 55 points in Waco were the fewest by ISU away from home since 2013.
- Baylor limited Iowa State to 53 points in Ames, the Cyclones' fewest in a Big 12 home game since Feb. 21, 2009.

A WIN WOULD ...

- Extend Baylor's school-record winning streak to 20 straight games, including a school-record 10 straight Big 12 games.
- Tie the 2nd-longest winning streak by any team in the Big 12's 24-year history (KU 22 in 1997, KU 20 in 2008).
- Be a 10th straight Big 12 win, tying the 6th-longest winning streak in conference play in Big 12 history.
- Be the best 22-game start in program history (topping 20-2 in 2012 & 2017).
- Mark the 6th time overall and first time since 2011 that a Big 12 team has started league play 10-0.
- Be Drew's 337th win at Baylor and improve Baylor's record to 303-141 since 2007-08.
- Make Baylor 7-1 all-time when playing as the nation's top-ranked team (1-1 in 2017, 6-0 in 2020).
- Improve Baylor's record to 24-7 all-time when playing as an AP Top 5 team.



SCOTT DREW HEAD COACH 17TH SEASON AT BAYLOR

THE DREW FILE

PERSONAL

Birthdate: Oct. 23, 1970 Birthplace: Kansas City, Mo.

Family: Wife, Kelly; daughter Mackenzie, sons Peyton and Brody

EDUCATION

College: Butler, 1993; Valparaiso, 1994 (Master's)

COACHING EXPERIENCE

1993-01 Valparaiso (assistant coach)
2001-02 Valparaiso (associate head coach)
2002-03 Valparaiso (head coach)
2003-pres. Baylor (head coach)

THE DREW WORKSHEET

YEAR	SCHOOL	OVERALL	CONF.
2002-03	Valparaiso	20-11	12-2
2003-04	Baylor	8-21	3-13
2004-05	Baylor	9-19	1-15
2005-06‡	Baylor	4-13	4-12
2006-07	Baylor	15-16	4-12
2007-08	Baylor ¹	21-11	9-7
2008-09	Baylor ²	24-15	5-11
2009-10	Baylor ¹	28-8	11-5
2010-11	Baylor	18-13	7-9
2011-12	Baylor ¹	30-8	12-6
2012-13*	Baylor ²	23-14	9-9
2013-14	Baylor ¹	26-12	9-9
2014-15	Baylor ¹	24-10	11-7
2015-16	Baylor ¹	22-12	10-8
2016-17	Baylor ¹	27-8	12-6
2017-18	Baylor ²	19-15	8-10
2018-19	Baylor ¹	20-14	10-8
2019-20	Baylor	20-1	9-0
TOTAL	18th season	356-221	144-149
BAYLOR	17th season	336-210	132-147

‡ Baylor played no non-conference schedule due to NCAA sanctions.

DREW VS. 2019-20 OPPONENTS

DUEM A2' 5013.50 OLLOMEMIS	
OPPONENT	CAREER
Arizona	2-0
Butler	1-0
Central Arkansas	2-0
Coastal Carolina	1-0
Florida	1-1
Iowa State	16-13
Jackson State	9-0
Kansas	5-24
Kansas State	12-16
Maryland-Eastern Shore	2-0
Ohio	
Oklahoma	
Oklahoma State	
Texas	
TCU	
Texas State	
Texas Tech	
UT-Martin	
Villanova	
Washington	
West Virginia	
CAREER W-L TOTAL	
GARLLII W'L TOTAL	330-221

^{*} Two of Baylor's wins were credited to interim head coach Jerome Tang.
¹ NCAA Tournament Appearances | ² NIT Appearances

MISCELLANEOUS STATISTICS Current Home StreakWon 10 Last WinFeb. 3 at Kansas State (73-67) Last Home WinFeb. 1 vs. TCU (68-52) Last Away Win.....Feb. 3 at Kansas State (73-67) Last Loss Nov. 8 vs. Washington (64-67) Last Home Loss March 6 vs. Oklahoma State (64-67) Last Away Loss Nov. 8 vs. Washington (64-67)

2019-20 RECORD BY STARTING LINEUP

Mitchell (g), Butler (g), Teague (g), Vital (f), Gillespie (f)15-0
$Mitchell \ (g), \ Butler \ (g), \ Teague \ (g), \ Clark \ (f), \ Gillespie \ (f)5-1$

10.7	,		
RECORD WHEN			
		9-20	DREW
Leading or tied at halftime	ALL 17-1	B12 8-0	ERA 271-47
Trailing at halftime	3-0	1-0	67-163
Shoot 50 percent or higher	5-0	1-0	154-12
Shoot lower than 50 percent	15-1	8-0	184-198
Shoot higher pct than opponent	14-0	7-0	291-29
Shoot lower percentage than opp	6-1	2-0	47-181
Opp. shoot lower than 50 percent	18-1 2-0	9-0	319-113
Opp. shoot 50 percent or higher Score fewer than 60 points	3-0	0-0 2-0	19-97 15-50
Score 60-plus points	3-u 17-1	7-0	323-160
Score 70-plus points	11-0	2-0	279-68
Score 80-plus points	4-0	0-0	139-12
Score 90-plus points	2-0	0-0	59-3
Score 100-plus points	1-0	0-0	21-0
Opp. score fewer than 50 points	2-0	1-0	35-1
Opp. score fewer than 60 points	11-0	7-0	126-9
Opp. score fewer than 70 points	19-1	9-0	241-54
Opp. score fewer than 80 points Opp. score 80-plus points	20-1 0-0	9-0 0-0	319-141 19-69
Opp. score 90-plus points	0-0	0-0	3-19
More rebounds than opponent	14-0	6-0	258-79
Equal/fewer rebounds than opp.	6-1	3-0	80-131
40 + rebounds	8-0	4-0	133-32
Fewer than 40 rebounds	12-1	5-0	205-178
Fewer turnovers than opp.	14-1	6-0	171-67
Equal/more turnovers than opp.	6-0	3-0	167-143
Games decided by 5 or fewer pts	4-1	2-0	71-61
OT games	0-0	0-0	19-5
Games as AP ranked team	20-1	9-0	168-64
Games vs. AP ranked opponents	5-0	2-0	46-99
Games following a loss	2-0 18-1	0-0 9-0	108-96 229-114
Games following a win			
More points in paint than opp. Equal/fewer pts in paint than opp.	17-0 3-1	8-0 1-0	241-85 97-125
More points off TO than opp.	16-1	7-0	206-71
Equal/fewer pts off TO than opp.	4-0	2-0	132-139
More bench points than opp.	13-1	6-0	198-106
Equal/fewer bench points than opp.	7-0	3-0	140-104
More 2nd-chance points than opp.	14-0	8-0	197-109
Equal/fewer 2nd-ch. pts than opp.	6-1	1-0	141-101
Playing in November	5-1	0-0	77-15
Playing in December	5-0	0-0	78-19
Playing in January	8-0	7-0	76-63
Playing in February Playing in March	2-0 0-0	2-0 0-0	62-68 43-44
Playing in April	0-0	0-0	2-1
i wynig in April	0-0	0-0	٤٠١

SUCCESS ACROSS BAYLOR ATHLETICS DEPARTMENT

- Baylor is the nation's only school with top-25 ranked teams in football, men's and women's basketball and volleyball.
- Those four sports have a combined 81-7 record this season FB 11-3, MBB 20-1, WBB 20-1, VB 30-2 (thru 2/7/20).
- The BU Volleyball team finished ranked No. 3, advanced to the its first Final Four and won its first Big 12 title.
- Baylor Football finished No. 12 nationally at 11-3. The Bears played in the Big 12 Championship and Sugar Bowl.
- Baylor Men's Basketball is ranked No. 1 nationally at 20-1 with its lone loss by 3 points to Washington.
- Baylor Women's Basketball is ranked No. 1 nationally at 20-1 with its lone loss against No. 5 South Carolina.

INDIVIDUAL PLAYER RANKINGS

- Jared Butler has led BU in scoring in 12 of 21 games this season. He ranks top-15 in the Big 12 in scoring (7th, 15.3), 3FGs (6th, 2.4/gm), 3FG% (8th, .376), FG% (9th, .423), steals (10th, 1.5) and assists (14th, 2.9).
- Freddie Gillespie ranks top-60 nationally in offensive rebounding (10th; 4.0), blocks per game (28th; 2.3), doubledoubles (50th; 8) and rebounds per game (56th; 9.0). He leads the Big 12 in offensive rebounding and double-digit rebound games (11), ranks tied 3rd in double-doubles (8), 3rd in rebounds per game (9.1) and 3rd in blocks per game (2.3).
- MaCio Teague is 10th in the Big 12 in scoring (14.1), 3rd in FT% (.829), 9th in 3FGs (2.1/gm), 9th in 3FG% (.344), 9th in minutes (32.5) and 19th in rebounding (4.8). He's 3rd in the league with 34.9 minutes per game in Big 12 play.
- Mark Vital ranks 5th in the Big 12 in steals (1.8). 6th in offensive rebounding (2.9) and 12th in rebounding (6.2).
- Davion Mitchell ranks 8th in steals (1.6), 8th in assist-to-turnover ratio (1.62) and 10th in assists (3.2).

GILLESPIE GROWING INTO STARTING ROLE

- Freddie Gillespie has started 30 of the last 33 games since entering the starting lineup on Feb. 9, 2019 vs. K-State.
- Gillespie did not play in 8 of 9 games immediately preceding Tristan Clark's injury last year, but he joined the rotation for the first game without Clark on Jan. 12, and he became a starter 8 games later (started 9 of final 12 games).
- Gillespie was named Big 12 Player of the Week on Dec. 9 after recording then-career-highs of 17 points, 13 rebounds, 5 blocks and 36 minutes played in the Bears' win over No. 12 Arizona two days prior.
- Gillespie is 3rd in the Big 12 with 8 double-doubles and leads the Big 12 with 11 double-digit rebounding games.
- Gillespie ranks 14th nationally in KenPom's offensive efficiency (127.8), He's 10th nationally in offensive rebounding (4.0), 28th nationally in blocks (2.3), 50th nationally in double-doubles (8) and 56th nationally in rebounding (9.0).

BUTLER TAKING OVER

- Jared Butler has led Baylor in scoring in 12 of 21 games this season after doing so in 6 of 34 games last year.
- Butler had 30 points in the season-opener vs. UCA, the 2nd-most of his career (31 at Kansas on March 9, 2019), and he has 4 more 20-point games - 22 vs. Villanova, 20 vs. UMES, 22 at Kansas and 20 at Kansas State.
- Butler ranks top-13 in the Big 12 in scoring (7th, 15.3), 3-pointers (6th, 2.4/gm), 3-point percentage (8th, .376), field goal percentage (9th, .423), steals (10th, 1.5) and assists (14th, 2.9).
- Butler has scored at least 12 points in 15 of 21 games this season (12 + points in 13 of 34 games last season).
- Butler was named Myrtle Beach Invitational MVP and has twice been Big 12 Player of the Week (Nov. 25, Jan. 13).

TEAGUE CONTINUING STREAKS

- MaCio Teague has played in 88 consecutive games and made 84 consecutive starts during 3 collegiate seasons (2016-17 & 2017-18 at UNC Asheville, 2019-20 at Baylor). He has started all but one game (Nov. 20, 2016).
- Teague has led Baylor in scoring in 4 of the last 5 games and has posted 15+ points in all 5 games.
- Teague has made at least one 3-pointer in 44 of his last 46 games, with the lone exceptions going 0-for-2 at Texas Tech and O-for-2 vs. Iowa State. He's made multiple 3-pointers in 36 of his last 46 games.
- Teague ranks 10th in the Big 12 in scoring (14.1), 3rd in free throw percentage (.829), 9th in 3-pointers (2.1/gm), 9th in 3-point percentage (.344), 9th in minutes (32.5) and 19th in rebounding (4.8).
- Baylor is 17-0 this season when Teague scores 10+ points. He had 8 points in BU's lone loss to Washington.

MITCHELL SETTLING INTO STARTING POINT GUARD ROLE

- Davion Mitchell has started all 21 games this season after coming off the bench in all 34 games during his freshman season at Auburn (2017-18). He needed only 14 games to pass his freshman season scoring total (126).
- Mitchell has scored in double-figures in 9 of the last 12 games after doing so in 4 of his first 43 collegiate games.
- Mitchell has made a 3-pointer in 15 of the last 17 games and is shooting 37% on 3FGs in that stretch (23-of-62). Prior to the 15-game stretch, he shot .264 (19-of-72) from downtown over his first 38 collegiate games.
- Mitchell ranks 8th in the Big 12 in steals (1.6), 8th in assist-to-turnover ratio (1.62) and 10th in assists (3.2).
- Mitchell joined Mark Vital on the 15-player Naismith Defensive Player of the Year Midseason Team.
- When Mitchell has played 20+ minutes, his collegiate teams are 32-1 (12-0 at Auburn, 20-1 at Baylor).

VITAL TO BEARS' SUCCESS

- Mark Vital is 1 of 15 players on the Naismith Defensive Player of the Year Midseason Team.
- He ranks 5th in the Big 12 in steals (1.8), 6th in offensive rebounding (2.9) and 12th in rebounding (6.2).
- Vital has attempted only 2 field goals over the last 2 games, but he has a combined +17 plus-minus in 47 minutes.
- Vital did not attempt a field goal in Saturday's win over TCU, but he had a +13 plus-minus in 22 minutes.
- Vital filled the stat sheet in the Jan. 29 win at lowa State, posting 8 points, 9 rebounds and 7 assists in 31 minutes.

SECOND-MOST WINS AMONG BIG 12 TEAMS SINCE 2011-12

- Baylor's 211-94 record since 2011-12 trails only Kansas (255-63) among Big 12 teams (thru 2/7/20).
- Iowa State (192-106) is 3rd, West Virginia (187-114) is 4th, Kansas State (180-114) is 5th, Oklahoma (175-113) is 6th, Texas (165-131) is 7th, Oklahoma St. (155-132) and Texas Tech (155-132) are tied for 8th and TCU (149-143) is 10th.
- Baylor has averaged 24 wins per season over the last seven seasons since 2011-12.

BREAKTHROUGH IN BIG 12

- BU is 108-77 in Big 12 play in 11 seasons since 2010 after going 59-149 in the league's first 13 seasons.
- BU is 122-94 in Big 12 play in 13 seasons since 2008 after going 45-131 in the league's first 11 seasons.
- Baylor is 39-38 in Big 12 road games since 2012, second-best in the league behind only Kansas (49-27).
- BU has won 8+ Big 12 games in 9 straight seasons after winning 8+ just 3 times in the league's first 15 years.
- BU has recorded double-digit Big 12 wins in 4 of the last 5 and 6 of the last 10 seasons entering 2020.

EARLY LEAD ENOUGH AT K-STATE

- Baylor ran out to a 22-6 lead in the first 8 minutes and led wire-to-wire in a 73-67 win at K-State on Feb. 3.
- The Bears battled foul trouble in the first half with three starters picking up 2 fouls apiece, but **Jared Butler**, **MaCio Teague** and **Davion Mitchell** combined for 48 points on 16-of-28 (57%) from the floor.
- Butler had his 5th 20-point game of the season as the Bears snapped a 6-game losing streak to Kansas State.

RECORD-BREAKING WIN VS. TCU

- Baylor broke a school-record by running its winning streak to 18 straight with at 68-52 win over TCU on Feb. 1.
- The game was tied 17-17 with 8 minutes left in the first half, then BU went on a 14-0 run and led by at least 6 points the rest of the game. BU led 60-52 with 3:42 left, then closed the game on an 8-0 run to win 68-52.
- Freddie Gillespie had his 8th double-double with 12 points, 11 rebounds and a career-high 6 blocks.

INSIDE GAME PUSHES BEARS TO SEASON SWEEP OF IOWA STATE

- Baylor overcame its worst 3-point shooting game of the season (4-of-20) with strong interior play, knocking off lowa State 67-53 in Ames on Jan. 29. The Bears out-scored lowa State 44-22 in points in the paint.
- Freddie Gillespie had 12 points, 9 rebounds and 3 blocks, while Mark Vital put up 8 points, 9 rebounds and 7 assists. MaCio Teague scored a team-high 15 points, while Devonte Bandoo added 12 off the bench.
- The win in Ames was Baylor's 4th in 6 trips to Hilton Coliseum since 2015. BU was 0-12 in Ames prior to 2015.

FOUR GUARDS LEAD BEARS TO BIG 12/SEC CHALLENGE WIN AT FLORIDA

- Baylor avenged its lone loss in 7 all-time Big 12/SEC Challenge games with a 72-61 win at Florida on Jan. 25.
- The Bears returned to Florida two years after suffering their only loss in the Big 12/SEC Challenge in 2018.
- Baylor trailed 17-9 early, but closed the first half on a 31-12 run and led by at least 9 points the rest of the game.
- **Devonte Bandoo** posted 16 points off the bench, as BU's four guards all scored in double-figures, totaling 54 points.
- Baylor improved to 6-1 in the challenge, the best of any team in either league. The win kept the trophy at the Big 12 office, as BU's victory in the final game of the day secured a 5-5 split, keeping the trophy with last year's winner.

BEARS DEFEAT OKLAHOMA IN FIRST-EVER HOME GAME AS NO. 1-RANKED TEAM

- Baylor took an 11-point halftime lead and led for the final 31 minutes in a 61-57 win over Oklahoma on Jan. 20.
- The Bears led 59-51 with 1:30 remaining, but OU hit consecutive 3-pointers to cut it to 59-57 with 42 seconds remaining. After a Baylor turnover, OU missed a potential go-ahead 3-pointer with 6 seconds left.
- Baylor shot only 35% from the field (22-63), but the Bears improved to 4-0 in games shooting 35% or worse. BU has wins against Arizona (.304), Butler (.350), Texas (.313) and Oklahoma (.349) when shooting .350 or lower.
- Freddie Gillespie notched his 7th double-double of the season with 12 points and a career-high 15 rebounds.

BEARS FIGHT BACK FROM 12-POINT DEFICIT TO WIN IN STILLWATER

- Baylor overcame a slow start to win 75-68 in Stillwater on Jan. 18. OSU took a 36-27 lead at the break and led 47-35 with 14 minutes left, but BU went on an 18-4 run to take its first lead of the game.
- The Bears got a season-high 16 points from **Devonte Bandoo**, including 14 in the 2nd half (4-4 3FGs, 2-2 FTs).
- BU trailed for 30:13 of game time, the first time all season the Bears trailed more than they led (7:36).

SECOND-HALF SURGE LEADS BEARS TO WIN VS. IOWA STATE

- Baylor overcame a slow start to secure a 68-55 win over lowa State in Waco on Jan. 15. The win extended Baylor's streak to 13 straight wins, and it improved Baylor to 4-0 in Big 12 play for the 4th time in program history.
- BU held all 10 lowa State players to single-digit scoring, while Jared Butler's 19 points led a group of four Bears
 who reached double-figures. Freddie Gillespie had his 6th double-double of the year with 14 points and 11 boards.
- Iowa State's 55 points were its second-fewest this season and its fewest away from home since 2013.

BEARS DITCH MONKEY WITH CONVINCING WIN AT NO. 3 KANSAS

- Baylor broke through for its first win at Kansas (in its 18th attempt) and its first road win against a top-5 team (in its 23rd attempt) by knocking off No. 3 Kansas, 67-55, at Allen Fieldhouse on Jan. 11.
- The 55 points scored by Kansas matched its fewest in a home game since 2000.

@BAYLORMBB

- BU trailed 20-15 with 8 minutes left in the first half, then closed the half on a 22-4 run to take a 37-24 lead to the break. Kansas would cut the deficit to 5 points with 13 minutes left, but couldn't get any closer.
- Jared Butler scored 10 straight BU points in the final 8 minutes, and BU led by double-digits the rest of the way.

	GAME	22 – UKLAHUMA STAT
DOUBLE-FIG	URE G.	AMES
POINTS	19-20	CAREER
MaCio Teague	17	71 (54 at UNC Asheville)
Jared Butler	17	35
Freddie Gillespie	12	30 (14 at Carleton)
Davion Mitchell	11	13 <i>(2 at Auburn)</i>
Devonte Bandoo	7	19
Mark Vital	4	22
Matthew Mayer	2	7
Tristan Clark	1	22
Flo Thamba	1	1
REBOUNDS	19-20	CAREER
Freddie Gillespie	11	22 (9 at Carleton)
Mark Vital	2	11
MaCio Teague	1	4 (3 at UNC Asheville)
Tristan Clark	-	3
DOUBLE-DOUBLES	19-20	CAREER
Freddie Gillespie	8	13 (4 at Carleton)
MaCio Teague	1	4 (3 at UNC Asheville)
Mark Vital	_	2
Tristan Clark	-	3
20+ POINTS	19-20	CAREER
Jared Butler	5	7
MaCio Teague	2	22 (20 at UNC Asheville)
Tristan Clark	_	2
Devonte Bandoo	_	2
Freddie Gillespie	-	1 (1 at Carleton)
30+ POINTS	19-20	CAREER
Jared Butler	1	2
MaCio Teague	_	2 (2 at UNC Asheville)

ACTIVE STREAKS

CONSECUTIVE STARTS

- 84 MaCio Teague (63 at UNC Asheville)
- 40 Jared Butler
- 21 Freddie Gillespie, Davion Mitchell
- 13 Mark Vital

CONSECUTIVE GAMES PLAYED

- 88 MaCio Teague (67 at UNC Asheville)
 - 80 Mark Vital
- 55 Devonte Bandoo, Jared Butler
- 55 Davion Mitchell (34 at Auburn)
- 41 Freddie Gillespie
- 25 Matthew Mayer
- 3 Tristan Clark

CONSECUTIVE GAMES WITH 3-POINTER

- Devonte Bandoo, MaCio Teague
- 2 Jared Butler, Davion Mitchell

CONSECUTIVE GAMES WITH 10+ POINTS

- 5 MaCio Teague
- Jared Butler
- 1 Davion Mitchell

PARTICIPATION

CAREER STARTS

- 87 MaCio Teague (66 at UNC Asheville)
- 67 Mark Vital
- 55 Freddie Gillespie (23 at Carleton)
- 50 Tristan Clark
- 42 Jared Butler
- 21 Davion Mitchell
- 7 Devonte Bandoo

CAREER GAMES PLAYED (NCAA)

- 88 MaCio Teague (67 at UNC Asheville)
- 88 Mark Vital
- 78 Freddie Gillespie (31 at Carleton)
- 64 Tristan Clark
- 55 Davion Mitchell (34 at Auburn)
- 55 Devonte Bandoo
- 55 Jared Butler
- 54 Matthew Mayer
- 47 Flo Thamba
- 21 Obim Okeke
- 4 Jackson Moffatt

LARGEST	TEVDO	. Ω.	neer	PTI	
LANGLS	W/L		FTIME		LARGEST
	SCORE		RGIN	LEAD	DEFICIT
Central Ark.	W, 105-61	+21	(53-32)	+44	_
vs. Washington	L, 64-67	+7	(31-24)	+13	-3
Texas State	W, 72-63	_	(30-30)	+18	-2
vs. Ohio	W, 76-53	+13	(36-23)	+24	-7
at CCU	W, 77-65	-2	(37-39)	+15	-9
vs. Villanova	W, 87-78	-3	(38-41)	+9	-6
UMES	W, 78-46	+17	(38-21)	+34	_
Arizona	W, 63-58	+11	(35-24)	+18	-2
Butler	W, 53-52	+10	(34-24)	+16	_
vs. UT Martin	W, 91-63	+8	(38-30)	+36	-1
Jackson St.	W, 83-57	+24	(48-24)	+32	-1
Texas	W, 59-44	+13	(36-23)	+16	-1
at Texas Tech	W, 57-52	+3	(21-18)	+8	-3
at Kansas	W, 67-55	+13	(37-24)	+17	-5
Iowa State	W, 68-55	+5	(30-25)	+20	-2
at Oklahoma St.	W, 75-68	-9	(27-36)	+7	-12
Oklahoma	W, 61-57	+11	(35-24)	+11	-1
at Florida	W, 72-61	+11	(40-29)	+19	-8
at Iowa State	W, 67-53	+7			-5
TCU	W, 68-52	+11	(35-24)	+17	-1
at Kansas State	W, 73-67	+5	(33-28)	+16	_

W/L	TIME	TIME	TIME
SCORE	LEADING	TRAILING	TIED
W, 105-61	39:35	_	0:25
L, 64-67	36:27	1:42	1:51
W, 72-63	33:01	1:57	5:02
W, 76-53	29:44	5:43	4:33
W, 77-65	19:07	17:11	3:42
W, 87-78	20:22	14:22	5:16
W, 78-46	39:40	-	0:20
W, 63-58	36:01	3:34	0:25
W, 53-52	39:29	-	0:31
W, 91-63	39:25	0:13	0:22
W, 83-57	34:26	1:00	4:34
W, 59-44	38:00	1:04	0:56
W, 57-52	29:59	4:33	5:28
W, 67-55	30:46	7:56	1:18
W, 68-55	34:05	2:35	3:20
W, 75-68	7:36	30:13	2:11
W, 61-57	37:03	0:26	2:31
W, 72-61	26:37	10:44	2:39
W, 67-53	35:37	3:35	0:48
W, 68-52	36:48	1:18	1:54
W, 73-67	38:38	_	1:22
	682:26	108:06	49:28
	W, 105-61 L, 64-67 W, 72-63 W, 76-53 W, 77-65 W, 87-78 W, 78-46 W, 63-58 W, 53-52 W, 91-63 W, 83-57 W, 59-44 W, 57-52 W, 67-55 W, 75-68 W, 75-68 W, 72-61 W, 67-53 W, 68-52	SCORE LEADING W, 105-61 39:35 L, 64-67 36:27 W, 72-63 33:01 W, 76-53 29:44 W, 77-65 19:07 W, 87-78 20:22 W, 78-46 39:40 W, 63-58 36:01 W, 53-52 39:29 W, 91-63 39:25 W, 83-57 34:26 W, 59-44 38:00 W, 57-52 29:59 W, 67-55 30:46 W, 68-55 34:05 W, 75-68 7:36 W, 61-57 37:03 W, 67-53 35:37 W, 68-52 36:48 W, 73-67 38:38	SCORE LEADING TRAILING W, 105-61 39:35 — L, 64-67 36:27 1:42 W, 72-63 33:01 1:57 W, 76-53 29:44 5:43 W, 77-65 19:07 17:11 W, 87-78 20:22 14:22 W, 78-46 39:40 — W, 63-58 36:01 3:34 W, 53-52 39:29 — W, 91-63 39:25 0:13 W, 83-57 34:26 1:00 W, 59-44 38:00 1:04 W, 57-52 29:59 4:33 W, 67-55 30:46 7:56 W, 88-55 34:05 2:35 W, 75-68 7:36 30:13 W, 67-53 35:37 10:44 W, 67-53 35:37 3:35 W, 68-52 36:48 1:18 W, 73-67 38:38 —

6

BEARS NOTCH FOURTH RANKED VICTORY AT NO. 22 TEXAS TECH

- Baylor held No. 22 Texas Tech to a season-low 52 points in a 57-52 win in Lubbock on Jan. 7.
- The 52 points were the fewest scored in a home game by a Chris Beard-coached team in his 5-year collegiate career.
- Baylor out-rebounded Texas Tech 44-25, grabbing more of its own misses than Tech (17 offensive rebounds vs. Tech's 15 defensive rebounds) and turning 17 offensive boards into 15 second-chance points.
- Davion Mitchell had a team-high 14 points on 6-of-10 from the field. Mark Vital had 8 points, 13 rebounds and 3 steals, and Freddie Gillespie chipped in 9 points, 10 rebounds (7 offensive) and 2 blocks.

ELITE DEFENSE KEYS WIN IN BIG 12 OPENER VS. TEXAS

- Baylor held Texas to 44 points in a 59-44 victory in both teams' Big 12 opener on Jan. 4 in Waco.
- The 44 points were the fewest by a Shaka Smart-coached team in his 11-year collegiate career and the fewest by any Texas team since scoring 41 vs. Georgetown on Dec. 4, 2012.
- It was the best defensive performance by a BU team in Big 12 play since holding K-State to 42 points in 2015.
- MaCio Teague had a game-high 21 points, including 9-of-9 at the free throw line.

BU DEFEATS NO. 18 BUTLER IN INAUGURAL BIG 12/BIG EAST BATTLE

- Baylor defeated No. 18 Butler 53-52 in the inaugural Big 12/Big East Battle on Dec. 10 in Waco.
- The Bears won despite scoring only 53 points and shooting 35 percent from the field.
- Baylor's 53 points were its fewest in a win since a 51-40 victory over TCU on Jan. 12, 2012.
- BU built a 16-point first-half lead and never trailed in the game. Butler cut the BU lead to 53-52 with 1:14 remaining, but **Mark Vital** blocked the potential go-ahead layup off of Butler's Kamar Baldwin to secure the win.

BEARS KNOCK OFF NO. 12 ARIZONA TO COMPLETE HOME-AND-HOME SWEEP

- Baylor improved to 2-0 vs. ranked teams by recording a 63-58 win over No. 12 Arizona on Dec. 7.
- The Bears held Arizona to a .269 field goal percentage (14-52), the Wildcats lowest in a game since at least 2000.
- BU won despite shooting only .304 from the field (17-56). The Bears out-rebounded Arizona 40-33, had 12 assists to Arizona's 7 assists and made 6-of-24 from 3-point range against Arizona's 2-of-11 from downtown.
- MaCio Teague led the Bears with 19 points, while Freddie Gillespie posted career-highs of 17 points, 13 rebounds, 5 blocks and 36 minutes. Mark Vital recorded a +17 plus-minus in just 14 minutes off the bench.
- The win completed Baylor's home-and-home sweep against Arizona following a 58-49 win in Tucson last season.

WIN OVER NO. 17 VILLANOVA GIVES BEARS MYRTLE BEACH INVITATIONAL TITLE

- Baylor claimed the Myrtle Beach Invitational title with wins vs. Ohio, at Coastal Carolina and vs. No. 17 Villanova.
- Jared Butler earned MVP honors after scoring 10 points in the final 6 minutes of the championship game, and he
 was joined on the All-Tournament Team by MaCio Teague, who led the Bears with 18.7 ppg in the tournament.
- Davion Mitchell averaged 12.3 points in the tournament after entering with a career single-game high of 10 points.
- The championship game vs. No. 17 Villanova featured 18 lead changes, but Baylor closed the game on a 23-12 run over the final 6 minutes to claim an 87-78 win. The Bears made 6-of-9 3-pointers in the 2nd half.

BIG 12'S SECOND-BEST ROAD MARK SINCE 2012

- Baylor is 39-38 in Big 12 road games since 2012, 2nd-best in the league behind only Kansas (49-27) thru 2/7/20.
- BU is 30-29 in Big 12 road games since 2014, which is also second-best in the league behind only Kansas (36-22).

LAST 9 YEARS (2012-PRES.) LAST 7 YEARS (2014-PRES.) Kansas - 49-27 Kansas - 36-22 Baylor - 39-38 Baylor - 30-29 Kansas State - 30-46 West Virginia - 23-35 West Virginia - 26-41 Kansas State - 19-39 lowa State - 26-51 Iowa State - 19-40 Oklahoma - 22-55 Oklahoma - 18-41 Texas - 21-56 Texas - 16-43 Oklahoma State - 20-56 Texas Tech - 14-44 Texas Tech — 15-61 Oklahoma State - 14-44 TCH = 9.59 TCII = 9.50

TWENTY-EIGHT WINS VS. RANKED TEAMS IN LAST FIVE SEASONS

- Baylor has gone 28-32 against ranked teams since the start of the 2014-15 season (5-0 this season).
- BU is 46-72 against AP-ranked teams since 2007-08 after going 17-122 in the program's first 101 seasons.
- Baylor has won multiple games vs. AP Top 25 teams in each of the last 13 seasons. The Bears have defeated at least five ranked teams in five of the last seven seasons dating back to 2013-14.

NON-CONFERENCE HIGHLIGHTS

- The Bears recorded double-digit non-conference wins for the 6th time in the last 7 years this season.
- Baylor is 12-5 vs. the Pac-12 during the Drew era, 11-1 against the Big East during the Drew era and 16-10
 against the SEC during the Drew era, including 11-5 since 2012-13 and 6-1 in the Big 12/SEC Challenge.
- Baylor is 47-11 in games against non-Big 12 teams over the last 4 seasons, including home wins against No. 4 Oregon, No. 7 Xavier, No. 12 Arizona, No. 18 Butler, Oregon and Alabama, neutral site wins vs. No. 10 Louisville, vs. No. 17 Villanova, vs. No. 24 Michigan State, vs. VCU, vs. USC, vs. Wisconsin, vs. Creighton and vs. Syracuse and road wins at Arizona, at Ole Miss and at Florida.

2019-20 BAYLOR BASKETBALL GAME NOTES

EIGHT CONSECUTIVE POSTSEASON BERTHS

- Baylor is on a school-record streak of eight consecutive postseason berths, surpassing the total number of postseason berths in the program's 97 seasons prior to the Scott Drew era.
- Baylor is 1 of 14 teams to appear in every postseason since 2012, joining Cincinnati, Duke, Gonzaga, Iona, Kansas, Kentucky, Michigan State, New Mexico State, North Carolina, Oregon, Saint Mary's, Virginia and Wichita State.
- BU earned NCAA Tournament bids in 2012, 2014, 2015, 2016, 2017 and 2019 and NIT bids in 2013 and 2018.
- Baylor has made postseason appearances in 11 of 12 seasons since 2008. Prior to that, Baylor's only postseason berths were in 1946 (NCAA), 1948 (NCAA), 1950 (NCAA), 1987 (NIT), 1988 (NCAA), 1990 (NIT) and 2001 (NIT).
- Baylor is 21-10 in postseason national tournaments during the Drew era after going 3-9 prior to Drew's arrival.

PROTECTING HALFTIME LEADS

- Baylor is 49-4 in its last 53 games when leading at the half, including 15-3 last season and 15-0 in 2017-18.
- Baylor has won 89% of its games (164-20) when leading at the half since 2011-12 (16-1 in 2019-20, 15-3 in 2018-19, 15-0 in 2017-18, 18-3 in 2016-17, 18-2 in 2015-16, 21-7 in 2014-15, 18-2 in 2013-14, 17-1 in 2012-13 and 26-1 in 2011-12).
- BU has won 39% of games in which its been tied or trailing at the half since 2011-12, going 47-74 in those.

POINT GUARDS THRIVE IN DREW'S SYSTEM

- Eight of Baylor's nine starting point guards during the Scott Drew era have earned All-Big 12 recognition.
- Baylor's starting point guard has earned All-Big 12 recognition in 14 of 15 seasons since 2004-05.
- Makai Mason (2019), Manu Lecomte (2017, 2018), Lester Medford (2016), Kenny Chery (2014, 2015), Pierre Jackson (2012, 2013), Tweety Carter (2010), Curtis Jerrells (2007, 2008, 2009) and Aaron Bruce (2005, 2006, 2007) have earned All-Big 12 recognition.

PROGRAM HIGHLIGHTS

- Drew is in his 17th season at Baylor and is the school's all-time wins leader (336).
- Baylor has had a nation-leading four players selected in the NBA Draft since 2010 who weren't ranked in the ESPN100 out of high school — Quincy Acy, Ekpe Udoh, Pierre Jackson and Taurean Prince.
- Drew has graduated 49 players during his Baylor tenure, averaging more than 3 graduates per season.
- The Bears have advanced to postseason play in a school-record eight straight seasons (6 NCAA, 2 NIT).
- Baylor is 23-4 in regular-season tournaments since 2013-14, including 4 regular-season tournament titles.
- Drew has won 20+ games in 11 of the last 13 years the Bears had 3 seasons of 20+ wins prior to his arrival.

FIVE NCAA TOURNAMENT APPEARANCES IN LAST SIX SEASONS

- Baylor appeared in the NCAA Tournament for the fifth time in the last six seasons in 2019.
- BU is 1 of 22 teams (1 of 15 in Power-5) to appear in five NCAA Tournaments since 2014, joining Arizona,
 Cincinnati, Duke, Gonzaga, Iowa State, Kansas, Kentucky, Michigan, Michigan State, New Mexico State, North
 Carolina, Oklahoma, Oregon, Providence, Purdue, VCU, Villanova, Virginia, Wichita State, Wisconsin and Xavier.

42 PRO PLAYERS IN DREW ERA

- In Scott Drew's 16 years at Baylor, 42 of his players have gone on to professional careers.
- Five of Drew's players were in the NBA last season, and they all graduated from Baylor Quincy Acy (Suns), Johnathan Motley (Clippers), Royce O'Neale (Jazz), Taurean Prince (Hawks) and Ekpe Udoh (Jazz).
- A complete list of pro players from the Drew era is on page 159 of the 2019-20 men's basketball media almanac.

PLAYER DEVELOPMENT - FROM UNRANKED TO NBA DRAFT PICKS

- Baylor has had a nation-leading four players selected in the NBA Draft since 2010 who weren't ranked in the ESPN100 out of high school.
- The only other schools with three such players were Colorado, Marquette, Missouri, New Mexico and Connecticut.
- Baylor developed Quincy Acy, Ekpe Udoh, Pierre Jackson and Taurean Prince into NBA Draft picks after joining the program as unranked recruits.

HISTORY OF DEVELOPMENT WITH REDSHIRTS

- Baylor has a track record of success when players redshirt under Scott Drew. Ekpe Udoh, Johnathan Motley,
 Cory Jefferson, Brady Heslip, Jo Lual-Acuil Jr. and Manu Lecomte have all gone on to professional careers after redshirting.
- Mark Vital, Freddie Gillespie, MaCio Teague and Davion Mitchell have all redshirted while at Baylor.
- Adam Flagler and Jonathan Tchamwa Tchatchoua are both redshirting this season while sitting out to satisfy NCAA transfer rules, while freshman Jordan Turner has elected to redshirt.

BAYLOR BASKETBALL ON THE RADIO


- Baylor basketball is aired live via the Baylor Sports Network from Learfield IMG College on ESPN Central Texas and flagship station 1660AM ESPN Radio (KRZI) in Waco and worldwide on Sirius/XM Radio.
- Games are broadcast by the "Voice of the Bears" John Morris, who was named NSMA 2019 Texas co-Sportscaster of the Year on Jan. 13, 2020, and former Baylor basketball standout Pat Nunley.
- Morris is in his 36th year doing BU broadcasts (25th full-time), and Nunley is in his 39th season as analyst.
- All of Baylor's games can be heard live on the Internet at www.BaylorBears.com and via the TuneIn App.

SPECIALTY STATISTICS

PP - Paint; POT - Turnovers; 2nd - Second chance; BP - Bench [BAYLOR-OPPONENT]

	DAILOIL	I I OILLIE	• 1		
OPPONENT	PP	POT	2ND	BP	
Central Arkansas	40-26	21-13	21-6	33-8	_
vs. Washington	14-30	17-12	2-4	17-3	
Texas State	32-22	21-17	10-7	16-27	
vs. Ohio	34-20	22-9	17-13	13-10	
at Coastal Carolina	30-24	19-8	4-10	23-19	
vs. Villanova	36-34	13-4	11-11	18-18	
UMES	30-16	16-11	11-9	32-25	
Arizona	18-22	9-13	9-3	8-9	
Butler	24-20	17-7	8-7	14-1	
vs. UT Martin	54-26	27-17	11-16	24-23	
Jackson State	30-24	28-9	10-15	19-19	
Texas	22-26	16-5	21-5	13-11	
at Texas Tech	30-24	12-17	14-8	14-5	
at Kansas	28-26	21-2	6-12	2-23	
Iowa State	34-22	14-5	14-5	5-19	
at Oklahoma State	24-20	22-8	15-11	32-22	
Oklahoma	24-20	8-11	14-12	14-11	
at Florida	20-32	6-12	8-9	21-11	
at Iowa State	44-22	18-8	15-7	14-6	
TCU	26-20	19-10	11-2	18-16	
at Kansas State	28-26	16-13	7-5	11-22	
BAYLOR TOTAL	622	362	239	361	
Baylor Average	29.6	17.2	11.4	17.2	
OPP TOTAL	526	219	177	308	
Opp Average	25.0	10.4	8.4	14.7	

GAME-BY	-GAME	STA	RTERS	3	
	1	2	3	4	5
Central Ark.	Mitchell	Butler	Teague	Clark	Gillesp
vs. Washington	Mitchell	Butler	Teague	Clark	Gillesp
Texas State	Mitchell	Butler	Teague	Vital	Gillesp
vs. Ohio	Mitchell	Butler	Teague	Clark	Gillesp
at CCU	Mitchell	Butler	Teague	Clark	Gillesp
vs. Villanova	Mitchell	Butler	Teague	Clark	Gillesp
UMES	Mitchell	Butler	Teague	Vital	Gillesp
Arizona	Mitchell	Butler	Teague	Clark	Gillesp
Butler	Mitchell	Butler	Teague	Vital	Gillesp
vs. UT Martin	Mitchell	Butler	Teague	Vital	Gillesp
Jackson State	Mitchell	Butler	Teague	Vital	Gillesp
Texas	Mitchell	Butler	Teague	Vital	Gillesp
at Texas Tech	Mitchell	Butler	Teague	Vital	Gillesp
at Kansas	Mitchell	Butler	Teague	Vital	Gillesp
Iowa State	Mitchell	Butler	Teague	Vital	Gillesp
at Oklahoma St.	Mitchell	Butler	Teague	Vital	Gillesp
Oklahoma	Mitchell	Butler	Teague	Vital	Gillesp
at Florida	Mitchell	Butler	Teague	Vital	Gillesp
at Iowa State	Mitchell	Butler	Teague	Vital	Gillesp
TCU	Mitchell	Butler	Teague	Vital	Gillesp
at Kansas State	Mitchell	Butler	Teague	Vital	Gillesp



2 — DEVONTE BANDOO G • 6-3 • 185 • SR. • 1L MISSISSAUGA, ONTARIO (HUTCHINSON CC)

Points: - 16 at Oklahoma State (1/18/20); at Florida (1/25/20)

FG: — 6 vs. Central Arkansas (11/5/19)

FGA: - 11 at Iowa State (1/29/20)

3FG: - 4 at Oklahoma State (1/18/20)

3FGA: - 6 at Oklahoma State (1/18/20); at Kansas State (2/3/20) FT: - 3 at Florida (1/25/20)

FTA: - 3 at Florida (1/25/20)

Rebounds: - 8 vs. UMES (12/3/19); vs. Oklahoma (1/20/20)

Assists: - 5 vs. UT Martin (12/18/19); vs. Oklahoma (1/20/20)

Turnovers: - 4 at Texas Tech (1/7/20)

Blocks: - 1 vs. Texas State (11/15/19)

Steals: - 3 vs. Maryland Eastern Shore (12/3/19)

Minutes Played: - 31 vs. Maryland Eastern Shore (12/3/19)

CAREER HIGHS

Points: - 25 vs. Southern (11/10/18)

 $\mathbf{FG:} - 7 \text{ vs. Southern } (11/10/18); \text{ vs. West Virginia } (2/23/19)$

FGA: - 14 vs. West Virginia (2/23/19)

3FG: - 5 vs. Oklahoma (2/11/19)

3FGA: - 10 vs. West Virginia (2/23/19) FT: - 7 vs. Southern (11/10/18)

FTA: - 7 vs. Southern (11/10/18)

MICCELLANEOUS

Rebounds: — 8 vs. UMES (12/3/19); vs. Oklahoma (1/20/20)

Assists: - 5 vs. UT Martin (12/18/19); vs. Oklahoma (1/20/20)

Turnovers: - 4 at Texas Tech (2/16/19); at Texas Tech (1/7/20)

Blocks: – 1, three times

Steals: - 3 vs. Southern (11/10/18); vs. UMES(12/3/19)

Minutes Played: - 37 vs. Prairie View A&M (11/12/18)

MISCELLAMENOS			
	19-20	CAREER	BU RECORD
Double-Figure Points:	7	19	15-4
20+ Points:	_	2	2-0
5+ Assists:	2	2	2-0
Led team in Points:	2	5	4-1
Led team in Rebounds:	1	3	2-1
Led team in Assists:	2	4	3-1
Led team in Blocks:	_	1	1-0
Lad team in Rench Points:	12	25	19.6

BANDOO NOTEBOOK


- Canadian JuCo transfer guard, played two seasons at Hutchinson (Kan.) Community College before joining BU in summer 2018
- Played in all 55 games since joining Baylor program, including 7 starts; has scored in double-figures 19 times
- Shooting .429 from 3-point range (30-of-70), which would rank 3rd in Big 12 if he met 2.0 3GFM/gm minimum
- Career 43% 3-point shooter in Big 12 play (48-of-112 in 27 games); has made at least one 3FG in 22 of 27 Big 12 games
- Last 6 Games: 10.0 ppg, 4.8 rpg, 2.2 apg in 25.7 mpg; 50% 3FGs (13-of-26), 82% FTs (9-of-11)
- Tied season-high with 16 points in just 24 minutes off bench in Big 12/SEC Challenge win at Florida (1/25/20)
- Sparked comeback win at Oklahoma State (1/18/20) with season-high 16 points off bench (14 in 2nd half on 4-4 3FGs, 2-2 FTs)
- Finished 6th in Big 12 with .395 3-point pct. in 2018-19; improved to .440 3FG% in Big 12 play, which ranked 4th in league
- Scored 14 pts in 7-minute span as BU came from 17 down with 9 min left to beat Texas (2/27/19); game-tying 3FG with 2:01 left
- Posted 22 points, added 4 rebounds and 2 assists in 33 minutes off bench to lead Bears to win vs. West Virginia (2/23/19)
- Led team with 19 points in 29 minutes off bench vs. OU (2/11/19); went 5 of 7 from 3 pt range, including late go ahead trey
- Made first start at Baylor and had game-highs in points (25), rebounds (6), steals (3) and minutes (34) vs. Southern (11/10/18)
- Scored 1,072 points over 72 games during JuCo career, averaging 14.9 points in 27.1 minutes per game
- Hutchinson went 63-9 in games Bandoo played; scored in double-figures in 60 of 72 games, including 11 games with 20+ points
- Started 35 games as sophomore at Hutch, averaging 16.6 points, 5.8 rebounds and 2.9 assists in 32.1 minutes per game
- Helped Hutchinson win 2017 NJCAA Division I national title, scoring team-high 22 points in championship game

2019-20 GAME-BY-GAME													
OPPONENT	DATE	GS	MIN	FG	3FG	FT	OR-DR-TR	PF	Α	T	В	S	PTS
Central Arkansas	11/5		26	6-10	3-4	0-0	1-6-7	2	3	3	0	1	15
vs. Washington	11/8		23	3-7	2-5	1-1	0-3-3	0	3	2	0	0	9
Texas State	11/15		28	4-8	1-4	2-2	2-4-6	2	0	2	1	0	11
vs. Ohio	11/21		20	2-9	0-3	0-0	0-3-3	1	1	0	0	0	4
at Coastal Carolina	11/22		27	3-6	1-4	0-0	1-3-4	0	2	2	0	1	7
vs. #17 Villanova	11/24		24	2-4	1-1	1-2	1-1-2	0	0	0	0	0	6
Maryland-Eastern Shore	12/3		31	5-10	2-3	2-2	4-4-8	1	1	1	0	3	14
#12 Arizona	12/7		27	1-5	1-3	1-2	0-2-2	1	3	2	0	1	4
#18 Butler	12/10		23	4-9	2-5	0-0	1-4-5	0	1	1	0	0	10
vs. UT Martin	12/18		29	3-7	2-4	0-0	1-6-7	0	5	3	0	1	8
Jackson State	12/30		25	2-4	1-2	0-0	1-1-2	3	1	2	0	0	5
Texas	1/4		23	2-7	0-0	0-1	1-3-4	0	0	0	0	0	4
at #22 Texas Tech	1/7		27	3-8	1-2	0-1	1-6-7	3	0	4	0	1	7
at #3 Kansas	1/11		9	0-2	0-1	0-0	0-0-0	1	1	1	0	0	0
Iowa State	1/15		24	1-7	0-3	1-2	1-1-2	1	0	1	0	0	3
at Oklahoma State	1/18		25	5-9	4-6	2-2	0-3-3	0	2	1	0	1	16
Oklahoma	1/20		24	1-4	1-2	2-2	3-5-8	0	5	1	0	0	5
at Florida	1/25		24	5-7	3-4	3-3	0-4-4	4	1	2	0	0	16
at Iowa State	1/29		29	4-11	2-4	2-2	1-2-3	0	1	1	0	0	12
TCU	2/1		24	2-9	1-4	0-0	1-3-4	2	3	1	0	2	5
at Kansas State	2/3		28	2-7	2-6	0-2	2-5-7	1	1	2	0	1	6
Oklahoma State	2/8												
at Texas	2/10												
West Virginia	2/15												
at Oklahoma	2/18												
Kansas	2/22												
Kansas State	2/25												
at TCU	2/29												
Texas Tech	3/2												

BANDOO'S	S CAREE	R STATS															
YEAR	GP-GS	MIN-AVG	FG-A	PCT	3FG-A	PCT	FT-A	PCT	OFF-DEF-TOT	AVG	PF-D	Α	TO	В	S	TP	AVG
2018-19 (JR.)	34-7	717-21.1	98-218	.450	51-129	.395	39-43	.907	16-59-75	2.2	38-0	46	40	2	19	286	8.4
2019-20 (SR.)	21-0	520-24.8	60-150	.400	30-70	.429	17-24	.708	22-69-91	4.3	22-0	34	32	1	12	167	8.0
CAREER	55-7	1237-22.5	158-368	.429	81-199	.407	56-67	.836	38-128-166	3.0	60-0	80	72	3	31	453	8.2

317

at West Virginia



12 — JARED BUTLER G • 6-3 • 190 • SO. • 1L RESERVE, LA. (RIVERSIDE ACADEMY)

Points: - 30 vs. Central Arkansas (11/5/19) FG: - 10 vs. Central Arkansas (11/5/19)

FGA: - 18 at Kansas (1/11/20)

3FG: - 8 vs. Central Arkansas (11/5/19)

3FGA: - 12 vs. Central Arkansas (11/5/19)

FT: - 6 vs. Ohio (11/21/19); vs. Arizona (12/7/19)

FTA: - 7 vs. Arizona (12/7/19) **Rebounds:** - 6 vs. Texas (1/4/20)

Assists: - 6 vs. UT Martin (12/18/19); at Oklahoma State (1/18/20) Turnovers: - 5 vs. UT Martin (12/18/19); at Kansas State (2/3/20)

Blocks: - 1 four times

Steals: - 5 vs. Ohio (11/21/19)

Minutes Played: - 35 vs. Washington (11/8/19)

CAREER HIGHS

Points: - 31 at Kansas (3/9/19)

FG: - 10 at Kansas (3/9/19); vs. Central Arkansas (11/5/19)

FGA: - 21 at Kansas (3/9/19)

3FG: - 8 vs. Central Arkansas (11/5/19)

3FGA: - 12 vs. Central Arkansas (11/5/19)

FT: - 8 at Kansas (3/9/19) FTA: - 10 at Kansas (3/9/19)

Rebounds: - 6, three times

Assists: - 6, four times

Turnovers: - 7 at Texas Tech (2/16/19)

Blocks: - 1, seven times

Steals: - 5 vs. Ohio (11/21/19)

Minutes Played: - 37 at Texas (2/6/19); at Texas Tech (2/16/19)

MISCELLANEOUS 19-20 CAREER **BU RECORD** Double-Figure Points: 17 35 26-9 20+ Points: 5 7 6-1 30 + Points: 2 1-1 5+ Assists: 5 12 11-1 Led team in Points: 12 14-4 18 Led team in Rehounds: 17 13-4 Led team in Assists: 6 Led team in Blocks: 2 3 3-0 Led team in Bench Points: 6 5-1

BUTLER NOTEBOOK

- Consensus top-100 national recruit, earned 2019 All-Big 12 honorable mention and All-Freshman Team by league's coaches
- Played in all 55 games during BU career, including starts in last 41 games (started final 20 games of 2018-19 freshman year)
- 2-time Big 12 Player of the Week this season (11/25/19 & 1/14/20); earned Newcomer of the Week once last season (2/25/19)
- Named 2019 Myrtle Beach Invitational MVP after scoring 10 points in final 6 minutes of championship game vs. Villanova
- . Has led team in scoring in 12 of 21 games this season after doing so in 6 of 34 games last year
- Scored 12+ points in 15 of 21 games this year after doing so in 13 of 34 games last season
- Has 5 games with 20+ points this season (31 vs. UCA, 22 vs. Villanova, 20 vs. UMES, 22 at Kansas, 20 at K-State)
- Big 12 ranks: 7th scoring (15.3), 6th 3FGs (2.4), 8th 3FG% (.376), 9th FG% (.423), 10th steals (1.5), 14th assists (2.9)
- Made at least one 3-pointer in 20 of last 23 games & 37 of last 41 games, 2+ 3FGs in 28 of 41 games, 3+ 3FGs in 18 of 41 games
- Scored in double-figures in 32 of 41 games since joining starting lineup after doing so in 3 of first 14 games
- Scored 10 consecutive points in final 8 minutes as Baylor won at No. 3 Kansas for the first time (1/11/20), finished with 22 pts
- Posted 30 points and 5 assists in season-opener vs. UCA (11/5/19), went 8-of-12 on 3FGs, t-6th most 3-pointers in program history
- Exploded for career-high 31 points (including 23 in 2nd half), 6 rebounds and 3 assists in 36 minutes at No. 13 Kansas (3/9/19)
- Posted 15 points (5 in OT) in win vs. Texas (2/27); hit team's last 2 regulation FGs, game-tying FG with 28 secs left to force OT
- Had 12 points, including 3-point play with 1:21 left to give BU 4-point lead, and team-high 4 assists in win vs. WVU (2/23/19)
- Led team with 17 points and 5 assists in win at No. 19 Iowa State (2/19) hit 3-pointer to give BU 69-65 lead with 2 min. left Originally enrolled at Alabama in summer 2018, but transferred to Baylor in August and received immediate eligibility
- From same hometown as former Baylor stars Tweety Carter and Rico Gathers

2019-20 GAME-	DV C												
				F.0	0.50		OD DD TD	DE		-			DTO
OPPONENT	DATE	GS	MIN	FG	3FG	FT	OR-DR-TR	PF	Α	T	В	S	PTS
Central Arkansas	11/5	*	28	10-14	8-12	2-2	0-4-4	1	5	2	0	2	30
vs. Washington	11/8	*	35	6-9	4-6	2-2	0-3-3	2	4	4	0	0	18
Texas State	11/15	*	30	5-13	2-7	3-3	0-3-3	2	1	3	0	2	15
vs. Ohio	11/21	*	34	6-12	1-3	6-6	0-4-4	2	5	4	0	5	19
at Coastal Carolina	11/22	*	21	4-8	2-4	2-2	0-1-1	5	3	1	0	1	12
vs. #17 Villanova	11/24	*	30	8-17	4-8	2-2	1-0-1	1	3	0	1	2	22
Maryland-Eastern Shore	12/3	*	24	6-14	5-10	3-5	1-1-2	1	4	0	0	0	20
#12 Arizona	12/7	*	30	3-12	1-7	6-7	0-3-3	2	1	2	0	1	13
#18 Butler	12/10	*	30	3-12	1-6	1-1	0-3-3	4	1	1	0	1	8
vs. UT Martin	12/18	*	31	8-16	2-8	1-1	1-1-2	2	6	5	0	3	19
Jackson State	12/30	*	29	5-10	4-6	4-4	0-3-3	1	3	3	1	1	18
Texas	1/4	*	34	4-15	1-6	4-4	2-4-6	3	0	3	0	0	13
at #22 Texas Tech	1/7	*	20	2-8	0-4	1-2	1-1-2	4	2	4	0	1	5
at #3 Kansas	1/11	*	33	9-18	3-7	1-2	1-3-4	3	3	0	1	2	22
Iowa State	1/15	*	29	7-16	3-7	2-2	0-2-2	1	5	4	0	2	19
at Oklahoma State	1/18	*	34	6-15	2-6	3-5	0-1-1	3	6	1	0	3	17
Oklahoma	1/20	*	31	2-13	0-6	0-1	1-3-4	1	1	2	0	0	4
at Florida	1/25	*	25	4-8	2-3	0-0	1-1-2	3	3	2	0	0	10
at Iowa State	1/29	*	23	4-11	0-6	0-0	1-1-2	2	1	3	0	2	8
TCU	2/1	*	30	3-12	1-3	3-3	0-2-2	2	3	4	1	0	10
at Kansas State	2/3	*	30	7-12	4-8	2-3	0-1-1	2	1	5	0	3	20
Oklahoma State	2/8												
at Texas	2/10												

BUTLER'S	CAREE	R STATS															
YEAR	GP-GS	MIN-AVG	FG-A	PCT	3FG-A	PCT	FT-A	PCT	OFF-DEF-TOT	AVG	PF-D	Α	TO	В	S	TP	AVG
2018-19 (FR.)	34-21	910-26.8	117-296	.395	60-171	.351	54-68	.794	22-84-106	3.1	77-2	93	67	3	33	348	10.2
2019-20 (SO.)	21-21	611-29.1	112-265	.423	50-133	.376	48-57	.842	10-45-55	2.6	47-1	61	53	4	31	322	15.3
CAREER	55-42	1521-27.7	229-561	.408	110-304	.362	102-125	.816	32-129-161	2.9	124-3	154	120	7	64	670	12.2

2/15

2/18

2/22

2/25

2/29

3/2

317

West Virginia

at Oklahoma

Kansas State

Texas Tech

at West Virginia

Kansas

at TCU



25 — TRISTAN CLARK F • 6-10 • 245 • JR. • 2L SAN ANTONIO, TEXAS (WAGNER HS)

Points: — 10 vs. Villanova (11/24/19) **FG:** — 5 vs. Villanova (11/24/19)

FGA: - 14 vs. Washington (11/8/19)

3FG: -

3FGA: — 1 vs. Central Arkansas (11/5/19); vs. Arizona (12/7/19)

FT: - 3 vs. Jackson State (12/30/19); at Kansas State (2/3/20)

FTA: - 4 at Kansas State (2/3/20)
Rebounds: - 6 vs. Washington (11/8/19)

Assists: - 2 vs. Central Arkansas (11/5/19)

Turnovers: - 3, four times

Blocks: - 2 vs. Jackson State (12/30/19)

Steals: - 1, three times

Minutes Played: - 29 vs. Washington (11/8/19)

CAREER HIGHS

Points: — 27 vs. Ole Miss (11/23/18)

FG: - 11 vs. Ole Miss (11/23/18)

FGA: — 14 vs. Washington (11/8/19)

3FG: — 1, three times

3FGA: — 2 at lowa State (1/13/18)

FT: - 7 vs. Prairie View A&M (11/12/18)

FTA: - 10 vs. SFA (12/18/18)

Rebounds: — 15 at Iowa State (1/13/18)

Assists: - 4 , four times

Turnovers: -4 vs. Oregon (12/21/18) Blocks: -6 vs. South Dakota (11/27/18)

Steals: - 3 vs. SFA (12/18/18)

Minutes Played: -38 vs. Oregon (12/21/18)

3		
19-20	CAREER	BU RECORI
1	22	14-8
_	3	2-1
_	3	2-1
_	2	0-2
1	21	14-7
_	6	1-5
_	11	5-6
2	21	12-9
_	5	3-2
	19-20 1 - - 1 -	19-20 CAREER 1 22 - 3 - 3 - 2 1 21 - 6 - 11 2 21

CLARK NOTEBOOK

- Strong, skilled junior forward; consensus four-star recruit out of San Antonio's Wagner High School
- Missed final 20 games last season after suffering left-knee injury on Jan. 8 had successful surgery on Jan. 31
- Played first game in 301 days in 2019-20 season-opener vs. Central Arkansas (11/5), started and played 16 minutes
- Has sat out 5 games due to knee soreness, but played at least 6 minutes off bench in every Big 12 game
- Last 5 Games Played: has made 13-of-17 field goals for 29 points, 10 rebounds and 3 blocks in 67 total minutes off bench
- Made 4-of-4 from field for 8 points and added 3 rebounds in just 9 minutes off bench vs. TCU (2/1/20)
- Went 4-of-4 from field for 8 points in 12 minutes off bench in comeback win at Oklahoma State (1/18/20)
- Had best game of season with 10 points and 4 rebounds in 21 minutes of Myrtle Beach title game vs. Villanova (11/24/19)
- Led nation with .737 field goal percentage last season until he fell from qualification on Jan. 26 (min. 75% games played)
- Scored in double-figures in 11 of 14 games last season after doing so in 10 of 33 games as freshman
- Started first 14 games last season and recorded multiple blocks in 11 of 14 games, including 3 games with 5+ blocks
- Earned first Big 12 Player of the Week honor after 17 points (8-of-9 FGs), 12 rebounds and 5 blocks vs. New Orleans (12/29/18)
- Shot perfect 9-of-9 from field for 24 points in career-high 37 minutes vs. SFA (12/18/18)
- Scored career-high 27 points on 11-of-13 shooting in career-high 35 minutes vs. Ole Miss (11/23/18)
- Current .623 career FG% (208-of-334) is 2nd-best in program history (Josh Lomers .663)
- Led team with .608 field goal percentage in 2017-18, 2nd-best by a freshman in program history (Quincy Acy .655)

2019-20 GAME	.RV.G	MI:											
OPPONENT	DATE	GS	MIN	FG	3FG	FT	OR-DR-TR	PF	Α	Т	В	S	PTS
Central Arkansas	11/5	*	16	1-3	0-1	1-2	1-3-4	4	2	3	0	0	3
vs. Washington	11/8	*	29	3-14	0-0	1-2	1-5-6	3	1	3	0	0	7
Texas State	11/15			DNP									
vs. Ohio	11/21	*	14	3-8	0-0	2-2	1-3-4	2	1	2	0	1	8
at Coastal Carolina	11/22	*	23	1-3	0-0	0-0	2-1-3	2	1	3	0	1	2
vs. #17 Villanova	11/24	*	21	5-8	0-0	0-0	0-4-4	4	0	0	0	1	10
Maryland-Eastern Shore	12/3			DNP									
#12 Arizona	12/7	*	10	0-3	0-1	0-0	0-0-0	1	0	1	1	0	0
#18 Butler	12/10			DNP									
vs. UT Martin	12/18			DNP									
Jackson State	12/30		20	2-4	0-0	3-3	0-2-2	2	1	0	2	0	7
Texas	1/4		6	1-1	0-0	0-0	0-0-0	2	0	1	0	0	2
at #22 Texas Tech	1/7		10	1-4	0-0	0-0	0-0-0	3	0	2	0	0	2
at #3 Kansas	1/11		6	1-1	0-0	0-0	0-0-0	3	0	0	0	0	2
Iowa State	1/15		9	0-1	0-0	1-2	2-2-4	2	0	0	0	0	1
at Oklahoma State	1/18		12	4-4	0-0	0-0	0-2-2	1	0	0	0	0	8
Oklahoma	1/20		12	3-4	0-0	0-0	1-0-1	3	0	3	1	0	6
at Florida	1/25			DNP									
at Iowa State	1/29		17	1-2	0-0	0-1	0-3-3	2	0	2	0	0	2
TCU	2/1		9	4-4	0-0	0-0	1-2-3	1	0	1	1	0	8
at Kansas State	2/3		17	1-3	0-0	3-4	1-0-1	0	0	0	1	0	5
Oklahoma State	2/8												
at Texas	2/10												
West Virginia	2/15												
at Oklahoma	2/18												
Kansas	2/22												
Kansas State	2/25												
at TCU	2/29												
Texas Tech	3/2												

CLARK'S	CLARK'S CAREER STATS																
YEAR	GP-GS	MIN-AVG	FG-A	PCT	3FG-A	PCT	FT-A	PCT	OFF-DEF-TOT	AVG	PF-D	Α	TO	В	S	TP	AVG
2017-18 (FR.)	33-30	657-19.9	93-153	.608	2-7	.286	36-55	.655	47-101-148	4.5	80-3	25	38	29	18	224	6.8
2018-19 (SO.)	14-14	417-29.8	84-114	.737	1-4	.250	36-54	.667	31-57-88	6.3	41-2	23	23	34	15	205	14.6
2019-20 (JR.)	16-6	231-14.4	31-67	.463	0-2	.000	11-16	.688	10-27-37	2.3	35-0	6	21	6	3	73	4.6
CAREER	63-50	1305-20.7	208-334	.623	3-13	.231	83-125	.664	88-185-273	4.3	156-5	54	82	69	36	502	8.0

at West Virginia



33 — FREDDIE GILLESPIE

F • 6-9 • 245 • RSR. • 1L ST. PAUL, MINN. (CARLETON)

SEASON HIGHS

Points: - 17 vs. Arizona (12/7/19); at Oklahoma State (1/18/20) FG: -6, six times

FGA: - 12 at Kansas (1/11/20)

3FG: -

3FGA: -

FT: - 6 vs. Ohio (11/21/19); vs. TCU (2/1/20)

FTA: - 8 vs. Ohio (11/21/19); vs. TCU (2/1/20)

Rebounds: - 15 vs. Oklahoma (1/20/20)

Assists: - 2 vs. Central Arkansas (11/5/19)

Turnovers: — 4 vs. Maryland Eastern Shore (12/3/19)

Blocks: - 6 vs. TCU (2/1/20)

Steals: - 4 vs. Washington (11/8/19); vs. Texas State (11/15/19)

Minutes Played: - 36 vs. Arizona (12/7/19)

CAREER HIGHS

Points: - 17 vs. Arizona (12/7/19); at Oklahoma State (1/18/20)

FG: - 7 at Iowa State (2/19/19)

FGA: - 12 at Kansas (1/11/20)

3FG: -3FGA: -

FT: - 6 vs. Ohio (11/21/19); vs. TCU (2/1/20)

FTA: - 8 vs. Ohio (11/21/19); vs. TCU (2/1/20)

Rebounds: - 15 vs. Oklahoma (1/20/20)

Assists: - 2 vs. Kansas State (2/9/19); vs. Central Arkansas (11/5/19)

Turnovers: -4 vs. Maryland Eastern Shore (12/3/19)

Blocks: - 6 vs. TCU (2/1/20)

Steals: - 4 vs. Washington (11/8/19); vs. Texas State (11/15/19) Minutes Played: — 36 vs. Texas (2/27/19); vs. Arizona (12/7/19)

MISCELLANEOUS 19-20 CAREER BU RECORD Double-Figure Points: 12 16 13-3 Double-Figure Rebounds: 11 13 12-1 Double-Doubles: 8 9 8-1 2+ Blocks: 12 21 18-3 Led team in Points: 1-0 1 Led team in Rehounds: 19 16-3 13 Led team in Blocks: 16 25 21-4 Led team in Bench Points: 6 4-2

GILLESPIE NOTEBOOK

- Former walk-on forward, sat out 2017-18 after transferring from Division III Carleton College in Northfield, Minn.
- Went from playing 16 total minutes in first year at D3 Carleton to starting every game during senior season at Baylor
- Started 30 of team's last 33 games since 2/9/19; joined rotation after Tristan Clark's injury in Jan. 2019 (8 healthy DNPs prior)
- Named Big 12 Player of the Week (12/9/19) after leading Bears to wins over No. 12 Arizona and UMES
- Has blocked 39 shots over last 15 games (2.6 bpg) after blocking 37 shots over first 32 games at Baylor (1.2 bpg)
- Last 14 Games: averaging 10.9 points, 9.3 rebounds, 2.4 blocks, shooting 62% from field (61-98) and 70% at foul line (31-44)
- National Ranks: 10th offensive rebounding (4.0), 28th blocks (2.3), 50th double-doubles (8), 56th rebounding (9.0)
- Leads Big 12 with 11 double-digit rebounding games, tied for 3rd in league with 8 double-doubles
- Recorded 13 double-doubles during collegiate career (4 as sophomore at Carleton, 1 as junior at Baylor, 8 as senior at Baylor)
- . Scored in double-figures in 12 of 21 games this season after doing so in 4 games all of last year Recorded career-high 6 blocks and had 8th double-double of season with 12 points and 11 rebounds in win vs. TCU (2/1/20)
- Posted 7th double-double of season with 12 points and career-high 15 rebounds in win over Oklahoma (1/20/20)
- Led team in scoring for first time at Baylor with career-high 17 points in comeback win at Oklahoma State (1/18/20)
- Recorded 4th double-double this season with career-high 17 points, 13 rebounds and 5 blocks in win vs. No. 12 Arizona (12/7/19)
- Had 3 consecutive double-doubles in November, averaging 10.7 ppg, 10.7 rpg, 3.3 spg in that stretch
- Had 1st BU double-double with 14 points (7-8 FGs) and 10 rebounds, 2 blocks in win at No. 19 lowa State (2/19/19)
- Awarded scholarship prior to 2018-19 season
- Played only 16 minutes during 2015-16 freshman season at Carleton, totaling 4 points, 7 rebounds and 2 blocks
- Developed into 2nd-team All-MIAC and All-MIAC Defensive Team selection as sophomore in 2016-17
- First played organized basketball in eighth grade and missed parts of three high school seasons with injuries
- AP distinction scholar and summa cum laude graduate at East Ridge High School in Woodbury, Minn.

2019-20 GAME-	DV C/	W/I :											
OPPONENT	DATE	GS.	MIN	FG	3FG	FT	OR-DR-TR	PF	Α	T	В	S	PTS
Central Arkansas	11/5	*	26	6-7	0.0	2-2	4-3-7	1	2	0	1	0	14
vs. Washington	11/8	*	28	4-11	0-0	3-3	5-5-10	4	1	1	3	4	11
Texas State	11/15	*	30	5-10	0-0	1-4	6-5-11	0	1	0	2	4	11
vs. Ohio	11/13	*	33	2.5	0-0	6-8	6-5-11	2	1	0	2	2	10
at Coastal Carolina	11/21	*	20	1.1	0-0	2-3	0-1-1	4	0	3	0	0	4
vs. #17 Villanova	11/24	*	26	2.5	0-0	2-3	4-3-7	3	0	1	1	1	6
Maryland-Eastern Shore	12/3	*	23	1.5	0-0	0-0	3-10-13	2	0	4	5	2	2
#12 Arizona	12/3	*	23 36	6-8	0-0	5-7	3-10-13	1	1	0	5 5	1	17
#18 Butler	12/10	*	30 31	0-o 4-6	0-0	0-1	3-10-13	3	1	1	3	0	8
vs. UT Martin	12/10	*	19	3-4	0-0	0-0	3-0-9 4-2-6	ა 2	1	0	ა 2	1	6
Jackson State		*	21	3-4	0-0	4-4	5-8-13	0	1	0	0	0	10
	12/30	*	21 29	3-3 2-6	0-0	1-1	6-6-12	3		0	4	-	
Texas at #22 Texas Tech	1/4 1/7	*	29 30	2-6 4-7	0-0	1-1	7-3-10	ა ვ	0 0	0	2	0 0	5 9
		*				. –		-	-	•	_	-	
at #3 Kansas	1/11	*	31	6-12	0-0	1-2 2-4	1-4-5	3	0	0	1	1	13
lowa State	1/15	*	27	6-8	0-0		6-5-11	1	0	0	2	1	14
at Oklahoma State	1/18	*	25	6-8	0-0	5-6	3-1-4	4	0	2	4	2	17
Oklahoma	1/20		29	6-8	0-0	0-1	6-9-15	3	1	1	1	0	12
at Florida	1/25	*	35	4-8	0-0	1-1	2-5-7	2	0	2	1	1	9
at Iowa State	1/29	*	25	5-6	0-0	2-2	3-6-9	4	0	0	3	0	12
TCU	2/1	*	33	3-6	0-0	6-8	4-7-11	3	0	1	6	0	12
at Kansas State	2/3	*	23	3-8	0-0	3-5	2-3-5	4	0	1	0	0	9
Oklahoma State	2/8												
at Texas	2/10												
West Virginia	2/15												
at Oklahoma	2/18												
Kansas	2/22												
Kansas State	2/25												
at TCU	2/29												
Texas Tech	3/2												

GILLESPIE	'S CAR	LETON STAT	TS														
YEAR	GP-GS	MIN-AVG	FG-A	PCT	3FG-A	PCT	FT-A	PCT	OFF-DEF-TOT	AVG	PF-D	Α	TO	В	S	TP	AVG
2015-16 (FR.)	4-0	16-4.0	1-2	.500	0-0	.000	2-8	.250	0-7-7	1.8	2-0	1	0	2	1	4	1.0
2016-17 (SO.)	27-23	616-22.8	117-220	.532	0-0	.000	35-60	.583	72-152-224	8.3	75-3	22	37	69	15	269	10.0
CAREER	31-23	632-20.4	118-222	.532	0.0	.000	37-68	.544	72-159-231	7.5	77-3	23	37	71	16	273	8.8
GILLESPIE	'S BAY	LOR STATS															
GILLESPIE YEAR	'S BAY GP-GS	LOR STATS MIN-AVG	FG-A	PCT	3FG-A	PCT	FT-A	PCT	OFF-DEF-TOT	AVG	PF-D	А	TO	В	S	TP	AVG
	GP-GS			PCT .652	3FG-A 0-0	PCT .000	FT-A 17-32	PCT .531	OFF-DEF-TOT 55-59-114	AVG 4.4	PF-D 71-2	A 9	T0 26	B 28	S	TP 137	AVG 5.3
YEAR	GP-GS) 26-11	MIN-AVG	FG-A														
YEAR 2018-19 (RJR.	GP-GS) 26-11	MIN-AVG 476-18.3	FG-A 60-92	.652	0-0	.000	17-32	.531	55-59-114	4.4	71-2	9	26	28	17	137	5.3

317

at West Virginia



24 — MATTHEW MAYER

AUSTIN, TEXAS (WESTLAKE HS)

SEASON HIGHS

Points: - 12 vs. Maryland Eastern Shore (12/3/19)

FG: — 5 vs. Maryland Eastern Shore (12/3/19)

FGA: - 9 vs. Maryland Eastern Shore (12/3/19)

3FG: - 2 vs. Central Arkansas (11/5/19); vs. UMES (12/3/19)

3FGA: - 3, three times

FT: - 3 at Oklahoma State (1/18/20); vs. Oklahoma (1/20/20)

FTA: - 4 vs. Jackson State (12/30/19); at Oklahoma State (1/18/20)

Rebounds: - 5 vs. Maryland Eastern Shore (12/3/19)

Assists: - 4 vs. Texas State (11/15/19)

Turnovers: - 3 vs. Texas State (11/15/19); at Texas Tech (1/7/20)

Blocks: - 1 three times

Steals: - 3 vs. Texas State (11/15/19)

Minutes Played: - 17 vs. Texas (1/4/20); at Texas Tech (1/7/20)

CAREER HIGHS

Points: - 18 vs. Nicholls (11/16/18)

FG: - 7 vs. Nicholls (11/16/18)

FGA: - 12 vs. Nicholls (11/16/18)

3FG: - 3 vs. Nicholls (11/16/18)

3FGA: - 6 vs. Nicholls (11/16/18)

FT: -5, three times

FTA: - 8 at Texas Tech (2/16/19)

Rebounds: - 7 vs. Ole Miss (11/23/18)

Assists: - 4 vs. Texas State (11/15/19)

Turnovers: - 5 vs. Ole Miss (11/23/18) Blocks: - 2 vs. Alabama (1/26/19)

Steals: - 4 at Oklahoma (1/28/19)

MISCELLANEOUS

Minutes Played: - 30 vs. Ole Miss (11/23/18)

G/F • 6-9 • 210 • SO. • 1L

OPPONENT	DATE
Central Arkansas	11/5
vs. Washington	11/8
Texas State	11/15
vs. Ohio	11/21
at Coastal Carolina	11/22
vs. #17 Villanova	11/24
Maryland-Eastern Shore	12/3
#12 Arizona	12/7
#18 Butler	12/10
vs. UT Martin	12/18
Jackson State	12/30
Texas	1/4
at #22 Texas Tech	1/7
at #3 Kansas	1/11
Iowa State	1/15
at Oklahoma State	1/18
Oklahoma	1/20
at Florida	1/25
at Iowa State	1/29
TCU	2/1
at Kansas State	2/3
Oklahoma State	2/8
at Texas	2/10
West Virginia	2/15
at Oklahoma	2/18
Kansas	2/22
Kansas State	2/25
at TCU	2/29
Texas Tech	3/2
at West Virginia	3/7

2010 20 CAME BY CAME

19-20 CAREER BU RECORD **Double-Figure Points:** 2 7 4-3 5+ Assists: Led team in Points: 1 1-0 Led team in Rebounds: 0-1 Led team in Blocks: 2-1 3 Led team in Assists: 1-0 Led team in Bench Points: 12 6-6


MAYER NOTEBOOK	
 Sophomore wing with length, range and quick release, provides instant offense off bench 	

. Played off bench in 54 of 55 games during BU career, including 32 games with double-digit minutes, 7 double-digit scoring games

- Saw 8 first-half minutes and posted 5 points, 3 assists and 0 turnovers vs. TCU (2/1); alley-oop dunk and buzzer-beater 3-pointer
- Played season-high 17 minutes off bench in back-to-back Big 12 games vs. Texas (1/4) and at Texas Tech (1/7)
- Scored 10 first-half points off bench in 2 straight games finished with 12 pts vs. UMES and 10 vs. Villanova
- Had strong floor game with career-high 4 assists and 3 steals in 14 minutes off bench vs. Texas State (11/15/19)
- Made both 3-point attempts and had 8 points in 14 minutes off bench in season opener vs. UCA (11/5/19)
- Scored in double-figures off bench in 5 games last season, including 18 vs. Nicholls State, 17 at TCU and 10 at Texas
- Scored 17 points on just 5-of-9 shooting in 14 minutes off bench at TCU (1/5/19)
- Posted game-high 18 points in just 18 minutes off bench vs. Nicholls State (11/16/18)
- Four-star recruit from Austin's Westlake High School, ranked among top-100 recruits nationally in 2018 class
- Helped Westlake to 36-4 record as senior in 2017-18, playing alongside Xavier's Keonte Kennedy and Texas' Brock Cunningham
- Committed to Baylor in June 2017, more than a year prior to enrolling at BU

ZU19-ZU GAME													
OPPONENT	DATE	GS	MIN	FG	3FG	FT	OR-DR-TR	PF	Α	T	В	S	PTS
Central Arkansas	11/5		14	3-7	2-2	0-0	0-2-2	1	0	0	0	0	8
vs. Washington	11/8		2	0-1	0-1	0-0	0-0-0	2	0	0	0	0	0
Texas State	11/15		14	0-2	0-0	0-0	1-1-2	1	4	3	1	3	0
vs. Ohio	11/21		5	0-2	0-1	0-0	0-0-0	0	0	0	0	0	0
at Coastal Carolina	11/22		6	2-2	1-1	1-2	0-0-0	0	0	0	0	0	6
vs. #17 Villanova	11/24		11	4-6	1-2	1-2	1-2-3	2	1	0	0	0	10
Maryland-Eastern Shore	12/3		16	5-9	2-3	0-0	3-2-5	1	0	0	0	0	12
#12 Arizona	12/7		6	0-2	0-1	0-0	2-1-3	4	1	2	0	1	0
#18 Butler	12/10		9	1-3	0-1	0-0	0-0-0	1	1	0	0	0	2
vs. UT Martin	12/18		16	2-8	1-3	0-0	2-0-2	2	1	1	0	1	5
Jackson State	12/30		12	2-3	0-0	1-4	2-0-2	1	0	1	0	0	5
Texas	1/4		17	3-5	1-1	0-0	1-0-1	2	2	0	0	1	7
at #22 Texas Tech	1/7		17	2-7	1-3	0-0	0-2-2	1	2	3	0	0	5
at #3 Kansas	1/11		8	0-0	0-0	0-0	0-2-2	0	1	2	0	2	0
Iowa State	1/15		9	0-3	0-1	0-0	0-1-1	1	0	0	0	0	0
at Oklahoma State	1/18		14	1-3	1-2	3-4	0-2-2	2	2	0	0	0	6
Oklahoma	1/20		11	0-4	0-1	3-3	0-2-2	0	0	0	0	0	3
at Florida	1/25		9	2-3	1-1	0-0	0-1-1	0	0	1	1	0	5
at Iowa State	1/29		8	0-2	0-0	0-0	1-1-2	2	0	1	1	0	0
TCU	2/1		10	2-5	1-2	0-0	0-1-1	0	3	1	0	0	5
at Kansas State	2/3		9	0-0	0-0	0-0	0-2-2	0	1	0	0	0	0
Oklahoma State	2/8												
at Texas	2/10												
West Virginia	2/15												
at Oklahoma	2/18												
Kansas	2/22												
Kansas State	2/25												
at TCU	2/29												
Texas Tech	3/2												
at West Virginia	3/7												

MAYER'S	CAREER	STATS															
YEAR	GP-GS	MIN-AVG	FG-A	PCT	3FG-A	PCT	FT-A	PCT	OFF-DEF-TOT	AVG	PF-D	Α	TO	В	S	TP	AVG
2018-19 (FR.)	33-0	388-11.8	51-154	.331	20-65	.308	31-47	.660	24-42-66	2.0	34-0	26	25	8	17	153	4.6
2019-20 (SO.)	21-0	223-10.6	29-77	.377	12-26	.462	9-15	.600	13-22-35	1.7	23-0	19	15	3	8	79	3.8
CARFER	54.0	611.113	80.231	346	32.91	352	40.62	645	37-64-101	1 9	57.0	45	4 0	11	25	232	43



45 — DAVION MITCHELL

G • 6-2 • 195 • RSO. • SQ HINESVILLE, GA. (AUBURN)

SEASON HIGHS

Points: — 19 vs. UT Martin (12/18/19)

FG: — 9 vs. UT Martin (12/18/19)

FGA: - 13 at Coastal Carolina (11/22/19); at Florida (1/25/20)

3FG: -3 vs. Oklahoma (1/20/20)

3FGA: - 7 at Coastal Carolina (11/22/19); vs. Oklahoma (1/20/20)

FT: - 7 at Florida (1/25/20) FTA: - 8 at Florida (1/25/20)

Rebounds: -5, four times

Assists: — 7 at Kansas State (2/3/20)

Turnovers: -4 vs. Butler (12/10/19); at Texas Tech (1/7/20)

Blocks: – 1, seven times **Steals:** – 4 three times

Minutes Played: - 38 at Coastal Carolina (11/22/19)

CAREER HIGHS

Points: - 19 vs. UT Martin (12/18/19)

FG: - 9 vs. UT Martin (12/18/19)

FGA: - 13 at Coastal Carolina (11/22/19); at Florida (1/25/20)

3FG: -3 vs. Oklahoma (1/20/20)

3FGA: — 7 at Coastal Carolina (11/22/19); vs. Oklahoma (1/20/20)

FT: — 7 at Florida (1/25/20) **FTA:** — 8 at Florida (1/25/20) **Rebounds:** — 5, four times

Assists: - 7 at Kansas State (2/3/20)

Turnovers: — 4, three times (1 at AU, 2 at BU)

Blocks: — 1, eight times (1 at AU, 7 at BU)

Steals: - 4, three times

Minutes Played: - 38 at Coastal Carolina (11/22/19)

* - while at Auburn

Led team in Blocks:

MISCELLANEOUS **BU RECORD** 19-20 **Double-Figure Points:** 11 11-0 5+ Assists: 6 6-0 Led team in Points: 2 2-0 Led team in Rebounds: 1-0 Led team in Assists: 9-0

MITCHELL NOTEBOOK

- Lightning quick redshirt sophomore point guard, sat out last season after transferring to Baylor from Auburn
- Has started all 21 games at Baylor after coming off bench in all 34 games as freshman at Auburn in 2017-18
- Last 12 Games: 11.1 ppg, 3.3 apg, 1.8 spg; shooting 46% (49-of-107) from field, 40% (16-40) on 3FGs in 31.3 minutes/game
- Averaging 10.8 ppg over last 17 games after posting 4.0 ppg over first 38 collegiate games
- Made a 3-pointer in 15 of last 17 games; 37% 3FGs (23-62) over last 17 games after 26% over first 38 collegiate games (17-65)
- Double-figure scoring in 9 of last 12 games (11.1 ppg) after doing so in 4 of previous 43 collegiate games (2 of 34 at Auburn)
- Helped Bears claim Myrtle Beach Invitational title by averaged 12.3 points, 2.7 assists and 1.3 steals over 3 games
- Posted career-high 7 assists to go with 13 points and 2 steals in win at Kansas State (2/3/20)
- Team-high 14 points in win at No. 22 Texas Tech (1/7/20), went 6-of-10 from field and 2-of-2 from 3-point range
- Led team with career-highs of 19 points and 4 steals, added 4 assists with 0 turnovers in win over UT Martin (12/18/19)
- Recorded then career highs of 15 points, 6 assists, 3 steals and 38 minutes in win at Coastal Carolina (11/22/19)
- Scored 13 points against No. 17 Villanova in Myrtle Beach Invitational championship game (11/24/19)
- Teams are 32-1 in games in which he's played 20+ minutes (12-0 at Auburn, 20-1 at Baylor)
- Came off bench in all 34 games as freshman at Auburn in 2017-18, helping Tigers to 26-8 record and SEC title
- Consensus 4-star recruit, ranked as high as No. 33 nationally in 2017 class by 247Sports
- Ranked 2nd on Auburn team with .566 2-point FG percentage and 18.4 assist rate in 2017-18
- · Has team-high 41-inch max vertical, 33.5-inch no-step vertical

2019-20 GAME	-BY-G	AME											
OPPONENT	DATE	GS	MIN	FG	3FG	FT	OR-DR-TR	PF	Α	T	В	S	PTS
Central Arkansas	11/5	*	24	3-6	1-4	0-3	0-1-1	3	5	1	0	1	7
vs. Washington	11/8	*	30	1-5	1-3	0-0	0-1-1	1	4	3	0	1	3
Texas State	11/15	*	28	2-5	0-3	4-7	1-2-3	2	0	1	1	1	8
vs. Ohio	11/21	*	31	4-7	0-3	1-1	0-3-3	3	2	1	1	0	9
at Coastal Carolina	11/22	*	38	4-13	2-7	5-6	0-2-2	3	6	1	0	3	15
vs. #17 Villanova	11/24	*	30	5-10	1-2	2-4	0-1-1	4	2	2	1	1	13
Maryland-Eastern Shore	12/3	*	24	2-6	1-3	3-5	1-4-5	2	4	2	0	1	8
#12 Arizona	12/7	*	33	2-9	2-4	0-0	0-1-1	4	2	3	1	1	6
#18 Butler	12/10	*	36	2-9	1-6	1-2	1-1-2	2	3	4	0	2	6
vs. UT Martin	12/18	*	26	9-12	1-2	0-0	0-3-3	2	4	0	0	4	19
Jackson State	12/30	*	25	5-6	2-3	2-2	0-1-1	4	5	2	0	3	14
Texas	1/4	*	23	1-5	1-2	0-0	0-5-5	4	3	2	0	1	3
at #22 Texas Tech	1/7	*	31	6-10	2-2	0-0	1-3-4	3	0	4	0	1	14
at #3 Kansas	1/11	*	36	4-10	2-5	0-0	0-2-2	1	1	2	0	1	10
Iowa State	1/15	*	35	6-11	2-5	3-3	0-3-3	3	6	2	1	0	17
at Oklahoma State	1/18	*	31	0-5	0-3	0-0	1-4-5	1	0	3	0	0	0
Oklahoma	1/20	*	32	5-12	3-7	0-0	1-3-4	3	1	2	1	1	13
at Florida	1/25	*	36	2-13	1-5	7-8	1-0-1	3	6	3	0	1	12
at Iowa State	1/29	*	32	4-10	0-2	2-2	0-5-5	3	3	1	1	4	10
TCU	2/1	*	36	2-6	1-2	3-4	0-4-4	3	4	1	0	4	8
at Kansas State	2/3	*	32	5-7	1-2	2-4	0-1-1	5	7	2	0	2	13
Oklahoma State	2/8												
at Texas	2/10												
West Virginia	2/15												
at Oklahoma	2/18												
Kansas	2/22												
Kansas State	2/25												
at TCU	2/29												

MITCHEL	L'S AUB	URN STATS															
YEAR	GP-GS	MIN-AVG	FG-A	PCT	3FG-A	PCT	FT-A	PCT	OFF-DEF-TOT	AVG	PF-D	Α	TO	В	S	TP	AVG
2017-18 (FR.)	34-0	582-17.1	45-105	.429	15-52	.288	21-31	.677	9-30-39	1.1	73-1	63	38	1	18	126	3.7
MITCHEL	L'S BAY	LOR STATS															
YEAR	GP-GS	MIN-AVG	FG-A	PCT	3FG-A	PCT	FT-A	PCT	OFF-DEF-TOT	AVG	PF-D	Α	TO	В	S	TP	AVG
2019-20 (RSO	.) 21-21	649-30.9	74-177	.418	25-75	.333	35-51	.686	7-50-57	2.7	59-1	68	42	7	33	208	9.9
NCAA CAREE	R 55-21	1231-22.4	119-282	.422	40-127	.315	56-82	.683	16-80-96	1.7	132-2	131	80	8	51	334	6.1

3/2

317

Texas Tech

1-0

at West Virginia



13 — JACKSON MOFFATT G/F • 6-6 • 210 • RFR. • SQ MAGNOLIA, TEXAS (MAGNOLIA HS)

SEASON/CAREER HIGHS

Points: -FG: -

FGA: — 2 vs. Central Arkansas (11/5/19)

3FG: -

3FGA: - 2 vs. Central Arkansas (11/5/19)

FT: -

FTA: –

Rebounds: - 1 vs. Central Arkansas (11/5/19)

Assists: – Turnovers: –

numovers.

Blocks: -

Steals: - 1 vs. Maryland Eastern Shore (12/3/19)

Minutes Played: -3, three times


MISCELLANEOUS		
	19-20	BU RECORD
Double-Figure Points:	_	_
Double-Figure Rebounds:	_	_
Double-Doubles:	_	_
5+ Assists:	_	_
Led team in Points:	-	_
Led team in Rebounds:	_	_
Led team in Blocks:	_	_
Led team in Assists:	_	_

MOFFATT NOTEBOOK

- Redshirt freshman walk-on wing from Magnolia High School, played on practice squad last season
- Has appeared in 4 games this season, totaling 1 rebound and 1 steal in 10 minutes
- Made collegiate debut with 3 minutes off bench in season opener vs. Central Arkansas (11/5)
- Scored 2,066 points during prep career, becoming Magnolia's all-time leading scorer
- Named 2018 District 20-5A Offensive MVP after averaging 25.5 points and 8.0 rebounds
- 3-time first-team All-District 20-5A honoree and 2-time TABC All-Region selection
- Holds MHS record for single-game scoring with 45-point game

2019-20 GAME	-BY-G/	ME											
OPPONENT	DATE	GS	MIN	FG	3FG	FT	OR-DR-TR	PF	Α	T	В	S	PTS
Central Arkansas	11/5		3	0-2	0-2	0-0	0-1-1	0	0	0	0	0	0
vs. Washington	11/8			DNP									
Texas State	11/15			DNP									
vs. Ohio	11/21		1	0-0	0-0	0-0	0-0-0	0	0	0	0	0	0
at Coastal Carolina	11/22			DNP									
vs. #17 Villanova	11/24			DNP									
Maryland-Eastern Shore	12/3		3	0-2	0-2	0-0	0-0-0	0	0	0	0	1	0
#12 Arizona	12/7			DNP									
#18 Butler	12/10			DNP									
vs. UT Martin	12/18		3	0-1	0-1	0-0	0-0-0	1	0	0	0	0	0
Jackson State	12/30			DNP									
Texas	1/4			DNP									
at #22 Texas Tech	1/7			DNP									
at #3 Kansas	1/11			DNP									
Iowa State	1/15			DNP									
at Oklahoma State	1/18			DNP									
Oklahoma	1/20			DNP									
at Florida	1/25			DNP									
at Iowa State	1/29			DNP									
TCU	2/1			DNP									
at Kansas State	2/3			DNP									
Oklahoma State	2/8												
at Texas	2/10												
West Virginia	2/15												
at Oklahoma	2/18												
Kansas	2/22												
Kansas State	2/25												
at TCU	2/29												
Texas Tech	3/2												
at West Virginia	3/7												

MOFFATT'	S CARE	ER STATS															
YEAR	GP-GS	MIN-AVG	FG-A	PCT	3FG-A	PCT	FT-A	PCT	OFF-DEF-TOT	AVG	PF-D	Α	TO	В	S	TP	AVG
2019-20 (RFR.)	4-0	10-2.5	0-5	.000	0-5	.000	0-0	.000	0-1-1	0.3	1-0	0	0	0	1	0	0.0
CAREER	4-0	10-2.5	0-5	.000	0-5	.000	0.0	.000	0-1-1	0.3	1-0	0	0	0	1	0	0.0



15 - OBIM OKEKE G • 6-0 • 225 • SR. • 1L LAS VEGAS, NEV. (BISHOP GORMAN HS)

SEASON HIGHS

Points:

FG: -

FGA: -2 vs. UMES (12/3/19); vs. UT Martin (12/18/19)

3FGA: - 2 vs. UMES (12/3/19); vs. UT Martin (12/18/19)

FT: -FTA: -

Rebounds: - 2 vs. Central Arkansas (11/5/19); vs. UMES (12/3/19)

Assists: - 3 vs. Maryland Eastern Shore (12/3/19)

Turnovers: — 1 vs. Maryland Eastern Shore (12/3/19)

Blocks: -

Steals: - 1 vs. Central Arkansas (11/5/19)

 $\label{eq:minutes Played: 12/3/19} \textbf{Minutes Played:} - 8 \text{ vs. Maryland Eastern Shore (12/3/19)}$

CAREER HIGHS

Points: - 3, three times

FG: -1, five times

 $\mathbf{FGA:} - 3 \ vs. \ Texas \ Southern \ (12/14/17); \ at \ Texas \ Tech \ (2/16/19)$

3FG: -1, three times **3FGA**: -2, six times

FT: -

FTA: -

Rebounds: - 2 vs. Savannah State (12/17/17); vs. UMES (12/3/19)

Assists: - 3 vs. Maryland Eastern Shore (12/3/19)

Turnovers: - 2 vs. Southern (12/20/17)

Blocks: -

Steals: - 1, four times

Minutes Played: - 10 vs. Kansas State (2/9/19)

MISCELLANEOUS 19-20 **BU RECORD** Double-Figure Points: Led team in Points: Led team in Rebounds: Led team in Assists:

OKEKE NOTEBOOK

- Senior former walk-on guard, played 3 seasons on Baylor football team before switching to MBB after 2017 FB season
- Has played in 5 games this season, totaling 5 assists, 5 rebounds and 1 steal in 18 minutes
- Came off bench to play 9 games last season, including 2 conference games with 9+ minutes as back-up point guard
- Has appeared in 21 games during BU basketball career, totaling 13 points, 10 rebounds, 8 assists and 4 steals in 71 minutes
- Played career-high 10 minutes vs. K-State (2/9/19), filling in as back-up point guard with Mason and McClure injured
- Made Baylor MBB debut vs. Sam Houston State on Dec. 4, 2017, just 10 days after finishing football season
- · Played in 5 football games during 2 seasons of action with Baylor football as running back and kick returner
- Won 5 state titles at Bishop Gorman HS in Las Vegas, 3 in basketball and 2 in football

OPPONENT	DATE	GS	MIN	FG	3FG	FT	OR-DR-TR	PF	Α	Т	В	S	PTS
Central Arkansas	11/5		4	0-1	0-1	0-0	0-2-2	0	2	0	0	1	0
vs. Washington	11/8			DNP									
Texas State	11/15			DNP									
vs. Ohio	11/21		1	0-0	0-0	0-0	0-0-0	0	0	0	0	0	0
at Coastal Carolina	11/22			DNP									
vs. #17 Villanova	11/24			DNP									
Maryland-Eastern Shore	12/3		8	0-2	0-2	0-0	0-2-2	1	3	1	0	0	0
#12 Arizona	12/7			DNP									
#18 Butler	12/10			DNP									
vs. UT Martin	12/18		3	0-2	0-2	0-0	0-0-0	1	0	0	0	0	0
Jackson State	12/30		2	0-1	0-0	0-0	0-1-1	0	0	0	0	0	0
Texas	1/4			DNP									
at #22 Texas Tech	1/7			DNP									
at #3 Kansas	1/11			DNP									
lowa State	1/15			DNP									
at Oklahoma State	1/18			DNP									
Oklahoma	1/20			DNP									
at Florida	1/25			DNP									
at Iowa State	1/29			DNP									
TCU	2/1			DNP									
at Kansas State	2/3			DNP									
Oklahoma State	2/8												
at Texas	2/10												
West Virginia	2/15												
at Oklahoma	2/18												
Kansas	2/22												
Kansas State	2/25												
at TCU	2/29												
Texas Tech	3/2												
at West Virginia	3/7												

OKEKE'S (CAREER	STATS															
YEAR	GP-GS	MIN-AVG	FG-A	PCT	3FG-A	PCT	FT-A	PCT	OFF-DEF-TOT	AVG	PF-D	Α	TO	В	S	TP	AVG
2017-18 (SO.)	7-0	21-3.0	1-8	.125	1-7	.143	0-0	.000	1-1-2	0.3	1-0	3	3	0	1	3	0.4
2018-19 (JR.)	9-0	32-3.6	4-11	.364	2-9	.222	0-0	.000	1-2-3	0.3	7-0	0	2	0	2	10	1.1
2019-20 (SR.)	5-0	18-3.6	0-6	.000	0-5	.000	0-0	.000	0-5-5	1.0	2-0	5	1	0	1	0	0.0
CAREER	21-0	71-3.4	5-25	.200	3-21	.143	0-0	.000	2-8-10	0.5	10-0	8	6	0	4	13	0.6



31 — MACIO TEAGUE G • 6-3 • 195 • RJR. • SQ CINCINNATI, OHIO (UNC ASHEVILLE)

Points: — 21 at Coastal Carolina (11/22/19); vs. Texas (1/4/20)

FG: - 7 vs. Central Arkansas (11/5/19); vs. TCU (2/1/20)

FGA: - 16 vs. Texas (1/4/20)

3FG: - 5 vs. TCU (2/1/20)

3FGA: — 10 at Coastal Carolina (11/22/19)

FT: - 9 vs. Arizona (12/7/19); vs. Texas (1/4/20)

FTA: - 10 vs. Arizona (12/7/19)

Rebounds: - 10 vs. Central Arkansas (11/5/19)

Assists: -5, three times

Turnovers: - 4 vs. Arizona (12/7/19); vs. Jackson State (12/30/19)

Blocks: -1, four times

Steals: - 3 vs. Texas State (11/15/19); vs. Oklahoma (1/20/20)

Minutes Played: - 37 vs. Texas (1/4/20); at Florida (1/25/20)

CAREER HIGHS

Points: - 36 at Campbell (2/1/18)*

FG: — 14 at Campbell (2/1/18)*

FGA: - 24 vs. USC (3/13/18)*

3FG: — 7 at Campbell (2/1/18)* **3FGA:** — 15 at Campbell (2/1/18)*

FT: - 12 at Charleston Southern (1/14/17)*

FTA: - 14 vs. High Point (1/27/18)*

Rebounds: - 11 at UNC Greensboro (12/19/17)*

Assists: - 8 vs. Wofford (11/26/17)*

Turnovers: — 8 at Rhode Island (11/10/17)* **Blocks:** — 1, 15 times (11 at UNCA, 4 at BU)

Steals: — 5 at Coastal Carolina (12/3/16)*

Minutes Played: - 49 vs. USC (3/13/18)*

* - while at UNC Asheville

MISCELLANEOUS **BU RECORD** 19-20 **Double-Figure Points:** 17 17-0 **Double-Figure Rebounds:** 1 1-0 Double-Doubles: 1-0 20+ Points 2-0 2 5+ Assists: 2-1 Led team in Points: 8-0 Led team in Rehounds: 3-0 3 Led team in Blocks: 1-0 Led team in Assists: 2-1

TEAGUE NOTEBOOK

- Redshirt junior guard, sat out last season as transfer from UNC Asheville; played on practice squad
- Made at least one 3-pointer in 44 of last 46 games played, including 36 of 46 games with 2+ 3FGs
- Played in all 88 career games (87 starts) during 3-season collegiate career (2017-18 at UNCA, 2020 at BU)
- Named Big 12 co-Newcomer of the Week (1/13/20) after leading Bears to wins at No. 22 Texas Tech and at No. 3 Kansas
- Has led team in scoring in 4 of last 5 games, posting 15+ points in all 5 games (16.2 ppg)
- Made season-high 5-of-8 from 3-point range on way to 19 points and 6 rebounds in win over TCU (2/1/20)
- Led team with 16 points and added 6 rebounds and 3 assists in Big 12/SEC Challenge win at Florida (1/25/20)
- Scored game-high 21 points and added 6 rebounds in first Big 12 game vs. Texas (1/4/20)
- Led team with 19 points, including 9-of-10 at FT line, in win over No. 12 Arizona (12/7/19)
- Had 4th career double-double with 18 points and 10 rebounds in Baylor debut vs. Central Arkansas (11/5/19)
- Has 7 career games with 6+ made 3FGs, 12 games with 5+ made 3FGs and 36 games with 3+ made 3FGs
- Scored in double-figures in 17 of 21 games this season and in 71 of 88 games during collegiate career
- Earned Myrtle Beach Invitational All-Tournament honors after leading Bears with 18.7 points per game (17+ points all 3 games)
 Career .413 3-point shooter, averaging 2.4 made 3s per games (212-of-513 over 88 games)
- Two-time first-team All-Big South honoree at UNC Asheville, 3x Big South Player of the Week
- Scored 1,078 points over 2 seasons at UNCA, 4th player in Big South history to reach 1k as soph.
- Played all 68 games (67 starts) at UNCA, scored in double-figures 54 times, had 20 games with 20+ pts
- Made nearly 3 treys per game (2.85) as sophomore at UNC Asheville in 2017-18

0040 00 04145	DV O												
2019-20 GAME	·BY-G/	AWIE											
OPPONENT	DATE	GS	MIN	FG	3FG	FT	OR-DR-TR	PF	Α	T	В	S	PTS
Central Arkansas	11/5	*	29	7-12	4-6	0-0	1-9-10	2	3	3	0	1	18
vs. Washington	11/8	*	30	3-8	1-6	1-2	1-4-5	1	5	3	0	1	8
Texas State	11/15	*	34	5-13	2-6	0-0	1-1-2	0	5	2	0	3	12
vs. Ohio	11/21	*	30	5-11	3-5	4-5	2-2-4	3	0	2	0	1	17
at Coastal Carolina	11/22	*	34	6-14	3-10	6-6	0-2-2	1	2	0	0	0	21
vs. #17 Villanova	11/24	*	32	5-9	4-6	4-4	0-3-3	1	1	0	0	0	18
Maryland-Eastern Shore	12/3	*	27	3-9	1-6	3-4	1-6-7	0	5	1	0	1	10
#12 Arizona	12/7	*	31	4-12	2-8	9-10	5-2-7	0	1	4	1	2	19
#18 Butler	12/10	*	31	3-12	1-8	3-4	1-3-4	0	2	2	0	0	10
vs. UT Martin	12/18	*	28	5-10	2-5	0-1	0-3-3	1	2	0	0	1	12
Jackson State	12/30	*	27	5-11	3-6	3-5	1-4-5	1	2	4	0	2	16
Texas	1/4	*	37	5-16	2-7	9-9	0-6-6	1	1	1	1	1	21
at #22 Texas Tech	1/7	*	35	2-4	0-2	3-4	0-2-2	1	1	0	0	0	7
at #3 Kansas	1/11	*	35	6-10	3-5	1-1	2-5-7	2	3	0	0	0	16
Iowa State	1/15	*	32	0-7	0-2	2-2	2-6-8	1	1	2	1	1	2
at Oklahoma State	1/18	*	32	2-9	1-6	4-4	1-4-5	1	1	0	0	0	9
Oklahoma	1/20	*	35	4-13	2-9	6-7	0-1-1	0	2	1	0	3	16
at Florida	1/25	*	37	5-12	2-6	4-4	0-6-6	2	3	0	1	0	16
at Iowa State	1/29	*	35	6-14	2-8	1-2	2-2-4	1	2	0	0	2	15
TCU	2/1	*	36	7-13	5-8	0-0	1-5-6	1	0	0	0	1	19
at Kansas State	2/3	*	36	4-9	2-6	5-8	0-4-4	2	3	3	0	2	15
Oklahoma State	2/8												
at Texas	2/10												
West Virginia	2/15												

TEAGUE'S	S UNC AS	SHEVILLE S	TATS														
YEAR	GP-GS	MIN-AVG	FG-A	PCT	3FG-A	PCT	FT-A	PCT	OFF-DEF-TOT	AVG	PF-D	Α	TO	В	S	TP	AVG
2016-17 (FR.)	33-32	1124-34.1	169-361	.468	70-154	.455	101-114	.886	18-133-151	4.6	46-0	90	31	7	36	509	15.4
2017-18 (SO.)	34-34	1200-35.3	181-433	.418	97-228	.425	110-127	.866	17-132-149	4.4	57-0	85	70	4	54	569	16.7
CAREER	67-66	2324-34.7	350-794	.441	167-382	.437	211-241	.876	35-265-300	4.5	103-0	175	101	11	90	1078	16.1
TEAGUE'S	S BAYLO	R STATS															
VEAD	00.00	B 4181 A 1/O	=0.4	DOT	050.4	DOT		DOT	0 = = = = = = = = = = = = = = = = = = =	4110	DE D		=0		_	-	4110

2/18

2/22

2/25

2/29

3/2

317

at Oklahoma

Kansas State

Texas Tech

at West Virginia

Kansas

at TCU

													_	_		
2019-20 (RJR.) 21-21	683-32.5	92-228	.404	45-131	.344	68-82	.829	21-80-101	4.8	22-0	45	28	4	22	297	14.1
NCAA CAREER 88-87	3007-34.2	442-1022	.432	212-513	.413	279-323	.864	56-345-401	4.6	125-0	220	129	15	112	1375	15.6



0 - FLO THAMBA

F • 6-10 • 240 • SO. • 1L

KINSHASA, CONGO (MOUNTAIN MISSION SCHOOL)

SEASON HIGHS

Points: — 11 vs. UT Martin (12/18/19)

FG: - 4 vs. UT Martin (12/18/19)

FGA: -4, three times 3FG: -

3FGA: -

FT: - 3 vs. Texas State (11/15/19); vs. UT Martin (12/18/19)

FTA: - 6 vs. UT Martin (12/18/19) **Rebounds:** - 8 vs. UT Martin (12/18/19)

Assists: - 2 vs. Central Arkansas (11/5/19)

Turnovers: - 1, five times

Blocks: - 4 vs. UT Martin (12/18/19)

Steals: -

Minutes Played: - 21 vs. UT Martin (12/18/19)

CAREER HIGHS

Points: - 11 vs. UT Martin (12/18/19)

FG: - 4 vs. UT Martin (12/18/19)

FGA: - 5 vs. Kansas (1/12/19)

3FG: -3FGA: -

FT: -3, four times

FTA: - 6 vs. UT Martin (12/18/19)

Rebounds: - 8 vs. UT Martin (12/18/19)

Assists: - 3 vs. TCU (2/2/19)

Turnovers: -2, seven times Blocks: - 4 vs. UT Martin (12/18/19)

Steals: - 1, six times

Minutes Played: - 21, three times

MISCELLANEOUS 19-20 CAREER BU RECORD Double-Figure Points: 1 1 1-0 Double-Figure Rebounds: Double-Doubles: 2+ Blocks: 7 6-1 Led team in Points: Led team in Rebounds: 1-0 1 Led team in Blocks: 5-2 Led team in Bench Points: 2-0

THAMBA NOTEBOOK

- Sophomore big man with 7-foot-6 wingspan, originally from Kinshasa, Democratic Republic of the Congo
- Played off bench in 14 of 21 games this season, totaling 37 points, 35 rebounds and 9 blocks in 126 minutes
- Made pair of clutch free throws to give Bears 1-point lead with 4:55 left in comeback win at Oklahoma State (1/18/20)
- Recorded career-highs with 11 points (4-4 FGs), 8 rebounds, 4 blocks and 21 minutes vs. UT Martin (12/18/19)
- Came off bench in 33 of 34 games as freshman in 2018-19, including 15 games with double-digit minutes
- Had season-highs of 6 rebounds, 3 assists and 2 blocks in just 14 minutes vs. TCU (2/2/19)
- · Born in Congo, lived in England, France and South Africa, emigated to United States in 2014
- Averaged 14.0 points, 10.0 rebounds and 1.5 blocks as senior at Mountain Mission School in Grundy, Va.
- Late addition to 2018 signing class, ranked No. 243 overall and No. 34 center by 247Sports

2019-20 GAME		AME											
OPPONENT	DATE	GS	MIN	FG	3FG	FT	OR-DR-TR	PF	Α	T	В	S	PTS
Central Arkansas	11/5		11	2-2	0-0	0-1	3-2-5	2	2	1	1	0	4
vs. Washington	11/8			DNP									
Texas State	11/15		10	1-2	0-0	3-4	1-1-2	2	0	0	0	0	5
vs. Ohio	11/21		8	0-0	0-0	0-0	0-2-2	2	0	0	0	0	0
at Coastal Carolina	11/22		4	0-0	0-0	0-0	0-0-0	1	0	0	0	0	0
vs. #17 Villanova	11/24			DNP									
Maryland-Eastern Shore	12/3		17	2-2	0-0	2-3	0-4-4	4	0	1	1	0	6
#12 Arizona	12/7		13	1-4	0-0	2-2	2-2-4	4	0	1	1	0	4
#18 Butler	12/10		9	1-2	0-0	0-2	1-1-2	2	0	0	1	0	2
vs. UT Martin	12/18		21	4-4	0-0	3-6	0-8-8	4	0	1	4	0	11
Jackson State	12/30		12	0-4	0-0	2-4	1-3-4	1	0	0	0	0	2
Texas	1/4		5	0-1	0-0	0-0	1-2-3	0	0	0	1	0	0
at #22 Texas Tech	1/7			DNP									
at #3 Kansas	1/11		4	0-0	0-0	0-0	0-0-0	0	0	0	0	0	0
Iowa State	1/15		4	0-0	0-0	1-2	1-0-1	0	0	0	0	0	1
at Oklahoma State	1/18		3	0-0	0-0	2-2	0-0-0	1	0	0	0	0	2
Oklahoma	1/20			DNP									
at Florida	1/25		5	0-1	0-0	0-0	0-0-0	2	0	1	0	0	0
at Iowa State	1/29			DNP									
TCU	2/1			DNP									
at Kansas State	2/3			DNP									
Oklahoma State	2/8												
at Texas	2/10												
West Virginia	2/15												
at Oklahoma	2/18												
Kansas	2/22												
Kansas State	2/25												
at TCU	2/29												
Texas Tech	3/2												
at West Virginia	3/7												

THAMBA'	S CAREI	R STATS															
YEAR	GP-GS	MIN-AVG	FG-A	PCT	3FG-A	PCT	FT-A	PCT	OFF-DEF-TOT	AVG	PF-D	Α	TO	В	S	TP	AVG
2018-19 (FR.)	33-0	331-10.0	21-39	.538	0-0	.000	16-30	.533	31-41-72	2.2	57-1	11	24	21	6	58	1.8
2019-20 (SO.)	14-0	126-9.0	11-22	.500	0-0	.000	15-26	.577	10-25-35	2.5	25-0	2	5	9	0	37	2.6
CARFER	47.0	457.9 7	32.61	525	0.0	nnn	31.56	554	41.66.107	23	82.1	12	29	30	6	95	2 N



11 - MARK VITAL

G/F • 6-5 • 230 • RJR. • 2L LAKE CHARLES, LA. (ADVANCED PREP INT'L [TEXAS])

SEASON HIGHS

Points: - 11 vs. UT Martin (12/18/19); vs. Iowa State (1/15/20)

FG: -5, three times

FGA: - 10 vs. Washington (11/8/19)

3FG: - 1 vs. Texas State (11/15/19); vs. Butler (12/10/19)

3FGA: - 4 vs. Jackson State (12/30/19) FT: - 4 at Texas Tech (1/7/20)

FTA: — 8 at Texas Tech (1/7/20) Rebounds: - 13 at Texas Tech (1/7/20)

Assists: - 7 at Iowa State (1/29/20)

Turnovers: - 3 vs. Jackson State (12/30/19)

Blocks: - 3 vs. Butler (12/10/19)

Steals: - 4 vs. Jackson State (12/30/19)

Minutes Played: - 38 at Kansas (1/11/20)

CAREER HIGHS

Points: - 17 vs. Gonzaga (3/23/19)

FG: — 7 vs. Gonzaga (3/23/19)

FGA: - 13 vs. Kansas (1/12/19) **3FG**: -1, seven times

3FGA: - 4 vs. Jackson State (12/30/19)

FT: - 7 vs. Texas (2/27/19)

FTA: - 10 vs. Prairie View A&M (11/12/18); vs. Nicholls (11/16/18)

Rebounds: - 17 at Arizona (12/15/18) Assists: - 8 vs. Oklahoma State (1/15/18) **Turnovers:** — 7 vs. Kansas (2/10/18)

Blocks: -3, five times

Steals: - 5 vs. SFA (12/18/18)

Minutes Played: -41 vs. Texas (2/27/19)

MISCELLANEOUS CARFER BU RECORD 19-20 **Double-Figure Points:** 4 23 13-10 Double-Figure Rebounds: 2 11 9-2 Double-Doubles: 2 2-0 5+ Assists: 7-1 8 2+ Blocks 14-5 19 5 Led team in Points: 3 0-3 Led team in Rehounds: Δ 30 21-9 Led team in Assists: 4 17 11-6 Led team in Blocks: 20 13-7 Led team in Bench Points: 7-1

VITAL NOTEBOOK

- High-flying redshirt junior guard/forward from Lake Charles, La., sat out 2016-17 season before debuting in 2017-18
- Named 2019 All-Big 12 honorable mention and selected to Big 12 All-Defensive Team by league's coaches
- Has appeared in team-high 79 consecutive games, only game missed during career was vs. NCCAA team Randall (12/9/17)
- Started 15 games this season (including each of last 13 games), came off bench in 6 of first 8 games of season
- Joined Davion Mitchell to make BU only team with 2 players on 15-member Naismith Defensive Player of the Year Midseason Team
- Started all 34 games last season (11 at 5-spot, 21 at 4-spot, 2 at 3-spot); has started 62 of team's last 72 games
- · Has scored in double-figures 23 times during BU career, has 11 games with double-digit rebounds and 2 double-doubles
- Posted 8 points, 9 rebounds and season-high 7 assists in 31 minutes of win at Iowa State (1/29/20)
- Tied career-high with 3 blocks, including potential go-ahead layup with 1.5 seconds left in win over No. 18 Butler (12/10/19)
- Had career-high 17 points with 8 rebounds in 29 minutes of NCAA Tournament 2nd Round vs. Gonzaga (3/23/19)
- Went perfect 7-for-7 at foul line and posted 13 points, 8 rebounds and 3 assists in 84-83 OT win vs. Texas (2/27/17)
- Posted 2nd career double-double with career-high 15 points, 14 rebounds, 2 assists and 2 blocks in win vs. West Virginia (2/23/19) Had career-high 17 rebounds (9 offensive) in win at Arizona (12/15/18), out-rebounding all 9 Arizona players combined (14 rebounds)
- Career-first double-double with 11 points, 11 rebounds and 5 assists in 29 minutes vs. Nicholls State (11/16/18)
- Played in every game vs. NCAA opponents during Baylor career (lone missed game was vs. Randall in 2017-18)
- Nicknamed "Baby Rico" after former Baylor All-American power forward and fellow Louisianan Rico Gathers
- Committed to Baylor in September 2013, more than two years before signing day

2019-20 GAME	.RV.G	MI:											
OPPONENT	DATE	GS	MIN	FG	3FG	FT	OR-DR-TR	PF	Α	T	В	S	PTS
Central Arkansas	11/5		19	2-7	0-1	2-4	1-4-5	4	1	1	0	0	6
vs. Washington	11/8		23	3-10	0-0	2-2	2-1-3	3	1	0	1	1	8
Texas State	11/15	*	26	3-8	1-3	3-4	4-1-5	1	1	1	2	2	10
vs. Ohio	11/21		23	3-5	0-0	3-6	4-2-6	0	0	1	2	2	9
at Coastal Carolina	11/22		27	5-7	0-1	0-1	5-4-9	2	2	1	1	3	10
vs. #17 Villanova	11/24		26	0-0	0-0	2-2	1-3-4	4	3	2	0	1	2
Maryland-Eastern Shore	12/3	*	27	3-8	0-2	0-3	3-3-6	2	1	2	1	3	6
#12 Arizona	12/7		14	0-1	0-0	0-0	1-6-7	5	3	1	0	2	0
#18 Butler	12/10	*	31	3-7	1-1	0-1	3-2-5	2	2	1	3	1	7
vs. UT Martin	12/18	*	24	5-6	0-0	1-2	2-0-2	2	2	1	1	2	11
Jackson State	12/30	*	27	3-8	0-4	0-2	1-5-6	1	3	3	0	4	6
Texas	1/4	*	26	2-8	0-1	0-1	6-1-7	1	0	1	2	2	4
at #22 Texas Tech	1/7	*	30	2-3	0-0	4-8	4-9-13	3	1	1	0	3	8
at #3 Kansas	1/11	*	38	1-7	0-1	2-2	1-5-6	3	4	0	0	3	4
Iowa State	1/15	*	31	5-9	0-2	1-5	3-4-7	3	1	2	0	2	11
at Oklahoma State	1/18	*	24	0-2	0-0	0-0	2-1-3	2	3	2	0	1	0
Oklahoma	1/20	*	26	1-5	0-1	0-1	4-4-8	2	1	1	2	0	2
at Florida	1/25	*	29	2-3	0-0	0-0	4-6-10	3	0	1	0	0	4
at Iowa State	1/29	*	31	4-6	0-0	0-0	5-4-9	1	7	2	0	1	8
TCU	2/1	*	22	0-0	0-0	1-2	3-1-4	2	2	2	0	0	1
at Kansas State	2/3	*	25	2-2	0-0	1-3	1-5-6	4	4	1	0	3	5
Oklahoma State	2/8												
at Texas	2/10												
West Virginia	2/15												
at Oklahoma	2/18												
Kansas	2/22												
Kansas State	2/25												
at TCU	2/29												
Texas Tech	3/2												

VITAL'S	CAREER	STATS															
YEAR	GP-GS	MIN-AVG	FG-A	PCT	3FG-A	PCT	FT-A	PCT	OFF-DEF-TOT	AVG	PF-D	Α	TO	В	S	TP	AVG
2016-17 (FR	.)	-redshirt-															
2017-18 (RF	R.) 33-18	786-23.8	87-181	.481	1-10	.100	47-93	.505	75-109-184	5.6	73-0	71	68	21	26	222	6.7
2018-19 (RS	0.) 34-34	943-27.7	89-192	.464	4-22	.182	64-121	.529	121-124-245	7.2	99-4	68	61	31	35	246	7.2
2019-20 (RJ	R.) 21-15	549-26.1	49-112	.438	2-17	.118	22-49	.449	60-71-131	6.2	50-1	42	27	15	37	122	5.8
CAREER	88-67	2278-25.9	225-485	.464	7-49	.143	133-263	.506	256-304-560	6.4	222-5	181	156	67	98	590	6.7

317

at West Virginia

2019-20 SEASON STATISTICS



THE STAT CREW SYSTEM Baylor Combined Team Statistics (as of Feb 03, 2020) All games



RECORD:	OVERALL	HOME	AWAY	NEUTRAL
ALL GAMES	20-1	10-0	7-0	3-1
CONFERENCE	9-0	4-0	5-0	0-0
NON-CONFERENCE	11-1	6-0	2-0	3-1

					Total		3-Poir	nt	F-Thro	w		Rebou	ınds									
##	Player	gp-gs	min	avg	fg-fga	fg%	3fg-fga	3fg%	ft-fta	ft%	off	def	tot	avg	pf	dq	а	to	blk	stl	pts	avg
12	Butler, Jared	21-21	611	29.1	112-265	.423	50-133	.376	48-57	.842	10	45	55	2.6	47	1	61	53	4	31	322	15.3
31	Teague, MaCio	21-21	683	32.5	92-228	.404	45-131	.344	68-82	.829	21	80	101	4.8	22	0	45	28	4	22	297	14.1
33	Gillespie, Freddie	21-21	580	27.6	82-142	.577	0-0	.000	47-66	.712	83	107	190	9.0	52	0	10	17	48	20	211	10.0
45	Mitchell, Davion	21-21	649	30.9	74-177	.418	25-75	.333	35-51	.686	7	50	57	2.7	59	1	68	42	7	33	208	9.9
02	Bandoo, Devonte	21-0	520	24.8	60-150	.400	30-70	.429	17-24	.708	22	69	91	4.3	22	0	34	32	1	12	167	8.0
11	Vital, Mark	21-15	549	26.1	49-112	.438	2-17	.118	22-49	.449	60	71	131	6.2	50	1	42	27	15	37	122	5.8
25	Clark, Tristan	16-6	231	14.4	31-67	.463	0-2	.000	11-16	.688	10	27	37	2.3	35	0	6	21	6	3	73	4.6
24	Mayer, Matthew	21-0	223	10.6	29-77	.377	12-26	.462	9-15	.600	13	22	35	1.7	23	0	19	15	3	8	79	3.8
00	Thamba, Flo	14-0	126	9.0	11-22	.500	0-0	.000	15-26	.577	10	25	35	2.5	25	0	2	5	9	0	37	2.6
13	Moffatt, Jackson	4-0	10	2.5	0-5	.000	0-5	.000	0-0	.000	0	1	1	0.3	1	0	0	0	0	1	0	0.0
15	Okeke, Obim	5-0	18	3.6	0-6	.000	0-5	.000	0-0	.000	0	5	5	1.0	2	0	5	1	0	1	0	0.0
	Team										44	24	68					8				
	Total	21	4200		540-1251	.432	164-464	.353	272-386	.705	280	526	806	38.4	338	3	292	249	97	168	1516	72.2
	Opponents	21	4200		441-1148	.384	127-409	.311	218-322	.677	207	472	679	32.3	371	8	239	312	104	119	1227	58.4

TEAM STATISTICS	BU	OPP
SCORING	1516	1227
Points per game	72.2	58.4
Scoring margin	+13.8	-
FIELD GOALS-ATT	540-1251	441-1148
Field goal pct	.432	.384
3 POINT FG-ATT	164-464	127-409
3-point FG pct	.353	.311
3-pt FG made per game	7.8	6.0
FREE THROWS-ATT	272-386	218-322
Free throw pct	.705	.677
F-Throws made per game	13.0	10.4
REBOUNDS	806	679
Rebounds per game	38.4	32.3
Rebounding margin	+6.0	-
ASSISTS	292	239
Assists per game	13.9	11.4
TURNOVERS	249	312
Turnovers per game	11.9	14.9
Turnover margin	+3.0	-
Assist/turnover ratio	1.2	0.8
STEALS	168	119
Steals per game	8.0	5.7
BLOCKS	97	104
Blocks per game	4.6	5.0
ATTENDANCE	77165	82175
Home games-Avg/Game	10-7716	7-10684
Neutral site-Avg/Game	-	4-1846

Score by Periods	1st	2nd	Totals
Baylor	745	771	1516
Opponents	569	658	1227

	Date	Opponent		Score	Att.
	11/05/19	CENTRAL ARKANSAS	W	105-61	8805
	11/08/19	vs Washington	L	64-67	5117
	11/15/19	TEXAS ST.	W	72-63	7640
	11/21/19	vs Ohio	W	76-53	2269
!	11/22/19	at Coastal Carolina	W	77-65	1921
	11/24/19	vs Villanova	W	87-78	0
	12/03/19	UMES	W	78-46	6195
	12/07/19	ARIZONA	W	63-58	7872
	12/10/19	BUTLER	W	53-52	7270
	12/18/19	vs UT Martin	W	91-63	0
	12/30/19	JACKSON ST.	W	83-57	6773
*	01/04/20	TEXAS	W	59-44	6063
*	01/07/20	at Texas Tech	W	57-52	15098
*	01/11/20	at Kansas	W	67-55	16300
*	01/15/20	IOWA ST.	W	68-55	8500
*	01/18/20	at Oklahoma St.	W	75-68	7594
*	01/20/20	OKLAHOMA	W	61-57	9217
	01/25/20	at Florida	W	72-61	11092
*	01/29/20	at Iowa St.	W	67-53	13896
*	02/01/20	TCU	W	68-52	8830
*	02/03/20	at Kansas St.	W	73-67	8888

^{* =} Conference game

2019-20 BIG 12 STATISTICS



THE STAT CREW SYSTEM Baylor Combined Team Statistics (as of Feb 03, 2020) Conference games only



RECORD:	OVERALL	HOME	AWAY	NEUTRAL
ALL GAMES	9-0	4-0	5-0	0-0
CONFERENCE	9-0	4-0	5-0	0-0
NON-CONFERENCE	0-0	0-0	0-0	0-0

					Total		3-Poi	nt	F-Thro	W		Rebou	ınds									
##	Player	gp-gs	min	avg	fg-fga	fg%	3fg-fga	3fg%	ft-fta	ft%	off	def	tot	avg	pf	dq	а	to	blk	stl	pts	avg
31	Teague, MaCio	9-9	313	34.8	36-95	.379	17-53	.321	31-37	.838	8	35	43	4.8	10	0	14	7	2	10	120	13.3
12	Butler, Jared	9-9	264	29.3	44-120	.367	14-53	.264	16-22	.727	6	18	24	2.7	21	0	22	26	2	13	118	13.1
33	Gillespie, Freddie	9-9	252	28.0	41-69	.594	0-0	.000	21-31	.677	38	44	82	9.1	28	0	1	5	23	4	103	11.4
45	Mitchell, Davion	9-9	288	32.0	33-76	.434	12-30	.400	10-13	.769	3	30	33	3.7	26	1	25	19	3	14	88	9.8
02	Bandoo, Devonte	9-0	213	23.7	20-64	.313	11-28	.393	7-12	.583	10	28	38	4.2	8	0	13	12	0	5	58	6.4
11	Vital, Mark	9-9	253	28.1	17-42	.405	0-5	.000	9-22	.409	29	34	63	7.0	21	0	23	12	4	15	43	4.8
25	Clark, Tristan	9-0	98	10.9	16-24	.667	0-0	.000	4-7	.571	5	9	14	1.6	17	0	0	9	3	0	36	4.0
24	Mayer, Matthew	9-0	103	11.4	8-29	.276	4-10	.400	6-7	.857	2	13	15	1.7	8	0	11	7	1	3	26	2.9
00	Thamba, Flo	4-0	16	4.0	0-1	.000	0-0	.000	3-4	.750	2	2	4	1.0	1	0	0	0	1	0	3	8.0
	Team										18	17	35					3				
	Total	9	1800		215-520	.413	58-179	.324	107-155	.690	121	230	351	39.0	140	1	109	100	39	64	595	66.1
	Opponents	9	1800		184-482	.382	57-185	.308	78-119	.655	86	203	289	32.1	152	3	108	120	45	48	503	55.9

TEAM STATISTICS	BU	OPP
SCORING	595	503
Points per game	66.1	55.9
Scoring margin	+10.2	-
FIELD GOALS-ATT	215-520	184-482
Field goal pct	.413	.382
3 POINT FG-ATT	58-179	57-185
3-point FG pct	.324	.308
3-pt FG made per game	6.4	6.3
FREE THROWS-ATT	107-155	78-119
Free throw pct	.690	.655
F-Throws made per game	11.9	8.7
REBOUNDS	351	289
Rebounds per game	39.0	32.1
Rebounding margin	+6.9	-
ASSISTS	109	108
Assists per game	12.1	12.0
TURNOVERS	100	120
Turnovers per game	11.1	13.3
Turnover margin	+2.2	-
Assist/turnover ratio	1.1	0.9
STEALS	64	48
Steals per game	7.1	5.3
BLOCKS	39	45
Blocks per game	4.3	5.0
ATTENDANCE	32610	61776
Home games-Avg/Game	4-8152	5-12355
Neutral site-Avg/Game	-	0-0

Score by Periods	1st	2nd	Totals
Baylor	287	308	595
Opponents	228	275	503

	Date	Opponent		Score	Att.
*	01/04/20	TEXAS	W	59-44	6063
*	01/07/20	at Texas Tech	W	57-52	15098
*	01/11/20	at Kansas	W	67-55	16300
*	01/15/20	IOWA ST.	W	68-55	8500
*	01/18/20	at Oklahoma St.	W	75-68	7594
*	01/20/20	OKLAHOMA	W	61-57	9217
*	01/29/20	at Iowa St.	W	67-53	13896
*	02/01/20	TCU	W	68-52	8830
*	02/03/20	at Kansas St.	W	73-67	8888

^{* =} Conference game

2019-20 TEAM GAME-BY-GAME



THE STAT CREW SYSTEM Baylor Team Game-by-Game (as of Feb 03, 2020) All games



TEAM STATISTICS

				Total	1	3-Point	ers	Free thr	ows		Rebou	nds								
Opponent	Date	Score		fg-fga	pct	3fg-fga	pct	ft-fta	pct	off	def	tot	avg	pf	а	t/o	blk	stl	pts	avg
CENTRAL ARKANSAS	11/05/19	105-61	W	40-71	.563	18-33	.545	7-14	.500	13	38	51	51.0	20	25	14	2	6	105	105.0
vs Washington	11/08/19	64-67	L	23-65	.354	8-21	.381	10-12	.833	12	22	34	42.5	16	19	16	4	7	64	84.5
TEXAS ST.	11/15/19	72-63	W	25-61	.410	6-23	.261	16-24	.667	16	18	34	39.7	10	12	12	7	15	72	80.3
vs Ohio	11/21/19	76-53	W	25-59	.424	4-15	.267	22-28	.786	17	25	42	40.2	15	10	10	5	11	76	79.2
at Coastal Carolina	11/22/19	77-65	W	26-54	.481	9-27	.333	16-20	.800	11	15	26	37.4	18	16	13	1	9	77	78.8
vs Villanova	11/24/19	87-78	W	31-59	.525	11-19	.579	14-18	.778	11	17	28	35.8	19	10	5	3	6	87	80.2
UMES	12/03/19	78-46	W	27-67	.403	11-31	.355	13-22	.591	16	36	52	38.1	14	18	12	7	11	78	79.9
ARIZONA	12/07/19	63-58	W	17-56	.304	6-24	.250	23-28	.821	13	27	40	38.4	22	12	16	9	9	63	77.8
BUTLER	12/10/19	53-52	W	21-60	.350	6-27	.222	5-11	.455	13	21	34	37.9	14	11	11	7	4	53	75.0
vs UT Martin	12/18/19	91-63	W	39-70	.557	8-25	.320	5-10	.500	13	25	38	37.9	17	21	12	7	13	91	76.6
JACKSON ST.	12/30/19	83-57	W	27-54	.500	10-21	.476	19-28	.679	11	28	39	38.0	14	16	15	3	10	83	77.2
TEXAS	01/04/20	59-44	W	20-64	.313	5-17	.294	14-16	.875	19	29	48	38.8	16	6	8	8	5	59	75.7
at Texas Tech	01/07/20	57-52	W	22-51	.431	4-13	.308	9-17	.529	17	27	44	39.2	21	6	20	2	6	57	74.2
at Kansas	01/11/20	67-55	W	27-60	.450	8-19	.421	5-7	.714	7	24	31	38.6	16	13	5	2	9	67	73.7
IOWA ST.	01/15/20	68-55	W	25-62	.403	5-20	.250	13-22	.591	17	28	45	39.1	13	13	12	4	6	68	73.3
at Oklahoma St.	01/18/20	75-68	W	24-55	.436	8-23	.348	19-23	.826	9	21	30	38.5	15	14	9	4	7	75	73.4
OKLAHOMA	01/20/20	61-57	W	22-63	.349	6-26	.231	11-15	.733	18	28	46	38.9	12	11	11	5	4	61	72.7
at Florida	01/25/20	72-61	W	24-55	.436	9-19	.474	15-16	.938	13	24	37	38.8	19	13	13	3	3	72	72.7
at Iowa St.	01/29/20	67-53	W	28-62	.452	4-20	.200	7-9	.778	14	25	39	38.8	15	14	10	5	9	67	72.4
TCU	02/01/20	68-52	W	23-55	.418	9-19	.474	13-17	.765	12	25	37	38.8	14	15	11	8	7	68	72.2
at Kansas St.	02/03/20	73-67	W	24-48	.500	9-22	.409	16-29	.552	8	23	31	38.4	18	17	14	1	11	73	72.2
Baylor		1516		540-1251	.432	164-464	.353	272-386	.705	280	526	806	38.4	338	292	249	97	168	1516	72.2
Opponents		1227		441-1148	.384	127-409	.311	218-322	.677	207	472	679	32.3	371	239	312	104	119	1227	58.4

Games played: 21 Points/game: 72.2 FG Pct: 43.2 3FG Pct: 35.3 FT Pct: 70.5 Rebounds/game: 38.4 Assists/game: 13.9 Turnovers/game: 11.9 Assist/turnover ratio: 1.2 Steals/game: 8.0 Blocks/game: 4.6

2019-20 OPPONENT GAME-BY-GAME



THE STAT CREW SYSTEM Baylor Opponent Game-by-Game (as of Feb 03, 2020) All games



OPPONENT STATISTICS

				Total		3-Pointe	ers	Free thre	ows		Rebou	nds								
Opponent	Date	Score		fg-fga	pct	3fg-fga	pct	ft-fta	pct	off	def	tot	avg	pf	а	t/o	blk	stl	pts	avg
CENTRAL ARKANSAS	11/05/19	105-61	W	22-61	.361	4-23	.174	13-24	.542	8	22	30	30.0	19	11	15	6	5	61	61.0
vs Washington	11/08/19	64-67	L	24-53	.453	7-15	.467	12-17	.706	5	29	34	32.0	15	17	20	11	8	67	64.0
TEXAS ST.	11/15/19	72-63	W	26-61	.426	6-17	.353	5-7	.714	9	22	31	31.7	17	11	18	6	8	63	63.7
vs Ohio	11/21/19	76-53	W	19-53	.358	9-29	.310	6-12	.500	11	21	32	31.8	20	12	19	2	7	53	61.0
at Coastal Carolina	11/22/19	77-65	W	23-45	.511	9-14	.643	10-15	.667	9	20	29	31.2	21	14	22	3	4	65	61.8
vs Villanova	11/24/19	87-78	W	28-54	.519	8-25	.320	14-19	.737	12	19	31	31.2	17	16	12	4	3	78	64.5
UMES	12/03/19	78-46	W	17-64	.266	5-19	.263	7-11	.636	9	26	35	31.7	19	8	15	4	7	46	61.9
ARIZONA	12/07/19	63-58	W	14-52	.269	2-18	.111	28-34	.824	10	23	33	31.9	23	7	16	6	9	58	61.4
BUTLER	12/10/19	53-52	W	20-51	.392	5-15	.333	7-10	.700	7	26	33	32.0	16	9	11	5	4	52	60.3
vs UT Martin	12/18/19	91-63	W	21-60	.350	6-19	.316	15-21	.714	19	21	40	32.8	13	7	19	4	4	63	60.6
JACKSON ST.	12/30/19	83-57	W	20-60	.333	5-13	.385	12-17	.706	14	22	36	33.1	22	8	18	2	7	57	60.3
TEXAS	01/04/20	59-44	W	18-52	.346	3-16	.188	5-15	.333	9	26	35	33.2	17	9	11	4	2	44	58.9
at Texas Tech	01/07/20	57-52	W	20-54	.370	7-23	.304	5-12	.417	10	15	25	32.6	18	13	13	7	8	52	58.4
at Kansas	01/11/20	67-55	W	20-51	.392	4-15	.267	11-14	.786	9	25	34	32.7	10	9	14	10	3	55	58.1
IOWA ST.	01/15/20	68-55	W	23-58	.397	6-23	.261	3-6	.500	8	25	33	32.7	20	17	12	6	5	55	57.9
at Oklahoma St.	01/18/20	75-68	W	23-56	.411	10-24	.417	12-15	.800	12	25	37	33.0	19	13	15	2	6	68	58.6
OKLAHOMA	01/20/20	61-57	W	21-60	.350	9-25	.360	6-10	.600	12	24	36	33.2	15	13	8	6	9	57	58.5
at Florida	01/25/20	72-61	W	23-52	.442	4-17	.235	11-16	.688	8	18	26	32.8	17	11	7	6	5	61	58.6
at Iowa St.	01/29/20	67-53	W	18-50	.360	4-17	.235	13-15	.867	8	20	28	32.5	13	7	16	2	5	53	58.3
TCU	02/01/20	68-52	W	19-53	.358	6-21	.286	8-13	.615	12	18	30	32.4	16	13	15	7	5	52	58.0
at Kansas St.	02/03/20	73-67	W	22-48	.458	8-21	.381	15-19	.789	6	25	31	32.3	24	14	16	1	5	67	58.4
Opponents		1227		441-1148	.384	127-409	.311	218-322	.677	207	472	679	32.3	371	239	312	104	119	1227	58.4
Baylor		1516		540-1251	.432	164-464	.353	272-386	.705	280	526	806	38.4	338	292	249	97	168	1516	72.2

Games played: 21 Points/game: 58.4 FG Pct: 38.4 3FG Pct: 31.1 FT Pct: 67.7 Rebounds/game: 32.3 Assists/game: 11.4 Turnovers/game: 14.9 Assist/turnover ratio: 0.8 Steals/game: 5.7 Blocks/game: 5.0

GAME 1 – #18 BAYLOR 107, CENTRAL ARKANSAS 61



Official Basketball Box Score -- Game Totals -- Final Statistics Central Arkansas vs Baylor 11/05/19 11:00 a.m. at Ferrell Center (Waco, Texas)



Central Arkansas 61 • 0-1

			Total	3-Ptr	Rebounds										
au	Player		FG-FGA	FG-FGA	FT-FTA	Off	Def	Tot	PF	TP	Α	TO	Blk	Stl	Min
00	Shittu, SK	f	1-5	0-1	0-2	1	2	3	4	2	0	0	0	1	12
15	Koval, Hayden	С	3-8	1-3	5-7	0	3	3	2	12	3	0	3	- 1	34
01	Bergersen, Rylan	g	7-14	1-5	2-3	1	5	6	1	17	2	2	0	0	31
13	Kayouloud, Eddy	g	5-10	0-1	3-3	1	1	2	2	13	1	4	0	- 1	31
55	Jones, DeAndre	g	3-7	1-4	2-3	0	0	0	4	9	2	4	0	0	22
02	McDaniel, Lewis		0-2	0-2	0-4	0	- 1	1	1	0	1	4	0	1	11
03	Weidenaar, Aaron		0-3	0-2	0-0	0	0	0	0	0	1	0	0	0	9
05	Olowokere, Masai		0-2	0-1	0-0	2	- 1	3	0	0	0	0	0	0	9
14	Cooper, Collin		1-4	1-3	0-0	0	- 1	1	2	3	0	1	0	- 1	18
24	Chatham, Jared		1-2	0-0	1-2	0	0	0	2	3	0	0	1	0	8
34	Baker, Jaxson		1-4	0-1	0-0	1	3	4	1	2	1	0	2	0	13
35	Vanover, Brandon		0-0	0-0	0-0	0	0	0	0	0	0	0	0	0	2
	Team					2	5	7							
	Totals		22-61	4-23	13-24	8	22	30	19	61	11	15	6	5	200
	FG % 1st Half: 10-28 35.7% 3FG % 1st Half: 2-10 20.0%	- 2	2nd half: 2	-13 15	.4% G	ame:	22-61 4-23		36.1% 17.4%						Deadball Rebounds 4.1
	FT % 1st Half: 10-18 55.6%	- 2	2nd half: 3	J-6 50	.0% G	ame:	13-24		54.2%						-,.

Baylor 105 • 1-0 #16/18

			Total	3-Ptr											
au	Player		FG-FGA	FG-FGA	FT-FTA	Off	Def	Tot	PF	TP	Α	TO	Blk	Stl	Min
25	Clark, Tristan	f	1-3	0-1	1-2	1	3	4	4	3	2	3	0	0	16
33	Gillespie, Freddie	f	6-7	0-0	2-2	4	3	7	- 1	14	2	0	1	0	26
12	Butler, Jared	g	10-14	8-12	2-2	0	4	4	1	30	5	2	0	2	28
31	Teague, MaCio	g	7-12	4-6	0-0	1	9	10	2	18	3	3	0	1	29
45	Mitchell, Davion	g	3-6	1-4	0-3	0	1	- 1	3	7	5	1	0	1	24
00	Thamba, Flo		2-2	0-0	0-1	3	2	5	2	4	2	1	1	0	11
02	Bandoo, Devonte		6-10	3-4	0-0	1	6	7	2	15	3	3	0	1	26
11	Vital, Mark		2-7	0-1	2-4	1	4	5	4	6	1	1	0	0	19
13	Moffatt, Jackson		0-2	0-2	0-0	0	1	- 1	0	0	0	0	0	0	3
15	Okeke, Obim		0-1	0-1	0-0	0	2	2	0	0	2	0	0	1	4
24	Mayer, Matthew		3-7	2-2	0-0	0	2	2	1	8	0	0	0	0	14
	Team					2	1	3							
	Totals		40-71	18-33	7-14	13	38	51	20	105	25	14	2	6	200
	FG % 1st Half: 19-33 57.6% 3FG % 1st Half: 9-15 60.0% FT % 1st Half: 6-9 66.7%	- 3	2nd half: 9	-18 50	.0% G	ame: ame: ame:	40-71 18-33 7-14		56.3% 54.5% 50.0%						Deadball Rebounds 2

Officials: R - Tom Eades U - Tyler Kumpf, Tommy Short Technical fouls: Central Arkansas-None. Baylor-None. Attendance: 8805 "I'm Going to College" Day at the Ferrell Center.

Score by periods	1st	2nd	Total
Central Arkansas	32	29	61
Raylor	53	52	105

Last FG - UCA 2nd-03:33, BU 2nd-00:34. Largest lead - UCA None, BU by 44 2nd-00:34. UCA led for 00:00. BU led for 39:35. Game was tied for 00:25.

7-14	50.0%		

Score tied - 0 times. Lead changed - 0 times

GAME 2 - WASHINGTON 67, #18 BAYLOR 64



Official Basketball Box Score -- Game Totals -- Final Statistics 11/08/19 5:30 pm at Alaska Airlines Center - Anchorage, AK



Washington 67 • 1-0

wwas	silligion or • 1-0														
			Total	3-Ptr		Re	bound	İs							
##	Player		FG-FGA	FG-FGA	FT-FTA	Off	Def	Tot	PF	TP	Α	TO	Blk	Stl	Min
04	McDaniels, Jaden	f	5-10	1-2	7-8	1	7	8	3	18	3	4	4	1	33
13	Wright, Hameir	f	2-5	2-3	0-0	0	4	4	4	6	1	4	4	1	29
33	Stewart, Isaiah	f	7-13	0-1	1-1	3	4	7	3	15	2	3	1	0	36
11	Carter, Nahziah	g	8-15	4-6	3-6	1	6	7	2	23	0	4	1	3	38
55	Green,Quade	g	1-7	0-2	0-0	0	- 1	1	2	2	9	3	0	0	32
01	Roberts, Nate		0-0	0-0	0-0	0	0	0	0	0	0	0	0	0	0+
05	Bey,Jamal		1-3	0-1	1-2	0	1	1	0	3	2	- 1	1	2	19
10	Hardy, Elijah		0-0	0-0	0-0	0	1	1	1	0	0	- 1	0	- 1	11
14	Timmins,Sam		0-0	0-0	0-0	0	0	0	0	0	0	0	0	0	2
	Team					0	5	5							
	Totals		24-53	7-15	12-17	5	29	34	15	67	17	20	11	8	200
	FG % 1st Half: 10-25 3FG % 1st Half: 4-8 FT % 1st Half: 0-0	40.0% 50.0% 0.0%	2nd half:	3-7 42	.9% G	ame: ame: ame:	24-53 7-15 12-17	4	15.3% 16.7% 70.6%						Deadball Rebounds 5,2
	1 1 70 10111011. 0 0	0.070	ziid iidii.		.070	uiiio.			0.070						

Baylor 64 • 1-1

			Total	3-Ptr	Rebounds										
##	Player		FG-FGA	FG-FGA	FT-FTA	Off	Def	Tot	PF	TP	Α	TO	Blk	StI	Min
25	Clark, Tristan	f	3-14	0-0	1-2	1	5	6	3	7	1	3	0	0	29
33	Gillespie, Freddie	f	4-11	0-0	3-3	5	5	10	4	11	1	- 1	3	4	28
12	Butler, Jared	g	6-9	4-6	2-2	0	3	3	2	18	4	4	0	0	35
31	Teague, MaCio	g	3-8	1-6	1-2	1	4	5	- 1	8	5	3	0	1	30
45	Mitchell, Davion	g	1-5	1-3	0-0	0	1	1	1	3	4	3	0	1	30
02	Bandoo, Devonte		3-7	2-5	1-1	0	3	3	0	9	3	2	0	0	23
11	Vital, Mark		3-10	0-0	2-2	2	- 1	3	3	8	1	0	1	- 1	23
24	Mayer, Matthew		0-1	0-1	0-0	0	0	0	2	0	0	0	0	0	2
	Team					3	0	3							
	Totals		23-65	8-21	10-12	12	22	34	16	64	19	16	4	7	200
	FG % 1st Half: 11-33					me:	23-65		35.4%						Deadball
	3FG % 1st Half: 5-13					ame:	8-21		38.1%					F	Rebounds 2.1
	FT % 1st Half 4-4	100.0%	2nd half: 6	3-8 75	.0% Ga	ame:	10-12		33.3%						4,1

Officials: Marques Pettigrew, Nate Harris, Gerry Pollard Technical fouls: Washington-TEAM. Baylor-None. Attendance: 5117 ESPN Armed Forces Classic

Baylor ranked #16 AP/#18 Coaches

Score by periods	1st	2nd	Total
Washington	24	43	67
Baylor	31	33	64

Last FG - UW 2nd-00:29, BU 2nd-05:33. Largest lead - UW by 3 2nd-00:15, BU by 13 2nd-09:40. UW led for 01:42. BU led for 36:27. Game was tied for 01:51.

Score tied - 1 time. Lead changed - 3 times.

GAME 3 – #24 BAYLOR 72, TEXAS STATE 63



Official Basketball Box Score -- Game Totals -- Final Statistics Texas St. vs Baylor 11/15/19 8:00 pm at Ferrell Center (Waco, Texas)



Texas St. 63 • 2-2,0-0 Sun Belt

	uo o oo														
			Total	3-Ptr		Re	bound	ls .							
##	Player		FG-FGA	FG-FGA	FT-FTA	Off	Def	Tot	PF	TP	Α	TO	Blk	Stl	Min
01	Isiah Small	f	3-8	0-1	0-0	4	8	12	2	6	1	0	0	0	28
45	Eric Terry	f	1-2	0-0	0-0	0	2	2	4	2	- 1	3	3	2	24
00	Deshawn Davidson	g	2-4	0-0	0-0	0	0	0	2	4	0	0	0	0	8
12	Mason Harrell	g	1-5	0-2	2-4	1	4	5	1	4	2	3	0	1	20
22	Nijal Pearson	g	8-19	4-8	0-0	1	5	6	1	20	- 1	5	- 1	0	35
02	Caleb Asberry		5-8	2-5	0-0	1	1	2	1	12	2	1	0	0	20
04	Shelby Adams		0-3	0-1	0-0	0	0	0	0	0	0	0	0	0	5
05	Marlin Davis		4-7	0-0	3-3	0	1	- 1	3	11	3	3	1	4	32
14	Quentin Scott		0-0	0-0	0-0	0	0	0	1	0	0	0	0	0	12
25	Alonzo Sule		2-5	0-0	0-0	2	1	3	2	4	1	3	- 1	1	16
	Team					0	0	0							
	Totals		26-61	6-17	5-7	9	22	31	17	63	11	18	6	8	200
	FG % 1st Half: 13-28 3FG % 1st Half: 2-5 FT % 1st Half: 2-2	40.0%	2nd half: 4	-12 33	.3% G	ame: ame: ame:	26-61 6-17 5-7	3	12.6% 35.3% 71.4%						Deadball Rebounds 6,2

Baylor 72 • 2-1,0-0 Big 12

			Total	3-Ptr	Rebounds										
##	Player		FG-FGA	FG-FGA	FT-FTA	Off	Def	Tot	PF	TP	Α	TO	Blk	Stl	Min
11	Vital, Mark	f	3-8	1-3	3-4	4	1	5	1	10	1	1	2	2	26
33	Gillespie, Freddie	f	5-10	0-0	1-4	6	5	11	0	11	- 1	0	2	4	30
12	Butler, Jared	g	5-13	2-7	3-3	0	3	3	2	15	1	3	0	2	30
31	Teague, MaCio	9	5-13	2-6	0-0	1	1	2	0	12	5	2	0	3	34
45	Mitchell, Davion	g	2-5	0-3	4-7	1	2	3	2	8	0	- 1	1	1	28
00	Thamba, Flo		1-2	0-0	3-4	1	1	2	2	5	0	0	0	0	10
02	Bandoo, Devonte		4-8	1-4	2-2	2	4	6	2	11	0	2	1	0	28
24	Mayer, Matthew		0-2	0-0	0-0	1	1	2	- 1	0	4	3	1	3	14
	Team					0	0	0							
	Totals		25-61	6-23	16-24	16	18	34	10	72	12	12	7	15	200
	FG % 1st Half: 11-30 36. 3FG % 1st Half: 4-14 28.	6% 2	2nd half: 2	2-9 22	.2% Ga	ame:	25-61 6-23		11.0%						Deadball Rebounds 4.4
	FT % 1st Half: 4-6 66.	1% 2	2nd half: 12	2-18 66	.7% Ga	ame:	16-24		6.7%						7,4

Officials: Michael Stephens, Gary Maxwell, Doug Sirmons Technical fouls: Texas St.-None. Baylor-None. Attendance: 7640

Score by periods	1st	2nd	Total
Texas St.	30	33	63
Baylor	30	42	72

Last FG - TXST 2nd-00:18, BU 2nd-00:49. Largest lead - TXST by 2 1st-18:22, BU by 18 2nd-06:49. TXST led for 01:57. BU led for 33:01. Game was tied for 05:02.

	ln	Off	2nd	Fast	
Points	Paint	T/O	Chance	Break	Bench
TXST	22	17	7	10	27
RH	32	21	10	24	16

Score tied - 3 times. Lead changed - 3 times.

GAME 4 – #24 **BAYLOR 76, OHIO 53**



Official Basketball Box Score -- Game Totals -- Final Statistics Ohio vs Baylor 11/21/19 3:30 pm at HTC Center (Conway, S.C.)

111

Ohio 53 • 3-2,0-0 MAC

			Total	3-Ptr		Re	ebound	ls							
##	Player		FG-FGA	FG-FGA	FT-FTA	Off	Def	Tot	PF	TP	Α	TO	Blk	StI	Min
05	Ben Vander Plas	f	2-5	1-4	1-2	0	3	3	4	6	3	2	2	1	25
11	Sylvester Ogbonda	f	0-2	0-1	0-0	0	5	5	2	0	0	1	0	3	25
00	Jason Preston	g	5-11	1-3	1-1	1	1	2	3	12	3	6	0	0	33
15	Lunden McDay	9	6-11	1-4	3-5	4	1	5	4	16	0	4	0	0	28
35	Jordan Dartis	9	3-12	3-8	0-0	0	2	2	3	9	4	2	0	1	32
02	Nate Springs		0-0	0-0	0-0	0	0	0	0	0	0	- 1	0	0	7
03	Ben Roderick		3-9	3-7	0-0	0	1	1	1	9	2	1	0	2	23
22	Nolan Foster		0-1	0-0	1-4	0	2	2	2	1	0	0	0	0	15
24	Mason McMurray		0-2	0-2	0-0	1	2	3	1	0	0	1	0	0	12
	Team					5	4	9				- 1			
	Totals		19-53	9-29	6-12	11	21	32	20	53	12	19	2	7	200
	FG % 1st Half: 7-24					Same:	19-53		35.8%						Deadball
	3FG % 1st Half: 4-16					Same:	9-29		31.0%						Rebounds
	FT % 1st Half: 5-8	62.5% 2	2nd half: 1	I-4 25	.0% 0	Same:	6-12		50.0%						3

Baylor 76 • 3-1,0-0 Big 12

			Total	3-Ptr		Re	ebound	is .							
##	Player		FG-FGA	FG-FGA	FT-FTA	Off	Def	Tot	PF	TP	Α	TO	Blk	StI	Min
25	Clark, Tristan	f	3-8	0-0	2-2	1	3	4	2	8	1	2	0	1	14
33	Gillespie, Freddie	f	2-5	0-0	6-8	6	5	11	2	10	- 1	0	2	2	33
12	Butler, Jared	g	6-12	1-3	6-6	0	4	4	2	19	5	4	0	5	34
31	Teague, MaCio	g	5-11	3-5	4-5	2	2	4	3	17	0	2	0	1	30
45	Mitchell, Davion	g	4-7	0-3	1-1	0	3	3	3	9	2	1	1	0	31
00	Thamba, Flo		0-0	0-0	0-0	0	2	2	2	0	0	0	0	0	8
02	Bandoo, Devonte		2-9	0-3	0-0	0	3	3	1	4	1	0	0	0	20
11	Vital, Mark		3-5	0-0	3-6	4	2	6	0	9	0	1	2	2	23
13	Moffatt, Jackson		0-0	0-0	0-0	0	0	0	0	0	0	0	0	0	1
15	Okeke, Obim		0-0	0-0	0-0	0	0	0	0	0	0	0	0	0	1
24	Mayer, Matthew		0-2	0-1	0-0	0	0	0	0	0	0	0	0	0	5
	Team					4	1	5							
	Totals		25-59	4-15	22-28	17	25	42	15	76	10	10	5	11	200
							25-59		12.4%						Deadball
						ame:	4-15		26.7%					- 1	Rebounds
	FT % 1st Half: 8-11 7	2.7%	2nd half: 14	I-17 82	.4% G	ame:	22-28	- 7	78.6%						2

Officials: Earl Watson,Lee Cassell,Michael Eades Technical fouls: Ohio-None. Baylor-None.

core by periods	1st	2nd	Total	
Ohio	23	30	53	Points
Baylor	36	40	76	OHIO BU

Last FG - OHIO 2nd-01:12, BU 2nd-01:23. Largest lead - OHIO by 7 1st-13:56, BU by 24 2nd-03:13. OHIO led for 05:43. BU led for 29:44. Game was tied for 04:33.

Score tied - 3 times. Lead changed - 2 times.

@BAYLORMBB

23

GAME 5 – #24 BAYLOR 77, COASTAL CAROLINA 65



Official Basketball Box Score -- Game Totals -- Final Statistics Coastal Carolina vs Baylor 11/22/19 4:30 pm at Conway, S.C. (HTC Center)

2:11

Coastal Carolina 65 • 3-3,0-0 Sun Belt

			Total	3-Ptr		Re	bound	is							
#	Player		FG-FGA	FG-FGA	FT-FTA	Off	Def	Tot	PF	TP	Α	TO	Blk	StI	M
13	Tommy Burton	f	4-7	0-0	4-4	0	4	4	4	12	2	4	0	1	3
0	Ebrima Dibba	9	0-2	0-0	2-2	1	3	4	0	2	6	0	0	1	2
12	Garrick Green	g	5-9	0-1	0-2	4	4	8	0	10	0	3	2	1	3
13	DeVante Jones	9	4-7	2-2	0-2	0	4	4	4	10	3	3	0	1	3
0	Tyrell Gumbs-Frater	g	4-8	2-3	2-3	1	2	3	2	12	1	3	0	0	2
14	Keishawn Brewton		5-10	5-8	2-2	0	0	0	4	17	0	3	0	0	2
12	Hosana Kitenge		0-0	0-0	0-0	0	0	0	0	0	0	1	0	0	
14	Malik LeGania		0-0	0-0	0-0	0	0	0	1	0	0	0	0	0	
15	Isaac Hippolyte		0-0	0-0	0-0	0	0	0	3	0	1	3	0	0	
20	Ahmard Harvey		1-2	0-0	0-0	- 1	2	3	0	2	0	- 1	- 1	0	- 1
32	Levi Cook		0-0	0-0	0-0	0	0	0	3	0	1	1	0	0	
	Team					2	- 1	3							
	Totals		23-45	9-14	10-15	9	20	29	21	65	14	22	3	4	20
	FG % 1st Half: 14-25 56.0	% 2	nd half: 9	-20 45.	0% Ga	me:	23-45		51.1%	ľ					Dea

3FG % 1st Half: 6-8 FT % 1st Half: 5-7 Baylor 77 • 4-1.0-0 Big 12

			Total	3-Ptr		Re	bound	s							
##	Player		FG-FGA	FG-FGA	FT-FTA	Off	Def	Tot	PF	TP	Α	TO	Blk	StI	Min
25	Clark, Tristan	f	1-3	0-0	0-0	2	1	3	2	2	1	3	0	1	23
33	Gillespie, Freddie	f	1-1	0-0	2-3	0	1	1	4	4	0	3	0	0	20
12	Butler, Jared	g	4-8	2-4	2-2	0	- 1	1	5	12	3	1	0	1	21
31	Teague, MaCio	g	6-14	3-10	6-6	0	2	2	1	21	2	0	0	0	34
45	Mitchell, Davion	g	4-13	2-7	5-6	0	2	2	3	15	6	1	0	3	38
00	Thamba, Flo		0-0	0-0	0-0	0	0	0	1	0	0	0	0	0	4
02	Bandoo, Devonte		3-6	1-4	0-0	1	3	4	0	7	2	2	0	1	27
11	Vital, Mark		5-7	0-1	0-1	5	4	9	2	10	2	1	1	3	27
24	Mayer, Matthew		2-2	1-1	1-2	0	0	0	0	6	0	0	0	0	6
	Team					3	1	4				2			
	Totals		26-54	9-27	16-20	11	15	26	18	77	16	13	1	9	200
	FG % 1st Half: 14-31 3FG % 1st Half: 5-17 FT % 1st Half: 4-7	29.4%	2nd half: 4	-10 40	.0% Ga	ime: ime: ime:	26-54 9-27 16-20		48.1% 33.3% 80.0%						Deadball Rebounds 1,1

Officials: Don Daily,Pat Adams,Kelly Self Technical fouls: Coastal Carolina-None. Baylor-None.

2019 Myrtle Beach Invitational - Semifinals

Score by periods	1st	2nd	Total
Coastal Carolina	39	26	65
Baylor	37	40	77

Last FG - CCU 2nd-08:20, BU 2nd-02:53. Largest lead - CCU by 9 1st-13:35, BU by 15 2nd-02:53. CCU led for 17:11. BU led for 19:07. Game was tied for 03:42.

Delete	In Date:	Off	2nd	Fast	
Points CCU	Paint 24	T/O 8	Chance 10	Break 5	Bench 19
BU	30	19	4	12	23

Score tied - 7 times.

GAME 6 – #24 **BAYLOR 87**, #17 **VILLANOVA 78**



Official Basketball Box Score -- Game Totals -- Final Statistics Villanova vs Baylor 11/24/19 5:00 pm at Conway, S.C. (HTC Center) >:11

Villanova 78 • 4-2.0-0 Big East

			Total	3-Ptr		Re	ebound	ls .							
##	Player		FG-FGA	FG-FGA	FT-FTA	Off	Def	Tot	PF	TP	Α	TO	Blk	StI	Min
23	Jermaine Samuels	f	2-4	1-3	0-0	0	2	2	5	5	1	1	0	0	21
24	Jeremiah Robinson-Ea	f	3-9	1-2	5-8	5	6	11	3	12	3	2	0	0	38
41	Saddiq Bey	f	6-12	1-5	3-3	3	2	5	4	16	5	3	1	2	35
02	Collin Gillespie	g	10-18	3-9	4-4	0	2	2	1	27	6	5	0	0	37
05	Justin Moore	g	0-2	0-2	0-0	0	1	1	0	0	0	1	0	1	26
03	Brandon Slater		2-2	1-1	2-4	0	1	1	4	7	0	0	3	0	14
10	Cole Swider		5-7	1-3	0-0	1	4	5	0	11	1	0	0	0	26
21	Dhamir Cosby-Roundtr		0-0	0-0	0-0	0	0	0	0	0	0	0	0	0	3
	Team					3	1	4							
	Totals		28-54	8-25	14-19	12	19	31	17	78	16	12	4	3	200
	FG % 1st Half: 15-27 3FG % 1st Half: 6-14 FT % 1st Half: 5-5	42.9%	2nd half: 2	-11 18	2% Ga	me:	28-54 8-25 14-19	;	51.9% 32.0% 73.7%						Deadball Rebounds 2

Baylor 87 • 5-1,0-0 Big 12

			Total	3-Ptr		Re	bound	İs							
##	Player		FG-FGA	FG-FGA	FT-FTA	Off	Def	Tot	PF	TP	Α	TO	Blk	StI	Min
25	Clark, Tristan	f	5-8	0-0	0-0	0	4	4	4	10	0	0	0	1	21
33	Gillespie, Freddie	f	2-5	0-0	2-2	4	3	7	3	6	0	1	1	1	26
12	Butler, Jared	g	8-17	4-8	2-2	1	0	1	1	22	3	0	1	2	30
31	Teague, MaCio	g	5-9	4-6	4-4	0	3	3	1	18	1	0	0	0	32
45	Mitchell, Davion	g	5-10	1-2	2-4	0	1	1	4	13	2	2	1	1	30
02	Bandoo, Devonte		2-4	1-1	1-2	1	1	2	0	6	0	0	0	0	24
11	Vital, Mark		0-0	0-0	2-2	1	3	4	4	2	3	2	0	1	26
24	Mayer, Matthew		4-6	1-2	1-2	1	2	3	2	10	1	0	0	0	11
	Team					3	0	3							
	Totals		31-59	11-19	14-18	11	17	28	19	87	10	5	3	6	200
	FG % 1st Half: 16-32 3FG % 1st Half: 5-10 FT % 1st Half: 1-2	50.0%	2nd half: 6	6-9 66	7% Ga	me:	31-59 11-19 14-18		52.5% 57.9% 77.8%						Deadball Rebounds 2

Officials: Clarence Armstrong,Lee Cassell,Mike Eades Technical fouls: Villanova-None. Baylor-None.

Attendance:

Score by periods	1st	2nd	Total
Villanova	41	37	78
Baylor	38	49	87

Last FG - VU 2nd-02:38, BU 2nd-01:05. Largest lead - VU by 6 2nd-12:49, BU by 9 2nd-00:19. VU led for 14:22. BU led for 20:22. Game was tied for 05:16. Paint T/O Chance Break Ber 34 4 11 9 18 36 13 11 11 11

Score tied - 9 times. Lead changed - 18 times

GAME 7 - #18 BAYLOR 78, MARYLAND EASTERN SHORE 46



Official Basketball Box Score -- Game Totals -- Final Statistics
UMES vs Baylor
12/03/19 6:30 pm at Ferrell Center (Waco, Texas)



UMES 46 • 0-10,0-0 MEAC

	•		Total	3-Ptr		Re	bound	ls							
	Player		FG-FGA	FG-FGA	FT-FTA	Off	Def	Tot	PF	TP	Α	TO	Blk	StI	Min
22	Gabriel Gyamfi	f	1-3	0-1	0-0	1	5	6	2	2	1	0	1	0	22
24	Walter Prevost	f	0-0	0-0	0-0	0	2	2	2	0	0	- 1	0	0	13
03	Canaan Bartley	g	5-16	1-5	2-2	2	1	3	1	13	0	2	0	1	25
10	Glen Anderson	g	2-3	1-1	1-2	1	4	5	1	6	1	3	0	1	28
11	Ahmad Frost	g	0-7	0-4	0-0	0	1	1	1	0	0	0	0	1	19
00	AJ Cheeseman		1-8	0-1	0-0	2	2	4	4	2	1	2	0	0	16
01	Marlon Adams		1-3	0-1	0-0	0	6	6	1	2	- 1	1	0	- 1	17
02	Ty Gibson		3-7	2-3	0-0	0	2	2	1	8	1	3	3	- 1	21
04	Kevon Voyles		3-9	1-2	1-2	3	2	5	2	8	2	1	0	- 1	18
05	Da'Shawn Phillip		0-6	0-1	2-3	0	0	0	3	2	1	- 1	0	1	13
14	Bruce Guy		1-2	0-0	1-2	0	1	1	1	3	0	1	0	0	8
	Team					0	0	0							
	Totals		17-64	5-19	7-11	9	26	35	19	46	8	15	4	7	200
						ame:	17-64 5-19		26.6% 26.3%						Deadball Rebounds
	3FG % 1st Half: 1-11 9	.1%	2nd half: 4	1-8 50	.0% Ga										

Baylor 78 • 6-1,0-0 Big 12

			Total	3-Ptr											
##	Player		FG-FGA	FG-FGA	FT-FTA	Off	Def	Tot	PF	TP	Α	TO	Blk	Stl	Min
11	Vital, Mark	f	3-8	0-2	0-3	3	3	6	2	6	1	2	1	3	27
33	Gillespie, Freddie	f	1-5	0-0	0-0	3	10	13	2	2	0	4	5	2	23
12	Butler, Jared	g	6-14	5-10	3-5	1	1	2	1	20	4	0	0	0	24
31	Teague, MaCio	g	3-9	1-6	3-4	1	6	7	0	10	5	1	0	1	27
45	Mitchell, Davion	g	2-6	1-3	3-5	1	4	5	2	8	4	2	0	- 1	24
00	Thamba, Flo		2-2	0-0	2-3	0	4	4	4	6	0	1	1	0	17
02	Bandoo, Devonte		5-10	2-3	2-2	4	4	8	1	14	1	1	0	3	31
13	Moffatt, Jackson		0-2	0-2	0-0	0	0	0	0	0	0	0	0	1	3
15	Okeke, Obim		0-2	0-2	0-0	0	2	2	1	0	3	1	0	0	8
24	Mayer, Matthew		5-9	2-3	0-0	3	2	5	1	12	0	0	0	0	16
	Team					0	0	0							
	Totals		27-67	11-31	13-22	16	36	52	14	78	18	12	7	11	200
	FG % 1st Half: 12-29 41.4%						27-67		10.3%						Deadball
	3FG % 1st Half: 6-11 54.5%						11-31		35.5%					F	Rebounds 3.1
	FT % 1st Half: 8-15 53.3%	- 2	2nd half: 5	5-7 71	.4% Ga	ime:	13-22		9.1%						3,1

Officials: Jemel Spearman,Mike Roberts,John Higgins Technical fouls: UMES-None. Baylor-None. Attendance: 6195

Score by periods	1st	2nd	Total
UMES	21	25	46
Baylor	38	40	78

Last FG - UMES 2nd-00:27, BU 2nd-00:14. Largest lead - UMES None, BU by 34 2nd-02:45. UMES led for 00:00. BU led for 39:40. Game was tied for 00:20.
 In Off
 2nd
 Fast

 Points
 Paint
 T/O
 Chance
 Break
 Bench

 UMES
 16
 11
 7
 5
 25

 BU
 30
 16
 11
 19
 32

Score tied - 0 times.

GAME 8 – #18 BAYLOR 63, #12 ARIZONA 58



Official Basketball Box Score -- Game Totals -- Final Statistics Arizona vs Baylor 12/07/19 11:00 am at Ferrell Center (Waco, Texas)

>:11

Arizona 58 • 9-1,0-0 Pac-12

				Total	3-Ptr	٢.		Rebounds									
##	Player			FG-FGA	FG-FG	βA	FT-FTA	Off	Def	Tot	PF	TP	Α	TO	Blk	Stl	Min
22	Zeke Nnaji		f	3-6	0-1		6-6	1	5	6	5	12	0	4	1	1	32
04	Chase Jeter		С	1-5	0-0		9-10	2	5	7	2	11	0	2	1	0	23
00	Josh Green		g	3-9	0-3		2-4	1	0	1	2	8	0	3	0	3	30
01	Nico Mannion		g	3-14	1-5		8-8	0	2	2	3	15	5	3	0	1	37
03	Dylan Smith		g	1-8	0-4		1-1	1	5	6	4	3	0	1	1	3	29
05	Max Hazzard			0-4	0-3		0-0	0	1	1	0	0	0	0	0	0	10
10	Jemarl Baker Jr.			2-3	1-2		0-0	0	2	2	5	5	0	1	0	0	17
11	Ira Lee			0-2	0-0		1-3	5	2	7	1	1	0	2	1	1	10
35	Christian Koloko			1-1	0-0		1-2	0	0	0	1	3	2	0	2	0	12
	Team							0	1	1							
	Totals			14-52	2-18		28-34	10	23	33	23	58	7	16	6	9	200
	FG % 1st Half: 8-24	33.3%			6-28	21.		ame:	14-52		26.9%						Deadball
	3FG % 1st Half: 1-10	10.0%		2nd half:	1-8	12.		ame:	2-18		11.1%						Rebounds
	FT % 1st Half: 7-10	70.0%		2nd half: 2	21-24	87.	5% G	ame:	28-34		32.4%						6,4

Baylor 63 • 7-1,0-0 Big 12

			Total	3-Ptr	1 1 1										
##	Player		FG-FGA	FG-FGA	FT-FTA	Off	Def	Tot	PF	TP	Α	TO	Blk	StI	Min
25	Clark, Tristan	f	0-3	0-1	0-0	0	0	0	1	0	0	1	1	0	10
33	Gillespie, Freddie	f	6-8	0-0	5-7	3	10	13	1	17	1	0	5	- 1	36
12	Butler, Jared	g	3-12	1-7	6-7	0	3	3	2	13	1	2	0	1	30
31	Teague, MaCio	g	4-12	2-8	9-10	5	2	7	0	19	1	4	1	2	31
45	Mitchell, Davion	g	2-9	2-4	0-0	0	1	1	4	6	2	3	1	1	33
00	Thamba, Flo		1-4	0-0	2-2	2	2	4	4	4	0	- 1	1	0	13
02	Bandoo, Devonte		1-5	1-3	1-2	0	2	2	1	4	3	2	0	1	27
11	Vital, Mark		0-1	0-0	0-0	1	6	7	5	0	3	- 1	0	2	14
24	Mayer, Matthew		0-2	0-1	0-0	2	1	3	4	0	1	2	0	1	6
	Team					0	0	0							
	Totals		17-56	6-24	23-28	13	27	40	22	63	12	16	9	9	200
	FG % 1st Half: 11-29 3FG % 1st Half: 5-13 FT % 1st Half: 8-9	38.5%	2nd half: 1	1-11 9	.1% G	ame: ame: ame:	17-56 6-24 23-28	- 2	30.4% 25.0% 32.1%						Deadball Rebounds 4,1

Officials: Larry Spaulding, Keith Kimble, Tony Padilla Technical fouls: Arizona-None. Baylor-None. Attendance: 7872

Score by periods	1st	2nd	Total]	In	
Arizona	24	34	58	Points	Paint	1
Baylor	35	28	63	UA BU	22 18	

Last FG - UA 2nd-00:11, BU 2nd-02:35. Largest lead - UA by 2 1st-19:35, BU by 18 1st-05:25. UA led for 03:34. BU led for 36:01. Game was tied for 00:25.

Score tied - 0 times. Lead changed - 5 times.

GAME 9 - #11 BAYLOR 53, #18 BUTLER 52



Official Basketball Box Score -- Game Totals -- Final Statistics Butler vs Baylor 12/10/19 8:00 pm at Ferrell Center (Waco, Texas)

>:11

Butler 52 • 9-1,0-0 Big East

			· IUIAI	J*F ti		I Nebbullus		۰.							
##	Player		FG-FGA	FG-FGA	FT-FTA	Off	Def	Tot	PF	TP	Α	TO	Blk	Stl	Min
10	Bryce Nze	f	2-6	0-0	2-4	1	2	3	2	6	1	0	2	1	30
22	Sean McDermott	f	6-8	4-6	0-0	1	4	5	3	16	0	0	0	0	34
33	Bryce Golden	f	1-2	0-0	2-2	2	1	3	2	4	2	4	0	0	18
02	Aaron Thompson	g	2-6	0-1	2-2	2	6	8	4	6	1	2	2	1	35
03	Kamar Baldwin	g	9-24	1-5	0-0	0	7	7	2	19	3	4	0	0	38
01	Jordan Tucker		0-3	0-2	0-0	0	2	2	0	0	0	0	0	0	7
04	Khalif Battle		0-2	0-1	1-2	0	0	0	1	1	0	0	0	1	10
20	Henry Baddley		0-0	0-0	0-0	0	0	0	0	0	0	0	0	0	6
25	Christian David		0-0	0-0	0-0	0	1	1	2	0	2	0	1	1	22
	Team					1	3	4				1			
	Totals		20-51	5-15	7-10	7	26	33	16	52	9	11	5	4	200
	FG % 1st Half: 9-28						20-51		39.2%						Deadball
	3FG % 1st Half: 3-10					ame:	5-15		33.3%					F	Rebounds
	FT % 1st Half: 3-4	75.0%	2nd half: 4	1-6 66	.7% Ga	ame:	7-10		70.0%						-

Baylor 53 • 8-1,0-0 Big 12

			lotal	3-Ptr	r Reboun			ls .							
##	Player		FG-FGA	FG-FGA	FT-FTA	Off	Def	Tot	PF	TP	Α	TO	Blk	Stl	Min
11	Vital, Mark	f	3-7	1-1	0-1	3	2	5	2	7	2	1	3	1	31
33	Gillespie, Freddie	f	4-6	0-0	0-1	3	6	9	3	8	- 1	1	3	0	31
12	Butler, Jared	g	3-12	1-6	1-1	0	3	3	4	8	- 1	1	0	1	30
31	Teague, MaCio	g	3-12	1-8	3-4	1	3	4	0	10	2	2	0	0	31
45	Mitchell, Davion	g	2-9	1-6	1-2	1	1	2	2	6	3	4	0	2	36
00	Thamba, Flo		1-2	0-0	0-2	1	1	2	2	2	0	0	1	0	9
02	Bandoo, Devonte		4-9	2-5	0-0	1	4	5	0	10	1	1	0	0	23
24	Mayer, Matthew		1-3	0-1	0-0	0	0	0	1	2	- 1	0	0	0	9
	Team					3	1	4				1			
	Totals		21-60	6-27	5-11	13	21	34	14	53	11	11	7	4	200
	FG % 1st Half: 14-31					ame:	21-60		35.0%						Deadball
	3FG % 1st Half: 5-14					ame:	6-27		22.2%						Rebounds
	FT % 1st Half: 1-5	20.0%	2nd half: 4	4-6 66	.7% G	ame:	5-11		45.5%						6,2

Officials: Roger Ayers, Jamie Luckie, James Breeding Technical fouls: Butler-None. Baylor-None. Attendance: 7270

Score by periods	1st	2nd	Total
Butler	24	28	52
Baylor	34	19	53

Last FG - BUTLER 2nd-01:14, BU 2nd-03:40. Largest lead - BUTLER None, BU by 16 1st-07:01. BUTLER led for 00:00. BU led for 39:29. Game was tied for 00:31.

Points	ln Delet	Off	2nd Chance	Fast Break	Bench
BUTLER	Paint 20	T/O 7	7	2 2	Bench 1
BU	24	17	8	5	14

Score tied - 0 times. Lead changed - 0 times.

GAME 10 – *10 BAYLOR 91, UT MARTIN 63



Official Basketball Box Score -- Game Totals -- Final Statistics UT Martin vs Baylor 12/18/19 9:30 p.m. at Houston, Texas (Toyota Center)

111

UT Martin 63 • 3-7

		Total	3-Ptr		Re	bound	s							
##	Player	FG-FGA	FG-FGA	FT-FTA	Off	Def	Tot	PF	TP	Α	TO	Blk	StI	Min
01	STEWART, Parker	5-16	5-12	3-4	1	2	3	1	18	0	6	1	0	33
03	SERTOVIC, Eman	1-5	0-3	0-0	0	1	1	0	2	0	1	0	0	13
05	HAWTHORNE, JR., Dere	1-9	0-1	2-2	1	4	5	2	4	3	0	0	1	31
22	DOVE, Quintin	4-10	0-2	4-4	3	4	7	3	12	0	2	0	0	32
44	POLLA, Hannes	1-3	0-0	2-2	2	0	2	4	4	1	1	1	1	13
00	HARRIS, Ja'Darius	0-1	0-0	0-0	0	0	0	1	0	0	2	0	1	4
10	RUSTIN, Eric	1-1	0-0	1-1	1	1	2	1	3	0	0	1	0	4
11	RILEY, Jalen	0-2	0-0	0-0	1	4	5	0	0	2	2	0	0	30
13	THOMAS, Miles	7-9	1-1	2-2	2	3	5	1	17	1	2	1	1	20
24	AGUIAR, Isaac	1-1	0-0	0-1	1	0	- 1	0	2	0	0	0	0	3
31	PIERCE, Jordan	0-3	0-0	1-5	1	0	1	0	1	0	3	0	0	17
	Team				6	2	8							
	Totals	21-60	6-19	15-21	19	21	40	13	63	7	19	4	4	200
	FG % 1st Half: 10-30 33.3% 3FG % 1st Half: 4-10 40.0% FT % 1st Half: 6-10 60.0%	2nd half:	2-9 22	.2% G	ame:	21-60 6-19 15-21	;	35.0% 31.6% 71.4%						Deadball Rebounds 1

Baylor 91 • 9-1

			Total	3-Ptr	1 1 1										
##	Player		FG-FGA	FG-FGA	FT-FTA	Off	Def	Tot	PF	TP	Α	TO	Blk	StI	Min
11	Vital, Mark	*	5-6	0-0	1-2	2	0	2	2	11	2	1	1	2	24
12	Butler, Jared	*	8-16	2-8	1-1	1	1	2	2	19	6	5	0	3	31
31	Teague, MaCio	*	5-10	2-5	0-1	0	3	3	1	12	2	0	0	- 1	28
33	Gillespie, Freddie		3-4	0-0	0-0	4	2	6	2	6	- 1	0	2	- 1	19
45	Mitchell, Davion	*	9-12	1-2	0-0	0	3	3	2	19	4	0	0	4	26
00	Thamba, Flo		4-4	0-0	3-6	0	8	8	4	11	0	- 1	4	0	21
02	Bandoo, Devonte		3-7	2-4	0-0	1	6	7	0	8	5	3	0	- 1	29
13	Moffatt, Jackson		0-1	0-1	0-0	0	0	0	1	0	0	0	0	0	3
15	Okeke, Obim		0-2	0-2	0-0	0	0	0	1	0	0	0	0	0	3
24	Mayer, Matthew		2-8	1-3	0-0	2	0	2	2	5	- 1	- 1	0	1	16
	Team					3	2	5				- 1			
	Totals		39-70	8-25	5-10	13	25	38	17	91	21	12	7	13	200
	FG % 1st Half: 16-33 3FG % 1st Half: 4-13 FT % 1st Half: 2-5	30.8%	2nd half: 4	-12 33	.3% G	ame: ame: ame:	39-70 8-25 5-10		55.7% 32.0% 50.0%						Deadball Rebounds 2

Officials: Darroel George (R), Brooks Wells (U1) & Chance Moore (U2) Technical fouls: UT Martin-None. Baylor-None. Attendance:

Score by periods	1st	2nd	Total
UT Martin	30	33	63
Raylor	38	53	91

Last FG - UTM 2nd-00:15, BU 2nd-02:34. Largest lead - UTM by 1 1st-18:34, BU by 36 2nd-02:34. UTM led for 00:13. BU led for 39:25. Game was tied for 00:22.

Off T/O 17 27

Score tied - 0 times. Lead changed - 2 times.

GAME 11 - #6 BAYLOR 83, JACKSON STATE 57



Official Basketball Box Score -- Game Totals -- Final Statistics Jackson St. vs Baylor 12/30/19 12:00 am at Ferrell Center (Waco, Texas)



Jackson St. 57 • 3-10,0-0 SWAC

			Total	Total 3-Ptr Rebounds											
##	Player		FG-FGA	FG-FGA	FT-FTA	Off	Def	Tot	PF	TP	Α	TO	Blk	StI	Min
01	Roland Griffin	f	6-13	2-3	2-2	2	5	7	5	16	0	5	0	1	33
11	Jayveous McKinnis	f	1-5	0-0	0-0	4	8	12	5	2	0	0	1	0	32
03	Jonas James	g	1-4	1-2	1-2	0	0	0	3	4	0	4	0	0	30
04	Tristan Jarrett		4-17	1-5	4-6	1	1	2	3	13	2	5	0	0	23
10	Cainan McClelland	*	0-4	0-2	3-4	1	1	2	1	3	2	1	1	3	19
00	Venjie Wallis		4-11	0-0	2-2	3	2	5	2	10	0	2	0	1	32
13	Miles Daniels		2-3	1-1	0-1	0	2	2	1	5	3	1	0	2	20
21	Lemmie Howard		0-1	0-0	0-0	0	0	0	0	0	1	0	0	0	4
30	Khalil Spencer		2-2	0-0	0-0	1	1	2	2	4	0	0	0	0	7
	Team					2	2	4							
	Totals		20-60	5-13	12-17	14	22	36	22	57	8	18	2	7	200
	FG % 1st Half: 9-31 3FG % 1st Half: 3-8 FT % 1st Half: 3-4	37.5%	2nd half: 2	2-5 40	.0% Ga	ime:	20-60 5-13 12-17	3	3.3% 8.5% 70.6%						Deadball Rebounds 2

Baylor 83 • 10-1,0-0 Big 12

			Total	3-Ptr		. Re	bound	ls .							
##	Player		FG-FGA	FG-FGA	FT-FTA	Off	Def	Tot	PF	TP	Α	TO	Blk	Stl	Min
11	Vital, Mark	f	3-8	0-4	0-2	1	5	6	1	6	3	3	0	4	27
33	Gillespie, Freddie	f	3-3	0-0	4-4	5	8	13	0	10	1	0	0	0	21
12	Butler, Jared	g	5-10	4-6	4-4	0	3	3	1	18	3	3	1	1	29
31	Teague, MaCio	g	5-11	3-6	3-5	1	4	5	1	16	2	4	0	2	27
45	Mitchell, Davion	g	5-6	2-3	2-2	0	1	- 1	4	14	5	2	0	3	25
00	Thamba, Flo		0-4	0-0	2-4	1	3	4	1	2	0	0	0	0	12
02	Bandoo, Devonte		2-4	1-2	0-0	1	1	2	3	5	1	2	0	0	25
15	Okeke, Obim		0-1	0-0	0-0	0	1	- 1	0	0	0	0	0	0	2
24	Mayer, Matthew		2-3	0-0	1-4	2	0	2	1	5	0	1	0	0	12
25	Clark, Tristan		2-4	0-0	3-3	0	2	2	2	7	1	0	2	0	20
	Team					0	0	0							
	Totals		27-54	10-21	19-28	11	28	39	14	83	16	15	3	10	200
	FG % 1st Half: 16-28 3FG % 1st Half: 6-12					ame:	27-54 10-21		50.0% 17.6%						Deadball Rebounds
						ame:	19-28		67.9%						3,1

Officials: Nathan Farrell.Chance Moore.James Luckie Technical fouls: Jackson St.-None. Baylor-None. Attendance: 6773

Score by periods	1st	2nd	Total
Jackson St.	24	33	57
Baylor	48	35	83

Last FG - JSU 2nd-00:11, BU 2nd-01:05. Largest lead - JSU by 1 1st-12:50, BU by 32 2nd-03:17. JSU led for 01:00. BU led for 34:26. Game was fied for

	In	Off	2nd	Fast	
Points	Paint	T/O	Chance	Break	Bench
JSU	24	9	15	3	19
BU	30	28	10	18	19

GAME 12 – #6 BAYLOR 59, TEXAS 44



Official Basketball Box Score -- Game Totals -- Final Statistics Texas vs Baylor 01/04/20 7:00 pm at Ferrell Center (Waco, Texas)

2:41

Texas 44 • 10-3,0-1 Big 12

			Total	3-Ptr		Re	ebound	ls .							
##	Player		FG-FGA	FG-FGA	FT-FTA	Off	Def	Tot	PF	TP	Α	TO	Blk	Stl	Min
20	Jericho Sims	f	6-10	0-0	1-4	6	9	15	1	13	1	1	1	0	38
33	Kamaka Hepa	f	0-2	0-2	0-0	0	1	- 1	2	0	3	0	2	2	29
01	Andrew Jones	g	3-9	1-5	2-5	0	4	4	4	9	1	2	0	0	30
02	Matt Coleman III	g	4-10	1-1	0-2	0	3	3	3	9	1	2	0	0	32
13	Jase Febres	g	0-7	0-5	2-4	0	1	1	2	2	1	2	0	0	28
00	Gerald Liddell		0-1	0-0	0-0	1	0	- 1	2	0	0	1	1	0	7
03	Courtney Ramey		5-12	1-2	0-0	1	3	4	1	11	2	2	0	0	31
05	Royce Hamm Jr.		0-0	0-0	0-0	0	1	1	- 1	0	0	0	0	0	2
22	Kai Jones		0-1	0-1	0-0	0	1	1	1	0	0	0	0	0	3
	Team					1	3	4				1			
	Totals		18-52	3-16	5-15	9	26	35	17	44	9	11	4	2	200
	FG % 1st Half: 10-26					ame:	18-52		34.6%						Deadball
	3FG % 1st Half: 1-6					ame:	3-16 5-15		18.8%						Rebounds 6
	FT % 1st Half: 2-3					ame:	5-15		33.3%						

Baylor 59 • 11-1,1-0 Big 12

			Total	3-Ptr		Re	ebound	ls							
##	Player		FG-FGA	FG-FGA	FT-FTA	Off	Def	Tot	PF	TP	Α	TO	Blk	StI	Min
11	Vital, Mark	f	2-8	0-1	0-1	6	1	7	1	4	0	1	2	2	26
33	Gillespie, Freddie	f	2-6	0-0	1-1	6	6	12	3	5	0	0	4	0	29
12	Butler, Jared	g	4-15	1-6	4-4	2	4	6	3	13	0	3	0	0	34
31	Teague, MaCio	g	5-16	2-7	9-9	0	6	6	1	21	- 1	- 1	1	- 1	37
45	Mitchell, Davion	g	1-5	1-2	0-0	0	5	5	4	3	3	2	0	1	23
00	Thamba, Flo		0-1	0-0	0-0	1	2	3	0	0	0	0	1	0	5
02	Bandoo, Devonte		2-7	0-0	0-1	1	3	4	0	4	0	0	0	0	23
24	Mayer, Matthew		3-5	1-1	0-0	1	0	1	2	7	2	0	0	- 1	17
25	Clark, Tristan		1-1	0-0	0-0	0	0	0	2	2	0	1	0	0	6
	Team					2	2	4							
	Totals		20-64	5-17	14-16	19	29	48	16	59	6	8	8	5	200
	FG % 1st Half: 13-33 39.4% 3FG % 1st Half: 5-13 38.5% FT % 1st Half: 5-6 83.3%		2nd half: (0-4 0	.0% G	ame: ame: ame:	20-64 5-17 14-16	- 2	31.3% 29.4% 37.5%						Deadball Rebounds 1

Officials: Clarence Armstrong, Brooks Wells, Gary Maxwell Technical fouls: Texas-None. Baylor-None. Attendance: 6063

20 21 44 UT 26 5	Score by periods	1st	2nd	Total		In	Of
36 23 59 UT 26 5				44	Points	Paint	T/O
		36	23	59	UT BU	26 22	5 16

Last FG - UT 2nd-00:54, BU 2nd-00:29. Largest lead - UT by 1 1st-19:04, BU by 16 2nd-02:37. UT led for 01:04. BU led for 37:32. Game was tied for 00:56.

Score tied - 0 times. Lead changed - 3 times.

GAME 13 – #4 BAYLOR 57, #22 TEXAS TECH 52



Official Basketball Box Score -- Game Totals -- Final Statistics 01/07/20 8:00 pm at Lubbock, TX (United Supermarkets Arena)



Baylor 57 • 12-1,2-0 Big 12

			Total	3-Ptr		Re	ebound	is							
**	Player		FG-FGA	FG-FGA	FT-FTA	Off	Def	Tot	PF	TP	Α	TO	Blk	StI	Min
11	Vital, Mark	f	2-3	0-0	4-8	4	9	13	3	8	1	1	0	3	30
33	Gillespie, Freddie	f	4-7	0-0	1-2	7	3	10	3	9	0	0	2	0	30
12	Butler, Jared	g	2-8	0-4	1-2	1	1	2	4	5	2	4	0	1	20
31	Teague, MaCio	9	2-4	0-2	3-4	0	2	2	1	7	1	0	0	0	35
45	Mitchell, Davion	9	6-10	2-2	0-0	1	3	4	3	14	0	4	0	1	31
02	Bandoo, Devonte		3-8	1-2	0-1	1	6	7	3	7	0	4	0	1	27
24	Mayer, Matthew		2-7	1-3	0-0	0	2	2	1	5	2	3	0	0	17
25	Clark, Tristan		1-4	0-0	0-0	0	0	0	3	2	0	2	0	0	10
	Team					3	1	4				2			
	Totals		22-51	4-13	9-17	17	27	44	21	57	6	20	2	6	200
	FG % 1st Half: 9-25					ame:	22-51		43.1%						Deadball
	3FG % 1st Half: 1-7					Same:	4-13		30.8%					F	Rebounds
	FT % 1st Half: 2-4	50.0%	2nd half: 7	-13 53	.8% G	ame:	9-17		52.9%						5

Texas Tech 52 • 10-4.1-1 Big 12

			lotal	3-Ptr		. Re	ebound	is .							
##	Player		FG-FGA	FG-FGA	FT-FTA	Off	Def	Tot	PF	TP	Α	TO	Blk	StI	Min
22	TJ Holyfield	f	2-4	0-1	1-2	3	2	5	3	5	2	1	0	0	24
00	Kyler Edwards	g	4-11	2-6	0-2	1	1	2	5	10	3	2	4	2	36
01	Terrence Shannon, J	g	2-7	0-0	0-0	3	4	7	3	4	0	2	1	0	29
03	Jahmi'us Ramsey	g	7-17	5-10	1-2	1	4	5	2	20	3	2	1	2	38
25	Davide Moretti	g	3-11	0-6	2-3	0	0	0	3	8	1	1	0	2	37
12	Andrei Savrasov		0-0	0-0	0-0	0	0	0	0	0	0	0	0	0	1
15	Kevin McCullar		0-0	0-0	0-0	0	0	0	0	0	0	1	0	0	3
24	Avery Benson		0-1	0-0	0-0	0	0	0	0	0	0	0	0	0	2
44	Chris Clarke		2-3	0-0	1-3	1	4	5	2	5	4	3	1	2	30
	Team					1	0	1				1			
	Totals		20-54	7-23	5-12	10	15	25	18	52	13	13	7	8	200
	FG % 1st Half: 7-25 3FG % 1st Half: 3-13 FT % 1st Half: 1-4	23.1%	2nd half: 4	-10 40	.0% G	ame: ame: ame:	20-54 7-23 5-12	:	37.0% 30.4% 41.7%						Deadball Rebounds 4

Officials: Larry Spaulding, Darron George, Doug Sirmons Technical fouls: Baylor-None. Texas Tech-None. Attendance: 15098

2019-20 Men's Basketball. Round: 0. Baylor vs Texas Tech. Played at United Sup

Score by periods	1st	2nd	Total
Baylor	21	36	57
Texas Tech	18	34	52

Last FG - BU 2nd-03:06, TTU 2nd-00:08. Largest lead - BU by 8 2nd-16:43, TTU by 3 1st-17:53. BU led for 29:59. TTU led for 04:33. Game was fied for 05:28.

Points	In Paint	Off T/O	2nd Chance	Fast Break	Bench
BU	30	14	15	2	14
TTU	24	20	8	8	5

Score tied - 3 times. Lead changed - 1 time.

GAME 14 – *4 BAYLOR 67, *3 KANSAS 55



Official Basketball Box Score -- Game Totals -- Final Statistics Baylor vs Kansas 01/11/20 12:00 pm at Allen Fieldhouse (Lawrence, Kan.)



Baylor 67 • 13-1,3-0 Big 12

			rotai	3-Ptr		R	ebound	IS							
##	Player		FG-FGA	FG-FGA	FT-FTA	Off	Def	Tot	PF	TP	Α	TO	Blk	Stl	Min
11	Vital, Mark	f	1-7	0-1	2-2	1	5	6	3	4	4	0	0	3	38
33	Gillespie, Freddie	f	6-12	0-0	1-2	1	4	5	3	13	0	0	1	1	31
12	Butler, Jared	g	9-18	3-7	1-2	1	3	4	3	22	3	0	1	2	33
31	Teague, MaCio	g	6-10	3-5	1-1	2	5	7	2	16	3	0	0	0	35
45	Mitchell, Davion	g	4-10	2-5	0-0	0	2	2	1	10	- 1	2	0	1	36
00	Thamba, Flo		0-0	0-0	0-0	0	0	0	0	0	0	0	0	0	4
02	Bandoo, Devonte		0-2	0-1	0-0	0	0	0	1	0	1	1	0	0	9
24	Mayer, Matthew		0-0	0-0	0-0	0	2	2	0	0	- 1	2	0	2	8
25	Clark, Tristan		1-1	0-0	0-0	0	0	0	3	2	0	0	0	0	6
	Team					2	3	5							
	Totals		27-60	8-19	5-7	7	24	31	16	67	13	5	2	9	200
	FG % 1st Half: 14-29					Game:	27-60		15.0%						Deadball
	3FG % 1st Half: 4-9					Game:	8-19		12.1%					-	Rebound

Kansas 55 • 12-3,2-1 Big 12

			Total	3-Ptr	r Rebounds										
##	Player		FG-FGA	FG-FGA	FT-FTA	Off	Def	Tot	PF	TP	Α	TO	Blk	StI	Min
33	David McCormack	f	0-2	0-0	0-0	0	1	1	1	0	0	0	1	0	10
35	Udoka Azubuike	c	3-6	0-0	0-0	3	8	11	1	6	0	2	7	- 1	32
00	Marcus Garrett	g	4-9	1-2	2-2	0	4	4	4	11	4	4	0	0	34
01	Devon Dotson	g	4-10	1-4	0-0	0	1	1	0	9	3	2	0	- 1	28
30	Ochai Agbaji	g	2-7	0-1	2-2	2	3	5	0	6	1	3	0	- 1	33
02	Christian Braun		0-2	0-0	4-4	1	1	2	2	4	0	0	0	0	22
04	Isaiah Moss		5-12	2-8	3-4	0	3	3	1	15	1	2	0	0	30
13	Tristan Enaruna		1-2	0-0	0-0	0	1	1	0	2	0	0	1	0	5
22	Silvio DeSousa		1-1	0-0	0-2	3	1	4	- 1	2	0	1	1	0	6
	Team					0	2	2							
	Totals		20-51	4-15	11-14	9	25	34	10	55	9	14	10	3	200
	FG % 1st Half: 9-25 3FG % 1st Half: 4-11 FT % 1st Half: 2-4	36.4%	2nd half: (0-4 0	.0% G	ame: ame: ame:	20-51 4-15 11-14		39.2% 26.7% 78.6%						Deadball Rebounds 1,1

Officials: Tony Padilla, James Luckie, Kipp Kissinger Technical fouls: Baylor-None. Kansas-None. Attendance: 16300

Score by periods	1st	2nd	Total
Baylor	37	30	67
Kansas	24	31	55

Last FG - BU 2nd-00:49, KU 2nd-00:00. Largest lead - BU by 17 2nd-02:29, KU by 5 1st-07:56. BU led for 30:46. KU led for 07:56. Game was tied for 01:18.

Fast Break 10 7 Off T/O 21 2

Score tied - 1 time. Lead changed - 2 times.

GAME 15 – #2 BAYLOR 68, IOWA STATE 55



Official Basketball Box Score -- Game Totals -- Final Statistics lowa St. vs Baylor 01/15/20 7:00 pm at Ferrell Center (Waco, Texas)



Iowa St. 55 • 8-8,1-3 Big 12

			rotai	3-Ptr		. 10									
##	Player		FG-FGA	FG-FGA	FT-FTA	Off	Def	Tot	PF	TP	Α	TO	Blk	Stl	Min
04	George Conditt	f	3-5	0-0	1-1	2	2	4	5	7	1	4	0	1	16
12	Michael Jacobson	f	2-4	0-0	1-1	2	3	5	3	5	1	0	1	- 1	25
11	Prentiss Nixon	g	4-8	1-3	0-0	0	2	2	3	9	0	0	0	0	28
22	Tyrese Haliburton	g	2-12	2-9	0-0	1	7	8	1	6	9	4	2	3	40
45	Rasir Bolton	g	3-10	2-4	1-4	0	4	4	1	9	3	3	0	0	27
00	Zion Griffin		3-4	1-2	0-0	0	1	- 1	2	7	0	1	1	0	11
02	Caleb Grill		2-4	0-2	0-0	0	2	2	0	4	- 1	0	0	0	8
03	Tre Jackson		0-3	0-2	0-0	0	1	- 1	4	0	1	0	1	0	21
24	Terrence Lewis		1-3	0-1	0-0	0	1	1	1	2	1	0	0	0	7
33	Solomon Young		3-5	0-0	0-0	2	0	2	0	6	0	0	1	0	17
	Team					1	2	3							
	Totals		23-58	6-23	3-6	8	25	33	20	55	17	12	6	5	200
	FG % 1st Half: 10-28 35.7% 3FG % 1st Half: 3-10 30.0% FT % 1st Half: 2-5 40.0%	2	nd half: 3		.1% (Game: Game: Game:	23-58 6-23 3-6	2	39.7% 26.1% 50.0%						Deadball Rebounds 2,1

Baylor 68 • 14-1,4-0 Big 12

			TOTAL	. อ-คน		Repoullus									
##	Player		FG-FGA	FG-FGA	FT-FTA	Off	Def	Tot	PF	TP	Α	TO	Blk	Stl	Min
11	Vital, Mark	f	5-9	0-2	1-5	3	4	7	3	11	1	2	0	2	31
33	Gillespie, Freddie	f	6-8	0-0	2-4	6	5	11	1	14	0	0	2	1	27
12	Butler, Jared	g	7-16	3-7	2-2	0	2	2	1	19	5	4	0	2	29
31	Teague, MaCio	g	0-7	0-2	2-2	2	6	8	1	2	1	2	1	1	32
45	Mitchell, Davion	g	6-11	2-5	3-3	0	3	3	3	17	6	2	1	0	35
00	Thamba, Flo		0-0	0-0	1-2	1	0	- 1	0	1	0	0	0	0	4
02	Bandoo, Devonte		1-7	0-3	1-2	1	- 1	2	1	3	0	1	0	0	24
24	Mayer, Matthew		0-3	0-1	0-0	0	1	1	1	0	0	0	0	0	9
25	Clark, Tristan		0-1	0-0	1-2	2	2	4	2	1	0	0	0	0	9
	Team					2	4	6				1			
	Totals		25-62	5-20	13-22	17	28	45	13	68	13	12	4	6	200
	FG % 1st Half: 10-29 34. 3FG % 1st Half: 1-11 9.					me: me:	25-62 5-20		40.3% 25.0%						Deadball Rebounds
	FT % 1st Half: 9-16 56.	3% 2	nd half: 4	1-6 66.	.7% Ga	me:	13-22	5	59.1%						3

Officials: Jeb Hartness, Chris Rastatter, Bert Smith Technical fouls: Iowa St.-None. Baylor-None. Attendance: 8500

Score by periods	1st	2nd	Total
Iowa St.	25	30	55
Baylor	30	38	68

Last FG - ISU 2nd-00:35, BU 2nd-00:04. Largest lead - ISU by 2 1st-16:36, BU by 20 2nd-05:42. ISU led for 02:35. BU led for 34:05. Game was tied for 03:20.

	In	Off	2nd	Fast		
Points	Paint	T/O	Chance	Break	Bench	
ISU	22	5	9	16	19	
BU	34	14	12	9	5	

Score tied - 2 times. Lead changed - 8 times.

GAME 16 – #2 BAYLOR 75, OKLAHOMA STATE 68



Official Basketball Box Score -- Game Totals -- Final Statistics Baylor vs Oklahoma St. 01/18/20 11:00 am at Stillwater, Okla. (Gallagher-Iba Arena)



Baylor 75 • 15-1,5-0 Big 12

			lotal	3-Ptr	Rebounds										
##	Player		FG-FGA	FG-FGA	FT-FTA	Off	Def	Tot	PF	TP	Α	TO	Blk	Stl	Min
11	Vital, Mark	f	0-2	0-0	0-0	2	1	3	2	0	3	2	0	1	24
33	Gillespie, Freddie	f	6-8	0-0	5-6	3	1	4	4	17	0	2	4	2	25
12	Butler, Jared	g	6-15	2-6	3-5	0	1	1	3	17	6	- 1	0	3	34
31	Teague, MaCio	g	2-9	1-6	4-4	1	4	5	1	9	- 1	0	0	0	32
45	Mitchell, Davion	g	0-5	0-3	0-0	1	4	5	1	0	0	3	0	0	31
00	Thamba, Flo		0-0	0-0	2-2	0	0	0	1	2	0	0	0	0	3
02	Bandoo, Devonte		5-9	4-6	2-2	0	3	3	0	16	2	1	0	1	25
24	Mayer, Matthew		1-3	1-2	3-4	0	2	2	2	6	2	0	0	0	14
25	Clark, Tristan		4-4	0-0	0-0	0	2	2	1	8	0	0	0	0	12
	Team					2	3	5							
	Totals		24-55	8-23	19-23	9	21	30	15	75	14	9	4	7	200
	FG % 1st Half: 11-31					ame:	24-55		13.6%						Deadball
	3FG % 1st Half: 2-12					ame:	8-23		34.8%					- 1	Rebounds
	FT % 1st Half: 3-4	75.0%	2nd half: 16	5-19 84	1.2% G	ame:	19-23		32.6%						1

Oklahoma St. 68 • 9-8,0-5 Big 12

			Total	3-Ptr	Rebounds										
##	Player		FG-FGA	FG-FGA	FT-FTA	Off	Def	Tot	PF	TP	Α	TO	Blk	StI	Min
12	Cameron McGriff	f	6-13	4-6	0-0	1	4	5	4	16	0	2	2	0	36
22	Kalib Boone	f	0-1	0-0	0-0	0	0	0	3	0	0	1	0	0	7
00	Avery Anderson, III	g	0-3	0-0	0-0	0	1	1	4	0	1	2	0	2	14
13	Isaac Likekele	g	5-14	0-2	6-8	2	7	9	4	16	5	5	0	4	35
21	Lindy Waters, III	g	5-11	2-7	2-2	0	4	4	2	14	5	0	0	0	37
02	Chris Harris Jr.		0-0	0-0	0-0	0	0	0	0	0	2	0	0	0	5
04	Thomas Dziagwa		4-10	4-9	2-3	0	2	2	0	14	0	3	0	0	30
14	Yor Anei		3-4	0-0	2-2	5	3	8	2	8	0	1	0	0	30
20	Keylan Boone		0-0	0-0	0-0	0	0	0	0	0	0	1	0	0	2
35	Hidde Roessink		0-0	0-0	0-0	1	1	2	0	0	0	0	0	0	4
	Team					3	3	6							
	Totals		23-56	10-24	12-15	12	25	37	19	68	13	15	2	6	200
	FG % 1st Half: 12-28	42.9%	2nd half: 1	1-28 39	9.3% G	ame:	23-56	4	11.1%						Deadball
	3FG % 1st Half: 8-14					ame:	10-24		1.7%						Rebounds
	FT % 1st Half: 4-5	80.0%	2nd half: 8	3-10 80	1.0% Gi	ame:	12-15	8	30.0%						3

Score by periods	1st	2nd	Total
Baylor	27	48	75
Oklahoma St.	36	32	68

Last FG - BU 2nd-01:31, OSU 2nd-00:27. Largest lead - BU by 7 2nd-00:05, OSU by 12 1st-01:27. BU led for 07:36. OSU led for 30:13. Game was tied for 02:11.

Score tied - 3 times. Lead changed - 5 times.

GAME 17 – #1 BAYLOR 61, OKLAHOMA 57



Official Basketball Box Score - Game Totals - Final Statistics Oklahoma vs Baylor 01/20/20 8:00 pm at Ferrell Center (Waco, Texas)

2:11

Oklahoma 57 • 12-6,3-3 Big 12

			· IUIAI	J*F ti		. 110	Dound	١٥.							
##	Player		FG-FGA	FG-FGA	FT-FTA	Off	Def	Tot	PF	TP	Α	TO	Blk	Stl	Min
21	Kristian Doolittle	f	4-14	0-2	0-0	4	7	11	2	8	4	1	1	1	30
35	Brady Manek	f	7-13	4-8	3-4	2	8	10	2	21	0	1	0	4	32
11	De'Vion Harmon	g	1-4	0-0	2-4	0	1	1	1	4	3	0	0	2	31
12	Austin Reaves	g	3-17	2-11	0-0	0	3	3	3	8	4	1	0	0	30
24	Jamal Bieniemy	g	2-4	1-2	0-0	0	2	2	3	5	1	2	0	0	33
00	Victor Iwuakor		1-3	0-0	0-0	3	1	4	1	2	- 1	1	0	0	10
01	Jalen Hill		0-0	0-0	0-0	0	0	0	0	0	0	0	0	1	9
15	Alondes Williams		2-4	2-2	1-2	0	1	1	2	7	0	2	1	0	17
52	Kur Kuath		1-1	0-0	0-0	1	1	2	1	2	0	0	4	1	8
	Team					2	0	2							
	Totals		21-60	9-25	6-10	12	24	36	15	57	13	8	6	9	200
	FG % 1st Half: 9-25 3FG % 1st Half: 4-10 FT % 1st Half: 2-4	40.0%	2nd half: 5	-15 33	.3% G	ame: ame: ame:	21-60 9-25 6-10	:	35.0% 36.0% 50.0%						Deadball Rebounds 2,2

Baylor 61 • 16-1,6-0 Big 12

			lotal	3-Ptr	tr Rebounds										
##	Player		FG-FGA	FG-FGA	FT-FTA	Off	Def	Tot	PF	TP	Α	TO	Blk	Stl	Min
11	Vital, Mark	f	1-5	0-1	0-1	4	4	8	2	2	1	1	2	0	26
33	Gillespie, Freddie	f	6-8	0-0	0-1	6	9	15	3	12	- 1	1	1	0	29
12	Butler, Jared	g	2-13	0-6	0-1	1	3	4	1	4	- 1	2	0	0	31
31	Teague, MaCio	g	4-13	2-9	6-7	0	1	1	0	16	2	1	0	3	35
45	Mitchell, Davion	g	5-12	3-7	0-0	1	3	4	3	13	1	2	- 1	1	32
02	Bandoo, Devonte		1-4	1-2	2-2	3	5	8	0	5	5	1	0	0	24
24	Mayer, Matthew		0-4	0-1	3-3	0	2	2	0	3	0	0	0	0	11
25	Clark, Tristan		3-4	0-0	0-0	1	0	1	3	6	0	3	- 1	0	12
	Team					2	1	3							
	Totals		22-63	6-26	11-15	18	28	46	12	61	11	11	5	4	200
	FG % 1st Half: 14-38					me:	22-63		34.9%						Deadball
	3FG % 1st Half: 5-17					ime:	6-26		23.1%					F	Rebounds
	FT % 1st Half: 2-2	100.0%	2nd half: 9	9-13 69	.2% Ga	ime:	11-15	- 1	73.3%						1,1

Officials: Roger Ayers, Keith Kimble, Doug Sirmons Technical fouls: Oklahoma-None. Baylor-None. Attendance: 9217

Score by periods	1st	2nd	Total
Oklahoma	24	33	57
Baylor	35	26	61

Last FG - OU 2nd-00:42, BU 2nd-01:38. Largest lead - OU by 1 1st-11:47, BU by 11 1st-00:43. OU led for 00:26. BU led for 37:03. Game was fied for 02:31.

	In	Off	2nd	Fast	
Points	Paint	T/O	Chance	Break	Bench
OU	20	14	12	9	11
BU	24	8	14	7	14

Score tied - 3 times. Lead changed - 2 times.

GAME 18 – #1 **BAYLOR** 72, FLORIDA 61



Official Basketball Box Score -- Game Totals -- Final Statistics Baylor vs Florida 01/25/20 8:00 pm at O'Connell Center (Gainesville, Fla.) >:11

Baylor 72 • 17-1,6-0 Big 12

			Total	3-Ptr		Re	ebound	ls							
**	Player		FG-FGA	FG-FGA	FT-FTA	Off	Def	Tot	PF	TP	Α	TO	Blk	Stl	Min
11	Vital, Mark	f	2-3	0-0	0-0	4	6	10	3	4	0	1	0	1	29
33	Gillespie, Freddie	f	4-8	0-0	1-1	2	5	7	2	9	0	2	1	- 1	35
12	Butler, Jared	g	4-8	2-3	0-0	1	1	2	3	10	3	2	0	0	25
31	Teague, MaCio	g	5-12	2-6	4-4	0	6	6	2	16	3	0	1	0	37
45	Mitchell, Davion	g	2-13	1-5	7-8	1	0	1	3	12	6	3	0	1	36
00	Thamba, Flo		0-1	0-0	0-0	0	0	0	2	0	0	- 1	0	0	5
02	Bandoo, Devonte		5-7	3-4	3-3	0	4	4	4	16	1	2	0	0	24
24	Mayer, Matthew		2-3	1-1	0-0	0	1	1	0	5	0	- 1	1	0	9
	Team					5	1	6				- 1			
	Totals		24-55	9-19	15-16	13	24	37	19	72	13	13	3	3	200
	FG % 1st Half: 16-28					ame:	24-55		13.6%						Deadball
	3FG % 1st Half: 6-12					ame:	9-19		17.4%					F	Rebounds
	FT % 1st Half: 2-2	100.0%	2nd half: 1	3-14 92	.9% G	ame:	15-16	9	93.8%						1

Florida 61 • 12-7.4-2 SEC

			Total	3-Ptr		Re	ebound	ls							
Player			FG-FGA	FG-FGA	FT-FTA	Off	Def	Tot	PF	TP	Α	TO	Blk	Stl	Min
Omar Payne		f	1-1	0-0	0-0	2	2	4	2	2	0	1	3	1	29
Keyontae Johnson		f	9-17	2-5	0-0	1	4	5	3	20	0	2	0	0	28
Kerry Blackshear		f	3-5	0-1	3-6	2	2	4	3	9	3	1	1	2	28
Andrew Nembhard		g	6-14	0-4	4-5	0	4	4	1	16	8	- 1	0	1	32
Noah Locke		g	1-5	1-4	0-1	0	1	1	4	3	0	- 1	0	1	24
Ques Glover			1-4	1-1	2-2	0	1	1	0	5	0	1	0	0	15
Tre Mann			2-4	0-1	2-2	0	2	2	1	6	0	0	0	0	19
Scottie Lewis			0-2	0-1	0-0	0	0	0	3	0	0	0	2	0	25
Team						3	2	5							
Totals			23-52	4-17	11-16	8	18	26	17	61	11	7	6	5	200
FG % 1st Half: 11-28 3FG % 1st Half: 3-9 FT % 1st Half: 4-4	39.3% 33.3% 100.0%	2	2nd half: 1	1-8 12	.5% G	ame:	23-52 4-17 11-16	- 2	23.5%						Deadball Rebounds
	Omar Payne Keyontae Johnson Kery Blackshear Andrew Nembhard Noah Locke Ques Glover Tre Mann Scottie Lewis Team Totals FG % 1st Half: 11-28 376 % 1st Half: 3-9	Omar Payne Keyontae Johnson Kerry Blackshear Andrew Nembhard Noah Locke Ques Glover Tre Mann Scottle Lewis Team Totals FG % 1st Half. 11-28 39.3% 376 % 1st Half. 39.3% 376 % 1st Half. 39.3%	Omar Payne f Keyontae Johnson f Kery Blackshear f Andrew Nembhard g Noah Locke g Ques Glover Tre Mann Scottie Lewis Team Totals F6 % 1st Half: 11-28 39.3% F6 % 1st Half: 3-9 33.3% 23.3%	Player	Player	Player	Player	Player	Player	Player	Player	Player	Player	Player	Player

Officials: Randy Heimerman, Steven Anderson, Chuck Jones Technical fouls: Baylor-None. Florida-None.

Attendance: 11092

Score by periods	1st	2nd	Total
Baylor	40	32	72
Florida	29	32	61

Last FG - BU 2nd-04:03, UF 2nd-00:08. Largest lead - BU by 19 2nd-13:56, UF by 8 1st-13:39. BU led for 26:37. UF led for 10:44. Game was tied for 02:39. In Off 2nd Fast
ints Paint T/O Chance Break Benc
1 20 6 8 5 21
1 32 12 9 11 11

Score tied - 4 times. Lead changed - 1 time.

GAME 19 - #1 BAYLOR 67, IOWA STATE 53



Official Basketball Box Score -- Game Totals -- Final Statistics
Baylor vs lowa St.
01/29/20 8:00 pm at Hilton Coliseum (Ames, Iowa)



Baylor 67 • 18-1,7-0 Big 12

			Total	3-Ptr		. Re	bound	ls .							
##	Player		FG-FGA	FG-FGA	FT-FTA	Off	Def	Tot	PF	TP	Α	TO	Blk	Stl	Min
11	Vital, Mark	f	4-6	0-0	0-0	5	4	9	1	8	7	2	0	1	31
33	Gillespie, Freddie	f	5-6	0-0	2-2	3	6	9	4	12	0	0	3	0	25
12	Butler, Jared	g	4-11	0-6	0-0	1	1	2	2	8	- 1	3	0	2	23
31	Teague, MaCio	g	6-14	2-8	1-2	2	2	4	1	15	2	0	0	2	35
45	Mitchell, Davion	g	4-10	0-2	2-2	0	5	5	3	10	3	1	1	4	32
02	Bandoo, Devonte		4-11	2-4	2-2	1	2	3	0	12	- 1	1	0	0	29
24	Mayer, Matthew		0-2	0-0	0-0	1	1	2	2	0	0	1	1	0	8
25	Clark, Tristan		1-2	0-0	0-1	0	3	3	2	2	0	2	0	0	17
	Team					1	1	2							
	Totals		28-62	4-20	7-9	14	25	39	15	67	14	10	5	9	200
	FG % 1st Half: 14-28 3FG % 1st Half: 3-10 FT % 1st Half: 2-3	30.0%	2nd half: 1	-10 10	.0% G	ame: ame: ame:	28-62 4-20 7-9		15.2% 20.0% 77.8%						Deadball Rebounds 1,1

Iowa St. 53 • 9-11,2-5 Big 12

			lotai	3-Ptr		. К	ebound	ıs .							
##	Player		FG-FGA	FG-FGA	FT-FTA	Off	Def	Tot	PF	TP	Α	TO	Blk	Stl	Min
04	George Conditt	f	2-5	0-0	0-0	1	2	3	0	4	0	0	0	0	14
12	Michael Jacobson	f	1-4	0-0	2-2	1	1	2	2	4	- 1	3	0	0	22
11	Prentiss Nixon	g	1-7	0-4	1-2	1	2	3	2	3	0	0	0	1	22
22	Tyrese Haliburton	g	4-11	0-3	9-9	2	6	8	2	17	3	5	2	0	40
45	Rasir Bolton	g	7-14	4-8	1-1	0	2	2	2	19	2	5	0	2	37
00	Zion Griffin		1-2	0-0	0-0	0	1	- 1	1	2	0	1	0	2	15
02	Caleb Grill		0-0	0-0	0-0	0	1	- 1	0	0	0	0	0	0	10
03	Tre Jackson		1-3	0-2	0-0	0	3	3	3	2	- 1	0	0	0	19
24	Terrence Lewis		0-0	0-0	0-0	0	0	0	0	0	0	0	0	0	2
33	Solomon Young		1-4	0-0	0-1	2	1	3	1	2	0	2	0	0	19
	Team					1	1	2							
	Totals		18-50	4-17	13-15	8	20	28	13	53	7	16	2	5	200
	FG % 1st Half: 9-25					ame:	18-50		36.0%						Deadball
	3FG % 1st Half: 4-10					ame:	4-17		23.5%					F	Rebounds
	FT % 1st Half: 4-4	100.0%	2nd half: 9	9-11 81.	.8% Ga	ame:	13-15	8	36.7%						0,1

Officials: Nathan Farrell, Brent Hampton, Kipp Kissinger Technical fouls: Baylor-Mitchell, Davion. Iowa St.-TEAM. Attendance: 13896

Score by periods	1st	2nd	Total
Baylor	33	34	67
Iowa St.	26	27	53

Last FG - BU 2nd-01:38, ISU 2nd-00:50. Largest lead - BU by 20 2nd-05:30, ISU by 5 1st-18:18. BU led for 35:37. ISU led for 03:35. Game was tied for 00:48.

Points	In Paint	Off T/O	2nd Chance	Fast Break	Bench
BU	44	18	15	6	14
ISU	22	8	7	2	6

Score tied - 1 time.

GAME 20 - #1 BAYLOR 68, TCU 52



Official Basketball Box Score -- Game Totals -- Final Statistics TCU vs Baylor 02/01/20 3:00 pm at Ferrell Center (Waco, Texas)



TCU 52 • 13-8,4-4 Big 12

	02 10-0,4-4 Dig 12														
			Total	3-Ptr		Re	ebound	is							
##	Player		FG-FGA	FG-FGA	FT-FTA	Off	Def	Tot	PF	TP	Α	TO	Blk	StI	Min
10	Diante Smith	f	0-1	0-0	2-2	1	0	1	2	2	1	2	0	0	10
21	Kevin Samuel	С	4-6	0-0	1-2	3	4	7	2	9	0	4	6	0	32
01	Desmond Bane	g	5-14	3-6	1-2	0	3	3	2	14	2	2	1	2	37
02	Edric Dennis	g	1-4	1-3	0-0	0	0	0	1	3	1	- 1	0	1	12
22	RJ Nembhard	g	3-13	1-3	1-3	1	7	8	2	8	3	2	0	0	36
03	Francisco Farabello		1-6	0-5	3-3	0	1	1	2	5	5	- 1	0	1	29
04	PJ Fuller		1-3	0-1	0-0	0	0	0	1	2	1	0	0	1	14
05	Jaire Grayer		4-6	1-3	0-1	4	2	6	2	9	0	- 1	0	0	22
23	Jaedon LeDee		0-0	0-0	0-0	1	1	2	2	0	0	2	0	0	8
	Team					2	0	2							
	Totals		19-53	6-21	8-13	12	18	30	16	52	13	15	7	5	200
	FG % 1st Half: 8-30 3FG % 1st Half: 2-12	16.7%	2nd half:	4-9 44	.4% G	ame: ame:	19-53 6-21	- 2	35.8% 28.6%						Deadball Rebounds
	FT % 1st Half: 6-8	75.0%	2nd half:	2-5 40	.0% G	ame:	8-13	- 6	31.5%						2,3

Baylor 68 • 19-1,8-0 Big 12

			Total	3-Ptr		Re	bound	s							
##	Player		FG-FGA	FG-FGA	FT-FTA	Off	Def	Tot	PF	TP	Α	TO	Blk	StI	Min
11	Vital, Mark	f	0-0	0-0	1-2	3	1	4	2	1	2	2	0	0	22
33	Gillespie, Freddie	f	3-6	0-0	6-8	4	7	11	3	12	0	1	6	0	33
12	Butler, Jared	g	3-12	1-3	3-3	0	2	2	2	10	3	4	1	0	30
31	Teague, MaCio	g	7-13	5-8	0-0	1	5	6	1	19	0	0	0	1	36
45	Mitchell, Davion	g	2-6	1-2	3-4	0	4	4	3	8	4	1	0	4	36
02	Bandoo, Devonte		2-9	1-4	0-0	1	3	4	2	5	3	1	0	2	24
24	Mayer, Matthew		2-5	1-2	0-0	0	1	1	0	5	3	1	0	0	10
25	Clark, Tristan		4-4	0-0	0-0	1	2	3	1	8	0	1	1	0	9
	Team					2	0	2							
	Totals		23-55	9-19	13-17	12	25	37	14	68	15	11	8	7	200
	3FG % 1st Half: 5-10 5	0.0%	2nd half: 4		4% Ga	ame:	23-55 9-19 13-17	4	11.8% 17.4% 76.5%						Deadball Rebounds 3

Officials: Marques Pettigrew,Bert Smith,Doug Sirmons Technical fouls: TCU-None. Baylor-None. Attendance: 8830

Score by periods	1st	2nd	Total
TCU	24	28	52
Baylor	35	33	68

Last FG - TCU 2nd-03:42, BU 2nd-01:10. Largest lead - TCU by 1 1st-18:19, BU by 17 2nd-13:10. TCU led for 01:18. BU led for 36:48. Game was tied for 01:54. Points Paint T/O Chance Break Benci TCU 20 8 4 7 16 BU 26 19 11 4 18

> Score tied - 2 times. Lead changed - 2 times.

GAME 21 – #1 BAYLOR 73, KANSAS STATE 67



Official Basketball Box Score -- Game Totals -- Final Statistics Baylor vs Kansas St. 02/03/20 8:00 pm at Bramlage Coliseum (Manhattan, Kan.)



Baylor 73 • 20-1,9-0 Big 12

			Total	3-Ptr		Re	Rebounds								
##	Player		FG-FGA	FG-FGA	FT-FTA	Off	Def	Tot	PF	TP	Α	TO	Blk	Stl	Min
11	Vital, Mark	f	2-2	0-0	1-3	1	5	6	4	5	4	1	0	3	25
33	Gillespie, Freddie	f	3-8	0-0	3-5	2	3	5	4	9	0	1	0	0	23
12	Butler, Jared	g	7-12	4-8	2-3	0	1	1	2	20	1	5	0	3	30
31	Teague, MaCio	g	4-9	2-6	5-8	0	4	4	2	15	3	3	0	2	36
45	Mitchell, Davion	g	5-7	1-2	2-4	0	1	1	5	13	7	2	0	2	32
02	Bandoo, Devonte		2-7	2-6	0-2	2	5	7	1	6	1	2	0	1	28
24	Mayer, Matthew		0-0	0-0	0-0	0	2	2	0	0	1	0	0	0	9
25	Clark, Tristan		1-3	0-0	3-4	1	0	1	0	5	0	0	1	0	17
	Team					2	2	4							
	Totals		24-48	9-22	16-29	8	23	31	18	73	17	14	1	11	200
	FG % 1st Half: 13-26	50.0%	2nd half: 1	1-22 50	.0% Ga	ame:	24-48	5	50.0%						Deadball
	3FG % 1st Half: 4-13					ame:	9-22		10.9%					F	Rebounds
	FT % 1st Half: 3-8	37.5%	2nd half: 13	3-21 61	.9% Ga	ame:	16-29	5	55.2%						4

Kansas St. 67 • 9-13,2-7 Big 12

-		,													
			Total	. 3-Ptr		Re	bound	ls .							
##	Player		FG-FGA	FG-FGA	FT-FTA	Off	Def	Tot	PF	TP	Α	TO	Blk	Stl	Min
14	Makol Mawien	f	4-6	0-0	2-2	0	8	8	3	10	2	4	1	1	26
20	Xavier Sneed	f	7-12	4-8	5-8	1	7	8	3	23	3	3	0	1	36
23	Montavious Murphy	f	3-4	1-1	3-3	0	1	1	3	10	0	0	0	0	21
03	DaJuan Gordon	g	1-5	0-2	0-0	3	1	4	2	2	1	2	0	0	27
04	David Sloan	g	0-4	0-1	0-0	0	1	1	1	0	3	2	0	0	22
00	Mike McGuirl		2-5	0-3	2-2	0	0	0	4	6	2	1	0	0	22
02	Cartier Diarra		3-9	3-6	2-2	1	2	3	5	11	3	4	0	3	21
11	Antonio Gordon		1-1	0-0	1-2	0	1	1	1	3	0	0	0	0	11
34	Levi Stockard III		1-2	0-0	0-0	1	2	3	2	2	0	0	0	0	14
	Team					0	2	2							
	Totals		22-48	8-21	15-19	6	25	31	24	67	14	16	1	5	200
	FG % 1st Half: 9-22						22-48		45.8%						Deadball
	3FG % 1st Half: 3-6 FT % 1st Half: 7-8					ame: ame:	8-21 15-19		38.1% 78.9%					К	Rebounds 1
	1 1 /0 13(11dil. 1-0	01.070	Ziiu iiuli. U	11 12	. 1 /0 00	iiio.	10 10	,	0.570						

Officials: Michael Stephens, Ray Natili, John Higgins Technical fouls: Baylor-None. Kansas St.-Cartier Diarra.

Attendance: 8888

Score by periods	1st	2nd	Total
Baylor	33	40	73
Kansas St.	28	39	67

Score tied - 0 times. Lead changed - 0 times.

Off

T/O

16

13

2nd

Chance

7

5

Fast

Break

20

13

Bench

11 22

ln

Paint

28

26

Points

BU

KS

Last FG - BU 2nd-00:46, KS 2nd-00:09. Largest lead - BU by 16 1st-13:01, KS None. BU led for 38:38. KS led for 00:00. Game was tied for 01:22.

LAST TIME VS. OKLAHOMA STATE – JAN. 18, 2020: BAYLOR 75, OKLAHOMA STATE 68 (STILLWATER)



Official Basketball Box Score - Final **Baylor at Oklahoma State** 01/18/20 Callagher-ba Arena, Stillwater 2019-20 Cowboy Basketball Game Time: 11:00 AM Game Duration: 2:08 Attendance: 7,594

Officials: Gary Maxwell, Bret Smith, Chance Moore

Baylor - 75 Record: 15-1 (5-0)

				<u> </u>	-,												
			FG	3P	FT	Re	bou	ınds	Fo	uls	тр	ΛC	то	ет	Blo	cks	+/-
NO.	Name	Min	M-A	M-A	M-A	OR	DR	TOT	PF	FD	IF	2	2	31	BS	BA	7
11	Mark Vital F	24:08	0-2	0-0	0-0	2	1	3	2	1	0	3	2	1	0	0	-14
33	Freddie Gillespie F	25:22	6 - 8	0-0	5 - 6	3	1	4	4	4	17	0	2	2	4	0	10
12	Jared Butler G	33:39	6-15	2 - 6	3-5	0	1	1	3	4	17	6	1	3	0	0	14
31	MaCio Teague G	32:45	2-9	1-6	4-4	1	4	5	1	2	9	1	0	0	0	0	11
45	Davion Mitchell G	30:32	0-5	0-3	0-0	1	4	5	1	3	0	0	3	0	0	2	-8
2	Devonte Bandoo	24:58	5-9	4 - 6	2 - 2	0	3	3	0	2	16	2	1	1	0	0	11
25	Tristan Clark	12:05	4-4	0-0	0-0	0	2	2	1	0	8	0	0	0	0	0	-1
24	Matthew Mayer	13:39	1-3	1-2	3-4	0	2	2	2	2	6	2	0	0	0	0	15
0	Flo Thamba	02:52	0-0	0-0	2 - 2	0	0	0	1	1	2	0	0	0	0	0	-3
Tean	n					2	3	5			0		0				
Tota	ls		24-55	8-23	19-23	9	21	30	15	19	75	14	9	7	4	2	7

Shooting By Period						
1 st FG%	11-31	35.5%				
3PT%	2-12	16.7%				
FT%	3-4	75%				
2 nd FG%	13-24	54.2%				
3PT%	6-11	54.5%				
FT%	16-19	84.2%				
GM FG%	24-55	43.6%				
3PT%	8-23	34.8%				
FT%	19-23	82.6%				

Dead Ball Rebounds: 1, 0

Technical Fouls: NONE

Oklahoma State - 68 Record: 9-8 (0-5)

				- (,													
			FG	3P	FT	Re	bou	ınds	Fo	uls	TP	۸C	то	ст	Blo	cks	+/-
NO.	Name	Min	M-A	M-A	M-A	OR	DR	TOT	PF	FD	IF	AS	10	31	BS	BA	Τ/=
12	Cameron McGriff F	35:50	6-13	4- 6	0-0	1	4	5	4	1	16	0	2	0	2	2	- 8
22	Kalib Boone F	06:34	0-1	0-0	0-0	0	0	0	3	0	0	0	1	0	0	1	- 2
00	Avery Anderson, III G	13:46	0-3	0-0	0-0	0	1	1	4	1	0	1	2	2	0	1	-1
13	Isaac Likekele G	34:20	5-14	0-2	6-8	2	7	9	4	7	16	5	5	4	0	0	-7
21	Lindy Waters, III G	37:13	5-11	2-7	2-2	0	4	4	2	1	14	5	0	0	0	0	-5
4	Thomas Dziagwa	30:44	4-10	4 - 9	2 - 3	0	2	2	0	1	14	0	3	0	0	0	-5
14	Yor Anei	29:56	3-4	0-0	2-2	5	3	8	2	4	8	0	1	0	0	0	-6
20	Keylan Boone	02:43	0-0	0-0	0-0	0	0	0	0	0	0	0	1	0	0	0	0
2	Chris Harris Jr.	05:24	0-0	0-0	0-0	0	0	0	0	0	0	2	0	0	0	0	- 2
35	Hidde Roessink	03:30	0-0	0-0	0-0	1	1	2	0	0	0	0	0	0	0	0	1
Tear	n					3	3	6			0		0				
Tota	ıls		23-56	10-24	12-15	12	25	37	19	15	68	13	15	6	2	4	-7

Shooti	ng By Pe	eriod
1 st FG%	12-28	42.9%
3PT%	8-14	57.1%
FT%	4-5	80%
2 nd FG%	11-28	39.3%
3PT%	2-10	20.0%
FT%	8-10	80%
GM FG%	23-56	41.1%
3PT%	10-24	41.7%
FT%	12-15	80.0%

Dead Ball Rebounds: 3, 0

Technical Fouls: NONE

	BAY	OSU					
Biggest lead	7 (2 nd 0:05)	12 (1 st 1:27)					
Best Scoring Run	7 (2 nd 10:21)	7 (1 st 5:23)					
Lead Changes	5						
Times Tied	3	3					
Time with Lead	07:36	30:13					

Points from	BAY	OSU
Turnovers	22	8
Paint	24	20
Second Chance	15	11
Fast Breaks	6	13
Bench	32	22

Period by Period Scoring								
	1st	2nd	TOT					
BAY	27	48	75					
osu	36	32	68					

THE LAST TIME ...

THE LAST TIME A BAYLOR TEAM	
Scored 110 Points	
Scored 100 Points	
Scored 90 PointsScored Fewer than 50 Points	
Won by 40 Points	
Won by 30 Points	
Shot 65 pct from floor	
Shot 60 pct from floor	
Shot less than 30 pct from floor	
Shot 65 pct from 3FG	
Shot 60 pct from 3FGShot less than 15 pct from 3FG	
Shot less than 10 pct from 3FG	
Made 15 3-point field goals	
Failed to make a 3FG	0-8 at Texas Tech (2/21/90)
Shot 95 pct from FT line	
Shot 90 pct from FT line	
Shot less than 40 pct from FT line	
Had 60 ReboundsHad 55 Rebounds	
Had 50 Rebounds	
Had 20 Offensive Rebounds	
Had 40 Defensive Rebounds	
Had 35 Assists	
Had 30 Assists	
Had 25 Assists	
Had 25 Turnovers	
Had 20 Turnovers	
Had fewer than 7 TurnoversHad fewer than 5 Turnovers	
Had 16 Steals	
Had 15 Steals	
Had 12 Steals	
Had 12 Blocked Shots	
Had 10 Blocked Shots	
Had no Blocked Shots	• • • • • • • • • • • • • • • • • • • •
Had two 20-point scorers Mario Kegler (23), I Had two 25-point scorers Jo Lual-Acuil Jr. (31), Ma	
Had seven double-figure scorers	
Had six double-figure scorers	
Had five double-figure scorers	
Had all five starters score in double figures	vs. Randall (12/9/17)
Had all five starters score 15+ points	
Had no players score in double figures	
Had no starters score in double figures	
Had four players score 15+ pointsHad five players score 15+ points	
Had four players score 18+ points	
Had four players with 5+ assists	
Had two double-doubles Mario Kegler (23p/10r),	
Had two double-figure rebounders Mark Vital (14	
Scored 50-plus points in first half	
Scored 50-plus points in second half	
Scored 50-plus points in both halves Scored 60-plus points in first half	
Scored 60-plus points in inst half	
Scored fewer than 20 points in 1st half	
Scored fewer than 20 points in 2nd half	
Scored 20 points or fewer in 1st half	
Scored 20 points or fewer in 2nd half	
Overcame a 20-point deficit to winvs.	
Overcame a 15-pt deficit with less than 10 min left to win Overcame a 20-point deficit	
Overcame a 15-point halftime deficit to winvs.	
Overcame a 10-point halftime deficit to winvs.	
Overcame a 10-point 2nd half deficit to win on the road	
Won an OT game	84-83 vs. Texas (2/27/19)
Lost an OT game	
Won a 20T game	
Lost a 20T game	
Won a 30T game	
Won a 40T game	
Lost a 40T game	
Won a 50T game	
Lost a 50T game	Never

THE LAST TIME A BAYLOR PLAYER	
Recorded a Triple-Double (Pts/Reb/Ast)	Kenny Chery (20/10/12) vs. Kansas State (2/15/14)
Recorded a Triple-Double (Pts/Reb/Blk)	Ekpe Udoh (18/17/10) vs. Morgan State (1/6/10)
	Terry Maston (12p/10r) vs. TAMU-CC (11/13/17)
Recorded a Double-Double Before Halftime	King McClure (12p/10r) vs. George Mason (11/24/18)
Scored 35 Points	Makai Mason (40) vs. TCU (2/2/19)
	Jared Butler (31) at Kansas (3/9/19)
	King McClure (20) at Oklahoma State (1/14/19)
	Makai Mason (27) vs. TCU (2/2/19)
	Jared Butler (23) at Kansas (3/9/19)
	Nuni Omot (30) at Kansas State (3/3/18)
	Terry Maston (26) vs. Mississippi State (3/18/18)
	Devonte Bandoo (22) vs. West Virginia (2/23/19)
	King McClure (6-7) at Oklahoma State (1/14/19)
	Makai Mason (6-8) vs. TCU (2/2/19)
	Jo Lual-Acuil Jr. (20) vs. Savannah State (12/17/17)
	Freddie Gillespie (15) vs. Oklahoma (1/20/20)
	Mark Vital (8) vs. Kansas (1/12/19)
	Johnathan Motley (14 in 2nd half) vs. Texas (1/17/17)
	ng McClure (10 in 1st half) vs. George Mason (11/24/18)
	Jake Lindsey (11 AST/0 TO) vs. Kansas State (3/9/17)
	Freddie Gillespie (6) vs. TCU (2/1/20)
	Freddie Gillespie (6) vs. TCU (2/1/20)
	Lester Mediord (7) vs. Savannan State (11/23/15) Il-Acuil Jr. (48) & Manu Lecomte (46) at Texas (2/12/18)
	Terry Maston (2FG) vs. Texas Tech, 59-57 (2/17/18)
	Terry Maston (27d) vs. Texas Tech, 59-57 (2/17/16) Jo Lual-Acuil Jr. (Dunk) at Texas, 74-73 <i>2ot</i> (2/12/18)
	Lester Medford (3FG) at Texas, 74-73 201 (2/12/16)
ŭ	
wade a dame-winning FT in Final 10 Seconds	Ividilu Neylei vs. 18xas, 04-03 01 (2/28/18)

THE LAST TIME A BAYLOR OPPONENT...

Scored 100 Points	102 at Kansas (1/2/16)
Scored 90 Points	
Scored Fewer than 50 Points at Home	47 at Oklahoma (1/28/19)
Scored Fewer than 50 Points	44 vs. Texas (1/4/20)
Scored Fewer than 40 Points	39 vs. McNeese State (11/14/14)
Won by 30 Points	40 at Oklahoma (1/20/07)
Shot 65 pct from floor	66.1 (39-59) at Oklahoma (2/26/05)
Shot 60 pct from floor	62.0 (31-50) vs. Oklahoma (1/23/16)
Shot less than 25 pct from floor23.4 (1	11-47) vs. Prairie View A&M (12/2/15)
Shot 55 pct from 3FG	
Shot less than 15 pct from 3FG	3 (2-14) vs. George Mason (11/24/18)
Made 15 3-point field goals	
Shot 95 pct from FT line	
Shot less than 50 pct from FT line	
Had 50 Rebounds62	
Had fewer than 20 Rebounds	
Had 20 Offensive Rebounds	• • • • • •
Had 25 Assists	
Had 20 Turnovers	
Had fewer than 5 Turnovers	
Had 13 Steals	
Had 12 Steals	• • • • • •
Had 12+ Blocked Shots	• • • • • •
Had 10+ Blocked Shots	
Had no Blocked Shots	
Had two 20-point scorers Barry Brown (34), Dear	
Had three 20-point scorers Abdel Nader (26), Georges Niang (24), Mo	
Had five double-figure scorers	
Had four 15+ point scorers	
Had no double-figure scorers	
Had two double-figure rebounders Kenrich Williams (12), V	
Scored 50-plus points in 1st half	
Scored 50-plus points in 2nd half	
Scored 20 points or fewer in 1st half	
Scored 20 points or fewer in 2nd half	
Failed to make a 3FG	vs. Uklanoma, U-12 (2/25/12)

THE LAST TIME A BAYLOR OPPOSING PLAYER

THE EAST THEE A DATEON OF FOUND I EATEN					
Scored 30 Points	Brandon Clarke (36) vs. Gonzaga (3/23/19)				
Had 20 Rebounds	Jamahl Mosley (20) vs. Colorado [Kansas City] (3/8/01)				
Had 15 Rebounds	Jericho Sims (15) vs. Texas (1/4/20)				
Had 10 Assists	Courtney Ramey (10) vs. Texas (2/27/19)				
Had 8 Turnovers	Trae Young (8) vs. Oklahoma (2/27/18)				
Had 7 Turnovers					
Had 8 Blocked Shots					
Had 7 Blocked Shots					
Had 6 Blocked Shots	Kevin Samuel (6) vs. TCU (2/1/20)				
Had 5 Steals	Dedric Lawson (5) vs. Kansas (1/12/19)				
Had 6 Steals	Jevon Carter (6) vs. West Virginia (3/9/18)				

2019-20 INDIVIDUAL SUPERLATIVES

CATEGORY	BAYLOR	OPPONENT
Points Scored	30, Jared Butler vs. Central Arkansas (11/5)	27, Collin Gillespie vs. Villanova (11/24)
Field Goals Made	10, Jared Butler vs. Central Arkansas (11/5)	10, Collin Gillespie vs. Villanova (11/24)
FGs Attempted	18, Jared Butler at Kansas (1/11)	24, Kamar Baldwin vs. Butler (12/10)
Highest FG % (min 5 made)	.857 (6-7), Freddie Gillespie vs. Central Arkansas (11/5)	.778 (7-9), Miles Thomas vs. UT Martin (12/18)
3-Point FGs Made	8, Jared Butler vs. Central Arkansas (11/5)	5, Keishawn Brewton vs. Coastal Carolina (11/22)
		5, Parker Stewart vs. UT Martin (12/18)
		5, Jahmi'us Ramsey at Texas Tech (1/7)
3-Point FGs Attempted	12, Jared Butler vs. Central Arkansas (11/5)	12, Parker Stewart vs. UT Martin (12/18)
3-Point FG % (min 5 att)	.667 (8-12), Jared Butler vs. Central Arkansas (11/5)	.667 (4-6), Nahziah Carter vs. Washington (11/8)
	.667 (4-6), MaCio Teague vs. UCA (11/5) & vs. Villanova (11/24)	.667 (4-6), Sean McDermott vs. Butler (12/10)
	.667 (4-6), Jared Butler vs. Washington (11/8) & vs. JSU (12/30)	.667 (4-6), Cameron McGriff at Oklahoma State (1/18)
	.667 (4-6), Devonte Bandoo at Oklahoma State (1/18)	
Free Throws Made	9, MaCio Teague vs. Arizona (12/7) & vs. Texas (1/4)	9, Chase Jeter vs. Arizona (12/7)
		9, Tyrese Haliburton at Iowa State (1/29)
Free Throws Attempted	10, MaCio Teague vs. Arizona (12/7)	10, Chase Jeter vs. Arizona (12/7)
Free Throw % (min 7 att)	1.000 (9-9), MaCio Teague vs. Texas (1/4)	1.000 (9-9), Tyrese Haliburton at Iowa State (1/29)
		1.000 (8-8), Nico Mannion vs. Arizona (12/7)
Offensive Rebounds	7, Freddie Gillespie at Texas Tech (1/7)	6, Jericho Sims vs. Texas (1/4)
Defensive Rebounds	10, Freddie Gillespie vs. UMES (12/3) & vs. Arizona (12/7)	9, Jericho Sims vs. Texas (1/4)
Total Rebounds	15, Freddie Gillespie vs. Oklahoma (1/20)	15, Jericho Sims vs. Texas (1/4)
Assists	7, Mark Vital at Iowa State (1/29)	9, Quade Green vs. Washington (11/8)
	7, Davion Mitchell at Kansas State (2/3)	9, Tyrese Haliburton vs. Iowa State (1/15)
Turnovers	5, Jared Butler vs. UT Martin (12/18) & at KSU (2/3)	6, Jason Preston vs. Ohio (11/21)
		6, Parker Stewart vs. UT Martin (12/18)
Blocked Shots	6, Freddie Gillespie vs. TCU (2/1)	7, Udoka Azubuike at Kansas (1/11)
Steals	5, Jared Butler vs. Ohio (11/21)	4, Marlin Davis vs. Texas State (11/15)
		4, Isaac Likekele at Oklahoma State (1/18)
		4, Brady Manek vs. Oklahoma (1/20)
Minutes Played	38, Davion Mitchell vs. Coastal Carolina (11/22)	40, Tyrese Haliburton vs. Iowa State (1/15) & at Iowa State (1/29)
	38, Mark Vital at Kansas (1/11)	

2019-20 TEAM SUPERLATIVES

BAYLOR HIGH	BAYLOR LOW	CATEGORY	OPPONENT HIGH	OPPONENT LOW
105 vs. Central Arkansas (11/5)	53 vs. Butler (12/10)	Points Scored	78 vs. Villanova (11/24)	44 vs. Texas (1/4)
53 vs. Central Arkansas (11/5)	21 at Texas Tech (1/7)	Points, 1st Half	41 vs. Villanova (11/24)	18 at Texas Tech (1/7)
53 vs. UT Martin (12/18)	19 vs. Butler (12/10)	Points, 2nd Half	43 vs. Washington (11/8)	21 vs. Texas (1/4)
<u>– </u>	_	Points/Overtime	_	<u> </u>
40 vs. Central Arkansas (11/5)	17 vs. Arizona (12/7)	Field Goals Made	28 vs. Villanova (11/24)	14 vs. Arizona (12/7)
71 vs. Central Arkansas (11/5)	48 at Kansas State (2/3)	Field Goal Attempts	64 vs. UMES (12/3)	45 at Coastal Carolina (11/22)
.563 (40-71) vs. UCA (11/5)	.304 (17-56) vs. Arizona (12/7)	FG Percentage	.519 (28-54) vs. Villanova (11/24)	.266 (17-64) vs. UMES (12/3)
18 vs. Central Arkansas (11/5)	4, three times	3-Point FGs Made	10 at Oklahoma State (1/18)	2 vs. Arizona (12/7)
33 vs. Central Arkansas (11/5)	13 at Texas Tech (1/7)	3-Point FG Attempts	29 vs. Ohio (11/21)	13 vs. Jackson State (12/30)
.579 (11-19) vs. Villanova (11/24)	.200 (4-20) at Iowa State (1/29)	3-Point FG Percentage	.643 (9-14) at Coastal Carolina (11/22)	.111 (2-18) vs. Arizona (12/7)
23 vs. Arizona (12/7)	5, three times	Free Throws Made	28 vs. Arizona (12/7)	3 vs. Iowa State (1/15)
29 at Kansas State (2/3)	7 at Kansas (1/11)	Free Throw Attempts	34 vs. Arizona (12/7)	6 vs. Iowa State (1/15)
.938 (15-16) at Florida (1/25)	.455 (5-11) vs. Butler (12/10)	Free Throw Percentage	.867 (13-15) at Iowa State (1/29)	.333 (5-15) vs. Texas (1/4)
19 vs. Texas (1/4)	7 at Kansas (1/11)	Offensive Rebounds	19 vs. UT Martin (12/18)	5 vs. Washington (11/8)
38 vs. Central Arkansas (11/5)	15 at Coastal Carolina (11/22)	Defensive Rebounds	29 vs. Washington (11/8)	15 at Texas Tech (1/7)
52 vs. UMES (12/3)	26 at Coastal Carolina (11/22)	Total Rebounds	40 vs. UT Martin (12/18)	25 at Texas Tech (1/7)
25 vs. Central Arkansas (11/5)	6 vs. Texas (1/4) & at Texas Tech (1/7)	Assists	17 vs. UW (11/8) & vs. ISU (1/15)	7, three times
20 at Texas Tech (1/7)	5 vs. Villanova (11/24) & at Kansas (1/11)	Turnovers	22 at Coastal Carolina (11/22)	7 at Florida (1/25)
9 vs. Arizona (12/7)	1 at CCU (11/22) & at K-State (2/3)	Blocked Shots	11 vs. Washington (11/8)	1 at Kansas State (2/3)
15 vs. Texas State (11/15)	3 at Florida (1/25)	Steals	9 vs. Arizona (12/7) & vs. Oklahoma (1/20)	2 vs. Texas (1/4)
22 vs. Arizona (12/7)	10 vs. Texas State (11/15)	Fouls	24 at Kansas State (2/3)	10 at Kansas (1/11)

₹_			Flo) Th	am	ba					F • 6-10 • 245 • So. • Kinshasa, Congo
) T				MIN	PTS	REB	BLK	FG%	3FG%	FT%	Sophomore big man with 7-foot-6 wingspan, originally from Democratic Republic of the Congo
			SEA	9.0	2.6	2.5	0.6	.500	.000	.577	 Has come off bench in 14 of 21 games this season, totaling 37 points and 35 rebounds in 126 minutes Made pair of clutch FTs to give Bears 1-point lead with 4:55 left in comeback win at OSU (1/18)
· ·			B12 CAR	4.0 9.7	0.8 2.0	1.0 2.3	0.3 0.6	.000 .525	.000 .000	.750 .554	Born in Congo, lived in England, France and South Africa, emigated to United States in 2014
9-20			UAII	0.7					.000	.554	Averaged 14.0 points, 10.0 rebounds and 1.5 blocks as senior at Mountain Mission School in Grundy, Va.
0-1			De	vor	ite l	Ban	doc)			G • 6-1 • 185 • Sr. • Mississauga, Ontario
12				MIN	PTS	REB	AST	FG%	3FG%	FT%	• Canadian JuCo transfer senior guard, made 40% of 3-pointers in first season at BU (1.5 3FGM/gm)
-0			SEA	24.8	8.0	4.3	1.6	.400	.429	.708	 Shooting .429 from 3-point range (30-70), would rank 3rd in Big 12 if he met 2.0 3FGM/gm minimum Last 6 Games: 10.0 ppg, 4.8 rpg, 2.2 apg in 25.7 mpg; 50% 3FGs (13-of-26), 82% FTs (9-of-11)
\P			B12 CAR	23.7 22.5	6.4 8.2	4.2 3.0	1.4 1.5	.313	.393	.583 .836	• Sparked comeback at OSU (1/18) with season-high 16 points (14 in 2nd half on 4-4 3FGs, 2-2 FTs)
st	-	1307	UAK	22.5	8.2	3.0	1.0	.429	.407	.830	• Shooting 43% (48-of-112) from 3-point range over 27 career Big 12 games (at least 1 3FG in 22 of 27)
CHES	_		Jo	rda	<u>n Tı</u>	urn	er				G/F • 6-7 • 195 • Fr. • Houston, Texas
st		AREA TO SERVICE AND ADDRESS OF THE PARTY OF		MIN	PTS	REB	AST	FG%	3FG%	FT%	• Freshman wing from Houston, attended Sunrise Christian in Bel Aire, Kan. for final 2 prep seasons
ET			SEA	-	-	-	_	_	-	-	 Expected to redshirt during 2019-20 season and participate on practice squad Ranked No. 11 recruit in Texas and No. 24 SF nationally in 2019 signing class by ESPN
nd		1	B12 CAR	_	_	_	_	_	_	_	Played first two prep seasons at Global Learning Village in Houston
			UAN								Twin brother, Jalyn, is freshman on Central Oklahoma basketball squad
nter			Má	ark	Vita	al (v)	/E-tuhl)				G/F • 6-5 • 230 • RJr. • Lake Charles, La.
Çe	11	100		MIN	PTS	REB	AST	FG%	3FG%	FT%	Only BU player to start all 34 games last season, has appeared in team-high 80 consecutive games
; =			SEA	26.1	5.8	6.2	2.0	.438	.118	.449	 Attempted only 2 shots over last 2 games (2-of-2), but has +17 plus-minus over 47 total minutes Started last 13 games – filled stat sheet with 8 pts, 9 rebs, season-high 7 asts at lowa State (1/29)
- Ja			B12	28.1	4.8	7.0	2.6	.405	.000	.409	Named to Naismith Trophy Defensive Player of the Year Midseason Team (1 of 15 players)
· ·			CAR	25.9	6.7	6.4	2.1	.464	.143	.506	• 2019 HM All-Big 12 and All-Defensive; ranked 7th nationally and led B12 in offensive reb. (3.56/gm)
еха			Ja	red	Bu	tler					G • 6-3 • 190 • So. • Reserve, La.
	17			MIN	PTS	REB	AST	FG%	3FG%	FT%	• Sophomore, started last 41 games; made 3FG in 37 of 41 since becoming starter (39% on 3FGs; 103-267)
22			SEA	29.1	15.3	2.6	2.9	.423	.376	.842	Led team in scoring in 12 of 21 games this year after doing so in 6 of 34 games last season Named B13 Plantage of World for 2 define this year after doing so in 6 of 34 games last season
×			B12	29.3	13.1	2.7	2.4	.367	.264	.727	 Named B12 Player of Week for 2nd time this season (11/25 & 1/13) after 22 points in win at Kansas B12 Ranks: 7th PPG (15.3), 8th 3FG% (.376), 10th steals (1.5), 14th assists (2.9)
02	_	The state of the s	CAR	27.7	12.2	2.9	2.8	.408	.362	.816	Myrtle Beach Invitational MVP after scoring 10 points in final 6 minutes of title game vs. No. 17 Villanova
Feb. 8, 2020 (Waco, Texas / Ferrell Center)			Ja	cks	on l	Mot	ffat	t			G/F • 6-6 • 210 • RFr. • Magnolia, Texas
ω`	1 7	100		MIN	PTS	REB	AST	FG%	3FG%	FT%	Redshirt freshman walk-on wing from Magnolia High School, played on practice squad last season
e	1_5		SEA	2.5	0.0	0.3	0.0	.000	.000	.000	 Has appeared in 4 games this season, totaling 1 rebound and 1 steal in 10 minutes Scored 2,066 points during prep career, becoming Magnolia's all-time leading scorer
			B12 CAR	_ 2.5	0.0	0.3	0.0	.000	.000	_ .000	• 3-time first-team All-District 20-5A honoree and 2-time TABC All-Region selection
			UAII				0.0	.000	.000	.000	Holds MHS record for single-game scoring with 45-point game
			<u>Ob</u>	<u>im</u>	<u>Oke</u>	<u>ke</u>	(OH-bih	m OH-k	ay-kay)		G • 6-0 • 225 • Sr. • Las Vegas, Nev.
	1 L			MIN	PTS	REB	AST	FG%	3FG%	FT%	• Former walk-on guard, played 3 seasons on BU Football team, switched to MBB after 2017 FB season
			SEA	3.6	0.0	1.0	1.0	.000	.000	.000	 Has appeared 5 times this season, totaling 5 assists, 5 rebounds and 1 steal in 19 minutes Came off bench to play in 9 games last season, totaling 10 points in 32 minutes of action
			B12 CAR	- 3.4	0.6	- 0.5	0.4	.200	.143	_ .000	 Played in 5 football games over 2016-17 seasons as running back and kick returner
	-						0.4	.200	.140	.000	Won 5 state titles at Bishop Gorman HS, 3 in basketball and 2 in football
			Ma	<u>atth</u>	ew	Ma	19 er	(MYE	-er)		G/F • 6-9 • 210 • So. • Austin, Texas
	·)/	(MIN	PTS	REB	AST	FG%	3FG%	FT%	Sophomore wing with length, range and quick release, provides instant offense off bench Had 5 points 2 against and 0 turnous in 9 first half privates Saturday vs. TCH follow on 9 hazzer 2 attributes
		1	SEA B12	10.6 11.4	3.8 2.9	1.7 1.7	0.9 1.2	.377 .276	.462 .400	.600 .857	 Had 5 points, 3 assists and 0 turnover in 8 first-half minutes Saturday vs. TCU (alley-oop & buzzer 3-ptr) Has 7 career games with 10+ pts off bench, including 10 points in 11 min of win vs. Villanova (11/24/19)
		3 -	CAR	11.4	2.9 4.3	1.7	0.8	.276	.352	.857 .645	• Scored 17 points (5-of-9 FGs) in just 14 minutes off bench in last year's Big 12 opener at TCU (1/5/19)
	-							.0 10	.002	.0 10	4-star recruit from Austin's Westlake High School, ranked among top-100 recruits nationally in 2018 class
			Tri	sta	n C	<u>larl</u>	K				F • 6-10 • 245 • Jr. • San Antonio, Texas
\preceq	7 5	(3 3		MIN	PTS	REB	AST	FG%	3FG%	FT%	Strong, skilled junior forward; played 16 minutes in season-opener, first action since Jan. 8 (301 days) Washington bash for large initial principle.
			GEV	1/1/1	46	23	η /	463	nnn	688	 Working way back from knee injury, missed 5 games, but played off bench in every Big 12 game

SEA 14.4 4.6 0.4 .463 .000 2.3 B12 10.9 0.0 667 4 N 1.6 nnn

.688 • Working way back from knee injury, missed 5 games, but played off bench in every Big 12 game • Last 5 Games Played: 29 points on 13-of-17 FGs (76%), 10 rebounds, 3 blocks in 67 total minutes

571

FT%

.686

.769

.683

.422 .315

CAR 20.7

CAR 22.4 6.1 1.7 2.4

MaCio Teague (may-SEE-oh) MIN PTS REB FG%

8.0 4.3 0.9 .623 .231 664

AST 3FG% FT% SEA 32.5 14.1 4.8 2.1 .404 .344 .829 B12 34.8 13.3 4.8 1.6 .379 .321 .838 CAR 34.2 15.6 4.6 .432 .413 .864

G • 6-3 • 195 • RJr. • Cincinnati, Ohio • Redshirt junior guard, sat out 18-19 as transfer from UNC Asheville; played on practice squad

• Career .623 field goal percentage (208-334) is 2nd-best in program history (Josh Lomers .663)

• Led nation with .737 FG pct last year (84-114) until he dropped from minimum 75% of games on Jan. 26

• Led team in scoring in 4 of last 5 games (15+ pts in all 5 games) after doing so in 4 of first 16 games • Double-figure scoring in 17 of 21 games this season and 71 of 88 games during collegiate career • Has made a 3FG in 44 of last 46 games; 12 career games with 5+ 3FGs, 36 games with 3+ 3FGs • Ranks 39th among active D1 players with .413 career 3FG%; makes 2.4 3s per game (212-513; 88 Gs)

Freddie Gillespie MIN PTS RFR BLK FG% 3FG% FT% SEA 27.6 10.0 9.0 2.3 .577 .000 .712 B12 28.0 11.4 9.1 2.6 .594 .000 .677 CAR 22.5 7.4 6.5 .607 .000 .653 1.6

 $\bullet \ \text{Former walk-on forward, sat out 2017-18 after transferring from D3 Carleton College in Northfield, Minn. } \\$ Last 14 Games: 10.9 ppg, 9.3 rpg, 2.4 bpg, 62% field goals (61-98), 70% free throws (31-44) • Nat'l. Ranks: 10th offensive rebounding (4.0), 28th blocks (2.3), 56th rebounding (9.0), 50th D-Ds (8)

F • 6-9 • 245 • RSr. • St. Paul, Minn.

G • 6-2 • 195 • RSo. • Hinesville, Ga.

Named Big 12 Player of the Week on Dec. 9 after 17p/13r/5b in 36 min. of win vs. No. 12 Arizona
 Played only 16 minutes during 2015-16 freshman season at Carleton, totaling 4 pts, 7 rebs and 2 blocks

Davion Mitchell (DAY-vee-ahn) MIN REB AST FG% 3FG% SEA 30.9 9.9 2.7 3.2 .418 .333 B12 32.0 9.8 3.7 2.8 .434 .400

• Last 3 Games: 10.3 ppg, 4.7 apg, 3.3 spg, 3.3 rpg in 33.3 minutes/game • Named to Naismith Trophy Defensive Player of the Year Midseason Team (1 of 15 players)

• Last 12 Games: 11.1 ppg, 3.3 apg, 1.8 spg; 46% (49-107) from field and 40% (16-40) on 3-pointers • Teams are 32-1 in games in which he's played 20+ minutes (Auburn 12-0, Baylor 20-1)

• Lightning quick redshirt sophomore guard, sat out last season after transferring from Auburn

Head Coach: Scott Drew (17th season at Baylor) Associate Head Coach: Jerome Tang (17th season at Baylor) Assistant Coach: Alvin Brooks III (4th season at Baylor) Assistant Coach: John Jakus (3rd season at Baylor)

Special Assistant & Director of Player Personnel: Jared Nuness Special Assistant to the Head Coach: Bill Peterson Director of Basketball Operations: Aditya Malhotra Director of Video Operations: Ty Beard Athletic Trainer: Dave Snyder Strength Coach: Charlie Melton